Sequence Generation with Label Augmentation for Relation Extraction

Bo Li^{1,2} *, Dingyao Yu^{1,2} *, Wei Ye^{1†}, Jinglei Zhang^{1,2}, Shikun Zhang^{1†}

¹National Engineering Research Center for Software Engineering, Peking University ²School of Software and Microelectronics, Peking University deepblue.lb@stu.pku.edu.cn, yudingyao@pku.edu.cn, wye@pku.edu.cn, jinglei.zhang@stu.pku.edu.cn, zhangsk@pku.edu.cn

Abstract

Sequence generation demonstrates promising performance in recent information extraction efforts, by incorporating largescale pre-trained Seq2Seq models. This paper investigates the merits of employing sequence generation in relation extraction, finding that with relation names or synonyms as generation targets, their textual semantics and the correlation (in terms of word sequence pattern) among them affect model performance. We then propose **R**elation Extraction with Label Augmentation (RELA), a Seq2Seq model with automatic label augmentation for RE. By saying label augmentation, we mean prod semantically synonyms for each relation name as the generation target. Besides, we present an in-depth analysis of the Seq2Seq model's behavior when dealing with RE. Experimental results show that RELA achieves competitive results compared with previous methods on four RE datasets ¹.

1 Introduction

Paradigm shift has been observed in an increasing number of tasks in recent years, that is some paradigms have the potential to solve diverse NLP tasks (Sun et al. 2021). For example, although most natural language understanding (NLU) tasks treat the classification-based methods as the default solution, sequence-to-sequence (Seq2Seq) models could achieve onpair performances (Yan et al. 2021; Lu et al. 2022; Saxena, Kochsiek, and Gemulla 2022; Zhang et al. 2022; Sun et al. 2022; Mao et al. 2022). With the help of pre-trained Seq2Seq models (Lewis et al. 2020; Raffel et al. 2020) and carefully designed schema, these methods directly generate various objectives, such as sentiment polarity, class name, entity type, etc.

There are also numerous works incorporating Seq2Seq models for relation extraction (RE). Previous efforts mainly focus on the following three aspects. The first one designs novel modules or model architectures, for example, Chen, Zhang, and Huang (2022) proposes a framework of text and graph to learn relational reasoning patterns for relational triple extraction. The second one utilizes various external datasets or resources to enrich the input (Cabot and Navigli

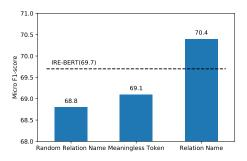


Figure 1: The results of different models on the TACRED test set. We report three kinds of BART-based variants with different generation objectives. The horizontal line is the result from IRE-BERT(Zhou and Chen 2021), which is a strong classification-based model. Note that we use BART-large and BERT-large as backbone networks. The results indicate that the generation target significantly affects the performance of Seq2Seq-based RE model.

2021; Zhang et al. 2022a; Paolini et al. 2021; Lu et al. 2022). The last one aims to design proper generation schema. For example, Josifoski et al. (2022) leveraged constrained beam search (Sutskever, Vinyals, and Le 2014; Cao et al. 2021) to generate reasonable outputs. Lu et al. (2022) proposed a structured extraction language to better guide the Seq2Seq model. By improving the model itself or enriching the input, the above methods could better utilize the knowledge existing in Seq2Seq model. A natural question is raised: does the target side could also active the knowledge and have significant impact on the Seq2seq-based RE model? In this research, we work towards closing the above research gap by enriching the information existing in relation names.

To answer the aforementioned questions, we first conduct a pilot experiment to explore whether Seq2Seq models could learn useful information from label spaces. Specifically, for a given input and two target entities, we force the BART to generate three kinds of labels: 1) **Relation Name**. We use original relation names as generation objectives directly. These labels *contain correct information*. 2) **Meaningless Token**. As its name implies, we replace relation names with some meaningless token, such as ö. These tokens *do not in*-

^{*}These authors contributed equally.

[†] Corresponding author.

Copyright © 2023, Association for the Advancement of Artificial Intelligence (www.aaai.org). All rights reserved.

¹Code is available at https://github.com/pkuserc/RELA

clude any useful information. 3) **Random Relation Name**. We randomly map the original relation name to another relation name one by one and select the mapped one as the generation objective. Thus for a given input, the corresponding relation name *provides misleading information.*² The results are shown in Figure 1, from which we can see that directly generating correct relation names achieves the highest F1-score, while training with misleading label semantic information largely behind. The above results indicate that label information significantly affects Seq2Seq-based RE models, and these correct relation names contain valuable information.

In fact, relation names existing in most public RE datasets are meaningful phrases. These phrases describe corresponding relations and carry more or less available information. Normally, we find that most relation names contain two types of information: 1) **Semantic Information**. Relation names provide highly abstract semantics since they are mainly composed of nouns and verbs. 2) **Correlation Information**. Some relations have the same patterns or writing styles, e.g., *place of birth* and *place of death* both have the prefix *place of*. These patterns may exhibit some correlations between relations. We argue that Seq2Seq methods could utilize the above two types of information from relation names and benefit for RE (§3.4).

Based on the above observations, we raise another question: can we enhance the information in relation names, and achieve better performance? With the help of the powerful generative model GPT-2(Radford et al. 2019) and offthe-shelf synonym dictionary, in this research, we introduce Relation Extraction with Label Augmentation (RELA). Specifically, we extend the relation names via three approaches: 1) Paraphrase that modifies a given relation name and some prefix phrases as input, then leverages GPT-2 to generate several related words, 2) Inquiry that takes each training text and a query as input and directly outputs the relation name by asking GPT-2, and 3) Synonym that retrievals several synonyms by utilizing an off-the-shelf synonym dictionary. Our experiments show that simply using several synonyms for each relation name could gain remarkable improvements(§3.5), especially for the domain-specific RE dataset and the low-resource scenario(§3.6).

Finally, we investigate the BART's behavior when dealing with classical generation tasks (such as summarization) and relation extraction. Our experiments show that BART exhibits distinctly different behaviors among different tasks. Interestingly, we find that when generating relation names, BART highly relies on the $\langle bos \rangle$ token and almost ignores previous decoder outputs, which is different from classical generation tasks. We report more visualization and in-depth analysis in the following part(§4). Below we summarize our main contributions:

1. We explore the advantages of utilizing Seq2Seq models for relation extraction task. We find that Seq2Seq models could obtain good performance by leveraging semantic information and correlation information existing in relation names.

- 2. We propose **R**elation **E**xtraction with Label Augmentation (RELA), a simply yet effective method to extend the relation names and achieves desirable performances among four RE datasets.
- 3. We present an in-depth analysis of the BART's behavior when dealing with RE and classical generation task and conduct some instructive conclusions, which may be useful for future work.

2 Approach

In this section, we first describe the Seq2Seq method for relation extraction. Then, we will introduce three augmentation methods to enrich relation names in detail.

2.1 Sequence-to-Sequence Relation Extraction Model

For a given input sentence s contains N words, relation extraction aims at extracting the relationship between h and t, where h and t are two given target entities in s. Standard classification-based RE models transform labels into one-hot vectors with cross-entropy loss (Miwa and Bansal 2016; Guo, Zhang, and Lu 2019; Ye et al. 2019; Soares et al. 2019; Li et al. 2021; Roy and Pan 2021). However, these approaches largely ignore both semantic information and correlation information existing in relation names. While relation names are proven to be beneficial for RE in §1, we introduce the Seq2Seq models to leverage this valuable information via decoding the relation names directly. In fact, some previous works already explored Seq2Seq models for information extraction. They mainly focus on relational triple extraction with large-scale weakly supervised datasets pretraining (Cabot and Navigli 2021; Paolini et al. 2021). In this research, we argue that it is possible to directly generate relation names for the RE task, as shown in Figure 2 (a).

We treat relation extraction as a generation task following the standard Seq2Seq manner. We first highlight the target entities by enclosing entity spans with two special tokens, e.g., "@' for the head entity and '#' for the tail entity. The modified input sentence \hat{s} is then passed into the transformer encoder. Finally, we use an auto-regressive transformer decoder to generate the relation name Y, where the label length is L. Note we generate each token in Y one by one. The training manner is similar to the classical Seq2Seq task, such as the summarization. In this research, we use pre-trained BART as the backbone network. We denote this Seq2Seq-based RE model as BART-RE. By fine-tuning BART on the downstream RE dataset, we minimize the sequential cross-entropy loss between the relation name and the model's output. The training procedure can be written as follows:

$$p(Y|\hat{s}) = \prod_{t=1}^{T} p(y_t|\hat{s}, y_{< t}),$$
(1)

2.2 Relation Extraction with Label Augmentation

From the pilot experiment in (§1) we can see that the Seq2Seq-based RE model can learn valuable information

²Details of these label transformations can be found in the Appendix A.1.

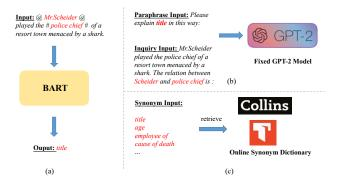


Figure 2: The Sequence-to-Sequence relation extraction model and three label augmentation methods. We take the following instance as an example: <u>Mr.Scheider</u> played the police chief of a resort town menaced by a shark. The target entities are <u>underlined</u>, and the ground truth relation is 'title'. In (a), we fine-tune BART to generate the relation name directly. In (b) and (c), we use GPT-2 and off-the-shelf online synonym dictionaries to augment label information automatically.

from relation names and achieve impressive results. However, relation names usually contain few words, which may hinder BART to fully understand their meanings. Based on this, we argue that enriching the relation names would provide more supplementary information and benefit the model's performance. In this research, we introduce **R**elation **E**xtraction with Label Augmentation (RELA). By utilizing the powerful generative model GPT-2³ and off-the-shelf synonym dictionary, as shown in Figure 2, we propose three automatic label augmentation approaches: **Paraphrase, Inquiry** and **Synonym**.

- Paraphrase. For a given relation name r, Paraphrase first converts r as a query by adding a prefix and then feed to the GPT-2 to explain the meaning of r. For example, relation name 'title' will be transformed to 'Please explain title in this way: '. To reduce the randomness with considering the variety, we use five different prefixes and run ten times with different random seeds for each of them. The above process can generate diverse and complementary explanations for the given relation name. After explaining all relation names, we use TF-IDF to distinguish the top-50 most related phrases for each relation. Finally, we manually select two most relevant phrases for each relation name as the augmented information.
- 2. **Inquiry.** This method directly uses the input text and a question to guide the GPT-2 output the target relation. For example, for the given input, '*Mr.Scheider played the police chief of a resort town menaced by a shark*'. The two target entities are '*Scheider*' and '*police chief*'. We use the following question to ask the GPT-2: '*Mr.Scheider played the police chief of a resort town menaced by a shark*. The relation between Scheider and police chief is

:'.⁴ We run fifty times for each input with different random seeds to generate more answers. Note that we only collect answers from the training set. We gather all answers for each relation name and form a long text, then use TF-IDF and the same selection process in **Paraphrase** to choose two most relevant phrases for each relation name.

3. **Synonym.** Although the above two approaches can generate some valuable information for relation names, useless information is unavoidable in the meanwhile. To further improve the quality of the augmented information, we utilize the off-the-shelf online synonym dictionary, e.g., collins dictionary⁵ and thesaurus. ⁶ We directly retrieve several synonyms for each relation name as the augmented information.

The final generation objective is the concatenation of the original relation name and its corresponding augmented information. For example, given a relation name 'place of birth' and its two synonyms 'birthplace' and 'born in a place', the generation target for RELA is 'place of birth, birthplace, born in a place'. When decoding, only exactly generating 'place of birth, birthplace, born in a place' (instead of 'place of birth') can yield a correct relation prediction. Any mismatch (including OOV) will be treated as 'no relation'. RELA can be viewed as an extension of the BART-RE model. Due to the space limitation, we only show the detailed augmented information for the Google RE dataset in Table 1. Others are shown in the Appendix A.5.

3 Experiments

3.1 Datasets

We evaluate our method on four RE datasets, i.e., TACRED (Zhang et al. 2017), SemEval2010 (Hendrickx et al. 2010), Google RE,⁷ and sciERC (Luan et al. 2018). Specifically, TA-CRED, SemEval2010, and Google RE are commonly used in previous works. To verify the generalization ability in the domain-specific scenario, we also consider using sciERC in our experiments, a large RE dataset with scientific entities and their relations. Table 2 shows the detailed datasets information used in this research. Note that we use the modified version released by Beltagy, Lo, and Cohan (2019), because it removes lots of redundant sentences. We use the Micro-F1 score among positive relation labels (excluding 'no relation') as the evaluation metric. Following previous works (Yamada et al. 2020; Cabot and Navigli 2021), we do not include any entity type information, because the annotation of entity type is frequently violated in practice.

3.2 Experimental Setup

We use Pytorch (Paszke et al. 2019) and Tesla T4 GPU with a batch size of 8. For RELA and its variants, we use BART-large as the backbone network, and the checkpoint is downloaded

³We use the large version from https://huggingface.co/gpt2.

⁴The ground truth is 'title'

⁵https://www.collinsdictionary.com/

⁶https://www.thesaurus.com/

⁷https://github.com/google-research-datasets/relationextraction-corpus

Relation Name	Paraphrase	Inquiry	Synonym
place of birth	born, family	first appearance, first time	birthplace, born in a place
education degree	college, student	law school, from university	study, graduate
institution	group, community	high school, new york	institution, organization,
date of birth	birth date, born	years old, one founders	birthday, time of birth,
place of death	death place, kill	died on, who died	dead in a palce, deathplace,

Table 1: Augmented information for each relation name via different approaches.

Dataset	#Train	#Dev	#Test	#Class
TACRED	68,124	22,613	15,509	42
SemEval	8,000	-	2,712	10
Google RE	38,112	9,648	9,616	5
sciERC	3,219	455	974	7

Table 2: Statistics of different RE datasets used in our experiments. SemEval2010 does not have validation set. #classes contains the 'No Relation' instances.

here.⁸ The maximum input/output sequence length is 256/32 tokens. As an optimiser, we used AdamW (Loshchilov and Hutter 2019) with a 1e-5 learning rate and a 0.2 warmup ratio. The training epoch is 20 for Semeval and 10 for other datasets. We choose the checkpoint that achieves the best result on the development set and evaluates the test set. To reduce the randomness, we run each model five times in the standard scenario and ten times in the low-resource scenario.

3.3 Comparison Models

Three types of models are considered in our comparison: 1) Classification-based models, LUKE (Yamada et al. 2020), MTB (Soares et al. 2019) and IRE (Zhou and Chen 2021), 2) Seq2Seq-based models, REBEL (Cabot and Navigli 2021) and TANL (Paolini et al. 2021), and 3) several variants of our models.

- 1. **Classification-based Model.** LUKE is a large pre-trained language model with external entity-annotated corpus, which achieves impressive results on several information extraction tasks. MTB leveraged entity linking datasets to generate better entity and relation representations. IRE is a powerful RE model without external corpus usage or additional pre-training.
- 2. **Seq2Seq-based Model.** REBEL pre-trained a BARTlarge model with a huge external corpus for relational triplet extraction. We download the pre-trained model from the open-source code,⁹ and then fine-tune REBEL to directly generate relation names with the same input format as our method. As for TANL, it utilized T5 as the backbone network and took structured prediction as a translation task.
- 3. Variants of Our Model. We first build a BART model that directly generates relation names, named as BART-RE. To explore which information BART learns

from relation names, we then design three kinds of variants: 1) BART-DS, which Drops the Semantic information in relation names while keeping their label relevance. Specially, every token in the label space will be transformed into a special meaningless token, which is a rare token from BART vocabulary. For example, place of birth will be transformed as)+ *cffffcc* \hat{u} , and *place of death* will be transformed as)+ $cfffcc | l. 2 \rangle$ BART-DC is designed to keep semantic information while Drop the Correlation information between relation names. We achieve this by replacing each relation name with its synonym while eliminating the correlation information. 3) BART-DB, this variant **D**rops **B**oth the semantic information and the label relevance within relation names. We achieve this by mapping each relation name into a unique meaningless token. In addition, to justify the effectiveness of the enhancement in relation names, we also test the performances of three different methods introduced in (§2.2), which are BART-Paraphrase, BART-Inquiry, and BART-Synonym. The detail of these training objectives can be found in the Appendix A.5. We choose two augmented phrases for each relation name, and the ablation study on the effectiveness of selection numbers can be found in the Appendix A.2.

3.4 Main Results

Table 3 shows the main results on the test sets. The first block exhibits classification-based models, the second block shows Seq2Seq-based models, and the last block is our method with several model variants. Rather than propose a new state-of-the-art method, we intend to propose a simple Seq2Seq model for RE in this research. We mainly compare our approach with strong RoBERTa-based models without using any external pre-training corpus, thus numbers in parentheses are improvements compared with IRE-RoBERTa. From Table 3 we can see that:

 We find that BART-RE is a strong model equipped with Seq2Seq architecture. It performs on par or even better with IRE-RoBERTa. The above results indicate that directly generating relation names is an reliable solution for RE. Compared with three types of variants, ignoring semantic information (BART-DS) or correlation information (BART-DC) decreases the model's performance. Semantic information is more crucial than correlation information in terms of performance degradation. BART-DB has the worst performance since it drops the above two types of information. These results show that the Seq2Seq method learns both semantic information and correlation information existing in relation names, and achieves com-

⁸https://huggingface.co/facebook/bart-large

⁹https://github.com/Babelscape/rebel

Method	Semantic Information	Correlation Information	TACRED	SemEval	Google RE	sciERC
IRE-BERT	×	×	69.7	89.1	92.2	88.8
IRE-RoBERTa	×	×	70.5	89.8	93.1	88.9
МТВ	×	×	71.5	89.5	92.7	87.4
LUKE	×	×	<u>72.7</u>	90.1	<u>94.0</u>	87.7
REBEL	\checkmark	\checkmark	70.7	82.0	93.5	86.3
TANL(T5)	\checkmark	\checkmark	71.9	-	-	-
BART-RE	\checkmark	\checkmark	70.4(-0.1)	89.7(-0.1)	93.3(+0.2)	88.8(-0.1)
BART-DS	×	\checkmark	69.3(-1.2)	89.4(-0.4)	93.1(+0.0)	88.3(-0.6)
BART-DC	\checkmark	×	70.1(-0.4)	-	93.0(-0.1)	88.6(-0.3)
BART-DB	×	×	69.1(-1.4)	89.4(-0.4)	92.2(-0.9)	88.1(-0.8)
RELA	\checkmark	\checkmark	71.2(+0.7)	90.4(+0.6)	93.9(+0.8)	90.3(+1.4)

Table 3: Performance of different methods on four relation extraction datasets. Results are all cited from public papers or re-implemented with official open-source code. RELA here is the implementation of BART-Synonym. <u>Underlined</u> results are previous state-of-the-art, **bold** results are the best performances RELA achieved. We left blank in BART-DC on the SemEval dataset since relation names in this dataset do not contain any similar writing style. Results of our methods are averaged over five random seeds, and the results are statistically significant with p < 0.05. We use the large version of BERT, RoBERTa, and BART in our experiments.

petitive performances compared with previous strong baseline models.

- 2. After enriching relation names, RELA obtains consistent improvements and achieve much better results than IRE-RoBERTa. We attribute this to RELA could learn more useful information from enhanced relation names. Interestingly, for the domain-specific dataset sciERC, RELA gains 1.4% F1-score improvements over IRE-RoBERTa, which is much bigger than the rest of the datasets. The lesson here is that RELA is more robust via label augmentation when original relation names are difficult to understand. This conclusion also can be learned from the comparison with LUKE. Although LUKE is pre-trained with a large external entity-annotated corpus, which helps LUKE to be more powerful on the dataset with commonly used relations, RELA outperforms LUKE by a large margin when dealing with domain-specific datasets, e.g., +2.9% F1-score on sciERC. The above results demonstrate that although the original relation name contains valuable information, it may not be enough for Seq2Seq methods. With the help of automatic label augmentation, RELA could strengthen the expressive power of Seq2Seq methods.
- 3. Compared with previous Seq2Seq-based RE architectures, although REBEL was pre-trained with a large external relational triplet extraction dataset, RELA still surpasses REBEL among all datasets. We guess pre-trained REBEL may not be suitable to generate relation names directly. TANL(T5) achieves better results on TACRED than RELA. However, it needs manually designed prompt and utilizes T5 as the backbone network, and the model size is much larger than RoBERTa-large or BART-large. To sum up, RELA achieves comparable results compared with previous excellent methods and can be trained with an aca-

demic budget. While being slightly worse than some techniques that are pre-trained with large external datasets or larger models, RELA's simplicity and effectiveness make it an ideal Seq2Seq baseline for relation extraction.

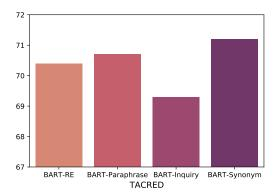


Figure 3: The Effectiveness of different Relation Name Extension Approaches on TACRED. Due to the space limitation, we only report the results on TACRED here. Full results on four datasets can be found in the Appendix A.4

3.5 The Effectiveness of different Relation Name Extension Approaches

We explore the performances of three different automatic label augmentation approaches in this subsection. Figure 3 shows that: 1) **Synonym** consistently outperforms other approaches and achieves remarkable improvements over BART-RE. 2) The improvements obtained from **Paraphrase** or **Inquiry** are mixed. **Paraphrase** could provide useful label augmentation information to some extent, while **Inquiry** is not. With detailed augmented information from all approaches,¹⁰ we find that **Synonym** could provide semantically close and correct supplementary information for each relation name. At the same time, **Paraphrase** and **Inquiry** usually generate some irrelevant information, which may not always be helpful for the Seq2Seq-based RE model. Insightfully, we notice that **Paraphrase** and **Inquiry** sometimes imitate associative thinking of human, generating some supplementary information like 'grew up' from original relation name 'city of birth' and 'real name' from original relation name 'person alternate name'. Unfortunately, this supplementary information may not always useful in the current scenario. To sum up, all augmentation methods could provide some supplementary information, and the **Synonym** is the most stable and effective one.

n	IRE-RoBERTa	BART-RE	RELA
8	60.3	66.7	72.3 (+12.0)
16	69.8	71.1	78.3 (+8.5)
32	73.4	73.8	80.5 (+7.1)
64	82.1	81.7	85.6 (+3.5)

Table 4: Low-resource Setting. Due to the space limitation, we only report results on the Google RE dataset, and similar trends emerge in other datasets. *n* means the sample number for each label. We randomly select training samples ten times and report the mean F1-score on the whole test set to reduce the randomness.

3.6 Low-resource Setting

Since RELA could learn more helpful information from automatic label augmentation, we believe RELA is more suitable for the low-resource setting. To verify our assumption, we conduct low-resource experiments on Google RE. We vary the number of training samples ranging from 8 to 64 for each label, and the comparison results with IRE-RoBERTa are shown in Table 4. We can observe that RELA outperforms IRE-RoBERTa by a large margin in all settings. These results indicate that our method has significant advantages for the low-resource setting. Besides, RELA is especially effective when the training sample size is very tiny, i.e., when each class only has 8 samples, RELA achieves 12.0% F1-score improvements compared with IRE-RoBERTa. We believe the label augmentation methods provide supplementary information for RELA when dealing with low-resource RE.

4 Analysis

In this research, we train our model in a Seq2Seq manner by generating relation names one by one. We are interested in the BART's behavior when dealing with different scenarios, i.e., relation extraction v.s. summarization. We visualize several training details on BART's hidden states and conduct some instructive conclusions. We find that: 1) BART exhibits totally different behaviors when dealing with RE and classical sequence generation tasks (e.g., summarization). Although trained by sequential cross-entropy loss, BART-RE and RELA are more similar to the classification method. 2) RELA could learn more separable relation representations than BART-RE via label augmentation.

4.1 Differences with Classical Sequential Generation Tasks

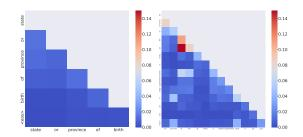


Figure 4: Average decoder self-attention weights among attention heads of different decoding steps (except $\langle bos \rangle$ tag). Left: BART-large for relation extraction; Right: BART-large for text summarization. The self-attention weights of the last decoder layer indicate that BART-RE shows less reliance on previous decoder inputs.

Dependency on Decoder Inputs One of the advantages of sequence generation methods is that previous decoder inputs are visible for the current decoder, thus it is helpful to generate fluent and accurate outputs. But in the case of RE, we find that BART does not pay much attention to previous decoder inputs. Actually, both RE and summarization models spend a high attention score on the $\langle bos \rangle$ tag. In Figure 4 we exclude the attention weight of $\langle bos \rangle$ tag to get a balanced weight distribution. It turns out that the self-attention weights of the BART-RE are much less than those of the summarization model. In another word, for the given relation name state or province of birth, when generating the token 'birth', BART-RE almost does not rely on previous decoder outputs. Instead, it is mainly dependent on the $\langle bos \rangle$ tag. This result indicates our previous statement that solving RE with Seq2Seq does not seem like an actual generation process. BART-RE just employs the representation of (bos) tag as a probe to generate relation names from encoder states.

The above conclusion also can be drawn from another perspective. We explored the cross-attention weights' distribution among each decoding step. In Figure 5, we employ cross-entropy to measure the similarity of the cross-attention weights' distribution. The results are in line with our expectation. The overall low cross-entropy of BART-RE indicates that the representations obtained from the self-attention mechanism have a high correlation in semantics. These representations do not contain much diverse information for generating relation names.

Similarity of Decoder Hidden States As shown in Figure 6, corresponding to low cross-entropy among cross-attention weights, the last decoder hidden state of BART-RE has a high score in the case of cosine similarity. Significantly, it is unusual that a preposition "of" and a noun "province" get so close in semantic space. On the other hand, the decoder

¹⁰Reader can find details in Appendix A.4

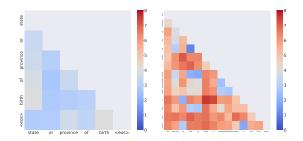


Figure 5: Cross-entropy of the cross-attention weights' distribution among decoding steps. In the BART-RE (Left), low cross-entropy indicates that the distributions of attention weights among different steps contain similar information, while summarization task (Right) has relatively unique cross attention weight distributions.

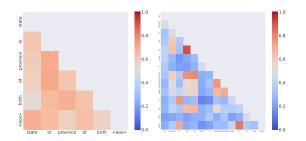


Figure 6: Cosine similarity of the last decoder hidden states between different decoding steps. Left: BART-RE; Right: summarization task. It is complementary to the Figure 5 in the previous subsection. Similar cross-attention weight distributions deduce to similar decoder hidden states.

hidden space is more like a classification space, where the tokens of the same relation belong to the same cluster instead of close in a semantic space.

4.2 Effects on Decoder Hidden States when Enriching Relation Names

In this subsection, we want to explore the changes in the decoder hidden states after enriching relation names. We visualize the last decoding layer of BART-RE and RELA by applying PCA. From Figure 7, we can see that BART-RE could distinguish different relation names in the semantic space. Meanwhile, RELA makes different relations more separable. We believe RELA learns more useful information from label augmentation and finally outputs better decoder hidden states.

5 Related Work

Most previous RE models are classification-based approaches. Early works on RE used machine learning with handcraft features or existing NLP tools. These method rely on taskspecific features and can not generalize well on differet RE datasets (Kambhatla 2004; Boschee, Weischedel, and Zamanian 2005; Qian et al. 2008; Nguyen, Moschitti, and Riccardi 2009; Nguyen and Grishman 2014; Zelenko, Aone, and Richardella 2003). Recently, researchers used several deep




Figure 7: Low dimension representations of average decoder hidden states (Corresponding label names: 0-city of residence, 1-city of death, 2-state or provinces of residence, 3-state or province of birth, 4-organization parent, 5-organization alternate name, 6-employee of). Left: BART-RE; Right: RELA. We find that the representations of different labels are further separated in RELA.

learning networks for relation extraction, from CNNs and LSTMs (Miwa and Bansal 2016; dos Santos, Xiang, and Zhou 2015; Wang et al. 2016; Guo, Zhang, and Lu 2019; Ye et al. 2019) to Transformer-based approaches (Soares et al. 2019; Yamada et al. 2020; Li et al. 2020; Xue et al. 2021; Zhou and Chen 2021; Roy and Pan 2021). These methods design novel components based on PLMs or pre-trained language model with external entity-annotated corpus, and chieves impressive results on several relation extraction datasets. In general, These models finally distinguish the relation between target entities via a classification layer.

Recently, some works have explored Seq2Seq approaches for RE tasks. REBEL (Cabot and Navigli 2021) pre-trained a BART-large model with weakly supervised external datasets, then designed triplets linearization to generate reasonable outputs. REBEL mainly focuses on joint entity and relation extraction. TANL (Paolini et al. 2021) is another great seq2seq-based method based on T5 model. They took structured prediction as a translation task and designed special prompts for different tasks.

Our research is orthogonal to all the above works. We attempt to solve RE from a sequence-to-sequence perspective by introducing the BART to generate the relation name and its augmented information directly. We want to explore the under-explored problem (Seq2Seq architecture for relation extraction with label augmentation) and provide some insights for future research.

6 Conclusion

In this paper, we first explore the advantages of utilizing sequence-to-sequence models for relation extraction task. We find that Seq2Seq architectures are capable of learning semantic information and correlation information from relation names. Then, we propose **R**elation Extraction with Label **A**ugmentation (RELA), a simply yet effective method to extend the relation names for better performances. Finally, we present an in-depth analysis of the BART's behavior when dealing with RE and provide insightful conclusions. We hope

that all these contents could encourage the community to make further exploration and breakthrough towards better Seq2Seq-based RE models.

Acknowledgements

This research is supported by the National Key Research And Development Program of China (No. 2021YFC3340101).

References

Beltagy, I.; Lo, K.; and Cohan, A. 2019. SciBERT: A Pretrained Language Model for Scientific Text. In Inui, K.; Jiang, J.; Ng, V.; and Wan, X., eds., *EMNLP-IJCNLP 2019*, *Hong Kong, China, November 3-7, 2019*. Association for Computational Linguistics.

Boschee, E.; Weischedel, R.; and Zamanian, A. 2005. Automatic information extraction. In *Proceedings of the International Conference on Intelligence Analysis*, volume 71. Citeseer.

Cabot, P. H.; and Navigli, R. 2021. REBEL: Relation Extraction By End-to-end Language generation. In Moens, M.; Huang, X.; Specia, L.; and Yih, S. W., eds., *Findings* of the Association for Computational Linguistics: EMNLP 2021, Virtual Event / Punta Cana, Dominican Republic, 16-20 November, 2021. Association for Computational Linguistics.

Cao, N. D.; Izacard, G.; Riedel, S.; and Petroni, F. 2021. Autoregressive Entity Retrieval. In *ICLR 2021, Virtual Event, Austria, May 3-7, 2021*. OpenReview.net.

Chen, Y.; Zhang, Y.; and Huang, Y. 2022. Learning Reasoning Patterns for Relational Triple Extraction with Mutual Generation of Text and Graph. In Muresan, S.; Nakov, P.; and Villavicencio, A., eds., *Findings of the Association for Computational Linguistics: ACL 2022, Dublin, Ireland, May 22-27, 2022.* Association for Computational Linguistics.

dos Santos, C. N.; Xiang, B.; and Zhou, B. 2015. Classifying Relations by Ranking with Convolutional Neural Networks. In *ACL 2015, July 26-31, 2015, Beijing, China, Volume 1: Long Papers*. The Association for Computer Linguistics.

Guo, Z.; Zhang, Y.; and Lu, W. 2019. Attention Guided Graph Convolutional Networks for Relation Extraction. In Korhonen, A.; Traum, D. R.; and Màrquez, L., eds., *ACL* 2019, *Florence, Italy, July 28- August 2, 2019, Volume 1: Long Papers*. Association for Computational Linguistics.

Hendrickx, I.; Kim, S. N.; Kozareva, Z.; Nakov, P.; Séaghdha, D. Ó.; Padó, S.; Pennacchiotti, M.; Romano, L.; and Szpakowicz, S. 2010. SemEval-2010 Task 8: Multi-Way Classification of Semantic Relations between Pairs of Nominals. In *SemEval@ACL 2010*.

Josifoski, M.; Cao, N. D.; Peyrard, M.; Petroni, F.; and West, R. 2022. GenIE: Generative Information Extraction. In Carpuat, M.; de Marneffe, M.; and Ruíz, I. V. M., eds., *NAACL 2022, Seattle, WA, United States, July 10-15, 2022.* Association for Computational Linguistics.

Kambhatla, N. 2004. Combining lexical, syntactic, and semantic features with maximum entropy models for extracting relations. In *Proceedings of the ACL 2004 on Interactive* *poster and demonstration sessions*, 22. Association for Computational Linguistics.

Lewis, M.; Liu, Y.; Goyal, N.; Ghazvininejad, M.; Mohamed, A.; Levy, O.; Stoyanov, V.; and Zettlemoyer, L. 2020. BART: Denoising Sequence-to-Sequence Pre-training for Natural Language Generation, Translation, and Comprehension. In *Proceedings of the 58th Annual Meeting of the Association for Computational Linguistics*, 7871–7880. Online: Association for Computational Linguistics.

Li, B.; Ye, W.; Huang, C.; and Zhang, S. 2021. Multi-view Inference for Relation Extraction with Uncertain Knowledge. In *Thirty-Fifth AAAI Conference on Artificial Intelligence, AAAI 2021, Thirty-Third Conference on Innovative Applications of Artificial Intelligence, IAAI 2021, The Eleventh Symposium on Educational Advances in Artificial Intelligence, EAAI 2021, Virtual Event, February 2-9, 2021.* AAAI Press.

Li, B.; Ye, W.; Sheng, Z.; Xie, R.; Xi, X.; and Zhang, S. 2020. Graph Enhanced Dual Attention Network for Document-Level Relation Extraction. In Scott, D.; Bel, N.; and Zong, C., eds., *Proceedings of the 28th International Conference on Computational Linguistics, COLING 2020, Barcelona, Spain* (*Online*), *December 8-13, 2020*. International Committee on Computational Linguistics.

Loshchilov, I.; and Hutter, F. 2019. Decoupled Weight Decay Regularization. In *ICLR 2019, New Orleans, LA, USA, May* 6-9, 2019. OpenReview.net.

Lu, Y.; Liu, Q.; Dai, D.; Xiao, X.; Lin, H.; Han, X.; Sun, L.; and Wu, H. 2022. Unified Structure Generation for Universal Information Extraction. In Muresan, S.; Nakov, P.; and Villavicencio, A., eds., *ACL 2022, Dublin, Ireland, May* 22-27, 2022. Association for Computational Linguistics.

Luan, Y.; He, L.; Ostendorf, M.; and Hajishirzi, H. 2018. Multi-Task Identification of Entities, Relations, and Coreference for Scientific Knowledge Graph Construction. In Riloff, E.; Chiang, D.; Hockenmaier, J.; and Tsujii, J., eds., *Proceedings of the 2018 Conference on Empirical Methods in Natural Language Processing, Brussels, Belgium, October 31 - November 4, 2018.* Association for Computational Linguistics.

Mao, Y.; Shen, Y.; Yang, J.; Zhu, X.; and Cai, L. 2022. Seq2Path: Generating Sentiment Tuples as Paths of a Tree. In Muresan, S.; Nakov, P.; and Villavicencio, A., eds., *Findings of the Association for Computational Linguistics: ACL* 2022, *Dublin, Ireland, May* 22-27, 2022. Association for Computational Linguistics.

Miwa, M.; and Bansal, M. 2016. End-to-End Relation Extraction using LSTMs on Sequences and Tree Structures. In *ACL 2016, August 7-12, 2016, Berlin, Germany, Volume 1: Long Papers.* The Association for Computer Linguistics.

Nguyen, T. H.; and Grishman, R. 2014. Employing Word Representations and Regularization for Domain Adaptation of Relation Extraction. In *Proceedings of the 52nd Annual Meeting of the Association for Computational Linguistics, ACL 2014, June 22-27, 2014, Baltimore, MD, USA, Volume 2: Short Papers.*

Nguyen, T. T.; Moschitti, A.; and Riccardi, G. 2009. Convolution Kernels on Constituent, Dependency and Sequential

Structures for Relation Extraction. In *Proceedings of the* 2009 Conference on Empirical Methods in Natural Language Processing, EMNLP 2009, 6-7 August 2009, Singapore, A meeting of SIGDAT, a Special Interest Group of the ACL.

Paolini, G.; Athiwaratkun, B.; Krone, J.; Ma, J.; Achille, A.; Anubhai, R.; dos Santos, C. N.; Xiang, B.; and Soatto, S. 2021. Structured Prediction as Translation between Augmented Natural Languages. In *ICLR 2021, Virtual Event, Austria, May 3-7, 2021.* OpenReview.net.

Paszke, A.; Gross, S.; Massa, F.; Lerer, A.; Bradbury, J.; Chanan, G.; Killeen, T.; Lin, Z.; Gimelshein, N.; Antiga, L.; Desmaison, A.; Köpf, A.; Yang, E. Z.; DeVito, Z.; Raison, M.; Tejani, A.; Chilamkurthy, S.; Steiner, B.; Fang, L.; Bai, J.; and Chintala, S. 2019. PyTorch: An Imperative Style, High-Performance Deep Learning Library. In Wallach, H. M.; Larochelle, H.; Beygelzimer, A.; d'Alché-Buc, F.; Fox, E. B.; and Garnett, R., eds., *NeurIPS 2019, December 8-14, 2019, Vancouver, BC, Canada.*

Qian, L.; Zhou, G.; Kong, F.; Zhu, Q.; and Qian, P. 2008. Exploiting constituent dependencies for tree kernel-based semantic relation extraction. In *Proceedings of the 22nd International Conference on Computational Linguistics-Volume 1*, 697–704. Association for Computational Linguistics.

Radford, A.; Wu, J.; Child, R.; Luan, D.; Amodei, D.; and Sutskever, I. 2019. Language Models are Unsupervised Multitask Learners.

Raffel, C.; Shazeer, N.; Roberts, A.; Lee, K.; Narang, S.; Matena, M.; Zhou, Y.; Li, W.; and Liu, P. J. 2020. Exploring the Limits of Transfer Learning with a Unified Text-to-Text Transformer. *J. Mach. Learn. Res.*, 21.

Roy, A.; and Pan, S. 2021. Incorporating medical knowledge in BERT for clinical relation extraction. In Moens, M.; Huang, X.; Specia, L.; and Yih, S. W., eds., *EMNLP* 2021, Virtual Event / Punta Cana, Dominican Republic, 7-11 November, 2021. Association for Computational Linguistics.

Saxena, A.; Kochsiek, A.; and Gemulla, R. 2022. Sequenceto-Sequence Knowledge Graph Completion and Question Answering. In Muresan, S.; Nakov, P.; and Villavicencio, A., eds., *ACL 2022, Dublin, Ireland, May 22-27, 2022.* Association for Computational Linguistics.

Soares, L. B.; FitzGerald, N.; Ling, J.; and Kwiatkowski, T. 2019. Matching the Blanks: Distributional Similarity for Relation Learning. In Korhonen, A.; Traum, D. R.; and Màrquez, L., eds., *ACL 2019, Florence, Italy, July 28- August 2, 2019, Volume 1: Long Papers*. Association for Computational Linguistics.

Sun, T.; Liu, X.; Qiu, X.; and Huang, X. 2021. Paradigm Shift in Natural Language Processing. *CoRR*, abs/2109.12575.

Sun, T.; Liu, X.; Qiu, X.; and Huang, X. 2022. Paradigm Shift in Natural Language Processing. *Int. J. Autom. Comput.*, 19(3).

Sutskever, I.; Vinyals, O.; and Le, Q. V. 2014. Sequence to Sequence Learning with Neural Networks. In Ghahramani, Z.; Welling, M.; Cortes, C.; Lawrence, N. D.; and Weinberger, K. Q., eds., *Advances in Neural Information* Processing Systems 27: Annual Conference on Neural Information Processing Systems 2014, December 8-13 2014, Montreal, Quebec, Canada.

Wang, L.; Cao, Z.; de Melo, G.; and Liu, Z. 2016. Relation Classification via Multi-Level Attention CNNs. In *ACL 2016*, *August 7-12*, 2016, *Berlin, Germany, Volume 1: Long Papers*. The Association for Computer Linguistics.

Xue, F.; Sun, A.; Zhang, H.; and Chng, E. S. 2021. GDPNet: Refining Latent Multi-View Graph for Relation Extraction. In *Thirty-Fifth AAAI Conference on Artificial Intelligence, AAAI* 2021, Thirty-Third Conference on Innovative Applications of Artificial Intelligence, IAAI 2021, The Eleventh Symposium on Educational Advances in Artificial Intelligence, EAAI 2021, Virtual Event, February 2-9, 2021. AAAI Press.

Yamada, I.; Asai, A.; Shindo, H.; Takeda, H.; and Matsumoto, Y. 2020. LUKE: Deep Contextualized Entity Representations with Entity-aware Self-attention. In *EMNLP 2020*.

Yan, H.; Gui, T.; Dai, J.; Guo, Q.; Zhang, Z.; and Qiu, X. 2021. A Unified Generative Framework for Various NER Subtasks. In Zong, C.; Xia, F.; Li, W.; and Navigli, R., eds., *ACL/IJCNLP 2021, (Volume 1: Long Papers), Virtual Event, August 1-6, 2021.* Association for Computational Linguistics.

Ye, W.; Li, B.; Xie, R.; Sheng, Z.; Chen, L.; and Zhang, S. 2019. Exploiting Entity BIO Tag Embeddings and Multi-task Learning for Relation Extraction with Imbalanced Data. In Korhonen, A.; Traum, D. R.; and Màrquez, L., eds., *ACL 2019, Florence, Italy, July 28- August 2, 2019, Volume 1: Long Papers*. Association for Computational Linguistics.

Zelenko, D.; Aone, C.; and Richardella, A. 2003. Kernel Methods for Relation Extraction. *Journal of Machine Learning Research*, 3.

Zhang, S.; Ng, P.; Wang, Z.; and Xiang, B. 2022a. REKnow: Enhanced Knowledge for Joint Entity and Relation Extraction. *CoRR*, abs/2206.05123.

Zhang, S.; Shen, Y.; Tan, Z.; Wu, Y.; and Lu, W. 2022b. De-Bias for Generative Extraction in Unified NER Task. In Muresan, S.; Nakov, P.; and Villavicencio, A., eds., *ACL 2022, Dublin, Ireland, May 22-27, 2022.* Association for Computational Linguistics.

Zhang, Y.; Zhong, V.; Chen, D.; Angeli, G.; and Manning, C. D. 2017. Position-aware Attention and Supervised Data Improve Slot Filling. In *EMNLP 2017*.

Zhou, W.; and Chen, M. 2021. An Improved Baseline for Sentence-level Relation Extraction. *CoRR*, abs/2102.01373.

A Appendix

A.1 Label Transformations of TACRED dataset for the Pilot Experiments

We show different labels for three BART-based models mentioned in §1 in Tabel 6. Specifically, **Relation Name** contains correct information, **Meaningless Token** does not include any meaningful information, and **Random Relation name** provides wrong information.

A.2 Performances with Different Number of Synonyms

We also investigate that if adding too more synonyms could achieve better performance. From Table 5 we can see that comparing with l = 0, adding synonyms could improve model's performance. However, more synonyms are not always better. l = 3 is worse than l = 2, this probably because too many synonyms may increase decoding difficulty, which can negatively affect the performance. To sum up, adding two synonyms for each relation name is a good choice for all.

l	Google RE	sciERC
0	93.3	88.8
1	93.5(+0.2)	89.8(+1.0)
2	93.9(+0.6)	90.3(+1.5)
3	93.8(+0.5)	89.3(+0.5)

Table 5: Model performances with different numbers of synonyms. l is the number of synonyms per relation name. When l = 0, we only use the original relation name as the generation objective, thus this setting is identical to BART-RE.

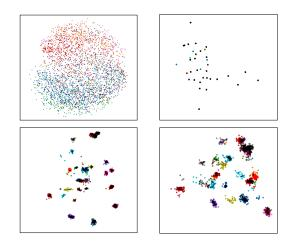


Figure 8: PCA low dimension representations of average hidden states (Different colors refer to different labels). Upper left: The last encoder states; Upper right: The decoder hidden states of decoding layer 1; Down left: The decoder hidden states of decoding layer 6; Down right: The last decoder states. BART decoder extracts vectors suitable for classification from scattered text representations.

A.3 The role of decoder in the model

To explore when hidden states become adequate for classification and find out what does decoder do while decoding, we investigate the encoder hidden states and decoder hidden states.

The result is shown in Figure 8. In encoding phase, average representations of texts perform almost uniform distribution, they still contain a lot of complex semantic information and cannot be used directly for classification. The states migration between decoder layer 1, layer 6 and final layer is a process to make the states gradually linearly separable. The decoding module maps the states from semantic space to classification space.

A.4 The Effectiveness of different Relation Name Extension Approaches

In this subsection, we report the effectiveness of different relation name extension approaches on four RE datasets in Figure 9. The conclusions here are the same as mentioned in §3.5. Synonym performs best among all the approaches, and Paraphrase usually better than Inquiry in most cases. While Inquiry may bring some noise into relation names and may have negative influences on the performance.

A.5 Different Generation Objectives for Model Variants.

We report the detailed generation objectives for all the model variants on four RE datasets, including BART-RE, BART-DC, BART-DS, BART-DB, BART-Paraphrase, BART-Inquiry and BART-Synonym. We hope these information can inspire researchers to explore more interesting and solid Seq2Seqbased RE systems.

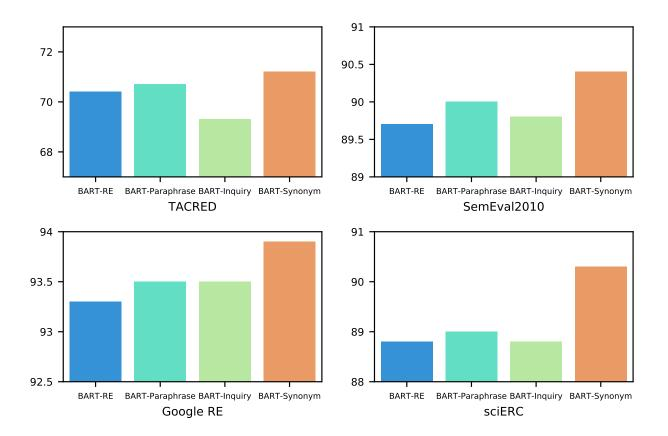


Figure 9: The Effectiveness of different Relation Name Extension Approaches on four datasets. The conclusions here are the same in the §3.5

Relation Name	Meanless Token	Random Relation Name
date of birth	cffff	religion
top member employee	ñ	cause of death
no relation	</td <td>person parent</td>	person parent
city of residence	*=-	organization alternate name
person parent	ö	country of birth
country of headquarters	'>>\\	city of headquarters
state or provinces of residence	ø	political religious affiliation
other family	=~=~	state or province of birth
city of birth	ú	charges
religion	û	city of birth
members	ü	children
spouse	cffffcc	dissolved
number of employees member	-1	country of death
origin	^{	title
title	ā	country of headquarters
political religious affiliation	,,,,	date of birth
state or province of death		origin
school attended	0:	state or provinces of residence
cause of death]=	country of residence
country of birth	GGGG	date of death
siblings	ć	no relation
employee of	=======	school attended
city of headquarters		number of employees member
children	1111	founded by
country of death		city of residence
shareholder	(\$	siblings
member of		website
organization parent		state or province of death
website	fff	subsidiary
age	(-	state or province of headquarter
dissolved	.>>	founded
state or province of birth	ē	member of
subsidiary	+++	other family
date of death		spouse
founded by		employee of
country of residence	0{	members
person alternate name	\$\$\$\$	city of death
city of death	$\sim \sim \sim \sim$	shareholder
state or province of headquarters)+	age
organization alternate name)+ >:	person alternate name
charges][organization parent

Table 6: Label transformations of TACRED dataset for the pilot experiments in §1.

BART-DC	BART-DS	BART-DB
date of birth	(- ā ē	cffff
top member employee	%](){ *=-	ñ
no relation	ć +++	</td
the city where live in	$\sim \sim \sim \sim \bar{a} \operatorname{cffff}$	*=-
the father or mather of	====][ö
has its headquarters in	öā\$\$\$\$	'>>\\
live in a state or province	— fff -l ā cffff	ø
other family	cffffcc ^{	=~=~
was born in a city	$\sim \sim \sim \sim \bar{a} \bar{e}$	ú
religion	>.	û
members	ñ	ü
spouse	ø	cffffcc
	1111 ā III (){	-1
	0.0	^{
title		ā
	(\$ č.>>	,,,,
died in a state or town		
school attended	-	0:
cause of death): ā ü]=
nationality	öāē	GGGG
		ć
	*=- ā	=======
located in	~~~~ā \$\$\$\$	
		1111
died in a country	öāü	
	>>/	(\$
member of	(){ ā	
parent company		
	=~=~	fff
	>:	(-
0	ú	.>>
	$-$ fff]= $\bar{a} \bar{e}$	ē
subsidiary		+++
		0{
		\$\$\$\$
	~~~~ā ü	$\sim \sim \sim \sim$
		)+
	-	>:
	()	][
was formed in	û	č
	top member employee no relation the city where live in the father or mather of has its headquarters in live in a state or province other family was born in a city religion members spouse number of employees member origin title political religious affiliation died in a state or town school attended cause of death nationality siblings employee of located in children died in a country shareholder member of parent company website age dissolved the birth place is a state or town subsidiary the time of when dead founded by residence country person alternate name city of death state or province of headquarters is also known as charges	top member employee no relation the city where live in the father or mather of has its headquarters in live in a state or province other family was born in a city religion members spouse number of employees member origin title political religious affiliation died in a state or town school attended cause of death nationality shareholder member of parent company website age dissolved the birth place is a state or town subsidiary the time of when dead founded by residence country person alternate name city of death state or province of headquarters is also known as charges $\langle \emptyset ] () \{ *=-$ $\dot{c} +++$ $\sim \sim \sim \bar{a} cffff$ $=== ][\ddot{o} \bar{a} \$\$\$\$\sim \sim \sim \bar{a} \bar{c}=== ][\ddot{o} \bar{a} \$\$\$\$\sim \sim \sim \bar{a} \bar{c}=== \bar{a}\sim \sim \sim \bar{a} \$\$\$\approx - \bar{a}\sim \sim \sim \bar{a} \$\$\$\$\Rightarrow  \dot{a} \ddot{u}\Rightarrow  == \bar{a}\sim \sim \sim \bar{a} \$\$\$\$= - \bar{a}\sim \sim \sim \bar{a} \$\$\$\$\$\Rightarrow  === - \bar{a}\approx - \bar{a}\approx - \bar{a} \$\$\$\$\$\Rightarrow  == - \bar{a}\approx \bar{a}\approx - \bar{a}\approx \bar{a}\approx - \bar{a}\approx \bar{a}\approx - \bar{a}= - =$

Table 7: Generation objectives for BART-RE, BART-DC, BART-DS and BART-DB on the TACRED dataset. This Table is the supplementary information for §3.3. Where BART-RE uses original relation names as the generation objectives. BART-DC, BART-DS and BART-DB drops correlation information, semantic information and both of them, respectively

BART-RE	BART-DC	BART-DS	BART-DB
compare	compare	$\sim \sim \sim \sim$	cffff
conjunction	conjunction	fff	ñ
evaluate for	evaluate	ö —	</td
feature of	feature	– cffffcc	*=-
hyponym of	hyponym of	(){ cffffcc	ö
part of	part	ē cffffcc	>>//
used for	used for	0:	ø

Table 8: Generation objectives for BART-RE, BART-DC, BART-DS and BART-DB on the sciERC dataset. This Table is the supplementary information for §3.3.

BART-Paraphrase	BART-Inquiry	BART-Synonym
compare, comparison, like	compare, state art, relation between	compare, contrast, comparison
conjunction, word, join	conjunction, lexicon driven, followed by	conjunction, link, joint
evaluate for, function, test	avaluate for test set error rate	evaluate for,
evaluate for, function, test	evaluate for, test set, error rate	evaluate, assess
feature of, information,	feature of, tag, feature	feature of, typical,
describe	reature of, tag, reature	characteristic,
hyponym of, meaning, value	hyponym of, for example, such as	hyponym of, narrower,
hypoligin of, meaning, value	hypoligin of, for example, such as	subordinate
part of, section, part	part of, more details, background	part of, component, segment
used for, use, apply	used for, by using, can use	used for, apply to, employ

Table 9: Generation objectives for BART-Paraphrase, BART-Inquiry and BART-Synonym on the sciERC dataset. This Table is the supplementary information for §2.2. Different phrases are separated by comma.

BART-RE	BART-DC	BART-DS	BART-DB
date of birth	birthday is on	): cffffcc û	cffff
education degree	education degree	1111 +++	ñ
institution	institution	*=-	</td
place of birth	was born in place	)+ cffffcc û	*=-
place of death	place of death	)+ cffffcc ][	ö

Table 10: Generation objectives for BART-RE, BART-DC, BART-DS and BART-DB on the Google RE dataset. This Table is the supplementary information for §3.3.

BART-Paraphrase	BART-Inquiry	BART-Synonym
date of birth, birth date, born	date of birth, years old,	date of birth, birthday,
date of birth, birth date, born	one founders	time of birth
education degree, college,	education degree, law school,	education degree, study,
student	from university	graduate
institution, group, community	institution, new york, click here	institution, organization, team
place of birth, born, family	place of birth, first appearance,	place of birth, birthplace,
place of birth, born, family	first time	born in a place
place of death, kill	place of death, died on, who died	place of death, deathplace,
death place	place of death, died off, who died	dead in a palce

Table 11: Generation objectives for BART-Paraphrase, BART-Inquiry and BART-Synonym on the sciERC dataset. This Table is the supplementary information for §2.2. Different phrases are separated by comma.

BART-Paraphrase	BART-Inquiry	BART-Synonym
date of birth, birth date, born	date of birth, henry bradford, state resident	date of birth, birthday, time of birth
top member employee,	top member employee,	top member employee,
top level, ceo	mf global, united states	chairman, president
no relation	no relation	no relation
city of residence,	city of residence,	city of residence,
live, urban	los angeles, east berlin	live in city, hometown
person parent,	person parent,	person parent,
parent, mom	philip mayer, kaiser	father, mother
country of headquarters	country of headquarters,	country of headquarters,
capital, government	hong kong, ghent university,	capital, city
state or provinces of residence, citizenship, residence	state or provinces of residence, paul gillmor, millender mcdonald	state or provinces of residence, hometown live in state province,
other family,	other family, saddam kamel,	other family,
family, relatives	two sons	uncle, aunt
city of birth,	city of birth,	city of birth, born in city,
birth city, born	grew up, born on	birth place
religion, belief, islam	religion, jewish ness, catholic church	religion, belongs to, believe in
members,group, partner	members, oic membership, coca cola	members, static, affiliates

BART-Paraphrase	BART-Inquiry	BART-Synonym
spouse, wife, husband	spouse, doing with, married	spouse, couple, wife
number of employees member, employee number, sum	number of employees member, nuclear suppliers, central american	number of employees member, total employees, employees
origin, source, root	origin, african american, prime minister	origin, nationality, background
title, character, name description	title, don know, no business	title, is a, honor
political religious affiliation, church, believe in	political religious affiliation, liberation front, moro national	political religious affiliation, religion, belief
state or province of death, state, dead	state or province of death, joseph meskill, henry sheldon	state or province of death, died in state or province, death place
school attended, student, college	school attended, law school, state university	school attended, studied in, graduated from
cause of death, die, killed	cause of death, heart failure, so ill	cause of death, reason of death, death reason
country of birth, born, birthplace	country of birth, boyle scotland, born glasgow	country of birth, born in country, birth place
siblings, brother, family members,	siblings, martin luther, impressed with	siblings, brother, sister
employee of, work, hired	employee of, white house, involved business	employee of, staff of, hire
city of headquarters, district, city	city of headquarters, highland capital, tool works	city of headquarters, located in city, central city
children, child, kid	children, two sons, years old	children, son, daughter
country of death, death of, disease	country of death, lebanon, caucus	country of death, death place, died in a country
shareholder, owner, person to hold	shareholder, yield, general atlantic	shareholder, stockholder, holds shares in
member of, have power, member of group	member of, red sox, universal studios	member of, member, member management
organization parent, hierarchy, parent organize	organization parent, carnival cruise, space center	organization parent, parent company, parent firm
website, url, http	website, http www, facebook com	website, url, site
age, year, time	age, year old, relationship between	age, year
dissolved, expulsion, dissolution	dissolved, liberty media, american basketball	dissolved, relieve, disband
state or province of birth, state, born	state or province of birth, harry dent, brigham young	state or province of birth, born in state province, birth place
subsidiary, subdivision, corporation	subsidiary, carnival, cruise lines	subsidiary, branch, affiliate
date of death, death date, period of	date of death, who had, first black	date of death, died time, death
founded by, created by, by origin	founded by, focus on family, jerusalem foundation	founded by, founder, originator
country of residence, town, citizen	country of residence, cannot here, there no	country of residence, live in country, motherland

BART-Paraphrase	BART-Inquiry	BART-Synonym
person alternate name, person alternate, name of alternate	person alternate name, real name, good friends	person alternate name, also known as, people alias
city of death, hell, city of death in,	city of death, prime minister, grand canyon	city of death, died in city, death place
state or province of headquarters, state, headquarters	state or province of headquarters, kennedy space, space center	state or province of headquarters, located in state province, provincial capital
organization alternate name, group title, name of	organization alternate name, liberation front, moro national	organization alternate name, also known as, organization alias
charges, function, element in list	charges,charged with, second degree	charges, convict, accuse
founded, author, established	founded, theme park, american parliament	founded, establish, build

Table 12: Generation objectives for BART-Paraphrase, BART-Inquiry and BART-Synonym on the TACRED dataset. This Table is the supplementary information for §2.2. Different phrases are separated by comma.