MProtect: Operating System Memory Management without Access

Caihua Li¹, Seung-seob Lee¹, Min Hong Yun², and Lin Zhong¹ ¹Yale University, ²Google

Abstract

Modern operating systems (OSes) have unfettered access to application data, assuming that applications trust them. This assumption, however, is problematic under many scenarios where either the OS provider is not trustworthy or the OS can be compromised due to its large attack surface. Our investigation began with the hypothesis that unfettered access to memory is not fundamentally necessary for the OS to perform its own job, including managing the memory. The result is a system called MProtect that leverages a small piece of software running at a higher privilege level than the OS. MProtect protects the entire user space of a process, requires only a small modification to the OS, and supports major architectures such as ARM, x86 and RISC-V. Unlike prior works that resorted to nested virtualization, which is often undesirable in mobile and embedded systems, MProtect mediates how the OS accesses the memory and handles exceptions. We report an implementation of MProtect called MGuard with ARMv8/Linux and evaluate its performance with both macro and microbenchmarks. We show MGuard has a runtime TCB $2 \sim 3 \times$ smaller than related systems and enjoys competitive performance while supporting legitimate OS access to the user space.

1 Introduction

Modern operating systems (OSes) have unfettered access to application (app) data. Such access has become problematic because the OS may not be trustworthy, due to the vulnerabilities from its large attack surface [1] or lack of trust in the OS provider. In recent years, many have attempted to ameliorate this problem via constructing a secure execution environment for processes, with virtualization [2–7], trusted execution environment (TEE) such as ARM TrustZone [8–10], and isolated execution environment such as Intel SGX [11–14].

All these developments invite an important question: *can modern OSes still work without unfettered memory access?* Prior works sidestep answering it by relieving the OS from managing memory used by a protected app, e.g., [7, 8], or resorting to nested virtualization, e.g., [2, 4–6].

This paper answers this question in two parts. First, using Linux as an example, we analyze how and why an OS accesses the user space (§2). We categorize the accesses into semantic vs. non-semantic. For non-semantic accesses, e.g., demand paging, the OS does not need to "understand" the memory content. In these cases, the OS can do its jobs even when the memory content is encrypted. For semantic accesses, e.g., system call (syscall) argument passing, however, the OS must "understand" the passed arguments and therefore access the memory as cleartext. We find that all cases of semantic access are well-defined, in terms of when and where.

Second, motivated by findings from the first part, we present a redesign of two major OS abstractions, namely virtual memory and virtual interpreter. This redesign, called MProtect (§5), does not use nested virtualization or any architecture-specific hardware but relies on a small, trusted software running at a higher privilege level, called the Guardian. Unlike prior works, the Guardian does not manage the memory used by protected apps or handle exceptions. As a result, MProtect provides a cleaner and more elegant foundation for protecting user-space data from an untrusted OS. MProtect's secure virtual memory (§6) provides an encrypted view into user space for arbitrary and non-semantic OS accesses and employs a lightweight capability system to mediate all semantic accesses. MProtect's secure virtual interpreter (§7) protects the execution context of sensitive processes and ensures their control-flow integrity. Along with a small set of changes to the kernel's interfaces for updating page tables and accessing user-space, MProtect allows the OS to manage memory without unfettered access. Because memory management is the foundation of all OS resource management, our work suggests that a modern Unix-like OS can be trivially modified to do all its job without unfettered memory access.

To validate MProtect, we build a prototype based on ARMv8/Linux called *MGuard* (§8). MGuard consists of three components: *Binary Adapter* that prepares a legacy app binary for protection, a set of small changes to the Linux kernel and its booting process, and a Guardian that runs in ARM EL3. MGuard's Guardian is $2 \sim 3 \times$ smaller than the TCB from related systems [2, 7, 8]. Our measurements with both macro and microbenchmarks show that MGuard achieves performance competitive with related systems while supporting all legitimate OS access to the user space (§9).

2 Case Study with Linux Kernel

We first use the Linux kernel as a case study of why and how the OS accesses user space. The case study not only motivates the design of MProtect but also provides necessary context to understand the limitations of related prior work. We note that others have studied user-space access by Linux kernel in the context of protecting the kernel from TOCTTOU attacks, e.g., most recently Midas [15]. The focus of that literature is on kernel vulnerabilities due to malicious users, not protecting users from an untrusted kernel.

We note that related systems such as TrustShadow [8] and BlackBox [7] do not distinguish between semantic and nonsemantic accesses: they make all memory frames used by a sensitive process/container disappear from the OS.

2.1 Non-semantic access

The vast majority of cases are concerned with the kernel moving user-space data. In these cases, the kernel does not need the semantics of the data being moved. We call such access non-semantic.

read/write syscalls This pair of syscalls are extensively used for data exchange with I/O, including the filesystem. The kernel is simply responsible for copying data between memory region pointed by the buf argument and the file.

Demand paging In the case of a page fault because the kernel loads file-backed pages on demand, the kernel calls the registered fault file operation to let the device driver prepare the frame, then updates the user page table to map the prepared physical frame to the user address space.

Swapping When the number of free physical frames is low, the kernel may swap out some cold user pages from the physical memory to the external storage like disk and invalidate the corresponding user page table entries. When the user process accesses a swapped out page, it triggers a page fault. The kernel swaps in the page to the physical memory, remaps it to the user address space, and lets the process continue.

Memory compression [16] Instead of swapping user pages to the external storage, the kernel can compress them after invalidating the associated page table entries. When next time the user process access a compressed page, the kernel decompresses the page and remaps it to the user address space.

Page migration To reduce the latency of accessing memory in a NUMA system or to mitigate the problem of memory fragmentation, the kernel may migrate the content of a physical frame to another and update the associated user page tables accordingly. Linux provides two syscalls, move_pages and migrate_pages, to move user pages among nodes.

2.2 Semantic access

In some cases, the Linux kernel does need to understand the user-space data it accesses. We say such accesses are *semantic*. All semantic accesses share three properties. First, they are *well-defined* in spatial (where) and temporal (when) boundaries. Second, the user process knows when and where the kernel access its address space. Third, the kernel reads/writes the user space through well-defined interface, namely, copy_to_user and copy_from_user. These properties are the foundations to our solution of semantic access (See §6.2).

Syscall argument passing The most common cases are argument passing in syscalls. For example, the kernel must understand pathname in an open syscall to open the file. In these cases, the kernel accesses the user space *during* the syscalls (when) and in the region defined by the arguments (where).

Most syscalls pass an argument in a single transaction. That is, the kernel copies the user data specified by the argument to the kernel space when it handles the syscall. The kernel does not monitor the user data afterwards. Prior works leverage this and copy the argument data into a buffer managed by the TCB at call time for the kernel to access later.

The futex syscall, however, is a notable exception that does not work with the buffer-based approach. When the futex syscall is invoked, the kernel syscall handler reads the user-space word specified by the futex in order to determine if and how the in-kernel wait queue for the futex should be updated. The kernel considers reading the futex and updating its wait queue as a critical section that must be done atomically, because other threads may update the futex concurrently.

Robust futex When a thread terminates unexpectedly while holding a futex, other threads waiting for the futex may end up waiting forever. Robust futex [17] solves this problem with a collaboration between glibc and the kernel. glibc creates and manages a list of all futexes held by the thread. The thread uses the syscall set_robust_list to inform the kernel where the head of the list is. When the thread terminates, the kernel traverses this list starting from its head.

clone syscall When a user process makes a clone syscall to create a new process or a new thread, it can set the CLONE_CHILD_CLEARTID flag (flags) and pass the address of the child thread identifier (child_tid) to the kernel. When the child exits, the kernel will clear the child thread identifier by writing to the address specified by child_tid. Another syscall set_tid_address is similar.

Call stack write In two cases, the kernel must write to the user-space memory defined by the call stack. First, when creating a process from a binary, the kernel must prepare its call stack by placing arguments at the bottom of the stack. Second, during signal handling, the kernel prepares the call stack (or signal stack) before handing control to a user-space signal handler. The signal handler can either use the call stack or an alternate *signal stack* (also in the user space), defined by the sigaltstack syscall when the signal handler is being established using the sigaction syscall. In both cases, the semantic write is well-defined in time and space.

3 Related Work

There is an extensive literature seeking to protect app data from untrusted OSes, which motivated our investigation. Existing works, however, took various shortcuts to achieve it without systematically addressing the OS design itself. Such shortcuts include (*i*) relieving the OS from managing the resources used by the protected app, e.g., Trustshadow [8] and BlackBox [7], (*ii*) relying on a large TCB below the OS, e.g., Hypervisor in Overshadow [2], (*iii*) source-level application changes, e.g., Ginseng [9], and (*iv*) relying on hardware feature that is not widely available, e.g., ARM TZASC in Sanctuary [10]. Because their goal is to protect application data, they either eschew or struggle to support legitimate access to user space by the OS.

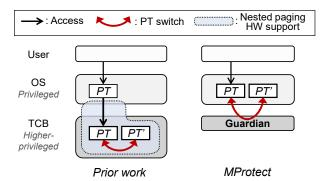


Figure 1: A very high-level comparison of MProtect's approach of mediation vs. that of indirection used in [2, 4, 6–8, 18]. In the latter, the TCB (*higher-privileged*) must manage the additional layer of address translations and its page tables (PTs). In contrast, in MProtect, all the PTs are still in the OS (*privileged*) while the TCB (*Guardian*) only mediates their use and updates, without needing special hardware support. Similarly MProtect also have the interrupt vector tables in the OS while the TCB only mediates which one to use depending on whether the interrupt d process is sensitive or not, unlike prior work in which the interrupt vector table is inside the TCB, e.g., [4, 6, 8].

Below we focus on three representative examples for reasons that will become clear later and refer interested readers to [7,9] for a recent overview of this literature.

Overshadow [2] protects unmodified applications from an unmodified OS, using a hypervisor as the TCB. While often justly criticized for its use of hypervisor [7], Overshadow pioneered two ideas. First, goal-wise, it provides the OS an encrypted view for non-semantic access to user space, a goal eschewed by much of the following work [7,8] but important for the OS to continue to manage resources allocated to a protected process. Second, solution-wise, it uses an additional layer of page table supported by nested virtualization hardware, which is adopted by many later works [4, 6, 7]. As illustrated by Figure 1, we adopt the goal but use a different solution. Most recently, BlackBox [7] develops the virtualization-based solution further by substantially reducing the TCB running in the hypervisor mode and expanding the protection from a process to a container. BlackBox, however, does not allow non-semantic access by the OS: once a physical memory frame is allocated to a secure container, it disappears from the OS's view. As a result, many OS functions will stop working for these frames, e.g., swapping, memory compression [16], page migration and its related syscalls like move_pages and migrate_pages.

Instead of using the hypervisor mode for TCB, another line of work leverages ARM's TrustZone technology [19]. TrustShadow [8] runs a protected process inside the Secure World that is isolated from the OS in the Normal World by hardware. The memory used by the protected application is allocated in the Secure World and as a result, disappears from the OS, just like in BlackBox.

Without systematically addressing access to user space by the OS, these works rely on ad hoc solutions that are incomplete and inefficient. To support syscall argument passing, they creates a per-thread buffer that is accessible by the OS and let the TCB copies data between the buffer and the user space. This approach is inefficient because it requires an additional memory copy. More importantly, it requires the TCB to manage the memory used by the buffer. Because the size of argument can be large and is impossible to know statically, the TCB has to either dynamically allocate the memory for the buffer, which increases the TCB size, or statically allocate a buffer large enough for all possible arguments, which is inefficient. This is particularly problematic as the buffer is also used for buf of read()/write().

While this buffer-based approach could be used to support call-stack write, it does not work for futex. It would require that the TCB copies the futex value into the buffer, the kernel then reads the buffer and updates the wait queue atomically, which is extremely difficult if possible at all. Not surprisingly, existing works support the futex syscall in various hackish ways. For example, Overshadow implements the futex syscall handler inside the TCB (the hypervisor) while BlackBox modifies the OS so that the OS will invoke the TCB to access the futex.

MProtect's goal of OS memory management without access is related to that of confidential virtual machines (VM) in HypSec [4] and TwinVisor [6]: hypervisor memory management without access. MProtect's goal, however, is more difficult than confidential VM, for two reasons. First, the interface between the OS and user processes is much wider and richer in semantics than that between a hypervisor and virtual machines. There are 55 hypercalls in Xen [20,21] and 27 in Hyper-V [22] while more than 400 syscalls in Linux [23,24]. Second, like Overshadow [2], confidential VM works leverage nested virtualization support, i.e., the additional address translation for VMs, which is eschewed by MProtect.

4 Threat Model and Design Space

Before presenting MProtect, we first describe the threat model it defends against, the constraints we subject it to, and the requirements it demands from the underlying hardware and software system, which together define its design space.

Trusted Computing Base (TCB) and Threat Model We trust the hardware and software in a higher privilege level than the OS, called the Guardian. We also trust the tools and libraries used by the developers. We do not trust the OS or any other software running in lower privilege levels.

We aim at protecting the confidentiality and integrity of application data, against any adversaries that can compromise the OS. Toward this goal, we must also protect code integrity and control flow integrity of the applications, to fend off attacks such as return-oriented programming. As a side effect, we protect application code confidentiality as well.

Table 1: Popular modern architectures support the architectural requirements of MGuard.

Requirement	x86	ARM	RISC-V
A1	Hypervisor mode	Hypervisor and monitor modes	Machine mode
A2	VM control structure (VMCS)	TVM in her register	TVM in mstatus register
A3	Hypervisor call (vmcall)	Trap of control register (e.g., ctr) access	Environment call (ecall)

We do not protect the data sent to or received from the outside of a process, such as I/O and inter-process communication. Like the authors of HypSec [4] and Blackbox [7], we believe such data is better protected end-to-end [25].

We defend against memory mapping related Iago attacks, which means it checks the return value of system calls like *mmap* and *brk*. However, MProtect does not defend against denial-of-service (DoS) attacks. Physical and side-channel attacks are out of scope of this paper. Unlike solutions that keep data encrypted in memory, e.g., Ginseng [9] and those based on Intel SGX, we do not defend against cold boot attacks as it stores data in cleartext in memory.

Constraints MProtect has two absolute constraints. (*i*) First, it must support unmodified applications. We believe that protecting application data should be transparent and orthogonal to app development and should support app binaries that already exist. (*ii*) Second, it must support all major architectures and therefore eschew features that are available only in some specific architectures, e.g., TZASC in ARM.

Beyond the two absolute, MProtect must balance between changes to the OS and the size of the runtime TCB. While it is desirable to keep both small, when we have to choose one over the other, we choose a small runtime TCB. MProtect is able to achieve $2 \sim 3 \times$ smaller in both size of runtime TCB and OS modifications.

Protecting application data should not come with prohibitively high overhead. Since non-sensitive apps in the same systems may not require protection, they ideally should pay little or no performance penalty.

Requirements MProtect has three requirements for the architecture. x86, ARM, and RISC-V all meet these requirements as shown in Table 1.

- *A1.* A programmable privilege mode higher than what the OS is running in.
- A2. A way to trap updates of the virtual memory control registers into the higher privilege mode.
- *A3.* A mechanism with which an application can invoke the higher privileged software, bypassing the OS.

MProtect has three requirements for the software system.

- *S1.* The system is booted securely, which means the integrity of the Guardian and the OS is guaranteed during boot up. After the booting, however, the OS can be compromised.
- *S2.* The sensitive data in application binaries is not available for and tamper resistant to the OS. This can be achieved with encryption, like in BlackBox [7], or secure storage, like in Overshadow [2].

S3. There is a way to invoke the higher privilege software before the sensitive application can run. This can be achieved via altering the entry point in binaries, like in BlackBox [7], or with a special loader, like in Overshadow [2].

In §8, we will present an ARMv8/Linux-based prototype that meet all these requirements.

5 Design of MProtect

The constraints, requirements, and threat model described above collectively define the design space for a system in which the sensitive process data is protected from the OS. We now provide an overview of a specific point in this design space, called MProtect. We will elaborate the two key abstractions of MProtect in §6 and §7 and present a prototype implementation in §8.

5.1 Key Abstractions

Fundamentally, MProtect secures two abstractions supported by the OS for a sensitive process: virtual memory and virtual interpreter. MProtect's *secure virtual memory* (§6) provides an encrypted view into user space for arbitrary and non-semantic OS accesses and employs a lightweight capability system to mediate all semantic accesses. MProtect's *secure virtual interpreter* (§7) protects execution context of sensitive processes and ensures their control-flow integrity.

5.2 Key Insights

MProtect is based on two key insights. First, all software, including the OS, addresses memory *virtually* by way of the MMU and page tables. Therefore, by depriving the OS of capabilities to bypass the MMU and to arbitrarily modify the page table base address register and page tables, MProtect controls what virtual memory the OS sees, or *blindfolds* it. While in ordinary OSes, the OS accesses the user space via the same user page table as the process itself, MProtect forces the OS to use its own user page table, called cloak page table, for non-semantic and arbitrary access.

Second, the OS relies on the interrupt vector table to handle exceptions. By depriving the OS of capabilities to modify the interrupt vector table, MProtect ensures its own version of interrupt vector table is used when an exception interrupts the execution of a sensitive process.

Both insights rely on Architecture Requirements A1 and A2. Any attempt by the OS to update the virtual memory control registers, including page table base address register, will trap into the higher privilege level. MProtect also introduces a small change to the OS where the latter updates a page table, e.g., set_pte() in Linux. The change invokes software in the higher privilege level, called *Guardian*.

Simple and small, the Guardian checks the attempts by the OS and performs a small set of sensitive operations on behalf of the latter, e.g., updating the page table. Specifically, the Guardian makes sure that frames hosting page tables and interrupt vector tables are never mapped as writable in any page table; and frames hosting sensitive user data are never mapped in page tables other than their owner's user page table. Unlike the TCBs from prior works, MProtect's Guardian does not manage memory used by protected processes or handle exceptions for them. Figure 1 contrasts MProtect's approach of mediation with that of indirection taken by prior work.

By allowing changes to the OS, MProtect can substantially reduce the size and complexity of the TCB (i.e., the Guardian), as compared to Overshadow [2]. Leveraging Architecture Requirement A3, MProtect further employs user-space trampolines to invoke the TCB so that the size and complexity of OS changes are also reduced, as compared to BlackBox [7]. As MProtect must support existing binaries, such user-space trampolines can be added as a shim, either to the binary, as in BlackBox [7] and our prototype, or to the loaded program, as in Overshadow [2]. MProtect employs two user-space trampolines: one traps into the Guardian when a sensitive process is created from the binary and the other when the OS returns to a sensitive process after exception handling (See §7).

5.3 Guardian

The Guardian is the software TCB running in a higher privilege mode. It is similar to a hypervisor underneath the OS, which does not interfere with the OS's normal functionality except intercepting sensitive operations. But unlike a hypervisor, the Guardian does not manage resources or handle exceptions for a protected process; nor does it rely on nested paging hardware support, so it is much smaller in code size. The Guardian disallows any mapping to the frames hosting Guardian's own memory. As a result, the Guardian protects itself from the rest of the system without relying on any architectural specific hardware support, e.g., ARM TZASC, beyond the MMU. The Guardian is re-entrant and can be concurrently invoked from multiple threads running on different cores.

The Guardian identifies a process by the base address of its page table and a thread within a sensitive process by the value of the stack pointer (SP). Notably, it does not trust the unique process identifier (PID) assigned to each process by Unix-like OSes.

ABI The Guardian has a narrow ABI that includes seven entry points. (1) vmcr_trap is invoked when a virtual memory control register is being updated. (2) exception is invoked from the secure interrupt vector table when an exception happens to a running sensitive process, which does preparation work to secure the exception handling by the OS. (3) Three entry points are invoked directly by the OS by code inserted to the OS: set_pts when the OS tries to update a page table; free_pgd when after a sensitive process exits, the OS has reclaimed the memory used by its page tables; and memory_move for semantic access by the OS. (4) The last two are invoked from user-space trampolines: process_start when a sensitive process is being created and process_resume when a sensitive process is being resumed after exception handling.

Bookkeeping The Guardian tracks necessary information of physical frames and sensitive processes, without relying on the data structures in the OS.

- *physical frame information* tells if a frame hosts sensitive data and its reference count across all page tables.
- *sensitive process information* include per-process (1) base addresses of the page tables; (2) address of user-space trampolines; (3) secret keys for encrypted view; (4) capability list for semantic access; (5) execution context when preempted; (6) a list of 3-tuple, i.e., (start, end, permission), which represents the range of a virtual memory area and if it is read-only or read/writable.

To remain small, the Guardian does not take up any responsibility of memory management. The memory used for physical frame information is fixed and allocated statically since system boots, about 8 MB in our prototype with 4 GB main memory. The memory used for sensitive processes is proportional to the number of sensitive processes. The Guardian can store it in a reserved area in the user space of the process, like in Overshadow [2], or use statically allocated memory for simplicity like in our prototype (§8.3), in which a few MB would be enough for thousands of sensitive processes.

6 Secure Virtual Memory

MProtect's secure virtual memory has two complementary parts: (1) an encrypted view into user space for non-semantic access by the OS and (2) a light-weight capability system that allows semantic access into the user space by the OS. Notably, the OS is still fully responsible for virtual and physical memory management.

6.1 Coherent Encrypted View

Inspired by Overshadow [2] but using a more efficient design, MProtect provides an encrypted view of the user space to the OS for all accesses beyond semantic ones. When control transfers from the sensitive process to the OS (see §7), the Guardian intervenes and ensures that the OS uses the cloak page table by setting the page table base address register accordingly. If the OS attempts to read the user space without going through the Guardian or a user-granted capability, it gets the encrypted view, supplied by the cloak page table. A page in the encrypted view is encrypted with a processspecific key generated by the Guardian and is coherent with its counterpart in the (cleartext) user view. MProtect achieves negligible overhead for the common cases in which only the process accesses its own user space, by lazily updating the encrypted view.

We next describe how MProtect achieves the coherence and tracks the ownership of an encrypted page for secure data movement by the OS. **Coherence** Coherence is necessary only when a page is mapped in both the encrypted and user views, each with a physical frame. Logically, these two physical frames should host the same data, except that one is the encrypted version of the other. While the encrypted view is readonly for the OS, the process can read and write the user view by default.

MProtect must maintain the coherence between the two views to deal with potential updates in the user view. MProtect achieves this by marking the page-table entries of a double-mapped page read-only. When the process writes into a double-mapped page, it will produce a permission fault and trap into the Guardian, which invalidates the corresponding page-table entry in the encrypted view and then let the write go through, as the page is no longer double-mapped but user-only. To control the frequency of transition between double-mapped and user-only, the Guardian suspends the reading OS thread for one scheduler interval when the page transits from double-mapped to user-only.

This design has two benefits. First, it allows unfettered concurrent reads by the process and the OS. This contrasts the design of Overshadow [2] that switches between the two views to serialize the reads by the OS and the process, with encryption/decryption for each switch. Second, it avoids race conditions when the OS reads a user page that is writable by the process. We note that legitimate OS accesses to user space usually take measures to avoid race conditions themselves. For example, for page migration, the Linux kernel unmaps a page from the user page table before moving it. As a result, MProtect does not need to suspend the OS thread for them.

Ownership and Integrity Once a page is in the encrypted view, the OS can move or share it as usual, e.g., page migration. At the same time, MProtect must track the ownership and protect the integrity. MProtect does so by maintaining a pair of process-specific secret keys, for encryption and signature respectively. When an encrypted page is created, the Guardian generates a signature for the page and stores the signature to the reserved area in user space, indexed by the virtual page number. On the other hand, when a page is mapped to the user space, e.g., when the OS swaps back a page from the disk, the Guardian computes the signature of the page and compares it against that stored signature.

The cryptography operations, including both encryption and signature, are expensive and lead to the major overhead in our prototype implementation of MProtect (§9).

6.2 Capability-based Semantic Access

Unlike prior works where semantic access is supported in a case-by-case manner, MProtect supports all semantic accesses with the same capability system, without extra copying. The use of capability for access control is motivated by two insights from the case study presented in §2. First, semantic accesses to user space by the OS are well-defined in time and space, and the user process explicitly grants the permission via the system call interface. Second, the OS accesses the user

space via a set of narrow and stable in-kernel interfaces as in both the Linux and FreeBSD kernel [26, 27], for security reasons [28]. These interfaces are stable and date back to Linux kernel v2.2 and FreeBSD v2.2.1.

In the light-weight capability system, a capability to access user space in cleartext is created and checked by the Guardian. A capability is a contiguous region in the user address space specified by a 4-tuple (addr, size, rw, life) where addr is the start address of the region, size size in byte, rw a bit indicating if it is read-only or read/writable for the kernel, and life either the thread identifier, i.e., the stack pointer, which indicates the lifetime of the capability ends with the return of the exception, or the base address of the stack which indicates a long-lived capability. The Guardian maintains a list of capabilities for each sensitive process.

Lifetime of Capability A user process grants the kernel capability to access its address space when it makes system calls that pass pointer-based arguments. Because a sensitive process's system call already traps into the Guardian (see §7), the Guardian creates the capability by extracting information from sensitive context according to the system call semantics, detailed below. The Guardian identifies the system call from control registers and syscall ID, e.g., exception syndrome register (ESR) and general purpose register X8 in ARMv8-A. The Guardian refers to a table, translated from the system call header file, describing mappings from the syscall ID to a set of metadata specifying the 4-tuple capability. Upon the return of the syscall, which also traps into the Guardian (See §7), the Guardian destructs the capability that ends with the syscall, indicated by life. Beyond the common cases of syscall arguments, robust futex and clone require longlived capabilities as discussed in §2. These capabilities are destructed when their owner threads terminate.

Capability checking and access The Unix-like OSes always access user space data with care, through narrow and stable interfaces such as copy_from_user [26]. MProtect modifies the implementation of these interfaces so that the Guardian is invoked to check the capability. Once the Guardian verifies the capability, it copies the data between the user and kernel space according to the request. Since there is no extra copying as in the buffer-based approach used in prior work [2, 7, 8], MProtect's approach is both more efficient and more general, supporting all cases of semantic access, including futex.

7 Secure Virtual Interpreter

In addition to virtual memory, a modern OS provides the abstraction of virtual interpreter [29]: a process believes its sequence of instructions are interpreted in order without disruption, while the OS can interrupt or even suspend its execution. The mechanism used by modern OSes to interrupt the process execution is exception. When an exception happens, the process execution is suspended. The CPU switches into the kernel mode and the OS saves the process context to the memory (stack) and executes the exception handler indexed in

the interrupt vector table by the exception type. When the OS finishes handling the exception, it may return to a suspended process by restoring the latter's context. This, however, gives the OS an opportunity to access the execution context or even the entire user space *without* using the user page table but via compromising the control-flow integrity of the process, e.g., return-oriented programming (ROP) attacks [30].

Suspension with Secure Interrupt Vector Table To secure the execution context, the Guardian must be invoked before the OS gains control. MProtect realizes this by using a secure interrupt vector table for sensitive processes by setting the vector base address register properly, in place of the interrupt vector table used by the OS for non-sensitive processes. The secure interrupt vector table is an exact copy of the interrupt vector table with one extra instruction invoking the Guardian (exception() ABI) before calling the corresponding exception handler. The Guardian saves the context to a reserved area in the user space, which is already protected by the secure virtual memory, or to its own memory like in our prototype. It then clears the registers, sets the page table base address register to the cloak page table, sets the vector base address register back to the original interrupt vector table, and finally handles the control to the exception handler.

MProtect's approach to invoke the TCB at exception contrasts those taken by prior works. For example, BlackBox [7] uses a single, modified interrupt vector table that traps all exceptions into the TCB regardless of whether the running process is sensitive or not. MProtect's design of dual vector tables avoid unnecessary overhead for non-sensitive processes. Ginseng [9] modifies the interrupt vector table at *runtime* to invoke the TCB, incurring higher overhead at runtime.

Resumption with Trapped Return When the OS resumes the execution of a sensitive process after it handles an exception, it simply returns control to the process starting with the saved program counter. There is no obvious point that the Guardian could intervene. MProtect solves this problem with a simple mechanism called trapped return. When the Guardian clears the context after saving it to the secure stack, it sets the exception link register, which is supposed to contain the program counter of the interrupted process, to the user-space trampoline that invokes the Guardian ABI process_resume(). As a result, when the OS returns control back to the process, it unknowingly returns control to the code that invokes the Guardian. The Guardian will then restore the actual context from the secure stack, switch the cloak page table back to the user page table and the normal interrupt vector table back to the secure one, before returning control to the process resuming from the saved program counter.

Trapped return does not require OS modification and is more efficient, flexible, and general than the solutions adopted by prior works. For example, BlackBox [7] traps all returns from exception handling into the TCB, regardless of whether the process is sensitive or not. MProtect uses trapped return

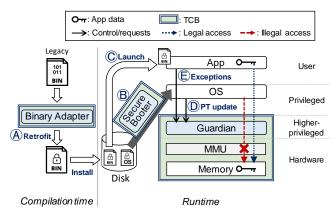


Figure 2: **Overview of MGuard.** MGuard's Binary Adapter retrofits and encrypts binary for a sensitive application. The Guardian protects data from OS's access with mediation. (PT: page table, MMU: memory management unit)

only for sensitive processes.

8 Implementation of MGuard

In order to validate MProtect, we prototype it based on Linux kernel v5.5 and ARMv8-A architecture. The prototype, called MGuard, is a refinement of MProtect because it must make choices that are left open by MProtect. MGuard has a smaller runtime TCB and fewer OS modifications, i.e., $2\sim3\times$ smaller number of lines of code (LOC), compared to related works [2, 7, 8] that also support legacy binaries.

MGuard consists of three parts: Binary Adapter, Secure Booter and Guardian as shown in Figure 2. The Binary Adapter prepares the binary by encrypting all loadable segments and adding a segment for the two user-space trampolines (§5.2) as well as other segments to be used by the Guardian (A). The Secure Booter prepares the entire system via secure boot so that the OS cannot bypass the MMU or arbitrarily switch page tables (B). This is achieved by configuring the processor such that the MMU is enabled and that any update to virtual memory control registers, i.e., the system control register and the page table base address register, is trapped into the Guardian (§5.2). We implement *Secure Booter* as part of the ARM Trusted Board Boot process [31], introducing 25 lines of C and assembly code to Linux kernel and 57 lines of Rust code to ARM trusted firmware.

8.1 Binary Adaptation

MGuard assumes the developer and the Guardian have their own public-private key pairs and they know each other's public key. The developer uses the public key to prepare the binary via the Binary Adapter. The Binary Adapter generates two symmetric keys and uses them to encrypt and sign the loadable segments. It further encrypts the symmetric keys with the Guardian's public key and embeds the encrypted keys into the binary so that the Guardian can exclusively obtain the keys to verify the integrity of the segments and decrypt them to create a sensitive process. The Binary Adapter adds the following segments into the binary and modifies the entry point in the binary header.

- The signature segment contains signatures of the loadable segments. The Guardian uses these signatures to check the integrity of the corresponding segments.
- The trampoline segment includes two trampolines that invoke the Guardian ABI process_start and process_resume, respectively. The Binary Adapter sets the entry point to the trampoline to process_start so that the Guardian intervenes to create a sensitive process. The process_resume trampoline is for resuming execution of a sensitive process after returning from an exception (§7).
- The metadata segment contains metadata used by the Guardian during sensitive process initialization. It includes a copy of program headers, original entry point, encrypted symmetric keys, and the signature of the above data, signed with the Binary Adapter's private key.
- The Binary Adapter further reserves a memory areas as a bss segment to store signatures generated at runtime.

We note that our trampoline segment only contains four instructions, which is far smaller than the shim introduced in Overshadow [2] by 3 to 4 orders of magnitude. Our implementation of *Binary Adapter* includes 256 lines of C code, plus a cryptography library with 2.3K lines of C and assembly code imported from the Google BoringSSL project [32].

8.2 OS Modification

To realize MProtect's design, MGuard introduces 150 LOC to the Linux kernel, which is half of that in TrustShadow [8] and one third of that in BlackBox [7]. Most modifications are for the secure virtual memory (§6) and take place below the interfaces and data structures that have been stable since early days of the kernel. We next describe the few key changes.

Trapping Page Table Updates (§5.2) MProtect requires that all page table updates must be trapped into the Guardian. To achieve this, MGuard modifies the implementation of low level stable kernel interfaces like set_pte to add trampolines into the Guardian. We note these interfaces have been stable since Linux kernel 2.0 and the modification is 40 LOC. Because Linux pre-fetches up to 16 pages around the address that triggers a read data abort [33], instead of trapping page table updates one by one in set_pte, we add another two low level interfaces, set_ptes that batches page table updates into a per CPU buffer and commit_updates that invokes the Guardian to serve the batched requests and empties the buffer, to be compatible with the kernel optimization. We note that this optimization only works when multiple page table updates are made in the same critical section.

Cloak Page Table for Encrypted View (§6.1) MProtect mandates that all OS attempts to read the user space, unless going through the Guardian with a user-granted capability, must get the encrypted view, therefore requiring the use of the cloak page table. To achieve this, MGuard modifies the Linux kernel at three places with a total of 70 LOC. First, we add the base address of the cloak page table, namely c_pgd, along side that of the user page table, i.e., pgd, in the memory descriptor mm_struct. By default, the c_pgd of the init process is set to zero and a forked process inherits the c_pgd value from its parent in dup_mm during process creation. As a result, a process by default is non-sensitive and its c_pgd is zero. When preparing a sensitive process, the Guardian sets its c_pgd to a non-zero magic number. Second, we modify the kernel logic to create a cloak page table for a sensitive process (non-zero c_pgd), when it is either loaded from a sensitive binary or forked from a sensitive process. Finally, we modify the kernel logic for user-space page fault handling: the kernel updates the cloak page table if the page fault is triggered by the OS, which is indicated by a bit in the flags parameter of the page fault handler, i.e., FAULT_FLAG_USER.

Semantic Access (§6.2) To support semantic access by the OS to the user space, we modify the implementation of intrakernel interfaces like copy_from_user [26], which have been stable since Linux kernel v2.2. The added code invokes the Guardian to check the capability and perform the copy on behalf of the kernel. This incurs a modification of 12 LOC.

8.3 Guardian Implementation

We implement the Guardian on top of the ARM trusted firmware that runs in EL3. Unlike related works also based on ARM [6, 8, 10], our implementation does not rely on any ARM-specific feature, e.g., TZASC, or any software in the Secure World beyond the ARM trusted firmware.

Our implementation clearly separates knowledge from logic and safe Rust from unsafe code. Knowledge includes 121 lines of safe Rust code to generate capabilities for system call argument passing. Logic-wise, the implementation includes 1200 lines of safe Rust, 340 lines of assembly code / unsafe Rust for privilege level switching and direct access to hardware registers. The Guardian also uses the cryptography library imported from the Google BoringSSL project [32].

Because related systems like BlackBox support different sets of features, it is only fair to compare the size of TCB code that supports the common features: our mediation of page table and the capability system are 350 and 270 LOC respectively, while their counterparts in BlackBox [7], i.e., NPT management and syscall interposition, are both 1,000 LOC. Moreover, MProtect requires only seven TCB ABIs, less than half of BlackBox [7] for the reason we will reveal later.

Guardian ABI Invocation As described in §5.3, Guardian's ABI can be invoked by hardware, the kernel, and the user space. When TVM in HCR_EL2 is set, any attempt to modify virtual memory control registers will be trapped into the Guardian (vmcr_trap) with EL2 as a stepping stone (A2 in §4). The secure interrupt vector table and the kernel invokes the Guardian ABI (exception, set_pts, free_pgd, and memory_move) with the SMC instruction.

There is no instruction on ARMv8-A that a sensitive process (in EL0) can use to directly invoke the Guardian ABI. As a result, we use EL2 as a stepping stone for invoking process_start and EL1 as an optimized version for process_resume (A3 in §4). On our silicon, EL1 is much more efficient than EL2 as the stepping stone, as is obvious from the measurement presented in Table 2. To leverage this, we implement the interrupt vector table switch slightly different from the design of secure interpreter (§7). The switch takes place in vmcr_trap depending on if the associated process is sensitive, instead of switching in every suspension and resumption. And thus, since the secure interrupt vector table is in use during trapped return, a sensitive process can be trapped into the Guardian (in EL3) via invoking a non-existing system call to trigger an exception. This optimization does not work for invoking process_start when a sensitive process is being created, because the secure interrupt vector table is not yet in use. When the TID2 in HCR EL2 is set, a sensitive process can be trapped into EL2 by accessing CTR_EL0, which is redirected to the Guardian with a SMC instruction in the EL2 interrupt vector table.

We note that Ginseng [9] maps a user-space address to a frame in TrustZone's Secure Memory; the sensitive process accesses this address to be trapped into EL3. Secure Memory is ARM-specific and we have found the trapping does not work on our silicon Hikey 960 because TZASC or DDR controller details are undocumented [34]. On the other hand, MProtect requires less ABIs provided by the Guardian, i.e., less than half compared with BlackBox [7]. It is because the Guardian collects information when it intervenes system calls, instead of exposing more ABIs for OS to invoke and provide such information. For example, the Guardian collects memory mappings when it intervenes system calls like mmap and brk, while BlackBox [7] introduces an extra ABI set_vma for the OS, which potentially adds more OS modifications.

Sensitive Process Creation When the OS transfers control to the entry point of a process as the last step of process creation, it unknowingly invokes the Guardian process_start ABI because the entry point has been set to the user-space trampoline. The Guardian hides frames hosting the metadata segment from the OS, i.e., invalidating the corresponding kernel page table entries. It then checks the integrity of the data with the Binary Adapter's public key and extracts the symmetric keys with its own private key. With the metadata, the Guardian parses the program headers and walks the list of virtual memory area descriptors in the kernel space to learn the virtual addresses of other segments. It then walks the user page table. If a page is present, the Guardian hides the mapped frame from the OS, checks its integrity and decrypts its content with the extracted keys. Finally, the Guardian configures the vector base address register (VBAR) to the address of the secure interrupt vector table (see §7) and assigns a magic number to c_pgd before returning control to the original entry point. From then on, the sensitive process is under runtime

protection from the Guardian.

Page faults in Guardian Because MProtect lets the OS handle page faults, the Guardian must either avoid them or trick the OS to handle them. First, MGuard loads the entire image of the Guardian in secure boot and disables swapping for these memory so that it stays in the physical memory after booting. This keeps the Guardian's logic simple and keeps it small. Second, the Guardian may trigger a page fault when it accesses the user space of a sensitive process per the request from the kernel, e.g., semantic access. In this case, the Guardian delegates the page fault to the OS and applies trapped return to it, via setting the exception link register (ELR) to where the OS makes the request. So the OS will re-request after the handling without extra OS modifications.

9 Evaluation

With MGuard as a prototype of MProtect, we report MGuard's performance with both macro and micro benchmarks. The evaluation answers the following questions about MProtect and MGuard.

- Can MGuard manage memory without access?
- What is the end-to-end overhead for both protected and unprotected processes?
- How much overhead does each design component contribute?

We evaluate MGuard with Hikey 960 development platform, which is one of the few platforms supported by the ARM trusted firmware [35]. It features the big.LITTLE architecture with 4 Cortex A73 + 4 Cortex A53 and 4 GB DRAM. We choose Hikey 960 for its combination of low cost, high computational power, and documentation availability. We isolate the LITTLE cores from the general scheduler with kernel boot parameter isolcpus, and pin our benchmarks to them with taskset. We configure these cores to run at their maximum frequency of 1.844 GHz. This setup allows our measurements to be consistent.

We focus on the runtime overhead because the overhead of Secure Booter (\$8) and Binary Adapter (\$8.1) is one-time and small: our Secure Booter adds only 40 ms to the booting process and the binary adaptation takes less than 0.1 s for programs used in our evaluation.

9.1 Kernel functions with memory access

We first show that the Linux kernel can fulfill its functions under the restrictions imposed by MGuard. Not all of these functions are supported in related systems.

Non-semantic access We evaluate the non-semantic access with a system call migrate_pages. As described in §2, migrate_pages triggers the OS to migrate all pages of a process from one node to another. Because the migrate_pages handler avoids moving pages inside the same node, we have to force the kernel to copy pages from one set of frames to another. In more than 1000 page migration, all the movement succeed and the sensitive process continues running correctly.

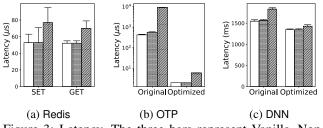


Figure 3: Latency. The three bars represent Vanilla, Non-sensitive and Sensitive respectively.

We note that related systems TrustShadow [8] and Black-Box [7] do not support non-semantic access because memory allocated to sensitive processes/containers disappear from the OS view.

Supporting legacy binaries MGuard supports legacy binaries. In order to understand MGuard's overhead, we extensively test MGuard with binaries for a few microbenchmarks and four applications: Nginx, Redis, one-time password generator (OTP), and deep neural network-based object classification (DNN). Nginx [36] is a web server and Redis [37] an inmemory key-value database. OTP is based on the open source code of Ginseng [9]. As part of two-factor authentication, it generates a one-time password by performing HMAC-SHA1 on current time and a secret key. DNN is based on the example code for DNN-based object classification from OpenCV [38] and the pre-trained GoogLeNet model [39]. These four applications use kernel functions in various ways: OTP and DNN create a new process for each request; DNN and Redis are memory intensive while Nginx is I/O intensive. Both Redis and Nginx heavily use syscalls for I/O and timing operations.

9.2 Understanding the overhead

Like all systems intended for protecting application data, MGuard's protection does not come free. We next seek to understand the overhead imposed by MGuard using the four applications described above and necessary microbenchmarks.

In order to understand the overhead of MGuard on both sensitive and non-sensitive processes, we report results for three cases: vanilla Linux (Vanilla), non-sensitive in MGuard (Non-sensitive), and sensitive in MGuard (Sensitive). Whenever possible, we include the average and 99th percentile over 1000 measurements. Figure 3 shows the latency data for all four applications.

Negligible runtime overhead for unprotected applications : By comparing the results for Vanilla and those for Non-sensitive in Figure 3, it is clear that MGuard imposes negligible overhead for non-sensitive processes. That is, applications that choose not to use MGuard's protection pay little performance tax. It is important because not all applications distrust the kernel. This contrasts with the non-negligible overhead of running unprotected containers in BlackBox [7], especially for applications that heavily rely on system call services, e.g., Nginx.

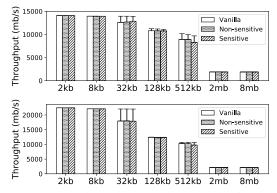


Figure 4: Memory throughput: read (top) and write (bottom).

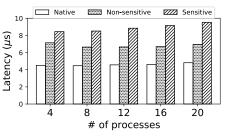


Figure 5: Latency of context switch across number of process.

Negligible overhead for application's own memory access : MProtect's secure virtual memory design aims to impose as little overhead as possible for the common case in which a sensitive process accesses its own memory. The latency data for memory-intensive DNN already suggest such overhead is small. We further single out the performance of memory access using bw_mem from LMbench [40, 41]. bw_mem measures the throughput of memory read and write. As confirmed by Figure 4, the overhead of MGuard is negligibly small.

Sources of overhead for sensitive processes : Using more microbenchmarks from LMbench, we are able to analyze the major sources of overhead for sensitive processes.

First, the abstraction of secure virtual interpreter (§7) incurs overhead whenever there is control flow change. Let's consider the case in which sensitive process A is stopped (either asynchronously by an interrupt or synchronously by an exception) and sensitive process B is resumed on the same CPU, where A and B can be the same (or different threads of a process). The overhead includes the suspension of A and the resumption of B, both of which will invoke the Guardian. When A and B are different, the page table base address register is updated, which traps into the Guardian and incurs further overhead. We use lat_ctx from LMBench to assess these overheads: it measures the latency of context switch among a group of processes. Figure 5 shows that MGuard adds 2.1~2.6 μ s and 3.9~4.7 μ s to non-sensitive and sensitive processes, respectively for each context switch, for 4 to 20 processes. Because the context switch overhead for non-sensitive processes only include that for page table base address register update, we can estimate it costs 2.1~2.6 μ s in total. It

Table 2: Overhead in # of cycles for CPU privilege mode change from Row to Column.

Mode	EL0	EL1	EL2	EL3
EL0		44	868	N/A
EL1	31		1308	43
EL2	248	16		817
EL3	17	36	634	

is nontrivial mostly because MGuard uses EL2 as the stepping stone to invoke the Guardian ($vmcr_trap()$), which costs about 1.5 μ s in a round on our silicon (See Table 2). Based on this, we can estimate the overhead in suspension and resumption is about 2 μ s per context switch as is the difference between overheads to sensitive and non-sensitive processes.

Second, the abstraction of secure virtual memory (§6) incurs overhead whenever there is any change to any page table in the system and thus the Guardian must get involved. We use lat_pagefault from LMBench to assess this overhead with the latency of page fault handling triggered in a mapped file. The average latency of page fault handling for Vanilla, Non-sensitive, and Sensitive are 1.02 µs, 1.57 µs and 1.88 μ s, respectively. MGuard adds 0.55 μ s and 0.86 μ s to page fault handling for non-sensitive and sensitive processes, respectively. This overhead includes the cost of trapping into the Guardian and validating the page table update (§5.2). The higher overhead for sensitive processes comes from maintaining coherence between user and cloak page tables (§6), and additional validation with the Guardian's bookkeeping about per-process virtual memory areas, in order to defend against memory-mapping related Iago attacks [42].

Third, the overhead from MProtect can be highly dependent on the silicon, because it involves three privilege modes, each for user, kernel, and Guardian. We devise a microbenchmark to measure the latency for changing CPU privilege modes on our silicon. As mentioned in §8.3, sensitive process creation and trapping virtual memory control registers both involve EL2 as a stepping stone for invoking the Guardian. We carefully profile the switching between these modes and find the cost of mode switch can be very different as shown in Table 2. Mode switches involving EL2 can be very expensive, which motivates us to implement the Guardian in EL3 and prefer using EL1 as the stepping stone for trapping into EL3 when possible, as explained in §8.3.

App performance optimization under MGuard: The overhead analysis above provides important clues into optimizing an application to run as sensitive under MGuard. First, the high overhead of control-flow change invites techniques that reduce the frequency of control-flow change. System-wise, these include using a lower timer frequency and pinning a sensitive thread to a CPU. Because syscalls engender control-flow change through exception, techniques from the literature that reduces syscall exception would also be helpful, e.g., FlexSC [43]. The high overhead of control-flow change also explains the 35.4% overhead of sensitive Redis. For each re-

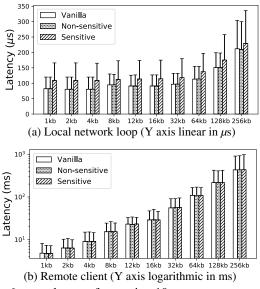


Figure 6: Nginx latency for serving 10 concurrent requests for a HTML file repeatedly in 10 minutes

quest, Redis makes 6 gettimeofday, 2 read, 1 write and 1 epoll_wait syscalls. So they incur 10 suspension and resumption as well as 16 semantic accesses, adding about 20 μ s to each request.

Second, the high overhead of page fault handling imposes formidable cost to creating a new sensitive process: program cold-start engenders a lot of page faults. This suggests that MProtect is more efficient at protecting long-running services than ephemeral ones. For example, our original implementations (Original) of OTP and DNN create a new process for each authentication and inference request, respectively. Overhead due to page fault handling (and decrypting segments from binary) contributes to the significantly higher latency for sensitive OTP and DNN. Once we re-implement both as daemons (Optimized), the overhead from MGuard vanishes as is obvious from Figure 3.

9.3 Comparison with Related Systems

As discussed in §3, the most related systems are Overshadow [2], TrustShadow [8], and BlackBox [7]. All supports unmodified applications. However, an apple-to-apple performance comparison with any of them turns out to be rather difficult, if possible at all. In terms of hardware requirement, Overshadow and BlackBox relies on hardware support for nested virtualization; TrustShadow requires ARM-specific hardware feature. In contrast, MGuard needs neither. Over-Shadow supports unmodified OS and unmodified applications but suffers from a massive TCB, i.e., a full-fledged hypervisor. TrustShadow and BlackBox make physical memory used by protected processes disappear from the OS. As a result, they do not support non-semantic access by the OS to a protected user space and OS memory management functions, such as swapping and page migration, cease to support protected applications.

Deepdive into Overhead with Nginx On the other hand, the authors of TrustShadow and BlackBox did report performance overhead for Nginx, which provides a rare albeit limited opportunity for us to assess MGuard's performance overhead relatively. Based on their designs, we can analyze how MGuard incurs overhead in a different way from Trust-Shadow/BlackBox when protecting Nginx. Nginx extensively uses syscalls, i.e., read/write for network and file operations. The overhead of all three systems is proportional to the number of syscalls, because for each syscall, their TCB must get involved as the control flow changes. The overhead of Trust-Shadow and BlackBox, however, is also proportional to the size of data exchanged between the user and kernel, because their buffer-based approach require the data to be copied one more time. As a result, the overhead of MGuard diminishes in percentage as the file size increases, while that of Trust-Shadow and BlackBox would remain steady. We note the authors of BlackBox only reported the overhead, i.e., 15%, for a single file size, i.e., 12 KB. The authors of TrustShadow did show the percentage overhead drops as file size increases, however, for a different reason that we will discuss below.

The overhead data reported for TrustShadow and Black-Box were based on a remote client. As a result, their latency measurements include the contribution from the network itself, which can mask much of the protection overhead. This is obvious from comparing the results from Figure 6a and Figure 6b. While the overhead of MGuard's protection is obvious when the client (wrk) requests files from Nginx via a local network loop, it varnishes when the client is remote via a high-speed, dedicated Wi-Fi link. (Our board does not have buit-in Ethernet support.) Indeed, the variation from network makes the results statistically indistinguishable for all three cases: Vanilla, Non-sensitive, and Sensitive. In contrast, 2~10% overhead was reported for TrustShadow (1~256 KB files), and 15% overhead for BlackBox (a 12 KB file).

Finally, the results with remote client also suggest that the overhead from MGuard's protection may not matter in the grand scheme of things. Similarly, although MGuard adds several milliseconds of latency to OTP (Figure 3b), it is well below the human-perceptible threshold (several 10s of ms or higher [44, 45]). We are hopeful that the overhead of MGuard (and MProtect) would be acceptable or barely noticeable in many application scenarios where security of user data matters.

Difference in goals and trade-offs The major difficulty for an apple-to-apple comparison lies in the difference in our goals. Overshadow, TrustShadow, and BlackBox aim at protecting app data from an untrusted OS. This goal permits them to take short cuts such as making resources used by protected apps disappear from the OS's view (TrustShadow and Black-Box) or relying a huge TCB (Overshadow). MProtect (and MGuard), however, aims at rethinking the OS design so that it can manage resources *without* access.

Because of this difference, MProtect (and MGuard) must

deal with cases that are irrelevant to TrustShadow and Black-Box. For example, MProtect (as well as MGuard and Overshadow) provides OS an encrypted view into a protected user space so that non-semantic access by the OS such as swapping and page migration still work. This encrypted view necessarily incurs the cost of cryptographic operations at runtime. Such cryptographic operations lead to high overhead, i.e., $25.3 \ \mu s$ and $44.5 \ \mu s$ respectively for encrypting/decrypting and signing/verifying a page, in demand paging and any other cases of non-semantic access during runtime. The overhead of demand paging contributes much to the high overhead of process creation as is demonstrated by the original OTP and DNN.

Moreover, because of the difference in goals, MProtect (and MGuard) must make different tradeoffs, i.e., favoring a smaller TCB (Guardian) and smaller OS modification over performance. For example, without caring about how the OS can be designed differently, Overshadow supports legacy OSes with a massive TCB, i.e., a hypervisor. Both TrustShadow and BlackBox opted for hackish solutions for semantic access that improve performance by allowing a larger TCB and more significant modifications to the OS. In contrast, MProtect employs a single mechanism, i.e., the light weight capability system, to support all semantic accesses. This design choice reduces the TCB by 730 SLOC by our estimation as described in §8.3. In contrast, BlackBox [7] requires an extra TCB ABI to support futex and nontrivial OS modifications to support and signal handling. MGuard also incurs overhead in a different way: it does not incur extra memory copy or require the TCB to manage memory, but requires a trap into the Guardian for every semantic access. Compared with buffer-based approach used by related systems, MProtect's design choice results in diminishing percentage overhead as the size of the accessed object grows.

10 Concluding Remarks

Modern operating systems (OSes) assume that applications trust them. Hence, they are designed to access any data in user applications. MProtect shows that the unfettered access to memory is not fundamentally necessary for the OS to perform its own job, including memory management. MGuard, a prototype implementation of MProtect with ARMv8/Linux, leverages a tiny software running at a higher privilege level, called Guardian, to mediate the memory access by the OS. MGuard shows that modern Unix-like OSes can manage memory without unfettered access or additional virtualization layer. We evaluated its performance with macro and micro benchmarks where we observed that MGuard provides competitive performance with a runtime TCB $2~3\times$ smaller compared to previous work.

Acknowledgments

This work is supported in part by NSF Awards #1730574, #2130257, and #2112562.

References

- [1] Magno Logan and Pawan Kinger. Linux threat report 2021 1h: Linux threats in the cloud and security recommendations. https://www.trendmicro.com/vinfo /us/security/news/cybercrime-and-digital-t hreats/linux-threat-report-2021-1h-linux-t hreats-in-the-cloud-and-security-recommend ations, 2021.
- [2] Xiaoxin Chen, Tal Garfinkel, E Christopher Lewis, Pratap Subrahmanyam, Carl A Waldspurger, Dan Boneh, Jeffrey Dwoskin, and Dan RK Ports. Overshadow: a virtualization-based approach to retrofitting protection in commodity operating systems. In *Proc. ACM ASP-LOS*, 2008.
- [3] Fengzhe Zhang, Jin Chen, Haibo Chen, and Binyu Zang. Cloudvisor: retrofitting protection of virtual machines in multi-tenant cloud with nested virtualization. In *Proc.* ACM SOSP, 2011.
- [4] Shih-Wei Li, John S Koh, and Jason Nieh. Protecting cloud virtual machines from hypervisor and host operating system exploits. In *Proc. USENIX Security*, 2019.
- [5] Zeyu Mi, Dingji Li, Haibo Chen, Binyu Zang, and Haibing Guan. (mostly) exitless VM protection from untrusted hypervisor through disaggregated nested virtualization. In *Proc. USENIX Security*, 2020.
- [6] Dingji Li, Zeyu Mi, Yubin Xia, Binyu Zang, Haibo Chen, and Haibing Guan. TwinVisor: Hardware-isolated confidential virtual machines for ARM. In *Proc. ACM SOSP*, 2021.
- [7] Alexander Van't Hof and Jason Nieh. BlackBox: A container security monitor for protecting containers on untrusted operating systems. In *Proc. USENIX OSDI*, 2022.
- [8] Le Guan, Peng Liu, Xinyu Xing, Xinyang Ge, Shengzhi Zhang, Meng Yu, and Trent Jaeger. TrustShadow: Secure execution of unmodified applications with ARM TrustZone. In *Proc. ACM MobiSys*, 2017.
- [9] Minhong Yun and Lin Zhong. Ginseng: Keeping secrets in registers when you distrust the operating system. In *Proc. NDSS*, June 2019.
- [10] Ferdinand Brasser, David Gens, Patrick Jauernig, Ahmad-Reza Sadeghi, and Emmanuel Stapf. SANC-TUARY: Arming TrustZone with user-space enclaves. In *Proc. NDSS*, 2019.
- [11] Andrew Baumann, Marcus Peinado, and Galen Hunt. Shielding applications from an untrusted cloud with haven. *ACM Transactions on Computer Systems* (*TOCS*), 2015.

- [12] Sergei Arnautov, Bohdan Trach, Franz Gregor, Thomas Knauth, Andre Martin, Christian Priebe, Joshua Lind, Divya Muthukumaran, Dan O'keeffe, Mark L Stillwell, et al. SCONE: Secure linux containers with Intel SGX. In *Proc. USENIX OSDI*, 2016.
- [13] Shweta Shinde, Dat Le Tien, Shruti Tople, and Prateek Saxena. Panoply: Low-tcb linux applications with SGX enclaves. In *Proc. NDSS*, 2017.
- [14] Chia-Che Tsai, Donald E Porter, and Mona Vij. Graphene-SGX: A practical library OS for unmodified applications on SGX. In *Proc. USENIX ATC*, 2017.
- [15] Atri Bhattacharyya, Uros Tesic, and Mathias Payer. Midas: Systematic kernel tocttou protection. In *Proc. UN-SENIX Security*, 2022.
- [16] Dan Magenheimer. In-kernel memory compression. https://lwn.net/Articles/545244/, 2013.
- [17] Ingo Molnar. A description of what robust futexes are. https://docs.kernel.org/locking/robust-fut exes.html.
- [18] Owen S Hofmann, Sangman Kim, Alan M Dunn, Michael Z Lee, and Emmett Witchel. Inktag: Secure applications on an untrusted operating system. In *Proc.* ACM ASPLOS, 2013.
- [19] ARM. Security technology building a secure system using TrustZone technology. *ARM Limited White Paper*, 2009.
- [20] Xen. Hypercall in xen. https://wiki.xenproject. org/wiki/Hypercall, 2022.
- [21] Xen. List of hypercall in xen on arm. http://xenbits. xen.org/docs/unstable/hypercall/arm/includ e,public,xen.h.html#incontents_hcalls, 2022.
- [22] Microsoft. Hypercall in hyper-v. https://docs.mic rosoft.com/en-us/virtualization/hyper-v-on -windows/tlfs/hypercalls/overview, 2021.
- [23] Google. Linux system call table. https://chromium .googlesource.com/chromiumos/docs/+/HEAD/c onstants/syscalls.md, 2022.
- [24] Linus Torvalds. Linux syscall interfaces (non-archspecific). https://github.com/torvalds/linux/ blob/master/include/linux/syscalls.h, 2022.
- [25] Jerome H Saltzer, David P Reed, and David D Clark. End-to-end arguments in system design. *ACM Transactions on Computer Systems (TOCS)*, 1984.
- [26] M.Jones. User space memory access from the linux kernel. https://developer.ibm.com/articles/l -kernel-memory-access/, 2010.

- [27] FreeBSD. Freebsd kernel developer's manual, copy. https://www.freebsd.org/cgi/man.cgi?query=c opyin&sektion=9, 2020.
- [28] Ben Dooks and Kejia Hu. Investigating kernel userspace access. https://www.codethink.co.uk/arti cles/2020/investigating-kernel-user-spaceaccess/, 2020.
- [29] Jerome Saltzer and M Frans Kaashoek. Principles of computer system design: an introduction. Morgan Kaufmann, 2009.
- [30] Ryan Roemer, Erik Buchanan, Hovav Shacham, and Stefan Savage. Return-oriented programming: Systems, languages, and applications. ACM Transactions on Information and System Security (TISSEC), 15(1):1–34, 2012.
- [31] ARM. Trusted board boot. https://github.com/A RM-software/arm-trusted-firmware/blob/mast er/docs/design/trusted-board-boot.rst, 2021.
- [32] Google. Boringssl. https://github.com/google/ boringssl, 2022.
- [33] Kirill A. Shutemov. mm: map few pages around fault address if they are in page cache. https://lwn.net/ Articles/588802/, 2014.
- [34] EStapf and Jérôme Forissier. Hikey 960: Secure memory accessible from normal world ell? https://github .com/OP-TEE/optee_os/issues/2148.
- [35] ARM. Platform ports hikey960. https://trustedf irmware-a.readthedocs.io/en/latest/plat/hi key960.html.
- [36] NGINX: Advanced Load Balancer, Web Server, and Reverse Proxy. https://www.nginx.com, 2022.
- [37] Redis: The Real-time Data Platform. https://redis. com/, 2022.
- [38] OpenCV. Example code of using DNN module in OpenCV. https://docs.opencv.org/3.4.15/d 5/de7/tutorial_dnn_googlenet.html, 2021.
- [39] OpenCV. Pre-trained googlenet model. https://gith ub.com/opencv/opencv_extra/tree/master/tes tdata/dnn, 2022.
- [40] LMbench Tools for Performance Analysis. http: //lmbench.sourceforge.net, 2013.
- [41] Larry W McVoy, Carl Staelin, et al. Imbench: Portable tools for performance analysis. In USENIX annual technical conference, pages 279–294. San Diego, CA, USA, 1996.

- [42] Stephen Checkoway and Hovav Shacham. Iago attacks: Why the system call API is a bad untrusted RPC interface. In *Proc. ACM ASPLOS*, 2013.
- [43] Livio Soares and Michael Stumm. FlexSC: Flexible system call scheduling with exception-less system calls. In *Proc. USENIX OSDI*, 2010.
- [44] Brad A Myers. The importance of percent-done progress indicators for computer-human interfaces. In *Proc. ACM CHI*, 1985.
- [45] Stuart K Card, George G Robertson, and Jock D Mackinlay. The information visualizer, an information workspace. In *Proc. ACM CHI*, 1991.