Multidimensional Graph Neural Networks for Wireless Communications

Shengjie Liu, Jia Guo, Graduate Student Member, IEEE, and Chenyang Yang, Senior Member, IEEE,

Abstract-Graph neural networks (GNNs) can improve the efficiency of learning wireless policies by leveraging their permutation properties and topology prior. While mismatched permutation property to a policy may degrade the learning performance and overlooked permutations incurs low sample efficiency, there is still lacking a systematical approach for modeling graph and designing structure of GNNs to harness all permutation properties. Moreover, the information of input feature may lose during updating hidden representations with GNNs, which leads to poor learning performance. In this paper, we propose a unified framework to learn permutable wireless policies with multidimensional GNNs, which update the hidden representations of hyper-edges to avoid the information loss. We provide a method to construct graph for a policy, over which a GNN with proper parameter sharing can exploit all possible permutations of the policy. We also investigate the permutability of wireless channels that affects the sample efficiency, and show how to trade off the training, inference, and design complexities of GNNs. To showcase how to design the GNNs within the framework, we consider precoding optimization in different systems. Simulation results validate the gain of the proposed GNNs over existing counterparts from exploiting the permutation prior and avoiding the information loss.

Index Terms—Graph neural network, hyper-edge, permutation property, information loss, precoding.

I. INTRODUCTION

Resource allocation and signal processing policies play key roles in supporting high spectral efficiency (SE) and energy efficiency (EE) of wireless systems, which are often designed by solving optimization problems. For instance, to optimize the hybrid of analog and baseband precoding in millimeter wave (mmWave) multiple-input multiple-output (MIMO) systems, various numerical algorithms have been proposed, say manifold optimization (MO), phase extraction method (PEM) and orthogonal matching pursuit (OMP) [1], [2], which are hard to be implemented in real-time due to the high computational complexity.

Learning-based technique is overtaking numerical algorithms, say in achieving good performance with low inference time and reducing the signaling overhead for acquiring accurate channel information. Again taking hybrid precoding as an example, a fully-connected neural network (FNN) was used to learn both analog and baseband precoders for a single user (SU)-MIMO system in [3]. Convolutional neural networks (CNNs) were designed to learn the analog precoder for multiuser (MU)-MIMO systems in [4], to learn both analog and baseband precoders in [5], and to learn hybrid precoding in wideband SU-MIMO system with implicit channel estimation in [6]. Extensive results have demonstrated the benefits of the learning-based solutions.

Graph neural networks (GNNs) have recently been introduced to learn diverse wireless policies, say power control/allocation [7]-[10], user/link scheduling [11]-[14], access point (AP) selection/user association [15], [16], and precoding [17]–[19]. This is motivated by their advantages of achieving better performance with fewer training samples than FNNs and CNNs, learning over graphs with different sizes, and decentralized inference [20]-[22], which originate in leveraging prior knowledge. In addition to topology prior, GNNs can also exploit another prior: permutation properties of wireless policies. A GNN with the same permutation property as a policy can learn the policy efficiently, and is possible to be scalable to large-scale problems and generalizable to unseen system scales [7]-[9]. Otherwise, a GNN either cannot well learn the policy [9] or requires high sample and space complexities [18].

Nonetheless, designing GNNs to perform well with high learning efficiency is challenging, which consists of modeling graphs and designing structures (i.e., update equations). Constructing appropriate graphical models is the premise of applying GNNs. By updating hidden representation over graphs, the topology information can be harnessed naturally by GNNs. Yet how to exploit the permutation prior with GNNs is far from well-understood. Existing works only consider a specific policy with special permutation equivariance (PE) property [9], [12], [17], [18] or several policies with the same PE property [7], [8]. Due to the lack of generic approach of identifying permutation properties of a policy and modeling graph, some permutation prior is often overlooked, leading to large hypothesis space and hence high sample complexity. Moreover, previous works only consider PE and permutation invariance properties, whereas many wireless policies have more complex permutation properties, which are far beyond the one-dimensional (1D)-PE [17], two-dimensional (2D)-PE [18], joint-PE [7], [8], or their combinations [9].

Except [18], all existing studies learn wireless policies with vertex-GNNs [7]–[17], where the hidden representations of

The codes are open-sourced on https://github.com/LSJ-BUAA/MDGNN. This work was supported in part by the National Natural Science Foundation of China (NSFC) under Grant 62271024 and the National Key R&D Program of China under Grant 2022YFB2902002. An earlier version of this paper was presented in part at the IEEE GLOBECOM 2022 [DOI: 10.1109/GLOBE-COM48099.2022.10000790].

The authors are with the School of Electronics and Information Engineering, Beihang University, Beijing 100191, China (e-mail: liushengjie@buaa.edu.cn; guojia@buaa.edu.cn; cyyang@buaa.edu.cn).

vertices are updated by aggregation and combination in each layer. Vertex-GNNs were designed in these works because "vertex-level" tasks were considered, i.e., the tasks where the output variables of the problems are defined on vertices (e.g., power control in [7], [8]). In [18], an edge-GNN was designed because learning to precode is an "edge-level" task where the output variables are defined on edges.

It has been found in [23] that vertex-GNNs may suffer from weak expressive power, i.e., the GNNs perform worse for classification tasks due to unable to distinguish some graphs. When learning wireless policies, the weak expressive power comes from information loss: the useful information of the input of a policy is compressed by a GNN during updating hidden representation. Take precoding as an example, where the precoding matrices for different channel matrices are not identical. However, different channel coefficients will become indistinguishable due to the dimension compression after aggregation (consisting of processing and pooling) at vertices if a vertex-GNN with linear processing is used to learn the precoding policy over a graph with antenna and user vertices. To improve the expressive power of a vertex-GNN, aggregation function should be injective [23]. This can be realized by using FNNs with sufficiently wide output layer for processing, as designed in [8], [19] but without explanations. Yet such vertex-GNNs are hard to be trained, and it is unknown how wide the output layer of the FNN-processors should be. The information loss can be avoided by updating the hidden representations of edges when learning some policies, say the precoding policy in [18], but simply using edge-GNNs cannot avoid the information loss for all policies, say hybrid precoding. In fact, the information loss has never been mentioned in the literature of intelligent communications.

In this paper, we strive to design efficient GNNs for learning wireless policies by avoiding information loss and exploiting permutation prior. Since the information loss comes from the dimension compression in the update procedure, we propose a multidimensional (MD)-GNN framework that updates the hidden representations of hyper-edges in the space spanned by all the input and output tensors of a problem. The framework consists of input layer, update layers, and output layer, which respectively play the role of increasing the input dimension, updating the hidden representations of hyper-edges, and decreasing the dimension of hidden representation for yielding output. To reveal the potential in reducing sample complexity by GNNs, we show how to find all permutation properties of a policy. Noticing the fact that the permutability of a policy comes from the underlying sets in the optimization problem to obtain the policy and the statistics of input variables of the policy, we show how to identify the sets in optimization problems and analyze the permutability of input variables. Because the permutability of the functions representable by a GNN depends on the types of vertices and the structure of the GNN, we provide an approach to construct a graph, which relates the sets of a problem to the vertices in the graph such that the GNN with judiciously designed update equation of each layer is with matched permutation property to the policy. To accommodate diverse wireless policies, we classify the problems into two categories and take representative examples

to elaborate on how to model graphs and design MD-GNNs. The main contributions are listed as follows.

- We propose a generic MD-GNN framework for wireless policies aimed to avoid information loss and exploit permutation prior. To achieve the first goal, we update the hidden representation tensors of hyper-edges. To achieve the second goal, we provide a generic approach to identify permutation properties of a policy and construct graphs from optimization problems, and design the MD-GNN to satisfy the proved permutable conditions. While we use examples such as hybrid precoding to introduce the framework for easy exposition, the MD-GNNs are applicable to both edge-level and vertex-level tasks or their hybrid.
- We address two practical issues that have never been discussed in literature. One is the permutability of channel samples, which affects the permutability of precoding policies. Another is the tradeoff among the training, inference, and design complexities of GNNs, which can be achieved by intentionally giving up some permutations.

Different from previous works where vertex-GNNs were designed with heuristically constructed graphs for some policies with several special PE properties [7]–[9] or without considering PE property [11], [13], [14], we exploit all permutation properties of a variety of wireless policies and model graphs systematically. Different from [8], [10], [13], [14], [19] that improve learning performance empirically by increasing the width of output layer of FNN-processor, we avoid dimension compression by updating hyper-edge representation. Different from the edge-GNNs designed for edge-level tasks in literature (e.g., [18]), we update edge/hyper-edge representations for avoiding information loss by pre-determining the dimensions of different layers.

The rest of the paper is organized as follows. Section II introduces several notions and classifies the permutable problems. Sections III and IV propose the MD-GNN framework for the permutable problems with independent and dependent permutations. Section V addresses the two practical issues. Section VI provides simulations, and Section VII concludes the paper.

Notations: $\|\cdot\|_2$ denotes the ℓ_2 -norm of a vector. $(\cdot)^T$, $(\cdot)^H$, and $\|\cdot\|_F$ denote transpose, Hermitian transpose, and Frobenius norm of a matrix, respectively. I denotes identity matrix. $(\mathbf{X})_{i,j,k}$ denotes an element with index i, j, k in an order-three tensor \mathbf{X} , and $\operatorname{vec}(\mathbf{X}) = [(\mathbf{X})_{1,1,1}, (\mathbf{X})_{1,1,2}, \cdots, (\mathbf{X})_{1,1,N_1}, (\mathbf{X})_{1,2,1}, \cdots, (\mathbf{X})_{N_1,N_2,N_3}]^T \in \mathbb{C}^{N_1 N_2 N_3}$ stands for the vectorized tensor $\mathbf{X} \in \mathbb{C}^{N_1 \times N_2 \times N_3}$, which are also applicable to tensors with other orders.

II. SETS, GRAPHS, PERMUTABLE PROBLEMS AND POLICIES

In this section, we first introduce the notions to be used throughout the paper, including sets, graphs, feature tensors, wireless policies, permutable problems, permutable functions, and permutable policies. Then, we classify the permutable problems into two categories.

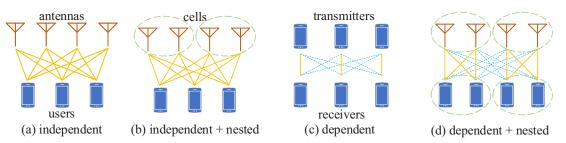


Fig. 1. Illustration of the two categories of permutable problems. (a) Precoding in a MISO system [18], where a BS with four antennas serves three users. (b) Precoding in a CoMP-JT system [24], where two BSs each with two antennas jointly serve three users. (c) Power control in interference channel [8], which consists of three transceiver pairs. (d) Power allocation in a cellular system [9], where each of the two BSs only serves the associated two users.

Set and permutation: A set consists of unordered elements. A nested set is a set of sub-sets. The elements in a set or a subset, and the sub-sets in a nested set can be permuted arbitrarily. The elements in different sets or different nested sets can be permuted independently or dependently (i.e., permuted jointly), depending on the relation between the sets or the nested sets.

Graph and feature tensor: A graph is composed of vertices, edges, and the associated features. An edge is usually connected with two vertices. If an edge is connected with more than two vertices, then it is a hyper-edge. A vertex or edge may be associated with feature. The features of all vertices and all edges (or all hyper-edges) in a graph are called vertexfeature and edge-feature (or hyper-edge-feature) for short, respectively, which can be expressed as tensors. Representing features by tensors can reserve the high dimensional form of the data. An order-*M* tensor $\mathbf{X} \in \mathbb{C}^{N_1 \times N_2 \cdots \times N_M}$ or $\mathbf{X} \in \mathbb{R}^{N_1 \times N_2 \cdots \times N_M}$ has *M* dimensions (and *M* indices). For example, an order-two tensor (i.e., a matrix) has two dimensions, where the rows and the columns are respectively its first and second dimensions.

A graph may consist of more than one type of vertices. The vertices of the same type constitute a set or a nested set. The indices of the vertices correspond to the indices of the elements in a feature vector, the rows or columns in a feature matrix, or the dimensions in a feature tensor, which are re-ordered accordingly with the permutation of the vertices. When vertex-feature or edge-feature is expressed as a vector or matrix, a permutation matrix Π can be used to represent the permutation. When a feature is expressed as higher-order tensor, using $\pi(\cdot)$, which maps the *i*-th element in a set into the $\pi(i)$ -th element in the set, to represent the permutation of the elements in each dimension of the tensor is more concise. For example, for the edges connecting N_1 vertices of the first type and N_2 vertices of the second type, if their features can be expressed as a matrix E, permuting the matrix into $\overline{\mathbf{E}} = \mathbf{\Pi}_1^T \mathbf{E} \mathbf{\Pi}_2$ can be expressed as $(\overline{\mathbf{E}})_{i,j} = (\mathbf{E})_{\pi_1(i),\pi_2(j)}, i = 1, \cdots, N_1, j = 1, \cdots, N_2$, where $[\pi_k(1), \cdots, \pi_k(N_k)]^T = \mathbf{\Pi}_k^T [1, \cdots, N_k]^T, k = 1, 2.$

Wireless policy: A resource allocation or signal processing policy in wireless communications can usually be expressed as a multivariate function $(\mathbf{W}_1, \dots, \mathbf{W}_O) =$ $f(\mathbf{E}_1, \dots, \mathbf{E}_I)$, where $\mathbf{W}_1, \dots, \mathbf{W}_O$ represent optimization variables, $\mathbf{E}_1, \dots, \mathbf{E}_I$ represent known environment parameters. The policy can be obtained from the following constrained optimization problem

$$P0: \max_{\mathbf{W}_1, \cdots, \mathbf{W}_O} g_0(\mathbf{W}_1, \cdots, \mathbf{W}_O, \mathbf{E}_1, \cdots, \mathbf{E}_I)$$

s.t. $g_i(\mathbf{W}_1, \cdots, \mathbf{W}_O, \mathbf{E}_1, \cdots, \mathbf{E}_I) \ge 0, i = 1, \cdots, N_c,$

where $g_0(\cdot)$ is the objective function, and $g_i(\cdot)$ is the *i*-th constraint function.

Both \mathbf{W}_i , $i = 1, \dots, O$ and \mathbf{E}_i , $i = 1, \dots, I$ can be expressed as tensors, called output tensors and input tensors, respectively. Denote $\overline{\mathbf{W}}_i$ and $\overline{\mathbf{E}}_i$ as the permuted versions of \mathbf{W}_i and \mathbf{E}_i with *all possible permutations* induced by the sets in a problem, as to be explained later.

Permutable function: It is the function defined on sets, whose input-output mapping remains unchanged after its input and output tensors are permuted with *all possible permutations*. For example, a function defined on one set $\mathbf{y} = f(\mathbf{x})$ has 1D-PE property (i.e., $\mathbf{\Pi}_1^T \mathbf{y} = f(\mathbf{\Pi}_1^T \mathbf{x})$), a function defined on two sets $\mathbf{Y} = f(\mathbf{X})$ has 2D-PE property (i.e., $\mathbf{\Pi}_1^T \mathbf{Y} \mathbf{\Pi}_2 = f(\mathbf{\Pi}_1^T \mathbf{X} \mathbf{\Pi}_2)$) or joint-PE property (i.e., $\mathbf{\Pi}_1^T \mathbf{Y} \mathbf{\Pi}_1 = f(\mathbf{\Pi}_1^T \mathbf{X} \mathbf{\Pi}_1)$), where $\mathbf{\Pi}_1$ and $\mathbf{\Pi}_2$ are permutation matrices.

Permutable problem: It is the optimization problem whose objective function and constraints are permutable functions. For example, P0 is a permutable problem when $g_i(\overline{\mathbf{W}}_1, \dots, \overline{\mathbf{W}}_O, \overline{\mathbf{E}}_1, \dots, \overline{\mathbf{E}}_I) = g_i(\mathbf{W}_1, \dots, \mathbf{W}_O, \mathbf{E}_1, \dots, \mathbf{E}_I)$

Permutable policy: A feasible policy of a permutable problem is a permutable policy if it is a permutable function. If P0 is a permutable problem, then the resulting permutable policies will satisfy the following permutation property: $(\overline{\mathbf{W}}_1, \dots, \overline{\mathbf{W}}_O) = f(\overline{\mathbf{E}}_1, \dots, \overline{\mathbf{E}}_I)$.

More than one optimal policy may be obtained from a permutable problem [25]. If only one optimal policy can be obtained from a permutable problem, then it is a permutable policy [7]. Otherwise, it is not hard to show that at least one optimal policy is permutable.

Permutation property of a policy is a kind of prior knowledge, which can be exploited to improve the learning efficiency of GNNs by enforcing them to learn permutation functions after the GNNs are judiciously designed. To provide a unified framework for learning a variety of wireless policies with GNNs, we divide permutable problems into two categories.

In the first category, all sets in a problem can be permuted independently, as illustrated in Fig. 1(a)(b). In Fig. 1(a), there are two sets in the precoding policy for the multiinput-single-output (MISO) system: antenna-set and user-set. Permuting antennas and users independently does not change the policy. In Fig. 1(b), the four antennas constitute a nested set including two sub-sets, each consisting of the antennas in each base station (BS) of the coordinated multi-point with joint transmission (CoMP-JT) system. The three users constitute a set. Permuting antennas and users independently does not change the policy.

In the second category, some of the sets must be permuted dependently, as illustrated in Fig. 1(c)(d). In Fig. 1(c), the policy will remain unchanged only if the transmitters and receivers are permuted jointly, i.e., their permutations are dependent. In Fig. 1(d), both antennas and users constitute nested sets, each including two sub-sets. Each sub-set of antennas consists of the two antennas in each BS, and each sub-set of users consists of the two users in each cell. The policy will remain unchanged only if the antennas and users in the same cell are permuted jointly.

III. A GNN FRAMEWORK: ALL SETS PERMUTED INDEPENDENTLY

In this section, we propose a MD-GNN to avoid information loss and exploit permutation prior when learning policies from the problems in the first category. We first introduce a systematical method of identifying sets and constructing a graph from a permutable problem. Then, we consider precoding in downlink MISO systems, as a kind of representative problems illustrated in Fig. 1(a). Finally, we consider other problems in the category illustrated in Fig. 1(b).

A. Method for Identifying Sets and Modeling Graphs

To model a graph such that a GNN can exploit permutation prior of a permutable policy, we find all sets in a problem and then define the vertices according to the sets.

The permutability of a problem and permutation properties of the resulting policy are induced by sets, over which the objective and constraint functions of the problem are defined. To identify all sets in a problem, we can find all the dimensions of the input and output tensors of the problem, and regard the elements in each dimension as a set. If the objective and constraints are unchanged after permuting these elements, which is true for commonly considered (e.g., SE- or EEmaximal) problems, then they indeed constitute a set.

The permutability of the functions representable by a GNN is induced by the vertices of a graph over which the GNN learns. To design a GNN with matched permutation properties to a policy, we relate the number of sets to the number of vertex types, and define the elements in each set of a problem as the vertices of each type. Then, by observing the dimensions of every input and output tensors, we can identify all the edges and all the features of vertices and edges.

B. MD-GNN for Optimizing Precoding in MU-MISO Systems

1) Hybrid Precoding Policy and its Permutation Property: As a motivating example for designing a MD-GNN, we consider baseband and analog precoding in mmWave MU-MISO system, where a BS with N_t antennas and N_s RF chains serves K single-antenna users. The two precoders can be jointly optimized, say from the following weighted sum-rate maximization problem that takes into account of user fairness [4],

$$P1: \max_{\mathbf{W}_{RF}, \mathbf{W}_{BB}} \sum_{k=1}^{K} \beta_k \log_2 \left(1 + \frac{|\mathbf{h}_k^H \mathbf{W}_{RF} \mathbf{w}_{BB_k}|^2}{\sum_{i=1, i \neq k}^{K} |\mathbf{h}_k^H \mathbf{W}_{RF} \mathbf{w}_{BB_i}|^2 + \sigma^2} \right)$$
(1a)

s.t.
$$||\mathbf{W}_{RF}\mathbf{W}_{BB}||_F^2 = P_{tot},$$
 (1b)

$$|(\mathbf{W}_{RF})_{j,l}| = 1, j = 1, \cdots, N_t, l = 1, \cdots, N_s,$$
 (1c)

where $\mathbf{W}_{RF} \in \mathbb{C}^{N_t \times N_s}$ is the analog precoder, $\mathbf{W}_{BB} = [\mathbf{w}_{BB_1}, \cdots, \mathbf{w}_{BB_K}] \in \mathbb{C}^{N_s \times K}$ is the baseband precoder, P_{tot} is the total power, $\beta_k, k = 1, \cdots, K$ are the weights controlling the fairness among users, $\mathbf{h}_k \in \mathbb{C}^{N_t}$ is the channel vector of the k-th user, and σ^2 is the noise power. (1b) is the power constraint, and (1c) is the constant modulus constraint for the analog precoder.

Denote $(\mathbf{W}_{RF}, \mathbf{W}_{BB})$ as a feasible solution of problem P1, which satisfies the constraints but may not achieve the maximal weighted sum-rate. Denote a feasible precoding policy as $(\mathbf{W}_{RF}, \mathbf{W}_{BB}) = f(\mathbf{H}, \boldsymbol{\beta}, P_{tot})$, where $f : \mathbb{C}^{K \times N_t} \times \mathbb{R}^K \times \mathbb{R} \to \mathbb{C}^{N_t \times N_s} \times \mathbb{C}^{N_s \times K}$ is a mapping, $\mathbf{H} = [\mathbf{h}_1, \cdots, \mathbf{h}_K]^T \in \mathbb{C}^{K \times N_t}$, and $\boldsymbol{\beta} = [\beta_1, \cdots, \beta_K]^T \in \mathbb{R}^K$. In order for the learned hybrid precoding policy being adaptive to different channels, user fairness criteria, and BSs with different maximal powers, the environment parameters of the policy include $\mathbf{H}, \boldsymbol{\beta}$, and P_{tot} .

As proved in [25], P1 is a permutable problem of userset, antenna-set, and RF chain-set. The elements in each set can be permuted arbitrarily and the three sets can be permuted independently. The three sets are identified by observing all the dimensions of the input and output matrices of the mapping $f(\cdot)$ and examining if a feasible solution ($\mathbf{W}_{RF}, \mathbf{W}_{BB}$) of P1 for $\mathbf{H}, \beta, P_{tot}$ achieves the same weighted sum-rate with ($\overline{\mathbf{W}}_{RF}, \overline{\mathbf{W}}_{BB}$) for $\overline{\mathbf{H}}, \overline{\beta}, P_{tot}$ [25], where

$$\overline{\mathbf{W}}_{RF} \triangleq \mathbf{\Pi}_{2}^{T} \mathbf{W}_{RF} \mathbf{\Pi}_{3}, \quad \overline{\mathbf{W}}_{BB} \triangleq \mathbf{\Pi}_{3}^{T} \mathbf{W}_{BB} \mathbf{\Pi}_{1},
\overline{\mathbf{H}} \triangleq \mathbf{\Pi}_{1}^{T} \mathbf{H} \mathbf{\Pi}_{2}, \quad \overline{\boldsymbol{\beta}} \triangleq \mathbf{\Pi}_{1}^{T} \boldsymbol{\beta},$$
(2)

are respectively the permuted version of \mathbf{W}_{RF} , \mathbf{W}_{BB} , \mathbf{H} , $\boldsymbol{\beta}$ with *all three possible permutations*, $\mathbf{\Pi}_1$, $\mathbf{\Pi}_2$, and $\mathbf{\Pi}_3$ respectively represent the permutations on users, antennas, and RF chains.

The existence of Π_3 indicates that $N_s!$ equivalent feasible solutions can be obtained for one group of environment parameters $\mathbf{H}, \boldsymbol{\beta}, P_{tot}$ by permuting the N_s RF chains. The *equivalency* is in the sense of achieving the same weighted sum-rate. This indicates that there exist $N_s!$ feasible hybrid precoding policies that are equivalent, since a one-to-many mapping is not a function by definition. When $\Pi_3 = \mathbf{I}$, one feasible policy satisfies $(\Pi_2^T \mathbf{W}_{RF}, \mathbf{W}_{BB} \Pi_1) = f(\Pi_1^T \mathbf{H} \Pi_2, \Pi_1^T \boldsymbol{\beta}, P_{tot})$. The existence of Π_1 and Π_2 means that $K!N_t!$ equivalent feasible solutions can be obtained from the policy for $K!N_t!$ channel matrices permuted from one channel matrix. When $\Pi_3 \neq \mathbf{I}$, other feasible policies satisfy

$$(\boldsymbol{\Pi}_{2}^{T} \mathbf{W}_{RF} \boldsymbol{\Pi}_{3}, \boldsymbol{\Pi}_{3}^{T} \mathbf{W}_{BB} \boldsymbol{\Pi}_{1}) = f_{\boldsymbol{\Pi}_{3}} (\boldsymbol{\Pi}_{1}^{T} \mathbf{H} \boldsymbol{\Pi}_{2}, \boldsymbol{\Pi}_{1}^{T} \boldsymbol{\beta}, P_{tot}), (3)$$

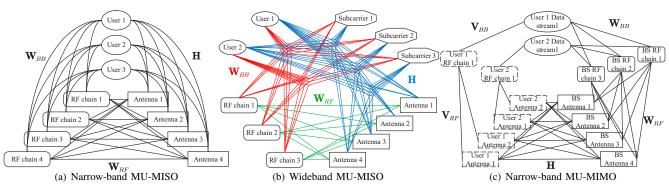


Fig. 2. Graphs for learning analog and baseband precoding. In (a) and (b), all permutations are independent. In (c), the permutations of data stream, RF chains at users, and the antennas at users are partially dependent.

where $f_{\Pi_3}(\cdot)$ denotes $N_s!-1$ permutable functions. As shown in (3), Π_3 is not associated with any environment parameters, but introduces a relation between \mathbf{W}_{RF} and \mathbf{W}_{BB} .

In summary, $N_s!$ permutable hybrid precoding policies can be obtained from problem P1, each satisfies a *three-set* permutation property: $(\overline{\mathbf{W}}_{RF}, \overline{\mathbf{W}}_{BB}) = f(\overline{\mathbf{H}}, \overline{\beta}, P_{tot}).$

2) 3D-GNN for Learning the Hybrid Precoding Policy: To learn a permutable hybrid precoding policy by a GNN with the three-set permutation property, we construct a graph with three types of vertices: user-vertices, antenna-vertices (AN-vertices for short), and RF chain-vertices (RF-vertices for short), as illustrated in Fig. 2(a), which come from three sets.

From the dimensions of \mathbf{W}_{RF} , \mathbf{W}_{BB} , \mathbf{H} , $\boldsymbol{\beta}$, and P_{tot} , we can identify the edges of the graph and the features of the vertices and edges. For example, $\mathbf{H} \in \mathbb{C}^{K \times N_t}$ is with user dimension and antenna dimension, and hence consists of the features of all the edges connecting user-vertices and AN-vertices. Similarly, we can see that $\mathbf{W}_{RF} \in \mathbb{C}^{N_t \times N_s}$ consists of the features of all the edges between AN-vertices and RF-vertices, and $\mathbf{W}_{BB} \in \mathbb{C}^{N_s \times K}$ consists of the features of all the edges between RF-vertices. $\boldsymbol{\beta} \in \mathbb{R}^K$ is only with user dimension, and hence consists of the features of user-vertices. P_{tot} is not a feature of any vertex or any edge. Finally, the AN- and RF-vertices are without features.

When learning over the constructed graph, the input feature $\mathbf{H} \in \mathbb{C}^{K imes N_t}$ is a matrix with user and antenna dimensions, $\boldsymbol{\beta} \in \mathbb{R}^{K}$ is a vector with user dimension, and P_{tot} is a scalar. All input features span a 2D space with dimensions of $K \times N_t$. However, $\mathbf{W}_{RF} \in \mathbb{C}^{N_t \times N_s}$ is a matrix with antenna and RF chain dimensions and $\mathbf{W}_{BB} \in \mathbb{C}^{N_s \times K}$ is with RF chain and user dimensions, i.e., all output features span a threedimensional (3D) space with dimensions of $K \times N_t \times N_s$. Since \mathbf{W}_{RF} and \mathbf{W}_{BB} are features on edges, it seems natural to design an edge-GNN. Yet if we use the edge-GNN in [18] to learn the policy over the graph, i.e., the representations of \mathbf{W}_{RF} and \mathbf{W}_{BB} are updated alternatively in each hidden layer, then the channel matrix will still be compressed after aggregation. This is because H, W_{RF} , and W_{BB} lie in different 2D spaces, which are respectively the projections on different dimensions in the 3D feature space. To avoid losing the information of input features, we propose a framework of 3D-GNN for the three-set problem, where the hyper-edge representations are updated in the 3D feature space spanned by all the input and output features. The framework consists of an input layer to increase the dimension of input feature space, update layers to learn the hyper-edge representations, and an output layer to project the representation in the last update layer into W_{RF} and W_{BB} , i.e.,

input layer:
$$\mathbf{X}_1 = f_{in}(\mathbf{H}, \boldsymbol{\beta}, P_{tot}; \mathbf{a}),$$
 (4a)

update layers :
$$\mathbf{X}_{l+1} = f_l(\mathbf{X}_l), l = 1, \cdots, L-1,$$
 (4b)

output layer:
$$(\mathbf{W}_{RF}, \mathbf{W}_{BB}) = f_{out}(\mathbf{X}_L),$$
 (4c)

where $\mathbf{a} = [a_1, \cdots, a_{N_s}]^T \in \mathbb{R}^{N_s}$ is a virtual feature vector introduced for increasing the dimension of input features as explained soon, and L is the number of layers of the GNN. Each element of X_1 is the feature of a hyper-edge connecting one user-, one AN-, and one RF-vertices. $\mathbf{X}_l \in \mathbb{R}^{C_l \times K \times N_t \times N_s}$ is the hidden representation in the *l*-th layer, and C_l is the number of "channels" in the *l*-th layer. The notion of "channel" is the same as that of CNNs, while the "channels" are not permutable with vertices in GNN. Since the real and imaginary parts of **H** and the three input features $\mathbf{H}, \boldsymbol{\beta}, P_{tot}$ are not permutable with vertices, $C_1 = 2 + 1 + 1 = 4$. Since the real and imaginary parts of \mathbf{W}_{BB} and \mathbf{W}_{RF} are also not permutable, $C_L = 4$. Both L and $C_l, l = 2, \dots, L-1$ are hyper-parameters. We refer to \mathbf{X}_l as a 3D-feature despite that it is an order-four tensor, because the first dimension is irrelevant to permutations.

Denote $\overline{\mathbf{X}}_l$ as the permuted version of the tensor \mathbf{X}_l with three independent permutations Π_1 , Π_2 , and Π_3 , where $(\overline{\mathbf{X}}_l)_{c,k,n_t,n_s} = (\mathbf{X}_l)_{c,\pi_1(k),\pi_2(n_t),\pi_3(n_s)}$. The following proposition provides the condition for the 3D-GNN to satisfy the permutation property of the precoding policy.

Proposition 1. (Permutable condition): If $f_{in}(\cdot)$, $f_{out}(\cdot)$, and $f_l(\cdot)$, $l = 1, \dots, L-1$ are permutable functions that respectively satisfy the following permutation properties,

$$\overline{\mathbf{X}}_{1} = f_{in}(\overline{\mathbf{H}}, \overline{\beta}, P_{tot}; \overline{\mathbf{a}}), \tag{5a}$$

$$\overline{\mathbf{X}}_{l+1} = f_l(\overline{\mathbf{X}}_l), l = 1, \cdots, L - 1,$$
(5b)

$$(\overline{\mathbf{W}}_{RF}, \overline{\mathbf{W}}_{BB}) = f_{out}(\overline{\mathbf{X}}_L), \tag{5c}$$

then the policy learned by the 3D-GNN, $(\mathbf{W}_{RF}, \mathbf{W}_{BB}) = f_{out}(f_{L-1} \cdots f_1(f_{in}(\mathbf{H}, \boldsymbol{\beta}, P_{tot}; \mathbf{a})))$, is a permutable function, which satisfies the three-set permutation property.

Proof. See Appendix A.
$$\Box$$

In what follows, we show how to design the layers that satisfy the properties in (5a)-(5c).

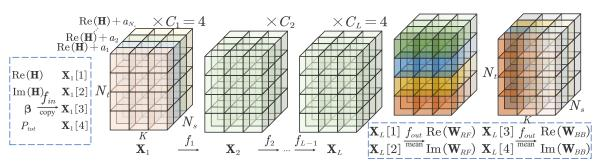


Fig. 3. The input, update, and output layers of the 3D-GNN for hybrid precoding.

Input Layer: The role of $f_{in}(\cdot)$ is to map the environment parameters into hyper-edge-feature in the 3D feature space, where $\mathbf{X}_1 \in \mathbb{R}^{C_1 \times K \times N_t \times N_s}$. To this end, we can arrange $\operatorname{Re}(\mathbf{H})$, $\operatorname{Im}(\mathbf{H})$, β , and P_{tot} respectively in the first, second, third, and fourth "channels" (denoted as $\mathbf{X}_1[1], \mathbf{X}_1[2], \mathbf{X}_1[3],$ and $\mathbf{X}_1[4]$). Then, we represent the input feature in each "channel" as an order-three tensor. This can be accomplished by copying each kind of feature along the dimensions that it does not have. In particular, since the dimension of RF chains is missing in H, we copy the real part and imaginary part of matrix **H** along the RF chain dimension for N_s times. Similarly, we copy the user-vertex feature β along the antenna and RF chain dimensions, and copy the scalar P_{tot} along the user, antenna, and RF chain dimensions. To increase the dimension of input feature space meanwhile do not occupy an extra "channel", we add the virtual-feature vector a on the replicas of at least one input feature, say $Re(\mathbf{H})$ as shown in Fig. 3. The vector a can be generated randomly before training and is the same for every training sample and test sample. Without introducing a, the 3D-GNN will output identical results over the RF chain dimension in every hidden representation \mathbf{X}_l and in the outputs (i.e., \mathbf{X}_l and the output features lie in the 2D space with dimensions $K \times N_t$), which incurs unacceptable learning performance.

 $f_{in}(\cdot)$ consists of the "arranging" operation and the "copying" operation with the added virtual vector. It can be verified that $f_{in}(\cdot)$ is a permutable function satisfying the property in (5a).

Output Layer: $f_{out}(\cdot)$ maps \mathbf{X}_L into $(\mathbf{W}_{RF}, \mathbf{W}_{BB})$, which can simply be accomplished by averaging \mathbf{X}_L over different dimensions. In particular, we take the average of the first and second "channels" of \mathbf{X}_L over user dimension to obtain the real and imaginary parts of \mathbf{W}'_{RF} , and take the average of the third and fourth "channels" over antenna dimension to obtain the real and imaginary parts of \mathbf{W}'_{BB} . To satisfy the constraints in problem P1, we project \mathbf{W}'_{RF} and \mathbf{W}'_{BB} into $(\mathbf{W}_{RF})_{j,l} = (\mathbf{W}'_{RF})_{j,l}/|(\mathbf{W}'_{RF})_{j,l}|$, $j = 1, \dots, N_t, l =$ $1, \dots, N_s$ and $\mathbf{W}_{BB} = \sqrt{P_{tot}}\mathbf{W}'_{BB}/||\mathbf{W}_{RF}\mathbf{W}'_{BB}||_F$.

 $f_{out}(\cdot)$ consists of the "averaging" and the "projection" operations. It can be verified that $f_{out}(\cdot)$ is a permutable function satisfying the property in (5c).

It is worthy to note that the proposed framework is applicable to the problems with other constraints (e.g., the quality of service constraint in [26]), by using existing methods to deal with complex constraints (e.g., Lagrange dual learning method [27]). **Update layers:** The design of $f_l(\cdot)$ is flexible. One approach is first to satisfy the 3D-PE property in (5b) by introducing parameter sharing into a FNN using existing methods (e.g., [28], [29]) and then harnessing topology prior by setting some weights as zero. Another approach is to design a proper GNN that updates representations of hyper-edges in the 3D space, where both topology and permutation priors can be leveraged implicitly by the constructed graph.

To help understand how the GNN structure is designed for embedding the two kinds of priors, we consider the first approach. In order to satisfy the property in (5b) in each update layer by using the methods in [28], [29], the update equation can be expressed as $vec(\mathbf{X}_{l+1}) = \sigma(\mathbf{P}_l vec(\mathbf{X}_l)), l =$ 1, \cdots , L - 1, where $\operatorname{vec}(\mathbf{X}_l) \in \mathbb{R}^{KN_tN_s}$ is the vector-ized version of tensor $\mathbf{X}_l \in \mathbb{R}^{K \times N_t \times N_s}$, and \mathbf{P}_l is the structured weight matrix in the *l*-th layer to be designed. For notational simplicity, we ignore the first dimension of hidden representation consisting of multiple "channels" that are irrelevant to the permutations, when we discuss update layers. After omitting the element-wise activation function that does not affect permutation properties, the update equation becomes $\operatorname{vec}(\mathbf{X}_{l+1}) = \mathbf{P}_l \operatorname{vec}(\mathbf{X}_l)$. To satisfy (5b), i.e., $\operatorname{vec}(\overline{\mathbf{X}}_{l+1}) = \mathbf{P}_l \operatorname{vec}(\overline{\mathbf{X}}_l)$ (which can be re-written as $(\mathbf{\Pi}_1^T \otimes$ $\mathbf{\Pi}_{2}^{T} \otimes \mathbf{\Pi}_{3}^{T}) \operatorname{vec}(\mathbf{X}_{l+1}) = \mathbf{P}_{l}(\mathbf{\Pi}_{1}^{T} \otimes \mathbf{\Pi}_{2}^{T} \otimes \mathbf{\Pi}_{3}^{T}) \operatorname{vec}(\mathbf{X}_{l})), \text{ a fixed-}$ point equation $(\mathbf{\Pi}_1^T \otimes \mathbf{\Pi}_2^T \otimes \mathbf{\Pi}_3^T) \mathbf{P}_l = \mathbf{P}_l(\mathbf{\Pi}_1^T \otimes \mathbf{\Pi}_2^T \otimes \mathbf{\Pi}_3^T)$ can be obtained by replacing $vec(\mathbf{X}_{l+1})$ with $\mathbf{P}_l vec(\mathbf{X}_l)$. The weight matrices have been found from the equation with the method in [28], which have the following structure with threelevel hierarchical parameter sharing [29],

$$\mathbf{P}_{l} = \begin{pmatrix} \mathbf{P}_{l,1} & \mathbf{P}_{l,2} & \cdots & \mathbf{P}_{l,2} \\ \mathbf{P}_{l,2} & \mathbf{P}_{l,1} & \cdots & \mathbf{P}_{l,2} \\ \vdots & \vdots & \ddots & \vdots \\ \mathbf{P}_{l,2} & \mathbf{P}_{l,2} & \cdots & \mathbf{P}_{l,1} \end{pmatrix} \in \mathbb{R}^{KN_{t}N_{s} \times KN_{t}N_{s}}, \\ \mathbf{P}_{l,m} = \begin{pmatrix} \mathbf{P}_{l,m,1} & \mathbf{P}_{l,m,2} & \cdots & \mathbf{P}_{l,m,2} \\ \mathbf{P}_{l,m,2} & \mathbf{P}_{l,m,1} & \cdots & \mathbf{P}_{l,m,2} \\ \vdots & \vdots & \ddots & \vdots \\ \mathbf{P}_{l,m,2} & \mathbf{P}_{l,m,2} & \cdots & \mathbf{P}_{l,m,1} \end{pmatrix} \in \mathbb{R}^{N_{t}N_{s} \times N_{t}N_{s}}, \\ \mathbf{P}_{l,m,r} = \begin{pmatrix} p_{l,m,r,1} & p_{l,m,r,2} & \cdots & p_{l,m,r,2} \\ p_{l,m,r,2} & p_{l,m,r,1} & \cdots & p_{l,m,r,2} \\ p_{l,m,r,2} & p_{l,m,r,2} & \cdots & p_{l,m,r,1} \end{pmatrix} \in \mathbb{R}^{N_{s} \times N_{s}}, \\ m = 1, 2, r = 1, 2. \end{cases}$$
(6)

To further harness topology prior, only the information in

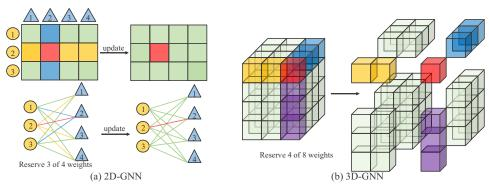


Fig. 4. An update layer of 2D- and 3D-GNNs, where a square represents an element in \mathbf{X}_l . In (a), the red element is updated by summing itself with the blue elements and the yellow elements in \mathbf{X}_{l-1} using different weights. We only reserve the three of four weights (not sum the green elements), because the green edges are not adjacent to the red edge in the corresponding bipartite graph below. In (b), the red element is updated by summing itself with other three kinds of elements using different weights. The three kinds of elements only have one index difference from the red element.

adjacent hyper-edges of the hyper-edge whose representation is updated should be aggregated at each layer, where the adjacent hyper-edges have two common vertices with the hyper-edge. Hence, the weights for non-adjacent hyper-edges should be zero. After exploiting the 3D-PE property, there are 2^3 different weights (i.e. trainable parameters) in \mathbf{P}_l . After further exploiting the topology information, there are only 3 + 1 = 4 weights in the weight matrix of each layer of the GNN, as illustrated in Fig. 4. For a general *M*-set problem, only M + 1 of 2^M weights need to be trained for each "channel".

To help understand what are adjacent and non-adjacent edges for updating the hidden representation of an edge, we also provide an update layer for 2D-GNN in Fig. 4(a) whose hidden representations of edges can be expressed as a matrix. Since there are C_l "channels" in the *l*-th layer, there are $4C_lC_{l+1}$ weights between the *l*-th and (l + 1)-th layers.

Remark 1: The precoding problem in [18] can be regarded as a special case of problem P1 with $N_s = N_t$ and $\mathbf{W}_{RF} = \mathbf{I}$. If we only consider channel as environment parameter, then the precoding policy is $\mathbf{W}_{BB}^T = f(\mathbf{H})$, which satisfies $\mathbf{\Pi}_{1}^{T}\mathbf{W}_{BB}^{T}\mathbf{\Pi}_{2} = f(\mathbf{\Pi}_{1}^{T}\mathbf{H}\mathbf{\Pi}_{2})$. A 2D-GNN can be used to learn this policy over a graph only consisting of user-vertex and ANvertex, which updates edge representations $\mathbf{X}_l \in \mathbb{R}^{C_l imes K imes N_t}$ (i.e., the edge-GNN in [18]). The weight matrices in the update layers have the same structure as in (6) but with twolevel hierarchical parameter sharing. After harnessing topology prior, the representation of the edge between the k-th user and The *n*-th antenna is updated by $\mathbf{x}_{l+1,k,n} = \sigma(\mathbf{P}_{l,1,1}\mathbf{x}_{l,k,n} + \mathbf{P}_{l,2,1}\sum_{i=1,i\neq k}^{K}\mathbf{x}_{l,i,n} + \mathbf{P}_{l,1,2}\sum_{m=1,m\neq n}^{N_t}\mathbf{x}_{l,k,m})$. We can also design an attention-based 2D-GNN, whose update equation is $\mathbf{x}_{l+1,k,n} = \sigma(\mathbf{P}_{l,1,1}\mathbf{x}_{l,k,n} + \sum_{i=1,i\neq k}^{K} \alpha_{l,k,i} \odot \mathbf{P}_{l,2,1}\mathbf{x}_{l,i,n} + \mathbf{P}_{l,1,2} \sum_{m=1,m\neq n}^{N_t} \mathbf{x}_{l,k,m}/N_t)$, where $\alpha_{l,k,i} = \sum_{k=1}^{N_t} \alpha_{k,k,k}$ $\sum_{n=1}^{N_t} \mathbf{Q}_l \mathbf{x}_{l,k,n} \odot \mathbf{R}_l \mathbf{x}_{l,i,n} / N_t$, \mathbf{Q}_l and \mathbf{R}_l are trainable weights, and \odot denotes Hadamard product. The 2D-GNN with this update equation is referred to as A2D-GNN, which differs from GAT that is a vertex-GNN [30]. We can prove that A2D-GNN satisfies the 2D-PE property. Such an attention mechanism can also be introduced to other MD-GNNs.

Remark 2: We can show that the problem of jointly optimizing the precoding of an N_t -antenna AP and the M reflection coefficients of a reconfigurable intelligent surface

(RIS) in a MU-MISO system in [17] is permutable, which is with user-set, AN-set, and RIS element-set. There exists a permutable policy, denoted as $(\mathbf{W}, \boldsymbol{\Theta}) = f(\mathbf{H}, \mathbf{G}, \mathbf{B})$, where $\mathbf{W} \in \mathbb{C}^{N_t \times K}$ is the precoding matrix, $\mathbf{\Theta} \in \mathbb{C}^{M \times M}$ is a diagonal matrix consisting of all the reflection coefficients, $\mathbf{H} \in \mathbb{C}^{K \times N_t}, \mathbf{G} \in \mathbb{C}^{K \times M}$, and $\mathbf{B} \in \mathbb{C}^{M \times N_t}$ are respectively the channel matrices from the AP to users, from the RIS to users, and from the AP to the RIS, and K is the number of users. The policy satisfies another three-set property: $(\mathbf{\Pi}_2^T \mathbf{W} \mathbf{\Pi}_1, \mathbf{\Pi}_3^T \boldsymbol{\Theta} \mathbf{\Pi}_3) = f(\mathbf{\Pi}_1^T \mathbf{H} \mathbf{\Pi}_2, \mathbf{\Pi}_1^T \mathbf{G} \mathbf{\Pi}_3, \mathbf{\Pi}_3^T \mathbf{B} \mathbf{\Pi}_2).$ By using the method in section III-A, we can establish a graph with three types of vertices: users, antennas, and RIS elements, for learning this policy. Θ consists of the features of the RIS-vertices. H and W are the features of the edges between user- and AN-vertices, G is the feature of the edges between user- and RIS-vertices, and B is the feature of the edges between RIS- and AN-vertices. The output features Θ and W are defined on vertices and edges, respectively. Hence, this is a hybrid of vertex-level and edge-level task. We can use a 3D-GNN to learn this policy, with hidden representation $\mathbf{X}_l \in \mathbb{R}^{C_l \times K \times N_t \times M}$. In the input layer, $C_1 = 6$, and we respectively copy the real and imaginary parts of H, G, and B along RIS element dimension, antenna dimension, and user dimension. Since the input features span a 3D space with dimensions of $K \times N_t \times M$, which is the same as the space spanned by the output features, the virtual feature a is no longer required. In the output layer, $C_L = 4$, W and Θ are respectively obtained by first averaging X_L over RIS element dimension and by averaging \mathbf{X}_L over user dimension and antenna dimension, and then by projection to satisfy the constraints. $\mathbf{P}_l, l = 1, \cdots, L-1$ in the update layers are with the same structure as in (6).

3) 4D-GNN for Learning Wideband Hybrid Precoding Policy: Consider a mmWave MU-MISO-orthogonal frequency division multiplexing (OFDM) system with M subcarriers. Then, the SE-maximal wideband hybrid precoding problem (refers to as P2 in the sequel) only differs from P1 in the baseband precoder, where $\mathbf{W}_{BB} = [\mathbf{W}_{BB}^1, \cdots, \mathbf{W}_{BB}^M] \in \mathbb{C}^{M \times N_s \times K}$, and $\mathbf{W}_{BB}^m = [\mathbf{w}_{BB_1}^m, \cdots, \mathbf{w}_{BB_K}^m] \in \mathbb{C}^{N_s \times K}$ is the baseband precoder on the m-th subcarrier.

Denote a feasible precoding policy as $(\mathbf{W}_{RF}, \mathbf{W}_{BB}) = f(\mathbf{H})$, where $\mathbf{H} = [\mathbf{H}^1, \cdots, \mathbf{H}^M] \in \mathbb{C}^{M \times K \times N_t}, \mathbf{H}^m =$

 $[\mathbf{h}_{1}^{m}, \cdots, \mathbf{h}_{K}^{m}]^{T} \in \mathbb{C}^{K \times N_{t}}$ consists of the channel vectors of all users on the *m*-th subcarrier, and $f : \mathbb{C}^{M \times K \times N_{t}} \rightarrow \mathbb{C}^{N_{t} \times N_{s}} \times \mathbb{C}^{M \times N_{s} \times K}$ is a mapping. Again, we only take **H** as environment parameter for notational simplicity. From the dimensions in the mapping, we can see that this problem is with user-set, antenna-set, RF chain-set, and subcarrierset. When the four sets are respectively permuted independently by $\pi_{1}(\cdot), \pi_{2}(\cdot), \pi_{3}(\cdot),$ and $\pi_{4}(\cdot),$ it is easy to show that a feasible solution of \mathbf{W}_{BB} and \mathbf{W}_{RF} for **H** achieves the same SE with $\overline{\mathbf{W}}_{BB}$ and $\overline{\mathbf{W}}_{RF}$ for $\overline{\mathbf{H}}$, where $(\overline{\mathbf{W}}_{BB})_{m,n_{s},k} = (\mathbf{W}_{BB})_{\pi_{4}(m),\pi_{3}(n_{s}),\pi_{1}(k)}, \overline{\mathbf{W}}_{RF} =$ $\mathbf{\Pi}_{2}^{T}\mathbf{W}_{RF}\mathbf{\Pi}_{3},$ and $(\overline{\mathbf{H}})_{m,k,n_{t}} = (\mathbf{H})_{\pi_{4}(m),\pi_{1}(k),\pi_{2}(n_{t})}.$ In other words, there exists a permutable precoding policy that satisfies a *four-set permutation property*: $(\overline{\mathbf{W}}_{RF}, \overline{\mathbf{W}}_{BB}) =$ $f(\overline{\mathbf{H}}).$

To harness four possible permutations, we establish a graph with user-vertices, AN-vertices, RF-vertices, and subcarriervertices, as illustrated in Fig. 2(b), all without features. The precoding matrix \mathbf{W}_{RF} consists of the features on the edges between RF-vertices and AN-vertices. The tensors \mathbf{W}_{BB} and \mathbf{H} are the features on the hyper-edges connecting RF-, subcarrier-, and user-vertices, respectively.

We can use a 4D-GNN to learn the policy, where $\mathbf{X}_l \in \mathbb{R}^{C_l \times M \times K \times N_t \times N_s}$, **H** is copied along the RF chain dimension and its real part is added with a virtual feature in the input layer. Before harnessing topology information, the weight matrices in update layers have similar structure to those in (6) but with four-level hierarchical parameter sharing. In the output layer, \mathbf{W}_{BB} and \mathbf{W}_{RF} are obtained by first averaging \mathbf{X}_L over antenna dimension and averaging \mathbf{X}_L over user and subcarrier dimensions, respectively, and then by projection to satisfy the constraints.

Remark 3: A wideband baseband precoding policy $\mathbf{W}_{BB} = f(\mathbf{H})$ can be obtained from P2 by setting $N_s = N_t$ and $\mathbf{W}_{RF} = \mathbf{I}$, where $\mathbf{H}, \mathbf{W}_{BB} \in \mathbb{R}^{2 \times M \times K \times N_t}$. This policy satisfies a *three-set property*: 3D-PE, which can be learned by a 3D-GNN with $\mathbf{X}_l \in \mathbb{R}^{C_l \times M \times K \times N_t}$ over a graph consisting of user-vertices, AN-vertices and subcarrier-vertices. This 3D-GNN is without dimension increase or dimension decrease in the input and output layers, which differs from the 3D-GNN for learning the hybrid precoding policy from P1.

C. Application of the MD-GNN to Other Problems with Independent Sets

In the sequel, we provide two problems in the first category illustrated in Fig. 1(a) other than precoding. Consider a SU-MIMO system, where a BS with N_t transmit (TX)-antennas serves a single user with N_r receive (RX)-antennas, and M pilots are used for channel estimation.

1) MIMO Signal Detection: The received signal is $\mathbf{y} = \mathbf{H}\mathbf{s} + \mathbf{n}$, where $\mathbf{y} \in \mathbb{C}^{N_r}$, $\mathbf{H} \in \mathbb{C}^{N_r \times N_t}$ is the channel matrix, $\mathbf{s} \in \mathbb{C}^{N_t}$ is the transmitted signal, and $\mathbf{n} \in \mathbb{C}^{N_r}$ is the noise. The signal can be detected by solving a problem, say $\min_{\mathbf{s}} ||\mathbf{y} - \mathbf{H}\mathbf{s}||_2^2$ [31].

It is not hard to show that this is a permutable problem with RX-antenna-set and TX-antenna-set, where the corresponding permutations are Π_1 and Π_2 , respectively. The detection policy, denoted as $\mathbf{s} = f(\mathbf{H}, \mathbf{y})$, satisfies a *two-set* property: $\mathbf{\Pi}_2^T \mathbf{s} = f(\mathbf{\Pi}_1^T \mathbf{H} \mathbf{\Pi}_2, \mathbf{\Pi}_1^T \mathbf{y})$.

We establish a graph with two types of vertices: TX- and RX-antennas, which are respectively with features s and y. **H** is the feature of the edges between RX- and TX-vertices. We can use a 2D-GNN to learn this policy, whose weight matrix in each update layer has the same structure as \mathbf{P}_l in (6) but with two-level hierarchical parameter sharing before setting the weights of non-adjacent edges as zero. In the input layer, $\mathbf{X}_1 \in \mathbb{R}^{4 \times N_r \times N_t}$ is composed of **H** and **y** copied along the TX-antenna dimension, and the virtual feature **a** is unnecessary. In the output layer, **s** is obtained by averaging $\mathbf{X}_L \in \mathbb{R}^{2 \times N_r \times N_t}$ over RX-antenna dimension followed by a projection function for classification.

2) MIMO Channel Estimation: The received pilots can be expressed as $\mathbf{Y}_p = \mathbf{HS}_p + \mathbf{N}_p$, where $\mathbf{Y}_p \in \mathbb{C}^{N_r \times M}$ consists of M received pilots, $\mathbf{S}_p \in \mathbb{C}^{N_t \times M}$ consists of M transmitted pilots, and $\mathbf{N}_p \in \mathbb{C}^{N_r \times M}$ is the noise. The channel matrix \mathbf{H} can be estimated by solving an optimization problem, say $\min_{\mathbf{H}} ||\mathbf{Y}_p - \mathbf{HS}_p||_F^2$ [32].

This is a permutable problem with RX-antenna-set, whose permutation is Π . The channel estimation policy $\mathbf{H} = f(\mathbf{Y}_p)$ satisfies $\Pi^T \mathbf{H} = f(\Pi^T \mathbf{Y}_p)$. Both \mathbf{H} and \mathbf{Y}_p are vertexfeatures. A 1D-GNN can learn this policy with hidden representations $\mathbf{X}_l \in \mathbb{R}^{C_l \times N_r}$. In the input layer, $\mathbf{X}_1 = \mathbf{Y}_p \in \mathbb{R}^{2M \times N_r}$. In the output layer, $\mathbf{H} = \mathbf{X}_L \in \mathbb{R}^{2N_t \times N_r}$. In each update layer, the weight matrix is with same structure as \mathbf{P}_l in (6) but with one-level hierarchical parameter sharing.

D. Extending the MD-GNN for Problems with Independent and Nested Sets

Identifying a nested set requires domain knowledge. The weight matrices in update layer of a MD-GNN for the problem with independent and nested sets are no longer with the structure in (6) since the permutation properties differ. This is shown by the following example problem.

Consider the precoding in a CoMP-JT system as illustrated in Fig. 1(b), which consists of B BSs each with N_t antennas jointly serving K users in the B cells [24]. The antennas at each BS can be arbitrarily permuted, but the antennas in different BSs cannot, due to the power constraint at each BS. Hence, this problem is with two set: all users constitute a set, while all antennas in the system constitute a nested set and the antennas at each BS constitute a sub-set.

The permutation of the nested set of all antennas can be expressed as $\Omega^T \triangleq (\Pi_3^T \otimes \mathbf{I}_{N_t}) \operatorname{diag}(\Pi_{2,1}^T, \cdots, \Pi_{2,B}^T)$, where $\Pi_{2,b}$ represents the permutations on the antennas in the *b*-th BS and Π_3 represents the permutations on the subsets. A precoding policy in CoMP-JT can be obtained from an optimization problem, which is with a set and a nested set. The precoding policy is $\mathbf{W}_{BB}^T = f(\mathbf{H})$, which satisfies a *nested permutation property*: $\Pi_1^T \mathbf{W}_{BB}^T \Omega = f(\Pi_1^T \mathbf{H}\Omega)$, where $\mathbf{H} \in \mathbb{C}^{K \times BN_t}$, $\mathbf{W}_{BB} \in \mathbb{C}^{BN_t \times K}$, and Π_1 represents the permutations on the users.

The graph for learning this policy can be established as follows: users and antennas are vertices, \mathbf{H} and \mathbf{W}_{BB} are features of the edges between the two types of vertices.

A 2D-GNN can be used for learning this policy, where $\mathbf{X}_l \in \mathbb{R}^{C_l \times K \times BN_t}$. Since both **H** and \mathbf{W}_{BB} are matrices in the same 2D space, it is unnecessary to change the dimensions of the input and output layers. Hence, an edge-GNN can be used. In the update layers, the parameter sharing in the update equation $\operatorname{vec}(\mathbf{X}_{l+1}) = \sigma(\mathbf{P}_l \operatorname{vec}(\mathbf{X}_l))$ can be designed by using the method in [33] to satisfy the permutation property $\mathbf{\Pi}_1^T \mathbf{X}_{l+1} \mathbf{\Omega} = f_l(\mathbf{\Pi}_1^T \mathbf{X}_l \mathbf{\Omega})$.

IV. GNNS: SOME SETS PERMUTED DEPENDENTLY

In this section, we extend the MD-GNN for learning the policies from the permutable problems in the second category. In section IV-A, we consider the problems with dependent sets illustrated in Fig. 1(c). In section IV-B, we consider the problems with dependent and nested sets illustrated in Fig. 1(d). Similar to finding the nested sets, identifying jointly permuted sets using the method in section III-A also requires domain knowledge. The input, update, and output layers of the extended framework take the same role as the MD-GNN framework for the first category. However, the dimensions of input feature and the last hidden representation are increased and reduced no longer simply by copying and averaging, and the structure of the weight matrix in each update layer needs to be re-designed for the joint permutation property. We still consider the first approach to design the update layer in section III-B2 to embed the two kinds of priors.

A. Extending the 2D-GNN for the Problems with Dependent Sets

Consider the power control problem in an interference channel with K single-antenna transceiver pairs in [8]. This is a two-set permutable problem, where transmitter-set and receiver-set are permuted by a single permutation Π . The policy is $\mathbf{p} = f(\mathbf{H})$, which satisfies a two-set joint permutation property: $\Pi^T \mathbf{p} = f(\Pi^T \mathbf{H} \Pi)$ (i.e., joint-PE property), where $\mathbf{p} \in \mathbb{R}^K$ is the transmit power and $\mathbf{H} \in \mathbb{R}^{K \times K}$ is the channel gain matrix.

The graph for this problem can be established as follows. Both transmitters and receivers are vertices. The features of the transmitter vertices constitute **p**, the receivers have no feature. **H** is the edge-feature between transmitter and receiver vertices. A 2D-GNN can be used for this vertex-level task, where edge representations $\mathbf{X}_l \in \mathbb{R}^{C_l \times K \times K}$ are updated. In the input layer, **H** is arranged in the only one "channel" of \mathbf{X}_1 without the need of increasing the dimension.

The update layer $\operatorname{vec}(\mathbf{X}_{l+1}) = \sigma(\mathbf{P}_l \operatorname{vec}(\mathbf{X}_l))$ should satisfy $\mathbf{\Pi}^T \mathbf{X}_{l+1} \mathbf{\Pi} = f_l(\mathbf{\Pi}^T \mathbf{X}_l \mathbf{\Pi})$. To satisfy the joint-PE property, the structure of \mathbf{P}_l can be designed by using the method in [28]. To further harness the graph topology, the weights in \mathbf{P}_l for non-adjacent edges are set as zero.

The output layer $\mathbf{p} = f_{out}(\mathbf{X}_L)$ extracts the information from and reduces the dimension of $\mathbf{X}_L \in \mathbb{R}^{1 \times K \times K}$ to obtain $\mathbf{p} \in \mathbb{R}^K$. Since the information in both the second and third dimensions of \mathbf{X}_l is relevant to \mathbf{p} , we can not reduce the dimension by only taking average over a dimension as in section III. Instead, we design the output layer as **Remark 4:** The link scheduling policy in D2D networks [11], [13], [14] and the power control policy in random access systems [7] can also be learned by this 2D-GNN.

B. Extending the MD-GNN for the Problems with Dependent and Nested Sets

1) 5D-GNN for Learning Hybrid precoding and Combining Policy: Consider a mmWave MU-MIMO system [4], where a BS equipped with N_t antennas and N_s RF chains transmits to K users each receiving S data streams with N_r antennas and N_v RF chains.

For the BS, the analog precoder is $\mathbf{W}_{RF} \in \mathbb{C}^{N_t \times N_s}$, and the baseband precoder is $\mathbf{W}_{BB} = [\mathbf{W}_{BB,1}, \cdots, \mathbf{W}_{BB,K}] \in \mathbb{C}^{N_v \times KS}$. For the k-th user, the analog combiner is $\mathbf{V}_{RF,k} \in \mathbb{C}^{N_v \times N_r}$, and the baseband combiner is $\mathbf{V}_{BB,k} \in \mathbb{C}^{S \times N_v}$. Denote $\mathbf{V}_{RF} = \text{diag}(\mathbf{V}_{RF,1}, \cdots, \mathbf{V}_{RF,K}) \in \mathbb{C}^{KN_v \times KN_r}$, $\mathbf{V}_{BB} = \text{diag}(\mathbf{V}_{BB,1}, \cdots, \mathbf{V}_{BB,K}) \in \mathbb{C}^{KS \times KN_v}$. $\mathbf{H} \in \mathbb{C}^{KN_r \times N_t}$ is the channel matrix.

There are five sets in the problem: antennas and RF chains at the BS, data streams, antennas and RF chains at the user. Denote the permutations of BS-antennas and BS-RF chains as Π_2 and Π_3 , respectively. The data streamset, user-antenna-set, and user-RF chain-set are nested sets, and the corresponding permutations are respectively denoted as $\Omega_1^T \triangleq (\Pi_1^T \otimes \mathbf{I}_S) \operatorname{diag}(\Pi_{1,1}^T, \cdots, \Pi_{1,K}^T), \Omega_2^T \triangleq (\Pi_1^T \otimes \mathbf{I}_{N_r}) \operatorname{diag}(\Pi_{2,1}^T, \cdots, \Pi_{2,K}^T)$, and $\Omega_3^T \triangleq (\Pi_1^T \otimes \mathbf{I}_{N_v}) \operatorname{diag}(\Pi_{3,1}^T, \cdots, \Pi_{3,K}^T)$, all of them partially depend on the permutation of users Π_1 , where $\Pi_{1,k}$, $\Pi_{2,k}$, and $\Pi_{3,k}$ are respectively the permutation of data streams, antennas, and RF-chains of the k-th user. Denote the policy as $(\mathbf{W}_{RF}, \mathbf{W}_{BB}, \mathbf{V}_{RF}, \mathbf{V}_{BB}) = f(\mathbf{H})$, which satisfies a *five-set joint permutation property*: $(\Pi_2^T \mathbf{W}_{RF} \Pi_3, \Pi_3^T \mathbf{W}_{BB} \Omega_1, \Omega_3^T \mathbf{V}_{RF} \Omega_2, \Omega_1^T \mathbf{V}_{BB} \Omega_3) = f(\Omega_2^T \mathbf{H} \Pi_2)$.

The constructed graph is illustrated in Fig. 2(c), where BSantennas, BS-RF chains, data-streams, user-antennas, and user-RF chains are vertices, all without features. **H** is the edgefeature between BS-antenna and user-antenna vertices, \mathbf{W}_{RF} is the edge-feature between BS-RF chain and BS-antenna vertices, \mathbf{W}_{BB} is the edge-feature between BS-RF chain and data stream vertices, \mathbf{V}_{RF} is the edge-feature between user-RF chain and user-antenna vertices, and \mathbf{V}_{BB} is the edgefeature between user-RF chain and data stream vertices. In this problem, the data stream vertices do not correspond to any physical "nodes", whose permutation is easily overlooked.

A 5D-GNN can be applied to learn the precoding policy. The input layer is $\operatorname{vec}(\mathbf{X}_1) = \mathbf{P}_0\operatorname{vec}(\mathbf{H}) + \mathbf{a}$, where $\mathbf{X}_1 \in \mathbb{R}^{2 \times KS \times KN_v \times KN_r \times N_t \times N_s}$, **a** is a virtual feature related to **H**, and the structure of \mathbf{P}_0 should be designed to satisfy $\overline{\mathbf{X}}_1 = f_{in}(\mathbf{\Omega}_2^T \mathbf{H} \mathbf{\Pi}_2)$. In each update layer, \mathbf{X}_l is updated by $\operatorname{vec}(\mathbf{X}_{l+1}) = \sigma(\mathbf{P}_l \operatorname{vec}(\mathbf{X}_l))$ to satisfy the property in (5b). In the output layer, $(\mathbf{W}_{RF}, \mathbf{W}_{BB}, \mathbf{V}_{RF}, \mathbf{V}_{BB}) =$ $f_{out}(\mathbf{X}_L)$, which is obtained by first reducing the dimension of \mathbf{X}_L from eight "channels" of \mathbf{X}_L respectively with four weight matrices (say $\operatorname{vec}(\mathbf{W}'_{RF}) = \mathbf{P}_{L,1}\operatorname{vec}(\mathbf{X}_L[1,2])$ and $\operatorname{vec}(\mathbf{W}'_{BB}) = \mathbf{P}_{L,2}\operatorname{vec}(\mathbf{X}_L[3,4])$), and then projecting them

GNN	Independent sets	Dependent sets						
1D	Power allocation among multi-channels [34] Channel estimation, SU-MIMO [32] Joint channel estimation and precoding [35] Bandwidth allocation [27], [36]	Not existed						
2D	Precoding, MU-MISO [18], [19] Antenna selection, MU-MISO [26] User scheduling, MU-MISO [37] Precoding, CoMP-JT [24] (nested) Precoding, cell-free MIMO [38] (nested) Signal detection, SU-MIMO [31] Subcarrier assignment [39] Joint channel estimation and signal detection [32]	Power control, interference channel [8], [27] Link scheduling, D2D [11], [13], [14] Power control, random access [7] Precoding, CoMP-CB [40] (nested)						
3D	Hybrid precoding, MU-MISO [4] Beamforming, RIS-assisted transmission [17] Precoding, SU-MIMO [34]	Partially-connected hybrid precoding, MU-MISO [1] (nested) Precoding, MU-MIMO [40] (nested)						
4D	Hybrid precoding, wideband MU-MISO [41]	Precoding, wideband MU-MIMO [42] (nested)						
5D	Hybrid precoding, SU-MIMO [1]	Hybrid precoding, MU-MIMO [4], [43] (nested)						
6D	Hybrid precoding, wideband SU-MIMO [6], [41]	Hybrid precoding, wideband MU-MIMO [44] (nested)						

 TABLE I

 WIRELESS POLICIES THAT CAN BE LEARNED WITH THE MD-GNN FRAMEWORK

to satisfy the constraints. All the weight matrices \mathbf{P}_0 , \mathbf{P}_l , and $\mathbf{P}_{L,i}$, i = 1, 2, 3, 4 can be designed by first using the method in [33] and then setting the weights for non-adjacent edges as zero.

2) 2D-GNN for Learning Coordinated Beamforming Policy: Consider an interference system with B BSs, where each BS with N_t antennas serves K users in each cell.

There are two nested sets in the coordinated beamforming problem: the user-set with BK elements, the antenna-set with BN_t elements, similar to the problem illustrated in Fig. 1(d). The permutations of all users and all antennas are partially dependent, which are respectively denoted as $\Omega_1^T \triangleq (\Pi_3^T \otimes \mathbf{I}_K) \operatorname{diag}(\Pi_{1,1}^T, \cdots, \Pi_{1,B}^T)$ and $\Omega_2^T \triangleq (\Pi_3^T \otimes \mathbf{I}_{N_t}) \operatorname{diag}(\Pi_{2,1}^T, \cdots, \Pi_{2,B}^T)$, where Π_3 is the permutation of BSs, $\Pi_{1,b}$ and $\Pi_{2,b}$ are respectively the permutation of users and antennas in the *b*-th cell. The coordinated beamforming policy $\mathbf{W}_{BB} = f(\mathbf{H})$ satisfies a *nested joint permutation property*: $\Omega_1^T \mathbf{W}_{BB}^T \Omega_2 = f(\Omega_1^T \mathbf{H}\Omega_2)$.

In the established graph, users and antennas are vertices, $\mathbf{H} \in \mathbb{C}^{BK \times BN_t}$ and $\mathbf{W}_{BB} \in \mathbb{C}^{BN_t \times BK}$ are the edge-features between user and AN vertices. A 2D-GNN can be used to learn this policy, the input layer and output layer are the same as those in section III-D. In the update layers, the structure of \mathbf{P}_l in $\operatorname{vec}(\mathbf{X}_{l+1}) = \sigma(\mathbf{P}_l \operatorname{vec}(\mathbf{X}_l))$ with $\mathbf{X}_l \in \mathbb{R}^{C_l \times BK \times BN_t}$ can be designed by first using the method in [33] and then setting the weights for non-adjacent edges as zero.

Remark 5: *M*-dimensional GNNs are designed to avoid information loss meanwhile exploit the *M* possible permutations when learning the policies from *M*-set problems. The information loss is avoided by updating hidden representations $\mathbf{X}_l \in \mathbb{R}^{C_l \times N_1 \times N_2 \cdots \times N_M}$ in the *M*-dimensional feature space. All permutations are exploited by designing each layer for satisfying the properties in Proposition 1 and constructing the graph with *M* types of vertices. The hypothesis space of a (M-1)-dimensional GNN contains the hypothesis space of a *M*-dimensional GNN, but (M-1)-dimensional GNN is not a special case of *M*-dimensional GNN.

In Table I, we list some wireless policies that can be learned by the proposed MD-GNN framework, where the precoding without "hybrid" means baseband precoding and the multi-antenna systems without "wideband" means narrowband multi-antenna systems.

V. PRACTICAL ISSUES OF USING THE MD-GNNS

In this section, we consider two issues when using MD-GNNs for learning wireless policies.

A. Are Input Samples Permutable?

GNNs are efficient for learning permutable functions. Yet in practice, the permutability of a policy depends on the distribution of environment parameters. For example, when learning the policy from problem P1, $K!N_t!$ permuted samples are possible to be gathered or generated if the channels are independent and identically distributed (i.i.d.). However, the channels in multi-antenna systems are often spatially correlated due to the tightly packed antenna arrays and the sparsely scattered propagation environments. Hence, a natural question is: are there $K!N_t!$ permuted versions for each channel matrix in the input feature space of dimension $K \times N_t$? If the answer is not, then the precoding policy is not fully permutable, which cannot yield $K!N_t!$ equivalent feasible solutions. As a consequence, the gain of GNNs in terms of learning efficiency over the FNNs without embedding any prior will be lower. Therefore, we are interested in the permutability of environment parameters, specifically wireless channels.

We answer this question by taking precoding problem in a MISO-OFDM system as an example, where the permutability of channel tensors depends on channel correlation.

Users: The permutability of a channel tensor along the user dimension depends on the correlation of the channels among users. For K users not closely located, their channel matrices are independent, and there exists K! permuted version of one channel tensor in the feature space.

Antennas: To understand the impact of spatial correlation on the permutability of the channels of a single user, we first consider the narrow-band Saleh-Valenzuela (SV) channel model that can capture the mathematical structure of mmWave channels. For simplicity, we consider uniform linear antenna array. The channel from the BS to one user can be modeled as $\mathbf{h} = \sqrt{\frac{N_t}{N_{cl}N_{ray}}} \sum_{i=1}^{N_{cl}} \sum_{j=1}^{N_{ray}} \alpha_{i,j} \mathbf{f}(\theta_{i,j}) \in \mathbb{C}^{N_t}$ [1], where N_{cl} is the number of scattering clusters, N_{ray} is the number of scattering rays, $\alpha_{i,j}$ is a complex gain, and $\mathbf{f}(\theta_{i,j}) = \frac{1}{\sqrt{N_t}} [1, e^{j\frac{2\pi d}{\lambda} \sin \theta_{i,j}}, \cdots, e^{j(N_t-1)\frac{2\pi d}{\lambda} \sin \theta_{i,j}}]^T$ is the array response with angle of departure (AoD) $\theta_{i,j}$, wavelength λ , and antenna spacing d.

Consider two channel vectors \mathbf{h} and $\mathbf{h}' = \sqrt{\frac{N_t}{N_{cl}N_{ray}}} \sum_{i=1}^{N_{cl}} \sum_{j=1}^{N_{ray}} \alpha'_{i,j} \mathbf{f} (\theta'_{i,j})$. If we can find $\alpha_{i,j}$, $\alpha'_{i,j}$, $\omega_{i,j}$, and $\omega'_{i,j}$ that satisfy $\mathbf{h}' = \mathbf{\Pi}_2^T \mathbf{h}$, where $\omega_{i,j} \triangleq \exp(j2\pi d\sin\theta_{i,j}/\lambda)$, and $\mathbf{\Pi}_2$ is the permutation of antennas, then there exist channel vectors in the feature space that are the permuted versions of \mathbf{h} . Upon substituting the array response, $\mathbf{h}' = \mathbf{\Pi}_2^T \mathbf{h}$ can be rewritten as a group of scalar equations as

$$\sum_{i=1}^{N_{cl}} \sum_{j=1}^{N_{ray}} (\alpha'_{i,j} \omega'_{i,j}^{n-1} - \alpha_{i,j} \omega^{\pi_2(n)-1}_{i,j}) = 0, n = 1, \cdots, N_t$$

which can be considered as N_t linear equations with $2N_{cl}N_{ray}$ unknowns $\alpha'_{i,j}, \alpha_{i,j}, i = 1, \cdots, N_{cl}, j = 1, \cdots, N_{ray}$, where $\omega'_{i,j}$ and $\omega^{\pi_2(n)-1}_{i,j}$ are coefficients of the equations.

If $N_{cl}N_{ray} \geq N_t/2$, then the number of equations is less than the number of unknowns, and there always exist solutions regardless of the value of Π_2 . This implies there always exist $N_t!$ permutable samples in the feature space, each can be obtained by permuting another one.

If $N_{cl}N_{ray} < N_t/2$, the equations only have solutions for specific permutations. For example, if $1/\omega_{i,j} = \omega'_{i,j}$ then there exists a solution $\alpha_{i,j}\omega_{i,j}^{N_t-1} = \alpha'_{i,j}$ with permutation $\pi_2(n) = N_t + 1 - n$; and if $\omega_{i,j} = \omega'_{i,j} = 2l\pi/N_t$ then there exists N_t solutions $\alpha_{i,j}\omega_{i,j}^{(1+k) \mod N_t} = \alpha'_{i,j}$ with permutations $\pi_2(n) = (n+k) \mod N_t + 1, l, k \in \mathbb{Z}$, which can be further permuted by $\pi_2(n) = N_t + 1 - n$, where mod stands for the modulo operation. Hence, there exist $2N_t$ permutable samples regardless of the values of N_{cl} and N_{ray} , i.e., one channel vector **h** has at least $2N_t$ permuted versions in the feature space.

Subcarriers: To show the impact of frequency correlation on the permutability of the channels in subcarriers, we consider a tap delay-*d* channel model in wideband mmWave systems. The channel from a BS with uniform linear antenna array to a user can be modeled as $\hat{\mathbf{h}}^d = \sqrt{\frac{N_t}{N_{cl}N_{ray}}} \sum_{i=1}^{N_{cl}} \sum_{j=1}^{N_{ray}} \alpha_{i,j} \mathbf{f}(\theta_{i,j}) p(dT_s - \tau_{i,j})$ [6], where T_s is the symbol duration, $\tau_{i,j}$ is the delay of the *j*-th ray in the *i*-th cluster, and $p(\cdot)$ is a pulse shaping function. Denote the number of taps as *D* and assume that the length of cyclic prefix is larger than DT_s . After a *M*-point discrete Fourier transform, the channel at the *m*-th subcarrier is $\mathbf{h}^m = \sum_{d=0}^{D-1} \hat{\mathbf{h}}^d e^{-j\frac{2\pi m}{M}d}$.

The permutability of M subcarriers depends on D. If D = 1 (i.e., flat fading), then the channels of all subcarriers are identical and hence can be permuted arbitrarily. To analyze the permutability of the channel with D > 1, we examine when the equations $\mathbf{h}'^m = \mathbf{h}^{\pi_4(m)}, m = 1, \dots, M$ have solutions, which have 2D unknowns: $\hat{\mathbf{h}}^1, \dots, \hat{\mathbf{h}}^D, \hat{\mathbf{h}}'^1, \dots, \hat{\mathbf{h}}'^D$, where $\pi_4(m)$ represents the permutation of subcarriers. If $D \ge M/2$, then the number of equations is less than the number of unknowns. Hence, there always exist solutions, which means

that M! permuted samples are available. If $M/2 > D \ge 2$, M specific permutations $\pi_4(m) = (m+k) \mod M + 1, k \in \mathbb{Z}$ always make the equations solvable.

In summary, even in the worst case where $N_{cl}N_{ray} = 1 \ll N_t$, $D = 2 \ll M$, the channel tensors are permutable, and each channel has $2K!N_tM$ permuted versions in the feature space.

B. Tradeoff Between Training, Inference, and Design Complexities

Training complexity includes sample and space complexities (i.e., the minimal numbers of training samples and trainable parameters required by a deep neural network (DNN) to achieve a given performance) and training time. Since a DNN is trained offline, the training time is of less concern. Since learning-based solution is used for reducing inference time and gathering samples from real environments is expensive, we focus on the time complexity for inference, sample complexity, and space complexity that is the same for both training and inference.

To show the potential of GNNs in exploiting permutation prior, the number of vertex types of a graph should be equal to the number of sets in a problem. To avoid information loss, the order of the hidden representation tensor \mathbf{X}_l in the MD-GNNs should be equal to the number of vertex types plus one. If we purposely harness less permutations, we can construct a graph with less type of vertices, and then \mathbf{X}_l will be with lower order. As a result, the MD-GNN may become faster for inference, but needs higher sample complexity due to enlarged hypothesis space.

Take problem P1 as an example. If the permutation of RF chains is ignored, then the hybrid precoding policy can be learned with a 2D-GNN over a graph only with uservertices and AN-vertices. In the input layer of the 2D-GNN, it is no need to increase dimension. The update layers are illustrated in Fig. 4(a) with $\mathbf{X}_l \in \mathbb{R}^{C_l \times K \times N_t}$. In the output layer, there are $C_L = 4N_s$ "channels" to represent the real and imaginary parts of \mathbf{W}_{RF} and \mathbf{W}_{BB} . The hypothesis space of this 2D-GNN is larger than that of the 3D-GNN designed in section III-B2. The 3D-GNN leverages the prior that RF chains are permutable and the two precoding matrices should be permuted simultaneously by Π_3 as shown in (3), but the 2D-GNN has to learn the knowledge from samples. Similarly, the hybrid precoding policy can also be learned with a 1D-GNN over a graph only with AN-vertices.

However, the 3D-GNN is with higher time complexity for inference, measured in floating point operations (FLOPs). To see this, we compare the number of FLOPs and its order of magnitude of the 3D-GNN with 1D-GNN, and 2D-GNN.

For comparison, we also provide the FOLPs of commonly used CNN. For the CNN with C_l and C_{l+1} "channels" in the *l*-th and (l + 1)-th layers, $C_lS_HS_W$ multiplications and $C_lS_HS_W-1$ additions are required, where $S_H \times S_W$ is the size of convolutional kernel. These multiplications and additions need to be used $C_{l+1}KN_t$ times in the (l + 1)-th layer. Thus, the FLOPs to compute the hidden representation in the (l+1)th layer is $(2C_lS_HS_W - 1)C_{l+1}KN_t$. For the MD-GNNs, we consider the update layer with parameter sharing in (6) and use non-zero weights only for aggregating adjacent edges. Implementing the update layer $\operatorname{vec}(\mathbf{X}_{l+1}) = \sigma(\mathbf{P}_l \operatorname{vec}(\mathbf{X}_l))$ needs to sum some particular elements in \mathbf{X}_l and then multiply the summation by a weight only once. When we sum and weight particular elements to update an element (e.g., the red element as illustrated in Fig. 4), the summation can be reused for updating different elements. We explain this in detail in the following.

For 1D-GNN, $\mathbf{X}_l = [\mathbf{x}_{l,1}, \cdots, \mathbf{x}_{l,N_t}] \in \mathbb{R}^{C_l imes N_t}$ includes the hidden representations of all antenna-vertices. The representation of the *n*-th vertex $\mathbf{x}_{l+1,n}$ is updated by $\mathbf{x}_{l+1,n} = \sigma(\mathbf{P}_{l,1}\mathbf{x}_{l,n} + \mathbf{P}_{l,2}\sum_{m=1,m\neq n}^{N_t} \mathbf{x}_{l,m})$, where $\mathbf{P}_{l,1}, \mathbf{P}_{l,2} \in \mathbb{R}^{C_{l+1} \times C_l}$ include $2C_lC_{l+1}$ weights. The update equation can also be written as $\mathbf{x}_{l+1,n} = \sigma(\mathbf{P}'_{l,1}\mathbf{x}_{l,n} +$ $\mathbf{P}_{l,2} \sum_{m=1}^{N_t} \mathbf{x}_{l,m}$), where $\mathbf{P}'_{l,1}$ includes $C_l C_{l+1}$ weights. The summation $\sum_{m=1}^{N_t} \mathbf{x}_{l,m}$ needs $C_l(N_t - 1)$ additions, and the value of the summation can be reused. Then, both $\mathbf{P}'_{l,1}\mathbf{x}_{l,n}$ and $\mathbf{P}_{l,2} \sum_{m=1}^{N_t} \mathbf{x}_{l,m}$ are the products of a matrix and a vector, each needs $C_{l+1}C_l$ multiplications and $C_{l+1}(C_l-1)$ additions for computing. $\mathbf{P}'_{l,1}\mathbf{x}_{l,n}$ has to be computed N_t times for antenna vertices. Finally, adding $\mathbf{P}_{l,1}'\mathbf{x}_{l,n}$ and $\mathbf{P}_{l,2}\sum_{m=1}^{N_t}\mathbf{x}_{l,m}$ needs C_{l+1} additions for each antenna vertex. After considering all additions and multiplications, $(2C_l-1)C_{l+1}(N_t+1)+$ $C_l(N_t-1) + C_{l+1}N_t$ FLOPs are required for the updating in the (l+1)th layer.

For 2D-GNN, $\mathbf{X}_l \in \mathbb{R}^{C_l \times K \times N_t}$ includes the hidden representations of all edges between antenna- and uservertices. The representation of the edge between the kth user and the *n*-th antennas $\mathbf{x}_{l+1,k,n} \in \mathbb{R}^{C_{l+1}}$ is updated by $\mathbf{x}_{l+1,k,n} = \sigma(\mathbf{P}_{l,1,1}\mathbf{x}_{l,k,n} + \mathbf{P}_{l,2,1}\sum_{i=1,i\neq k}^{K}\mathbf{x}_{l,i,n} + \mathbf{P}_{l,1,2}\sum_{m=1,m\neq n}^{N_t}\mathbf{x}_{l,k,m})$, where $\mathbf{P}_{l,1,1}, \mathbf{P}_{l,2,1}, \mathbf{P}_{l,1,2} \in \mathbb{R}^{C_{l+1} \times C_l}$ include $3C_lC_{l+1}$ weights. Computing the two summations $\sum_{i=1}^{K}\mathbf{x}_{l,i,n}$ and $\sum_{m=1}^{N_t}\mathbf{x}_{l,k,m}$ needs $C_l(K-1)N_t + C_lK(N_t-1)$ additions. Computing the three products of a matrix and a vector need $C_{l+1}(2C_l-1)(KN_t+K+N_t)$ FLOPs for every antenna- and user-vertex. Computing the summation of the three terms in the update equation needs $2C_{l+1}KN_t$ additions. In summary, $(2C_l-1)C_{l+1}(KN_t+K+N_t) + C_l[K(N_t-1)+(K-1)N_t] + 2C_{l+1}KN_t$ FLOPs are required for the update in the (l+1)th layer.

Using similar derivations (omitted due to the space limitation), the number of FLOPs required by updating one layer of the 3D-GNN can be computed as $C_{l+1}(2C_l - 1)(KN_tN_s + KN_t + KN_s + N_tN_s) + C_l[KN_t(N_s - 1) + K(N_t - 1)N_s + (K - 1)N_tN_s] + 3C_{l+1}KN_tN_s.$

The order of magnitude of the number of FLOPs for inference and the number of trainable parameters are listed in Table II. It is shown that space complexities of all the DNNs are of the same order of magnitude, but time complexities of MD-GNNs grow with the dimensions.

This suggests that we can make the following tradeoff.

If one prefers a fast GNN without increasing sample complexity significantly, the permutation of the following sets can be deliberately unharnessed: a) the sets that are not associated with any input features (e.g., RF chain-set), because ignoring these sets has little impact on the sample complexity; b) the

 TABLE II

 TIME COMPLEXITY FOR INFERENCE AND SPACE COMPLEXITY

DNNs	Order of magnitude of FLOPs	Number of trainable parameters
CNN	$O(S_H S_W C_l C_{l+1} K N_t)$	$S_H S_W C_l C_{l+1}$
1D-GNN	$O(C_l C_{l+1} N_t)$	$2C_lC_{l+1}$
2D-GNN	$O(C_l C_{l+1} K N_t)$	$3C_lC_{l+1}$
3D-GNN	$O(C_l C_{l+1} K N_t N_s)$	$4C_lC_{l+1}$

sets with few elements (e.g., user-set if users are much fewer than antennas), because the permutations for the elements in these sets are relatively few; c) the sets whose elements are with specific distributions (e.g., the subcarrier-set in frequency-selective channel with a small value of D), because the permutable channel samples are relatively few.

This also allows us to trade off the design complexity with sample complexity. For example, we can simply use 2D-GNNs for all the problems with more than two sets at the cost of higher sample complexity, without the need to re-design complicated input, update, and output layers. One can also simply use a 1D-GNN for all permutable problems.

VI. SIMULATION RESULTS

In this section, we take the narrow-band and wideband hybrid precoding policies in mmWave MISO systems as examples to evaluate the performance of the proposed MD-GNNs. In particular, we learn the policy $(\mathbf{W}_{RF}, \mathbf{W}_{BB}) = f(\mathbf{H})$.

A. Learning Narrow-band Hybrid Precoding Policy from Problem P1

A BS with 64 antennas and six RF chains serves three users. The signal-to-noise ratio (SNR), P_{tot}/σ^2 , is 10 dB. Channels are generated with the SV model with uniform linear array, where the AoDs are uniformly selected from $[0, 2\pi)$ with angular spread of 10 degrees in each cluster, $d = \lambda/2$, $N_{cl} = 4$, $N_{ray} = 5$, and $\alpha_{i,j} \sim C\mathcal{N}(0, 1)$ [1].

We generate 500,000 channel samples to train and 10,000 samples to test the DNNs. We apply ReLU as activation function and Adam as optimizer. The batch-size is 500, and batch-normalization is used. The initial learning rate is 0.001. We consider unsupervised learning, where the loss function is the negative sum-rate (we set $\beta_k = 1, k = 1, \dots, K$ in the simulation) in (1a) averaged over a batch of training samples.

We compare the proposed 3D-GNN with CNN [4], [5], FNN [3], as well as the 2D-GNN and 1D-GNN in section V-B, where the CNN is composed of convolutional layers with 3×3 convolutional kernel followed by a fully-connected layer. We also compare with other three GNNs that satisfy the three-set permutation property. The first is a three-set GNN (TGNN) proposed in [25], which can also avoid the information loss when updating the hidden representation of edges. The second is a revised version of the edge-GNN in [18] that updates edge representations for analog and baseband precoding matrices alternately. The third is a revised version of a vertex-GNN designed in [19] for optimizing baseband precoding indirectly by leveraging the structure of the sum-rate maximal optimal precoding matrix. The revised vertex-GNN updates the hidden representations of the three types of vertices in each hidden

layer, where six three-layer FNNs are used for processing the information from other types of adjacent vertices and other types of adjacent edges before sum pooling, three three-layer FNNs are used in the combination for each type of vertex, and another two FNNs are used in the output layer for mapping the hidden representation to the two precoding matrices.

This setup is used unless otherwise specified, and all the DNNs have been fine-tuned.

We simulate the following numerical algorithms, the MO algorithm [1], the PEM algorithm [1], and the OMP algorithm [2], for comparison.

In Fig. 5, we show the impact of SNR. It is shown that GNNs are superior to CNN and FNN when SNR is high, and 3D-GNN achieves a slightly higher sum-rate than 2D-GNN when N_t is large. The revised version of the edge-GNN in [18] performs very poor due to the information loss. To provide a clean figure, we do not show the results of the 1D-GNN and vertex-GNN here. Since TGNN achieves comparable performance with 3D-GNN but is much harder to train and is with much higher inference complexity, we do not compare with it again in the sequel.

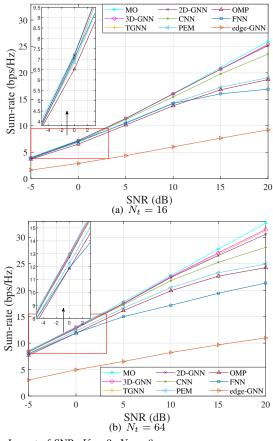


Fig. 5. Impact of SNR, K = 3, $N_s = 6$.

Since the MO algorithm achieves the highest sum-rate, we use it as the benchmark in the following. In particular, we compare the learning performance achieved by the DNNs in terms of sum-rate relative to the MO algorithm (in percentage).

In Table III, we show the impact of the number of antennas. We can see that the policies learned by GNNs perform close to the MO algorithm. The performance gains of GNNs over FNN and CNN grow with the values of N_t . Despite that both the 3D-GNN and the vertex-GNN exploit the three-set permutation property, the 3D-GNN provides slightly higher sum-rate. This is because the vertex-GNN may still lose information during aggregating at vertices, although the six FNNs for processing are with 256 neurons (also called "channels") in their output layers.

TABLE III Sum-rate versus number of antennas ($K = 3, N_s = 6, \text{SNR}=10 \text{dB}$)

N_t	MO	Sum-rate relative to MO							
	(bps/Hz)	FNN	CNN	Vertex-GNN	1D-GNN	2D-GNN	3D-GNN		
8	12.39	95.48%	96.77%	98.78%	98.03%	98.95%	99.11%		
16	16.09	88.44%	96.02%	98.61%	99.62%	99.75%	99.80%		
36	20.10	82.94%	96.17%	98.23%	98.81%	98.71%	99.25%		
64	22.77	75.32%	95.83%	98.14%	98.29%	98.43%	99.08%		

In Table IV, we show the impact of the number of users. When K increases, the performance of all DNNs decreases, but the decreasing rate of the GNNs is smaller. This is especially true for the A2D-GNN mentioned in Remark 1, whose performance degrades slightly with more users.

TABLE IV Sum-rate versus number of Users ($N_t = 64$, SNR=10dB)

K	M	MO		Sum-rate relative to MO					
	115	(bps/Hz)	FNN	CNN	2D-GNN	3D-GNN	A2D-GNN		
3	6	22.77	75.32%	95.83%	98.43%	99.08%	99.83%		
4	8	28.60	63.64%	88.71%	95.31%	96.47%	99.80%		
6	12	38.99	52.06%	83.66%	91.25%	93.40%	99.70%		
10	16	56.35	36.95%	69.44%	86.12%	90.09%	99.38%		
16	16	68.28	35.41%	57.78%	81.14%	84.52%	98.71%		

In Table V, we show the impact of spatial correlated channels. We also train and test the DNNs with the DeepMIMO dataset [45], which considers an outdoor scenario over 28 GHz with a strong line-of-sight ray. As expected, GNNs perform better for the channels with more scattering rays, which validates the analysis in section V-A. The results for the 1D-GNN, A2D-GNN, and vertex-GNN are similar with 2D-GNN, hence are not provided for conciseness.

TABLE V Sum-rate versus Scattering Rays ($K = 3, N_s = 6, N_t = 16, SNR=10dB$)

N_{cl}	Nray	MO	Sum-rate relative to MO					
		(bps/Hz)	FNN	CNN	2D-GNN	3D-GNN		
1	3	15.14	91.22%	95.71%	97.56%	97.82%		
2	3	15.73	89.83%	96.31%	98.03%	98.35%		
4	5	16.09	88.44%	96.02%	99.75%	99.80%		
8	10	16.27	89.80%	96.37%	99.74%	99.78%		
DeepMIMO		13.90	94.79%	95.12%	97.71%	97.55%		

In Tables VI and VII, we provide space complexity and sample complexity of the DNNs except FNN to achieve 95% sum-rate of MO algorithm. The results of FNN are obtained when it achieves its best performance (lower than 95%) with all the 500,000 training samples.

We can see that the space complexities of FNN and CNN are much higher than the GNNs, due to the larger hypothesis space. Since the vertex-GNN employs 3 (layers) $\times 9 + 2 = 29$ FNNs for processing, combination, and mapping the vertex representation to precoders, its space complexity (after fine-tuning the 29 FNNs) is much higher than the 3D-GNN. The space complexity of 1D-GNN exceeds 2D-GNN, and both

exceed 3D-GNN, which seems inconsistent with the results in Table II. This is because 1D-GNN needs more "channels" than 2D-GNN, and both need more "channels" than 3D-GNN. The sample complexities of the proposed GNNs are much fewer than FNN and CNN, and decrease with the increase of N_t except 64 antennas (because not all of the 64! permutations of the samples along the antenna dimension exist in the feature space). To obtain a deeper insight into GNNs with different dimensions, we also provide the sample complexities of a 2D'-GNN that only considers permutations of antennas and RF chains. The 2D-GNN and 3D-GNN can harness $K!N_t!$ permutations, whereas 1D-GNN and 2D'-GNN can only harness $N_t!$ permutations. The less sample demand of 3D-GNN and 2D-GNN validates the analysis in section V-B. The much higher sample complexity of vertex-GNN than 3D-GNN stems from the need to learn injective aggregation functions [23].

TABLE VI SPACE COMPLEXITY ($K = 3, N_s = 6, N_t = 16, \text{SNR}=10\text{dB}$)

	FNN	CNN	Vertex-GNN	1D-GNN	2D-GNN	3D-GNN
Number of "Channels"	2048	150	40	60	40	30
Number of Layers	5	5	3	5	5	5
Number of Weights	17.5M	1.66M	959k	35.9k	22.7k	15.4k

TABLE VII SAMPLE COMPLEXITY ($K = 3, N_s = 6, SNR=10dB$)

N_t	FNN	CNN	Vertex-GNN	1D-GNN	2D-GNN	2D'-GNN	3D-GNN
8	480k	190k	45k	42k	20k	35k	15k
16	>500k	300k	70k	30k	18k	26k	11k
36	>500k	310k	100k	25k	15k	20k	11k
64	>500k	420k	135k	40k	22k	33k	14k

We also evaluate the inference time under the settings in Table VII. Taking $N_t = 16$ as an example, the running time of FNN, CNN, vertex-GNN, 1D-, 2D-, **3D**-GNNs, and the MO algorithm are respectively 1.15, 4.37, 6.63, 1.12, 2.14, **4.79**, and 7452 milliseconds on CPU.

Next, we evaluate the generalization ability of the GNNs to dynamic wireless environments, which are unseen during training. In Fig. 6, we show the generalizability of GNNs to the number of antennas, given that FNNs and CNNs cannot be generalized to problem scales. All the GNNs are trained using the samples generated in a system with $N_t = 16$ but tested using the samples with $N_t = 8 \sim 128$, which all use $mean(\cdot)$ as the pooling function. In Fig. 7, we show the generalizability of DNNs to channel distribution. All DNNs are trained using the samples generated by the SV channel model with four scattering clusters, but tested in the channels with the number of clusters varying from one to six, where $N_{ray} = 3$ in each cluster. It can be seen that all GNNs can be well generalized to the number of antennas and all DNNs can be well generalized to the channel distribution. In Fig. 8, we show the generalizability of GNNs to the number of users, where 1D'-GNN only harnesses the permutation of users. All GNNs are trained with samples generated in systems with K = 3 and 7, but are tested in the systems where the number of users varies from two to eight. The results indicate that A2D-GNN exhibits stronger generalizability, but all GNNs cannot be well-generalized to K at high SNR.

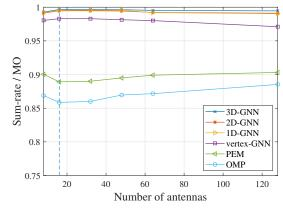


Fig. 6. Generalizability to N_t , K = 3, $N_s = 6$.

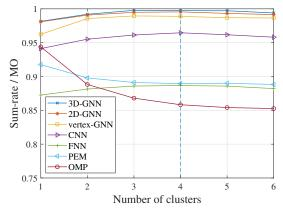
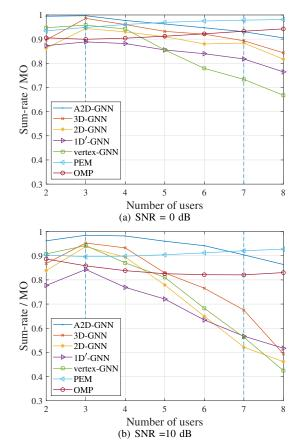
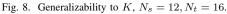


Fig. 7. Generalizability to channels, $K = 3, N_s = 6, N_t = 16$.





B. Learning Wideband Hybrid Precoding Policy from Problem P2

A BS with 16 antennas and six RF chains serves three users in a MISO-OFDM system. The SNR defined as $P_{tot}/M\sigma^2$ is 10dB. The channels are generated with the wideband mmWave channel model with uniform linear array in section V-A, where $p(\cdot)$ is raised-cosine filter and $N_{cl} = 5$, $N_{ray} = 10$ [1]. Other settings are the same as those in section V-A.

We simulate the 4D-GNN proposed in section III-B3, a 3D-GNN ignoring the permutation of RF chains, and a 2D-GNN further ignoring the permutation of users. We also simulate a CNN, where channel matrices in different subcarriers are concatenated as a long matrix [6]. The results are provided in Table VIII. We can see that when the frequency selectivity of channels becomes stronger, the sum-rate achieved by the policy learned with CNN reduces but the stronger permutability of samples improves the learning performance of GNNs. Again, 4D-GNN outperforms the 3D-GNN, and both outperform 2D-GNN.

TABLE VIII SUM-RATE VERSUS NUMBER OF SUBCARRIERS ($K = 3, N_s = 6, N_t = 16, \text{SNR}$ =10dB)

M	D	MO	Sum-rate relative to MO					
		(bps/Hz)	CNN	2D-GNN	3D-GNN	4D-GNN		
8	2	13.62	86.11%	94.95%	96.01%	96.29%		
8	3	13.25	77.36%	96.72%	97.70%	98.08%		
16	2	13.66	85.13%	92.91%	93.68%	93.88%		
16	4	12.88	75.51%	94.64%	95.11%	95.40%		

Remark 6: We have also simulated the 2D-GNN designed in section IV-A for learning the power control policy in [8], which is a vertex-level task. Our results in the setting at SNR = 10 dB show that the 2D-GNN slightly outperforms the vertex-GNN designed in [8] that uses two FNNs for processing and combining. For example, when there are 50 transceiver pairs, the sum-rate relative to the weighted MMSE algorithm in [40] achieved by the 2D-GNN is 103.8% and the relative sum-rate achieved by the vertex-GNN is 102.5%. Besides, the 2D-GNN achieves better generalizability to the number of transceiver pairs than the vertex-GNN.

VII. CONCLUSIONS

In this paper, we proposed a unified framework of GNNs to learn wireless policies for avoiding information loss meanwhile exploiting permutation prior. To avoid the information loss, the dimension of the MD-GNN is equal to the number of vertex types. To harness all possible permutations of a problem, the number of vertex types of a graph should be identical to the number of all sets in the problem. To show the potential of GNNs in leveraging permutation prior, we provided a systematic approach to identify sets and model graphs from optimization problems. We classified the permutable problems according to the types of sets and the relation between sets. When using the MD-GNNs to learn policies from the problems in different categories, only the input layer, parameter sharing in each update layer, and output layer differ. We mainly took hybrid precoding in mmWave MU-MIMO systems as examples to show how to construct graphs and design the MD-GNNs. We analyzed the permutability of wideband mmWave

channels, which affects the sample complexity of the GNNs for learning precoding policies. We further suggested how to trade off training, inference, and design complexities by ignoring some permutations deliberately. Simulation results showed that the proposed MD-GNNs outperform the stateof-the-art GNNs, but their time complexities grow with the dimension.

Appendix A

PROOF OF PROPOSITION 1

Without loss of generality, one update layer is considered, where $f_{in}(\cdot)$ satisfies $\overline{\mathbf{X}}_1 = f_{in}(\mathbf{\Pi}_1^T \mathbf{H} \mathbf{\Pi}_2, \mathbf{\Pi}_1^T \boldsymbol{\beta}, P_{tot}; \mathbf{\Pi}_3^T \mathbf{a}),$ $f_1(\cdot)$ satisfies $\overline{\mathbf{X}}_2 = f_1(\overline{\mathbf{X}}_1)$, and $f_{out}(\cdot)$ satisfies $(\mathbf{\Pi}_2^T \mathbf{W}_{RF} \mathbf{\Pi}_3, \mathbf{\Pi}_3^T \mathbf{W}_{BB} \mathbf{\Pi}_1) = f_{out}(\overline{\mathbf{X}}_2)$. Upon substituting $\overline{\mathbf{X}}_1$, the composite function $f_1(f_{in}(\cdot))$ satisfies $\overline{\mathbf{X}}_2 = f_1(f_{in}(\mathbf{\Pi}_1^T \mathbf{H} \mathbf{\Pi}_2, \mathbf{\Pi}_1^T \boldsymbol{\beta}, P_{tot}; \mathbf{\Pi}_3^T \mathbf{a}))$. By substituting $\overline{\mathbf{X}}_2$ into $f_{out}(\cdot)$, we obtain that $(\mathbf{\Pi}_2^T \mathbf{W}_{RF} \mathbf{\Pi}_3, \mathbf{\Pi}_3^T \mathbf{W}_{BB} \mathbf{\Pi}_1) = f_{out}(f_1(f_{in}(\mathbf{\Pi}_1^T \mathbf{H} \mathbf{\Pi}_2, \mathbf{\Pi}_1^T \boldsymbol{\beta}, P_{tot}; \mathbf{\Pi}_3^T \mathbf{a})))$, which satisfies the three-set permutation property.

REFERENCES

- X. Yu, J. Shen, J. Zhang, and K. Letaief, "Alternating minimization algorithms for hybrid precoding in millimeter wave MIMO systems," *IEEE J. Sel. Topics Signal Process.*, vol. 10, no. 3, pp. 485–500, 2016.
- [2] O. Ayach, S. Rajagopal, S. Abu-Surra, Z. Pi, and R. Heath, "Spatially sparse precoding in millimeter wave MIMO systems," *IEEE Trans. Wireless Commun.*, vol. 13, no. 3, pp. 1499–1513, 2014.
- [3] H. Huang, Y. Song, J. Yang, G. Gui, and F. Adachi, "Deep-learningbased millimeter-wave massive MIMO for hybrid precoding," *IEEE Trans. Veh. Tech.*, vol. 68, no. 3, pp. 3027–3032, 2019.
- [4] A. Elbir and A. Papazafeiropoulos, "Hybrid precoding for multiuser millimeter wave massive MIMO systems: A deep learning approach," *IEEE Trans. Veh. Technol.*, vol. 69, no. 1, pp. 552–563, 2020.
- [5] H. Hojatian, J. Nadal, J. Frigon, and F. Leduc-Primeau, "Unsupervised deep learning for massive MIMO hybrid beamforming," *IEEE Trans. Veh. Tech.*, vol. 20, no. 11, pp. 7086–7099, 2021.
- [6] A. Elbir, K. Mishra, M. Shankar, and B. Ottersten, "A family of deep learning architectures for channel estimation and hybrid beamforming in multi-carrier mm-Wave massive MIMO," *IEEE Trans. Cogn. Commun. Netw.*, vol. 8, no. 2, pp. 642–656, 2022.
- [7] M. Eisen and A. Ribeiro, "Optimal wireless resource allocation with random edge graph neural networks," *IEEE Trans. Signal Process.*, vol. 68, pp. 2977–2991, 2020.
- [8] Y. Shen, Y. Shi, J. Zhang, and K. Letaief, "Graph neural networks for scalable radio resource management: Architecture design and theoretical analysis," *IEEE J. Sel. Areas Commun.*, vol. 39, no. 1, pp. 101–115, 2021.
- [9] J. Guo and C. Yang, "Learning power allocation for multi-cell-multiuser systems with heterogeneous graph neural networks," *IEEE Trans. Wireless Commun.*, vol. 21, no. 2, pp. 884–897, 2022.
- [10] X. Zhang, H. Zhao, J. Xiong, X. Liu, L. Zhou, and J. Wei, "Scalable power control/beamforming in heterogeneous wireless networks with graph neural networks," *IEEE GLOBECOM*, 2021.
- [11] M. Lee, G. Yu, and G. Li, "Graph embedding-based wireless link scheduling with few training samples," *IEEE Trans. Wireless Commun.*, vol. 20, no. 4, pp. 2282–2294, 2021.
- [12] Z. Zhang, T. Jiang, and W. Yu, "Learning based user scheduling in reconfigurable intelligent surface assisted multiuser downlink," *IEEE J. Sel. Topics Signal Process.*, vol. 16, no. 5, pp. 1026–1039, 2022.
- [13] S. He, S. Xiong, W. Zhang, Y. Yang, J. Ren, and Y. Huang, "GBLinks: GNN-based beam selection and link activation for ultra-dense D2D mmWave networks," *IEEE Trans. Commun.*, vol. 70, no. 5, pp. 3451– 3466, 2022.
- [14] T. Chen, X. Zhang, M. You, G. Zheng, and S. Lambotharan, "A GNNbased supervised learning framework for resource allocation in wireless IoT networks," *IEEE Internet Things J.*, vol. 9, no. 3, pp. 1712–1724, 2022.
- [15] V. Ranasinghe, N. Rajatheva, and M. Latva-aho, "Graph neural network based access point selection for cell-free massive MIMO systems," *IEEE GLOBECOM*, 2021.

- [16] X. Zhang, Z. Zhang, and L. Yang, "Learning-based resource allocation in heterogeneous ultra dense network," *IEEE Internet Things J.*, vol. 9, no. 20, pp. 20229–20242, 2022.
- [17] T. Jiang, H. Cheng, and W. Yu, "Learning to reflect and to beamform for intelligent reflecting surface with implicit channel estimation," *IEEE J. Sel. Areas Commun.*, vol. 39, no. 7, pp. 1931–1945, 2021.
- [18] B. Zhao, J. Guo, and C. Yang, "Learning precoding policy: CNN or GNN?" *IEEE WCNC*, 2022.
- [19] J. Kim, H. Lee, S. Hong, and S. Park, "A bipartite graph neural network approach for scalable beamforming optimization," *IEEE Trans. Wireless Commun.*, vol. 22, no. 1, pp. 333–347, 2023.
- [20] S. He, S. Xiong, Y. Ou, J. Zhang, J. Wang, Y. Huang, and Y. Zhang, "An overview on the application of graph neural networks in wireless networks," *IEEE Open J. Commun. Soc.*, vol. 2, pp. 2547–2565, 2021.
- [21] M. Lee, G. Yu, H. Dai, and G. Li, "Graph neural networks meet wireless communications: Motivation, applications, and future directions," *IEEE Wireless Commun.*, vol. 29, no. 5, pp. 12–19, 2022.
- [22] W. Jiang, "Graph-based deep learning for communication networks: A survey," *Comput. Commun.*, vol. 185, pp. 40–54, 2022.
- [23] K. Xu, W. Hu, J. Leskovec, and S. Jegelka, "How powerful are graph neural networks?" 2019.
- [24] E. Bjornson, R. Zakhour, D. Gesbert, and B. Ottersten, "Cooperative multicell precoding: Rate region characterization and distributed strategies with instantaneous and statistical CSI," *IEEE Trans. Signal Process.*, vol. 58, no. 8, pp. 4298–4310, 2010.
- [25] S. Liu, J. Guo, and C. Yang, "Learning hybrid precoding efficiently for mmWave systems with mathematical properties," *IEEE GLOBECOM*, 2022.
- [26] T. Vu, S. Chatzinotas, V. Nguyen *et al.*, "Machine learning-enabled joint antenna selection and precoding design: From offline complexity to online performance," *IEEE Trans. Wireless Commun.*, vol. 20, no. 6, pp. 3710–3722, 2021.
- [27] C. Sun and C. Yang, "Learning to optimize with unsupervised learning: Training deep neural networks for URLLC," *IEEE PIMRC*, 2019.
- [28] H. Maron, H. Ben-Hamu, N. Shamir, and Y. Lipman, "Invariant and equivariant graph networks," *ICLR*, 2018.
- [29] J. Hartford, D. Graham, K. Leyton-Brown, and S. Ravanbakhsh, "Deep models of interactions across sets," *ICML*, 2018.
- [30] P. Velikovi, G. Cucurull, A. Casanova, A. Romero, P. Liò, and Y. Bengio, "Graph attention networks," *ICML*, 2018.
- [31] K. Pratik, B. D. Rao, and M. Welling, "RE-MIMO: Recurrent and permutation equivariant neural MIMO detection," *IEEE Trans. Signal Process.*, vol. 69, pp. 459–473, 2021.
- [32] H. He, C. Wen, S. Jin, and G. Li, "Model-driven deep learning for MIMO detection," *IEEE Trans. Signal Process.*, vol. 68, pp. 1702–1715, 2020.
- [33] S. Ravanbakhsh, J. Schneider, and B. Poczos, "Equivariance through parameter-sharing," *ICML*, 2017.
- [34] D. Tse and P. Viswanath, Fundamentals of wireless communication. Cambridge university press, 2005.
- [35] W. Ma, C. Qi, Z. Zhang, and J. Cheng, "Sparse channel estimation and hybrid precoding using deep learning for millimeter wave massive MIMO," *IEEE Trans. Commun.*, vol. 68, no. 5, pp. 2838–2849, 2020.
- [36] N. Wang, E. Hossain, and V. Bhargava, "Joint downlink cell association and bandwidth allocation for wireless backhauling in two-tier Het-Nets with large-scale antenna arrays," *IEEE Trans. Wireless Commun.*, vol. 15, no. 5, pp. 3251–3268, 2016.
- [37] A. Bandi, M. Shankar, S. Chatzinotas, and B. Ottersten, "A joint solution for scheduling and precoding in multiuser MISO downlink channels," *IEEE Trans. Wireless Commun.*, vol. 19, no. 1, pp. 475–490, 2020.
- [38] L. Nguyen, T. Duong, H. Ngo, and K. Tourki, "Energy efficiency in cell-free massive MIMO with zero-forcing precoding design," *IEEE Commun. Lett.*, vol. 21, no. 8, pp. 1871–1874, 2017.
- [39] Y. Li, M. Sheng, C. Tan, Y. Zhang, and et al, "Energy-efficient subcarrier assignment and power allocation in OFDMA systems with max-min fairness guarantees," *IEEE Trans. Commun.*, vol. 63, no. 9, pp. 3183– 3195, 2015.
- [40] Q. Shi, M. Razaviyayn, Z. Luo, and C. He, "An iteratively weighted MMSE approach to distributed sum-utility maximization for a MIMO interfering broadcast channel," *IEEE Trans. Signal Process.*, vol. 59, no. 9, pp. 4331–4340, 2011.
- [41] F. Sohrabi and W. Yu, "Hybrid analog and digital beamforming for mmWave OFDM large-scale antenna arrays," *IEEE J. Sel. Areas Commun.*, vol. 35, no. 7, pp. 1432–1443, 2017.
- [42] M. Zhang, J. Gao, and C. Zhong, "A deep learning-based framework for low complexity multi-user MIMO precoding design," *IEEE Trans Wireless Commun.*, vol. 21, no. 12, pp. 11 193–11 206, 2022.

- [43] S. Huang, Y. Ye, and M. Xiao, "Hybrid beamforming for millimeter wave multi-user MIMO systems using learning machine," *IEEE Wireless Commun. Lett.*, vol. 9, no. 11, pp. 1914–1918, 2020.
- [44] Y. Chen, D. Chen, T. Jiang, and L. Hanzo, "Channel-covariance and angle-of-departure aided hybrid precoding for wideband multiuser millimeter wave MIMO systems," *IEEE Trans. Commun.*, vol. 67, no. 12, pp. 8315–8328, 2019.
- [45] A. Alkhateeb, "DeepMIMO: A generic deep learning dataset for millimeter wave and massive MIMO applications," *ITA*, 2019.



Shengjie Liu received his B.S. degree in electronics engineering from Beihang University, China, in 2021. He is currently pursuing his Ph.D. degree in signal and information processing with the School of Electronics and Information Engineering, Beihang University. His research interests include graph neural network and its applications in wireless communications.



Jia Guo (Graduate Student Member, IEEE) received his B.S. degree in electronics engineering and M.S. degree in information and communication engineering from Beihang University, China, in 2016 and 2019, respectively. He is currently pursuing his Ph.D. degree in signal and information processing with the School of Electronics and Information Engineering, Beihang University. His research interests lie in the area of machine learning for wireless communications.



Chenyang Yang (Senior Member, IEEE) received the Ph.D. degree in electrical engineering from Beihang University, China, in 1997. She has been a Full Professor with Beihang University since 1999. She has published over 300 articles in the fields of machine learning for wireless communications, URLLC, energy efficient resource allocation, wire less caching, and interference management. She was supported by the first Teaching and Research Award Program for Outstanding Young Teachers of Higher Education Institutions from the Ministry of Educa-

tion of China. She has served as an associate editor or the guest editor for several IEEE journals. Her recent research interests include mobile/wireless AI, and URLLC.