# Original or Translated? On the Use of Parallel Data for Translation Quality Estimation

Baopu Qiu<sup>1\*</sup>, Liang Ding<sup>2</sup>, Di Wu<sup>3</sup>, Lin Shang<sup>1</sup>, Yibing Zhan<sup>2</sup>, Dacheng Tao<sup>2</sup>

<sup>1</sup>Nanjing University <sup>2</sup>JD Explore Academy <sup>3</sup>University of Amsterdam

qiubaopu@smail.nju.edu.cn, dingliang1@jd.com

#### Abstract

Machine Translation Quality Estimation (QE) is the task of evaluating translation output in the absence of human-written references. Due to the scarcity of human-labeled QE data, previous works attempted to utilize the abundant unlabeled parallel corpora to produce additional training data with pseudo labels. In this paper, we demonstrate a significant gap between parallel data and real QE data: for QE data, it is strictly guaranteed that the source side is original texts and the target side is translated (namely translationese). However, for parallel data, it is indiscriminate and the translationese may occur on either source or target side. We compare the impact of parallel data with different translation directions in QE data augmentation, and find that using the source-original part of parallel corpus consistently outperforms its target-original counterpart. Moreover, since the WMT corpus lacks direction information for each parallel sentence, we train a classifier to distinguish source- and target-original bitext, and carry out an analysis of their difference in both style and domain. Together, these findings suggest using source-original parallel data for QE data augmentation, which brings a relative improvement of up to 4.0% and 6.4% compared to undifferentiated data on sentence- and word-level QE tasks respectively.

### 1 Introduction

Machine Translation Quality Estimation (QE) focuses on evaluating the quality of machinegenerated text without relying on pre-defined references. Due to the scarcity of supervised QE data, data augmentation methods have been playing an important role in QE. Kim et al. (2017) proposed the predictor-estimator framework, in which a predictor is pretrained on a large amount of parallel data to provide bilingual features, and the estimator

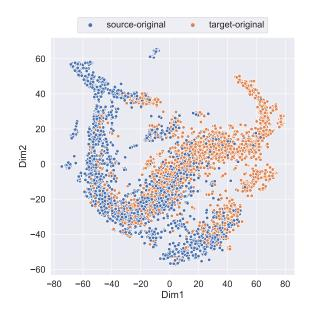


Figure 1: Visualization of target-side sentence embeddings in WMT22 En-Zh training dataset. Source-/Target-original labels are produced by our translation direction classifier proposed in Section 3. We can observe the difference between the distribution of "source-original" (target-side is *translationese*) and "target-original"(target-side is *original text*).

is finetuned on a small amount of gold label QE data. Recently in WMT QE shared task (Specia et al., 2020, 2021), while directly finetuning pretrained cross-lingual LMs (XLM, XLM-R) can already achieve satisfying results (Ranasinghe et al., 2020; Zerva et al., 2021), most participants (Baek et al., 2020; Wu et al., 2020; Zerva et al., 2022) still find it beneficial to use the WMT parallel corpus to produce additional training data with pseudo labels of the QE task, i.e. word/sentence-level quality prediction. However, there is a style and domain mismatch between pseudo QE data and real QE data: real QE data are labeled machine translations of the original text in the source language, while the pseudo QE data consist of translations of both *orig-*

<sup>\*</sup>Work was done when Baopu was interning at JD Explore Academy.

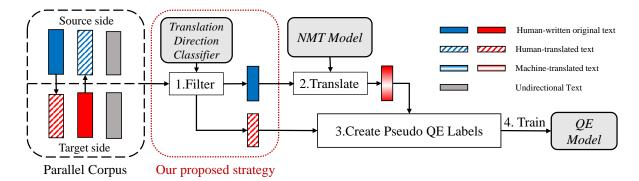


Figure 2: **Pipeline of our proposed method.** We first train a translation direction classifier. Then we extract source-original bitext from the parallel corpus. The selected bitext is used to produce additional QE training data with pseudo labels.

*inal text* and *translationese*<sup>1</sup>. As Figure 1 shows, *translationese* can be easily differentiated from the originally-written text.

In this paper, we attempt to alleviate the discrepancy between pseudo QE data and gold-label QE data by distinguishing source-original and targetoriginal bitext in the parallel corpus. We conduct an in-depth analysis on the effect of different translation directions of bitext applied in generating pseudo labels for downstream QE tasks by **1** Conducting preliminary experiments to reveal that data of original source and translationese target (i.e. source-original bitext) is closer to real QE data in both style and domain in Section 2.4. <sup>2</sup> Training a classifier to distinguish different types of bitext in the WMT parallel corpus. Based on our pilot experiments in Section 3, content-dependent differences are more salient features to distinguish parallel sentence pairs originating from different languages compared to stylistic differences. <sup>(3)</sup> Experimentally showing that selecting the source-original part of parallel corpus brings a relative improvement of 4.0% and 6.4% compared to undifferentiated data on sentence- and word-level QE tasks respectively.

## 2 Motivation

The overall framework of our proposed method is displayed in Figure 2. We focus on analyzing the effect of different types of parallel data to improve the standard QE data augmentation pipeline.

#### 2.1 Task definition

Given an input source text src =  $\{x_1, ..., x_n\}$  and machine-translated output sys =  $\{y_1, ..., y_m\}$ , a QE model outputs:

$$\{s,Q\} = \mathsf{QE}(\mathsf{src},\mathsf{sys})$$

where s is a sentence-level quality score, Q is a set of word-level quality tags in which  $q_i \in \{OK, BAD\}$ are binary labels<sup>2</sup>.

## 2.2 Data Augmentation in QE

Based on statistics of all the submissions to the WMT19-21 QE shared task, we observed a prevalence of data augmentation methods that apply parallel data to produce extra QE training data (77.8% for the post-editing effort subtask, 42.3% for the direct assessment subtask, 77.8% for other subtasks).

The most common QE data augmentation method utilizes the target side of parallel data as the reference translation ref (Baek et al., 2020; Wu et al., 2020; Zerva et al., 2022). An MT model is used to translate the source side to sys, then pseudo QE labels can be computed via reference-based MT metrics (Freitag et al., 2021)<sup>3</sup>.

$$\{s', Q'\} = \mathsf{Metric}(\mathsf{sys}, \mathsf{ref})$$

Intuitively, we want **the pseudo QE data to be as close to real QE data as possible**. Real QE data is naturally related to the source-original part of parallel data, since QE is the task evaluating

<sup>&</sup>lt;sup>1</sup>Previous works (Zhang and Toral, 2019; Graham et al., 2020; Riley et al., 2020) refer to the term *Translationese* as text translated to a target language either by human or by MT systems (Gellerstam, 1986, 1996). It is a counterpart to *Original Text*, which refers to the originally human-written text in that language.

<sup>&</sup>lt;sup>2</sup>In the WMT QE track, the task of predicting post-editing efforts includes predicting both sentence-level and word-level quality labels. Sentence-level scores measure the post-editing effort while word-level tags indicate whether the token in a specific position is translated correctly.

<sup>&</sup>lt;sup>3</sup>Word-level tags are acquired when calculating HTER score (Snover et al., 2006; Specia et al., 2009)

translations of the original source text, while the target side is always translationese. Thus, we focus on the translation direction of the WMT parallel corpus, which is often utilized by QE-shared task participants to produce extra training data.

#### 2.3 Translation Direction in Parallel Data

Researchers have observed that most parallel corpora are composed of translations from both directions (Riley et al., 2020; Wang et al., 2021), which can be either source-original (source-side is original text) or target-original (source-side is translationese). Translation direction has been proved to exert a subtle influence in MT performance (Caswell et al., 2019; Marie et al., 2020) and lexical choice (Ding et al., 2021b,a).

To investigate translation direction in the parallel data widely-adopted for QE data augmentation, we randomly sampled 100 sentence pairs from each sub-corpus of the WMT22 En-Zh training dataset for the general MT task<sup>4</sup>. We annotate their translation direction manually, according to the human heuristics of the named entities and language style. For example, in En-Zh sentence pair "Yellowstone National Park spans approximately 2.2 million acres→黄石国家公园占地约220万英 亩", the entity "Yellowstone National Park" is obviously more probable to occur in English-original text, therefore, the direction will be marked as "source original". For those without explicit translation direction, we label them as "no direction". As shown in Figure 3, most of the parallel corpus is composed of directional sentence pairs. Exceptions include the UN-Parallel corpus, in which all sentences are from aligned official documents of the United Nations.

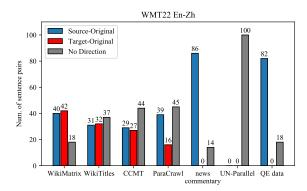


Figure 3: **Translation direction statistics** of each parallel corpus in WMT22 En-Zh training set.

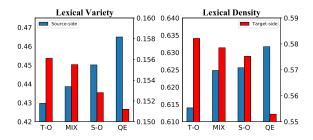


Figure 4: Comparison of stylistic features between target-original, mixed, source-original, and real QE bitext, denoted by T-O, Mix, S-O, and Real QE respectively. The parallel sentences are randomly sampled from the WikiMatrix corpus and classified by our direction classifier in Section 3.

## 2.4 Discrepancy between Source-original and Target-original Bitext

We conduct pilot experiments to compare real QE data with both parts of parallel data on their stylistic properties and vocabulary distribution.

**Stylistic Differences** To investigate stylistic features, we compute the lexical variety, measured by token-type-ratio ( $TTR = \frac{num. of types}{num. of tokens}$ ), as well as lexical density, measured by the ratio of content words. These two metrics have been proposed by Toral (2019) as stylistic features to quantify the degree of translationese in text. *Lower* lexical density and variety indicate *higher* degree of translationese.

As Figure 4 displays, real QE data has the highest lexical variety and density on the source side (En) and lowest in the target side (Zh). *Sourceoriginal bitext has closest lexical variety and density to QE data on both sides*, indicating that it has similar stylistic features with the gold-label dataset.

**Domain Differences** As Figure 1 shows, we can observe a gap between source- and target-original sentences inside the parallel corpus. Moreover, we also investigated content-dependent features from the view of vocabulary distributions. Specifically, we use the Jensen-Shannon (JS) divergence (Lin, 1991) to measure the difference between target side vocabulary distributions of different bitext:

$$JS(p||q) = \frac{1}{2}(KL(p||\frac{p+q}{2}) + KL(q||\frac{p+q}{2})),$$

where  $KL(\cdot || \cdot)$  is the KL divergence (Kullback and Leibler, 1951) of two distributions.

Results in Table 1 demonstrate that sourceoriginal bitext is closer to QE data, indicating their language coverages are more similar. This con-

<sup>&</sup>lt;sup>4</sup>https://statmt.org/wmt22/translation-task.html

Data	JS Divergence			
Data	S-O	Mix	T-O	
QE training data	0.275	0.292	0.305	

Table 1: **JS divergence of vocabulary distribution** between real QE data and different types of bitext.

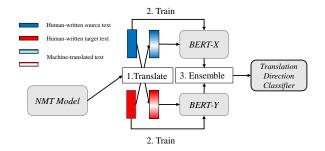


Figure 5: **The translation direction classifier.** X and Y denote the source and target language respectively.

firms our hypothesis that vocabulary distribution of source-original bitext is closer to real QE data.

## 3 Distinguish Source-Original & Target-Original Bitext

Unfortunately, the WMT parallel training corpus does not provide the original language information of a given sentence pair. Thus, a classifier has to be trained to identify translationese from the original text while training a classifier still needs annotated data.

As shown in Figure 5, our proposed model is an ensemble of two monolingual BERT-based classifiers (Devlin et al., 2019) trained with fully synthetic data. We sample from WMT *monolingual* corpus of source and target language respectively, and use an external NMT model to forwardtranslate the sampled sentences to *translationese*. A target language BERT model is finetuned to classify translationese and original text. The process can also be performed accordingly for a source language BERT model. We will explain details on our choice of model and training data below.

#### 3.1 Translationese Identifier: Training data

Previous works (Riley et al., 2020) prove that it is possible to train a translationese identifier using only monolingual data from source and target languages, since an MT system can be used as the proxy for humans to produce translated text (translationese). Translated text and original monolingual data in the target language can be used as

Method		En-De	En-Ja	En-Zh
•	2020) (82M)	86.6	83.7	83.6
	(2021) (82M)	88.7	91.5	84.4
BERT-tgt+	win = 3 (2M)	79.7	82.1	77.4
	RTT (2M)	-	-	50.6
	FT (2M)	88.0	90.9	86.6
FT (2M)+	BERT-en	84.2	87.5	83.3
	XLM-R	-	-	51.8
	BERT-ensemble	<b>89.2</b>	<b>91.8</b>	<b>87.9</b>

Table 2: Experimental results on translation direction classification, evaluated on WMT20 test sets, measured by macro F1(%). Settings are elaborated in Appendix A.

negative/positive examples to train a classifier.

To further improve classification performance, we investigate the following research questions:

**Q1**. Does synthetic text with more translationese features serve as better negative samples that help in training the classifier?

**Q2**. Is distinguishing source-/target-original bitext relied more on the identification of stylistic features, or content-dependent features?

For **Q1**, Bizzoni et al. (2020) find that in speech translation, human interpreters present more evident translationese symptoms due to cognitive limits, i.e. they tend to produce the word-for-word translation. Thus, we let our MT system mimic this process by following Ding et al. (2020) to constrict the attention scope in the self-attention module of all encoder layers, which can be formulated as:

$$C(\psi_{i,j}) = \begin{cases} \psi_{i,j}, & i - win \le j \le i + win, \\ -\infty, & otherwise. \end{cases}$$

where  $\psi_{i,j}$  is the attention correlation between i-th and j-th element, which are aligned elements with the highest attention weight. To balance translation quality and severity of the translationese effect, we set win = 3 heuristically.

The constrained model tends to decode the source text word-for-word, with more interference from the syntactic structure of the source language, and thus produce more evident translationese. As Table 3 shows, machine-generated translation with constrained attention has less lexical variety and density than normal MT output, indicating a higher degree of translationese. However, as shown in Table 2, training a classifier with the designed translationese hurts model performance. Therefore, the answer to **Q1** is "No" based on our findings.

To further explore the reasons, we raise Q2, and

Data Type	win = 3	FT	RTT	Original Text
Lex. Diversity	0.0629	0.1097	0.1128	0.236
Lex. Density	0.5384	0.5507	0.5521	0.5517

Table 3: Lexical variety & density of translated textunder different settings.

investigate it by constructing synthetic training data using round-trip translation (RTT). In RTT, target monolingual data Y is translated to the source language, and then back-translated to produce  $Y^{**}$ . Compared with FT,  $Y^{**}$  produced by RTT has exactly the *same* content with Y, while the only difference lies in stylistic features, i.e. translationese. Unfortunately, results in Table 2 show that BERT classifier trained with RTT data obtains extremely bad results, confirming the answer of Q1, while giving Q2 also a negative answer that content-dependent features play a more important role in distinguishing source- and target-original bitext.

### 3.2 Translationese Identifier: Model Choice

As for model choice, there are works that utilize both sides of bitext (Wang et al., 2021) by training two language models. However, training from scratch is costly in both data and time. Based on our findings, we focus on content-dependent features and leverage LMs pretrained with a large amount of monolingual data in a specific language. As Table 2 shows, BERT-tgt (target language monolingual BERT) finetuned with only 2M synthetic FT data outperforms previous works that used 82M data, and the performance can be further boosted by ensembling BERT-tgt with BERT-en. We also tried to integrate both sides into a single cross-lingual PLM, XLM-R, but obtained poor results. We assume that it is because XLM-R is pretrained with multilingual data of various languages, it cannot utilize language-specific content features, leading to unsatisfying results.

#### 4 Improving QE with Source-original

We perform our experiments on the En-Zh dataset of WMT20 QE subtask 2 and evaluate the results on validation sets using the official evaluation scripts (Specia et al., 2020). Results on other language pairs and specific datasets are detailed in Appendix A.2.

We find that QE models augmented with sourceoriginal bitext consistently outperform target-

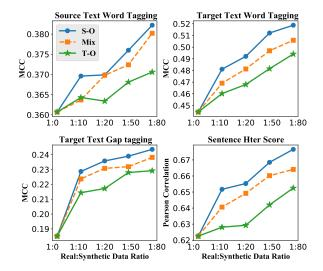


Figure 6: **Results of QE data augmentation using different bitext**, evaluated on sentence-level task measured by Pearson correlation and word-level tagging task measured by Matthews correlation coefficient (MCC). Data ratio denotes the ratio of real and synthetic QE data.

original or mixed bitext under different data ratio settings, especially for sentence-level HTER score prediction and word-level target-side word tagging with a max relative improvement of 4% and 6.4% respectively. The results on source text word tagging seem to be closer, since the standard QE data augmentation (Lee, 2020) pipeline does not generate direct pseudo labels for source words, and this may be improved in future works.

Source-original bitext also presents data efficiency for QE data augmentation. We can observe from Figure 6 that in the sentence-level task, source-original bitext, with a data ratio of 1:10, achieves similar performance with only 20% amount of target-original bitext or 50% amount of randomly selected bitext.

## 5 Conclusion

In this paper, we investigate the effect of different types of parallel data used in QE data augmentation. We propose a bitext classifier based on monolingual PLMs leveraging content-dependent differences between source and target languages. After distinguishing the parallel corpus, we conduct experiments on different QE tasks, and find that leveraging source-original bitext, which is naturally closer to real QE data, helps in most cases.

## Limitations

Previous works on translationese have claimed that sentence pairs in the parallel corpus are either source- or target-original, and use a binary classifier to distinguish translation directions, which is followed by our paper. However, statistics in Figure 3 show there are some undirectional parallel data. And even in some highly-directional datasets, there are some sentences that may be originally written in a specific language but do not carry languagespecific features. Future work may consider deciding whether the sentence pair is directional at first and then distinguishing their translation direction.

## References

- Yujin Baek, Zae Myung Kim, Jihyung Moon, Hyunjoong Kim, and Eunjeong L. Park. 2020. PATQUEST: papago translation quality estimation. In Proceedings of the Fifth Conference on Machine Translation 2020, pages 991–998.
- Yuri Bizzoni, Tom S. Juzek, Cristina España-Bonet, and Others. 2020. How human is machine translationese? comparing human and machine translations of text and speech. In Proceedings of the 17th International Conference on Spoken Language Translation, IWSLT 2020, pages 280–290.
- Isaac Caswell, Ciprian Chelba, and David Grangier. 2019. Tagged back-translation. In *Proceedings* of the Fourth Conference on Machine Translation, pages 53–63, Florence, Italy.
- Jacob Devlin, Ming-Wei Chang, Kenton Lee, and Kristina Toutanova. 2019. BERT: pre-training of deep bidirectional transformers for language understanding. In Proceedings of the 2019 Conference of the North American Chapter of the Association for Computational Linguistics, NAACL 2019.
- Liang Ding, Longyue Wang, Xuebo Liu, Derek F. Wong, Dacheng Tao, and Zhaopeng Tu. 2021a. Rejuvenating low-frequency words: Making the most of parallel data in non-autoregressive translation. In *Proceedings of the 59th Annual Meeting of the Association for Computational Linguistics*. Association for Computational Linguistics.
- Liang Ding, Longyue Wang, Xuebo Liu, Derek F Wong, Dacheng Tao, and Zhaopeng Tu. 2021b. Understanding and improving lexical choice in nonautoregressive translation. In *International Conference on Learning Representations*.
- Liang Ding, Longyue Wang, Di Wu, Dacheng Tao, and Zhaopeng Tu. 2020. Context-aware cross-attention for non-autoregressive translation. In *Proceedings* of the 28th International Conference on Computational Linguistics, COLING 2020, pages 4396–4402.

International Committee on Computational Linguistics.

- Markus Freitag, Ricardo Rei, Nitika Mathur, Chi-kiu Lo, Craig Stewart, George Foster, Alon Lavie, and Ondřej Bojar. 2021. Results of the WMT21 metrics shared task: Evaluating metrics with expert-based human evaluations on TED and news domain. In *Proceedings of the Sixth Conference on Machine Translation*.
- Martin Gellerstam. 1986. Translationese in swedish novels translated from english. *Translation studies in Scandinavia*, 1:88–95.
- Martin Gellerstam. 1996. Translations as a source for cross-linguistic studies. *Lund studies in English*, 88.
- Yvette Graham, Barry Haddow, and Philipp Koehn. 2020. Statistical power and translationese in machine translation evaluation. In *Proceedings of the* 2020 Conference on Empirical Methods in Natural Language Processing, EMNLP 2020, pages 72–81.
- Hyun Kim, Hun-Young Jung, Hong-Seok Kwon, Jong-Hyeok Lee, and Seung-Hoon Na. 2017. Predictorestimator: Neural quality estimation based on target word prediction for machine translation. *ACM Trans. Asian Low Resour. Lang. Inf. Process.*, 17(1).
- Solomon Kullback and Richard A Leibler. 1951. On information and sufficiency. *The Annals of Mathematical Statistics*, 22(1):79–86.
- Dongjun Lee. 2020. Two-phase cross-lingual language model fine-tuning for machine translation quality estimation. In *Proceedings of the Fifth Conference on Machine Translation*, pages 1024–1028, Online.
- Jianhua Lin. 1991. Divergence measures based on the shannon entropy. *IEEE Transactions on Information theory*, 37(1):145–151.
- Benjamin Marie, Raphael Rubino, and Atsushi Fujita. 2020. Tagged back-translation revisited: Why does it really work? In *Proceedings of the 58th Annual Meeting of the Association for Computational Linguistics*, pages 5990–5997, Online.
- Tharindu Ranasinghe, Constantin Orăsan, and Ruslan Mitkov. 2020. Transquest: Translation quality estimation with cross-lingual transformers. In *Proceedings of the 28th International Conference on Computational Linguistics*, pages 5070–5081.
- Parker Riley, Isaac Caswell, Markus Freitag, and David Grangier. 2020. Translationese as a language in "multilingual" nmt. In Proceedings of the 58th Annual Meeting of the Association for Computational Linguistics, pages 7737–7746.
- Matthew Snover, Bonnie Dorr, Richard Schwartz, Linnea Micciulla, and John Makhoul. 2006. A study of translation edit rate with targeted human annotation. In *Proceedings of the Conference of the Association for Machine Translation in the Americas.*

- Lucia Specia, Frédéric Blain, Marina Fomicheva, Erick Rocha Fonseca, et al. 2020. Findings of the WMT 2020 shared task on quality estimation. In *Proceedings of the Fifth Conference on Machine Translation*.
- Lucia Specia, Frédéric Blain, Marina Fomicheva, et al. 2021. Findings of the wmt 2021 shared task on quality estimation. In *Proceedings of the Sixth Conference on Machine Translationi*.
- Lucia Specia, Marco Turchi, Nicola Cancedda, Nello Cristianini, and Marc Dymetman. 2009. Estimating the sentence-level quality of machine translation systems. In *Proceedings of the 13th annual conference* of the European association for machine translation.
- Antonio Toral. 2019. Post-editese: an exacerbated translationese. In Proceedings of Machine Translation Summit, MTSummit 2019, pages 273–281. European Association for Machine Translation.
- Shuo Wang, Zhaopeng Tu, Zhixing Tan, Shuming Shi, Maosong Sun, and Yang Liu. 2021. On the language coverage bias for neural machine translation. In *Findings of the Association for Computational Linguistics*, Findings of ACL.
- Haijiang Wu, Zixuan Wang, Qingsong Ma, et al. 2020. Tencent submission for WMT20 quality estimation shared task. In *Proceedings of the Fifth Conference on Machine Translation*.
- Chrysoula Zerva, Frédéric Blain, Ricardo Rei, Piyawat Lertvittayakumjorn, et al. 2022. Findings of the wmt 2022 shared task on quality estimation. In *Proceedings of the Seventh Conference on Machine Translation*.
- Chrysoula Zerva, Daan Van Stigt, Ricardo Rei, et al. 2021. Ist-unbabel 2021 submission for the quality estimation shared task. In *Proceedings of the Sixth Conference on Machine Translation*.
- Mike Zhang and Antonio Toral. 2019. The effect of translationese in machine translation test sets. In Proceedings of the Fourth Conference on Machine Translation, WMT 2019, Florence, Italy, August 1-2, 2019 - Volume 1: Research Papers, pages 73–81.

## **A** Appendix

#### A.1 Experimental Settings

For training the classifier, we follow Riley et al. (2020) to use News Crawl for monolingual data (2017 for En, 2019 for Zh). For FT and RTT, we employ off-the-shelf translation models by importing MarianMT module from transformers. For the classifier, we use bert-base-chinese for Zh, bert-base-uncased for En bert-base-japanese-whole-word-masking for Ja, bert-base-german-cased for De, and train the model for 2 epochs.

For QE data augmentation, we distinguish source- and target-original bitext in the WMT22 En-Zh parallel corpus. To balance over parallel datasets of different domains, we randomly sample *an equal number of* sentence pairs from each dataset, and produce synthetic data by computing TER for sentence-level labels and word-level tags. The QE model is based on xlm-roberta-large. At the QE pretraining stage, we combine all sentencelevel and word-level loss and train for 2 epochs, then finetune with gold label QE training data of specific subtasks for 10 epochs.

#### A.2 Detailed Results

#### A.2.1 Generalization of Bitext Classifier

Dataset	BERT-zh	BERT-en	Ensemble
WMT17	88.1	86.8	90.8
WMT18	85.3	79.5	85.3
WMT19	85.5	85.9	89.4
WMT20	86.6	83.3	87.9
WMT21	67.7	71.1	73.9

Table 4: Classification results of src- and tgt-original text in more test sets, measured by macro F1(%).

#### A.2.2 Results on En-De

	Bitext Type		
QE task	S-O	Mix	T-O
Sentence-level HTER	0.588	0.609	0.628
Target word tagging	0.464	0.517	0.531
Source word tagging	0.361	0.367	0.385

Table 5: QE results on WMT20 En-De development set, augmented by parallel data randomly generated from WMT22 En-De parallel corpus.

#### A.2.3 Results on WikiMatrix

OE tools	Bitext Type		
QE task	S-O	Mix	T-O
Sentence-level HTER	0.676	0.650	0.627
Target word tagging	0.512	0.473	0.442
Source word tagging	0.358	0.364	0.367

Table 6: QE results on WMT20 En-Zh development set, augmented by parallel data randomly generated from WikiMatrix corpus.