Quirk or Palmer: A Comparative Study of Modal Verb Frameworks with Annotated Datasets

Risako Owan, Maria Gini, Dongyeop Kang

Computer Science and Engineering
University of Minnesota
{owan0002,gini,dongyeop}@umn.edu

Abstract

Modal verbs, such as can, may, and must, are commonly used in daily communication to convey the speaker's perspective related to the likelihood and/or mode of the proposition. They can differ greatly in meaning depending on how they're used and the context of a sentence (e.g. "They must help each other out." vs. "They *must* have helped each other out.") Despite their practical importance in natural language understanding, linguists have yet to agree on a single, prominent framework for the categorization of modal verb senses. This lack of agreement stems from high degrees of flexibility and polysemy from the modal verbs, making it more difficult for researchers to incorporate insights from this family of words into their work. This work presents MoVerb dataset, which consists of 27,240 annotations of modal verb senses over 4,540 utterances containing one or more sentences from social conversations. Each utterance is annotated by three annotators using two different theoretical frameworks (i.e., Quirk and Palmer) of modal verb senses. We observe that both frameworks have similar interannotator agreements, despite having different numbers of sense types (8 for Quirk and 3 for Palmer). With the RoBERTa-based classifiers fine-tuned on MoVerb, we achieve F1 scores of 82.2 and 78.3 on Quirk and Palmer, respectively, showing that modal verb sense disambiguation is not a trivial task. Our dataset will be publicly available with our final version.¹

1 Introduction

Modal verbs (also referred to as modal operators, modals, or modal auxiliaries (Imre, 2017)) convey important semantic information about a situation being described or the speaker's perspective related to the likelihood and/or mode of the proposition (Lyons, 1977; Quirk et al., 1985). Because of the widespread use of modal verbs in our daily lives,

an accurate modeling of modal verb senses from context is essential for semantic understanding. For example, as modal verbs are often used with verbs that express one's personal state or stance, such as *admit, imagine*, and *resist* (Biber et al., 2002), we can utilize them for better speaker intention identification or sentiment analysis (See our case studies in Section 3).

In both linguistics and NLP, however, there is no unifying consensus on how to organize these words (Table 1). One reason for this indeterminacy is their lack of a straightforward definition (Nuyts et al., 2010). Modal verbs have nuanced meanings, and their interpretation is often subjective. If a speaker says, "I can go to the event today", it can refer to their ability to go to the event. Alternatively, if the speaker is a minor, the listener may interpret it as having permission from their parents. As such, categorizing modal verbs requires more attention than many other linguistic features, making the task challenging even for humans (Table 2 shows examples of annotator disagreement on the modal verb categorization task).

We present a new dataset, MoVerb, containing 4540 annotated conversational English utterances with their modal verb categories. We chose the conversational domain since spoken, casual text is more flexible and nuanced compared to language from other domains, and therefore could reap the most benefits from better modal verb classifications. To the best of our knowledge, this study provides the first empirical comparison of two modal verb frameworks with annotated datasets, evaluating the practicality of these different theoretical frameworks. Our study shows a clear inclination towards one of the two frameworks and quantitatively shows how humans struggle with the task.

Our main contributions are as follows:

 $^{^{1} \}verb|https://github.com/minnesotanlp/moverb|$

²Logical Necessity

³Obligation/Compulsion

⁴Tentative Inference

REFERENCE	MODALITY CATEGORIES							
Kratzer (1991)	Epistemic		Deontic			Circumstantial		
Palmer (1986)	Epistemic		I	Deontic			Dynamic	;
Quirk et al. (1985)	Possibility Ability	Permission	Necessity	² Obli	gation ³	Inference ⁴	Predictio	n Volition
Baker et al. (2010)	Requirement Pe	rmissive	Success	Effort	Intenti	on Abilit	y Want	Belief
Ruppenhofer and Rehbein (2012)	Epistemic D	eontic	Dynamic	Opta	ntive	Concessiv	e Coi	nditional
Matthewson and Truckenbrodt (2018)	(Teleologic	Root al Deontic	Bouletic)		(Epist Inferential		e)
Nissim et al. (2013) ⁵	Epistemic (committment evidenti	al) (man	Deontic ipulative vo	olition)	(axiolo		ynamic eciative ap	prehensional)
Portner (2009)	Epistemic (Deonti	ty Teleolog	ical)		D (Volitional	ynamic Quantifica	ational)	

Table 1: A non-exhaustive list of past work on modality and the frameworks they use. Note that some linguists support two-tiered categorical frameworks by defining general categories that are further divided into subcategories.

- We collected MoVerb, an annotated conversational domain dataset containing two types of labels for modal verbs in 4540 English utterances. The dataset is split into two: the first consisting of utterances with a single final label determined by majority voting and the second consisting of utterances with complete disagreement (Table 2).
- We found the difficulty of annotating modal verbs even based on solid theoretical frameworks. We show that high annotator disagreement can be caused by issues not necessarily related to a difference in interpretation. We suggest that the gap between practice and theory could be bridged by prioritizing the straightforwardness of annotations.
- We found a clear performance gap between the fine-tuned classifiers trained on different frameworks of data in MoVerb: 82.2 F1 on Quirk and 78.3 F1 on Palmer. Additionally, both frameworks struggled when applied across different domains.

2 Related work

There are numerous linguistic studies about modal verbs and their categorization theories (Quirk et al., 1985; Palmer, 1990; Lyons, 1977; Mindt, 2000; Kratzer, 2012; Morante and Sporleder, 2012; Aarts et al., 2021). However, despite attempts to reconcile them (Duran et al., 2021), the widespread variation makes it unclear which theory and frame-

work would work best for certain NLP tasks (Table 1). A dataset using multiple modal verb frameworks would help researchers experiment, but that dataset is yet to be built. To the best of our knowledge, there is no English dataset dedicated to the comparison of modal verb labeling.

Framework consistency is not the only thing lacking in modality datasets. Sources of modality can vary from dataset to dataset as well. In a multilingual corpus focusing on modality as a whole, Nissim et al. manually tag words and phrases representing modality. Because of the lack of emphasis on modal verbs, this dataset contains only 32 instances over 7 modal verbs: will, might, can, may, would, could, and should (Nissim et al., 2013). Although some may argue that focusing on modality as a whole is more natural, we argue that a dataset focusing on modal verbs is also necessary because of the ample complexities of modal verbs on their own, as previously mentioned.

Even datasets that do focus on modal verbs are not guaranteed to study the same set of words (Ruppenhofer and Rehbein, 2012; Marasović et al., 2016). Additionally, modal verbs in different domains, namely conversational and academic, have quite dissimilar distributions (Biber et al., 2002). In our cross-domain analysis, we utilized a dataset for subjectivity analysis in opinions and speculations from the news domain (Ruppenhofer and Rehbein, 2012; Wiebe et al., 2005). Ruppenhofer and Rehbein do not include *would* and *will* in their annotations, making their dataset challenging for analyzing conversational English. *Would* and *will* are 1st and 3rd when we rank modal verbs by their

⁵Nissim et al.'s work includes more categories on different dimensions, but we only show those comparable to the others in this table

UTTERANCES WITH COMPLETE AGREEMENT	Annotator 1	Annotator 2	Annotator 3
Usually moving your body helps but it depends on her situation i <i>would</i> get a 2nd opinion!	volition	volition	volition
I bought a lottery ticket and have a feeling I will win.	prediction	prediction	prediction
That is really sweet of them. <i>Must</i> have been a big party.	necessity	necessity	necessity
I get it but you know life really is too short i think you <i>should</i> try to reach out! Do it!:)	obligation	obligation	obligation

UTTERANCES WITH COMPLETE DISAGREEMENT	Annotator 1	ANNOTATOR 2	Annotator 3
That <i>must</i> have been terrible. Were you okay?	inference	necessity	possibility
I am going to a drink and paint party tomorrow. It <i>should</i> be pretty fun!	inference	necessity	prediction
I am stressed by my blood test results that I will have tomorrow.	ability	necessity	prediction
I work remotely, I wish that you <i>could</i> do something like that as well.	ability	permission	possibility

Table 2: Annotation examples from MoVerb for complete agreement and disagreement among the three annotators. Note that *necessity* here refers to logical necessity, not social or physical necessities.

frequencies in spoken English (Mindt, 2000; Biber et al., 2002).⁶

We note that there is a slight difference in our annotation frameworks. Ruppenhofer and Rehbein create a different schema of their own, building off of work by Baker et al. (2010) and Palmer (1986). We do not use Baker et al.'s labels since we are more interested in applying traditional linguistic theories. However, we are still able to compare results since Palmer's categories make up 97.57% of the annotations in the Ruppenhofer and Rehbein dataset.

3 Case Studies of Potential Applications

There is some debate as to whether we should focus on modality as a whole since it can be expressed with other vocabularies not limited to modal verbs (Nissim et al., 2013; Pyatkin et al., 2021). However, we argue that modal verbs alone offer enough complexity, and there are still downstream NLP tasks that would benefit from better modal verb categorization.

Difficulty with modal verb understanding can cause confusion in semantic similarity tasks. Using a RoBERTa Hugging Face model (Wolf et al., 2019) pretrained on the Microsoft Research Paraphrase Corpus (MRPC) subset of the General Language Understanding Evaluation (GLUE) dataset⁷, we

saw that given some original sentence, the model was not able to reliably identify the unlikely interpretations. For example, given the sentence, "My parents said I *can* go", the model would flag all following three as semantically equivalent by a score of at least 0.73: "My parents said I have the ability to go.", "My parents said I might go.", and "My parents said I have permission to go".⁸

As another example, we generated paraphrases for the Empathetic Dialogues dataset (Rashkin et al., 2019) using the T5 Parrot paraphraser (Damodaran, 2021) in the Hugging Face library. This revealed that 1951 out of 2490 (78.35%) paraphrases created for 865 sentences left kept their original modal verbs. This shows that being able to correctly identify and paraphrase the sense of a modal verb can greatly increase variety in paraphrasing.

4 Theoretical Frameworks

We use two labeling frameworks in our dataset annotations that we refer to as Quirk's categories and Palmer's categories. The labels we use are as follows:

Quirk's categories consist of eight labels: possibility, ability, permission, logical necessity
(abbrev. necessity), obligation/compulsion
(abbrev. obligation), tentative inference (abbrev. inference), prediction, and volition.

⁶As of August 2022, the Corpus of Contemporary American English (COCA) dataset https://www.wordfrequency.info shows *will* and *would* being the 47th and 49th most common words overall. For comparison, *shall* is 1090th.

⁷textattack/roberta-base-MRPC

⁸0.978, 0.732, and 0.988 respectively

⁹prithivida/parrot_paraphraser_on_T5

¹⁰We removed utterances with multiple sentences since paraphrase models will sometimes drop a sentence in an attempt to create a "new" paraphrase.

	POSSIBILITY	PREDICTION	INFERENCE	NECESSITY	ABILITY	VOLITION	PERMISSION	OBLIGATION
DEONTIC	50	21	22	27	42	31	22	288
EPISTEMIC	454	307	120	317	110	12	1	10
DYNAMIC	197	172	13	11	758	194	22	22

Table 3: The frequency distribution between Quirk's and Palmer's categories in MoVerb. This table shows that there is no clear mapping between the two frameworks, although there are common combinations (epistemic possibility, dynamic ability, etc.) that reveal overlapping categories.

	WILL	WOULD	SHOULD	MAY	MIGHT	MUST	COULD	CAN	TOTAL
POSSIBILITY	50	61	7	128	324	0	119	96	785 (0.22%)
ABILITY	14	24	0	0	0	1	302	657	998 (0.28%)
PERMISSION	2	4	4	19	1	0	10	12	52 (0.01%)
NECESSITY	7	12	13	0	0	334	3	1	370 (0.1%)
OBLIGATION	5	6	307	1	0	18	0	4	341 (0.1%)
INFERENCE	6	42	45	2	11	73	1	1	181 (0.05%)
PREDICTION	351	183	19	0	5	4	4	3	569 (0.16%)
VOLITION	129	92	11	3	6	1	6	6	254 (0.07%)
TOTAL	564 (16%)	424 (12%)	406 (11%)	153 (4%)	347 (10%)	431 (12%)	445 (13%)	780 (22%)	3550
EPISTEMIC	283	269	78	99	232	479	118	161	1719 (42%)
DEONTIC	32	65	437	25	18	35	27	52	691 (16.9%)
DYNAMIC	336	258	29	37	108	6	315	592	1681 (41.1%)
TOTAL	651 (16%)	592 (14%)	544 (13%)	161 (4%)	358 (9%)	520 (13%)	460 (11%)	805 (20%)	4091

Table 4: The breakdown of categories in each modal verb.

While each category's definitions may be inferred by their names, further explanations can be found in Figures 5 and 6 in Appendix A.1.

• Palmer's categories consist of three labels: *deontic*, *epistemic*, and *dynamic*. A deontic modal verb influences a thought, action, or event by giving permission, expressing an obligation, or making a promise or threat. An epistemic one is concerned with matters of knowledge or belief and with the possibility of whether or not something is true. Lastly, dynamic modal verbs are related to the volition or ability of the speaker or subject, in other words, some circumstantial possibility involving an individual (Figures 7 and 8 in Appendix A.1).

Table 3 shows a contingency table for MoVerb. We see that there is no straightforward mapping allowing us to cleanly convert one framework to the other. However, the different distributions of one set of labels within labels of the other framework reveal which categories are similar to each other.

5 MoVerb: Annotated Modal Verb Dataset

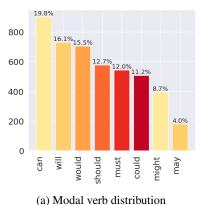
Table 4 shows the statistics of our MoVerb dataset. We use the eight core modal verbs in our study: *can*, *could*, *may*, *might*, *must*, *will*, *would*, and *should*. *Shall* is also another core modal verb but is excluded from our work since there are too few instances of it in our conversational dataset.¹¹

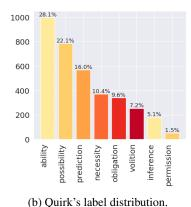
We chose the Empathetic Dialogues dataset (Rashkin et al., 2019) for our annotation task because of its variety of utterances in the conversational domain and wide usage in social dialogues. An utterance is defined as a speaker's output in a single turn and can potentially be one or more sentences. We extracted utterances containing only one modal verb as detected using SpaCy's POS tagger and lemmatizer (Honnibal and Montani, 2017). We focused on utterances containing one modal verb for simplicity, but this did not exclude much from our dataset since only 2.4% of the utterances had more than one modal verb. 12

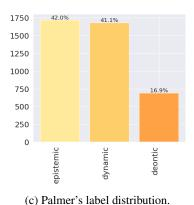
We included utterances containing more than one sentence (as long as they used only one modal verb) in order to retain as much context as possi-

¹¹shall is more likely to be used in legal contexts (Coates and Leech, 1980), which is outside the scope of this study.

¹²78.8% had none and 18.8% had one.







(b) Quitk's label distribution.

Figure 1: Dataset statistics: (a) Modal verb distribution, (b) Quirk's categories label distribution, and (c) Palmer's categories label distribution. This chart only includes utterances that had a majority label.

ble. In this way, we separated out the first 4540 utterances containing single modal verbs, except for **may** and **might**, which we collected and used all of due to scarcity (Figure 1a and Table 4).

After finalizing our candidate utterances to annotate, we utilized Amazon Mechanical Turk (MTurk) to gather crowd-sourced labels for each modal verb. Three annotations were collected for each of the 4540 utterances and assigned final labels based on majority voting (Figures 1b and 1c). Our HIT (Human Intelligence Tasks) form is included in Appendix A.1 (Figures 4-10). We limited our MTurk pool to Master workers (high-performing workers) living in the US with approval rates of > 98%. Each worker was allowed to annotate as many HITs as they wanted and were allowed to submit annotations for both frameworks. They were prevented from participating any further if we saw that their annotations for Quirk's categories seemed random (Appendix A.2). Unfortunately, we could not reliably differentiate randomness from subjective differences for Palmer's categories, since each category has less stringent restrictions on which modal verbs can be assigned to them. As such, there is no clean and unsupervised method of quickly determining data quality for this framework.

5.1 Post-analysis on Annotations

Our final annotations revealed some commonly disagreed upon categories (Figure 2, 3 here and Table 13 in Appendix B). For some instances in Quirk's categories, it seemed that annotators were simply using certain labels interchangeably, as opposed to truly diverging on how the modal verb affected the utterance. For example, in Figure 2, we can see that *inference* and *(logical) necessity* are co-occurring

	Quirk	PALMER
PERCENT AGREEMENT	0.58	0.60

Table 5: Percent agreement values for both frameworks in MoVerb

in high frequencies. Utterances containing sentences like, "You *must* have been so happy" and "You *must* have been so scared" in the dataset often both had at least one (*logical*) necessity and inference annotations each. While sentence length is not an infallible measure of context, the lack of correlation between it and annotator disagreement (Figure 14 in Appendix B) suggests that simply having more text may not be the best method for providing context for this task. This illustrates how frameworks well-grounded in theory can still be interpreted differently in practice. Some labels may be combined for less noise if their distinction is unnecessary for downstream tasks.

Another common behavior was that annotators sometimes seemed to label utterances based on what could be inferred. For example, an utterance containing a sentence like "I may go to the store today" was often labeled as both ability and possibility. One could argue that this may represents ability, since it indicates that the user has the ability to go to the store today or that the information regarding the speaker's *ability* is most important. However, one could also claim that the annotator is then labeling what can be inferred from the utterance, not necessarily what the modal verb semantically represents. This behavior could also be observed in Table 3 and Figure 3, where epistemic and dynamic, which are seen most in utterances labelled *possibility* and *ability*, appear commonly in conflicting annotation pairs.

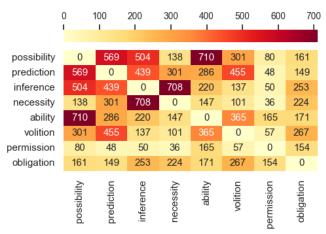


Figure 2: The frequency of disagreeing annotation pairs in Quirk's categories. By disagreement, we mean when two annotators do not choose the same label for some given utterance. Each utterance can have 3 counts of disagreements because there are 3 possible annotation pairs.

All in all, annotators seemed to struggle more with using Palmer's categories, as can be speculated from the fact that the percent agreement between the two frameworks was very similar, despite Palmer's categories having significantly fewer labels (Table 5). This is not too surprising, given that Palmer's categories are more abstract and can thus be less intuitive. The unfamiliar label titles may have also added a layer of complication to the task.

5.2 Data Subjectivity

We argue that these disagreements highlight the flexibility and ambiguity that have plagued linguists for decades and emphasize the subjectivity of modal verbs. This is because modal verb annotations highly rely on what the reader interprets as the main takeaway of what the modal verb represents. Quirk's mappings (Table 10 in Appendix B) were not used to limit annotator options in the MTurk form since we wanted annotators to select labels on their own with minimal input from us. The added flexibility may have led to lower inter-annotator agreement levels, which is inevitable for subjective annotations (Leonardelli et al., 2021; Basile, 2020; Aroyo and Welty, 2015).

6 Experimental Results

We like to answer the following questions using the collect MoVerb dataset: (1) how well MoVerb could be used to train the latest deep learning models for modal verb sense prediction task (Section 6.1) and (2) how transferable that knowledge (trained on

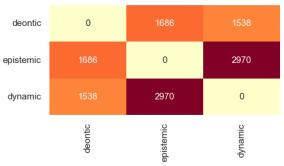


Figure 3: The frequency of disagreeing annotations in MoVerb-Palmer. This uses the same logic as Figure 2

the conversational domain) was to other domains, namely the news opinion domain (Section 6.2).

Experiment Design For the first experiment, we split our datasets into train-test ratios of 90/10. For the second experiment focusing on transferability, we used one dataset for the training and validation data and the other for the test set. We conducted this on both MoVerb-Palmer → Ruppenhofer and Rehbein and Ruppenhofer and Rehbein→ MoVerb-Palmer combinations. Additionally, since we initially surmised that the lack of will/would examples in the Ruppenhofer and Rehbein dataset would cause issues, we conducted the same experiment with those modal verbs removed from MoVerb-Palmer to observe the effect of not including will/would (Table 6 and 8).

For all experiments, we ran 10-fold cross-validations and used an early stopping callback that would get triggered once the F1 value stopped increasing by at least 0.01. For learning rates, we tested among 5e-6, 1e-5, and 2e-5, and used the weighted F1 score for evaluation. We used the Pytorch Lightning library to train and evaluate a Transformer model with an Adam epsilon of 1e-8, and a batch size of 32. Additionally, our trainer used GPU acceleration with a GeForce RTX 3090 using the DistributedDataParallel strategy.

We fine-tuned six Transformer-based models (Vaswani et al., 2017) from Huggingface Transformers (Wolf et al., 2019): ALBERT_{base} (Lan et al., 2019), BERT (both base and large) (Devlin et al., 2019), RoBERTa (both base and large) (Liu et al., 2019), and DistilBERT_{base} (Sanh et al., 2019). In all runs, the RoBERTa models showed the best test F1 scores (Tables 15 and 16 in Appendix C).

DATASET	VALIDATION	TEST
MoVerb-Quirk	78.98	82.22
MoVerb-Quirk (w/o will/would)	83.56	84.31
MoVerb-Palmer	77.08	78.36
MoVerb-Palmer (w/o will/would)	80.62	80.89
Ruppenhofer and Rehbein	83.31	85.60

Table 6: Best-performing F1 scores averaged over a 10-fold cross validation traned on various datasets. We selected the best F1 scores out of various model and learning rate combinations. For a more complete table, see Table 15.

6.1 Single-Domain Modal Verb Sense Classification

From Table 6, we observe that MoVerb can indeed be used to train Transformer-based models (Vaswani et al., 2017) on how to label modal verbs. The table shows that MoVerb-Quirk does better at training models compared to MoVerb-Palmer. However, we see that performance differences between domains have a larger effect than comparisons observed between frameworks. The performance difference between MoVerb-Palmer and Ruppenhofer and Rehbein's dataset is greater than that between MoVerb-Palmer and MoVerb-Quirk. This was even after removing wills and woulds, since Ruppenhofer and Rehbein did not annotate those two modal verbs, which were common in our Disagreement subset. This greater performance difference may be attributed to the fact that news-related writing tends to be more structured than conversational data or that the Ruppenhofer and Rehbein's dataset contained a higher proportion of should and coulds, which were less likely to be disagreed upon (Table 7 here and Table 12 in Appendix B). However, more annotations in different domains should be collected for a further definitive conclusion.

Table 9 contains instances where the classifiers predicted incorrectly and with low confidence. Classification of these utterances is especially difficult because of the ambiguity of the modal verbs and need for more context. However, Table 14 in Appendix B showed that text length was not correlated with better predictions in our dataset. This suggests that the context our model requires in MoVerb may need to be collected from knowledge bases or by using long context comprehension.

6.2 Cross-Domain Transferability

We also applied the classifiers trained on MoVerb-Palmer to the Ruppenhofer and Rehbein news opinion domain dataset¹³ in order to see how our classification model might perform in another domain (Table 8). As mentioned in Section 2, this dataset uses a slightly modified framework, adding three more labels to Palmer's categories. However, we removed them in our experiment since they only made up 3.2% of the dataset we extracted. We also filtered out sentences with more than one modal verb in order to mirror what we use in Empathetic Dialogues (Rashkin et al., 2019).

We see that our models struggled significantly when the training data and test data came from different sources (Table 8 here and Table 16 in Appendix B). Utterances from a conversational dataset are bound to be different from opinions extracted from news sources due to the nature of their content. We additionally ran the same experiment after removing *will/would* from MoVerb-Palmer to see the extent to which the lack of these two labels affected the F1 scores. The scores rose significantly for both directions although did not reach performance levels observed in single-domain classification (Table 8). A couple difficult examples for cross-domain classification is shown in Table 9 as well.

7 Conclusions

We compared two linguistic frameworks by crowdsourcing annotations for 4540 utterances. Modal verb categorization is a difficult task, even for humans, making supervised datasets a vital part of analyses. See Table 9 for examples our classifier struggled with. Our work shows that within MoVerb, annotators had an easier time working with Quirk's categories. Fewer disagreement relative to the number of labels led to less noise, which translated to better performance on Transformer models, both intra and cross-domain, although domain differences seemed to affect the performance more than framework chosen (Table 15 in Appendix C). Additionally, Quirk's categories gave us a more precise study of modal verb patterns (Figure 2 vs. Figure 3) due to more specific labels. Therefore, barring cases where there is a specific reason to use Palmer's categories (i.e. expanding another dataset that uses Palmer's categories or comparing work with other studies that use it), we recommend working with Quirk's categories for smoother dataset generation and better downstream task performance.

¹³Downloaded from http://ruppenhofer.de/pages/Data%20sets.html

RANK	RANK MoVerb-PALMER		RUPPENHOFER AND REHBEI		
	MODAL VERB	LABEL	MODAL VERB	LABEL	
1	can (19.7%)	epistemic (42.0%)	can (29.5%)	deontic (46.1%)	
2	will (15.9%)	dynamic (41.1%)	should (22.4%)	epistemic (27.6%)	
3	would (14.5%)	deontic (16.9%)	could (19.7%)	dynamic (26.3%)	
4	should (13.3%)	-	must (14.8%)	-	
5	must (12.7%)	-	may (8.5%)	-	

Table 7: Modal verb and label distribution comparisons between MoVerb and Ruppenhofer and Rehbein (2012). Note that while the modal verb ranking will be the same for both frameworks in MoVerb, we only list a ranking of MoVerb-Palmer in order to compare it with Ruppenhofer and Rehbein (2012).

DATASET	VAL. F1	TEST F1
${\tt MoVerb\text{-}Palmer} \rightarrow R\&R$	75.4	61.44
R&R o MoVerb-Palmer	86.5	66.37
MoVerb-Palmer (w/o w^2) \rightarrow R&R	80.23	69.74
$R&R o MoVerb-Palmer (w/o w^2)$	86.5	75.93

Table 8: Observing cross-domain transferability. We use R&R to represent Ruppenhofer and Rehbein and w² to represent *will/would* in the interest of space. The dataset to the left of the arrow represents the training dataset, and the one on the right represents the validation/test set.

Our dataset will be available to the public and we hope that it will provide helpful information and insights for other studies as well. Each framework's dataset will be split into two subsets: those with a label majority with at least 2 annotators agreeing with each other (Agreement subset) and those where there were absolutely no agreement among annotators (Disagreement subset 14) (Table 12). Our fine-tuned classifiers will also be released with the dataset for those who need an easy-to-use modal verb intent classifier or find that it can help performance in other tasks when combined with other resources.

8 Limitations and Future Work

We list several limitations to our work and future plans for handling them. Firstly, this research does not consider modality in other languages, domains, or frameworks. Our conclusions and insights can only be applied to conversational instances of languages that share the same modal verb morphology as English. Therefore, expanding our target text and incorporating more frameworks can greatly increase potential uses for our dataset and thus would be an important next step.

Secondly, our data forces a single label onto each utterance. This is beneficial for training models, but could also mean we are disregarding disagreements that could shed more light onto how people interpret modal verbs. Methods of how to annotate subjective data and handle disagreement have been explored by many (Basile, 2020; Akhtar et al., 2019; Aroyo and Welty, 2015). We believe our dataset can be used to test these strategies that propose modifications preventing disagreement to be treated as noise. Future work could also potentially include allowing annotators to express uncertainty on given labels.

The last limitation we discuss is that this work only focuses on utterances with single modal verbs. We would need to conduct more studies to determine how generalizable our work is to longer, more complicated sentences. This may involve working on another domain since conversational text is less often long and complicated.

Other steps for advancing this work would be to use the dataset for specific NLP tasks, such as paraphrasing and inference. One way in which model verbs could be used in inference is to focus on *permission* and *obligation* to see social power dynamics in text (who seems to be receiving/giving permission more than average or who seems to be controlled by more social obligations). Or perhaps, one could investigate the annotations with complete disagreements and determine what caused those disagreements. Identifying what part of the sentence or context prompted certain annotations and lack of agreement would entail high degrees of natural language understanding.

¹⁴However, this disagreement subset is not used in our experiments.

DATASET	SENTENCE	PREDICTION	LABEL
MoVerb-Quirk	We do not have a fence but I know my dog will stay in the yard	volition (49.36)	prediction (3/3)
MoVerb-Palmer	That stinks! Try not to be jealous though. Something else <i>will</i> come your way.	dynamic (49.87)	epistemic (3/3)
R&R	"A government in which the president controls the Supreme Court, the National Assembly and the Armed Forces <i>can</i> not be called a democracy," Soto charged.	deontic (65.7)	dynamic (N/A)
MoVerb-Palmer $ ightarrow R\&R$	They are provided with a medical exam upon admission, and their diet (is someone making a point about diversity here?) ranges from bagels and cream cheese to rice and beans – all eaten with plastic utensils – after which the prisoners <i>may</i> clean their teeth with specially shortened brushes.	epistemic (48.95)	deontic (N/A)
R&R→MoVerb-Palmer	News that big <i>would</i> be a shock to anyone! How did you both handle it?	dynamic (49.74)	epistemic (3/3)

Table 9: Difficult examples incorrectly labeled by our RoBERTa-large classifier. The numbers in the parentheses represent the classifier's confidence score for the predictions and the annotator agreement score for the labels. We use R&R to represent Ruppenhofer and Rehbein. Although coincidentally our MoVerb instances here all have complete annotator agreement, they represent cases with ambiguous meaning and/or alternative interpretation. In the first example, we see that the model is focusing more on the dog by putting emphasis on its decision (volition) rather than its owner's prediction. In the second example, one could argue that the model "believes" more in the internal locus of control, where one's own actions determine an outcome (dynamic), as opposed to the external locus of control, which puts more emphasis on plain luck (epistemic). As such, instances with low prediction confidences can help shed light on alternative interpretations and hidden biases in text.

Ethical Considerations

We paid \$1 for 20 annotated sentences on MTurk, which translated to an average hourly wage of \$12. This is higher than both the federal and state minimum wage according to the Minnesota Department of Labor and Industry. Additionally, recognizing the fact that our HITS were not easy and that annotator blocks can lead to terminated accounts, we utilized qualifications¹⁵ to prevent workers from submitting additional HITS to our project.

Acknowledgments

We thank Dr. Brian Reese and our anonymous reviewers for their valuable, constructive feedback. We would also like to extend our gratitude to the Mechanical Turk workers who made this project possible.

References

Bas Aarts, April M.S McMahon, and Lars Hinrichs. 2021. *The Handbook of English Linguistics*. Wiley-Blackwell.

- S. Akhtar, V. V. Basile, and V. Patti. 2019. A new measure of polarization in the annotation of hate speech. In *AIIA* 2019 *Advances in Artificial Intelligence*, volume 11946, pages 588–603.
- L. Aroyo and C. Welty. 2015. Truth is a lie: Crowd truth and the seven myths of human annotation. *AI Magazine*, 36:15–24.

Kathryn Baker, Michael Bloodgood, Bonnie Dorr, Nathaniel W. Filardo, Lori Levin, and Christine Piatko. 2010. A modality lexicon and its use in automatic tagging. In *Proceedings of the Seventh International Conference on Language Resources and Evaluation (LREC'10)*, Valletta, Malta. European Language Resources Association (ELRA).

Valerio Basile. 2020. It's the end of the gold standard as we know it. on the impact of pre-aggregation on the evaluation of highly subjective tasks. In *DP@AI*IA*.

Douglas Biber, Stig Johansson, Geoffrey Leech, Susan Conrad, and Edward Finegan. 2002. Longman grammar of spoken and written english. london: Longman, 1999. hardback £69. pp. xii 1,204. isbn 0 582 23725 4. *English Language and Linguistics*, 6(2):379–416.

Jennifer Coates and Geoffrey Leech. 1980. The meanings of the modals in british and american english. In *York Papers in Linguistics*, 8, pages 23–34.

Prithiviraj Damodaran. 2021. Parrot: Paraphrase generation for NLU.

¹⁵Qualifications allow us to blacklist workers who did not reach our standards for this particular task, without jeopardizing their account status.

- Jacob Devlin, Ming-Wei Chang, Kenton Lee, and Kristina Toutanova. 2019. Bert: Pre-training of deep bidirectional transformers for language understanding. ArXiv, abs/1810.04805.
- Magali Sanches Duran, Adriana Silvina Pagano, Amanda Pontes Rassi, and Thiago Alexandre Salgueiro Pardo. 2021. On auxiliary verb in universal dependencies: untangling the issue and proposing a systematized annotation strategy. In *International Conference on Dependency Linguistics Depling*. ACL.
- Matthew Honnibal and Ines Montani. 2017. spaCy 2: Natural language understanding with Bloom embeddings, convolutional neural networks and incremental parsing. To appear.
- Attila Imre. 2017. A logical approach to modal verbs 1. can and could. *Acta Universitatis Sapientiae*, *Philologica*, 9(2):125–144.
- Angelika Kratzer. 1991. Modality. *In Semantics: An international handbook of contemporary research*, pages 639–650.
- Angelika Kratzer. 2012. *Modals and Conditionals: New and Revised Perspectives*. Oxford Scholarship Online.
- Zhenzhong Lan, Mingda Chen, Sebastian Goodman,Kevin Gimpel, Piyush Sharma, and Radu Soricut.2019. Albert: A lite bert for self-supervised learning of language representations.
- Elisa Leonardelli, Stefano Menini, Alessio Palmero Aprosio, Marco Guerini, and Sara Tonelli. 2021. Agreeing to disagree: Annotating offensive language datasets with annotators' disagreement. *ArXiv*, abs/2109.13563.
- Yinhan Liu, Myle Ott, Naman Goyal, Jingfei Du, Mandar Joshi, Danqi Chen, Omer Levy, Mike Lewis, Luke Zettlemoyer, and Veselin Stoyanov. 2019. RoBERTa: A robustly optimized BERT pretraining approach. arXiv:1907.11692 [cs.CL].
- John Lyons. 1977. *Semantics: Volume 1*. Cambridge University Press, London.
- Ana Marasović, Mengfei Zhou, Alexis Palmer, and Anette Frank. 2016. Modal sense classification at large: Paraphrase-driven sense projection, semantically enriched classification models and cross-genre evaluations. In *Linguistic Issues in Language Technology, Volume 14, 2016 Modality: Logic, Semantics, Annotation, and Machine Learning.* CSLI Publications.
- Lisa Matthewson and Hubert Truckenbrodt. 2018. Modal flavour/modal force interactions in german: : soll, sollte, muss and müsste.
- Dieter Mindt. 2000. An Empirical Grammar of the English Verb System. Cornelsen.

- Roser Morante and Caroline Sporleder. 2012. Modality and negation: An introduction to the special issue. *Computational Linguistics*, 38(2):223–260.
- Malvina Nissim, Paola Pietrandrea, and Andrea Sansòand Caterina Mauri. 2013. Cross-linguistic annotation of modality: a data-driven hierarchical model. In *ACL* 2013.
- Jan Nuyts, Pieter Byloo, and Janneke Diepeveen. 2010. On deontic modality, directivity, and mood a case study of dutch "mogen" and "moeten". *Journal of pragmatics*, 42(1):116–34.
- F. R. Palmer. 1986. Mood and Modality, 1 edition. Cambridge Textbooks in Linguistics. Cambridge University Press.
- F. R. Palmer. 1990. *Modality and the English modals*. Longman, London.
- Ellie Pavlick and Tom Kwiatkowski. 2019. Inherent disagreements in human textual inferences. *Transactions of the Association for Computational Linguistics*, 7:677–694.
- Paul Portner. 2009. *Modality*. Oxford University Press, Oxford.
- Valentina Pyatkin, Shoval Sadde, Aynat Rubinstein, Paul Portner, and Reut Tsarfaty. 2021. The possible, the plausible, and the desirable: Event-based modality detection for language processing. In *ACL*.
- Randolph Quirk, Sidney Greenbaum, Geoffrey Leech, and Jan Svartvik. 1985. *A Comprehensive Grammar of the English Language*. Longman, London.
- Hannah Rashkin, Eric Michael Smith, Margaret Li, and Y-Lan Boureau. 2019. Towards empathetic opendomain conversation models: a new benchmark and dataset. In ACL.
- Josef Ruppenhofer and Ines Rehbein. 2012. Yes we can!? annotating english modal verbs. In *Proceedings of the Eight International Conference on Language Resources and Evaluation (LREC'12)*.
- Victor Sanh, Lysandre Debut, Julien Chaumond, and Thomas Wolf. 2019. Distilbert, a distilled version of BERT: smaller, faster, cheaper and lighter. *CoRR*, abs/1910.01108.
- Ashish Vaswani, Noam Shazeer, Niki Parmar, Jakob Uszkoreit, Llion Jones, Aidan N. Gomez, Łukasz Kaiser, and Illia Polosukhin. 2017. Attention is all you need. In *Proceedings of the 31st International Conference on Neural Information Processing Systems*, NIPS'17, page 6000–6010, Red Hook, NY, USA. Curran Associates Inc.
- Janyce Wiebe, Theresa Wilson, and Claire Cardie. 2005. Annotating expressions of opinions and emotions in language. Language Resources and Evaluation, 39:165–210.

Thomas Wolf, Lysandre Debut, Victor Sanh, Julien Chaumond, Clement Delangue, Anthony Moi, Pierric Cistac, Tim Rault, Rémi Louf, Morgan Funtowicz, Joe Davison, Sam Shleifer, Patrick von Platen, Clara Ma, Yacine Jernite, Julien Plu, Canwen Xu, Teven Le Scao, Sylvain Gugger, Mariama Drame, Quentin Lhoest, and Alexander M. Rush. 2019. Huggingface's transformers: State-of-the-art natural language processing.

A Experiment Design

A.1 Mechanical Turk

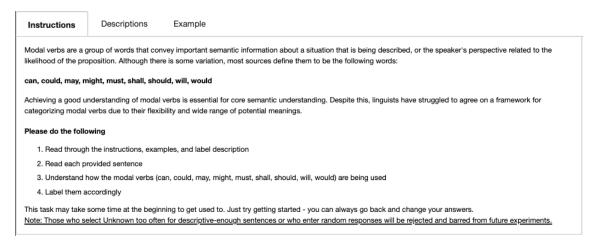


Figure 4: General instructions given to MTurk workers

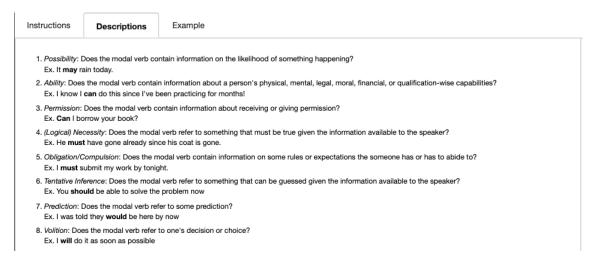


Figure 5: Descriptions given to MTurk workers for Quirk's categories

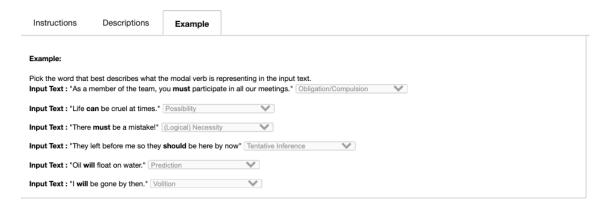


Figure 6: Examples given to MTurk workers for Quirk's categories

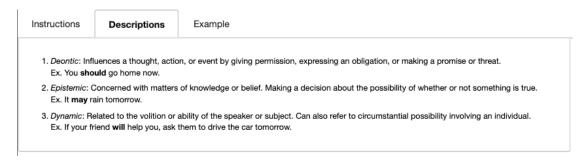


Figure 7: Descriptions given to MTurk workers for Palmer's categories

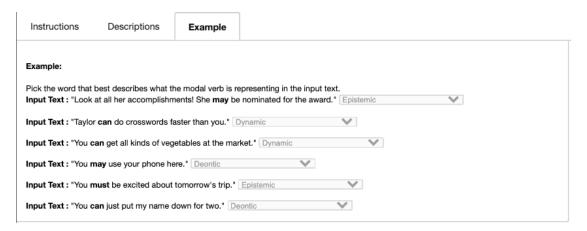


Figure 8: Examples given to MTurk workers for Palmer's categories

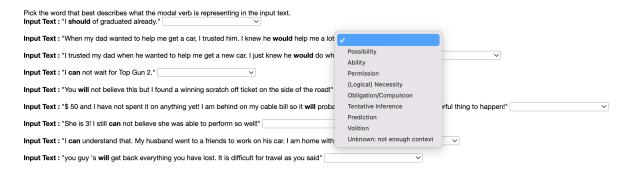


Figure 9: Example sentences to annotate and the corresponding drop-down boxes for Quirk's categories

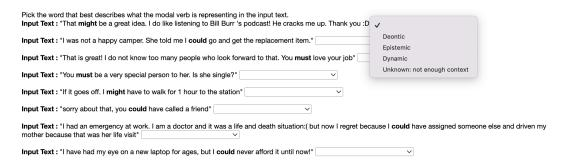


Figure 10: Example sentences to annotate and the corresponding drop-down boxes for Palmer's categories

A.2 Filtering Criteria

Workers were only prevented from working on further HITs when we noticed issues in their annotation quality. The issues were detected based on their frequency of disagreement with others and deviation from Quirk's mappings, where he laid out which labels could be assigned to which modal verbs (Table 10). We set the threshold high enough to only filter out the top 1% of whose responses consistently deviated from both their fellow annotators and Quirk's mappings so as to not bias our data. Extreme deviation from both peers and a well-established framework implies more randomness than genuine subjective differences.

	CAN/ COULD	MAY/ MIGHT	MUST	SHOULD	WILL/ WOULD
POSSIBILITY	o	o	X	X	X
ABILITY	O	X	X	X	X
PERMISSION	O	O	X	X	X
NECESSITY	X	X	O	X	X
OBLIGATION	X	X	o	o	X
INFERENCE	X	X	X	o	X
PREDICTION	X	X	X	X	o
VOLITION	X	X	X	X	O

Table 10: Label to modal verb mapping as defined by Quirk

	# of	Annotators
# ANNOTATIONS	QUIRK	PALMER
< 200	87	83
200 ~400	6	3
400 ~ 600	3	1
600 ~ 800	0	2
800 ~ 1000	1	0
1000 ~ 1200	1	0
1200 ~ 1400	0	1
1400 ~ 1600	0	1
1600 ~ 1800	0	2
1800 ~ 2000	1	0
2000 ~ 2200	0	0
2200 ~ 2400	1	0
2400 ~ 2600	1	1

Table 11: Distribution of how many annotations were contributed by each annotator

B Dataset Statistics

QUIRK'S CATEGORIES				
MODAL VERB	AGREEMENT	DISAGREEMENT	TOTAL	
will	564	166	730	
would	424	280	704	
should	406	172	578	
may	153	26	179	
might	347	48	395	
must	431	112	543	
could	445	63	508	
can	780	121	901	
total	3550	988	4538	

PALMER'S CATEGORIES				
MODAL VERB	AGREEMENT	DISAGREEMENT	TOTAL	
will	651	79	730	
would	592	113	705	
should	544	34	578	
may	161	18	179	
might	358	37	395	
must	520	23	543	
could	460	48	508	
can	805	96	901	
total	4091	448	4539	

Table 12: Proportion of agreements and disagreements within the dataset. The totals do not add up to 4540 because of "unknown" labels, which we omitted from the table due to low count, but are included in the dataset.

COMBINATION	PROPORTION	EXAMPLE UTTERANCES
inference-possibility-prediction	8.00%.	That <i>should</i> be fun. Pokemon is a great franchise. I have many of the handheld games.
inference-necessity-prediction	5.16%	The odds <i>must</i> be astronomical, almost like winning the lottery.
possibility-prediction-volition	4.45%	Do you mean LeBron James? I was hoping he would come to Miami!
ability-inference-possibility	3.54%	Oh no. Were you able to get things sorted out? We live far away from family and I know how hard it <i>can</i> be especially when there are health concerns.
ability-possibility-prediction	3.44%	True, just do not like how the world is inching toward a conflict that <i>could</i> spill over to a nuclear war.
deontic-dynamic-epistemic	92.63%	I was disappointed by my manager when he told that I will probably get my promotion next year(not this year)

Table 13: Top conflicting annotation triplets from MoVerb

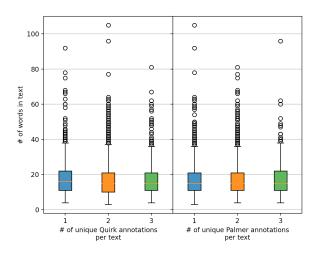


Table 14: We see no difference in the number of unique annotations (fewer unique annotations meaning less disagreement) and the corresponding utterance length. While this is intuitively surprising, it aligns with findings from (Pavlick and Kwiatkowski, 2019).

C Classification results

MODEL	LEARNING RATE	DATASET	VALIDATION F1	TEST F1
ALBERT _{base}	5e-6	Quirk	75.49	79.36
BERT _{base}	5e-6	Quirk	75.02	77.66
$BERT_{large}$	5e-6	Quirk	77.88	80.56
RoBERTa _{base}	5e-6	Quirk	79.21	80.81
RoBERTa _{large}	5e-6	Quirk	78.98	82.22
DistilBERT _{base}	5e-6	Quirk	78.1	79.19
ALBERT _{base}	1e-5	Quirk	69.61	72.67
BERT _{base}	1e-5	Quirk	77.84	78.39
$BERT_{large}$	1e-5	Quirk	77.99	80.23
RoBERTa _{base}	1e-5	Quirk	78.72	80.53
RoBERTa _{large}	1e-5	Quirk	78.63	80.62
DistilBERT _{base}	1e-5	Quirk	77.5	78
ALBERT _{base}	2e-5	Quirk	70.22	73.18
BERT _{base}	2e-5	Quirk	77.74	78.47
$BERT_{large}$	2e-5	Quirk	77.80	79.19
RoBERTa _{base}	2e-5	Quirk	78.55	79.88
RoBERTa _{large}	2e-5	Quirk	77.42	79.14
DistilBERT _{base}	2e-5	Quirk	77.02	77.80
ALBERT _{base}	5e-6	Palmer	74.66	75.58
BERT _{base}	5e-6	Palmer	76.17	75.49
$BERT_{large}$	5e-6	Palmer	75.22	75.11
RoBERTa _{base}	5e-6	Palmer	76.9	77.51
RoBERTa _{large}	5e-6	Palmer	77.08	78.36
DistilBERT _{base}	5e-6	Palmer	76.37	74.5
ALBERT _{base}	1e-5	Palmer	73.63	74.36
BERT _{base}	1e-5	Palmer	74.35	74.02
$BERT_{large}$	1e-5	Palmer	74.27	74.68
RoBERTa _{base}	1e-5	Palmer	75.94	76.76
RoBERTa _{large}	1e-5	Palmer	76.09	76.85
DistilBERT _{base}	1e-5	Palmer	74.72	73.6
ALBERT _{base}	2e-5	Palmer	74.36	74.79
BERT _{base}	2e-5	Palmer	73.66	72.76
$BERT_{large}$	2e-5	Palmer	73.63	74.16
RoBERTa _{base}	2e-5	Palmer	75.46	76.57
RoBERTa _{large}	2e-5	Palmer	70.54	70.59
DistilBERT _{base}	2e-5	Palmer	74.09	72.81

Table 15: F1 scores for fine-tuned models trained using MoVerb, averaged over a 10-fold cross-validation.

MODEL	LEARNING RATE	DATASET	VALIDATION F1	TEST F1
ALBERT _{base}	5e-6	$Palmer \rightarrow R\&R$	74.26	47.4
BERT _{base}	5e-6	$Palmer \rightarrow R\&R$	75.77	42.88
$BERT_{large}$	5e-6	$Palmer \rightarrow R\&R$	75.72	42.29
RoBERTa _{base}	5e-6	$Palmer \rightarrow R\&R$	76.89	52.53
RoBERTa _{large}	5e-6	$Palmer \rightarrow R\&R$	76.61	54.78
DistilBERT _{base}	5e-6	$Palmer \rightarrow R\&R$	75.74	47.71
ALBERT _{base}	1e-5	$Palmer \rightarrow R\&R$	71.16	42.09
BERT _{base}	1e-5	$Palmer \rightarrow R\&R$	74.8	48.44
$BERT_{large}$	1e-5	$Palmer \rightarrow R\&R$	74.57	50.72
RoBERTa _{base}	1e-5	$Palmer \rightarrow R\&R$	75.41	57.99
RoBERTa _{large}	1e-5	$Palmer \rightarrow R\&R$	70.47	57.75
DistilBERT _{base}	1e-5	$Palmer \rightarrow R\&R$	74.19	54.58
ALBERT _{base}	2e-5	$Palmer \rightarrow R\&R$	73.64	52.75
BERT _{base}	2e-5	$Palmer \rightarrow R\&R$	74.18	55.72
$BERT_{large}$	2e-5	$Palmer \rightarrow R\&R$	74.29	57.4
RoBERTa _{base}	2e-5	$Palmer \rightarrow R\&R$	75.4	61.44
RoBERTa _{large}	2e-5	$Palmer \rightarrow R\&R$	70.3	59.1
DistilBERT _{base}	2e-5	$Palmer \rightarrow R\&R$	73.7	57.56
ALBERT _{base}	5e-6	$R&R \rightarrow Palmer$	83.41	37.08
BERT _{base}	5e-6	$R\&R \to Palmer$	80.91	56.11
$BERT_{large}$	5e-6	$R\&R \to Palmer$	81.35	52.35
RoBERTa _{base}	5e-6	$R\&R \to Palmer$	85.76	57.15
RoBERTa _{large}	5e-6	$R\&R \to Palmer$	86.5	66.37
DistilBERT _{base}	5e-6	$R\&R \to Palmer$	82.71	56.36
ALBERT _{base}	1e-5	$R&R \rightarrow Palmer$	81.47	46.08
BERT _{base}	1e-5	$R\&R \to Palmer$	81.82	57.23
BERT _{large}	1e-5	$R\&R \to Palmer$	82.44	53.89
RoBERTa _{base}	1e-5	$R\&R \to Palmer$	85.22	58.2
RoBERTa _{large}	1e-5	$R\&R \to Palmer$	88.07	65.4
DistilBERT _{base}	1e-5	$R\&R \to Palmer$	81.88	55
ALBERT _{base}	2e-5	$R&R \rightarrow Palmer$	80.94	43.96
BERT _{base}	2e-5	$R\&R \to Palmer$	82.74	57.13
$BERT_{large}$	2e-5	$R\&R \to Palmer$	84.13	58.89
RoBERTa _{base}	2e-5	$R\&R \to Palmer$	84.04	60.71
RoBERTa _{large}	2e-5	$R\&R \to Palmer$	79.61	59.12
DistilBERT _{base}	2e-5	$R&R \rightarrow Palmer$	80.45	57.36

Table 16: Observing cross-domain transferability between Palmer's categories and Ruppenhofer and Rehbein (R&R). We see a clear performance domination of the RoBERTa models.