KNIFE: Distilling Reasoning Knowledge From Free-Text Rationales

Aaron Chan1*Zhiyuan Zeng2*Wyatt Lake3Brihi Joshi1Hanjie Chen4Xiang Ren111University of Southern California23Harvard-Westlake School4University of Virginia{chanaaro, brihijos, xiangren}@usc.edu1zengzy20@mails.tsinghua.edu.cn2wlake2@hwemail.com3hc9mx@virginia.edu4

Abstract

Language models (LMs) have yielded impressive results on many language reasoning tasks, but their unexpected errors raise doubts about their reasoning abilities. In light of this, there is growing interest in finetuning/prompting LMs with both task instances and their associated free-text rationales (FTRs), which explain the correct reasoning process for predicting the correct task output (*i.e.*, how to be "right for the right reasons"). However, existing finetuning methods fail to improve LM performance, while prompting needs prohibitively large (*i.e.*, >50B) LMs to work well. We propose KNIFE, which shows that reasoning knowledge can be effectively distilled from FTRs into a small (*i.e.*, <1B) LM and improve the LM's performance. First, KNIFE finetunes a teacher LM (given task input and FTR) to predict the task output, transferring reasoning knowledge from the FTRs to the teacher's hidden states. Second, KNIFE finetunes a student LM (given task input only) such that its hidden states are aligned with the teacher's. Thus, the student is endowed with reasoning knowledge but can be used for inference without direct FTR input. On two question-answering datasets, KNIFE outperforms various finetuning and prompting baselines in fully-supervised and low-resource settings. Also, we observe that FTR quality is crucial to KNIFE's performance.

1 Introduction

Whereas conventional supervised learning only gives feedback on a language model's (LM's) task output correctness, *explanation tuning* aims to teach LMs to be "right for the right reasons" (Ross et al., 2017) by also providing them with explanations of the correct reasoning process behind a given correct output (Narang et al., 2020; Hase and Bansal, 2021; Joshi et al., 2022). In particular, there is growing interest in learning from *free-text rationales* (FTRs), which use natural language to verbally explain the correct reasoning process for solving a given task instance (Camburu et al., 2018; Rajani et al., 2019; Narang et al., 2020; Wei et al., 2022b).

Among explanation tuning methods, the self-rationalization paradigm has been most successful in improving LM task performance (Hase and Bansal, 2021; Wei et al., 2022b; Lampinen et al., 2022). Here, the LM is prompted or finetuned to jointly generate the task output and FTR (Liu et al., 2018; Narang et al., 2020; Marasović et al., 2022; Brahman et al., 2021; Wei et al., 2022b; Zelikman et al., 2022). Although prompted self-rationalization can improve task performance in certain situations (Wei et al., 2022b; Lampinen et al., 2022; Zelikman et al., 2022), prompting typically requires prohibitively large-scale (*i.e.*, >50B) LMs to work well (Wei et al., 2022a). Meanwhile, small-scale

^{*} Equal contribution.

(*i.e.*, <1B) LMs are suitable for finetuning, but finetuned self-rationalization is mostly used in the context of explainability and fails to consistently improve task performance (Hase and Bansal, 2021; Zhang et al., 2023). Since few AI researchers or practitioners have the computational resources to freely experiment with their own large-scale LMs (Zhao et al., 2023), how can we use FTRs to improve the task performance of small-scale LMs?

Since an individual FTR explains the reasoning process for solving a single task instance, it only provides instance-level reasoning knowledge. Thus, given a set of task instances that sufficiently characterizes the task, it follows that a set of FTRs for these instances can collectively capture task-level reasoning knowledge that generalizes to unseen task instances. With this in mind, our goal is to finetune a small-scale LM by extracting reasoning knowledge from a set of FTRs, then injecting this knowledge into the LM to guide its reasoning and improve its inference performance (Fig. 1). We assume that all FTRs convey a correct reasoning process and are inaccessible to the LM during inference, since correct FTRs necessarily entail knowledge of the correct task output.

We propose **KN**owledge **DI**stillation From Free-Text Rational**E**s (**KNIFE**), which shows that reasoning knowledge can be effectively distilled

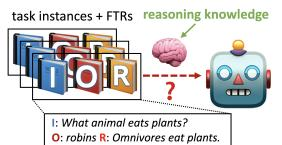


Figure 1: **Reasoning Knowledge From FTRs.** A free-text rationale (FTR) explains the correct reasoning process for solving a given task instance. Meanwhile, a set of FTR-augmented task instances (*i.e.*, Input, Output, FTR) can collectively provide latent reasoning knowledge for solving the task in general. Nonetheless, it remains unclear how to effectively inject this knowledge into LMs to improve their generalization performance.

from FTRs into a small LM and improve the LM's performance. Unlike prior works, KNIFE compresses FTR reasoning knowledge from its natural language form into a specific set of LM hidden states, making it easier to control how this knowledge is transferred. First, KNIFE finetunes a teacher LM to predict the task output, given both the task input and an FTR. This aggregates reasoning knowledge across all finetuning instances' FTRs, then transfers it to the teacher's hidden states. Second, KNIFE finetunes a student LM, given only the task input, so that its hidden states are aligned with the teacher's. By treating the teacher's hidden states as soft labels, KNIFE distills reasoning knowledge via such soft labels from the teacher to the student, which can then be used for inference without FTR input or FTR generation.

Across two QA datasets (OpenBookQA, StrategyQA) and two small-scale LM architectures (T5-Base, T5-Large), we show that KNIFE outperforms various finetuning and prompting baselines on both fully-supervised and low-resource settings, using either human-annotated or model-generated FTRs (§5.4). Furthermore, we validate KNIFE design choices via extensive ablation studies (§5.5). Finally, we analyze KNIFE's failure modes on two additional datasets (ECQA, QuaRTz) and identify FTR quality as a critical factor in KNIFE's performance (§5.6).

2 Related Work

Explanation Tuning There are three main existing paradigms for FTR-based explanation tuning: *self-rationalization, input augmentation,* and *pipeline rationalization* (Fig. 4). In self-rationalization, the LM is finetuned or prompted to generate both the task output and FTR (Liu et al., 2018; Narang et al., 2020; Brahman et al., 2021; Marasović et al., 2022; Li et al., 2022; Wei et al., 2022b; Zelikman et al., 2022; Lampinen et al., 2022; Majumder et al., 2022). However, finetuning struggles to improve LM performance (Hase and Bansal, 2021) and prior works on it focus on explainability or FTR generation capability. Prompting requires large and often prohibitively large LMs to work well.

Besides self-rationalization, the other two paradigms struggle to improve task performance due to some intrinsic issues. Methods under *input augmentation* paradigm use FTRs as additional inputs (Rajani et al., 2019; Hase et al., 2020; Kumar and Talukdar, 2020; Wiegreffe et al., 2021). They need to resolve the input distribution shift issue, which occurs when incorporating FTRs into inputs during training but not during inference, and thus struggle to improve task performance. Some other works explored the *pipeline rationalization* paradigm, where a finetuned rationalizing LM first generates the FTR and then a finetuned reasoning LM predicts the task output given the generated

FTR (Rajani et al., 2019; Kumar and Talukdar, 2020; Hase et al., 2020; Wiegreffe et al., 2021). However, the generated FTR could be poor, omitting critical information from the task input or introducing irrelevant and even incorrect information, which can hurt task performance (Huang et al., 2022; Magister et al., 2022; Li et al., 2022). Besides, the generated FTR forms a non-differentiable path, which complicates end-to-end training.

Knowledge Distillation Knowledge distillation has been widely used to transfer knowledge from a larger teacher to a smaller student model (Hinton et al., 2015; Sanh et al., 2019; Jiao et al., 2020; Mirzadeh et al., 2020, etc). Instead of aiming for this typical goal, KNIFE distills the FTR knowledge through the hidden states of a teacher model to a student model, which has no direct access to FTRs. Similar to the line of work that incorporates knowledge distillation with privileged information (Lopez-Paz et al., 2015; Vapnik et al., 2015; Fukuda et al., 2017; Wang et al., 2018), where student models benefit from privilege information, the student model in KNIFE essentially gains additional knowledge from FTRs rather than relying on the larger teacher model capacity. Snell et al. (2022) propose to internalize the in-context learning ability such that the performance gains can keep without context tokens. It does not directly distill the knowledge from FTRs and requires dedicated prompt designs. Shridhar et al. (2022); Magister et al. (2022); Ho et al. (2022) propose to distill reasoning abilities from larger language models to smaller models. They require large-scale language models with such abilities, while KNIFE can work well with small models.

3 Background

Problem Definition Given a task input \mathbf{x} and a set of class labels $Y = {\mathbf{y}_i}$, the model's goal is to predict a score $\rho(\mathbf{x}, \mathbf{y}_i)$ for each $(\mathbf{x}, \mathbf{y}_i)$ pair, so that the predicted label $\hat{\mathbf{y}} = \arg \max_{\mathbf{y}_i \in Y} \rho(\mathbf{x}, \mathbf{y}_i)$ matches the gold (*i.e.*, correct) label $\mathbf{y}^* \in Y$. We consider both multi-choice (Y varies across task instances) and closed-set (Y is fixed for all task instances) text classification.

Free-Text Rationales A *free-text rationale* (FTR) **r** for a pair $(\mathbf{x}, \mathbf{y}_i)$ is a natural language text that explains the reasoning process for predicting label \mathbf{y}_i (Camburu et al., 2018; Rajani et al., 2019). FTRs could be intuitive to humans, reference things beyond the task input, and support high flexibility in content, style, and length (Wiegreffe et al., 2021; Chan et al., 2022). Recent works have explored generating FTRs to explain LM behavior (Camburu et al., 2018; Narang et al., 2020; Wei et al., 2022b) and utilizing FTRs to improve LMs (Sun et al., 2022; Wang et al., 2022; Li et al., 2022). We assume each training instance **x** is accompanied by an annotated FTR **r** for \mathbf{y}^* , while impossible is access to FTRs for inference instances as FTR explains the reasoning process and thus indicates the gold label. In this setting, we aim to improve \mathcal{F} 's performance by these annotated FTRs.

4 KNIFE

We propose KNIFE, an approach to extract reasoning knowledge from FTRs of training instances and inject it into an LM (Fig. 2) by knowledge distillation (KD). First, KNIFE finetunes a teacher LM to predict the task output, taking as input the concatenation of task input and the FTR. Then, KNIFE finetunes a student LM given only the task input, so that its task encoder/decoder hidden states are aligned with the teacher's. As the teacher and student have different structures of encoder hidden states, the teacher LM has a *bottleneck* design, where the encoder hidden states upon the FTR tokens are masked out in the cross-attention. We are going to elaborate on the method design.

4.1 LM Designs

KNIFE consists of a student LM and a teacher LM. They share the same encoder-decoder Transformer architecture and the basic design, with differences in the input and cross-attention mechanism. We are going to first present the basic design, followed by the student and teacher LM designs respectively.

4.1.1 Basic Design

We use the encoder-decoder Transformer (Vaswani et al., 2017) architecture for both teacher and student LMs (Raffel et al., 2020; Narang et al., 2020). Building upon §3, we feed the input to the LM's encoder and separately feed each label y_i to the decoder. For each label y_i , we get the conditional

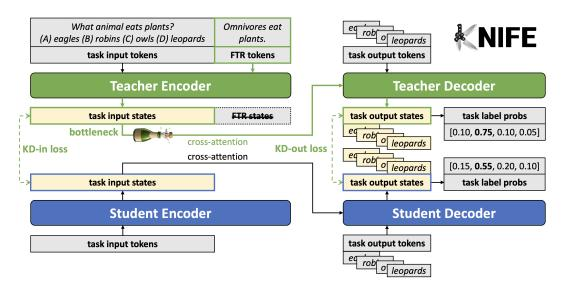


Figure 2: **KNIFE Framework.** KNIFE distills reasoning knowledge from an FTR-augmented teacher LM (given task input and FTR) to a student LM (given task input) that is used for inference. The teacher has a *bottleneck*, which masks out all FTR states during cross-attention. As a result, the teacher's decoder must use only its task input (hidden) states to compute its task output (hidden) states, thus routing FTR knowledge to the task input/output states. Finally, FTR knowledge is distilled to the student by training the student so its task input/output states to align with the teacher's.

probabilities of all its tokens and then take the average log probability as its score $\rho(\mathbf{x}, \mathbf{y}_i)$. This practice is also adopted by Shwartz et al. (2020) and Wang et al. (2022).

Formally speaking, each label is denoted as n_{y_i} -token sequence $\mathbf{y}_i = [y_i^{(1)}, y_i^{(2)}, \dots, y_i^{(n_{y_i})}] \in Y$. By separately teacher-forcing each \mathbf{y}_i to the decoder, we get a conditional probability $P(y_i^{(j)} | y_i^{(1)}, \dots, y_i^{(j-1)}, \mathbf{x})$ for each token $y_i^{(j)}$ in \mathbf{y}_i . We compute $\rho_i = \rho(\mathbf{x}, \mathbf{y}_i)$ as the score for \mathbf{y}_i , by aggregating these token probabilities as:

$$\rho_i = \frac{1}{n_{y_i}} \sum_{j=1}^{n_{y_i}} \log P(y_i^{(j)} | y_i^{(1)}, \dots, y_i^{(j-1)}, \mathbf{x}).$$

The predicted probability is calculated by the softmax function, *i.e.*, $P(\mathbf{y}_i | \mathbf{x}) = e^{\rho_i} / \sum_{i=1}^{|Y|} e^{\rho_i}$.

4.1.2 Student LM Design

The input to the student is always the raw task input, and the student is used for inference. Instead of training the student LM by the cross-entropy loss, we train it to align its encoder/decoder hidden states with those of the teacher LM (§4.2), which is trained before the training of the student. We only consider the hidden states at the top layer in this work. As the token prediction logits are calculated by the LM head taking decoder hidden states as input, we adopt the teacher's LM head for the student.

4.1.3 Teacher LM Design

Main Design We aim to first obtain a teacher LM that does reasoning following the FTRs so that its reasoning is guided by reasoning knowledge. To achieve this, we feed the FTRs to the teacher LM. When training the teacher on training instances by task loss $\mathcal{L}_{task} = -\log P(\mathbf{y}^* | \mathbf{x})$, we take as its input the concatenation of the task input and the corresponding FTR. Intuitively, feeding the FTR along with the task input to the teacher LM forces the teacher to reason in a way following the FTR.

Even though the teacher LM's reasoning on training instances is guided by FTRs and thus the reasoning knowledge, we are unable to use it for inference as unavailable are the FTRs of inference instances. However, considering the calculation of its hidden states on a training instance is guided by the corresponding FTR, the hidden states store the FTR knowledge. Following the intuition that a set of FTRs collectively conveys reasoning knowledge, the set of hidden states also collectively conveys reasoning knowledge. Inspired by the works on knowledge distillation (Hinton et al., 2015;

Sanh et al., 2019; Jiao et al., 2020, etc), the hidden states of the teacher are also soft labels, on which the student could be trained. By aligning the student's hidden states on training instances with those of the teacher, the knowledge across all FTRs or hidden states is synthesized into the reasoning knowledge conveyed collectively by them, which is finally distilled into the student LM.

FTR Bottleneck In the Transformer architecture, there is a one-to-one correspondence between each token fed to the encoder/decoder and each encoder/decoder hidden state. Each token corresponds to the state upon it. For a specific training instance, the token sequence fed to the student's decoder is identical to that fed to the teacher's decoder. Thus, the student and the teacher share the same structure of the decoder hidden states. We train the student to align each decoder hidden state with the teacher's one upon the same token.

However, the token sequence fed to the student' encoder (the raw task input) is a proper prefix of that fed to the teacher's encoder (the task input concatenated with the FTR). We call the hidden states upon the task input tokens *task input states* and call those upon the FTR tokens *FTR states*. The student and the teacher share the same structure of the task input states but the student doesn't have FTR states as the teacher does. If we just directly ignored the teacher's FTR states in KD, the information stored in the FTR states would be lost. If we fed only raw task input to the teacher in KD, the teacher itself would not work due to the input distribution shift because the FTR is always appended to the input during the training of the teacher.

To address this, the teacher LM has a *bottleneck* design in the cross-attention connecting its decoder to the encoder. Here, the teacher's FTR states are masked out in cross-attention so that the decoder only has access to the task input states. In this way, the training of the teacher funnels the FTR knowledge stored in the FTR token sequence to the task input states by self-attention in the encoder.

As cross-attention is the only path introducing information from the encoder to the decoder, the teacher's FTR states are completely useless now owing to the bottleneck design. Therefore, we can ignore the teacher's FTR states in knowledge distillation as if there had only existed task input states.

4.2 Knowledge Distillation

As both encoder hidden states (task input states) and decoder hidden states store the reasoning knowledge, KD is done by training the student LM so that its encoder and/or decoder hidden states are aligned with the teacher's. We now formally define the learning objectives. Supposing **x** is n_x -token sequence, the teacher's and student's task input states are denoted as $[\mathbf{e}_{Tx}^{(1)}, \mathbf{e}_{Tx}^{(2)}, \dots, \mathbf{e}_{Tx}^{(n_x)}]$ and $[\mathbf{e}_{Sx}^{(1)}, \mathbf{e}_{Sx}^{(2)}, \dots, \mathbf{e}_{Sx}^{(n_x)}]$ respectively. Let dist denote the mean squared error (MSE), a distance function. Let $\mathcal{L}_{\text{KD-In}}$ denote KNIFE's encoder hidden states based KD loss, which pushes the student's task input states ($\mathbf{e}_{Sx}^{(j)}$) to be closer to the teacher's ($\mathbf{e}_{Tx}^{(j)}$):

$$\mathcal{L}_{\text{KD-In}} = \frac{1}{n_x} \sum_{j=1}^{n_x} \text{dist}(\mathbf{e}_{\text{S}x}^{(j)}, \mathbf{e}_{\text{T}x}^{(j)})$$

Similarly, for each label \mathbf{y}_i (fed to the decoder separately), the teacher's and student's decoder hidden states are denoted as $[\mathbf{d}_{Ty_i}^{(1)}, \mathbf{d}_{Ty_i}^{(2)}, \dots, \mathbf{d}_{Ty_i}^{(n_{y_i})}]$ and $[\mathbf{d}_{Sy_i}^{(1)}, \mathbf{d}_{Sy_i}^{(2)}, \dots, \mathbf{d}_{Sy_i}^{(n_{y_i})}]$ respectively. Let $\mathcal{L}_{\text{KD-Out}}$ denote KNIFE's decoder hidden states (task output states) based KD loss, which pushes the student's decoder hidden states ($\mathbf{d}_{Sy_i}^{(j)}$) to be closer to the teacher's ($\mathbf{d}_{Ty_i}^{(j)}$):

$$\mathcal{L}_{\text{KD-Out}} = \frac{1}{\sum_{y_i \in Y} n_{y_i}} \sum_{y_i \in Y} \sum_{j=1}^{n_{y_i}} \text{dist}(\mathbf{d}_{\text{S}y_i}^{(j)}, \mathbf{d}_{\text{T}y_i}^{(j)})$$

Finally, let \mathcal{L} denote the total loss defined as $\mathcal{L} = \lambda_{\text{KD-In}} \mathcal{L}_{\text{KD-In}} + \lambda_{\text{KD-Out}} \mathcal{L}_{\text{KD-Out}}$, with loss weights $\lambda_{\text{KD-In}} \in \{0, 1\}$ and $\lambda_{\text{KD-Out}} \in \{0, 1\}$.

5 Experiments

This section presents experiments.² First, in both fully-supervised and low-resource settings, KNIFE outperforms various baselines, using either human-annotated FTRs or model-generated FTRs (§5.4). Second, we validate our KNIFE design choices via extensive ablation studies (§5.5). Third, we analyze KNIFE's failure modes and identify FTR quality as critical to KNIFE performance (§5.6).

5.1 Datasets

We consider both multi-choice and closed-set text classification. We focus on two question-answering (QA) datasets: OpenBookQA (OBQA) and StrategyQA.³ OBQA (Mihaylov et al., 2018) is a 4-choice QA dataset that simulates science exams. StrategyQA (Geva et al., 2021) is a boolean QA dataset that requires multi-hop reasoning.

5.2 KNIFE Details

KNIFE Variants We consider three KNIFE variants, each with a different combination of weights $\lambda_{\text{KD-In}}$ and $\lambda_{\text{KD-Out}}$ (§4.2). **KNIFE (In)** trains the student LM with $\mathcal{L}_{\text{KD-In}} = 1$ and $\mathcal{L}_{\text{KD-Out}} = 0$. **KNIFE (Out)** trains the student LM with $\mathcal{L}_{\text{KD-Out}} = 1$ and $\mathcal{L}_{\text{KD-In}} = 0$. **KNIFE (In+Out)** trains the student LM with $\mathcal{L}_{\text{KD-In}} = 1$. By default, we use KNIFE (In+Out).

Implementation Details Following prior works (Narang et al., 2020; Sun et al., 2022; Wiegreffe et al., 2021), we use T5-Base and T5-Large (Raffel et al., 2020) as the backbone model for KNIFE and all baselines. For KD-based methods, **T5-Base** \rightarrow **T5-Base** means teacher and student use T5-Base, **T5-Large** \rightarrow **T5-Large** means teacher and student use T5-Large, and **T5-Large** \rightarrow **T5-Base** means T5-Large teacher and T5-Base student.⁴ For non-KD methods used for comparison with the three ones, they use T5-Base, T5-Large, and T5-Base, respectively. In our implementation of KNIFE, if the student and teacher have the backbone model (*i.e.*, both T5-Base or both T5-Large), the student's parameters are initialized as the teacher's. §A.1 lists the hyperparameters.

5.3 Baselines

We consider a wide range of baselines, spanning various existing paradigms.

Standard Finetuning does not involve FTRs or KD. Without any use of FTRs, **FT** ($I \rightarrow O$) finetunes a T5 on the task dataset by the cross-entropy loss.

Finetuned Self-Rationalization inserts an FTR to the LM's target output during training. **FT** ($\mathbf{I} \rightarrow \mathbf{OR}$) finetunes a T5 to generate the task output followed by the FTR. **FT** ($\mathbf{I} \rightarrow \mathbf{RO}$) finetunes a T5 to generate the FTR followed by the task output. They both take as input the raw task input.⁵

Input Augmentation appends an FTR to the LM's input during training. **FT** (**IR** \rightarrow **O**) finetunes a T5 to predict the output taking as input the task input concatenated with the corresponding FTR. This is equivalent to training KNIFE's teacher LM without the bottleneck design. As the inference instances do not have FTRs, the input during inference is just the raw task input. The global patterns that FTR is appended to the training input are absent during inference, which causes the issue of input distribution shift. **FT Dropout** (**IR** \rightarrow **O**) randomly drops out the appended FTR during training, in order to mitigate input distribution shift by also training the model to deal with the raw task input.

²We report the mean and standard deviation (std) accuracy over three random seeds for all results, using the format mean \pm std. For each table, we use horizontal lines to partition the table into various sub-tables. Each sub-table contains results for methods that have comparable settings (*e.g.*, architecture). That is, Result1 should only be compared to Result2 if there is no horizontal line separating them in the table. In each sub-table, we highlight the best-performing method in red and the second-best performing method in blue.

³Since StrategyQA does not provide public test set labels, we use the data split from Wang et al. (2022).

⁴For T5-Large \rightarrow T5-Base, the teacher and student have different representation spaces of hidden states. Thus, in KD we jointly train two linear projection layers to transform the student LM's encoder and decoder hidden states to be in the same representation space as the teacher LM's.

⁵As labels other than the gold label don't have FTRs, FT (I \rightarrow OR) and FT (I \rightarrow RO) cannot use the basic design in §4.1. Instead, we train the LM by teacher-forcing the target output to the decoder. During inference, we use greedy decoding to generate the prediction.

Prompted Self-Rationalization uses chain-of-thought (CoT) prompting (Wei et al., 2022b). **CoT** ($I \rightarrow RO$) prompts GPT-NeoX and GPT-3 (text-davinci-003) to generate the FTR followed by the task output by CoT prompting.⁶

Pipeline Rationalization finetunes two LMs as a pipeline. For **FT** ($\mathbf{I} \rightarrow \mathbf{R} \rightarrow \mathbf{O}$), the first T5 is finetuned to generate the FTR given the task input, while the second T5 is finetuned to generate the task output given the first T5's generated FTR.⁷

FT Teacher Init. finetunes a T5 as FT ($I \rightarrow O$) does, with initializing the LM with the KNIFE teacher's parameters. Intuitively, the teacher's parameters store reasoning knowledge, so it is natural to view parameter initialization as a way of transferring such knowledge.

5.4 Main Results

Table 1 presents our main results. Here, LMs are finetuned on the entire training set. Methods requiring FTRs use the human-annotated FTRs (called gold FTRs in the following paragraphs) provided by the public datasets. We observe that KNIFE (In+Out) consistently outperforms all baselines, suggesting KNIFE effectively extracts reasoning knowledge from FTRs of training instances and utilizes such knowledge for performance improvement. Besides, KNIFE is the only FTRrequiring method that consistently outperforms FT ($I \rightarrow O$), which shows the difficulty of improving small models' task performance by FTRs.

Architecture	Method	Accuracy (†)	
		OBQA	StrategyQA
	FT (I→O)	57.93 (±1.15)	59.05 (±0.23)
	FT (I→OR)	53.93 (±1.33)	51.84 (±1.45)
	FT (I→RO)	55.53 (±0.46)	58.65 (±1.53)
T5-Base→T5-Base	$FT(I \rightarrow R \rightarrow O)$	56.65	57.11
	$FT(IR \rightarrow O)$	53.73 (±2.31)	49.97 (±2.92)
	FT Dropout (IR→O)	58.27 (±1.33)	55.85 (±2.09)
	FT Teacher Init.	58.33 (±0.90)	57.25 (±2.22)
	KNIFE (In+Out)	61.53 (±0.76)	60.45 (±0.31)
	FT (I→O)	65.60 (±0.40)	57.58 (±0.70)
	FT (I→OR)	61.93 (±1.97)	57.58 (±0.12)
T5-Large→T5-Large	FT (I→RO)	61.87 (±2.12)	63.66 (±1.14)
15-Laige→15-Laige	$FT(IR \rightarrow O)$	61.27 (±2.16)	53.24 (±2.54)
	FT Dropout (IR→O)	65.73 (±1.36)	59.25 (±4.59)
	FT Teacher Init.	65.67 (±2.25)	61.72 (±2.36)
	KNIFE (In+Out)	68.73 (±1.36)	63.79 (±0.64)
T5 Large XT5 Base	Best T5-Base→T5-Base	58.33 (±0.90)	58.65 (±1.53)
T5-Large→T5-Base	KNIFE (In+Out)	60.93 (±0.12)	61.12 (±2.03)
GPT-NeoX	CoT (I→RO)	33.80	55.31
GPT-3 (text-davinci-003)	CoT (I→RO)	86.40	66.53

Table 1: KNIFE Main Results

We observe that FT (I \rightarrow OR) and FT (I \rightarrow RO) often bring performance drop compared to FT (I \rightarrow O), which is consistent with observations from prior works (Hase and Bansal, 2021; Zhang et al., 2023). Our explanation is that task and FTR generation objectives could conflict with each other, meaning that jointly optimizing them may hurt task performance. Besides, the generated FTRs could contain hallucinated information misleading the answer prediction (Zhang et al., 2023).

FT (IR \rightarrow O) is significantly worse than FT (I \rightarrow O), which is expected due to the input distribution shift issue (§5.3). FT Dropout (IR \rightarrow O) mitigates the issue to some extent but still fails to bring consistent improvement. The results also support the argument that we cannot directly use KNIFE's teacher LM during inference (§4.1), which is basically FT (IR \rightarrow O) with bottleneck design.

FT ($I \rightarrow R \rightarrow O$) is also worse than FT ($I \rightarrow O$). It is because the generated FTR could be poor, omitting critical information from the task input or introducing irrelevant and even incorrect information, which can hurt task performance (Huang et al., 2022; Magister et al., 2022; Li et al., 2022).

FT Teacher Init. outperforms FT ($I \rightarrow O$) in most cases, but its improvement is much smaller than that of KNIFE (In+Out). Thus, parameter initialization is a potential way to transfer reasoning knowledge from the teacher to the student, but it is much less effective than knowledge distillation.

Also, we report CoT (I \rightarrow RO) results for GPT-NeoX (20B) (Black et al., 2022) and GPT-3 (textdavinci-003, 175B) (Brown et al., 2020). Since GPT-NeoX and GPT-3 are much larger than T5-Base (220M) and T5-Large (770M), it is unfair to expect other methods to perform as well as CoT (I \rightarrow RO). Even so, we find that KNIFE (In+Out) greatly outperforms GPT-NeoX on all settings, while KNIFE (In+Out) with T5-Large achieves similar performance to GPT-3 on StrategyQA.

⁶All CoT (I \rightarrow RO) results were obtained from Wang et al. (2022), except GPT-3 on OBQA, which was obtained from Huang et al. (2022).

⁷Since this method is known to not perform well (Wiegreffe et al., 2021; Wang et al., 2022), we only consider FT ($I \rightarrow R \rightarrow O$) in a limited set of settings. In these settings, we present the results reported in Wang et al. (2022). Note that only the mean performance is available.

In Table 4, we repeat these experiments for GPT-NeoX generated FTRs (Wang et al., 2022) and find that KNIFE (In+Out) still consistently outperforms all baselines. It shows KNIFE's robustness to different sources of FTRs. Interestingly, KNIFE with GPT-NeoX FTRs still considerably outperforms CoT (I \rightarrow RO) with GPT-NeoX, despite KNIFE using much smaller LMs.

In Table 5, we consider a low-resource setting where available is only 10% of the training data, using T5-Base \rightarrow T5-Base on OBQA. We find KNIFE beats all baselines, showing that KNIFE effectively extracts and injects reasoning knowledge also in the low-resource setting.

5.5 Ablation Studies

To justify design choices of KNIFE and understand why it works, we present ablation studies, analyzing the impacts of KD objective, FTR usage, FTR perturbation, teacher bottleneck, and student task loss.

KD Objectives Table 2 compares the performance of KNIFE (In), KNIFE (Out), and KNIFE (In+Out). For both gold (human-annotated) and GPT-NeoX (model-generated) FTRs, we find that KNIFE (In+Out) generally achieves the highest performance with a few exceptions.

Architecture	Method	Accur	Accuracy (†)	
		OBQA	StrategyQA	
	KNIFE (In) + Gold	60.00 (±0.40)	61.39 (±1.90)	
	KNIFE (Out) + Gold	62.27 (±1.01)	59.05 (±1.22)	
T5-Base→T5-Base	KNIFE (In+Out) + Gold	61.53 (±0.76)	60.45 (±0.31)	
	KNIFE (In) + GPT-NeoX	61.07 (±0.12)	61.92 (±1.74)	
	KNIFE (Out) + GPT-NeoX	61.60 (±0.53)	60.72 (±0.20)	
	KNIFE (In+Out) + GPT-NeoX	61.53 (±0.76)	61.92 (±1.04)	
	KNIFE (In) + Gold	66.20 (±0.53)	62.66 (±3.38)	
	KNIFE (Out) + Gold	68.07 (±1.50)	64.40 (±1.22)	
T5-Large→T5-Large	KNIFE (In+Out) + Gold	68.73 (±1.36)	63.79 (±0.64)	
10 Daige / 10 Daige	KNIFE (In) + GPT-NeoX	67.20 (±0.40)	62.32 (±1.84)	
	KNIFE (Out) + GPT-NeoX	68.53 (±1.89)	62.26 (±0.64)	
	KNIFE (In+Out) + GPT-NeoX	68.73 (±1.55)	63.99 (±0.81)	
	KNIFE (In) + Gold	31.13 (±2.87)	53.77 (±0.46)	
	KNIFE (Out) + Gold	55.60 (±2.42)	61.12 (±0.53)	
T5-Large→T5-Base	KNIFE (In+Out) + Gold	60.93 (±0.12)	61.12 (±2.03)	
15 Eurge - 15-Dase	KNIFE (In) + GPT-NeoX	30.07 (±2.97)	53.91 (±0.69)	
	KNIFE (Out) + GPT-NeoX	55.60 (±2.03)	60.59 (±0.61)	
	KNIFE (In+Out) + GPT-NeoX	60.47 (±0.81)	62.39 (±0.42)	

Table 2: KNIFE Variants

This suggests useful FTR knowledge can be distilled via both encode and decoder hidden states, so it is recommended to use both by default. Furthermore, KNIFE (In) and KNIFE (Out) are also able to outperform all baselines in almost all cases.

KNIFE (In) performs much worse for T5-Large \rightarrow T5-Base than the two others and many baselines. Since KNIFE (In) only performs KD via the encoder hidden states, the student's decoder is not trained. Here, the student cannot be initialized with the teacher's parameters as their backbone models are different, leaving the student's decoder with T5-Base's pretrained parameters. Thus, in such cases, KNIFE (In) is problematic and necessary is KD via the decoder hidden states.

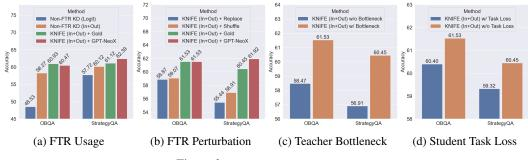


Figure 3: KNIFE Ablation Studies

FTR Usage KD has been widely used to transfer knowledge from a larger teacher to a smaller student (Hinton et al., 2015; Sanh et al., 2019, etc), so the larger teacher's capacity could be one source of performance gain for T5-Large \rightarrow T5-Base. To verify FTR usage's importance for the performance gain, we compare KNIFE to non-FTR KD methods, where the teacher is FT (I \rightarrow O). **Non-FTR KD** (Logit) trains the student to align its logit distribution with the teacher's. **Non-FTR KD** (In+Out) trains the student to align its encoder and decoder hidden states with the teacher's. In Fig. 3a, both KNIFE (In+Out) + Gold and KNIFE (In+Out) + GPT-NeoX outperform the non-FTR KD baselines, showing that KNIFE actually benefits from FTRs and thus the reasoning knowledge. Plus, Non-FTR KD (Logit) performs much worse than Non-FTR KD (In+Out), which validates KNIFE's use of representation-based KD.

FTR Perturbation To prove the performance gain of KNIFE is not from any unexpected noise, *e.g.*, more computation of the teacher LM due to longer input, we perturb the FTRs and observe how it influences the performance of KNIFE. **Replace** replaces each FTR token with a random token from the token vocabulary. **Shuffle** shuffles FTRs across all training instances in the dataset. In Fig. 3b, KNIFE (In+Out)'s performance with Replace and Shuffle is much lower than with Gold and GPT-NeoX, which shows the performance gain actually comes from the FTR knowledge.

Teacher Bottleneck We empirically validate the bottleneck's necessity for KD via encoder hidden states by training a teacher without the bottleneck. In Fig. 3c and Table 8, we show that removing bottleneck brings significant performance drop to KNIFE (In+Out) and KNIFE (In), but it is not as critical for KNIFE (Out). It is expected as the bottleneck of KNIFE's teacher is designed to address the issue that the student and teacher have different structures of encoder hidden states, and KD via only decoder hidden states doesn't meet the issue.

Student Task Loss By default, KNIFE trains the student with only KD losses. We justify it by comparing it to KNIFE variants where the task loss is also involved in the total loss. Specifically, KNIFE with task loss trains the student by the loss $\mathcal{L} = \lambda_{\text{KD-In}} \mathcal{L}_{\text{KD-In}} + \lambda_{\text{KD-Out}} \mathcal{L}_{\text{KD-Out}} + \mathcal{L}_{\text{task}}$. In Fig. 3d and Table 9, we see omitting the task loss consistently yields higher performance. Intuitively, KD loss is guided by the supervision signal of reasoning knowledge, while task loss is guided by the supervision signal of reasoning knowledge, while task loss is guided by the supervision signal of task labels, which could be sub-optimal for learning reasoning knowledge. Thus, the KD and task losses could conflict during optimization, which hurts the performance.

5.6 Failure Analysis

Although KNIFE performs well on OBQA and StrategyQA, it yields negative results on other QA datasets like ECQA (Aggarwal et al., 2021) and QuaRTz (Tafjord et al., 2019). Using T5-Base \rightarrow T5-Base, we compare the performance of KNIFE and the main baselines considered in the main results. In Table 3, we see that KNIFE generally outperforms all FTR-based baselines, sometimes by a very large margin. Still, none of the FTR-based methods (including all KNIFE variants) are able to significantly outperform FT (I \rightarrow O).

Since KNIFE distills FTR knowledge to the student LM, the student's performance is expected to depend on the amount and quality of reasoning knowledge stored in the FTRs. Thus, to investigate these negative results, we conduct a case study to qualitatively analyze the gold FTRs in OBQA, StrategyQA, ECQA, and QuaRTz. Overall, we find that FTRs in OBQA and Strate-

Architecture	Method	Accuracy (↑)	
		ECQA	QuaRTz
	FT (I→O)	62.02 (±0.48)	68.20 (±0.52)
T5-Base→T5-Base	FT (I→OR)	56.09 (±0.47)	57.19 (±0.58)
	FT (I→RO)	54.60 (±0.66)	56.76 (±2.74)
	$FT(IR \rightarrow O)$	41.02 (±1.57)	66.41 (±0.90)
	KNIFE (In)	55.12 (±2.19)	68.45 (±0.83)
	KNIFE (Out)	57.26 (±2.68)	68.45 (±0.52)
	KNIFE (In+Out)	56.12 (±1.91)	68.41 (±0.99)

Table 3: Failure Analysis

gyQA are much more informative than those in ECQA and QuaRTz. For OBQA and StrategyQA, we find that their gold FTRs tend to have the following properties. First, they describe a logically sufficient reasoning process for getting from the question (input) to the answer (output). Second, they provide general and self-contained knowledge that goes beyond the information given in the question and answer. Meanwhile, FTRs from ECQA and QuaRTz tend to exhibit opposite properties. They usually simply rephrase the question and answer. To illustrate our case study, we give some examples in §A.4. To further illustrate how common is simple rephrasing among bad FTRs, we conduct an experiment to quantitatively show it in §A.5.

Consequently, KNIFE's failure on ECQA and QuaRTz is owing to the uninformative nature of their human-annotated FTRs. Given that, we hope future work could annotate datasets with FTRs informative enough, which would collectively convey useful and sufficient reasoning knowledge and thus contribute to performance improvement.

References

Shourya Aggarwal, Divyanshu Mandowara, Vishwajeet Agrawal, Dinesh Khandelwal, Parag Singla, and Dinesh Garg. 2021. Explanations for commonsenseqa: New dataset and models. In *ACL*.

- Sid Black, Stella Biderman, Eric Hallahan, Quentin Anthony, Leo Gao, Laurence Golding, Horace He, Connor Leahy, Kyle McDonell, Jason Phang, et al. 2022. Gpt-neox-20b: An open-source autoregressive language model. *arXiv preprint arXiv:2204.06745*.
- Faeze Brahman, Vered Shwartz, Rachel Rudinger, and Yejin Choi. 2021. Learning to rationalize for nonmonotonic reasoning with distant supervision. In *Proceedings of the AAAI Conference on Artificial Intelligence*, volume 35, pages 12592–12601.
- Tom Brown, Benjamin Mann, Nick Ryder, Melanie Subbiah, Jared D Kaplan, Prafulla Dhariwal, Arvind Neelakantan, Pranav Shyam, Girish Sastry, Amanda Askell, et al. 2020. Language models are few-shot learners. *Advances in neural information processing systems*, 33:1877–1901.
- Oana-Maria Camburu, Tim Rocktäschel, Thomas Lukasiewicz, and Phil Blunsom. 2018. e-snli: Natural language inference with natural language explanations. *Advances in Neural Information Processing Systems*, 31.
- Aaron Chan, Shaoliang Nie, Liang Tan, Xiaochang Peng, Hamed Firooz, Maziar Sanjabi, and Xiang Ren. 2022. Frame: Evaluating rationale-label consistency metrics for free-text rationales. arXiv preprint arXiv:2207.00779.
- Hanjie Chen, Faeze Brahman, Xiang Ren, Yangfeng Ji, Yejin Choi, and Swabha Swayamdipta. 2022. REV: information-theoretic evaluation of free-text rationales. *arXiv preprint arXiv:2210.04982*.
- Takashi Fukuda, Masayuki Suzuki, Gakuto Kurata, Samuel Thomas, Jia Cui, and Bhuvana Ramabhadran. 2017. Efficient knowledge distillation from an ensemble of teachers. In *Interspeech*, pages 3697–3701.
- Mor Geva, Daniel Khashabi, Elad Segal, Tushar Khot, Dan Roth, and Jonathan Berant. 2021. Did aristotle use a laptop? a question answering benchmark with implicit reasoning strategies. *Transactions of the Association for Computational Linguistics*, 9:346–361.
- Peter Hase and Mohit Bansal. 2021. When can models learn from explanations? a formal framework for understanding the roles of explanation data. *arXiv preprint arXiv:2102.02201*.
- Peter Hase, Shiyue Zhang, Harry Xie, and Mohit Bansal. 2020. Leakage-adjusted simulatability: Can models generate non-trivial explanations of their behavior in natural language? In *Findings of the Association for Computational Linguistics: EMNLP 2020*, pages 4351–4367.
- Geoffrey Hinton, Oriol Vinyals, and Jeff Dean. 2015. Distilling the knowledge in a neural network. *arXiv preprint arXiv:1503.02531*.
- Namgyu Ho, Laura Schmid, and Se-Young Yun. 2022. Large language models are reasoning teachers. *arXiv preprint arXiv:2212.10071*.
- Jiaxin Huang, Shixiang Shane Gu, Le Hou, Yuexin Wu, Xuezhi Wang, Hongkun Yu, and Jiawei Han. 2022. Large language models can self-improve. *arXiv preprint arXiv:2210.11610*.
- Xiaoqi Jiao, Yichun Yin, Lifeng Shang, Xin Jiang, Xiao Chen, Linlin Li, Fang Wang, and Qun Liu. 2020. Tinybert: Distilling bert for natural language understanding. In *Findings of the Association for Computational Linguistics: EMNLP 2020*, pages 4163–4174.
- Brihi Joshi, Aaron Chan, Ziyi Liu, Shaoliang Nie, Maziar Sanjabi, Hamed Firooz, and Xiang Ren. 2022. Er-test: Evaluating explanation regularization methods for language models. *arXiv preprint arXiv:2205.12542*.
- Sawan Kumar and Partha Talukdar. 2020. Nile: Natural language inference with faithful natural language explanations. In *Proceedings of the 58th Annual Meeting of the Association for Computational Linguistics*, pages 8730–8742.
- Andrew Lampinen, Ishita Dasgupta, Stephanie Chan, Kory Mathewson, Mh Tessler, Antonia Creswell, James McClelland, Jane Wang, and Felix Hill. 2022. Can language models learn from explanations in context? In *Findings of the Association for Computational Linguistics: EMNLP 2022*, pages 537–563.

- Shiyang Li, Jianshu Chen, Yelong Shen, Zhiyu Chen, Xinlu Zhang, Zekun Li, Hong Wang, Jing Qian, Baolin Peng, Yi Mao, et al. 2022. Explanations from large language models make small reasoners better. arXiv preprint arXiv:2210.06726.
- Hui Liu, Qingyu Yin, and William Yang Wang. 2018. Towards explainable nlp: A generative explanation framework for text classification. *arXiv preprint arXiv:1811.00196*.
- David Lopez-Paz, Léon Bottou, Bernhard Schölkopf, and Vladimir Vapnik. 2015. Unifying distillation and privileged information. *arXiv preprint arXiv:1511.03643*.
- Lucie Charlotte Magister, Jonathan Mallinson, Jakub Adamek, Eric Malmi, and Aliaksei Severyn. 2022. Teaching small language models to reason. *arXiv preprint arXiv:2212.08410*.
- Bodhisattwa Prasad Majumder, Oana Camburu, Thomas Lukasiewicz, and Julian Mcauley. 2022. Knowledge-grounded self-rationalization via extractive and natural language explanations. In *International Conference on Machine Learning*, pages 14786–14801. PMLR.
- Ana Marasović, Iz Beltagy, Doug Downey, and Matthew E Peters. 2022. Few-shot self-rationalization with natural language prompts. *NAACL*.
- Todor Mihaylov, Peter Clark, Tushar Khot, and Ashish Sabharwal. 2018. Can a suit of armor conduct electricity? a new dataset for open book question answering. *arXiv preprint arXiv:1809.02789*.
- Seyed Iman Mirzadeh, Mehrdad Farajtabar, Ang Li, Nir Levine, Akihiro Matsukawa, and Hassan Ghasemzadeh. 2020. Improved knowledge distillation via teacher assistant. In *Proceedings of the AAAI conference on artificial intelligence*, volume 34, pages 5191–5198.
- Sharan Narang, Colin Raffel, Katherine Lee, Adam Roberts, Noah Fiedel, and Karishma Malkan. 2020. Wt5?! training text-to-text models to explain their predictions. arXiv preprint arXiv:2004.14546.
- Colin Raffel, Noam Shazeer, Adam Roberts, Katherine Lee, Sharan Narang, Michael Matena, Yanqi Zhou, Wei Li, Peter J Liu, et al. 2020. Exploring the limits of transfer learning with a unified text-to-text transformer. J. Mach. Learn. Res., 21(140):1–67.
- Nazneen Fatema Rajani, Bryan McCann, Caiming Xiong, and Richard Socher. 2019. Explain yourself! leveraging language models for commonsense reasoning. In *Proceedings of the 57th Annual Meeting of the Association for Computational Linguistics*, pages 4932–4942.
- Andrew Slavin Ross, Michael C Hughes, and Finale Doshi-Velez. 2017. Right for the right reasons: training differentiable models by constraining their explanations. In *Proceedings of the 26th International Joint Conference on Artificial Intelligence*, pages 2662–2670.
- Victor Sanh, Lysandre Debut, Julien Chaumond, and Thomas Wolf. 2019. Distilbert, a distilled version of bert: smaller, faster, cheaper and lighter. *arXiv preprint arXiv:1910.01108*.
- Kumar Shridhar, Alessandro Stolfo, and Mrinmaya Sachan. 2022. Distilling multi-step reasoning capabilities of large language models into smaller models via semantic decompositions. *arXiv* preprint arXiv:2212.00193.
- Vered Shwartz, Peter West, Ronan Le Bras, Chandra Bhagavatula, and Yejin Choi. 2020. Unsupervised commonsense question answering with self-talk. *arXiv preprint arXiv:2004.05483*.
- Charlie Snell, Dan Klein, and Ruiqi Zhong. 2022. Learning by distilling context. *arXiv preprint arXiv:2209.15189.*
- Jiao Sun, Swabha Swayamdipta, Jonathan May, and Xuezhe Ma. 2022. Investigating the benefits of free-form rationales. *arXiv preprint arXiv:2206.11083*.
- Oyvind Tafjord, Matt Gardner, Kevin Lin, and Peter Clark. 2019. Quartz: An open-domain dataset of qualitative relationship questions. In *EMNLP*.

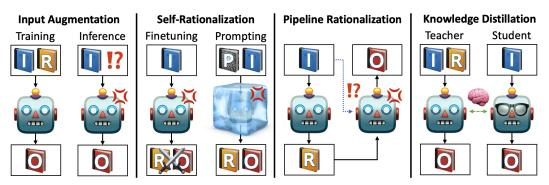


Figure 4: Explanation Tuning Paradigms

- Vladimir Vapnik, Rauf Izmailov, et al. 2015. Learning using privileged information: similarity control and knowledge transfer. *J. Mach. Learn. Res.*, 16(1):2023–2049.
- Ashish Vaswani, Noam Shazeer, Niki Parmar, Jakob Uszkoreit, Llion Jones, Aidan N Gomez, Łukasz Kaiser, and Illia Polosukhin. 2017. Attention is all you need. *Advances in neural information processing systems*, 30.
- Peifeng Wang, Aaron Chan, Filip Ilievski, Muhao Chen, and Xiang Ren. 2022. Pinto: Faithful language reasoning using prompt-generated rationales. *arXiv preprint arXiv:2211.01562*.
- Xiaojie Wang, Rui Zhang, Yu Sun, and Jianzhong Qi. 2018. Kdgan: Knowledge distillation with generative adversarial networks. *Advances in neural information processing systems*, 31.
- Jason Wei, Yi Tay, Rishi Bommasani, Colin Raffel, Barret Zoph, Sebastian Borgeaud, Dani Yogatama, Maarten Bosma, Denny Zhou, Donald Metzler, Ed Chi, Tatsunori Hashimoto, Oriol Vinyals, Percy Liang, Jeff Dean, and William Fedus. 2022a. Emergent abilities of large language models. *arXiv* preprint arXiv:2206.07682.
- Jason Wei, Xuezhi Wang, Dale Schuurmans, Maarten Bosma, Ed Chi, Quoc Le, and Denny Zhou. 2022b. Chain of thought prompting elicits reasoning in large language models. *arXiv preprint arXiv:2201.11903*.
- Sarah Wiegreffe, Ana Marasović, and Noah A Smith. 2021. Measuring association between labels and free-text rationales. In *Proceedings of the 2021 Conference on Empirical Methods in Natural Language Processing*, pages 10266–10284.
- Eric Zelikman, Yuhuai Wu, and Noah D Goodman. 2022. Star: Bootstrapping reasoning with reasoning. *arXiv preprint arXiv:2203.14465*.
- Zhuosheng Zhang, Aston Zhang, Mu Li, Hai Zhao, George Karypis, and Alex Smola. 2023. Multimodal chain-of-thought reasoning in language models. *arXiv preprint arXiv:2302.00923*.
- Wayne Xin Zhao, Kun Zhou, Junyi Li, Tianyi Tang, Xiaolei Wang, Yupeng Hou, Yingqian Min, Beichen Zhang, Junjie Zhang, Zican Dong, et al. 2023. A survey of large language models. *arXiv* preprint arXiv:2303.18223.

A Appendix

A.1 Hyperparameters

We always take AdamW as the optimizer. We stop training when the model performance on the development set has not improved for five epochs. The maximum epoch is 10.

For OBQA with T5-Base, we train the teacher model with learning rate of 1e-4 and batch size of 64. We train the student model (by KD) with batch size of 64. For OBQA with T5-Large, we train the teacher model with learning rate of 5e-5 and batch size of 64. We train the student model with batch size of 48. For the KD training student model, we always search the learning rate in $\{1e-4, 2e-4, 3e-4, 4e-4, 5e-4\}$.

Architecture	Method	Accuracy (†)	
		OBQA	StrategyQA
	FT (I→O)	57.93 (±1.15)	59.05 (±0.23)
	FT (I→OR)	50.60 (±1.25)	53.04 (±1.36)
T5-Base→T5-Base	FT (I→RO)	49.93 (±3.20)	56.18 (±2.58)
15-Base→15-Base	FT (IR→O)	48.40 (±1.71)	49.37 (±2.52)
	FT Dropout (IR \rightarrow O)	58.53 (±1.14)	60.39 (±1.17)
	FT Teacher Init.	59.80 (±1.64)	59.25 (±0.42)
	KNIFE (In+Out)	61.53 (±0.76)	61.92 (±1.04)
	FT (I→O)	65.60 (±0.40)	57.58 (±0.70)
	FT (I→OR)	59.20 (±1.56)	59.79 (±2.20)
T5-Large→T5-Large	FT (I→RO)	59.40 (±0.72)	55.58 (±1.10)
15-Laige→15-Laige	FT (IR→O)	53.13 (±1.94)	49.70 (±3.03)
	FT Dropout (IR \rightarrow O)	66.87 (±0.31)	59.85 (±1.80)
	FT Teacher Init.	66.87 (±1.10)	59.99 (±1.01)
	KNIFE (In+Out)	68.73 (±1.55)	63.99 (±0.81)
T5-Large→T5-Base	Best T5-Base→T5-Base	59.80 (±1.64)	60.39 (±1.17)
15-Large→15-Dase	KNIFE (In+Out)	60.47 (±0.81)	62.39 (±0.42)
GPT-NeoX	CoT (I→RO)	33.80	55.31
GPT-3 (text-davinci-003)	CoT (I→RO)	86.40	66.53

Table 4:	KNIFE	Main	Results	(GPT-NeoX	FTRs)
----------	-------	------	---------	-----------	-------

Method	OBQA Acc. (†)
FT (I→O)	44.87 (±0.23)
FT (I→OR)	38.07 (±1.14)
FT (I→RO)	38.47 (±2.72)
$FT (IR \rightarrow O)$	44.80 (±2.23)
FT Dropout (IR \rightarrow O)	47.00 (±1.00)
FT Teacher Init.	44.20 (±2.95)
KNIFE (In)	47.20 (±1.40)
KNIFE (Out)	48.13 (±2.12)
KNIFE (In+Out)	47.47 (±1.96)

Table 5: KNIFE Low-Resource Learning Results

For StrategyQA, we always set the warmup rate as 0.06. For T5-Base, we train the teacher model with learning rate of 3e-4 and batch size of 16. For T5-Large, we train the teacher model with learning rate of 5e-5 and batch size of 16. For the KD training student model, the batch size is always 16, and we always search the learning rate in $\{1e-4, 2e-4, 3e-4, 4e-4, 5e-4\}$.

FT (I \rightarrow O), FT (I \rightarrow OR), FT (I \rightarrow RO), and FT (IR \rightarrow O) use the same hyperparameters as the teacher models in the same settings do, except that we always search the learning rate in {1e-5, 2e-5, 5e-5 1e-4, 2e-4, 3e-4, 4e-4, 5e-4}. FT Dropout (IR \rightarrow O) uses the same hyperparameters as FT (IR \rightarrow O) does, and we search the dropout rate in {0.1, 0.2, 0.3, 0.4, 0.5, 0.6, 0.7, 0.8, 0.9}. FT Teacher Init. uses the same hyperparameters as FT (I \rightarrow O) does.

A.2 Ablation Studies (Extended)

We present the full results of ablation studies in the Appendix. Table 6 shows the full results of ablation studies on FTR usage. Table 7 shows the full results of ablation studies on FTR perturbation. Table 8 shows the full results of ablation studies on teacher bottleneck. Table 9 shows the full results of ablation studies on student task loss. The details of ablation studies are in 5.5. In the last three tables, we always use T5-Base \rightarrow T5-Base.

A.3 Implementation Details

For T5-Base, the parameter number of a single backbone model is around 220M. As we have two backbone models for the teacher and student model, the total number is around 440M. For T5-Large, the parameter number of a single backbone model is around 770M, and the total number is around 1.5B. GPT-NeoX has 20B parameters.

Method	Accuracy (↑)		
1,100100	OBQA	StrategyQA	
Non-FTR KD (Logit)	48.53 (±4.06)	57.72 (±2.12)	
Non-FTR KD (In) KNIFE (In) + Gold KNIFE (In) + GPT-NeoX	31.87 (±2.10) 31.13 (±2.87) 30.07 (±2.97)	53.77 (±0.46) 53.77 (±0.46) 53.91 (±0.69)	
Non-FTR KD (Out) KNIFE (Out) + Gold KNIFE (Out) + GPT-NeoX	$\begin{array}{c} 55.60 \ (\pm 2.99) \\ 55.60 \ (\pm 2.42) \\ 55.60 \ (\pm 2.03) \end{array}$	59.99 (±3.53) 61.12 (±0.53) 60.59 (±0.61)	
Non-FTR KD (In+Out) KNIFE (In+Out) + Gold KNIFE (In+Out) + GPT-NeoX	58.27 (±1.01) 60.93 (±0.12) 60.47 (±0.81)	$\begin{array}{c} 60.12 \ (\pm 1.40) \\ 61.12 \ (\pm 2.03) \\ 62.39 \ (\pm 0.42) \end{array}$	

Table 6: Ablation Study of FTR Usage

FTR Type	KNIFE Variant	Accuracy (↑)	
5 F *		OBQA	StrategyQA
Replace Shuffle Gold GPT-NeoX	KNIFE (In) KNIFE (In) KNIFE (In) KNIFE (In)	$57.47 (\pm 0.42) 57.73 (\pm 1.01) 60.00 (\pm 0.40) 61.07 (\pm 0.12)$	$56.65 (\pm 1.75) 56.65 (\pm 2.71) 61.39 (\pm 1.90) 61.92 (\pm 1.74)$
Replace Shuffle Gold GPT-NeoX	KNIFE (Out) KNIFE (Out) KNIFE (Out) KNIFE (Out)	$58.67 (\pm 1.10) 58.87 (\pm 1.50) 62.27 (\pm 1.01) 61.60 (\pm 0.53)$	54.31 (±2.84) 57.11 (±1.64) 59.05 (±1.22) 60.72 (±0.20)
Replace Shuffle Gold GPT-NeoX	KNIFE (In+Out) KNIFE (In+Out) KNIFE (In+Out) KNIFE (In+Out)	$58.87 (\pm 1.30) 59.07 (\pm 0.31) 61.53 (\pm 0.76) 61.53 (\pm 0.76)$	$55.44 (\pm 4.43) 56.91 (\pm 1.59) 60.45 (\pm 0.31) 61.92 (\pm 1.04)$
Replace Shuffle Gold GPT-NeoX	KNIFE Teacher KNIFE Teacher KNIFE Teacher KNIFE Teacher	$57.73 (\pm 0.61) \\ 56.40 (\pm 1.20) \\ 73.80 (\pm 0.60) \\ 74.33 (\pm 0.46)$	$55.31 (\pm 3.03) 56.05 (\pm 2.93) 66.20 (\pm 1.10) 64.93 (\pm 1.40)$

Table 7: Ablation Study of FTR Quality

We use NVIDIA Quadro RTX8000 for all experiments, which take around 700 GPU hours.

We implement the models by HuggingFace Transformers. We also heavily use PyTorch and PyTorch Lightning.

A.4 Case Study of FTR Quality

We give a representative example of a good OBQA FTR: "Question: There is most likely going to be fog around: Answer Choices: (A) a marsh, (B) a tundra, (C) the plains (D) a desert. Gold FTR: fog is formed by water vapor condensing in the air." The FTR explains the condition for fog formation.

Bottleneck	KNIFE Variant	Accuracy (↑)	
Dottioneth		OBQA	StrategyQA
No	KNIFE (In)	58.67 (±0.70)	49.77 (±2.91)
Yes	KNIFE (In)	60.00 (±0.40)	61.39 (±1.90)
No	KNIFE (Out)	62.20 (±0.72)	59.92 (±0.87)
Yes	KNIFE (Out)	62.27 (±1.01)	59.05 (±1.22)
No	KNIFE (In+Out)	58.47 (±0.83)	56.91 (±2.31)
Yes	KNIFE (In+Out)	61.53 (±0.76)	60.45 (±0.31)
No	KNIFE Teacher	73.40 (±1.51)	67.47 (±0.42)
Yes	KNIFE Teacher	73.80 (±0.60)	66.20 (±1.10)

Table 8: Ablation Study of Teacher Bottleneck

Task Loss	KNIFE Variant	Accuracy (†)	
		OBQA	StrategyQA
Yes	KNIFE (In)	59.73 (±1.10)	56.31 (±1.00)
No	KNIFE (In)	60.00 (±0.40)	61.39 (±1.90)
Yes	KNIFE (Out)	58.53 (±1.47)	58.65 (±2.02)
No	KNIFE (Out)	62.27 (±1.01)	59.05 (±1.22)
Yes	KNIFE (In+Out)	60.40 (±1.04)	59.32 (±0.35)
No	KNIFE (In+Out)	61.53 (±0.76)	60.45 (±0.31)

Table 9: Ablation Study of Student Task Loss

Method	Accuracy (↑)		
	OBQA	ECQA	e-SNLI
Random Guessing	25.00	20.00	33.33
$FT(R \rightarrow O)$	58.53 (±1.03)	97.69 (±0.32)	96.03 (±0.42)

Table 10: FTR Rephrasing Study	Tab	le 10:	FTR	Rephrasing	Study
--------------------------------	-----	--------	-----	------------	-------

To answer this question with the FTR, one can identify as the answer a place where the condition (water vapor) is strong. The FTR describes the reasoning for answering the question.

We give a representative example of a bad ECQA FTR: "Question: What might a person see at the scene of a brutal killing? Answer Choices: (A) bloody mess, (B) pleasure, (C) being imprisoned, (D) feeling of guilt, (E) cake. Gold FTR: Bloody mess is covered or stained with blood. A person might see a bloody mess at the scene of a brutal killing." The first sentence of FTR just describes "bloody mess" from its literal meaning. The second sentence just fills in the answer to the question and rephrases the result into a declarative sentence. Overall, the FTR uninformatively states "bloody mess" is correct without explaining why.

We give a representative example of a bad QuaRTz FTR: "Question: If a moving object slows down, it will have () kinetic energy. Answer Choices: (A) more, (B) less. Gold FTR: Anything that is moving has kinetic energy, and the faster it is moving, the more kinetic energy it has." The FTR states the outcome of an object speeding up without explanation or reasoning, and the answer is just the opposite of the outcome as the question asks the outcome of an object slowing down.

A.5 FTR Rephrasing Study

Bad FTRs tend to simply rephrase the question and answer in an uninformative way (§5.6 and §A.4). Interestingly, for such FTRs, humans often can easily get the correct answer given only the FTR without the question. Based on this observation, we train a T5-Base to do FT ($R \rightarrow O$), *i.e.*, to predict the answer taking only the FTR as the input on OBQA and ECQA. We also conduct this experiment on e-SNLI (Camburu et al., 2018), a dataset that has been proven to have very uninformative FTRs (Chen et al., 2022). We omitted StrategyQA and QuaRTz (where an instance has two opposite labels) in this analysis because their FTRs could be used to explain both the correct answer and the opposite label. The result is shown in Table 10.⁸ We find that ECQA and e-SNLI tend to do simple rephrasing much more than OBQA does, which further proves the bad quality of ECQA and e-SNLI.⁹

⁸The accuracy of Random Guessing is the inverse of the number of labels.

⁹Note that this experiment is not a comprehensive quantitative analysis as dataset analysis is not our focus.