Graph Learning and Its Advancements on Large Language Models: A Holistic Survey

Shaopeng Wei, Yu Zhao, Member, IEEE, Xingyan Chen, Qing Li, Member, IEEE, Fuzhen Zhuang, Member, IEEE, Ji Liu, Member, IEEE, Fuji Ren, Senior Member, IEEE, Gang Kou

Abstract—Graph learning is a prevalent domain that endeavors to learn the intricate relationships among nodes and the topological structure of graphs. Over the years, graph learning has transcended from graph theory to graph data mining. With the advent of representation learning, it has attained remarkable performance in diverse scenarios. Owing to its extensive application prospects, graph learning attracts copious attention. While some researchers have accomplished impressive surveys on graph learning, they failed to connect related objectives, methods, and applications in a more coherent way. As a result, they did not encompass current ample scenarios and challenging problems due to the rapid expansion of graph learning. Particularly, large language models have recently had a disruptive effect on human life, but they also show relative weakness in structured scenarios. The question of how to make these models more powerful with graph learning remains open. Our survey focuses on the most recent advancements in integrating graph learning with pre-trained language models, specifically emphasizing their application within the domain of large language models. Different from previous surveys on graph learning, we provide a holistic review that analyzes current works from the perspective of graph structure, and discusses the latest applications, trends, and challenges in graph learning. Specifically, we commence by proposing a taxonomy and then summarize the methods employed in graph learning. We then provide a detailed elucidation of mainstream applications. Finally, we propose future directions.

Index Terms-Graph Learning, Deep Learning, Representation Learning, Large Language Models

▼ RAPH learning (GL) aims to model graphs, a type of non-Euclidean data that differs significantly from previous data structures in machine learning. Graphs are present in various real-world scenarios, such as social network [1], [2], academic network [3]–[5], e-commerce networks [6], [7], enterprise knowledge graphs [8]-[10]. It is crucial to extract rich information from the complex connections between nodes

Dingwei Chen, Xuehui Chen, Fangjing Chen, Yangxiang Zhou, Tiantian Zeng, Ruoqi Yang, Mingchen Ye, Leqi Chen, Yiran Wan and Siyi Yao are collecting and sorting out the literature for this work.

S. Wei and G. Kou are with School of Business Administration, Southwestern University of Finance and Economics, China.

E-mail: weishaopeng1997@gmail.com F. Zhuang is with Institute of Artificial Intelligence, Beihang University,

Beijing, China, and with Zhongguancun Laboratory, Beijing, China.

J. Liu is with Meta, USA.

F. Ren is with University of Electronic Science and Technology of China, China.

Y. Zhao, Q. Li and X. Chen are with Fintech Innovation Center, Financial Intelligence and Financial Engineering Key Laboratory of Sichuan Province, Institute of Digital Economy and Interdisciplinary Science Innovation, Southwestern University of Finance and Economics, China.

Y. Zhao (zhaoyu@swufe.edu.cn) and G. Kou (kougang@swufe.edu.cn) are corresponding authors.

and the topological structure of graphs. Graph learning benefits various tasks and applications involving graphs.

Additionally, graph data can be derived from traditional applications, such as computer vision [11], [12], language models [13], [14], physics [15], [16], and chemistry [17], [18]. The potential assumption is that there are many latent connections among different entities that are not observed directly. Thus, graph learning is not only a way to deal with natural graph structures but also a way of thinking about various kinds of problems.

Owing to the auspicious future of graph learning, it has attracted a lot of interest worldwide. However, despite previous theoretical works on graphs that help people understand various characters on graphs and provide basic analysis frameworks, these works usually concentrate on small and simulated graphs [1], [19], [20]. This constrains their applications in real scenarios, especially when intricate relationships and structures prevail on graphs.

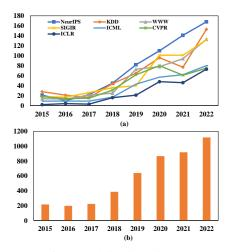


Fig. 1: Number of GL publications in recent years on top venues, including NeurIPS, KDD, WWW, SIGIR, ICML, CVPR and ICLR. Figures (a) and (b) depict the number of GL publications at top conferences and the total number, respectively.

Representation learning provides a successful way to deal with various kinds of complex problems in other traditional scenarios, which also sheds light on the progress of graph learning. As shown in Figure 1, the number of graph learning works has increased rapidly in recent years, reaching a new peak of 1115 papers in 2022 on top venues. There are

0000-0000/00\$00.0thousandsenf works that focus on different objectives, methods,

.....

TABLE I: COMPARISON BE	ETWEEN OUR WORK	AND PREVIOUS WORK
------------------------	-----------------	-------------------

Paper	Comparison	
Goyal et al. [21]	This work provides a new taxonomy focusing on graph embedding methodologies. Precisely, it categorizes contemporary graph embedding methods into four primary classes: factorization, random walk, deep learning, and miscellaneous. Our survey offers a thorough and expansive examination that encompasses a wider array of techniques, encompassing both embedding and non-embedding methods. Additionally, it addresses recent advancements in the amalgamation of large language models and graph learning.	
Zhou et al. [22]	Zhou et al. focus their investigation on GNN models, presenting a taxonomy primarily centered on the propagation processes inherent in GNNs. This taxonomy encompasses aspects such as aggregation, updating mechanisms, skip connections, and related elements. Additionally, they conduct a comprehensive review of the applications of GNNs. In this study, we extend our examination beyond GNNs, incorporating an exploration of traditional methods. This inclusive approach aims to provide readers with a holistic understanding of the historical and contemporary landscape of GL.	
Wu et al. [23]	Wu et al. categorize contemporary GNNs into Recurrent Graph Neural Networks, Convolution Graph Neural Networks, Graph Autoencoders, and Spatial-temporal Graph Neural Networks. The authors elaborate on representative instances within each GNN category, furnishing detailed descriptions. In this study, we extend our inquiry to encompass recent developments in both GNNs and non-GNN methods. Furthermore, we organize prior works based on distinct data structures employed, enhancing the clarity and intuitiveness of understanding diverse modeling approaches.	
Liu et al. [24]	Liu et al. provide unified problem formulations and definitions related to self-supervised learning (SSL) on graphs. Additionally, the authors identify technical limitations and outline prospective directions for the advancement of SSL on graphs. In the present study, we undertake a comprehensive survey encompassing self-supervised learning, unsupervised learning, and supervised learning on graphs, thereby contributing to a comprehensive understanding of GL.	

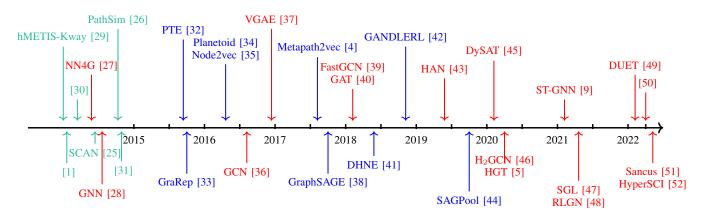


Fig. 2: Chronological overview of graph learning methods. Methods in green, blue and red are graph mining methods, graph embedding methods and graph neural network methods, respectively.

and applications of graph learning, making it imperative to survey these research and foster future progress on graph learning.

Figure 2 presents a chronological overview of influential graph learning methods, which can be classified into three main types: graph mining methods, graph representation methods, and deep graph learning methods. In the early days of graph learning, most methods focused on characterizing graphs [1] or utilizing graph structure information to perform downstream tasks on small graphs [25], [26]. Nowadays, representation learning on graphs is the dominant approach and can be broadly categorized into two types: graph embedding methods and graph neural network methods. Both methods aim to learn semantic representations of nodes, edges, or graphs. The former directly optimizes embeddings to preserve graph structure information, while the latter employs deep neural networks to model information passing processes on graphs, a technique that has been popular since early works [27], [28].

A. Discussion of the Novelty

While there have been some remarkable and thorough surveys in the field [21]–[24], there is still a need for a holistic survey that connects related objectives, methods, and tasks in an organic and logical manner. We compare our work with previous works in Table I. Furthermore, there are hundreds of research papers on GL presented at top conferences every year, and their number continues to escalate rapidly. As a result of this rapid development, there is a lack of comprehensive surveys covering the latest applications, trends and challenges in the field, especially the combination of GL and large language models.

Therefore, we start with the graph structure, which makes it divergent from previous tabular data, by reviewing past and current works. Subsequently, we review the rapid development of GL, with the aim of promoting future research. Specifically, we summarize the technical trends of GL, including current pioneering works of large language models with graphs, mainstream applications, as well as benchmark datasets. Finally, based on the above, we discuss valuable future directions.

B. Contribution

To fill the gap between rapid expansion of graph learning and the need of a comprehensive survey, we collect and sort a large number of work related to GL, including mentioned works in previous remarkable surveys [21]-[24], [53]-[59] and recent two-years work on top conferences. We divide them into different types in terms of data, method, task, application. We choose representative work for each subsection considering content, year, citation. As depicted in Figure 3, this survey provides an intuitive taxonomy that considers the objectives of graph learning. Specifically, we sort previous works based on the elements of graphs, such as nodes, edges, and graph structures. Based on this taxonomy, we survey related methods and tasks on graphs and demonstrate the great performance of graph learning on various real-world applications. Finally, we discuss current trends and challenges in graph learning that are expected to further stimulate research.

The main contributions of this survey are summarized below.

- We propose a holistic classification to review previous research with respect to two dimensions of objective and constituents. The former denotes data, models and tasks, and the latter pertains to node, edge and graph structure.
- We provide a detailed demonstration of representative works of different types of graph learning. We also conduct a thorough review of pioneering research on the combination of pre-trained language models, particularly large language models, and graph learning.
- We summarize the current applications and prevalent datasets of graph learning in the real world, which manifests the rapid advancement of this field. This underscores the significance of reviewing the latest works as well.
- We explore the current salient trends and challenges of graph learning and aspire to offer valuable directions for future research.

The remainder of this article is organized as follows. Section I proposes an intuitive taxonomy of previous works based on node, edge, and graph structure, from the viewpoint of data, model, and task. Section II demonstrates the main methods used for graph learning and current research trends. Section III reviews the latest advance on the combination of graph learning and LLMs. Section IV concludes the applications of graph learning in the real world. Finally, section V discusses the challenges of graph learning today.

I. OBJECTIVES

Numerous methods have been proposed for mining complex information in graphs, focusing on various components. To categorize previous works, we divide them according to data, model, and task, and consider the basic components of graphs (i.e., nodes, edges, and graphs). This approach inherently links different methods that aim to achieve different objectives. We provide a brief definition of the notations to be used in the following parts, as shown in Table II. Other notations that can be inferred from the context are not listed here.

TABLE II: NOTATIONS AND EXPLANATIONS

Notations	Explanations
V,E	Node set and edge set
v_i, e_j	A node $v_i \in \mathcal{V}$ and edge $e_j \in \mathcal{E}$
$G = (\mathcal{V}, \mathcal{E})$	A graph G consists of \mathcal{V} and \mathcal{E}
А	The adjacent matrix of G
D	The degree matrix of G
I_N	identity matrix of N nodes
$\mathcal{T}^v, \mathcal{T}^e$	The node type set and edge type set
Ψ,ψ	Node type and edge type mapping function
$X \in \mathbb{R}^{ \mathcal{V} \times d}$	Node feature matrix with $ \mathcal{V} $ nodes
	and each node is with d dimension
$\mathcal{N}(v_i)$	The neighbours of node v_i
$w_{i,j}$	Edge weight between node v_i and node v_j
< h, r, t >	Knowledge graph triplet, with head entity h ,
	relation r and tail entity t
$\mathbf{T} = \{t_1, t_2, \cdots, t_T\}$	Timestamp set of a dynamic graph
$q^n = (u_n, v_n, r_n, t_n)$	Event q^n consists of linked nodes v_i, v_j
1 (10, 10, 10, 10,	and relation r_n in time t_n
h_i	Representation of node v_i
σ	Activation function
LSTM	Long Short Term Memory networks

A. Data

In this subsection, we categorize current graphs based on their characteristics regarding node, edge, and graph structure. Note that all classifications are based on the data used in these works. In the preliminary stages, researchers may only be able to work with native graph structures, even if they encounter a complex problem, such as treating dynamic graphs as static graphs. However, in some scenarios, it may not be necessary to use advanced methods. For instance, methods that target complex graph structures may result in an unaffordable computing cost.

1) Node Perspective: A. Homophily Graph vs. Heterophily Graph

Homophily, denoting the tendency for interconnected nodes to share the same class or exhibit similar characteristics, is a prevalent phenomenon in various types of networks, as noted in studies such as McPherson et al.'s exploration of homophily in social and academic networks [1]. This homophilous nature proves advantageous for diverse tasks. For instance, Kossinets and Watts [60] delve into the origins of homophily within a large university community, establishing that the dynamic interplay of choice homophily can amplify even modest preferences for similar others, thereby generating discernible patterns of observed homophily. Tang et al. [61] contribute to the understanding of the homophily effect by employing homophily regularization in low-rank matrix factorization, applying it specifically to the trust prediction problem.

In real-world scenarios, there exist contexts where the principle of "opposites attract" prevails, leading to heterophily networks. Heterophily, characterized by connected nodes originating from different categories or possessing distinct characteristics, is observed in various domains, such as heterosexual dating networks and ecological food webs. Lazarsfeld and Merton [62] succinctly define heterophily as the "mirror opposite of homophily." Nevertheless, real-world graph structures commonly manifest a combination of both homophily and

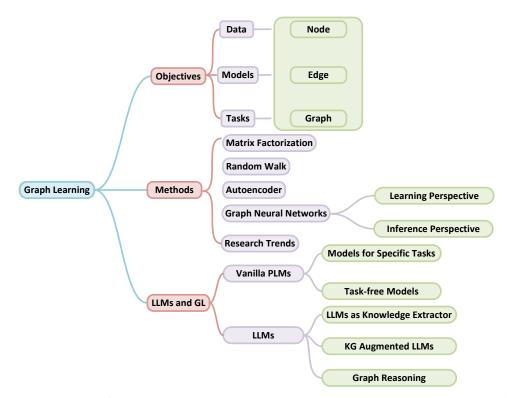


Fig. 3: A taxonomy of graph learning by Objectives, Methods, Applications and Future Directions.

heterophily. Notably, prevailing models often exhibit superior performance on graphs characterized by high homophily.

Addressing this challenge entails two primary approaches. One avenue involves the design of specialized models tailored to handle heterophily in graphs. For example, Chanpuriya and Musco [63] propose a versatile model capable of adapting to both homophilous and heterophilous graph structures. Zhu et al. [46] introduce H_2GCN , specifically designed to effectively accommodate both heterophily and homophily. Another approach involves transforming heterophily graphs into homophily graphs. Suresh et al. [64] achieve this by converting the input graph into a computation graph with enhanced assortativity. Additionally, they emphasize the adaptive selection between structure and proximity when addressing diverse mixing patterns in graphs.

B. Uni-typed Graph vs. Bi-typed Graph vs. Multi-typed Graph

Definition 1. Uni-typed graph & Bi-typed graph & Multityped graph A uni-typed graph can be defined as $\mathbf{G} = (\mathcal{V}, \mathcal{E})$. Here, \mathcal{V} denotes the set of nodes and \mathcal{E} denotes the set of edges. $\mathcal{V} = \{v_1, v_2, \cdots, v_N\}$ and $\mathcal{E} = \{e_1, e_2, \cdots, e_E\}$. Node type mapping function $\Psi(v_i) \in \mathcal{T}^v$. Edge type mapping function $\psi(e_j) \in \mathcal{T}^e$. $|\mathcal{T}^v| = 1$, $|\mathcal{T}^e| \in \mathbb{R}$. For a bi-typed graph, the difference is that $|\mathcal{T}^v| > 2$.

According to the number of node types in graphs (see Definition 1), we can divide them into three types (i.e., uni-typed graph, bi-typed graph and multi-typed graph).

Uni-typed graphs, characterized by the presence of a single

node type, represent one of the simplest graph structures. This fundamental graph type serves as an advantageous framework for investigating diverse graph-related problems in a straightforward and dependable manner. For instance, Page et al. [65] introduced PageRank, a method for objectively and mechanically rating web pages. This algorithm effectively quantifies the level of interest and attention that users allocate to web pages. Building upon this seminal work, subsequent incremental advancements have been made to enhance the applicability of PageRank across various graph settings [66], [67].

Bi-typed graphs encompass graphs featuring two distinct node types, notably including bipartite graphs and bi-typed multi-relational heterogeneous graphs (BMHG), which hold significance in real-world applications. A bipartite graph is characterized by its ability to be decomposed into two disjoint vertex sets, where edges exclusively connect nodes from different types. Research by Li et al. [68] delves into the hierarchical representation learning of bipartite graphs. In contrast to bipartite graphs, BMHG introduces intra-type relations, often overlooked and consequently compromising overall performance. To address this limitation, Zhao et al. [69] propose DHAN, which employs both intra-type and intertype attention-based encoders within a hierarchical mechanism to effectively model BMHG. Additionally, Zhao et al. [70] apply the BMHG framework to model a Market Knowledge Graph for stock prediction. These endeavors contribute to a nuanced understanding and improved modeling of complex relationships within bi-typed graphs.

A multi-typed graph, characterized by the presence of three or more node types, typically exhibits a rich array of relationships among nodes. Modeling such graphs involves various strategies, one of which is the direct learning of relationships among nodes. Notably, Hu et al. [5] introduce HGT, leveraging a transformer-style attention mechanism [71] within a graph neural network to effectively model multiple heterogeneous relationships on web-scale graphs. An alternative approach involves the utilization of meta-paths, which represent combinations of several types of relationships. Meta-paths are widely favored for their flexibility and interpretability, enabling the capture of complex semantic relations among objects. For instance, Dong et al. [4] contribute two scalable representation learning methods, named metapath2vec and metapath2vec++. Additionally, the automated discovery of meta-paths is recognized as a means to alleviate the expertise requirement [72], thus drawing scholarly attention.

2) Edge Perspective: A. Unweighted Graph vs. Weighted Graph

Graphs can be distinguished into weighted and unweighted graphs based on the equality of weights assigned to their edges.

Graphs characterized by equal edge weights are termed unweighted graphs, a common occurrence in various applications [73], [74]. Modeling unweighted graphs is relatively straightforward, as demonstrated by Baswana et al. [75], who construct approximate distance oracles in expected $O(n^2)$ time for unweighted graphs. Numerous methodologies, aimed at diverse tasks, rely on unweighted graphs, such as the improved parallel algorithm presented by Miller et al. [73] for decomposing an undirected unweighted graph into components with small diameters.

Conversely, graphs with distinct edge weights, as observed in social networks where weights signify closeness [76] or in e-commerce networks where weights represent ratings [77], provide additional information. Analyzing weighted graphs requires specialized design and algorithms, including the consideration of weights in adjacency matrix decomposition [78], [79]. For instance, Umeyama [80] discusses eigen decomposition of adjacency matrices for solving the weighted graph matching problem. Zhou et al. [77] introduce a novel definition of weighted coreness for vertices in a weighted graph and propose efficient algorithms for both weighted core decomposition and weighted core maintenance problems.

B. Indirected Graph vs. Directed Graph

Indirected graphs are characterized by the presence of two symmetrical links for any types of edges, a configuration frequently encountered in applications such as community detection [81] and natural language processing [82]. In contrast to indirected graphs, directed graphs depict asymmetric relationships between nodes, rendering them more versatile and applicable across various domains. For example, Shi et al. [83] represent skeleton data as a directed acyclic graph, leveraging the kinematic dependency between joints and bones in the natural human body. This directional representation proves indispensable for addressing complexities that cannot be adequately resolved using an indirected graph. **Definition 2.** Homogeneous Hypergraph. A homogeneous hypergraph can be defined as $\mathcal{G} = (\mathcal{V}, \mathcal{E}, \mathcal{T})$. Here, $v \in \mathcal{V}$ denotes the nodes. $e \in \mathcal{E}$ denotes the hyperedge. \mathcal{T} denotes hyperedge type set, and $|\mathcal{T}| = 1$ here. The relationship between nodes can be represented by an incidence matrix $\mathbf{H} \in \mathbb{R}^{|\mathcal{V}| \times |\mathcal{E}|}$ with elements defined as:

$$\mathbf{H}(v,e) = \begin{cases} 1, & \text{if } v \in e \\ 0, & \text{otherwise} \end{cases}.$$
(1)

Definition 3. *Heterogeneous Hypergraph.* A heterogeneous hypergraph can be defined as $\mathcal{G} = (\mathcal{V}, \mathcal{E}, \mathcal{T})$. Here, \mathcal{V} denotes the set of nodes. $\mathcal{E} = \{e_1, e_2, \cdots, e_E\}$ denotes hyperedge set. $\mathcal{T} = \{\Omega_1, \Omega_2, ..., \Omega_M\}$ denotes hyperedge type set, and $|\mathcal{T}| > 1$ here. Hyperedge type map function $\psi: \psi(e_i) \in \mathcal{T}$.

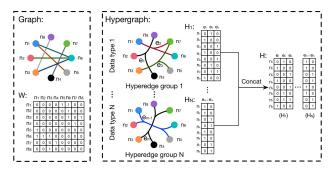


Fig. 4: The comparison between graph and hypergraph [84]

C. Homogeneous Hypergraph vs. Heterogeneous Hypergraph

Hypergraphs are a graph structure wherein each edge can connect multiple nodes. The foundation of hypergraph theory can be traced back to [85], primarily concentrating on hypergraph segmentation and the generalization of conventional graph theories to hypergraphs. Subsequently, research on hypergraphs has expanded to encompass a broader spectrum of tasks and methodologies. For instance, Sun et al. [86] introduce a hypergraph spectral learning formulation tailored for multi-label classification, leveraging hypergraphs to capture correlation information among diverse labels.

In contemporary research, there is a growing introduction of deep learning methods for hypergraph representation. Feng et al. [84] propose a hyperedge convolution layer, expressed as:

$$\mathbf{X}^{(l+1)} = \sigma \left(\mathbf{D}_v^{-1/2} \mathbf{H} \mathbf{W} \mathbf{D}_e^{-1} \mathbf{H}^\top \mathbf{D}_v^{-1/2} \mathbf{X}^{(l)} \Theta^{(l)} \right)$$
(2)

where **H** represents the hypergraph adjacency matrix. $\mathbf{X}^{(l)}$ and $\mathbf{X}^{(l+1)}$ denote the learned representations of nodes in the *l*-th layer and *l* + 1-th layer, respectively. Additionally, \mathbf{D}_e and \mathbf{D}_v serve as hyperedge degree and node degree matrices, functioning as normalization terms. The matrices Θ and **W** are trainable parameters.

Prior research has predominantly focused on homogeneous hypergraphs (refer to Definition 2), often overlooking the heterogeneity inherent in hypergraphs, characterized by the presence of different types of hyperedges. Recent studies have recognized the significance of addressing this heterogeneity and propose models for heterogeneous hypergraphs (refer to Definition 3). For instance, Sun et al. [87] introduce a novel approach by initially projecting the heterogeneous hypergraph into a sequence of snapshots. Subsequently, they employ a wavelet basis with an efficient polynomial approximation to perform localized hypergraph convolution. The consideration of heterogeneity in hypergraphs proves essential for addressing various applications, as exemplified in the study by St-Onge et al. [88] focusing on the investigation of contagions.

3) Graph Perspective: A. Homogeneous Graph vs. Heterogeneous Graph

Definition 4. Homogeneous graph & Heterogeneous graph A homogeneous graph can be defined as $\mathbf{G} = (\mathcal{V}, \mathcal{E})$. Here, \mathcal{V} denotes the set of nodes and \mathcal{E} denotes the set of edges. $\mathcal{V} = \{v_1, v_2, \dots, v_N\}$ and $\mathcal{E} = \{e_1, e_2, \dots, e_E\}$. Node type mapping function $\Psi(v_i) \in \mathcal{T}^v$. Edge type mapping function $\psi(e_j) \in \mathcal{T}^e$. $|\mathcal{T}^v| = 1$, $|\mathcal{T}^e| = 1$. For a heterogeneous graph, the difference is that $|\mathcal{T}^v| + |\mathcal{T}^e| > 1$.

We formally define homogeneous graphs in Definition 4, characterized by the presence of a single node type and a single relationship type. Homogeneous graphs represent the most basic and extensively studied graph type. In contemporary research, a predominant focus has shifted towards employing deep learning techniques as opposed to traditional data mining methods. Notably, Graph Convolutional Networks (GCN) [36] has emerged as one of the most successful models for handling homogeneous graphs, utilizing the adjacency matrix to perform convolution on a given graph. The message propagation process in GCN is expressed as:

$$H^{(L+1)} = \sigma \left(\tilde{D}^{-\frac{1}{2}} \tilde{A} \tilde{D}^{-\frac{1}{2}} H^{(l)} W^{(l)} \right), \tag{3}$$

where $\tilde{A} = A + I_N$ denotes the adjacency matrix with selfconnections, $\tilde{D}_{ii} = \sum_j \tilde{A}_{ij}$, and W^l is a trainable weight matrix. Here, $H^{(l)}$ and $H^{(l+1)}$ represent the representations of nodes in the *l*-th and *l* + 1-th layers, respectively. Inspired by GCN [36], Hamilton et al. [38] present GraphSAGE, offering a scalable approach for semi-supervised learning on graph-structured data. Additionally, Velivckovic et al. [40] propose Graph Attention Networks (GAT), introducing different weights to neighbors' information during the message passing process. The weight learning and aggregation calculations are expressed as:

$$\alpha_{ij} = \frac{\exp\left(\text{LeakyReLU}\left(\vec{\mathbf{a}}^T[\mathbf{W}\vec{h}_i||\mathbf{W}\vec{h}_j]\right)\right)}{\sum_{k \in N_i} \exp\left(\text{LeakyReLU}\left(\vec{\mathbf{a}}^T[\mathbf{W}\vec{h}_i||\mathbf{W}\vec{h}_k]\right)\right)}, \quad (4)$$
$$\vec{h}'_i = \sigma\left(\sum_{j \in \mathcal{N}_i} \alpha_{ij}\mathbf{W}\vec{h}_j\right), \quad (5)$$

where \vec{a} and \mathbf{W} are the weight vector and trainable weight matrix, respectively. α_{ij} is the learned weight for the target node *i* and neighbor node *j*.

However, real-world graphs are naturally modeled as heterogeneous graphs, as illustrated in Definition 4, wherein a graph contains more than one node type or relationship type. The presence of multiple node types, edges, and rich attribute information presents significant challenges in modeling heterogeneous graphs. Current methods addressing heterogeneous graphs can be broadly categorized based on their utilization of heterogeneous edges:

(1) *Link-based Heterogeneous Graph Embedding:* Schlichtkrull et al. [17] propose RGCN, which accounts for multiple relationships by assigning relation-specific transformation matrices in the aggregation process. The propagation model is expressed as:

$$h_i^{(l+1)} = \sigma \left(\sum_{r \in \mathcal{R}} \sum_{j \in \mathcal{N}_i^r} \frac{1}{c_{i,r}} W_r^{(l)} h_j^{(l)} + W_0^{(l)} h_i^{(l)} \right), \quad (6)$$

where \mathcal{N}_i^r denotes the set of neighbors regarding node *i* under relationship $r \in \mathcal{R}$. $c_{i,r}$ is a normalization term that can be learned or set in advance.

Furthermore, Zhang et al. [89] propose a comprehensive approach to capture heterogeneous information by incorporating special designs in sampling heterogeneous neighbors, encoding heterogeneous contents, and aggregating heterogeneous neighbors.

(2) Path-based Heterogeneous Network Representation: A meta-path is a path containing a sequence of relations defined on different types of objects. Wang et al. [43] advocate for utilizing a hierarchical attention mechanism to model path-based heterogeneous information. Specifically, they employ an attention mechanism to learn node-level representations for nodes under different relationships and aggregate the node-level representations with learned relation weights to obtain final semantic-level representations.

B. Static Graph vs. Dynamic Graph

Definition 5. Discrete-time dynamic graph. A discretetime dynamic graph (DTDG) can be defined as a set: $\{\mathcal{G}^1, \mathcal{G}^2, ..., \mathcal{G}^T\}$ in which $\mathcal{G}^t = \{\mathcal{V}^t, \mathcal{E}^t\}$, \mathcal{G}^t is a snapshot in time t, \mathcal{V}^t is the node set in \mathcal{G}^t and the \mathcal{E}^t is the edge set in \mathcal{G}^t .

Definition 6. Continuous-time dynamic graph. A continuoustime dynamic graph (CTDG) can be defined as a set of event quadruples $\{q^1, q^2, ..., q^N\}$, where $q^n = (u_n, v_n, r_n, t_n)$ means that node u_n links to node v_n with relation r_n in time t_n . Each time \mathbf{t}_n is only assigned with corresponding event quadruple q_n .

Definition 7. Dynamic hypergraph. A Dynamic hypergraph can be defined as $\mathcal{G} = (\mathcal{V}, \mathcal{E}^t, \mathcal{T})$. Here, \mathcal{V} denotes the set of nodes. $\mathcal{E}^t = \{e_1, e_2, \cdot, e_E\}$ denotes hyperedge set. $\mathcal{T} = \{\Omega_1, \Omega_2, ..., \Omega_M\}$ denotes hyperedge type set. Hyperedge type map function $\psi: \psi(e) \in \mathcal{T}$, Hyperedge time map function $\psi:$ $\Psi(e_i) \in \mathbf{T} = \{t_1, t_2, \cdots, t_T\}.$

Static graphs do not show any state changes over time. Research related to static graphs can be divided into two categories based on the convolution method used: (1) Spectralbased Graph Convolutional Networks: Spectral convolution involves replacing the convolution kernel in the spectral domain with a diagonal matrix. For example, Graph Convolutional Networks (GCN) [36] is essentially a localized first-order approximation of spectral graph convolution. (2) *Spatial-based Graph Convolutional Networks:* The spatialbased approach characterizes graph convolution by considering the spatial relationships among nodes. Spatial-based Graph Convolutional Networks fundamentally propagate node information along the edges. In this context, Niepert et al. (2016) introduced a framework for acquiring convolutional neural networks tailored for arbitrary graphs. Their approach offers a general methodology for extracting locally connected regions within graphs.

Dynamic graphs pose increased complexity due to the inclusion of crucial temporal information, wherein links and nodes may manifest and vanish over time. The temporal granularity categorizes dynamic graphs into discrete dynamic graphs (DTDG, see Definition 5) and continuous dynamic graphs (CTDG, see Definition 6).

Discrete dynamic graphs are commonly characterized by multiple network snapshots captured at distinct time intervals. In this context, two distinct types of discrete dynamic graph neural networks (DGNN) for Discrete Time Dynamic Graphs (DTDG) can be identified.

(1) Stacked DGNNs employ a Graph Neural Network (GNN) to model each snapshot, followed by the stacking of the outputs of previous GNNs into a time series model. For instance, Sankar et al. [45] introduced DySAT, a method for computing node representations through joint self-attention across two dimensions, namely structural neighborhood and temporal dynamics. The structural self-attention operation adopts a similar approach to Graph Attention Networks (GAT) [40], facilitating the aggregation of neighbors' information. In the temporal self-attention operation, DySAT utilizes a transformer-style attention mechanism [71] to capture patterns in temporal changes. Specifically, it computes the output representation of node v at time step t as described by the following equation:

$$Z_{v} = \boldsymbol{\beta}_{v} \left(\boldsymbol{X}_{v} \boldsymbol{W}_{v} \right),$$

$$\boldsymbol{\beta}_{v}^{ij} = \frac{\exp\left(e_{v}^{ij}\right)}{\sum_{k=1}^{T} \exp\left(e_{v}^{ik}\right)},$$

$$\boldsymbol{e}_{v}^{ij} = \frac{\left(\left(\boldsymbol{X}_{v} \boldsymbol{W}_{q} \right) \left(\boldsymbol{X}_{v} \boldsymbol{W}_{k} \right)^{T} \right)_{ij}}{\sqrt{F^{z}}} + M_{ij},$$
(7)

where $\beta_v \in \mathbb{R}^{T \times T}$ represents the learned attention weight matrix, and $M \in \mathbb{R}^{T \times T}$ is a mask matrix with each entry $M_{ij} \in \{-\infty, 0\}$ enforcing the auto-regressive property. In a recent study [90], researchers explore methods to model the evolutionary and multi-scale interactions of time series data.

(2) Integrated DGNNs integrate the Graph Neural Network (GNN) and the time series model into a single layer, forming the encoder. Addressing the challenge of frequent changes in the node set, Pareja et al. [91] introduce EvolveGCN, a method that adapts the Graph Convolutional Network (GCN) model along the temporal dimension without relying on node embeddings.

In reality, Discrete Time Dynamic Graphs (DTDG) can be viewed as a simplified manifestation of Continuous Time Dynamic Graphs (CTDG), as we can systematically convert a CTDG with fine granularity into graph snapshots with coarse granularity. Presently, three primary CTDG methodologies are available for continuous modeling.

(1) Time encoding methods represent temporal information as a vector, akin to position embedding in language models [92]. Previous approaches involved learning positional embeddings to capture the absolute position of nodes or edges. In current research, sinusoidal position encoding is commonly employed to represent the relative time distances between nodes [5].

(2) Random process methods can also be parameterized by neural networks. For instance, Trivedi et al. [93] propose a dynamic graph framework that frames representation learning as a latent mediation process, bridging two observed processes: the dynamics of the network (topological evolution) and dynamics on the network (activities between nodes).

(3) RNN-based methods maintain node embeddings through Recurrent Neural Network (RNN)-based architectures. For example, DyGNN [94] updates node information by capturing sequential information regarding edges (interactions), the time intervals between edges, and coherent information propagation. DyGNN comprises two components: the update component and the propagation component. Both components include an interact unit, an update unit, and a merge unit, albeit with subtle distinctions. The update component refines the interaction information of involved nodes, aiming to capture the direct influence of an interaction. Subsequently, the propagation component disseminates interaction information to more related nodes, capturing indirect influence. The update unit employs an LSTM-style operation, considering the timerelated weight decay.

Additionally, dynamic hypergraphs (refer to Definition 7) have garnered considerable attention in recent research. For instance, Zhang et al. [95] introduced the first dynamic hypergraph structure learning method. This method aims to optimize both the label projection matrix (a common task in hypergraph learning) and the hypergraph structure concurrently. The objective function for dynamic hypergraph structure learning can be expressed as a dual optimization problem:

$$\arg\min_{\mathbf{F}, 0 \leq \mathbf{H} \leq 1} \mathcal{Q}(\mathbf{F}, \mathbf{H}) = \Psi(\mathbf{F}, \mathbf{H}) + \beta \Omega(\mathbf{H}) + \lambda \mathcal{R}_{emp}(\mathbf{F})$$
$$= \operatorname{tr} \left(\left(\mathbf{I} - \mathbf{D}_{v}^{-\frac{1}{2}} \mathbf{H} \mathbf{W} \mathbf{D}_{e}^{-1} \mathbf{H}^{\mathrm{T}} \mathbf{D}_{v}^{-\frac{1}{2}} \right)$$
$$\left(\mathbf{F} \mathbf{F}^{\mathrm{T}} + \beta \mathbf{X} \mathbf{X}^{\mathrm{T}} \right) \right) + \lambda \| \mathbf{F} - \mathbf{Y} \|_{F}^{2} ,$$
(8)

where β and λ are parameters that balance different components in the objective function. $\Psi(\mathbf{F}, \mathbf{H})$ serves as a commonly used hypergraph regularizer for the label projection matrix \mathbf{F} , emphasizing its smoothness on the hypergraph structure \mathbf{H} . $\Omega(\mathbf{H})$ imposes a constraint on \mathbf{H} based on the input features \mathbf{X} . $\mathcal{R}_{emp}(\mathbf{F})$ represents the empirical loss.

A limitation of existing methods is that the hypergraph structure remains fixed during training, lacking flexibility. Consequently, Jiang et al. [96] propose DHGNN, comprising stacked layers of two modules: dynamic hypergraph construction and hypergraph convolution. Moreover, Zhu et al. [97] introduce a novel feature selection method involving the dynamic construction of a hypergraph Laplacian matrix within the framework of sparse feature selection.

B. Models

In this subsection, we categorize the output into two principal classes: non-embedding methods and embedding-based methods. The former pertains to task-specific output, exemplified by node similarity [98], node correspondences [99], and local and global consistency [2]. The latter encompasses representations of nodes, edges, graphs, and their hybrids, which can be employed for various downstream tasks.

1) Non-Embedding Methods: Before the advent of graph representation learning, numerous data mining methodologies were proposed to model diverse networks. for instance, Jeh and Widom [98] employed a straightforward approach to learn the similarity of structural contexts. Koutra et al. [99] successfully identified node correspondences between two given graphs, particularly useful for aligning bipartite graphs. Sun et al. [26] introduced PathSim, a similarity search method designed for heterogeneous networks. In this context, the meta-path-based similarity measure, called PathSim, is constrained to symmetric meta-paths, reflecting the intuitive notion that similar peer objects should share comparable visibility, and the relation between them should be symmetric. For a given symmetric meta-path P, PathSim between two objects of the same type, denoted as x and y, is computed using the following equation:

$$s(x,y) = \frac{2 \times |\{p_{x \rightsquigarrow y} : p_{x \rightsquigarrow y} \in \mathcal{P}\}|}{|\{p_{x \rightsquigarrow x} : p_{x \rightsquigarrow x} \in \mathcal{P}\}| + |\{p_{y \rightsquigarrow y} : p_{y \rightsquigarrow y} \in \mathcal{P}\}|} , \quad (9)$$

where $p_{x \to y}$ denotes a path instance between x and y, and $p_{x \to x}$.

2) Embedding-based Methods: In light of the popularity of representation learning, scholars are placing growing emphasis on acquiring semantic embeddings in graphs and leveraging them for diverse downstream tasks. In the subsequent subsections, we will delineate four distinct output types stemming from graph representation learning: node embedding, edge embedding, graph embedding, and hybrid embedding.

A. Node Embedding

Node embedding stands out as a foundational output in graph representation learning, aiming to encapsulate both semantic information of nodes and the underlying graph structure. Its applicability extends across various structural scenarios, including social networks [100] and academic networks [101]. For instance, in social networks [100], the acquired node embeddings prove instrumental in predicting attributes like gender, education type, and identity of individuals. Similarly, in academic networks where nodes represent entities such as authors, papers, terms, and conferences, node embeddings find utility in classification tasks, such as forecasting the research area of a given author [5].

Beyond the purview of structural scenarios, node embeddings find relevance in non-structural domains, exemplified by document networks [32], chemistry [18], and computer vision [102]. In the context of a document network, nodes could represent words, sentences, paragraphs, or entire documents, each carrying distinct semantic information. Tang et al. [32] leverage both labeled and word information within a heterogeneous text network, constructing bipartite networks for words, documents, and labels. The embeddings are then learned by minimizing the sum of their respective objective functions. In the realm of computer vision, Xu et al. [102] employ a graph inference module on a detected set of objects within an image. Through iterative message passing on the constructed graph, incorporating edge and node features, the module learns node embeddings and edge embeddings. The resulting scene graph encompasses objects, object categories, and relationships between objects, thereby enhancing the comprehension of visual scenes.

B. Edge Embedding

Edges represent another fundamental constituent of graphs, and acquiring embeddings for edges holds pivotal significance for edgecentric tasks while concurrently bolstering the efficacy of nodecentric tasks.

Contemporary methodologies for learning edge embeddings often revolve around the relationships between connected nodes [13], [103], [104]. For instance, QA-GNN [13] initiates the process by learning relation embeddings based on the type embeddings associated with linked nodes. Subsequently, it computes messages between two nodes, integrating both node and relation embeddings.

A prevalent approach for learning edge embeddings from node embeddings involves constructing the line graph to reflect edge connections and updating edge embeddings based on the line graph's adjacency matrix. For example, CensNet [104] defines the edge adjacency matrix as follows:

$$\tilde{A}_{e} = D_{e}^{-\frac{1}{2}} \left(A_{e} + I_{N_{e}} \right) D_{e}^{-\frac{1}{2}}, \tag{10}$$

Here, D_e signifies the degree matrix of $A_e + I_{N_e}$. Subsequently, the propagation of edge features is executed as follows:

$$H_e^{(l+1)} = \sigma \left(T^T \Phi \left(H_v^{(l)} P_v \right) T \odot \tilde{A}_e H_e^{(l)} W_e \right), \qquad (11)$$

where the matrix $T \in \mathcal{R}^{N_v \times N_e}$ denotes a binary transformation matrix, with $T_{i,m}$ representing the connection between edge m and node i. Additionally, P_v stands for the learned weight for nodes.

C. Graph Embedding

Graph embedding, distinct from substructure embedding, encapsulates the structural attributes of an entire graph within a latent vector space. Graph pooling stands out as a widely employed technique for acquiring graph embeddings, with two primary approaches: graph coarsening and node selection. In graph coarsening, nodes undergo clustering, followed by the synthesis of a super node to achieve pooling. Ying et al. [105] introduce a graph pooling module proficient in generating hierarchical representations of graphs. On the other hand, node selection entails the identification of crucial nodes to substitute the original graph. Lee et al. [44], leveraging self-attention, employ the node selection pooling method to learn hierarchical representations with relatively few parameters. They initially compute self-attention scores using graph convolution, given by the expression: $idx = top - rank(Z, \lceil kN \rceil)$, where $k \in (0, 1]$ signifies the pooling ratio. Here, idx represents an indexing operation, and Z_{mask} denotes the feature attention mask. The top $\lceil kN \rceil$ nodes are selected based on the self-attention score represented by Z, and Z_{mask} corresponds to Z_{idx} . The input graph undergoes the following operation: $X' = X_{idx,:}, X_{out} = X' \odot Z_{mask}$, where $X_{idx,:}$ denotes the row-wise indexed feature matrix.

Beyond graph pooling, additional research delves into direct graph representation learning methods. For instance, Pan et al. [106] present an adversarial graph embedding framework adept at encoding a graph into a compact representation.

C. Tasks

In this subsection, we summarize previous works based on their target tasks. Different tasks have different requirements for these methods, which results in significant differences between models.

 Node-based Tasks: A. Node Classification and Clustering Node classification and clustering stand as foundational tasks in graph learning, typically executed based on node embeddings. In the realm of graph representation learning, these tasks are commonly treated as downstream experiments to assess the efficacy of models [36], [107]. Conventional approaches predominantly leverage graph structure to accomplish such tasks [33], [108]. However, augmenting the representation learning process with additional information can yield improved results. For example, Huang et al. [109] incorporate label information to enhance the representation learning of attributed network embeddings. Sun et al. [87] take a different approach by transforming heterogeneous hypergraphs into a sequence of snapshots and applying localized hypergraph convolution to learn node embeddings.

B. Node Ranking

Node ranking constitutes a pivotal facet of graph analysis, holding significant implications for various domains such as viral marketing. Over the years, numerous effective methods have been introduced for node ranking, such as the renowned PageRank algorithm [65], initially devised for web page citation ranking and subsequently instrumental in shaping the Google search engine. Addressing the nuanced fairness concerns in GNNs, Dong et al. [110] present a node ranking framework designed to gauge individual fairness by assessing the similarity between node instances. Moreover, node ranking finds widespread application as a supportive tool for diverse tasks. Notably, Gilbert and Levchenko [111] advocate for vertex ranking as a pivotal strategy in graph compression.

C. Node Similarity

Node similarity encompasses the quantification of similarities between distinct nodes within a graph, constituting a pivotal focus in node-related tasks and finding extensive applications in fields such as information retrieval. Jeh and Widom [98] delve into measuring the structural context similarity based on node relationships, wherein nodes signify items in the textual context. Besides, Zhang et al. [112] introduce a distributed framework aimed at capturing graph structure correlations and node attribute similarities. Their approach integrates node attribute similarity into the original graph, forming a hybrid graph, and subsequently employs a random walk with restart method for node similarity search. Node similarity can also be used to assist other tasks. For instance, Saxena et al. [113] contribute to the field by employing node similarity and network structure to learn efficient embedding for link prediction.

2) Edge-based Tasks: Link Prediction. Link prediction seeks to unveil latent connections between nodes, a task of paramount importance with widespread applicability in real-world domains, including medicine and biology [105]. Over the years, numerous enhanced methods for link prediction have been proposed. Clauset et al. [114] introduce a methodology leveraging network data to infer hierarchies within networks, replicating the topological properties and predicting missing links based on the properties of network hierarchies. Zhu et al. [115] integrate the Bellman-Ford algorithm into the GNN framework to enhance link prediction tasks. Among various scenarios, social networks stand out as a well-known domain for link prediction applications. Xu et al. [116] define two distinct types of links, learning two representations for each node, thereby aiding link prediction through the extraction of diverse semantic information pertaining to links within social networks.

3) Graph-based Tasks: A. Community Detection

Community detection is a research area that focuses on identifying locally densely connected subgraphs by clustering nodes based on one or more features. This field has been extensively studied since Newman proposed the concept of modularity [81]. One approach to modeling dynamic community structure is the classical stochastic block model-based optimization approach proposed by Anagnostopoulos et al. [117]. Another approach, proposed by Chen et al. [118], involves modifying GNNs by adding non-traceback operators, which allow them to exploit edge adjacency information for community detection. GNNs are also useful for detecting overlapping communities due to their ability to handle complex networks [119]. This is particularly important because communities in real-world graphs are often not disjointed.

B. Graph Classification

Graph classification is a technique that aggregates all node data into a vector representing the entire graph structure for classification, which is similar to node classification. Employing pooling is a common approach to preserving the structural information of the graph. For example, Hamilton et al. [38] apply an element-wise maxpooling operation to aggregate information across neighbors. Ying et al. [105] introduce a differentiable pooling method for GNNs to extract complex, hierarchical structures of real-world graphs. For multitask graph classification tasks, Pan et al. [120] propose an algorithm that classifies each subgraph feature into one of three categories shared by specific tasks.

II. METHODS

In this section, we categorize methods into two primary types: traditional models and graph neural networks. Traditional models can be further classified into three types: matrix factorization, random walk-based, and autoencoder-based models. Initially, we survey traditional models, some of which remain active or are integrated with GNNs in contemporary research, providing valuable insights for current models. GNNs typically demonstrate heightened expressivity and superior performance in comparison to traditional models. The section concludes by addressing two facets of GNNs.

A. Matrix Factorization

Factorization-based algorithms [33], [121], [122] derive node embeddings through the decomposition of matrices measuring the probabilities of node connections. These matrices can manifest in various forms, including the node adjacency matrix, Laplace matrix, node transfer probability matrix, Katz similarity matrix, and others. For instance, Cao et al. introduce GraRep [33] for learning node representations in weighted graphs. Their method integrates global structural information, encapsulating long-distance relationships and distinct connections between nodes. Drawing inspiration from the skip-gram model [123], they construct a probability transition matrix, ultimately quantifying relationships between vertices. Moreover, the effective and efficient implementation of factorization on these matrices is imperative. Ahmed et al. [121] propose GF, the inaugural method to obtain a graph embedding in O(|E|) time. GF achieves this by factorizing the adjacency matrix while minimizing the following loss function:

$$\phi(Y,\lambda) = \frac{1}{2} \sum_{(i,j)\in E} (W_{ij} - \langle Y_i, Y_j \rangle)^2 + \frac{\lambda}{2} \sum_i ||Y_i||^2 , \quad (12)$$

where W_{ij} represents the edge weight between nodes (i, j), replaceable as the inner product of the two nodes. Y_i, Y_j denote the representations of nodes *i* and *j*, respectively, and λ is the regularization coefficient. Ou et al. [122] propose HOPE, perceived as an improvement on GF. The key idea of HOPE is to preserve asymmetric transitivity, capturing structural information in graphs. The approach introduces a class of high-order proximity measurements and then employs a time-efficient generalized SVD for their solution.

B. Random Walks

The random walk-based approach entails sampling a graph with an extensive array of paths, revealing the contextual information of connected vertices. These paths are generated by initiating walks from randomly selected initial nodes. Once the paths are established, a sequence of probabilistic models can be applied to these randomly sampled paths for learning node representations. Methods employing the random walk approach can be categorized into two groups: structure-based random walks and auxiliary information-based random walks.

1) Structure-Based Random Walks: In practical applications, numerous networks solely possess structural information while lacking vertex attribute data. The identification of graph structure details, such as pivotal nodes and latent connections, becomes challenging in the absence of vertex information. A proficient approach to address this challenge is through structure-based random walks.

Taking inspiration from Word2vec [124], Perozzi et al. [125] introduce DeepWalk as a technique for capturing the relational links between nodes in a graph data structure. DeepWalk comprises two modules: random sampling on graphs to generate node sequences and training a skip-gram model for obtaining node embeddings. To encompass the diversity of connection patterns in the network, Grover et al. [35] propose node2vec, which generates neighbor sequences by sampling nodes with varying probabilities. Specifically, it allows the sample strategy to be biased towards depth-first search or breadth-first search. Modern random walk algorithms typically incorporate a restart strategy. For instance, Zhang et al. [89] employ a random walk with a restart strategy to sample heterogeneous neighbors.

2) Auxiliary Information-based Random Walks: Auxiliary information-based random walks are introduced to leverage the attribute information associated with nodes. For instance, Yang et al. [34] present a semi-supervised graph learning framework tailored for nodes with attribute information. They initially sample pairs of instances and contexts using a random walk and subsequently formulate a loss function based on these pairs. The context is designed to jointly model both graph structure information and label information. Given that the predicted label is contingent on the input attributes of nodes, the sampled distribution encompasses both graph structure information.

C. Autoencoder-based methods

Graph Autoencoders (GAEs) employ an encoder to project the original graph into low-dimensional representations, which are then processed by a decoder for graph reconstruction. By minimizing the reconstruction loss, the learned representations encapsulate topological information, rendering them valuable for downstream tasks. For instance, Cao et al. [126] leverage stacked denoising autoencoders to encode and decode positive point-wise mutual information (PPMI) matrices using multilayer perceptrons. In contrast to previous approaches, Hamilton et al. [38] utilize two graph convolutional layers to encode node features. Velickovic et al. [127] enhance local network embeddings to capture global structural information by maximizing local mutual information. Rather than solely reconstructing the graph adjacency matrix, which may lead to overfitting, Kipf et al. [37] propose VGAE, a variational version of VAE (Variational Autoencoder), to learn the data distribution. VGAE posits that the empirical distribution q(Z|X, A) should closely align with the prior distribution p(Z).

When dealing with multiple graphs, GAE can learn the distribution of graph generations by encoding the graph as a hidden representation and decoding the graph structure from a given hidden representation. Simonovsky and Komodakis [128] introduce GraphVAE, which models the existence of nodes and edges as independent random variables. By assuming the posterior distribution $q_{\phi}(z|G)$ defined by an encoder and the generative distribution $p_{\theta}(G|z)$ defined by a decoder, GraphVAE optimizes the variational lower bound.

$$L(\phi, \theta; G) = E_{q_{\phi}(z|G)} \left[-\log p_{\theta}(G \mid \mathbf{z}) \right] + KL \left[q_{\phi}(\mathbf{z} \mid G) \| p(\mathbf{z}) \right],$$
(13)

where p(z) follows a Gaussian prior, and ϕ and θ are learnable parameters. Utilizing a Convolutional Graph Neural Network (ConvGNN) as the encoder and a simple multi-layer perceptron as the decoder, GraphVAE generates a graph complete with its adjacency matrix, node attributes, and edge attributes.

D. Graph Neural Networks

Graph Neural Networks (GNNs) leverage deep neural networks to capture message-passing dynamics on graphs, demonstrating remarkable efficacy across diverse tasks and contexts. Existing methodologies can be categorized into two primary domains: learning and inference. The former encompasses investigations into the incorporation of supervisory signals within GNN frameworks. The latter encompasses prior studies exploring the capacity of GNNs to infer unseen graphs.

1) Learning Perspective: A. Supervised Methods.

Most Graph Neural Networks (GNNs) are trained through supervised signals, which encompass node labels [5], [129], edge labels [42], [130], and graph labels [120], [131], representing various properties of graphs. Analogous to conventional supervised learning, supervised graph learning employs cross-entropy and mean squared error (MSE) for classification and regression tasks. For instance, Peng et al. [131] introduce a motif-based attentional graph convolutional neural network for the classification of chemical compounds. Zhao et al. [129] construct an enterprise knowledge graph with nodes representing companies and persons, optimizing their proposed model with cross-entropy loss: $\mathcal{L} = -\sum_{i \in \mathcal{Y}_L} y_i \log(\tilde{y}_i)$. The labels indicate the state of the companies, distinguishing between bankruptcy and ongoing operations.

B. Semi-supervised Methods.

Semi-supervised learning concurrently employs both labeled and unlabeled data, proving particularly beneficial in scenarios where only a limited number of samples are labeled, and the majority remain unlabeled. Hu et al. [132] introduce HGAT, a method designed for semi-supervised short text classification. HGAT efficiently utilizes sparse labeled data and abundant unlabeled data through information propagation across a graph. The approach offers a versatile framework for modeling short texts, enabling the incorporation of diverse additional information types and the capture of their relations to address semantic sparsity. Graph-based Semi-Supervised Learning (SSL) seeks to extend labels from a small set of labeled data to a larger pool of unlabeled data using graph structures. Wan et al. [133] propose a SSL algorithm based on GCN to enhance supervision signals by leveraging both data similarities and graph structure. Jiang et al. [134] introduce GLCN, a method that combines a semi-supervised learning approach with a GCN model to perform tag classification.

C. Self-supervised Methods

Self-supervised learning methods primarily employ auxiliary tasks to extract supervised information from large-scale unsupervised data and subsequently train the network using this constructed supervised information. There are four main types of self-supervised methods suitable for graphs. The first type utilizes node feature similarity clustering to obtain pseudo tags and achieve self-supervised training. For instance, M3S [135] leverages the DeepCluster technique [136], a popular form of self-supervised learning. It introduces a corresponding alignment mechanism in the embedding space to refine the Multi-Stage Training Framework. The alignment mechanism aims to transform the categories in clustering into the classes in classification. Specifically, the aligned class is calculated as follows:

$$c^{(l)} = \arg\min_{m} \|v_l - \mu_m\|^2, \qquad (14)$$

where μ_m refers to the center of class m in labeled data, and v_l is the center of cluster l in unlabeled data. The second type constructs a supervision signal based on the correlation within the input data or context connections to achieve self-supervised training. Wu et al. [47] propose SGL, enhancing node representation learning by exploring internal relationships between nodes and building supervisory signals based on internal correlations of input data. The third involves masking the node features of the center node and reconstructing the node features of the center node using the features of its neighbors. The reconstruction error serves as the self-supervised loss function for model optimization and training

[137]. The fourth type combines multi-view learning, constructs the contrast loss function for self-supervised training on the graph. For instance, Wang et al. [138] propose HeCo, which leverages network schema and meta-path structure as two different views for cross-view contrast learning. HeCo employs a view mask mechanism to extract positive and negative embeddings from both views, enabling cooperative and mutually supervised learning between the two views.

D. Unsupervised Methods

Unsupervised learning entails deriving statistical rules or the intrinsic structure of data from unlabeled data, employing techniques such as clustering, dimension reduction, and probability estimation. Unsupervised learning on graphs shares similarities with self-supervised learning on graphs, where models are optimized using cross-entropy loss, contrast loss, or their variants. For instance, Kipf et al. [139] propose NRI, optimizing the reconstruction error and Kullback-Leibler divergence during the training process. Additionally, some models use combinatorial loss functions to optimize unsupervised graph learning. Tang et al. [140] introduce LUFS, leveraging the concept of pseudo-class labels to guide unsupervised learning. The optimization of the model is defined by:

$$\min_{\mathbf{W}} \operatorname{Tr} \left(\mathbf{W}^{\top} \mathbf{X} \mathbf{L} \mathbf{X}^{\top} \mathbf{W} \right) + \beta \|\mathbf{W}\|_{2,1} + \alpha \operatorname{Tr} \left(\mathbf{W}^{\top} \mathbf{X} \left(\mathbf{I}_{n} - \mathbf{F} \mathbf{F}^{\top} \right) \mathbf{X}^{\top} \mathbf{W} \right) ,$$
(15)

where **F** is the weighted social dimension indicator matrix. $\mathbf{X} = (\mathbf{x}_1, \mathbf{x}_2, \dots, \mathbf{x}_n) \in \mathbb{R}^{m \times n}$ is the conventional representation of the node set $\mathbf{u} = \{u_1, u_2, \dots, u_n\}$. The mapping matrix $\mathbf{W} \in \mathbb{R}^{m \times c}$ assigns each data point a pseudo-class label, where *c* is the number of pseudo-class labels. The pseudo-class label indicator matrix is $\mathbf{Y} = \mathbf{W}^{\top} \operatorname{diag}(\mathbf{s}) \mathbf{X} \in \mathbb{R}^{c \times n}$.

2) Inference Perspective: A. Transductive Methods

Definition 8. *Transductive GNNs* Given a graph $G = (\mathcal{V}, \mathcal{E})$, label information \mathcal{Y} and Transductive Graph Neural Networks (TGNNs). TGNNs' training and testing processes are all performed on \mathcal{G} with $\mathcal{Y}_{train}, \mathcal{Y}_{test} \subseteq \mathcal{Y}$ and $\mathcal{Y}_{train} \cap \mathcal{Y}_{test} = \emptyset$.

Transductive learning, as defined in Definition 8, entails leveraging existing knowledge to make predictions on a given dataset. In the context of TGNNs, this involves training the model using both training and test set data, followed by evaluating the model's performance on the test set. In essence, transductive learning is the utilization of known information to make predictions on new data [1], [47].

B. Inductive Methods

Definition 9. *Inductive GNNs* Given Transductive Graph Neural Networks (IGNNs), IGNNs' training and testing are performed on different graphs (i.e., $G_{train} \cap G_{test} = \emptyset$).

Inductive learning, as defined in Definition 9, involves the learning process without utilizing test set or validation set samples during training, or in cases where these sets are not visible during training. The distinct advantage of IGNNs lies in their ability to leverage information from known nodes to generate embeddings for unknown nodes. A notable illustration of inductive learning on graphs is GraphSAGE [38], a versatile inductive framework that computes node representations by sampling neighborhoods of each node and employing a specific aggregator for effective information fusion. This approach efficiently generates node embeddings for previously unseen data, incorporating node feature information such as text attributes [118]. In contrast to GraphSAGE [38], FastGCN [39] by Chen et al. interprets graph convolutions as integral transforms of embedding functions and independently samples nodes in each layer. Another inductive model, GraIL [141] by Teru et al., reasons over local subgraph structures, enabling generalization to unseen entities and graphs after training. Traditional inductive learning approaches, like node2vec [35], can also be employed for this purpose.

There are works that address both transductive and inductive learning, employing various datasets and learning settings. For instance, Velickovic et al. [40] applied a two-layer GAT model to three standard citation network benchmark datasets (Cora, Citeseer, and Pubmed) for transductive learning tasks. Conversely, for inductive learning tasks on graphs, they employed a three-layer GAT model on the PPI dataset. Yang et al. [34] took a distinct approach to handle this dual challenge. They partitioned instances in each dataset into three categories: labeled data, unlabeled data, and test data. Inductive methods were trained on labeled and unlabeled data and tested on the test data. Transductive methods were trained on labeled and unlabeled data, and tested on the test data without labels. Although the same datasets were used, in the transductive variant, class labels were determined by both the learned embeddings and input feature vectors. In the inductive setting, embeddings were defined as a parametric function of the feature vectors, enabling predictions on instances not encountered during training.

E. Research Trends

We present notable methodologies, examining their citations in Table III. A thorough analysis of the table reveals a historical evolution in the focus of graph learning research. Early endeavors delved into the intrinsic characteristics of graphs, highlighting elements like homophily [1] and dynamics [45]. During this phase, various graph-centric tasks, including community detection [143], link prediction [147], and influence maximization [30], were proposed. In contemporary research, there is a discernible shift towards addressing the effective modeling and solution of these fundamental problems [36], [40]. Moreover, an upsurge in works focusing on Large Language Models (LLMs) has transpired in recent months. This trend underscores a growing interest in augmenting LLMs with graph learning methodologies to bolster their reasoning capabilities.

Figure 5 delineates active authors in the realm of graph learning, providing insights into influential contributors based on their publication volumes in premier conferences. Notably, the prevalence of GNNs is evident, particularly in applications related to recommendation systems and language models. While this attests to the natural alignment of these scenarios with graph modeling, it also underscores the need for more exploration in underrepresented domains, such as Fintech and interpretability, warranting heightened attention and investigation.



Fig. 5: Active authors of graph learning at top conferences.

III. LLMS AND GL

Large Language Models (LLMs) have garnered substantial acclaim within both academic circles and industry due to their remarkable advancements. However, despite their prowess, LLMs exhibit imperfections, prompting the exploration of GL as a means to leverage structural data and address certain weaknesses.

Originating from Pre-trained Language Models (PLMs), LLMs inherit extensive knowledge from encyclopedic and commonsense

TABLE III: REPRESENTATIVE WORKS	S IN TERMS OF CITATIONS
---------------------------------	-------------------------

Title	Venue	Year	Citation
Emergence of scaling in random networks [142]	Science	1999	43997
Semi-supervised classification with graph convolutional networks [36]	ICLR	2016	24085
Birds of a feather: Homophily in social networks [1]	Annual Review of Sociology	2001	22083
Community structure in social and biological networks [143]	PNAS	2002	18353
The pagerank citation ranking: Bringing order to the web [65]	WWW	1999	17952
Finding and evaluating community structure in networks [144]	Physical Review E	2004	16507
Community detection in graphs [145]	Physics Reports	2010	11717
Maximizing the spread of influence through a social network [30]	KDD	2003	9835
Convolutional neural networks on graphs with fast localized spectral filtering [146]	NeurIPS	2016	7149
The link prediction problem for social networks [147]	CIKM	2003	6810
Translating Embeddings for Modeling Multi-relational data [148]	NeurIPS	2013	6742
Graph attention networks [40]	ICLR	2017	6347
The graph neural network model [28]	IEEE Transactions on Neural Networks	2008	5959
Neural message passing for quantum chemistry [149]	ICML	2017	5686
Finding community structure in networks using the eigenvectors of matrices [150]	Physical review E	2006	5406
Line: Largescale information network embedding [151]	WWW	2015	5395
Spectral networks and locally connected networks on graphs [152]	ICLR	2013	4834
How powerful are graph neural networks? [153]	ICLR	2018	4803
The emerging field of signal processing on graphs: Extending high-dimensionaldata analysis to networks and other irregular domains ^[154]	IEEE Signal Processing Magazine	2013	3837
Friends and neighbors on the web [155]	Social Networks	2003	3558
Graph embedding and extensions: A general framework for dimensionality reduction [156]	TPAMI	2006	3503
Convolutional networks on graphs for learning molecular fingerprints [157]	NeurIPS	2015	3444
Knowledge graph embedding by translating on hyperplanes [158]	AAAI	2014	3276
Graphs over time: densification laws, shrinking diameters and possible explanations [159]	KDD	2005	3107
Graph evolution: Densification and shrinking diameters [160]	TKDD	2007	3055
The dynamics of viral marketing [161]	ACM Transactions on the Web	2007	3032
Social structure from multiple networks. i. blockmodels of roles and positions [162]	American Journal of Sociology	1976	2946
A measure of betweenness centrality based on random walks [163]	Social Networks	2005	2806
Detecting community structure in networks [164]	The European Physical Journal B	2004	2735
Simrank: a measure of structural-context similarity [98]	KDD	2002	2612

Source: Google Scholar, update time: 2023-06-07.

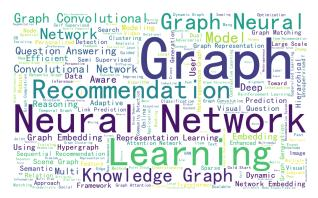


Fig. 6: High-frequency words in graph learning.

corpora, empowering them to excel in various natural language processing (NLP) tasks such as question answering and sentiment analysis. Despite these capabilities, most PLMs encounter limitations in domain-specific tasks [166]. An effective strategy to mitigate this limitation involves augmenting PLMs with structured knowledge [167]. Furthermore, incorporating structured knowledge has demonstrated notable efficacy in enhancing the interpretability of PLMs' outputs [168]. Despite the heightened resource requirements, including extensive training data and computing resources, LLMs have achieved unprecedented superiority across a spectrum of NLP tasks. In this section, we first illustrate how graph structural knowledge contributes to enhancing conventional PLMs. Subsequently, we delve into the integration of graph learning with Large Language Models (LLMs). The comprehensive structure of this section is depicted in Figure 8.

A. Vanilla Pre-trained Language Models

Vanilla Pre-trained Language Models are constructed upon the transformer architecture and trained on a diverse corpus, rendering them versatile for a range of downstream tasks through fine-tuning. In the subsequent sections, we delineate the most recent and representative methodologies across distinct tasks, wherein the incorporation of structural knowledge proves instrumental in enhancing the performance of these vanilla PLMs. This includes methodologies specifically tailored for particular tasks as well as task-agnostic approaches.

1) Models for Specific Tasks: Vanilla PLMs are extensively employed in the Question Answering (QA) task, as evidenced by studies such as [169]–[171]. In this context, leveraging structural knowledge becomes pivotal for enhancing the efficacy of PLMs. For instance, many existing methodologies exhibit limitations in capturing latent relationships between concepts. Addressing this gap, Zhang et al. [167] introduce GREASELM, a methodology that integrates representations from both vanilla PLMs and GNNs. LinkBERT [169] adopts a similar approach, enhancing the capacity of PLMs by learning links between documents. DRAGON [170] is also designed to learn a comprehensive fusion of text and Knowledge Graphs (KGs) at scale.

Moreover, certain models are specifically tailored for distinct scenarios. In the realm of passage re-ranking, where the goal is to improve the retrieval of relevant information, methods relying solely on vanilla PLMs struggle with vocabulary mismatches and lack domain-specific knowledge. To address this, Dong et al. propose KERM [172], a methodology that introduces explicit knowledge to vanilla PLMs. KERM employs a reliable knowledge meta-graph derived from noisy and incomplete knowledge graphs. This metagraph, along with vanilla Graph-based Language Models (GLMs), serves as two encoders contributing to the final outputs. Additionally, Saha et al. [173] identify challenges with vanilla PLMs in generating structured outputs that align with graph constraints and maintain

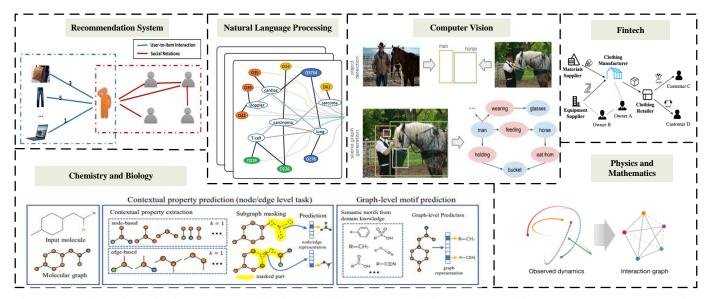


Fig. 7: Examples of applications. These applications include Recommendation System [165], Natural Language Processing [14], Computer Vision [102], Fintech [9], Chemistry and Biology [18], Physics and Mathematics [139].

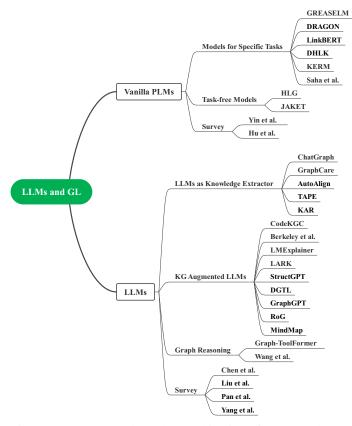


Fig. 8: Current research on the combination of LLMs and GL.

semantic correctness, especially when confronted with limited supervision. To overcome this, they introduce a graph perturbation method and combine it with Max-Margin and InfoNCE losses, leading to substantial performance improvements.

2) Task-free Models: Task-free methodologies, independent of task-specific fine-tuning, constitute another avenue in advancing PLMs. A noteworthy example is the work by Yu et al. [174], who introduce JAKET, a joint pre-training framework that seamlessly

integrates both vanilla PLMs and GNNs. This design exhibits commendable performance across various knowledge-aware NLP tasks. Furthermore, HLG [175] represents a task-free enhancement module dedicated to fortifying Chinese PLMs by incorporating linguistic knowledge. HLG adopts a unique approach by constructing a heterogeneous graph and utilizing a GNN to capture the intricate structure of Chinese linguistics.

For a more comprehensive exploration of the synergy between Knowledge Graphs (KGs) and PLMs, interested readers are directed to additional surveys in the literature [166], [176].

B. Large Language Models

In contrast to vanilla Pre-trained Language Models, Large Language Models (LLMs) are trained on vast datasets, boasting billions of parameters, exemplified by models like OPT (175 billion parameters) [177], PaLM 2 [178], and GPT-4 [179]. The substantial parameter count equips LLMs with the capacity to address intricate problems, yielding remarkable performance across a spectrum of tasks, including multi-modal domains. Numerous methodologies have recently emerged to fully exploit the capabilities of LLMs. We categorize these endeavors under the theme of "LLMs as Knowledge Extractors," where LLMs serve as knowledge extractors, contributing to or enhancing downstream tasks. Despite their superior performance, LLMs encounter challenges akin to PLMs, such as the lack of factual knowledge and an understanding of latent relationships between entities. Consequently, structured knowledge remains pivotal in mitigating these shortcomings. It is noteworthy that integrating structured knowledge with LLMs differs from analogous efforts with PLMs, primarily due to the complexity of fine-tuning LLMs to train new end-to-end models. The two principal methods for combining structured knowledge with LLMs are illustrated in Figure 9. Furthermore, researchers are exploring various dimensions regarding how knowledge graphs can augment LLMs beyond these mainstream approaches.

1) LLMs as Knowledge Extractor: A primary approach to leveraging LLMs involves treating them as knowledge extractors for GNNs, minimizing manual efforts while maintaining high accuracy. Illustratively, Shi et al. [168] employ ChatGPT as a knowledge extractor to distill refined and structured information from raw data. Subsequently, this knowledge is fed into a GCN for text classification, concurrently enhancing interpretability. In entity alignment tasks between KGs, Zhang et al. [180] introduce AutoAlign, utilizing

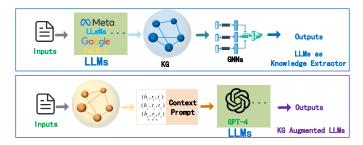


Fig. 9: Current ways to improve LLMs with graphs.

an LLM to extract concepts with similar meanings but different descriptions from two KGs. These extracted concepts form the basis for constructing a predicate-proximity graph. He et al. [181] leverage an LLM for obtaining textual explanations of target nodes in text-attributed graphs, employing zero-shot classification. Subsequently, an LLM-to-LM interpreter is designed to convert these explanations into features for input into GNNs. KAR [182] employs LLMs to extract external knowledge for both users and items in recommendation systems. Additionally, in specialized domains requiring specific expertise, LLMs function as effective knowledge extractors. For instance, GraphCare [183] addresses healthcare prediction, a domain reliant on medical knowledge. In this context, GraphCare extracts knowledge from both LLMs and external biomedical KGs to generate patient-specific KGs. These personalized KGs are then employed for healthcare prediction using GNNs.

2) KG Augmented LLMs: A conventional strategy involves enhancing LLMs with KGs to address issues such as outdated knowledge, the absence of external knowledge, and the generation of hallucinations. KGs play a pivotal role in mitigating these challenges. For instance, Andrus et al. [184] propose extracting an external dynamic KG from the original story text, employing it as a prompt to augment LLMs. Similarly, Bi et al. [185] transform natural language inputs into code-format inputs, leveraging them as schema-aware prompts to enhance LLMs' performance. Addressing the limited context window of LLMs, Choudhary and Reddy [186] introduce LARK, decomposing input queries using KGs and converting them into LLM prompts, resulting in a refined set of answers. Chen et al. [187] propose LMExplainer, utilizing KG and GAT to extract key decision signals of language models. LMExplainer then uses the input context, model-predicted output, trigger sentence, and extracted key components as prompts for LLMs to generate explanations. StructGPT [188] integrates external structured data, such as KGs, tables, and databases, through an iterative Reading-then-Reasoning procedure. DGTL [189] combines the capabilities of LLMs and graph learning by generating text embeddings of given context and utilizing them along with structured information in GNNs to obtain final answers. GraphGPT [190] aligns graph tokens (i.e., nodes and their neighbors) and language tokens (i.e., instructions and node text), combining them as inputs for LLMs to generate answers. Diverging from methods treating KGs solely as factual knowledge bases, RoG [191] synergizes LLMs with KGs for faithful and interpretable reasoning on graphs. RoG generates faithful relation paths grounded by KGs and retrieves valid reasoning paths from KGs as inputs for LLMs. Similarly, MindMap [192] underscores the use of reasoning pathways from KGs to enhance the interpretability of LLM outputs.

3) Graph Reasoning: LLMs have demonstrated proficiency in tasks involving structured inputs, such as code generation. However, their performance falls short in graph learning tasks. To tackle this challenge, Jiawei Zhang introduces Graph-ToolFormer, a framework that instructs LLMs to leverage external graph reasoning API tools [193]. In a related vein, Wang et al. present NLGraph, a comprehensive benchmark designed to evaluate the efficacy of LLMs in solving graph-based problems [194]. Their findings indicate that LLMs exhibit preliminary graph reasoning capabilities but are susceptible to graphs with spurious correlations. Zhu et al. [195] scrutinize the abil-

ities of LLMs in Knowledge Graph (KG) construction and reasoning, determining that while LLMs can address complex problems, they fall behind State-of-the-Art (SOTA) models. Guo et al. [196] contribute to the evaluation of LLMs' proficiency in comprehending graph data, further contributing to the understanding of LLMs' capabilities in the context of graph-based tasks.

We direct readers to additional surveys exploring the integration of KGs and LLMs [197]–[200].

IV. APPLICATIONS

This section provides an overview of the prevalent applications of graph learning within contemporary contexts. These applications span traditional machine learning domains, encompassing recommendation systems, natural language processing, computer vision, and financial technology (FinTech). Furthermore, emergent applications are observed in scientific domains, specifically within the realms of chemistry, biology, physics, and mathematics. To conclude, an encapsulation of widely employed datasets within the field of graph learning is presented.

A. Recommendation System

Recommendation systems function as information filters, suggesting items aligned with users' preferences or needs. Predominant research in this domain has traditionally relied on collaborative filtering and subsequently incorporated deep neural networks. However, in recent years, the pervasive adoption of graph neural network models, leveraging their capacity to effectively represent linked data structures, has become prominent within recommendation systems. Notably, these models excel in capturing intricate relationships between users and products [47], [165].

1) Heterogeneous Graph: Heterogeneous graphs are frequently employed in recommendation systems to model users and items characterized by distinct properties. For instance, Dong et al. [201] undertake link prediction and recommendation tasks across heterogeneous social networks. Shi et al. [202] introduce the notion of semantic paths, wherein weights are assigned to heterogeneous information graphs and meta-paths to enhance the model's ability to seamlessly integrate diverse information. Subsequently, Shi et al. [203] employ an innovative network embedding approach on heterogeneous graphs to explore high-level structural information pertaining to users and items.

2) Hypergraph: The hypergraph serves as a model to elucidate high-order relationships among users and items within the context of recommendation systems. Yu et al. [204] introduce a multi-channel hypergraph convolutional network designed to leverage high-order user relations, such as social connections among users and shared purchasing behaviors. In a similar vein, Yang et al. [205] employ hypergraph neural networks to capture global multibehavior dependencies, relying on the dynamic and heterogeneous relationships existing among users and items. Additionally, Xia et al. [206] propose a hypergraph transformer framework utilizing a self-supervised approach to augment user representation through the incorporation of user-item interactions.

3) Dynamic Graph: The dynamic graph paradigm introduces a temporal dimension into recommendation systems, accounting for the evolving nature of user interactions over time. Addressing the dynamic nature of user behavior in online communities, Song et al. [207] present a recommendation model predicated on a dynamic graph attention network. This network adeptly captures the dynamic shifts in user interests and considers the impact of user interactions in discerning their evolving preferences. Zhang et al. [208] adopt a dynamic graph framework for user sequence recommendation, wherein distinct users' historical sequences are collectively modeled, as opposed to focusing solely on individual user sequences. Furthermore, Yu et al. [209] enhance the contrastive learning methodology and apply it to recommendation systems, thereby augmenting the uniformity of representation learning. This improvement contributes to the robustness and effectiveness of recommendation systems in capturing the temporal dynamics inherent in user preferences.

B. Natural Language Processing

Natural Language Processing (NLP) constitutes a pivotal domain in the field of artificial intelligence, centering its focus on language as the subject of investigation. Its primary objective is to achieve the comprehension and application of human language by machines. Following are some typical research directions.

1) Text Classification: Text classification stands as a foundational challenge in the landscape of NLP research. Addressing the realm of weakly supervised text classification, Peng et al. [82] adeptly devise a model that delineates the graph structure of keywords. Employing GNNs, they further quantify the correlation between keywords, enhancing the nuanced understanding of textual content. In contrast to prevalent applications relying on CNN, Yao et al. [14] introduce the TextGCN model. This model is designed to assimilate representations of both words and documents, offering a distinctive approach to text classification. Correspondingly, Lin et al. [210] embrace a graph-based CNN methodology, strategically employed to capture intricate semantic information over extended distances, thereby contributing to the refinement of text classification outcomes.

2) Information Extraction: Relation extraction constitutes a fundamental pursuit within the domain of information extraction, directed at discerning target relations embedded within textual entities [211]. Endeavors to enhance the efficacy of relation extraction have led to diverse methodological innovations. Rocktaschel et al. [212] introduce a matrix factorization approach to refine the embedding representation of entity pairs and associated relations. This method aims to augment the generalization capacity of relation extraction models. Song et al. [213] present a novel graph-state LSTM model. This model not only captures document graphs but also preserves their inherent structure, mitigating information loss arising from graph fragmentation. Simultaneously, Zhang et al. [214] leverage GCN to extract entity dependencies in text based on the underlying dependency tree. To uphold the precision of information extraction, a novel pruning strategy is introduced. These approaches collectively contribute to the advancement of relation extraction methodologies.

3) Knowledge Graph: The knowledge graph serves as a heterogeneous information network endowed with extensive information [215]–[217]. Its focal emphasis lies in the meticulous representation of nodes and their interrelationships. Addressing the nuanced task of knowledge graph entity typing, Zhao et al. [130] introduce the MRGAT model, specifically designed to capture the intricacies of the constructed heterogeneous relational graph, encompassing three semantic subgraphs. Drawing inspiration from TransE [148], Wang et al. [218] ingeniously conceptualize node relationships as hyperplanes, employing translation techniques to preserve the inherent mapping properties of the original relationships. Schlichtkrull et al. [17] leverage the R-GCN model to adeptly model relational data within knowledge bases, particularly for tasks such as link prediction and entity classification. Further advancements include Liu et al.'s [219] refinement of encoding methods and the application of GNN models to inductive knowledge graph completion. To perform joint reasoning between question answering and knowledge graphs, Yasunaga et al. [13] strategically employ GNN methods to learn representations on the joint composition of these two aspects, facilitating integrated reasoning.

4) Question Answering: Question answering is a crucial task in natural language generation. Zhang et al. [167] integrate PLMs and GNN for encoding to capture language contextual relations. Furthermore, the exploration of visual question answering has emerged as a prominent research focus in recent years. Teney et al. [220] develop a graph structure based deep neural network to model the scene objects and the question words, instead of using CNN or LSTM. In the domain of 'fact-based' question answering, Narasimhan et al. [221] undertake the modeling of entity graphs utilizing Graph Convolutional Networks (GCN). This methodology facilitates sophisticated reasoning about answers within fact-centric contexts.

C. Computer Vision

Graph-structured data finds widespread application in diverse computer vision tasks, spanning images, videos, and icons. Researchers have extensively investigated the utility of graph structures across various facets, notably in scene graph generation and object recognition.

The Scene Graph, characterized as a directed graph, encapsulates the semantic essence of a scene, with nodes denoting objects and edges signifying the relationships between these objects. Xu et al. [102] contribute an end-to-end model adept at generating a structured scene representation from input images utilizing scene graphs. Yang et al. [222] present Graph R-CNN, an adept and efficient model for detecting objects and their interrelations in images. Their innovative approach introduces an attentional Graph Convolutional Network (aGCN) that effectively captures contextual information, enhancing the discernment of relationships between objects.

Moreover, Jain et al. [223] advocate for harnessing the synergy between high-level spatio-temporal graphs and the success of RNNs in sequence learning. Wang et al. [224] introduce EdgeConv, which operates on dynamically computed graphs at each layer, proving advantageous for CNN-based high-level tasks on point clouds, encompassing tasks such as classification and segmentation. Sarlin et al. [12] propose SuperGlue, a neural network designed for matching two sets of local features by concurrently identifying correspondences and rejecting non-matchable points. This approach facilitates joint reasoning about the underlying 3D scene and the assignment of features.

D. FinTech

Fintech, an amalgamation of artificial intelligence and other computational technologies, delineates the strategic utilization of these tools within the conventional financial industry to enhance operational efficacy and effectiveness. The financial market, comprising enterprises, individuals, and regulatory entities, inherently manifests as an extensive and intricate network, meriting comprehensive exploration. Consequently, graph learning has emerged as a prevalent methodology within the Fintech domain, with particular emphasis on two principal facets: corporate entities and individual stakeholders.

1) Company Aspect: A. Supply Chain Network The supply chain represents a pivotal component of business operations. Addressing the imperative of mitigating visibility challenges within the supply chain, Kosasih and Brintrup [225] employ a GNN methodology to identify potential buyers within the network of automotive transactions. Yang et al. [9] propose a GNN model designed to unearth the intricate supply chain relationships among small and medium-sized enterprises(SMEs), with a specific focus on predicting financial risks. Cheng and Li [226] leverage supply chain dynamics and additional relational information to construct inter-company relationships. Subsequently, they employ GAT to model the spillover effects on a company's momentum, enhancing the precision of stock movement predictions.

B. Guarantee Network The guarantee network predominantly arises from mutual guarantees among SMEs, contributing to the enhancement of credit ratings. In the context of monitoring potential default risks within the guarantee network, Cheng et al. [227] propose to calculate the risk score of contagion chains based on the structured loan data, structured in the form of a graph. Additionally, Cheng et al. [8] employ GAT to acquire node representations within the network. This enables the prediction of default probabilities for a company, taking into consideration both its temporal behavior and its structural position within the guarantee network.

C. Investment-shareholding Relation Network

The treatment of the investment-shareholding relation network as heterogeneous graphs has become a prevailing approach for modeling spillover effects relevant to diverse financial tasks, including stock predictions [226], [228], asset pricing [229], and risk propagation [230]. Grounded in the investment relations within the capital market, Cheng et al. [231] employ GCN to model the intricate relationships between the target company and its affiliated entities within a graph framework, thereby contributing to the prediction of stock movements. Li et al. [232] propose LSTM-RGCN, a model specifically designed to simulate linkages between stocks and enhance predictive efficacy. Zheng et al. [233] propose a heterogeneous-attention-networkbased model, leveraging relational information within available financial networks to address the bankruptcy prediction problem concerning SMEs. Moreover, hypergraph structures have demonstrated utility in the prediction of enterprise risks [129]. Zhang et al. [10] contribute to this paradigm by modeling bank data as a heterogeneous information network. They systematically mine relations within the financial activities of small and micro-enterprise users, particularly in commercial banking service scenarios, to facilitate comprehensive default analysis [230].

2) Individual Aspect: Credit Risk Assessment. Credit risk assessment endeavors to discern and characterize potential instances of fraud or default among users. Cheng et al. [234] propose a spatialtemporal graph attention network method for credit card fraud detection. This method relies on transaction information involving both time and location, wherein attention weights are jointly learned in conjunction with a 3D convolutional network. In addressing the challenge of fraud detection within imbalanced class structures on graphs, Liu et al. [235] adopt a supervised GNN method. Their approach is complemented by a specific sampling strategy, incorporating a label-balanced sampler to establish sub-graphs. Information from chosen neighborhoods is aggregated to formulate the representation of target nodes. Furthermore, Chen and Tsourakakis [236] design an AntiBenford subgraph framework and corresponding algorithm grounded in Benford's law. This framework facilitates the detection of abnormal subgraphs within cryptocurrency transaction networks, thereby enabling the identification of anomalous transaction data.

E. Chemistry and Biology

GNNs have emerged as invaluable tools in the realms of chemistry and biology, particularly in the representation of molecular structures. In the case of molecules, the inherent graph structure becomes a focal point, with atoms and chemical bonds being construed as nodes and edges, respectively.

The domain of molecular representation learning has garnered attention from scholars, exemplified by the work of Coley et al. [237], who treat molecules as undirected graphs with attributed nodes and edges. In a parallel vein, Rong et al. [18] propose the GROVER framework, designed to glean rich structural and semantic information from extensive unlabeled molecular data.

Extending beyond molecules, efforts to model protein structures are notable. Jumper et al. [238] introduce AlphaFold2, a framework for predicting the three-dimensional structures of proteins, employing pair representations transformed into directed edges. Besides, the GraphBind model [239] leverages GNNs to embed latent local patterns encompassing structural and bio-physicochemical characteristics, facilitating the identification of nucleic-acid-binding residues on proteins.

Furthermore, graph learning finds diverse applications in healthcare within the domains of chemistry and biology. For example, Gaudelet et al. [240] provide a comprehensive multidisciplinary review, bridging academia and industry, that explores the manifold applications of graph machine learning in the context of drug discovery and development.

F. Physics and Mathematics

Graph learning within the field of physics is primarily directed towards comprehending physical scenes and dynamic systems. For instance, Sanchez-Gonzalez et al. [15] contribute a novel class of learnable models based on graph networks. These models are designed to incorporate an inductive bias, facilitating object- and relation-centric representations of intricate, dynamical systems. This framework enables a nuanced understanding and interaction with everyday physical scenes. To tackle the limitation of the sparsely discretized data which causes value error, Seo et al. [241] propose SDL and combine it with recurrent graph networks to build PA-DGN, which automatically learns the underlying spatio-temporal dynamics in graph signals. Chen et al. [16] adopt a graph-based metalearning approach to independently predict water quantity and quality variables for river segments within stream networks. This approach takes into account the physical characteristics of stream segments, providing a holistic understanding of river systems. Furthermore, GNNs find application in mathematical problem-solving. For instance, Prates et al. [242] utilize GNNs to address the decision variant of the Traveling Salesperson Problem (TSP), a highly pertinent NP-Complete problem within the realm of mathematics.

G. Datasets

We provide a summary of the most popular datasets in Table IV. Within recommendation systems, the representation of users, items, and their interactions manifests as heterogeneous nodes and edges. This formulation engenders diverse graph types, encompassing bi-typed graphs, hypergraphs, and dynamic graphs. Notably, social networks often exhibit homogeneity, while networks in fintech and academic domains typically manifest heterogeneity in both nodes and edges. In the domains of NLP and CV, graph construction occurs indirectly, rendering the number of nodes and edges contingent upon experimental settings. Conversely, knowledge graphs, a specialized category within NLP, are characterized by knowledge triples. Finally, in the realms of chemistry and biology, both nodes and edges within graphs are endowed with attributes, a distinctive feature that sets them apart from other datasets.

V. FUTURE DIRECTIONS

Despite the achievements of GL, many challenges remain unsolved. In this section, we summarize major trends and challenges, which also serve as future directions of GL. In particular, we identify five directions that are worth considering: incorporating other ML methods, graph scalability, interpretability, expressivity and social effects.

A. Incorporating with Other ML Methods

Reinforcement learning, meta-learning, few-shot learning, and other prominent models within the machine learning paradigm exhibit notable advantages across different domains. These models are progressively being incorporated into the GNN field to address a spectrum of challenges. In the following sections, we primarily delineate three prominent types of integration.

1) Reinforcement Learning: Reinforcement Learning (RL) constitutes a framework encompassing key components such as an agent, environment, state, action, and reward. Within this paradigm, the agent dynamically adjusts its actions in diverse states to optimize the acquisition of maximum rewards, informed by the feedback loop from the environment. Wan et al. [72] introduce MPDRL, a model that employs a multi-hop reasoning strategy within the reinforcement learning framework. This strategy facilitates the inference of promising connections between source and target entities. Das et al. [248] present MINERVA, a neural reinforcement learning algorithm specifically designed to navigate a graph and determine a predicted path for target entities. Meirom et al. [48] propose RLGN, formulating the setup as a sequential decision challenge within a temporal graph process. Confronted with challenges such as an exponential state space, combinatorial action space, and partial observability, they devise an innovative and tractable scheme for controlling dynamical processes on temporal graphs.

Scenarios	Dataset	Nodes	Edges	Description
Recommendation System	Amazon [208] IMDB [32] Flickr [2] LastFM [2]	2.098×10^{7} 1,199,919 499,610 136,420	8.283×10^7 3,782,463 8,545,307 1,685,524	This is a large crawl of product reviews from Amazon. A binary sentiment analysis dataset. A popular photo sharing network on Flicker. Social network of LastFM users from Asia.
NLP	WordNet18 [17] DBpedia [243] FB15k [17] NELL [72] YAGO [72]	$\begin{array}{c} 146,005\\ 3,966,924\\ 14,951\\ 1.7\times10^{6}\\ 1\times10^{6} \end{array}$	$\begin{array}{c} 656,999\\ 13,820,853\\ 1,345\\ 2.4\times10^{6}\\ 1.2\times10^{8} \end{array}$	This dataset includes 18 relations scraped from WordNet. Structured information from Wikipedia. KB relation triples and textual mentions of Freebase entity pairs. This dataset offers the common sense knowledge rules. A KG that augments WordNet.
CV ¹	Visual Genome [102] COCO [11] CAD [223] INRIA Person [244] Cityscapes [245]	38 - 40 -	22 - - -	This dataset connects language and vision using crowdsourced dense image. An object detection, segmentation, key-point detection, and captioning dataset. A dataset comprised of video sequences of humans performing activities. A dataset of images of persons used for pedestrian detection. A database focusing on semantic understanding of urban street scenes.
Fintech	SMEsD [129] DGraph [246] eBay-small [247]	3,976 3,700,550 2.89×10^5	21,818 4,300,999 6.13×10^5	A multiplex enterprise KG consisting of SMEs and related persons in China. This graph represents a realistic user-to-user social network in financial industry. A real transaction network on eBay for fraud detection.
Chemistry and Biology	MUTAG [17] NCI1 [120] PTC [120] Tox21 [18] ENZYMES [105] PROTEINS [105]	$\begin{array}{c} 1.793 \times 10^{4} \\ 2.987 \times 10^{4} \\ 1.456 \times 10^{4} \\ 2.235 \times 10^{4} \\ 3.263 \times 10^{4} \\ 3.906 \times 10^{4} \end{array}$	$\begin{array}{c} 1.979 \times 10^{4} \\ 3.23 \times 10^{4} \\ 1.5 \times 10^{4} \\ 2.332 \times 10^{4} \\ 6.214 \times 10^{4} \\ 7.282 \times 10^{4} \end{array}$	A collection of nitroaromatic compounds. A dataset related to anti-cancer screening. A collection of chemical compounds reporting the carcinogenicity for rats. A dataset represents chemical compounds. A dataset of protein tertiary structures. A dataset of proteins classified as enzymes or non-enzymes.
Academic	Pubmed [36] DBLP [32] MAG240M [3] OAG [5] AMiner [4]	8,341,043 317,080 244,160,499 1,858,395 1,369,055	737,869,083 1,049,866 1,728,364,232 3,965,744 8,650,089	This dataset consists of publications pertaining to diabetes. DBLP collaboration network. An academic graph extracted from Open Graph Benchmark. A large Knowledge Graph unifying Microsoft Academic Graph and Aminer. A large academic network.
Social Network	Google+ [100] YouTube [118] Twitter [116] Livejournal [2]	28,943,739 3,223,589 465,017 4,847,571	462,994,069 9,375,374 834,797 68,993,773	A network contains a snapshot of the Google+ social structure. A network of YouTube users and their friendship connections. A dataset containing information about who follows whom on Twitter. LiveJournal online social network.

TABLE IV: A TABLE OF DATA SUMMARY

¹ The numbers of nodes and links in the CV part are counted per image on average.

2) Meta-Learning: Meta-Learning, colloquially known as learning to learn, is designed to endow models with the capacity to rapidly acquire new tasks based on existing knowledge, thereby enhancing performance in scenarios with limited training data. This paradigm seeks to imbue models with the ability to generalize from previously acquired knowledge, facilitating swift adaptation to novel tasks. For instance, Huang et al. [249] present G-META, a model leveraging local subgraphs to convey subgraph-specific information. Through the utilization of metagramps, G-META expedites the learning of transferable knowledge. Chen et al. [250] propose MetaR, designed for few-shot link prediction. MetaR achieves this through the incorporation of relation-specific meta-information, enabling the model to prioritize and expedite the learning of crucial knowledge elements, corresponding to both the related element and the gradient element in the MetaR framework.

3) Few-shot Learning: Few-shot learning, a specific category within meta-learning applied to supervised learning, is characterized by its focus on scenarios with limited labeled data. The N-way K-shot problem, a canonical challenge in this paradigm, pertains to learning the discrimination of N categories from a dataset comprising $N \times K$ instances. Addressing this challenge, Kim et al. [103] introduce the Edge-Labeling Graph Neural Network (EGNN). In contrast to conventional approaches that learn to predict node labels, EGNN focuses on predicting edge labels within graphs. It

accomplishes this by iteratively updating these labels, leveraging both intra-cluster similarity and inter-cluster dissimilarity. This explicit clustering strategy, as embodied by EGNN, proves instrumental in enabling effective few-shot learning. Implementations of few-shot learning commonly incorporate strategies such as data augmentation [251] and regularization [252].

B. Graph Scalability

Graph neural networks have demonstrated remarkable efficacy in extracting insights from graph-structured data, garnering widespread utilization across diverse domains. Nevertheless, graphs encountered in certain domains pose unique challenges, characterized by both extensive size and heterogeneity, often comprising millions or even billions of vertices and edges of distinct types. To confront this challenge, diverse training models have been advanced, specifically tailored for large-scale graphs. In this manuscript, we delineate prevalent strategies for implementing few-shot learning, with a dedicated emphasis on two pivotal aspects.

1) Mini-batch Training: Mini-batch training is a widely used technique for training large-scale graph data, where only a part of the graph nodes are selected for training each time. Several neighborhood sampling methods have been proposed for mini-batch training, including the most basic method of node sampling [38], as

well as layer sampling [39] and subgraph sampling [5], which are commonly used.

2) Embedding Compression: Node embeddings serve a crucial role in diverse downstream tasks, yet the computational challenges arising from the linear increase in parameters with the number of nodes necessitate effective solutions. In response to this issue, various embedding compression methods have been introduced. Notably, Yeh et al. [253] propose a compression technique that represents each node compactly using a bit vector, as opposed to a floating-point vector. Remarkably, the parameters of this compression method can be concurrently trained with graph neural networks, as demonstrated by Liu et al. [254]. Concurrently, Cui et al. [255] adopt a reinforcement learning agent incorporating an imbalance-aware reward function. This agent strategically samples from both majority and minority classes, subsequently applying a graph coarsening strategy to reduce the search space of the agent.

C. Interpretability

The challenge of interpretability in machine learning is bifurcated based on the perspective of interpretable objects. The first facet involves post-hoc interpretable models designed for existing models [256]. The second facet entails pre-event interpretability models exhibiting both exceptional performance and interpretability in downstream tasks [257]. The interpretability of graph structure data, which incorporates not only node features but also network topology, distinguishes it from conventional machine learning interpretability methods. Post-hoc interpretability presently encompasses two key levels: instance level and model level. Amara et al. [258] introduce a framework to evaluate the explanations provided by current methods.

1) Instance-level interpretability: Instance-level interpretability concentrates on elucidating the interpretability of classification outcomes for a given node. Ying et al. [256] propose a methodology for identifying influential nodes, node characteristics, and critical pathways significantly impacting the classification of a specific node. Dai et al. [259] present an approach that concurrently provides predictions and explanations. Specifically, they utilize K-nearest labeled nodes for each unlabeled node to furnish node classification explanations. Distinguishing itself from existing explainers for GNNs, DIR-GNNs [260] approach GNN interpretability on graph-structured data from a causal perspective.

2) Model-level interpretability: Model-level interpretability directs its focus towards discerning global and generic patterns, treating them as inherent logic governing graph neural network classification. Illustratively, Luo et al. [261] employ RL to iteratively produce subgraphs as global interpretability outcomes. Similarly, Yuan et al. [262] utilize RL to train a graph generator, ensuring that the generated graph patterns optimize specific predictions made by GNNs. Notably, PGExplainer [261] advocates for the parameterization of the explanation generation process, thereby enabling the model to collectively elucidate multiple instances. This innovative approach enhances the interpretability of GNNs by capturing overarching patterns that contribute to their classification decisions.

D. Expressivity

1) Over-smoothing: The issue of over-smoothing poses a significant challenge in GNNs. This problem arises due to the common assumption in GNNs that nodes with similar features tend to be connected, leading to the convergence of node representations after multiple convolutional layers, commonly known as over-smoothing. To address this challenge, two primary methods have been employed. A Model specific Methods

A. Model-specific Methods

Model-specific methods focus on designing specialized anti-oversmoothing modules tailored to specific GNN models. For example, Klicpera et al. [263] integrate the PageRank algorithm with GCN to enhance traditional propagation methods, effectively reducing the number of parameters. This modification enlarges and adjusts the neighborhood, alleviating over-smoothing. Chen et al. [264] introduce GCNII, incorporating initial residual and identity mapping mechanisms to maintain model effectiveness with increased depth. *B. General Methods*

General methods offer greater flexibility, portability, and scalability, as they are not model-specific. Common strategies involve regularization to mitigate over-smoothing effects. Do et al. [265] propose a novel regularization method called DropNode, which randomly removes portions of the graph to decrease overall graph connectivity. Zeng et al. [266] employ a subgraph extractor to exclude noisy nodes, forming a subgraph composed of a small number of crucial neighbor nodes. This subgraph is then transformed into informative representations to prevent over-smoothing across the entire graph.

2) Equivariant GNNs: Graph Neural Networks exhibit diverse architectures, each adhering to the essential principles of invariance or equivariance. Invariance implies that the permutation of nodes within the input graph has no impact on the output, while equivariance denotes that the permutation of the input induces a corresponding permutation in the output. Keriven et al. [267] contribute by constructing networks with a singular hidden layer, incorporating either an invariant or equivariant linear output layer featuring an equivariant linear operator and a pointwise non-linearity. Satorras et al. [268] introduce Equivariant Graph Neural Networks (EGNNs), a novel model designed to exhibit equivariance to rotations, translations, reflections, and permutations, thereby enhancing the network's adaptability to diverse transformations In the domain of molecular dynamics simulations, Batzner et al. [269] present an innovative approach with E(3)-equivariant neural networks, showcasing the efficacy of equivariance principles in capturing complex molecular dynamics.

E. Social Effects

1) Fairness: GNNs have exhibited substantial promise in modeling data structured as graphs. However, akin to other machine learning models, GNNs are susceptible to making predictions influenced by protected sensitive attributes such as skin color and gender. Biases can manifest in two forms within graph-structured data: one mirrors biases prevalent across various data types like tables and texts, while the other is specific to the characteristics of graph-structured data. These biases pose a threat to the fairness of GNNs, introducing potential shortcomings in their predictions.

In addressing fairness concerns in GNNs, various algorithms can be categorized into adversarial debiasing [270], fairness constraints [271], and other methodologies [272]. Dong et al. [270] introduce novel definitions and metrics for quantifying bias in attributed networks. This leads to an optimization objective aimed at mitigating bias, resulting in GNNs trained on less biased data. Song et al. [271] propose GUIDE, a GNN framework operating on individual similarity matrices to learn personalized attention, thereby achieving individual fairness while mitigating group-level disparities. Zhang et al. [272] explore a more general scenario involving quantities of unlabeled data, introducing a novel learning paradigm known as fair semisupervised learning.

2) Privacy: Preserving the privacy of sensitive information within model training sets, particularly in the context of model publication or service provision, is a critical concern. Scholars have dedicated efforts to explore defenses against various privacy attacks. For instance, Hsieh et al. [273] introduce NetFense, a graph perturbation-based approach designed to counter privacy attacks targeting GNNs. NetFense simultaneously ensures the unnoticeability of graph data, maintains the prediction confidence for targeted label classification, and diminishes the prediction confidence associated with private label classification. Wu et al. [274] propose FedPerGNN, a federated GNN framework tailored for privacy-preserving recommendation. This framework leverages decentralized graph mining techniques to enhance privacy safeguards.

VI. CONCLUSION

Graphs play a ubiquitous role in representing complex relationships and structural information in the real world. The integration of deep learning techniques has significantly enhanced the efficiency of graph learning, enabling the modeling of diverse graph types. These encompass conventional social networks such as academic networks and enterprise knowledge graphs, as well as graphs derived from textual, visual, and tabular data. The burgeoning field of graph learning has spurred the creation of numerous works addressing graph-related problems from various perspectives. Despite the existence of influential surveys that have sifted through extensive literature, a comprehensive survey is lacking, one that organically synthesizes previous works in a logical manner. Furthermore, the rapid evolution of this field poses a challenge in covering current applications, emerging trends, and prospective challenges crucial for advancing research in graph learning. To address these gaps, our survey undertakes a meticulous collection and analysis of the latest works, offering insightful recommendations. In this survey, we initially categorize both past and contemporary works based on fundamental graph elements (i.e., nodes, edges, and graph structure), taking into account data models and associated tasks. Subsequently, we categorize representative graph learning methods, incorporating the most recent advancements. Motivated by advancements in Large Language Models (LLMs), our survey critically examines the most recent literature integrating graph learning and LLMs. The exploration commences with an examination of Pre-trained Language Models (PLMs) and subsequently delineates the evolution in the amalgamation of Graph Learning (GL) and LLMs. Notably, the observed trend in contemporary works predominantly involves leveraging LLMs as knowledge extractors to augment downstream tasks or employing Knowledge Graphs (KGs) to address inherent limitations of LLMs. Following this, we consolidate current applications across diverse scenarios. Finally, we present prospective directions for graph learning, offering guidance to stimulate further research in the field.

ACKNOWLEDGMENTS

The research is supported by the National Natural Science Foundation of China under Grant Nos. U1811462, 71725001, 71910107002, 62376227, 61906159, 62176014, 71873108, 62072379, and Sichuan Science and Technology Program under Grant No. 2023NSFSC0032, 2023NSFSC0114, and Guanghua Talent Project of Southwestern University of Finance and Economics, and Financial Innovation Center, SWUFE (Project NO.FIC2022C0008) and "Double-First Class" International Innovation Project (SYL22GJCX08), and Fundamental Research Funds for the Central Universities (JBK2307022).

REFERENCES

- M. McPherson, L. Smith-Lovin, and J. M. Cook, "Birds of a feather: Homophily in social networks," *Annual Review of Sociology*, vol. 27, no. 1, pp. 415–444, 2001.
- [2] Y. Zhang, J. Tang, Z. Yang, J. Pei, and P. S. Yu, "Cosnet: Connecting heterogeneous social networks with local and global consistency," in *KDD*, 2015, pp. 1485–1494.
- [3] W.-L. Chiang, X. Liu, S. Si, Y. Li, S. Bengio, and C.-J. Hsieh, "Cluster-gcn: An efficient algorithm for training deep and large graph convolutional networks," in *KDD*, 2019, pp. 257–266.
- [4] Y. Dong, N. V. Chawla, and A. Swami, "metapath2vec: Scalable representation learning for heterogeneous networks," in *KDD*, 2017, pp. 135–144.
- [5] Z. Hu, Y. Dong, K. Wang, and Y. Sun, "Heterogeneous graph transformer," in WWW, 2020.
- [6] J. Tang, X. Hu, and H. Liu, "Social recommendation: a review," Social Network Analysis and Mining, vol. 3, no. 4, pp. 1113–1133, Jan. 2013.
- [7] W. Hao, L. Defu, T. Hanghang, L. Qi, H. Zhenya, and C. Enhong, "Hypersorec: Exploiting hyperbolic user and item representations with multiple aspects for social-aware recommendation," ACM TOIS, 2022.
- [8] D. Cheng, Z. Niu, and L. Zhang, "Delinquent events prediction in temporal networked-guarantee loans," *TNNLS*, 2020.
- [9] S. Yang, Z. Zhang, J. Zhou, Y. Wang, W. Sun, X. Zhong, Y. Fang, Q. Yu, and Y. Qi, "Financial risk analysis for smes with graph-based supply chain mining," in *IJCAI*, 2021, pp. 4661–4667.
- [10] Z. Zhang, Y. Ji, J. Shen, X. Zhang, and G. Yang, "Heterogeneous information network based default analysis on banking micro and small enterprise users," *arXiv*, 2022.

- [12] P.-E. Sarlin, D. DeTone, T. Malisiewicz, and A. Rabinovich, "Superglue: Learning feature matching with graph neural networks," in *CVPR*, 2020, pp. 4938–4947.
- [13] M. Yasunaga, H. Ren, A. Bosselut, P. Liang, and J. Leskovec, "Qa-gnn: Reasoning with language models and knowledge graphs for question answering," *arXiv*, 2021.
- [14] L. Yao, C. Mao, and Y. Luo, "Graph convolutional networks for text classification," in AAAI, vol. 33, no. 01, 2019, pp. 7370–7377.
- [15] A. Sanchez-Gonzalez, N. Heess, J. T. Springenberg, J. Merel, M. Riedmiller, R. Hadsell, and P. Battaglia, "Graph networks as learnable physics engines for inference and control," in *ICML*, 2018, pp. 4470– 4479.
- [16] S. Chen, J. A. Zwart, and X. Jia, "Physics-guided graph meta learning for predicting water temperature and streamflow in stream networks," in *KDD*, 2022, pp. 2752–2761.
- [17] M. Schlichtkrull, T. N. Kipf, P. Bloem, R. van den Berg, I. Titov, and M. Welling, "Modeling relational data with graph convolutional networks," in *ESWC*, 2018, pp. 593–607.
- [18] Y. Rong, Y. Bian, T. Xu, W. Xie, Y. Wei, W. Huang, and J. Huang, "Self-supervised graph transformer on large-scale molecular data," in *NeurIPS*, 2020.
- [19] F. Fouss, A. Pirotte, J.-M. Renders, and M. Saerens, "Random-walk computation of similarities between nodes of a graph with application to collaborative recommendation," *IEEE Transactions on knowledge and data engineering*, vol. 19, no. 3, pp. 355–369, 2007.
- [20] D. Kuang, C. Ding, and H. Park, "Symmetric nonnegative matrix factorization for graph clustering," in *Proceedings of the 2012 SIAM international conference on data mining*. SIAM, 2012, pp. 106–117.
- [21] P. Goyal and E. Ferrara, "Graph embedding techniques, applications, and performance: A survey," KBS, vol. 151, pp. 78–94, 2018.
- [22] J. Zhou, G. Cui, S. Hu, Z. Zhang, C. Yang, Z. Liu, L. Wang, C. Li, and M. Sun, "Graph neural networks: A review of methods and applications," *AI Open*, vol. 1, pp. 57–81, 2020.
- [23] Z. Wu, S. Pan, F. Chen, G. Long, C. Zhang, and S. Y. Philip, "A comprehensive survey on graph neural networks," *TNNLS*, vol. 32, no. 1, pp. 4–24, 2020.
- [24] Y. Liu, M. Jin, S. Pan, C. Zhou, Y. Zheng, F. Xia, and P. Yu, "Graph self-supervised learning: A survey," *TKDE*, 2022.
- [25] X. Xu, N. Yuruk, Z. Feng, and T. A. Schweiger, "Scan: a structural clustering algorithm for networks," in *KDD*, 2007, pp. 824–833.
- [26] Y. Sun, J. Han, X. Yan, P. S. Yu, and T. Wu, "Pathsim: Meta pathbased top-k similarity search in heterogeneous information networks," in *VLDB Endowment*, vol. 4, no. 11, 2011, pp. 992–1003.
- [27] A. Micheli and A. S. Sestito, "A new neural network model for contextual processing of graphs," in *Neural Nets*. Springer, 2005, pp. 10–17.
- [28] F. Scarselli, M. Gori, A. C. Tsoi, and G. Monfardini, "The graph neural network model," *TNNLS*, vol. 20, no. 1, pp. 61–80, 2008.
- [29] G. Karypis and V. Kumar, "Multilevel k-way hypergraph partitioning," VLSI design, vol. 11, no. 3, pp. 285–300, 2000.
- [30] D. Kempe, J. Kleinberg, and É. Tardos, "Maximizing the spread of influence through a social network," in KDD, 2003, pp. 137–146.
- [31] J. J. McAuley and J. Leskovec, "Learning to discover social circles in ego networks," in *NeurIPS*, "2012", pp. 548–56.
- [32] J. Tang, M. Qu, and Q. Mei, "Pte: Predictive text embedding through large-scale heterogeneous text networks," in *KDD*, 2015.
- [33] S. Cao, W. Lu, and Q. Xu, "Grarep: Learning graph representations with global structural information," in CIKM, 2015, pp. 891–900.
- [34] Z. Yang, W. Cohen, and R. Salakhudinov, "Revisiting semi-supervised learning with graph embeddings," in *ICML*, 2016, pp. 40–48.
- [35] A. Grover and J. Leskovec, "Node2vec: Scalable feature learning for networks," in KDD, 2016, pp. 855–864.
- [36] T. N. Kipf and M. Welling, "Semi-supervised classification with graph convolutional networks," in *ICLR*, 2016.
- [37] T. N. Kipf and W. Max, "Variational graph auto-encoders," arXiv, 2016.
- [38] W. L. Hamilton, R. Ying, and J. Leskovec, "Inductive representation learning on large graphs," in *NeurIPS*, 2017, pp. 1025–1035.
- [39] J. Chen, T. Ma, and C. Xiao, "Fastgen: fast learning with graph convolutional networks via importance sampling," in *ICLR*, 2018.
- [40] P. Velickovic, G. Cucurull, A. Casanova, A. Romero, P. Lio, and Y. Bengio, "Graph attention networks," in *Proceedings of ICLR*, 2018.
- [41] K. Tu, P. Cui, X. Wang, F. Wang, and W. Zhu, "Structural deep embedding for hyper-networks," in AAAI, 2018.

- [42] Y. Zhou, S. Wu, C. Jiang, Z. Zhang, D. Dou, R. Jin, and P. Wang, "Density-adaptive local edge representation learning with generative adversarial network multi-label edge classification," in ICDM, 2018, pp. 1464–1469.
- [43] X. Wang, H. Ji, C. Shi, B. Wang, P. Cui, P. Yu, and Y. Ye, "Heterogeneous graph attention network," in WWW, 2019, pp. 2022-2032.
- [44] J. Lee, I. Lee, and J. Kang, "Self-attention graph pooling," in ICML, 2019.
- [45] A. Sankar, Y. Wu, L. Gou, W. Zhang, and H. Yang, "Dysat: Deep neural representation learning on dynamic graphs via self-attention networks," in WSDM, 2020, pp. 519-527.
- [46] J. Zhu, Y. Yan, L. Zhao, M. Heimann, L. Akoglu, and D. Koutra, "Beyond homophily in graph neural networks: Current limitations and effective designs," in NeurIPS, vol. 33, 2020, pp. 7793-7804.
- [47] J. Wu, X. Wang, F. Feng, X. He, L. Chen, J. Lian, and X. Xie, "Selfsupervised graph learning for recommendation," in SIGIR, 2021.
- [48] E. Meirom, H. Maron, S. Mannor, and G. Chechik, "Controlling graph dynamics with reinforcement learning and graph neural networks," in ICML. PMLR, 2021, pp. 7565-7577.
- [49] S. Chen, P.-L. Guhur, M. Tapaswi, C. Schmid, and I. Laptev, "Think global, act local: Dual-scale graph transformer for vision-and-language navigation," in CVPR, 2022, pp. 16537-16547.
- [50] N. Keriven, "Not too little, not too much: a theoretical analysis of graph (over) smoothing," in NeurIPS, 2022.
- [51] J. Peng, Z. Chen, Y. Shao, Y. Shen, L. Chen, and J. Cao, "Sancus: sta le n ess-aware c omm u nication-avoiding full-graph decentralized training in large-scale graph neural networks," in VLDB Endowment, vol. 15, no. 9, pp. 1937-1950, 2022.
- [52] J. Ma, M. Wan, L. Yang, J. Li, B. Hecht, and J. Teevan, "Learning causal effects on hypergraphs," in KDD, 2022, pp. 1202-1212.
- [53] D. Bacciu, F. Errica, A. Micheli, and M. Podda, "A gentle introduction to deep learning for graphs," Neural Networks, vol. 129, pp. 203-221, 2020.
- [54] H. Cai, V. W. Zheng, and K. C.-C. Chang, "A comprehensive survey of graph embedding: Problems, techniques, and applications," IEEE Transactions on Knowledge and Data Engineering, vol. 30, no. 9, pp. 1616-1637, 2018.
- [55] F. Xia, K. Sun, S. Yu, A. Aziz, L. Wan, S. Pan, and H. Liu, "Graph learning: A survey," TAI, vol. 2, no. 2, pp. 109-127, 2021.
- [56] Z. Zhang, P. Cui, and W. Zhu, "Deep learning on graphs: A survey," IEEE, pp. 1-1, 2020.
- [57] C. Shi, Y. Li, J. Zhang, Y. Sun, and S. Y. Philip, "A survey of heterogeneous information network analysis," IEEE, vol. 29, no. 1, pp. 17–37, 2016.
- [58] Q. Wang, Z. Mao, B. Wang, and L. Guo, "Knowledge graph embedding: A survey of approaches and applications," IEEE Transactions on Knowledge and Data Engineering, vol. 29, no. 12, pp. 2724-2743, 2017
- [59] P. Cui, X. Wang, J. Pei, and W. Zhu, "A survey on network embedding," in IEEE, 2018
- [60] G. Kossinets and D. J. Watts, "Origins of homophily in an evolving social network," American sociology, vol. 115, no. 2, pp. 405-450, 2009.
- [61] J. Tang, H. Gao, X. Hu, and H. Liu, "Exploiting homophily effect for trust prediction," in WSDM, 2013, pp. 53-62.
- [62] O. Barranco, C. Lozares, and D. Muntanyola-Saura, "Heterophily in social groups formation: a social network analysis," Quality & Quantity, vol. 53, no. 2, pp. 599-619, 2019.
- [63] S. Chanpuriya and C. Musco, "Simplified graph convolution with heterophily," in NeurIPS, 2022.
- [64] S. Suresh, V. Budde, J. Neville, P. Li, and J. Ma, "Breaking the limit of graph neural networks by improving the assortativity of graphs with local mixing patterns," in KDD, 2021.
- [65] L. Page, S. Brin, R. Motwani, and T. Winograd, "The pagerank citation ranking: Bringing order to the web," Stanford InfoLab, Tech. Rep., 1999
- [66] W. Xing and A. Ghorbani, "Weighted pagerank algorithm," in Proceedings. Second Annual Conference on Communication Networks and Services Research, 2004. IEEE, 2004, pp. 305-314.
- [67] B. Bahmani, A. Chowdhury, and A. Goel, "Fast incremental and personalized pagerank," arXiv preprint arXiv:1006.2880, 2010.
- [68] C. Li, K. Jia, D. Shen, C.-J. R. Shi, and H. Yang, "Hierarchical representation learning for bipartite graphs." in IJCAI, vol. 19, 2019, pp. 2873-2879.
- [69] Y. Zhao, S. Wei, H. Du, X. Chen, Q. Li, F. Zhuang, J. Liu, and G. Kou, "Learning bi-typed multi-relational heterogeneous graph via dual hierarchical attention networks," TKDE, no. 01, pp. 1-12, 2022.

- [70] Y. Zhao, H. Du, Y. Liu, S. Wei, X. Chen, H. Feng, Q. Shuai, Q. Li, F. Zhuang, and G. Kou, "Stock movement prediction based on bityped and hybrid-relational market knowledge graph via dual attention networks," TKDE, 2022.
- [71] A. Vaswani, N. Shazeer, N. Parmar, J. Uszkoreit, L. Jones, A. N. Gomez, Lukasz Kaiser, and I. Polosukhin, "Attention is all you need," in NIPS, 2017, pp. 5998-6008.
- [72] G. Wan, B. Du, S. Pan, and G. Haffari, "Reinforcement learning based meta-path discovery in large-scale heterogeneous information networks," in AAAI, 2020, pp. 6094-6101.
- [73] G. L. Miller, R. Peng, and S. C. Xu, "Parallel graph decompositions using random shifts," in ACM, 2013, pp. 196-203.
- W. Ellens and R. EKooij, "Graph measures and network robustness," [74] arXiv, 2013.
- [75] S. Baswana and S. Sen, "Approximate distance oracles for unweighted graphs in expected o (n 2) time," TALG, vol. 2, no. 4, pp. 557-577, 2006.
- [76] K. Wang, J. An, M. Zhou, Z. Shi, X. Shi, and Q. Kang, "Minorityweighted graph neural network for imbalanced node classification in social networks of internet of people," IEEE Internet of Things Journal, 2022
- [77] W. Zhou, H. Huang, Q.-S. Hua, D. Yu, H. Jin, and X. Fu, "Core decomposition and maintenance in weighted graph," World Wide Web, vol. 24, no. 2, pp. 541-561, 2021.
- [78] H. Toivonen, F. Zhou, A. Hartikainen, and A. Hinkka, "Compression
- of weighted graphs," in *KDD*, 2011, pp. 965–973. I. S. Dhillon, Y. Guan, and B. Kulis, "Weighted graph cuts without eigenvectors a multilevel approach," *IEEE transactions on pattern* [79] analysis and machine intelligence, vol. 29, no. 11, pp. 1944-1957, 2007
- [80] S. Umeyama, "An eigendecomposition approach to weighted graph matching problems," TPAMI, vol. 10, no. 5, pp. 695-703, 1988.
- M. Newman and M. Girvan, "Finding and evaluating community [81] structure in networks." Physical Review E, 2004.
- [82] H. Peng, J. Li, Y. He, Y. Liu, M. Bao, L. Wang, Y. Song, and Q. Yang, "Large-scale hierarchical text classification with recursively regularized deep graph-cnn," in WWW, 2018, pp. 1063-1072.
- [83] L. Shi, Y. Zhang, J. Cheng, and H. Lu, "Skeleton-based action recognition with directed graph neural networks," in CVPR, 2019, pp. 7912-7921.
- [84] Y. Feng, H. You, Z. Zhang, R. Ji, and Y. Gao, "Hypergraph neural networks," in AAAI, 2019, pp. 3558-3565.
- [85] B. Claude, Hypergraphs: combinatorics of finite sets. Elsevier, 1984, vol. 45.
- [86] L. Sun, S. Ji, and J. Ye, "Hypergraph spectral learning for multi-label classification," in KDD, "2008", pp. 668-676.
- [87] X. Sun, H. Yin, B. Liu, H. Chen, J. Cao, Y. Shao, and N. Q. V. Hung, "Heterogeneous hypergraph embedding for graph classification," in WSDM, 2021, pp. 725-733.
- [88] G. St-Onge, I. Iacopini, V. Latora, A. Barrat, G. Petri, A. Allard, and L. Hébert-Dufresne, "Influential groups for seeding and sustaining nonlinear contagion in heterogeneous hypergraphs," Commun. Phys., vol. 5, no. 1, pp. 1-16, 2022.
- [89] C. Zhang, D. Song, C. Huang, A. Swami, and N. V. Chawla, "Heterogeneous graph neural network," in KDD, 2019, pp. 793-803.
- [90] J. Ye, Z. Liu, B. Du, L. Sun, W. Li, Y. Fu, and H. Xiong, "Learning the evolutionary and multi-scale graph structure for multivariate time series forecasting," in KDD, 2022, pp. 2296-2306.
- [91] A. Pareja, G. Domeniconi, J. Chen, T. Ma, T. Suzumura, H. Kanezashi, T. Kaler, T. Schardl, and C. Leiserson, "Evolvegcn: Evolving graph convolutional networks for dynamic graphs," in AAAI, vol. 34, no. 04, 2020, pp. 5363-5370.
- [92] J. Gehring, M. Auli, D. Grangier, D. Yarats, and Y. N. Dauphin, "Convolutional sequence to sequence learning," in ICML. PMLR 2017, pp. 1243-1252.
- R. Trivedi, M. Farajtabar, P. Biswal, and H. Zha, "Dyrep: Learning [93] representations over dynamic graphs," in ICML, 2019.
- [94] Y. Ma, Z. Guo, Z. Ren, J. Tang, and D. Yin, "Streaming graph neural networks," in SIGIR, 2020, pp. 719-728.
- Z. Zhang, H. Lin, Y. Gao, and K. BNRist, "Dynamic hypergraph [95] structure learning." in IJCAI, 2018, pp. 3162-3169.
- J. Jiang, Y. Wei, Y. Feng, J. Cao, and Y. Gao, "Dynamic hypergraph [96] neural networks." in IJCAI, 2019, pp. 2635-2641.
- X. Zhu, S. Zhang, Y. Zhu, P. Zhu, and Y. Gao, "Unsupervised spectral feature selection with dynamic hyper-graph learning," TKDE, 2020.
- G. Jeh and J. Widom, "Simrank: a measure of structural-context [98] similarity," in KDD, "2002", pp. 538-543.

- [99] D. Koutra, H. Tong, and D. Lubensky, "Big-align: Fast bipartite graph alignment," in *ICDM*, 2013, pp. 389–398.
- [100] D. Zhang, J. Yin, X. Zhu, and C. Zhang, "User profile preserving social network embedding," in *IJCAI*, 2017, pp. 3378–3384.
- [101] S. Gui, X. Zhang, P. Zhong, S. Qiu, M. Wu, J. Ye, Z. Wang, and J. Liu, "Pine: Universal deep embedding for graph nodes via partial permutation invariant set functions," *TPAMI*, vol. 44, no. 2, pp. 770– 782, 2021.
- [102] D. Xu, Y. Zhu, C. B. Choy, and L. Fei-Fei, "Scene graph generation by iterative message passing," in *CVPR*, 2017.
- [103] J. Kim, T. Kim, S. Kim, and C. D. Yoo, "Edge-labeling graph neural network for few-shot learning," in CVPR, 2019, pp. 11–20.
- [104] X. Jiang, R. Zhu, S. Li, and P. Ji, "Co-embedding of nodes and edges with graph neural networks," *IEEE Transactions on Pattern Analysis* and Machine Intelligence, 2020.
- [105] R. Ying, J. You, C. Morris, X. Ren, W. L. Hamilton, and J. Leskovec, "Hierarchical graph representation learning with differentiable pooling," in *NeurIPS*, 2018, pp. 4801—4811.
- [106] S. Pan, R. Hu, G. Long, J. Jiang, L. Yao, and C. Zhang, "Adversarially regularized graph autoencoder for graph embedding," in *IJCAI*, 2018, pp. 2609–2615.
- [107] C. Park, D. Kim, J. Han, and H. Yu, "Unsupervised attributed multiplex network embedding," in AAAI, 2020, pp. 5371–5378.
- [108] L. F. Ribeiro, P. H. Saverese, and D. R. Figueiredo, "Struc2vec: Learning node representations from structural identity," in *KDD*, 2017, pp. 385–394.
- [109] X. Huang, J. Li, and X. Hu, "Label informed attributed network embedding," in WSDM, 2017, pp. 731–739.
- [110] Y. Dong, J. Kang, H. Tong, and J. Li, "Individual fairness for graph neural networks: A ranking based approach," in *KDD*, 2021, pp. 300– 310.
- [111] A. C. Gilbert and K. Levchenko, "Compressing network graphs," in KDD, 2004.
- [112] Z. Tianming, G. Yunjun, Z. Baihua, C. Lu, W. Shiting, and G. Wei, "Towards distributed node similarity search on graphs," *World Wide Web: Internet and Web Information Systems*, vol. 23, no. 6, pp. 3025–3053, 2020.
- [113] A. Saxena, G. Fletcher, and M. Pechenizkiy, "Nodesim: node similarity based network embedding for diverse link prediction," *EPJ Data Science*, vol. 11, no. 1, p. 24, 2022.
- [114] A. Clauset, C. Moore, and M. E. Newman, "Hierarchical structure and the prediction of missing links in networks," *Nature*, vol. 453, no. 7191, pp. 98–101, 2008.
- [115] Z. Zhu, Z. Zhang, L.-P. Xhonneux, and J. Tang, "Neural bellmanford networks: A general graph neural network framework for link prediction," in *NeurIPS*, vol. 34, 2021, pp. 29476–29490.
- [116] L. Xu, X. Wei, J. Cao, and P. S. Yu, "On exploring semantic meanings of links for embedding social networks," in WWW, 2018, pp. 479–488.
- [117] A. Anagnostopoulos, J. Lkacki, S. Lattanzi, S. Leonardi, and M. Mahdian, "Community detection on evolving graphs," *NeurIPS*, 2016.
- [118] Z. Chen, J. Bruna, and L. Li, "Supervised community detection with line graph neural networks," in *ICLR*, 2019.
- [119] O. Shchur and S. Günnemann, "Overlapping community detection with graph neural networks," arXiv, 2019.
- [120] S. Pan, J. Wu, X. Zhu, G. Long, and C. Zhang, "Task sensitive feature exploration and learning for multitask graph classification," *TCYB*, vol. 47, no. 3, pp. 744–758, 2017.
- [121] A. Ahmed, N. Shervashidze, S. Narayanamurthy, V. Josifovski, and A. J. Smola, "Distributed large-scale natural graph factorization," in WWW, 2013, pp. 37–48.
- [122] M. Ou, P. C. J. Pei, Z. Zhang, and Wenwu, "Asymmetric transitivity preserving graph embedding," in *KDD*, 2016, pp. 1105–1114.
- [123] T. Mikolov, I. Sutskever, K. Chen, G. S. Corrado, and J. Dean, "Distributed representations of words and phrases and their compositionality," in *NeurIPS*, 2013, pp. 3111—3119.
- [124] T. Mikolov, K. Chen, G. Corrado, and J. Dean, "Efficient estimation of word representations in vector space," arXiv, 2013.
- [125] B. Perozzi, R. Al-Rfou, and S. Skiena, "Deepwalk: Online learning of social representations," in *KDD*, 2014, pp. 701–710.
- [126] S. Cao, W. Lu, and Q. Xu, "Deep neural networks for learning graph representations," in AAAI, 2016, pp. 1145–1152.
- [127] P. Velickovic, W. Fedus, W. L. Hamilton, P. Li, Y. Bengio, and R. D. Hjelm, "Deep graph infomax," in *ICLR*, 2019.
- [128] M. Simonovsky and authorNikos Komodakis, "Graphvae: Towards generation of small graphs using variational autoencoders," in *ICANN*, 2018, pp. 412–422.

- [129] Y. Zhao, S. Wei, Y. Guo, Q. Yang, and G. Kou, "Fisrebp: Enterprise bankruptcy prediction via fusing its intra-risk and spillover-risk," *arXiv*, 2022.
- [130] Y. Zhao, H. Zhou, A. Zhang, R. Xie, Q. Li, and F. Zhuang, "Connecting embeddings based on multiplex relational graph attention networks for knowledge graph entity typing," *TKDE*, 2022.
- [131] H. Peng, J. Li, Q. Gong, Y. Ning, S. Wang, and L. He, "Motifmatching based subgraph-level attentional convolutional network for graph classification," in AAAI, vol. 34, no. 04, 2020, pp. 5387–5394.
- [132] L. Hu, T. Yang, C. Shi, H. Ji, and X. Li, "Heterogeneous graph attention networks for semi-supervised short text classification," in *EMNLP*, 2019, pp. 4821–4830.
- [133] S. Wan, S. Pan, J. Yang, and C. Gong, "Contrastive and generative graph convolutional networks for graph-based semi-supervised learning," in AAAI, 2021.
- [134] B. Jiang, Z. Zhang, D. Lin, J. Tang, and B. Luo, "Semi-supervised learning with graph learning-convolutional networks," in *CVPR*, 2019, pp. 11313–11320.
- [135] K. Sun, Z. Lin, and Z. Zhu, "Multi-stage self-supervised learning for graph convolutional networks on graphs with few labeled nodes," in *AAAI*, 2020, pp. 5892–5899.
- [136] K. Tian, S. Zhou, and J. Guan, "Deepcluster: A general clustering framework based on deep learning," in *Machine Learning and Knowl*edge Discovery in Databases: European Conference, ECML PKDD 2017, Skopje, Macedonia, September 18–22, 2017, Proceedings, Part II 17. Springer, 2017, pp. 809–825.
- [137] Z. Hu, Y. Dong, K. Wang, K.-W. Chang, and Y. Sun, "Gpt-gnn: Generative pre-training of graph neural networks," in *KDD*, 2020, pp. 1857–1867.
- [138] X. Wang, N. Liu, H. Han, and C. Shi, "Self-supervised heterogeneous graph neural network with co-contrastive learning," in *KDD*, 2021.
- [139] T. Kipf, E. Fetaya, K.-C. Wang, M. Welling, and R. Zemel, "Neural relational inference for interacting systems," in *ICML*, 2018, pp. 2688– 2697.
- [140] J. Tang and H. Liu, "Unsupervised feature selection for linked social media data," in KDD, 2012, pp. 904–912.
- [141] K. Teru, E. Denis, and W. Hamilton, "Inductive relation prediction by subgraph reasoning," in *ICML*. PMLR, 2020, pp. 9448–9457.
- [142] A.-L. Barabási and R. Albert, "Emergence of scaling in random networks," *science*, vol. 286, no. 5439, pp. 509–512, 1999.
- [143] M. Girvan and M. E. Newman, "Community structure in social and biological networks," in PNAS, vol. 99, no. 12, pp. 7821–7826, 2002.
- [144] M. E. Newman and M. Girvan, "Finding and evaluating community structure in networks," *Physical review E*, vol. 69, no. 2, 2004.
- [145] S. Fortunato, "Community detection in graphs," *Physics Reports*, vol. 486, no. 3-5, pp. 75–174, 2010.
- [146] M. Defferrard, X. Bresson, and P. Vandergheynst, "Convolutional neural networks on graphs with fast localized spectral filtering," in *NeurIPS*, 2016, pp. 3844—-3852.
- [147] D. Liben-Nowell and J. Kleinberg, "The link prediction problem for social networks," in CIKM, 2003, pp. 556–559.
- [148] A. Bordes, N. Usunier, A. Garcia-Duran, J. Weston, and O. Yakhnenko, "Translating embeddings for modeling multi-relational data," in *NeurIPS*, vol. 26, 2013.
- [149] J. Gilmer, S. S. Schoenholz, P. F. Riley, O. Vinyals, and G. E. Dahl, "Neural message passing for quantum chemistry," in *ICML*, 2017, pp. 1263–1272.
- [150] M. E. Newman, "Finding community structure in networks using the eigenvectors of matrices," *Physical review E*, vol. 74, no. 3, 2006.
- [151] J. Tang, M. Qu, M. Wang, M. Zhang, J. Yan, and Q. Mei, "Line: Largescale information network embedding," in WWW, 2015, pp. 1067–1077.
- [152] J. Bruna, W. Zaremba, A. Szlam, and Y. LeCun, "Spectral networks and locally connected networks on graphs," in *ICLR*, 2013.
- [153] K. Xu, W. Hu, J. Leskovec, and S. Jegelka, "How powerful are graph neural networks?" in *ICLR*, 2019.
- [154] D. I. Shuman, S. K. Narang, P. Frossard, A. Ortega, and P. Vandergheynst, "The emerging field of signal processing on graphs: Extending high-dimensional data analysis to networks and other irregular domains," *IEEE Signal Process. Mag.*, vol. 30, no. 3, pp. 83–98, 2013.
- [155] L. A. Adamic and E. Adar, "Friends and neighbors on the web," *Social Networks*, vol. 25, no. 3, pp. 211–230, 2003.
- [156] S. Yan, D. Xu, B. Zhang, H.-J. Zhang, Q. Yang, and S. Lin, "Graph embedding and extensions: A general framework for dimensionality reduction," *TPAMI*, vol. 29, no. 1, pp. 40–51, 2006.
- [157] D. Duvenaud, D. Maclaurin, J. Aguilera-Iparraguirre, R. Gómez-Bombarelli, T. Hirzel, A. Aspuru-Guzik, and R. P. Adams, "Convo-

lutional networks on graphs for learning molecular fingerprints," in *NeurIPS*, 2015, pp. 2224—2232.

- [158] Z. Wang, J. Zhang, J. Feng, and Z. Chen, "Knowledge graph and text jointly embedding," in *EMNLP*, 2014, pp. 1591–1601.
- [159] J. Leskovec, J. Kleinberg, and C. Faloutsos, "Graphs over time: densification laws, shrinking diameters and possible explanations," in *KDD*, 2005, pp. 177–187.
- [160] —, "Graph evolution: Densification and shrinking diameters," *JACM*, vol. 1, no. 1, pp. 2–es, 2007.
- [161] J. Leskovec, L. A. Adamic, and B. A. Huberman, "The dynamics of viral marketing," *TWEB*, vol. 1, no. 1, pp. 5–es, 2007.
- [162] H. C. White, S. A. Boorman, and R. L. Breiger, "Social structure from multiple networks. i. blockmodels of roles and positions," *Sociology*, vol. 81, no. 4, pp. 730–780, 1976.
- [163] M. E. Newman, "A measure of betweenness centrality based on random walks," *Social networks*, vol. 27, no. 1, pp. 39–54, 2005.
- [164] Newman, "Detecting community structure in networks," *The European physical journal B*, vol. 38, pp. 321–330, 2004.
- [165] W. Fan, Y. Ma, Q. Li, Y. He, E. Zhao, J. Tang, and D. Yin, "Graph neural networks for social recommendation," in WWW, 2019, pp. 417– 426.
- [166] D. Yin, L. Dong, H. Cheng, X. Liu, K.-W. Chang, F. Wei, and J. Gao, "A survey of knowledge-intensive nlp with pre-trained language models," *arXiv*, 2022.
- [167] X. Zhang, A. Bosselut, M. Yasunaga, H. Ren, P. Liang, C. D. Manning, and J. Leskovec, "Greaselm: Graph reasoning enhanced language models for question answering," arXiv, 2022.
- [168] Y. Shi, H. Ma, W. Zhong, G. Mai, X. Li, T. Liu, and J. Huang, "Chatgraph: Interpretable text classification by converting chatgpt knowledge to graphs," arXiv, 2023.
- [169] M. Yasunaga, J. Leskovec, and P. Liang, "Linkbert: Pretraining language models with document links," arXiv preprint arXiv:2203.15827, 2022.
- [170] M. Yasunaga, A. Bosselut, H. Ren, X. Zhang, C. D. Manning, P. S. Liang, and J. Leskovec, "Deep bidirectional language-knowledge graph pretraining," *Advances in Neural Information Processing Systems*, vol. 35, pp. 37 309–37 323, 2022.
- [171] Y. Wang, H. Zhang, J. Liang, and R. Li, "Dynamic heterogeneousgraph reasoning with language models and knowledge representation learning for commonsense question answering," in *Proceedings of the* 61st Annual Meeting of the Association for Computational Linguistics (Volume 1: Long Papers), 2023, pp. 14048–14063.
- [172] Q. Dong, Y. Liu, S. Cheng, S. Wang, Z. Cheng, S. Niu, and D. Yin, "Incorporating explicit knowledge in pre-trained language models for passage re-ranking," arXiv, 2022.
- [173] S. Saha, P. Yadav, and M. Bansal, "Explanation graph generation via pre-trained language models: An empirical study with contrastive learning," *arXiv*, 2022.
- [174] D. Yu, C. Zhu, Y. Yang, and M. Zeng, "Jaket: Joint pre-training of knowledge graph and language understanding," in AAAI, vol. 36, no. 10, 2022, pp. 11 630–11 638.
- [175] Y. Li, J. Cao, X. Cong, Z. Zhang, B. Yu, H. Zhu, and T. Liu, "Enhancing chinese pre-trained language model via heterogeneous linguistics graph," in *Proceedings of the 60th Annual Meeting of the Association for Computational Linguistics (Volume 1: Long Papers)*, 2022, pp. 1986–1996.
- [176] L. Hu, Z. Liu, Z. Zhao, L. Hou, L. Nie, and J. Li, "A survey of knowledge enhanced pre-trained language models," *IEEE Transactions* on Knowledge and Data Engineering, 2023.
- [177] S. Zhang, S. Roller, N. Goyal, M. Artetxe, M. Chen, S. Chen, C. Dewan, M. Diab, X. Li, X. V. Lin *et al.*, "Opt: Open pre-trained transformer language models," *arXiv*, 2022.
- [178] R. Anil, A. M. Dai, O. Firat, M. Johnson, D. Lepikhin, A. Passos, S. Shakeri, E. Taropa, P. Bailey, Z. Chen *et al.*, "Palm 2 technical report," *arXiv*, 2023.
- [179] OpenAI, "Gpt-4 technical report," arXiv, 2023.
- [180] R. Zhang, Y. Su, B. D. Trisedya, X. Zhao, M. Yang, H. Cheng, and J. Qi, "Autoalign: Fully automatic and effective knowledge graph alignment enabled by large language models," *IEEE Transactions on Knowledge and Data Engineering*, 2023.
- [181] X. He, X. Bresson, T. Laurent, and B. Hooi, "Explanations as features: Llm-based features for text-attributed graphs," arXiv preprint arXiv:2305.19523, 2023.
- [182] Y. Xi, W. Liu, J. Lin, J. Zhu, B. Chen, R. Tang, W. Zhang, R. Zhang, and Y. Yu, "Towards open-world recommendation with knowledge augmentation from large language models," *arXiv preprint arXiv:2306.10933*, 2023.

- [183] P. Jiang, C. Xiao, A. Cross, and J. Sun, "Graphcare: Enhancing healthcare predictions with open-world personalized knowledge graphs," *arXiv*, 2023.
- [184] B. R. Andrus, Y. Nasiri, S. Cui, B. Cullen, and N. Fulda, "Enhanced story comprehension for large language models through dynamic document-based knowledge graphs," in AAAI, vol. 36, no. 10, 2022, pp. 10436–10444.
- [185] Z. Bi, J. Chen, Y. Jiang, F. Xiong, W. Guo, H. Chen, and N. Zhang, "Codekgc: Code language model for generative knowledge graph construction," arXiv, 2023.
- [186] N. Choudhary and C. K. Reddy, "Complex logical reasoning over knowledge graphs using large language models," *arXiv*, 2023.
- [187] Z. Chen, A. K. Singh, and M. Sra, "Lmexplainer: a knowledgeenhanced explainer for language models," *arXiv*, 2023.
- [188] J. Jiang, K. Zhou, Z. Dong, K. Ye, W. X. Zhao, and J.-R. Wen, "Structgpt: A general framework for large language model to reason over structured data," *arXiv preprint arXiv:2305.09645*, 2023.
- [189] Y. Qin, X. Wang, Z. Zhang, and W. Zhu, "Disentangled representation learning with large language models for text-attributed graphs," *arXiv* preprint arXiv:2310.18152, 2023.
- [190] J. Tang, Y. Yang, W. Wei, L. Shi, L. Su, S. Cheng, D. Yin, and C. Huang, "Graphgpt: Graph instruction tuning for large language models," *arXiv preprint arXiv:2310.13023*, 2023.
- [191] L. Luo, Y.-F. Li, G. Haffari, and S. Pan, "Reasoning on graphs: Faithful and interpretable large language model reasoning," *arXiv preprint* arXiv:2310.01061, 2023.
- [192] Y. Wen, Z. Wang, and J. Sun, "Mindmap: Knowledge graph prompting sparks graph of thoughts in large language models," arXiv preprint arXiv:2308.09729, 2023.
- [193] J. Zhang, "Graph-toolformer: To empower llms with graph reasoning ability via prompt augmented by chatgpt," arXiv, 2023.
- [194] H. Wang, S. Feng, T. He, Z. Tan, X. Han, and Y. Tsvetkov, "Can language models solve graph problems in natural language?" arXiv, 2023.
- [195] Y. Zhu, X. Wang, J. Chen, S. Qiao, Y. Ou, Y. Yao, S. Deng, H. Chen, and N. Zhang, "Llms for knowledge graph construction and reasoning: Recent capabilities and future opportunities," *arXiv*, 2023.
- [196] J. Guo, L. Du, and H. Liu, "Gpt4graph: Can large language models understand graph structured data? an empirical evaluation and benchmarking," arXiv preprint arXiv:2305.15066, 2023.
- [197] J. Liu, C. Yang, Z. Lu, J. Chen, Y. Li, M. Zhang, T. Bai, Y. Fang, L. Sun, P. S. Yu et al., "Towards graph foundation models: A survey and beyond," arXiv preprint arXiv:2310.11829, 2023.
- [198] Z. Chen, H. Mao, H. Li, W. Jin, H. Wen, X. Wei, S. Wang, D. Yin, W. Fan, H. Liu *et al.*, "Exploring the potential of large language models (llms) in learning on graphs," *arXiv preprint arXiv:2307.03393*, 2023.
- [199] S. Pan, L. Luo, Y. Wang, C. Chen, J. Wang, and X. Wu, "Unifying large language models and knowledge graphs: A roadmap," arXiv preprint arXiv:2306.08302, 2023.
- [200] L. Yang, H. Chen, Z. Li, X. Ding, and X. Wu, "Chatgpt is not enough: Enhancing large language models with knowledge graphs for factaware language modeling," arXiv preprint arXiv:2306.11489, 2023.
- [201] Y. Dong, J. Tang, S. Wu, J. Tian, N. V. Chawla, J. Rao, and H. Cao, "Link prediction and recommendation across heterogeneous social networks," in *ICDM*, 2012, pp. 181–190.
- [202] C. Shi, Z. Zhang, P. Luo, P. S. Yu, Y. Yue, and B. Wu, "Semantic path based personalized recommendation on weighted heterogeneous information networks," in *CIKM*, 2015, pp. 453–462.
- [203] C. Shi, B. Hu, W. X. Zhao, and P. S. Yu, "Heterogeneous information network embedding for recommendation," *TNNLS*, vol. 31, no. 2, pp. 357–370, 2019.
- [204] J. Yu, H. Yin, J. Li, Q. Wang, N. Q. V. Hung, and X. Zhang, "Selfsupervised multi-channel hypergraph convolutional network for social recommendation," in WWW, 2021, pp. 413–424.
- [205] Y. Yang, C. Huang, L. Xia, Y. Liang, Y. Yu, and C. Li, "Multi-behavior hypergraph-enhanced transformer for sequential recommendation," in *KDD*, 2022, pp. 2263–2274.
- [206] L. Xia, C. Huang, and C. Zhang, "Self-supervised hypergraph transformer for recommender systems," in *KDD*, 2022, pp. 2100–2109.
- [207] W. Song, Z. Xiao, Y. Wang, L. Charlin, M. Zhang, and J. Tang, "Session-based social recommendation via dynamic graph attention networks," in *ICDM*, 2019, pp. 555–563.
- [208] M. Zhang, S. Wu, X. Yu, Q. Liu, and L. Wang, "Dynamic graph neural networks for sequential recommendation," *TKDE*, 2022.
- [209] J. Yu, H. Yin, X. Xia, T. Chen, L. Cui, and Q. V. H. Nguyen, "Are graph augmentations necessary? simple graph contrastive learning for recommendation," in *SIGIR*, 2022, pp. 1294–1303.

- [210] Y. Lin, Y. Meng, X. Sun, Q. Han, K. Kuang, J. Li, and F. Wu, "Bertgen: Transductive text classification by combining gcn and bert," *arXiv*, 2021.
- [211] Y. Zhao, L. Wang, C. Wang, H. Du, S. Wei, H. Feng, Z. Yu, and Q. Li, "Multi-granularity heterogeneous graph attention networks for extractive document summarization," *Neural Networks*, vol. 155, pp. 340–347, 2022.
- [212] T. Rocktäschel, S. Singh, and S. Riedel, "Injecting logical background knowledge into embeddings for relation extraction," in *NAACL*, 2015, pp. 1119–1129.
- [213] L. Song, Y. Zhang, Z. Wang, and D. Gildea, "N-ary relation extraction using graph state lstm," in *EMNLP*, 2018.
- [214] Y. Zhang, P. Qi, and C. D. Manning, "Graph convolution over pruned dependency trees improves relation extraction," in *EMNLP*, 2018, pp. 2205–2215.
- [215] Y. Zhao, H. Feng, H. Zhou, Y. Yang, X. Chen, R. Xie, F. Zhuang, and Q. Li, "Eigat: Incorporating global information in local attention for knowledge representation learning," *KBS*, vol. 237, p. 107909, 2022.
- [216] Y. Zhao, S. Wei, H. Du, X. Chen, Q. Li, F. Zhuang, J. Liu, and G. Kou, "Learning bi-typed multi-relational heterogeneous graph via dual hierarchical attention networks," *TKDE*, no. 01, pp. 1–12, 2022.
- [217] Y. Zhao, A. Zhang, R. Xie, K. Liu, and X. Wang, "Connecting embeddings for knowledge graph entity typing," in ACL, 2020, pp. 6419–6428.
- [218] Z. Wang, J. Zhang, J. Feng, and Z. Chen, "Knowledge graph embedding by translating on hyperplanes." in AAAI, 2014, pp. 1112–1119.
- [219] S. Liu, B. Grau, I. Horrocks, and E. Kostylev, "Indigo: Gnn-based inductive knowledge graph completion using pair-wise encoding," in *NeurIPS*, vol. 34, 2021, pp. 2034–2045.
- [220] D. Teney, L. Liu, and A. van den Hengel, "Graph-structured representations for visual question answering," in CVPR, 2017, pp. 3233—3241.
- [221] M. Narasimhan, S. Lazebnik, and A. G. Schwing, "Out of the box: Reasoning with graph convolution nets for factual visual question answering," in *NeurIPS*, 2018, pp. 2655–2666.
- [222] J. Yang, J. Lu, S. Lee, D. Batra, and D. Parikh, "Graph r-cnn for scene graph generation," in ECCV, 2018, pp. 670—685.
- [223] A. Jain, A. R. Zamir, S. Savarese, and A. Saxena, "Structural-rnn: Deep learning on spatio-temporal graphs," in CVPR, 2016, pp. 5308–5317.
- [224] Y. Wang, Y. Sun, Z. Liu, S. E. Sarma, M. M. Bronstein, and J. M. Solomon, "Dynamic graph cnn for learning on point clouds," ACM Trans. Graph., vol. 38, no. 5, pp. 1–12, 2019.
- [225] E. E. Kosasih and A. Brintrup, "A machine learning approach for predicting hidden links in supply chain with graph neural networks," *IJPR*, pp. 1–14, 2021.
- [226] R. Cheng and Q. Li, "Modeling the momentum spillover effect for stock prediction via attribute-driven graph attention networks," in AAAI, vol. 35, no. 1, 2021, pp. 55–62.
- [227] D. Cheng, Z. Niu, and Y. Zhang, "Contagious chain risk rating for networked-guarantee loans," in *KDD*, 2020, pp. 2715–2723.
- [228] J. Tan, Q. Li, J. Wang, and J. Chen, "Finhgnn: A conditional heterogeneous graph learning to address relational attributes for stock predictions," *INS*, 2022.
- [229] J. Huang, R. Xing, and Q. Li, "Asset pricing via deep graph learning to incorporate heterogeneous predictors," *IJIS*, vol. 37, no. 11, pp. 8462– 8489, 2022.
- [230] R. Cheng and Q. Li, "Subsequence-based graph routing network for capturing multiple risk propagation processes," in *IJCAI*, 2022, pp. 3810–3816.
- [231] D. Cheng, Y. Tu, Z.-W. Ma, Z. Niu, and L. Zhang, "Risk assessment for networked-guarantee loans using high-order graph attention representation." in *IJCAI*, 2019, pp. 5822–5828.
- [232] W. Li, R. Bao, K. Harimoto, D. Chen, J. Xu, and Q. Su, "Modeling the stock relation with graph network for overnight stock movement prediction," in *IJCAI*, 2021, pp. 4541–4547.
- [233] Y. Zheng, V. Lee, Z. Wu, and S. Pan, "Heterogeneous graph attention network for small and medium-sized enterprises bankruptcy prediction," in *PAKDD*. Springer, 2021, pp. 140–151.
- [234] D. Cheng, X. Wang, Y. Zhang, and L. Zhang, "Graph neural network for fraud detection via spatial-temporal attention," *TKDE*, 2020.
- [235] Y. Liu, X. Ao, Z. Qin, J. Chi, J. Feng, H. Yang, and Q. He, "Pick and choose: a gnn-based imbalanced learning approach for fraud detection," in WWW, 2021, pp. 3168–3177.
- [236] T. Chen and C. Tsourakakis, "Antibenford subgraphs: Unsupervised anomaly detection in financial networks," in KDD, 2022.
- [237] C. W. Coley, R. Barzilay, W. H. Green, T. S. Jaakkola, and K. F. Jensen, "Convolutional embedding of attributed molecular graphs for physical

property prediction," Journal of Chemical Information and Modeling, vol. 57, no. 8, pp. 1757–1772, 2017.

- [238] J. Jumper, R. Evans, A. Pritzel, T. Green, M. Figurnov, O. Ronneberger, K. Tunyasuvunakool, R. Bates, A. vZ'idek, A. Potapenko, A. Bridgland, C. Meyer, S. A. A. Kohl, A. J. Ballard, A. Cowie, B. Romera-Paredes, S. Nikolov, R. Jain, J. Adler, T. Back, S. Petersen, D. Reiman, E. Clancy, M. Zielinski, M. Steinegger, M. Pacholska, T. Berghammer, S. Bodenstein, D. Silver, O. Vinyals, A. W. Senior, K. Kavukcuoglu, P. Kohli, and D. Hassabis, "Highly accurate protein structure prediction with AlphaFold," *Nature*, vol. 596, no. 7873, pp. 583–589, 2021.
- [239] Y. Xia, C.-Q. Xia, X. Pan, and H.-B. Shen, "Graphbind: protein structural context embedded rules learned by hierarchical graph neural networks for recognizing nucleic-acid-binding residues," *Nucleic acids research*, vol. 49, no. 9, pp. e51–e51, 2021.
- [240] T. Gaudelet, B. Day, A. R. Jamasb, J. Soman, C. Regep, G. Liu, J. B. Hayter, R. Vickers, C. Roberts, J. Tang *et al.*, "Utilizing graph machine learning within drug discovery and development," *Briefings in bioinformatics*, vol. 22, no. 6, p. bbab159, 2021.
- [241] S. Seo, C. Meng, and Y. Liu, "Physics-aware difference graph networks for sparsely-observed dynamics," in *ICLR*, 2019.
- [242] M. Prates, P. H. Avelar, H. Lemos, L. C. Lamb, and M. Y. Vardi, "Learning to solve np-complete problems: A graph neural network for decision tsp," in AAAI, vol. 33, no. 01, 2019, pp. 4731–4738.
- [243] L. Zhang, J. Ding, Y. Xu, Y. Liu, and S. Zhou, "Weakly-supervised text classification based on keyword graph," *arXiv*, 2021.
- [244] Y.-C.-T. Hu, B.-H. Kung, D. S. Tan, J.-C. Chen, K.-L. Hua, and W.-H. Cheng, "Naturalistic physical adversarial patch for object detectors," in *ICCV*, 2021, pp. 7848–7857.
- [245] L.-C. Chen, M. Collins, Y. Zhu, G. Papandreou, B. Zoph, F. Schroff, H. Adam, and J. Shlens, "Searching for efficient multi-scale architectures for dense image prediction," in *NeurIPS*, vol. 31, 2018.
- [246] X. Huang, Y. Yang, Y. Wang, C. Wang, Z. Zhang, J. Xu, L. Chen, and M. Vazirgiannis, "Dgraph: A large-scale financial dataset for graph anomaly detection," in *NeurIPS*, 2022.
- [247] S. X. Rao, S. Zhang, Z. Han, Z. Zhang, W. Min, Z. Chen, Y. Shan, Y. Zhao, and C. Zhang, "xfraud: explainable fraud transaction detection," *VLDB Endowment*, no. 3, pp. 427–436, 2021.
- [248] R. Das, S. Dhuliawala, M. Zaheer, L. Vilnis, I. Durugkar, A. Krishnamurthy, A. Smola, and A. McCallum, "Go for a walk and arrive at the answer: Reasoning over paths in knowledge bases using reinforcement learning," in *ICLR*, 2017.
- [249] K. Huang and M. Zitnik, "Graph meta learning via local subgraphs," in *NeurIPS*, 2020.
- [250] M. Chen, W. Zhang, W. Zhang, Q. Chen, and H. Chen, "Meta relational learning for few-shot link prediction in knowledge graphs," in *EMNLP*-*IJCNLP*, 2019.
- [251] T. Yu, S. He, Y.-Z. Song, and T. Xiang, "Hybrid graph neural networks for few-shot learning," in AAAI, vol. 36, no. 3, 2022, pp. 3179–3187.
- [252] H. Zhu and P. Koniusz, "Ease: Unsupervised discriminant subspace learning for transductive few-shot learning," in CVPR, 2022.
- [253] C.-C. M. Yeh, M. Gu, Y. Zheng, H. Chen, J. Ebrahimi, Z. Zhuang, J. Wang, L. Wang, and W. Zhang, "Embedding compression with hashing for efficient representation learning in large-scale graph," in *KDD*, 2022, pp. 4391–4401.
- [254] Z. Liu, K. Zhou, F. Yang, L. Li, R. Chen, and X. Hu, "Exact: Scalable graph neural networks training via extreme activation compression," in *ICLR*, 2021.
- [255] L. Cui, X. Tang, S. Katariya, N. Rao, P. Agrawal, K. Subbian, and D. Lee, "Allie: Active learning on large-scale imbalanced graphs," in WWW, 2022, pp. 690–698.
- [256] Z. Ying, D. Bourgeois, J. You, M. Zitnik, and J. Leskovec, "Gnnexplainer: Generating explanations for graph neural networks," in *NeurIPS*, vol. 32, 2019.
- [257] R. Agarwal, L. Melnick, N. Frosst, X. Zhang, B. Lengerich, R. Caruana, and G. E. Hinton, "Neural additive models: Interpretable machine learning with neural nets," in *NeurIPS*, vol. 34, 2021, pp. 4699–4711.
- [258] K. Amara, R. Ying, Z. Zhang, Z. Han, Y. Shan, U. Brandes, S. Schemm, and C. Zhang, "Graphframex: Towards systematic evaluation of explainability methods for graph neural networks," *arXiv*, 2022.
- [259] E. Dai and S. Wang, "Towards self-explainable graph neural network," in CIKM, 2021, pp. 302–311.
- [260] Y.-X. Wu, X. Wang, A. Zhang, X. He, and T.-S. Chua, "Discovering invariant rationales for graph neural networks," arXiv, 2022.
- [261] D. Luo, W. Cheng, D. Xu, W. Yu, B. Zong, H. Chen, and X. Zhang, "Parameterized explainer for graph neural network," in *NeurIPS*, 2020.
- [262] H. Yuan, J. Tang, X. Hu, and S. Ji, "Xgnn: Towards model-level explanations of graph neural networks," in KDD, 2020, pp. 430–438.

- [263] J. Klicpera, A. Bojchevski, and S. Günnemann, "Predict then propagate: Graph neural networks meet personalized pagerank," in *ICLR*, 2019.
- [264] M. Chen, Z. Wei, Z. Huang, B. Ding, and Y. Li, "Simple and deep graph convolutional networks," in *ICML*, 2020, pp. 1725–1735.
- [265] T. H. Do, D. M. Nguyen, G. Bekoulis, A. Munteanu, and N. Deligiannis, "Graph convolutional neural networks with node transition probability-based message passing and dropnode regularization," *ESWA*, 2021.
- [266] H. Zeng, M. Zhang, Y. Xia, A. Srivastava, A. Malevich, R. Kannan, V. Prasanna, L. Jin, and R. Chen, "Decoupling the depth and scope of graph neural networks," in *NeurIPS*, vol. 34, 2021, pp. 19665–19679.
- [267] N. Keriven and G. Peyré, "Universal invariant and equivariant graph neural networks," in *NeurIPS*, vol. 32, 2019, pp. 7092–7101.
- [268] V. G. Satorras, E. Hoogeboom, and M. Welling, "E(n) equivariant graph neural networks," in *ICML*. PMLR, 2021, pp. 9323–9332.
- [269] S. Batzner, A. Musaelian, L. Sun, M. Geiger, J. P. Mailoa, M. Kornbluth, N. Molinari, T. E. Smidt, and B. Kozinsky, "E(3)-equivariant graph neural networks for data-efficient and accurate interatomic potentials," *Nat. Commun*, vol. 13, no. 1, pp. 1–11, 2022.
- [270] Y. Dong, N. Liu, B. Jalaian, and J. Li, "Edits: Modeling and mitigating data bias for graph neural networks," in WWW, 2022, pp. 1259–1269.
- [271] W. Song, Y. Dong, N. Liu, and J. Li, "Guide: Group equality informed individual fairness in graph neural networks," in *KDD*, 2022.
- [272] T. Zhang, T. Zhu, M. Han, F. Chen, J. Li, W. Zhou, and P. S. Yu, "Fairness in graph-based semi-supervised learning," *KAIS*, 2022.
- [273] I.-C. Hsieh and C.-T. Li, "Netfense: Adversarial defenses against privacy attacks on neural networks for graph data," *TKDE*, 2021.
- [274] C. Wu, F. Wu, L. Lyu, T. Qi, Y. Huang, and X. Xie, "A federated graph neural network framework for privacy-preserving personalization," *Nat. Commun.*, vol. 13, no. 1, pp. 1–10, 2022.



Qing Li received his PhD degree from Kumoh National Institute of Technology in February of 2005, Korea, and his M.S. and B.S. degrees from Harbin Engineering University, China. He is a postdoctoral researcher at Arizona State University. He is a professor at Southwestern University of Finance and Economics, China. He has published more than 70 papers including IEEE TKDE, ACM TOIS, AAAI, WWW, etc.

Ø

Fuzhen Zhuang received the PhD degree in computer science from the Institute of Computing Technology, Chinese Academy of Sciences. He is a professor at Beihang University. His research interests include transfer learning, machine learning, data mining. He has published more than 100 papers including Nature Communications, KDD, WWW, AAAI, IEEE TKDE, IEEE T-CYB, ACM TIST, etc.



Shaopeng Wei received his B.S. degree from Huazhong Agricultural University in 2019. He is currently a Ph.D. student at Southwestern University of Finance and Economics, and a visiting scholar at ETH Zurich. His research interests include graph learning and its applications in Fintech. He has published papers in top journals such as IEEE TKDE.



Ji Liu received the Ph.D. degree from the University of Wisconsin–Madison, Madison, WI, USA, in 2014. He has authored more than 70 papers in top journals and conferences. Dr. Liu was a recipient of the Award of Best Paper Honorable Mention at SIGKDD 2010, the Award of Best Student Paper Award at UAI 2015, and the IBM Faculty Award. He is named one MIT technology review's "35 innovators under 35 in China."



Yu Zhao received the B.S. degree from Southwest Jiaotong University in 2006, and the M.S. and Ph.D. degrees from the Beijing University of Posts and Telecommunications in 2011 and 2017, respectively. He is a Professor at the Southwestern University of Finance and Economics. He has authored more than 30 papers including IEEE TKDE, IEEE TNNLS, IEEE TMC, IEEE TMM, ACL, ICME, etc.



Fuji Ren received the PhD degree in 1991 from the Faculty of Engineering, Hokkaido University, Japan. He has been the president of the AIA International Advanced Information Institute since 2003. His research interests include artificial intelligence, language understanding and communication, and affective computing. He is a member of the IEICE, CAAI, IEEJ, IPSJ, JSAI, AAMT, a senior member of the IEEE, a vice president of CAAI, and a fellow of the Japan Federation of Engineering Societies.



Xingyan Chen received the Ph. D degree in computer technology from Beijing University of Posts and Telecommunications (BUPT), in 2021. He has published papers in the IEEE TMC, IEEE TCSVT, IEEE TII, and IEEE INFOCOM etc. His research interests include Multimedia Communications, Multi-agent Reinforcement Learning and Stochastic Optimization.



Gang Kou is a Distinguished Professor of Chang Jiang Scholars Program in Southwestern University of Finance and Economics. He received his Ph.D. in Univ. of Nebraska at Omaha; and B.S. degree in Tsinghua University, China. His h-index is 70 and his papers have been cited for more than 17000 times. He is listed as the Highly Cited Researcher by Clarivate Analytics (Web of Science).