# Hybrid Quantum Generative Adversarial Networks for Molecular Simulation and Drug Discovery

Prateek Jain and Srinjoy Ganguly

Fractal Analytics, India

In molecular research, simulation & design of molecules are key areas with significant implications for drug development, material science, and other fields. Current classical computational power falls inadequate to simulate any more than small molecules, let alone protein chains on hundreds of peptide. Therefore these experiment are done physically in wet-lab, but it takes a lot of time & not possible to examine every molecule due to the size of the search area, tens of billions of dollars are spent every year in these research experiments.

Molecule simulation & design has lately advanced significantly by machine learning models, A fresh perspective on the issue of chemical synthesis is provided by deep generative models for graph-structured data. By optimising differentiable models that produce molecular graphs directly, it is feasible to avoid costly search techniques in the discrete and huge space of chemical structures. But these models also suffer from computational limitations when dimensions become huge and consume huge amount of resources. Quantum Generative machine learning in recent years have shown some empirical results promising significant advantages over classical counterparts.

### 1 Introduction

In the field of quantum chemistry and medical science, the problem of discovering new drugs is one of the most complex processes which involves several stages that leads to the development of a novel drug or *de novo* drug design. In fact the stages involved in the processes require separate expertise in order to handle them carefully with as much accuracy as possible because these drugs are potential candidates to be used by humans and animals. In drug discovery, the protein binding site associated with a disease is considered to be a lock and the drug or medicine is considered to be its key. If these lock and key match each other, then the disease can be cured successfully.

Discovering new drugs involve searching large ensembles of chemical molecules which can be considered as a navigation system in an unknown chemical space [1]. With the advent of machine learning techniques, there has been some significant growth in molecular simulation and drug discovery. Especially generative machine learning techniques are able to generate novel drug molecules with desirable properties [2, 3, 4].

Generative models in particular has gained a lot of attention because of its ability to generate data based on the learning of the data distribution provided to it. For example, generative adversarial networks (GANs) [5] have been used for efficiently learning representations of molecules and generating drug molecule candidates. Similarly, deep generative

Prateek Jain: prateek.jain@fractal.ai

techniques for representing various types of molecules such as string, graph or structure based representations [6], [7], [8], [9] have been gaining much attention. Even though the classical generative models have achieved fairly good results, they are still not able to explore certain regions of chemical space which are crucial for novel drug generation. Apart from that, classical computers require large memories and computational times in order to simulate simple molecules such as penicillin, and thus this field still faces a lot of challenges. And these are the challenges due to which Richard Feynman's famous speech [10] created immense interest in quantum computing.

Quantum computers are able to provide exponential speedup compared to classical computers and utilizes the principles of quantum mechanics such as superposition, entanglement and interference to perform computations. Due to these properties quantum computers are able to learn distributions better and provides speedup in search/exploration problems. Quantum GANs [11] are able to learn richer representations of the molecular properties and are able to search large chemical spaces with lesser number of qubits such as in [12] where the QGAN can generate hand-written digit images.

Since a large number of qubits are required for the reconstruction of molecules, therefore a qubit efficient QGAN-HG and a patched QGAN-HG model was proposed in [13] which was able to reconstruct molecules with lesser number of qubits from QM9 dataset. However, we found out that the QGAN-HG model can be improved further and more useful analysis can be performed for various real world datasets on drug discovery.

# 2 Related Work

Molecular simulations hold an important role in drug discovery because they can predict the protein motions [14]. The molecular motions are decided by probability functions and not deterministic laws and the chemical bonds are formed by the shifting clouds of electrons that are simultaneously both waves and particles. Traditional methods using crystallography and NMR take immense amount of time and labor to generate results and the chemical reactions of large molecular systems are computationally complex even for supercomputers. Molecular dynamics simulations use approximations based on Newtonian physics to model the atomic motions, which makes the calculations simpler but less accurate.

A computer model of the molecular system is obtained from the traditional methods mentioned above, and then the modelling between the atoms is estimated from an Energy equation. Variables involved in these simulations include bond lengths, bond angles, Van der Waal interactions into the Energy equation, and the position of the atoms is changed in accordance to Newton's laws. The simulation time then increases manifolds, and this process can be repeated millions of times. Hence molecular simulations have been performed on computer clusters or supercomputers [14] in the past. The limitation with this method has been that the force fields must be modelled by equations more accurately and also that the molecular interactions are portrayed more accurately, and also that the sampling rate must increase. The latter is possible using GPUs, where the time and number of processors used becomes more efficient.

#### 2.1 Molecular Simulation and Computational Drug Discovery

Protein three-dimensional (3D) structures are the basis for structure-based drug design [25]. Protein Data Bank(PDB) consists of protein, nucleic acid structures, with or without complexes. While the methods for molecular simulations have been to understand how the atoms move over time based on a general physics model, [26], we can use an intelligent way

to understand from the protein data bases available. In this paper, we use the QM9 data set to generate different atoms and bonds and then use the discriminator to understand if the generated molecule is valid with certain metrics commonly used in drug molecule assessments.

### 2.2 Generative Adversarial Networks for molecular simulation

Chemical compounds can be represented as graphs, with nodes and edges representing different atoms and their bonds. If the resulting structure is chemically stable and has a high affinity for receptor binding sites, it can be considered a valid drug molecule. The generator and discriminator are trained on example drug molecules until the synthetic chemical distribution closely resembles the real chemical space. Fréchet distance and RDKit [15] are used to assess the quality of GAN output (for chemical properties).

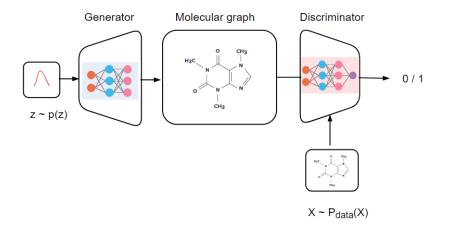


Figure 1: GAN architecture for molecule simulations

#### 2.3 Quantum Machine Learning

Quantum machine learning is fast developing interplay of machine learning and quantum computing [16], which has recently gained a lot of attention in researchers community because of some of astonishing empirical & experimental results compared to classical machine learning [17]. Quantum machine learning proposes to enhances computing speed and data storage using qubits and quantum operations. There are several ways to combine quantum computing and machine learning this includes a combination of classical and quantum processing methods and algorithms, wherein computationally expensive classical algorithms are tasked to a quantum processor.

When quantum computing and artificial intelligence are combined, the potential for future technologies is enormous, and significant research in artificial intelligence is based on Generative machine learning models. These are some of the primary reasons why researchers have recently focused on Generative QML. As a result, many quantum variants of their classical generative counterparts have recently been proposed, some of which suggest improved generalizability even on small NISQ processors.

# 3 Quantum Generative Adversarial Network: QGAN

The generative adversarial network (GAN) is one of the most promising unsupervised learning methods, and it has received a lot of attention in recent years. GAN operates on the adversarial training principle and has demonstrated excellent performance in image synthesis, image super-resolution, video generation, image translation, graph networks, and other areas. As a result, there has recently been a lot of research in Quantum GANs. QGANs mathematically show potential exponential quantum speedups, but this is still under debate and active research. Meanwhile, QGANs also have issues, like barren plateaus, unstable gradients, mode collapse, a lack of a complete scientific evaluation system.

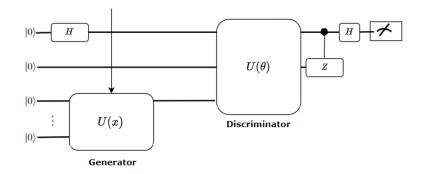


Figure 2: Quantum GAN

Researchers proposed a quantum version of QGAN [11], which is inspired by GAN. Lloyd et al. [Lloyd and Weedbrook (2018)] first present the QGAN theory, which is based on the inherent probabilistic nature of quantum systems. N-dimensional vectors are represented by logN qubits in the QGAN model, and QGAN algorithms compute sparse and low-rank matrices in poly(logN) time. When quantum generators generate extremely high-dimensional measurement statistics, the QGAN can outperform the classical GAN. As a result, QGAN can converge faster or with fewer physical resources.

# 3.0.1 QGAN-HG: Quantum GAN Hybrid Generator

A QGAN-HG architecture proposed in [18] has the discriminator as a classical neural network while the generator is hybrid and is made up of a parameterized quantum circuit or QNN along with a classical neural network layer. The parameterized quantum circuit gives a feature vector and the classical neural network is used to output an atom vector and a bond matrix for the graph representation of the drug molecules.

# 3.0.2 QWGAN: Quantum Wasserstein GAN

The classical Wasserstein GAN (WGAN) [19] uses the Wasserstein distance [19] or optimal transport distance as a metric for measuring the distance between real and fake distributions instead of KL or JS divergences. Wasserstein distance is much more continuous and smooth due to which it provides training stability. Classical success of WGANs has motivation behind the idea to extend to its quantum counterpart.

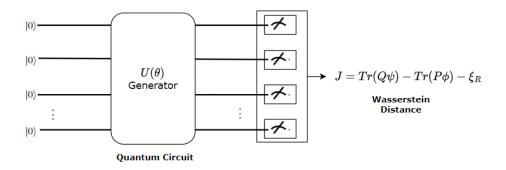


Figure 3: Quantum Wasserstein GAN

# 4 Methodology & Experimental Setup

#### 4.1 Proposed Architecture

In this work, we make comparison of the existing GAN & QGAN techniques with newer variation of the hybrid QGAN technique. With this comparison, we propose three new architectures namely - QWGAN-HG, QGAN-HG-GP and QWGAN-HG-GP. We compare the performance of these models utilizing quantum simulators such as IBM's AER and PennyLane [22]. We also ran our experiments on IBM's quantum hardware with and without error mitigation technique to show the feasibility of running larger quantum chemistry experiments. We now explain the technical details of each of the architectures.

Classical GANs can discover drug candidates by generating molecular structures that obey physical and chemical properties and show affinity towards binding with the receptor for a target disease. However, classical GANs cannot explore certain regions of the chemical space and suffer from the curse of dimensionality.

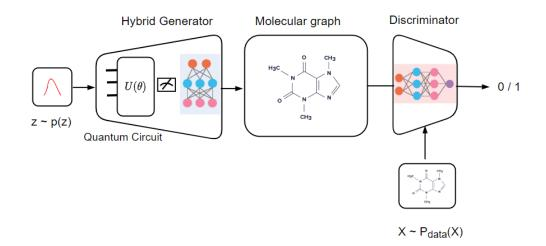


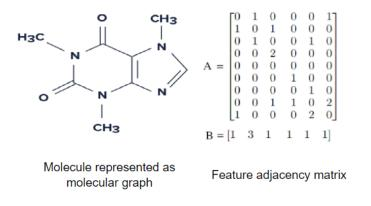
Figure 4: Hybrid Quantum GAN for molecular simulation

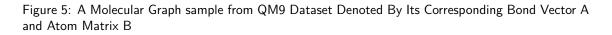
A qubit-efficient QGAN with a hybrid generator (QGAN-HG) is depicted here which is able to learn richer representation of molecules via searching exponentially large chemical space with few qubits more efficiently than classical GANs. The generation process in a Quantum GAN [11] is relatively random and has intrinsic issues like Barren Plateaus, exploding gradients and mode collapse, therefore it is not quite suitable for real scenarios. In order to address few of these problems, another hybrid quantum classical generative adversarial network (QGAN) is proposed with an optimized ansatze & using methods like Wasserstein distance & Gradient Penalty to have more stabilized training.

The generator uses the parameterized quantum circuit with an all-to-all connected topology, which facilitates the tuning of network parameters during the training process. The discriminator uses the classical neural network, to avoid the "input bottleneck" of quantum machine learning.

#### 4.2 The Dataset

Data used is QM9 dataset [23] it provides quantum chemical properties for a relevant, consistent, and comprehensive chemical space of small organic molecules. It has 134k stable small organic molecules with 3D conformations that contain up to 9 heavy atoms. Each row in the database is a molecule made of carbon, hydrogen, oxygen, nitrogen etc. This database serves as the benchmarking of existing methods, development of new methods, such as hybrid quantum mechanics/machine learning, and systematic identification of structure-property relationships. More details about the dataset can be found here.





The molecules can be depicted as graph with nodes and edges representing different atoms and their bonds which can be represented as Atom & Bond vector matrices. For example as shown in Fig.5 a molecule and its graph can be represented with N and O atom types encoded as 2 and 3 in the atom vector, and single and double bond types encoded as 1 and 2 in the bond matrix

#### 4.3 Generated Distribution Evaluation Metrics

Following evaluation methods are used to measure how well the generative models learn the actual data property distributions:

#### 4.3.1 Fréchet Distance

The learning results of QGANs are assessed using the Fréchet distance [24], it takes the means and covariances of the activations of the output layer & compares the similarity of real and generated molecule distributions defined as:

$$d^{2}\left((\boldsymbol{m},\boldsymbol{C}),(\boldsymbol{m}_{w},\boldsymbol{C}_{w})\right) = \|\boldsymbol{m}-\boldsymbol{m}_{w}\|_{2}^{2} + \operatorname{Tr}\left(\boldsymbol{C}+\boldsymbol{C}_{w}-2\left(\boldsymbol{C}\boldsymbol{C}_{w}\right)^{1/2}\right)$$

Where m is the mean and C is the covariance. The generated molecule distribution is formed by generating a batch of molecules, while the real one is formed by randomly sampling the same number of molecules from the QM9 dataset. Each sample batch of molecules is concatenated and treated as a multidimensional point in the distribution, after which the Fréchet distance is calculated based on the batch size of these points. Lower the value of Fréchet distance, the better the generated distribution.

#### 4.3.2 Wasserstein Distance

Because of the presence of the Wasserstein [19] distance metric, GANs have the ability to correlate with the quality of the images generated by the generator. Instead of balancing the generator and discriminator, WGAN has a critic neural network loss function that promotes convergence (rather than balance) by minimising generator loss. wasserstein distance tries to address the gradient vanishing problem or commonly know as Barren Plateaus. Given two probability measures p, q, the W-met [20] is defined as:

$$\mathcal{W}_1(p,q) = \sup_{f \in \operatorname{Lip}_1} \sum_{\boldsymbol{x} \sim p} [f(\boldsymbol{x})] - \sum_{\tilde{\boldsymbol{x}} \sim p} [f(\tilde{\boldsymbol{x}})],$$

where  $\operatorname{Lip}_1$  is the function space of all f satisfying the 1-Lipschitz constraint  $||f||_L \leq 1$ .

#### 4.3.3 Gradient Penalty

A differentiable function f is 1-Lipschitz if and only if it has gradients with norm 1. Therefore the points interpolated between the real and generated data should have a gradient norm of 1 for f. Thus a gradient penalty term [21] is added to wasserstein distance which penalizes the model if the gradient norm moves away from its target norm value 1, denoted as:

$$L_{\rm GP} = \underbrace{\sum_{\boldsymbol{x} \sim p_x} [f(\boldsymbol{x})] - \sum_{\boldsymbol{\tilde{x}} \sim q} [f(\boldsymbol{\tilde{x}})]}_{\rm Wasserstein \ term} + k \underbrace{\sum_{\boldsymbol{\hat{x}} \sim p_y} \left[ (\|\nabla f(\boldsymbol{\hat{x}})\|_2 - 1)^2 \right]}_{\rm gradient \ penalty},$$

where  $\nabla$  is the gradient operator and  $p_y$  is the distribution obtained by sampling uniformly along straight lines between points from real and fake data distributions.

#### 4.4 Generated Drug Molecule Evaluation Metrics

In order to understand the physical and chemical properties of the generated molecules by the generator, there are certain performance measuring metrics which are calculated to identify the efficacy of the drug molecule candidates. Following are those metrics.

# 4.4.1 NP (Natural product Likeliness) Score

Often also referred to as secondary metabolites, are small molecules synthesised by living organisms [27]. Natural products are of particular interest due to their bioactivity as they were optimised during evolution to have effective interactions with biological receptors. They are therefore considered as valuable starting points for the development of drugs and other bioactive synthetic products. In this context the evaluation of the compound NP-likeness is an important asset in the selection and optimisation of NP-like drugs and synthetic bioactive compounds. In 2008, Ertl and co-workers suggested a natural product (NP) likeness score, which, for a given molecule, is its similarity to the structure space covered by NPs compared to the structure space covered by synthetic molecules (SM)

# 4.4.2 QED (Quantitative Estimate of Drug-likeness) Score

Metric is able to empirically quantify the underlying distribution of several molecular properties which are useful to identify drug-likeness [28]. These properties include logP, polar surface area, number of hydrogen bond donors & acceptors, number of aromatic rings and rotatable bonds and molecular weight. QED calculation depends on a particular set of mathematical functions called "desirability functions" denoted by d. These are monotonically increasing or decreasing functions or "hump" functions which are similar to skewed Gaussian (Bell) curves. These functions are derived using the underlying distributions of the molecular properties mentioned in the previous paragraph. QED values ranges from zero to one i.e., all drug properties unfavourable to all drug properties favourable.

# 4.4.3 LogP (Octanol Water Partition Coefficient) Score

Quantifies the relationship between a substance's or drug's fat and water solubility [29]. A logP value greater than one indicates that the substance is more soluble in fat-like solvents. In general, partition coefficients can be used to estimate drug distribution within a living organism. These coefficients quantify the drug's solubility location within the body water vs body fat.

# 4.4.4 SA (Synthetic Accessibility) Score

Tells us whether or not a drug can be easily manufactured in the pharmaceutical industry [30]. SA scores range between 1 and 10. A score of 1 indicates that the drug is simple to prepare, while a score of 10 indicates that the drug is extremely difficult to prepare. The SA score is determined by two factors: fragment contributions and the complexity penalty. The analysis of 1 million representative molecules from PubChem is used to calculate fragment contributions. The presence of non-standard structural features, such as large rings or non-standard ring fusions, is penalised by the complexity penalty.

# 4.4.5 Drug Candidate Score

Or more commonly known as Druglikeness [28] calculated by finding the geometric mean of desired molecular properties such as solubility, permeability and metabolic stability etc. Thus, it is often used to determine if generated molecules are close to real samples. Molecules with a low druglikeness are commonly not good since they possess low bioavailability. Other evaluation metrics commonly used for molecule generation are Validity, Novelty, Uniqueness, Diversity [31].

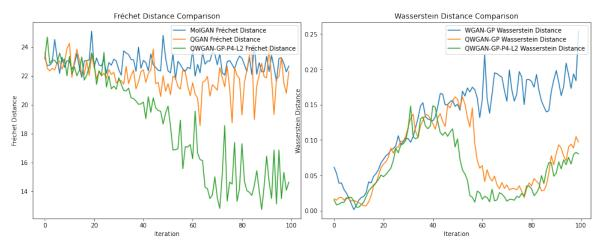
 $Validity = \frac{valid molecules}{generated molecules}, Novelty = \frac{novel molecules}{generated molecules}, Uniqueness = \frac{unique molecules}{generated molecules}$ 

- Novelty is the percentage of novel generated molecules that do not appear in training set and measures the ability to explore unknown chemical space.
- Validity is the percentage of valid molecules among the generated molecules.
- Uniqueness is the percentage of unique molecules among the generated molecules and measures the methods' ability to reconstruct the molecules. Quality is the percentage of good molecules filtered by a
- Diversity [32] is composed of two parts, internal diversity and external diversity. Internal diversity is defined as the average pairwise similarity among all the generated molecules, while external diversity is defined as the average pairwise similarity between the training set and the generated molecules

#### 5 Results and Discussion

#### 5.1 Fréchet and Wasserstein Distance loss decay comparison

Here in fig a) we can see the Fréchet distance loss decay comparison between classical (MolGAN), QGAN-HG and Newly proposed quantum Wasserstein GAN with gradient penalty (QGAN-HG-GP) and double layered patched quantum circuit. Gradient penalty is a term consisting of the norm of the gradient of the discriminator function added to the critic loss function value in order to prevent the weight clipping issues prevalent in GANs. GAN architectures with gradient penalty has shown to provide better data modeling and stability for various architecture of GANs. Because of this reason, we can observe lower values of Fréchet distance for the QWGAN-GP.



(a) Fréchet Distance Comparison over Iterations (b)

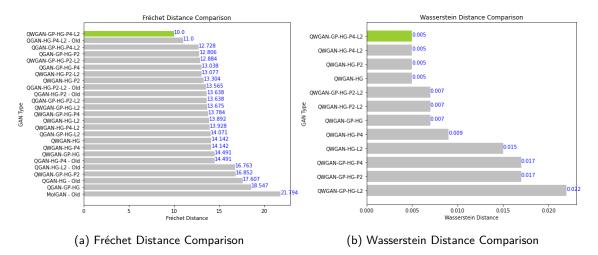
(b) Wasserstein Distance Comparison over Iterations

Wasserstein GANs have the ability to correlate with the quality of the generated images by the generator because of the presence of Wasserstein distance metric. Instead of balancing the generator and discriminator (in a normal GAN), the WGAN has a critic neural network loss function which pushes for convergence (not balance) by minimizing the generator loss. Here we compare the loss function values between classical Wasserstein GAN and quantum Wasserstein GAN and we can infer that the quantum version of Wasserstein GAN is performing significantly better than its classical counterpart because the variational circuits are able to capture latent information and patterns present in the QM9 dataset.

Additionally comparing the results of QWGAN-GP loss function values with that of QWGAN, we found out that the loss values are lower in QWGAN-GP which shows improvement in the model by having the gradient penalty metric in the critic loss function.

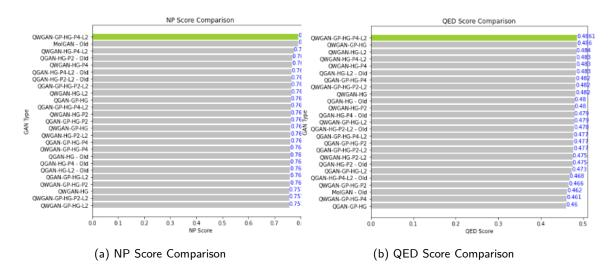
# 5.2 Different Architectures comparison by Fréchet and Wasserstein Distance metrics

We know that lower the value of Fréchet and Wasserstein distance metrics, better is the corresponding model. Here we can see in images a) and b) that the proposed architecture of Quantum Hybrid Wasserstein GAN with Gradient Penality having double layered stacked Quantum circuits (QWGAN-GP-HG-P4-L2) is performing best for both of these metrics. And this architecture has much better score for these metrics compared to original QGAN-HG and MolGAN. Figure b) does not include the GAN architectures without Wasserstein distance.

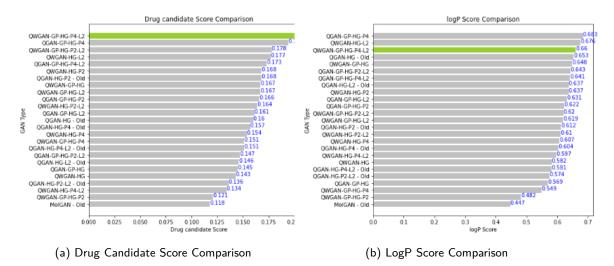


#### 5.3 Different Architectures comparison by Drug molecule property scores

Here we will see comparison of drug molecule property scores discussed in section 4.1.4 higher values of these metrics are better ones. These metrics have been generated using RDkit library for computational chemistry. In images a) and b) we can see the comparison of NP Score and QED Score respectively for different GAN architectures and we see that again the GAN architecture QWGAN-GP-HG-P4-L2 has the best scores.



Here too we see that same architecture has best drug candidate score also for logP it still has the third best score.



Following Table lists out all the experimented drug property metric scores for all the Original and Newly proposed GAN architectures the values highlighted in Red are the best values for that particular metric.

	GAN Type	NP Score	QED Score	logP Score	SA Score	Diversity Score	Drug candidate Score	Valid Score	Unique Score	Novel Score
0	MolGAN - Old	0.792	0.462	0.447	0.183	1.000	0.118	0.125	3.000	1.000
1	QGAN-HG - Old	0.761	0.480	0.653	0.125	0.998	0.160	11.031	43.177	1.000
2	QGAN-HG-L2 - Old	0.760	0.483	0.637	0.123	1.000	0.146	7.250	34.480	1.000
3	QGAN-HG-P2 - Old	0.769	0.475	0.612	0.140	0.998	0.168	12.969	42.832	1.000
4	QGAN-HG-P2-L2 - Old	0.765	0.478	0.574	0.111	0.992	0.136	4.719	25.000	1.000
5	QGAN-HG-P4 - Old	0.761	0.479	0.604	0.153	1.000	0.157	10.125	36.179	1.000
6	QGAN-HG-P4-L2 - Old	0.766	0.468	0.581	0.137	0.999	0.151	8.594	32.073	1.000
7	QWGAN-HG	0.757	0.482	0.582	0.187	1.000	0.143	6.469	20.390	1.000
8	QGAN-GP-HG	0.763	0.460	0.569	0.157	0.998	0.145	7.031	34.592	1.000
9	QWGAN-GP-HG	0.762	0.486	0.648	0.112	1.000	0.167	12.938	37.590	1.000
10	QWGAN-HG-L2	0.765	0.484	0.676	0.137	1.000	0.177	15.438	43.287	1.000
11	QGAN-GP-HG-L2	0.760	0.473	0.631	0.121	1.000	0.161	11.219	34.455	1.000
12	QWGAN-GP-HG-L2	0.757	0.479	0.619	0.119	1.000	0.167	12.875	32.753	1.000
13	QWGAN-HG-P2	0.763	0.480	0.637	0.111	1.000	0.168	13.062	35.016	1.000
14	QGAN-GP-HG-P2	0.763	0.477	0.622	0.166	1.000	0.166	12.594	40.369	1.000
15	QWGAN-GP-HG-P2	0.760	0.466	0.482	0.221	1.000	0.121	0.844	12.000	1.000
16	QWGAN-HG-P2-L2	0.762	0.475	0.610	0.145	1.000	0.164	12.031	37.058	1.000
17	QGAN-GP-HG-P2-L2	0.765	0.477	0.643	0.106	0.999	0.147	7.594	34.993	1.000
18	QWGAN-GP-HG-P2-L2	0.757	0.482	0.620	0.151	0.999	0.178	15.719	38.025	1.000
19	QWGAN-HG-P4	0.768	0.483	0.607	0.146	0.993	0.154	9.344	38.950	1.000
20	QGAN-GP-HG-P4	0.762	0.482	0.683	0.123	0.999	0.194	19.812	40.767	1.000
21	QWGAN-GP-HG-P4	0.761	0.461	0.549	0.138	0.998	0.151	8.469	35.292	1.000
22	QWGAN-HG-P4-L2	0.775	0.483	0.597	0.121	0.997	0.134	4.281	21.707	1.000
23	QGAN-GP-HG-P4-L2	0.763	0.477	0.641	0.141	0.999	0.173	14.250	39.177	1.000
24	QWGAN-GP-HG-P4-L2	0.792	0.486	0.660	0.090	0.999	0.204	22.469	44.023	1.000

Figure 10: Comparison by Drug metrics

# 6 Conclusion

In this work, we proposed three new architectures namely - QWGAN-HG, QGAN-HG-GP and QWGAN-HG-GP with different variations of each of these three 16 new QGAN architectures with different Quantum circuit layers, ansatzes and configurations were proposed and created. We compare the performance of these models utilizing quantum simulators such as IBM's AER and PennyLane and two statistical distance measures and nine drug molecule property score metrics. We see for most of the metrics new proposed architecture of Quantum Hybrid Wasserstein GAN with Gradient Penality having double entangled layered stacked Quantum circuits produced more valid molecules and performed best.

# 7 Future Scope

Further improvement with more specific types of Ansatze specifically tailored for the problem with reduced entanglement [33] and other statistical like Quantum Wasserstein metric [34], Rényi Divergences [35] other drug compound metrics can be explored. More variations of the Generative machine learning algorithms along with other techniques like Dynamic Circuits, DMET, VAE, RL can be tried to find out more NISQ era efficient novel techniques for molecular and protein simulations at larger scale. another desirable property of generative models is to create a wide variety of different samples. However, generative models might suffer from mode collapse [36, 38], which implies that they produce samples with a low diversity, the current model presented here does face this challenge, therefore some other methods could be explored [37].

# Acknowledgments

We are grateful to Fractal Analytics for funding and supporting this research work. The authors acknowledge use of libraries Pennylane, Tensorflow and RDkit for most of the implementation.

# References

- [1] Reymonf, Jean-Louis and Awale, Mahendra, Exploring Chemical Space for Drug Discovery Using the Chemical Universe Database 2012
- [2] Grow, Christopher and Gao, Kaifu and Nguyen, Duc Duy and Wei, Guo-Wei, Generative network complex (GNC) for drug discovery
- [3] Exploiting machine learning for end-to-end drug discovery and development Ekins, Sean and Puhl, Ana C and Zorn, Kimberley M. and Lane, Thomas R. and Russo, Daniel P. and Klein, Jennifer J. and Hickey, Anthony J. and Clark, Alex M 2019
- [4] Batool, Maria and Ahmad, Bilal and Choi, Sangdun A Structure-Based Drug Discovery Paradigm 2019
- [5] Goodfellow, Ian J. and Pouget-Abadie, Jean and Mirza, Mehdi and Xu, Bing and Warde-Farley, David and Ozair, Sherjil and Courville, Aaron and Bengio, Yoshua Generative Adversarial Networks 2014
- [6] Guimaraes, Gabriel Lima and Sanchez-Lengeling, Benjamin and Outeiral, Carlos and Farias, Pedro Luis Cunha and Aspuru-Guzik, Alán Objective-Reinforced Generative Adversarial Networks (ORGAN) for Sequence Generation Models 2017
- [7] De Cao, Nicola and Kipf, Thomas MolGAN: An implicit generative model for small molecular graphs 2018
- [8] Skalic, Miha and Sabbadin, Davide and Sattarov, Boris and Sciabola, Simone and De Fabritiis, Gianni From Target to Drug: Generative Modeling for the Multimodal Structure-Based Ligand Design 2019
- [9] Skalic, Miha and Jiménez, José and Sabbadin, Davide and De Fabritiis, Gianni Shape-Based Generative Modeling for de Novo Drug Design 2019
- [10] R. P. Feynman, "Simulating physics with computers," in Feynman and computation. CRC Press, 2018, pp. 133-153.
- [11] Stein, Samuel A. and Baheri, Betis and Chen, Daniel and Mao, Ying and Guan, Qiang and Li, Ang and Fang, Bo and Xu, Shuai QuGAN: A Generative Adversarial Network Through Quantum States
- [12] He-Liang Huang and Yuxuan Du and Ming Gong and Youwei Zhao and Yulin Wu and Chaoyue Wang and Shaowei Li and Futian Liang and Jin Lin and Yu Xu and Rui Yang and Tongliang Liu and Min-Hsiu Hsieh and Hui Deng and Hao Rong and Cheng-Zhi Peng and Chao-Yang Lu and Yu-Ao Chen and Dacheng Tao and Xiaobo Zhu and Jian-Wei Pan Experimental Quantum Generative Adversarial Networks for Image Generation 2021

- [13] Li, Junde and Topaloglu, Rasit and Ghosh, Swaroop Quantum Generative Models for Small Molecule Drug Discovery 2021
- [14] Durrant, J.D. and McCammon, J.A. Molecular dynamics simulations and novel drug discovery 2011
- [15] A. Patrícia Bento, Anne Hersey, Eloy Félix, Greg Landrum, Anna Gaulton, Francis Atkinson, Louisa J. Bellis, Marleen De Veij & Andrew R. Leach An open source chemical structure curation pipeline using RDKit
- [16] Maria Schuld and Francesco Petruccione. Supervised Learning with Quantum Computers. 1st. Springer Publishing Company, Incorporated, 2018.
- [17] E. Crosson and A. W. Harrow, "Simulated quantum annealing can be exponentially faster than classical simulated annealing," in 2016 IEEE 57th Annual Symposium on Foundations of Computer Science (FOCS). IEEE, 2016, pp. 714-723.
- [18] Junde Li et al, Quantum Generative Models for Small Molecule drug discovery
- [19] Shouvanik Chakrabarti, Yiming Huang, Tongyang Li1, Soheil Feizi2, Xiaodi Wu1 Quantum Wasserstein GANs
- [20] Villani, C.: Optimal transport: old and new. Volume 338. Springer Science & Business Media (2008)
- [21] Gulrajani, I., Ahmed, F., Arjovsky, M., Dumoulin, V., Courville, A.: Improved training of wasserstein gans. In: NIPS. (2017) 5767–5777
- [22] Xanadu PennyLane: Automatic differentiation of hybrid quantum-classical computations 2022 https://arxiv.org/abs/1811.04968v4
- [23] L. Ruddigkeit, R. Van Deursen, L. C. Blum, and J.-L. Reymond, "Enumeration of 166 billion organic small molecules in the chemical universe database GDB-17," Journal of chemical information and modeling, vol. 52, no. 11, pp. 2864–2875, 2012.
- [24] K. Preuer, P. Renz, T. Unterthiner, S. Hochreiter, and G. Klambauer, "Frechet chemnet distance: a metric for generative models for molecules in drug discovery," Journal of chemical information and modeling, vol. 58, no. 9, pp. 1736–1741, 2018.
- [25] Hospital Adam and Goñi Joseph Ramon and Orozco Modesto and Gelpi Josep L. Molecular dynamics simulations: advances and applications 2015
- [26] Molecular Dynamics Simulation for All Scott A. Hollingsworth and Ron O. Dror 2018
- [27] Maria Sorokina and Christoph Steinbeck NaPLeS: a natural products likeness scorer—web application and database 2019
- [28] G. Richard Bickerton and Gaia V. Paolini and Jeremy Besnard and Sorel Muresan and Andrew L. Hopkins Quantifying the chemical beauty of drugs 2012
- [29] S. Amézqueta, ... C. Ràfols, Octanol-Water Partition Constant SA Peter Ertl and Ansgar Schuffenhauer Estimation of synthetic accessibility score of drug-like molecules based on molecular complexity and fragment contributions 2009
- [30] Peter Ertl and Ansgar Schuffenhauer Estimation of synthetic accessibility score of drug-like molecules based on molecular complexity and fragment contributions 2009
- [31] J. You, B. Liu, R. Ying, V. Pande, and J. Leskovec, "Graph convolutional policy network for goal-directed molecular graph generation," in NIPS, 2018.
- [32] M. Benhenda, "ChemGAN challenge for drug discovery: can ai reproduce natural chemical diversity?" arXiv preprint arXiv:1708.08227, 2017.

- [33] Carlos Ortiz Marrero, Mária Kieferová, Nathan Wiebe 2021, Entanglement Induced Barren Plateaus
- [34] Bobak Toussi Kiani1, Giacomo De Palma, Milad Marvian, Zi-Wen Liu, and Seth Lloyd, 2022 Learning quantum data with the quantum Earth Mover's distance
- [35] Maria Kieferova, Ortiz Marrero Carlos, Nathan Wiebe 2021, Quantum Generative Training Using Rényi Divergences
- [36] Metz, L., Poole, B., Pfau, D., and Sohl-Dickstein, J. (2017). Unrolled generative adversarial networks. arXiv preprint arXiv:1611.02163.
- [37] Popova, M., Isayev, O., and Tropsha, A. (2017). Deep reinforcement learning for denovo drug design. CoRR, abs/1711.10907.
- [38] Unterthiner, T., Nessler, B., Klambauer, G., Heusel, M., Ramsauer, H., and Hochreiter, S. (2018). Coulomb GANs: Provably optimal nash equilibria via potential fields. International Conference of Learning Representations (ICLR).