Pre-trained Language Models Can be Fully Zero-Shot Learners

Xuandong Zhao[†], Siqi Ouyang[†], Zhiguo Yu[‡], Ming Wu[‡], Lei Li[†]

[†]UC Santa Barbara [‡]Microsoft

{xuandongzhao,siqiouyang,leili}@cs.ucsb.edu
{zhiguo.yu,mingwu}@microsoft.com

Abstract

How can we extend a pre-trained model to many language understanding tasks, without labeled or additional unlabeled data? Pre-trained language models (PLMs) have been effective for a wide range of NLP tasks. However, existing approaches either require fine-tuning on downstream labeled datasets or manually constructing proper prompts. In this paper, we propose **n**on**p**arametric **prompt**ing PLM (NPPrompt) for fully zero-shot language understanding. Unlike previous methods, NPPrompt uses only pre-trained language models and does not require any labeled data or additional raw corpus for further fine-tuning, nor does it rely on humans to construct a comprehensive set of prompt label words. We evaluate NPPrompt against previous major fewshot and zero-shot learning methods on diverse NLP tasks: text classification, text entailment, similar text retrieval, paraphrasing, and multiple-choice question answering. Experimental results demonstrate that our NPPrompt outperforms the previous best fully zero-shot method by big margins, with absolute gains of 12.8% in accuracy on text classification and 15.6% on the GLUE benchmark. Our source code is available at https://github. com/XuandongZhao/NPPrompt.

1 Introduction

Natural language understanding (NLU) has been important in many applications such as intelligent dialog assistants, online search, and social media analysis. Recent advancement of NLU has been driven by emergent pre-trained language models (PLMs) including BERT (Devlin et al., 2019; Liu et al., 2019b), GPT (Radford et al., 2018, 2019; Brown et al., 2020), BART (Lewis et al., 2020), and T5 (Raffel et al., 2020). Prior studies show that PLMs obtain substantial knowledge during pretraining on raw text corpus (Petroni et al., 2019; Feldman et al., 2019). By fine-tuning on taskspecific labeled data, PLMs exploit such knowledge and gain impressive accuracy on a wide range of NLP tasks, such as text classification (Kowsari et al., 2019), question answering (Rajpurkar et al., 2016), machine reading comprehension (Campos et al., 2016), etc.

However, fine-tuning approaches are expensive. It requires labeled datasets, which are rarely available for many tasks. Significant computational efforts are needed to update PLMs' parameters for multiple tasks. In addition, fine-tuning results in one distinct model for each task to maintain.

How can we generalize a pre-trained model to many NLP tasks, without labeled or additional unlabeled data? Existing few-shot and zero-shot approaches propose to construct prompts to elicit desired predictions from PLMs (Brown et al., 2020). The main idea of prompting PLMs is to convert an input utterance to one with masked templates. For example, in text classification an input can be "The Warriors won the NBA championship 2022" and it is instead converted to "The Warriors won the NBA championship 2022. This topic is about [MASK]". A PLM (e.g. BERT) takes the converted text and produces predictions for the masked token, along with the probability. Ideally, a PLM will generate a higher probability for the word "sports" than "politics" on the [MASK] token.

Although these prompting-based methods are effective, they require unlabeled data for training or huge human efforts to construct prompts and to choose designated tokens to represent class labels (Schick and Schütze, 2021a,b; Gao et al., 2021). In addition, these manually constructed *verbalizers*, i.e. mapping from words (e.g. "basketball") to class labels (e.g. SPORTS), do not extend to new emerging categories after PLMs are deployed.

In this paper, we investigate the fully zero-shot learning problem for NLU where only the target label names are available but not the extra raw text. We propose **n**on**p**arametric **prompt**ing PLM (NPPrompt), a novel method to generate predictions for semantic labels without any fine-tuning. NPPrompt uses PLM's own embeddings to automatically find relevant words to labels (e.g. "basketball" and "NBA" for SPORTS), therefore it does not need humans to construct verbalizers. Our key idea is to search for the top k nearest neighbors to a label name in the embedding manifold and then generate and aggregate PLM's predicted logits from masked prompts. In the above case, both predicted values for "basketball" and "NBA" contribute to the final prediction for the SPORTS category. In this way, NPPrompt can be easily generalized to any new categories as long as the category names are semantically meaningful.

The contributions of this paper are as follows. a) We develop NPPrompt, a novel method for fully zero-shot learning with PLMs. b) We conduct extensive experiments on diverse language understanding tasks including text classification, text entailment, similar text retrieval, paraphrasing, and multiple-choice question answering. Experimental results show that NPPrompt outperforms the previous zero-shot methods by absolute 12.8% in accuracy on text classification and 15.6% on the GLUE benchmark. Surprisingly, NPPrompt is on a par with the best prior method that trained with manual verbalizers, an additional knowledge base, and extra unlabeled data.

2 Related Work

Prompting The success of GPT-3 (Brown et al., 2020) has attracted much attention to prompting engineering, a new way to leverage pre-trained language models. (Brown et al., 2020) concatenate a few input and output pairs and feed them to the large-scale GPT-3 language model, which is an intuitive in-context learning paradigm, allowing the model to generate answers for additional cases autoregressively. Recent works (Schick and Schütze, 2021a,b) show that small-scale pretrained language models such as BERT (Devlin et al., 2019), RoBERTa (Liu et al., 2019b) and AL-BERT (Lan et al., 2019) can also achieve decent performance using prompt-tuning. Prompting has been applied to a large variety of tasks such as Text Classification (Schick and Schütze, 2021a), Natural Language Understanding (Xu et al., 2022), Knowledge Probing (Petroni et al., 2019), and Relation Extraction (Han et al., 2021). Typically, a piece of prompt contains a template and a verbalizer. The language model predicts a probability distribution

over vocabulary given the template and the verbalizer transforms it into a prediction over class labels. In this work, we focus on designing the verbalizers automatically.

Verbalizer Design The verbalizer plays a crucial role in prompting as it connects model outputs and labels, significantly influencing performance. (Schick and Schütze, 2021a) design human written verbalizers for prompting, however, they are highly biased towards personal vocabulary with inadequate coverage. Apart from manually designed verbalizers, some recent studies explore automatic verbalizer construction. Auto-L (Gao et al., 2021) uses re-ranking to find the label words set by finetuning the model on the candidates searched by RoBERTa; AutoPrompt (Shin et al., 2020) applies gradient-based search to create both prompts and label words automatically with a few trigger examples. But these approaches need to update parameters with gradient descent, which turns out to be infeasible without access to the model weights (e.g., GPT-3). KPT (Han et al., 2021) incorporates external knowledge into the verbalizer in which the unlabeled dataset is needed to refine the label words and thus is not applicable to scenarios where only label names are known. In contrast, our approach NPPrompt directly finds, without any gradient update, relevant words to label names with PLM's initial word embedding only.

Zero-shot Text Classification General zero-shot text classification typically focuses on classifying texts into categories that were not seen during the training process. Transferring knowledge from seen classes to unseen ones requires accurate and discriminative descriptions of all classes (Liu et al., 2019a; Xia et al., 2018) or joint embeddings of categories and documents (Nam et al., 2016). However, these methods rely on supervised data for the known label set, making them unsuitable for scenarios where no labeled pairs for any category are available. SimPTC (Fei et al., 2022) improves zero-shot classification by clustering input texts and employing class-related prompts. LOTClass (Meng et al., 2020) proposes a model that utilizes label names with self-training for zero-shot classification. Nonetheless, both SimPTC and LOT-Class still require an unlabeled corpus or knowledge base to extract topic-related words and perform self-training. In contrast, NPPrompt achieves comparable or even superior performance without

the need for any unlabeled dataset or knowledge base.

3 Background: Prompt-based Tuning for PLMs

We first provide standard paradigms, prompt-based tuning, that perform well in few-shot scenarios, before introducing our approach for the zero-shot case. Take N way text classification as an example. We aim to predict the label $y \in \mathcal{Y}$ for each sentence, where \mathcal{Y} is the label set with N distinct classes.

Prompt-based tuning tunes PLM using customized prompts (Brown et al., 2020). The regular prompt-based tuning converts a specific task to a cloze-style mask language modeling problem. For each input example x (single sentence or sentence pair), we first apply a task template \mathcal{T} on it, converting original input x to $x_{\text{prompt.}}$ For instance, we concatenate the template " $\mathcal{T}(\cdot) =$ This topic is about [MASK]" with the original input "The Warriors won the NBA championship 2022" and wrap it into:

 $x_{\text{prompt}} = \mathcal{T}(x) = x$. This topic is about [MASK]

The verbalizer f in vanilla prompt engineering maps a set of selected words \mathcal{V} from the vocabulary to the original label space \mathcal{Y} , i.e., $f: \mathcal{V} \to \mathcal{Y}$. Inversely, we use $\mathcal{M}(y_j)$ to denote the *label words* in \mathcal{V} that are mapped into a specific label y_j , $\cup_{y_j \in \mathcal{Y}} \mathcal{M}(y_j) = \mathcal{V}$. Then we calculate the probability of label y_j :

$$P(y_j \mid x) = g\left(P([\mathsf{MASK}] = v_i \mid x_{\text{prompt}}) \mid v_i \in \mathcal{M}(y_j)\right),$$

where $g(\cdot)$ is for aggregating the probability of label words into the probability of the label. Then PLMs can be fine-tuned by minimizing the cross-entropy loss with supervised examples.

4 Proposed Method: NPPrompt

We inherit PLM with verbalizers framework but keep PLM's parameters frozen (Gao et al., 2021). The key idea of NPPrompt is using PLM's word embeddings to automatically construct verbalizers – mapping from words to labels – in a fully zeroshot way. It does not need any additional raw text corpus for fine-tuning. NPPrompt consists of two steps to compute predictions for any labels in a nonparametric form (Figure 1). 1) We search for all label words closely related to each class y_j in PLM's token embedding manifold. 2) Then we use the PLM to predict values for [MASK], filter them using each class's set of label words, and aggregate the properly weighed outputs to produce the final prediction. In the following, we describe NPPrompt for text classification but it generalizes to other language understanding tasks.

k-Nearest-Neighbor Verbalizer Construction For each class label (e.g. "SPORTS"), we search over the whole vocabulary \mathcal{V} for the top-*k* words nearest to the label name in the PLM's embedding space. Here, the distance between words and label names is measured using the cosine similarity score. Other distance metrics work as well and are examined in Section 5. We denote *k* as the *neighborhood number*. Assuming the embeddings of word v_i and label name y_j are $\operatorname{emb}(v_i)$ and $\operatorname{emb}(y_j)$ respectively, the label words of the verbalizer for y_j are selected by top-*k* ranking:

$$\mathcal{M}(y_j) = \operatorname{Top-}_{v_i \in \mathcal{V}} \left\{ S(\mathbf{emb}(v_i), \mathbf{emb}(y_j)) \right\}, (1)$$

where $S(\cdot)$ is the cosine similarity function: $S(\mathbf{emb}(v_i), \mathbf{emb}(y_j)) = \frac{\mathbf{emb}(v_i)}{\|\mathbf{emb}(v_i)\|} \cdot \frac{\mathbf{emb}(y_j)}{\|\mathbf{emb}(y_j)\|}.$ Since the PLM is already pre-trained on raw text

Since the PLM is already pre-trained on raw text corpus, it acquires sensible semantic knowledge and relatedness of words in the vocabulary. We use PLM's embedding to search for label words semantically relevant to given label names. For illustration, we show the found label words of two categories in the AG News dataset (Zhang et al., 2015) and the corresponding similarity scores in Table 1. We also extend our verbalizer to support label names with longer expressions in Appendix A.2.

Word	Sim	Word	Sim
" sports"	1.00	" business"	1.00
" Sports"	0.77	" Business"	0.78
" sport"	0.75	" businesses"	0.74
" sporting"	0.68	"business"	0.72
" athletics"	0.65	"Business"	0.67
"sports"	0.65	" businessman"	0.59
"Sports"	0.65	" corporate"	0.58
" Sport"	0.62	" company"	0.56
" athletic"	0.61	" enterprise"	0.55
" athletes"	0.61	" businessmen"	0.55

Table 1: The top 10 similar words of the RoBERTa-large model for the AG News dataset categories SPORTS and BUSINESS. Sim: cosine similarity scores.

Nonparametric Aggregation of Prompted Predictions For each input text x, we construct a prompt-augmented sequence $x_{\text{prompt}} = \mathcal{T}(x)$ with a [MASK] token. We use the PLM to predict tokens

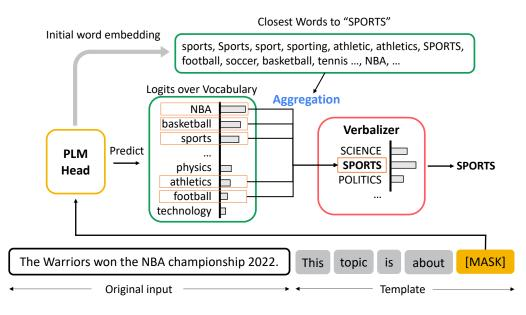


Figure 1: The illustration of NPPrompt. We generate the label words by searching the related words from the initial word embedding of the pre-trained language model. By aggregating logits from the label words, we predict the category with the largest score (SPORTS).

for [MASK]. In contrast to previous prompting methods which directly calculate the probability over the surface labels, we use the nearest label words from above to compute the probability for each output label. Only the words in a label's top-k neighborhood will contribute to the class prediction. The contribution from each label word is non-equal.

To be specific, with $\mathcal{T}(x)$, a PLM produces the logit vector $\Theta_{\text{[MASK]}}$ for all possible words at the [MASK] token. Notice that if the whole vocabulary is $\mathcal{V}, \Theta_{\text{[MASK]}} \in \mathbb{R}^{|\mathcal{V}|}$. Then we compute the class probability for a label y_j by aggregating the logits filtered by the verbalizer's label words. We use kernel smoothing to aggregate as follows:

$$Q(y_j|x) = \sum_{v_i \in \mathcal{M}(y_j)} w(v_i, y_j) \cdot \Theta([\mathsf{MASK}] = v_i | x_{\mathrm{prompt}} = \mathcal{T}(x))$$
(2)

Where the weight between label word v_i and class name y_i is defined as:

$$w(v_i, y_j) = \frac{\exp\left(S(\mathbf{emb}(v_i), \mathbf{emb}(y_j))\right)}{\sum_{v_t \in \mathcal{M}(y_j)} \exp\left(S(\mathbf{emb}(v_t), \mathbf{emb}(y_j))\right)}$$
(3)

Finally, the best class prediction is selected from the maximum of all labels:

$$\widetilde{y} = \operatorname*{argmax}_{y_j} Q\left(y_j \mid x\right).$$

Notice since we use kernel smoothing on logits instead of probability, Q is also unnormalized probability.

For example, AG News has two classes $y_1 = \{SCIENCE\}, y_2 = \{SPORTS\}$. From Table 1, the verbalizer for SPORTS $\mathcal{M}(y_1)$ includes label words "sports", "athletics", etc, and the verbalizer for BUSINESS $\mathcal{M}(y_2)$ includes label words "business", "corporate", etc. Given an input text x "The Warriors won the NBA championship 2022", the prompt-augmented sequence x_{prompt} will be "The Warriors won the NBA championship 2022. This topic is about [MASK]". The PLM computes logits for every word $\Theta([MASK] = v|x_{\text{prompt}})$. NPPrompt computes the unnormalized probabilities for SPORTS and BUSINESS:

$$\begin{split} Q(\text{Sports}|x) &= w(\text{``sports''}, \text{Sports}) \cdot \Theta(\text{[MASK]} = \text{``sports''}|x_{\text{prompt}}) \\ &+ w(\text{``athletics''}, \text{Sports}) \cdot \Theta(\text{[MASK]} = \text{``athletics''}|x_{\text{prompt}}) + \cdots \end{split}$$

$$\begin{split} Q(\text{BUSINESS}|x) &= w(\text{``business''}, \text{BUSINESS}) \cdot \Theta(\text{[MASK]} = \text{``business''} | x_{\text{prompt}}) \\ &+ w(\text{``corporate''}, \text{BUSINESS}) \cdot \Theta(\text{[MASK]} = \text{``corporate''} | x_{\text{prompt}}) + \cdots \end{split}$$

If the aggregated prediction Q for SPORTS is larger than BUSINESS, NPPrompt outputs SPORTS.

There are certain conditions where one class has label names containing little semantic meaning or where several keywords are needed to define a label. For instance, in the DBPedia dataset (Lehmann et al., 2015), one class is related to NATURALPLACE, then we can use the keywords {"river", "lake", "mountain"} to represent this class. In this setting, we pick out the keyword with the maximum score calculated by Equation 2 to represent each label first. Then we choose the label with the largest score. We use $\Phi(y_j)$ to denote all keywords in class y_j , and the final prediction is :

$$\widetilde{y} = \operatorname*{arg\,max}_{y_j} \left(\operatorname*{arg\,max}_{y' \in \Phi(y_j)} Q\left(y' \mid x\right) \right).$$
(4)

5 Experiment

We conduct extensive zero-shot learning experiments to demonstrate the effectiveness of our method. We provide detailed information on our implementation and address several research questions related to NPPrompt.

5.1 Datasets, Prompt Templates, and Experimental Setup

Dataset	Classification Type	# Classes	# Test
AG News	News Topic	4	7,600
DBPedia	Wikipedia Topic	14	70,000
IMDB	Movie Review Sentiment	2	25,000
Amazon	Product Review Sentiment	2	400,000

Table 2:	Dataset	statistics.
Table 2:	Dataset	statistics.

We adopt sentiment classification tasks on two datasets, IMDB (Maas et al., 2011) and Amazon (McAuley and Leskovec, 2013), and topic classification tasks on another two datasets, AG News (Zhang et al., 2015) and DBPedia (Lehmann et al., 2015). All datasets are in the English language. For each task, we directly use the test set to assess model performances, without incorporating validation or training sets for post-tuning or cherrypicking hand-crafted prompts. The statistics of each dataset are shown in Table 2.

To concentrate on the verbalizer and reduce the influence of templates, we adopt multiple fixed manual templates following (Hu et al., 2022). We report the best template used for the RoBERTalarge model in Table 3.

Dataset	Template
AG News	A [MASK] news : x .
DBPedia	$x_1 x_2$ In this sentence, x_1 is a [MASK].
IMDB	x All in all, it was [MASK].
Amazon	x All in all, it was [MASK].

Table 3: Prompt templates for NPPrompt.

We implement our experiments based on an open-source toolkit OpenPrompt (Ding et al., 2021), which aims to conduct prompt learning easily. We choose RoBERTa-large (Liu et al., 2019b) as our pre-trained language model. We report the

best accuracy of classification results for all experiments using different neighborhood numbers. Since we directly use the pre-trained models for testing, there is no randomness (random seed) in this process. All experiments are conducted on Nvidia A6000 GPUs and more details can be found in Appendix A.1.

5.2 Baselines

We evaluate the following baseline methods.

Semantic Retrieval We utilize sentence embedding models (Reimers and Gurevych, 2019) to obtain the embedding for each sentence and descriptions for each class. Then we calculate the cosine similarity between sentences and label descriptions. We assign the most similar class labels to the sentence. Particularly, we use all-mpnet-base-v2 from Hugging Face as the sentence embedding model, and the descriptions for each class can be found in Appendix A.1.

NSP-BERT (Sun et al., 2021) propose text entailment tasks to replace text classification tasks and then use the Next Sentence Prediction (NSP) head to predict the results. We show the template we use in Appendix A.1.

ManualVerb Manual verbalizers are defined by human experts with domain knowledge and we simply use the label words provided by OpenPrompt (Ding et al., 2021).

LOTClass (Meng et al., 2020) employ pretrained neural language models with unlabeled data for category understanding, i.e., finding words similar to label names. They then introduce a selftraining approach to the entire unlabeled corpus to generalize the model.

GPT-3 with descriptions Following (Brown et al., 2020), we manually write the descriptions for each class and query GPT-3 where the predicted token serves as the prediction. We show the descriptions in Appendix A.1.

ChatGPT with descriptions In the case of Chat-GPT (OpenAI, 2022), we employ the same descriptions as those used for GPT-3. We query the Chat-GPT model using these descriptions, and the predicted token is considered as the corresponding prediction. Our experimentation is based on the March 2023 version of ChatGPT.

Method	Human/KB	Unlabeled	AG News	DBPedia	IMDB	Amazon	Avg.
ManualVerb	~	X	$79.6_{0.6}$	$71.7_{1.1}$	92.00.7	$87.3_{0.4}$	82.7
Semantic Retrieval	~	×	$73.1_{1.2}$	$78.6_{0.8}$	$64.8_{1.3}$	$59.4_{0.7}$	69.0
NSP-BERT	~	×	$77.4_{0.6}$	$64.7_{5.3}$	$72.8_{1.1}$	$72.7_{3.9}$	71.9
GPT-3 w. descriptions	~	×	83.4	82.5	88.8	89.4	86.0
ChatGPT w. descriptions	~	×	83.8	92.0	92.7	95.8	91.1
SimPTC	~	×	86.9 _{0.3}	93.2 _{1.0}	$91.0_{0.0}$	$93.9_{0.0}$	91.3
LOTClass w/o. self train	×	✓	82.2	86.0	80.2	85.3	83.4
LOTClass	×	✓	86.4	91.1	86.5	91.6	88.9
KPT	✓	~	86.7	87.4	94.0	94.6	90.7
Null Prompt	X	X	$67.9_{2.0}$	$56.8_{3.9}$	$82.5_{1.5}$	$89.4_{1.0}$	74.2
Multi-Null Prompt	×	×	$68.2_{1.8}$	$67.6_{1.8}$	$86.6_{0.6}$	$86.2_{2.7}$	77.2
NPPrompt	×	×	$85.2_{0.5}$	$86.8_{0.1}$	$94.2_{0.2}$	93.9 _{0.0}	90.0

Table 4: Classification performance on four datasets with average results and standard error. Human: with human efforts to write deceptions or design label words. KB: with external knowledge base; Unlabeled: with unlabeled corpus. Notice that our method achieves the best performance in a fully zero-shot setting, with an absolute improvement of 12.8%. Surprisingly, it even approaches the best result with human effort/knowledge base and extra raw data.

	MNLI	MNLI-mm	SST-2	QNLI	RTE	MRPC	QQP	CoLA	Ava
	(acc)	(acc)	(acc)	(acc)	(acc)	(F1)	(F1)	(Matt.)	Avg.
With human designed prompts / few-shot data									
Manual Label	50.8	51.7	83.6	50.8	51.3	61.9	49.7	2.0	50.2
In-context learning	52.0 _{0.7}	53.4 _{0.6}	$84.8_{1.3}$	$53.8_{0.4}$	$60.4_{1.4}$	$45.7_{6.0}$	$36.1_{5.2}$	$-1.5_{2.4}$	48.1
Auto-L	$41.6_{5.4}$	$42.3_{6.2}$	$84.3_{3.3}$	$57.9_{3.9}$	$\boldsymbol{61.9}_{7.5}$	67.7 _{7.9}	$55.5_{5.0}$	$1.2_{4.8}$	51.6
AMuLaP	$50.8_{2.1}$	$52.3_{1.8}$	$\pmb{86.9}_{1.6}$	$53.1_{2.8}$	$58.9_{7.9}$	$56.3_{5.0}$	$60.2_{2.7}$	$2.3_{1.4}$	52.6
Few-shot fine-tuning	$45.8_{6.4}$	$47.8_{6.8}$	$81.4_{3.8}$	$60.2_{6.5}$	$54.4_{3.9}$	$76.6_{2.5}$	$60.7_{4.3}$	$\textbf{33.9}_{14.3}$	57.6
Fully zero-shot									
Majority	32.7	33.0	50.9	49.5	52.7	81.2	0.0	0.0	37.5
Null Prompt	$33.1_{0.4}$	$33.8_{0.5}$	$79.1_{4.0}$	$50.7_{0.1}$	$47.2_{0.6}$	$12.9_{7.0}$	$1.3_{1.0}$	$-1.1_{2.0}$	32.1
Multi-Null Prompt	$38.0_{3.5}$	$38.5_{4.1}$	$70.2_{7.7}$	$52.2_{1.7}$	$53.0_{2.2}$	$19.9_{8.7}$	$25.5_{13.4}$	6.2 _{2.0}	37.9
NPPrompt	45.7 _{0.6}	$45.9_{0.5}$	$\pmb{86.3}_{1.2}$	57.6 _{0.7}	$\textbf{55.0}_{3.4}$	$79.8_{1.6}$	$52.4_{0.4}$	$4.9_{4.1}$	53.5

Table 5: The performance of NPPrompt with RoBERTa-large on GLUE benchmark against other methods, including few-shot learning methods. Manual Label: using the human-designed prompts in (Gao et al., 2021); In-context learning: using the in-context learning proposed in (Brown et al., 2020) with RoBERTa-large; Auto-L: method in (Gao et al., 2021); AMuLaP: method in (Wang et al., 2022); Majority: majority class.

SimPTC Fei et al. (2022) show that zero-shot text classification can be improved by leveraging text clustering in the embedding spaces of pre-trained language models. SimPTC utilizes a Bayesian Gaussian Mixture Model to fit unlabeled texts. The initialization of cluster positions and shapes is performed using class names.

KPT (Hu et al., 2022) propose knowledgeable prompt-tuning, which expands the label words space using external knowledge bases (KB). KPT also refines the expanded label words based on the unlabeled data. We show the best results of KPT in the zero-shot setting.

Null Prompt (IV et al., 2022) insert a token at the end of the text (i.e. using the prompt template

" [x][MASK]") and then use the prediction of the [MASK] token to perform zero-shot classification.

Multi-Null prompting (Wang et al., 2021) find that simply introducing a few prompt [MASK]s can improve the performance and robustness of the Null Prompt in the zero-shot settings.

5.3 Main Results

We demonstrate our experimental results in Table 4. Overall NPPrompt outperforms Null Prompt and Multi-Null Prompt remarkably by over 10 percent in a fully zero-shot setting. NPPrompt achieves an accuracy of over 85% on AG News and DBPedia and over 90% on IMDB and Amazon. We conjecture that topic classifications in AG News and DBPedia are more complicated than binary sentiment classifications in IMDB and Amazon, hence the higher accuracy on the latter.

NPPrompt is only slightly worse than KPT and SimPTC but outperforms most baseline methods in which human efforts/external knowledge or unlabeled data are strictly required. It's worth noting that NPPrompt performs much better than ManualVerb, suggesting that the label words generated by our method are more comprehensive and unbiased than human-designed ones. Besides, NPPrompt can beat GPT-3 by 4% in terms of average accuracy, a strong sign of the great potential for RoBERTa-large with 355M parameters compared to 175B parameters giant GPT-3.

To explore how our method NPPrompt performs on different kinds of tasks, we also conduct experiments on the GLUE benchmark (Wang et al., 2018). Specifically, we test on Multi-Genre Natural Language Inference Matched (MNLI), Multi-Genre Natural Language Inference Mismatched (MNLImm)(Williams et al., 2018), Question Natural Language Inference (QNLI) (Rajpurkar et al., 2016) and Recognizing Textual Entailment (RTE) (Bentivogli et al., 2009) for Natural Language Inference (NLI); Microsoft Research Paraphrase Matching (MRPC) (Dolan and Brockett, 2005) and Quora Question Pairs (QQP) (Chen et al., 2018) for Paraphrase Similarity Matching; Stanford Sentiment Treebank (SST-2) (Socher et al., 2013) for Sentiment Classification; The Corpus of Linguistic Acceptability (CoLA) (Warstadt et al., 2019) for Linguistic Acceptability.

As shown in Table 5, NPPrompt outperforms all other methods in fully zero-shot setting. Auto-L (Gao et al., 2021) and AMuLaP (Wang et al., 2022) are both automatic label words searching methods utilizing few-shot examples. Our method NPPrompt can even outperform them without any unlabeled data or few-shot training examples.

5.4 Effects of similarity functions in nonparametric aggregation

Both weight and similarity functions play a critical role in the design of NPPrompt and we test how NPPrompt performs on AG News with different configurations. The "Default" setting is as stated in Equation 1 and 3. We fix the similarity function $S(\operatorname{emb}(v_i), \operatorname{emb}(y_j)) = \frac{\operatorname{emb}(v_i)}{\|\operatorname{emb}(v_i)\|} \cdot \frac{\operatorname{emb}(y_j)}{\|\operatorname{emb}(y_j)\|}$, set $w(v_i, y_j) = 1$ for the "Same weight" setting and $w(v_i, y_j) = \frac{S(\operatorname{emb}(v_i), \operatorname{emb}(y_j))}{\sum_{v_k \in \mathcal{M}(y_j)} S(\operatorname{emb}(v_k), \operatorname{emb}(y_j))}$ for the

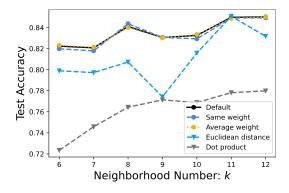


Figure 2: Effects of different aggregation.

"Average weight" setting. Besides cosine similarity, the Euclidean distance and the dot product are also common similarity measures for embeddings. Consequently, we fix the weight $w(v_i, y_j) = 1$, choose $S(\operatorname{emb}(v_i), \operatorname{emb}(y_j)) = -\|\operatorname{emb}(v_i) - \operatorname{emb}(y_j)\|$ for the "Euclidean distance" setting and $S(\operatorname{emb}(v_i), \operatorname{emb}(y_j)) = \operatorname{emb}(v_i) \cdot \operatorname{emb}(y_j)$ for the "Dot product" setting. It can be informed from Figure 2 that with a fixed similarity function, different weight calculations yield comparable results, but with a fixed weight, cosine similarity is the optimal similarity measure.

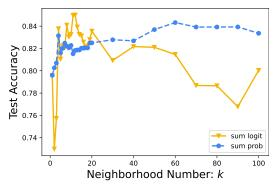


Figure 3: Test results on AG News.

5.5 Can we sum over probabilities?

NPPrompt sums up all logits for a label word set as shown in Equation 2. Another possible approach is to sum up the probabilities from PLM's prediction for the label words and choose the argmax for all different labels as the prediction: $P(y_j|x_{prompt}) =$ $\sum_{v_i \in \mathcal{M}(y_j)} w(v_i, y_j) \cdot P([MASK] = v_i|x_{prompt}),$ $\tilde{y} = \underset{y_j}{\operatorname{arg\,max}} P(y_j | x_{prompt})$. We conduct experiments on AG News to compare the above two approaches, one that sums up logits ("sum logit") and one that sums up probabilities ("sum prob"). Figure 3 presents the results and we find that "sum

logit" performs better at small k but "sum prob"

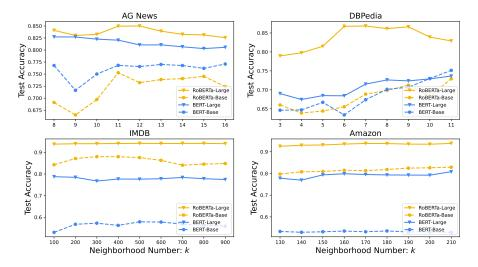


Figure 4: Test results of NPPrompt for four PLMs with different neighborhood numbers.

delivers better results when k exceeds 30. "sum logit" achieves the best result at k = 12 among all experiments.

5.6 How many label words should we choose?

The number of label words impacts the performance of our method NPPrompt as well. In Figure 4, we display the performances of different models with varied neighborhood numbers. In general, NPPrompt attains similar test accuracy across different neighborhood numbers. Regardless of the choice for neighborhood number, NPPrompt-RoBERTa-large achieves over 80% accuracy in topic classification tasks on AG News and DBPedia, and it gains over 90% accuracy in sentiment classification tasks on IMDB and Amazon. In realworld applications, we can simply choose a fixed neighborhood number (e.g. 8-10) to achieve decent performance.

5.7 How does NPPrompt perform with different PLMs?

Method				AZ	
NPPrompt-T5-base	76.8	78.3	68.5	65.3	72.2
NPPrompt-GPT2-base	81.1	78.1	83.7	85.6	82.1
NPPrompt-BERT-base	79.4	77.8	57.7	53.5	67.1
NPPrompt-BERT-large	82.7	80.9	81.6	80.8	81.5
NPPrompt-RoBERTa-base	75.3	82.8	88.7	83.9	82.7
NPPrompt-RoBERTa-large	85.0	86.8	94.1	93.9	90.0

Table 6: The zero-shot results of different backbones. NPPrompt-RoBERTa-large performs the best in all datasets. AG: AG News; DB: DBPeida; IM: IMDB; AZ: Amazon.

The performance of NPPrompt heavily relies on the choice of the pre-trained language model. This is due to the variations in label words for different categories, which stem from the distinct initial word embeddings and vocabularies employed by each PLM. Additionally, NPPrompt can be adapted for text generation models such as T5 (Raffel et al., 2020) and GPT-2 (Radford et al., 2019)) with minor modifications. In our approach, we utilize T5base/GPT2-base to generate the missing spans at the end of the prompt text. The first predicted token serves as the input to the verbalizer, and we follow the nonparametric aggregation steps outlined in Appendix A.1 to determine the category.

To investigate the impact of employing different PLMs, we conduct additional experiments using BERT-base-cased, BERT-large-cased, RoBERTabase, T5-base, and GPT2-base models. The results are presented in Table 6. Notably, NPPrompt with RoBERTa-large achieves the highest performance, which can be attributed to the model's extensive parameter count and the fact that it is pretrained on a large corpus. As anticipated, larger models such as RoBERTa-large and BERT-large outperform their base counterparts (RoBERTa-base and BERT-base) on average, with RoBERTa consistently exhibiting superior accuracy compared to BERT models. While NPPrompt-T5-base and NPPrompt-GPT2-base demonstrate commendable performance, they do not surpass the performance of NPPrompt-RoBERTa-large.

5.8 Is NPPrompt limited to text classification tasks

Our research extends beyond text classification and encompasses experiments on multiple-choice question answering (QA) tasks as well. Specifically,

Method	CQA Dev Set Accuracy
Few-shot Direct GPT-J	20.9
Few-shot CoT GPT-J	36.6
Few-shot CoT LaMDA 137B	55.6
NPPrompt-RoBERTa-large	34.2

Table 7: Test results on CommonsenseQA dataset. Direct: directly output the final answer; CoT: prompted with chain-of-thought (CoT) rationales; LaMDA: method in (Wei et al., 2022).

we assess the performance of NPPrompt using the widely-utilized CommonsenseQA (CQA) dataset (Talmor et al., 2019). In this new setting, we use the prompt template "x The answer is [MASK].", e.g. "What do animals do when an enemy is approaching? The answer is [MASK].". Subsequently, we search for the k-nearest neighbors for each target answer, setting k as 15. The prediction is obtained by applying the same process employed for text classification tasks. The results of our experiments are presented in Table 7 (few-shot results obtained from (Zelikman et al., 2022)). Notably, NPPrompt not only achieves satisfactory performance on the CommonsenseQA dataset but even outperforms few-shot GPT-J (Wang, 2021) as well. This demonstrates the versatility and flexibility of NPPrompt across various NLP scenarios.

6 Discussion

Our proposed method, NPPrompt, demonstrates exceptional performance in zero-shot text classification tasks. We attribute this success to two key factors. Firstly, by utilizing the initial word embedding from pre-trained language models (PLMs), we are able to identify cognates of the label words. For instance, in Table 1, we observe variations of the word "business" such as "Business" and "businesses" for the BUSINESS category. Secondly, we effectively leverage the capabilities of pre-trained language models by reformulating the zero-shot classification problem as a masked token prediction task, which aligns with the pre-training process.

Furthermore, NPPrompt offers a promising solution for dynamic and open zero-shot classification problems, where new classes may arise or old classes may be removed. With the use of efficient PLMs and category names, as well as the key word design in Equation 4, NPPrompt can also be applied in scenarios where label names do not possess semantic meaning (e.g. categories with label names "A", "B", "C"). This technique has the potential for wide deployment in real-world applications.

7 Conclusion

In this paper, we propose NPPrompt, a novel and effective method for fully zero-shot learning with pre-trained language models. We use initial word embedding of PLM to automatically find related words for category names, which enables us to construct the verbalizers without manual design or unlabeled corpus. Experimental results show that NPPrompt outperforms the previous zero-shot methods by large margins.

Limitations

For those label names without semantic meanings, several keywords are still required for NPPrompt to work well. Furthermore, this study focuses exclusively on the zero-shot setting. However, there are potential avenues for exploration in the few-shot scenario, which is prevalent in practical applications. The applicability of NPPrompt to other tasks, such as ranking and relation extraction, remains uncertain and warrants further investigation. Designing a refinement method to jointly search for label words and templates can be a promising direction for future research.

References

- Luisa Bentivogli, Peter Clark, Ido Dagan, and Danilo Giampiccolo. 2009. The sixth pascal recognizing textual entailment challenge. In *TAC*.
- Tom B. Brown, Benjamin Mann, Nick Ryder, Melanie Subbiah, Jared Kaplan, Prafulla Dhariwal, Arvind Neelakantan, Pranav Shyam, Girish Sastry, Amanda Askell, Sandhini Agarwal, Ariel Herbert-Voss, Gretchen Krueger, T. J. Henighan, Rewon Child, Aditya Ramesh, Daniel M. Ziegler, Jeff Wu, Clemens Winter, Christopher Hesse, Mark Chen, Eric Sigler, Mateusz Litwin, Scott Gray, Benjamin Chess, Jack Clark, Christopher Berner, Sam McCandlish, Alec Radford, Ilya Sutskever, and Dario Amodei. 2020. Language models are few-shot learners. In *NeurIPS*.
- Daniel Fernando Campos, Tri Nguyen, Mir Rosenberg, Xia Song, Jianfeng Gao, Saurabh Tiwary, Rangan Majumder, Li Deng, and Bhaskar Mitra. 2016. Ms marco: A human generated machine reading comprehension dataset. *ArXiv*, abs/1611.09268.
- Z. Chen, H. Zhang, X. Zhang, and L. Zhao. 2018. Quora question pairs.
- Jacob Devlin, Ming-Wei Chang, Kenton Lee, and Kristina Toutanova. 2019. Bert: Pre-training of deep bidirectional transformers for language understanding. In *NAACL*.

- Ning Ding, Shengding Hu, Weilin Zhao, Yulin Chen, Zhiyuan Liu, Hai-Tao Zheng, and Maosong Sun. 2021. Openprompt: An open-source framework for prompt-learning. arXiv preprint arXiv:2111.01998.
- William B. Dolan and Chris Brockett. 2005. Automatically constructing a corpus of sentential paraphrases. In *IJCNLP*.
- Yu Fei, Ping Nie, Zhao Meng, Roger Wattenhofer, and Mrinmaya Sachan. 2022. Beyond prompting: Making pre-trained language models better zero-shot learners by clustering representations. In *EMNLP*.
- Joshua Feldman, Joe Davison, and Alexander M. Rush. 2019. Commonsense knowledge mining from pretrained models. In *EMNLP*.
- Tianyu Gao, Adam Fisch, and Danqi Chen. 2021. Making pre-trained language models better few-shot learners. In *ACL*.
- Xu Han, Weilin Zhao, Ning Ding, Zhiyuan Liu, and Maosong Sun. 2021. Ptr: Prompt tuning with rules for text classification. *ArXiv*, abs/2105.11259.
- Shengding Hu, Ning Ding, Huadong Wang, Zhiyuan Liu, Juan-Zi Li, and Maosong Sun. 2022. Knowledgeable prompt-tuning: Incorporating knowledge into prompt verbalizer for text classification. In *ACL*.
- Robert L Logan IV, Ivana Balavzevi'c, Eric Wallace, Fabio Petroni, Sameer Singh, and Sebastian Riedel. 2022. Cutting down on prompts and parameters: Simple few-shot learning with language models. In *FINDINGS*.
- Kamran Kowsari, K. Meimandi, Mojtaba Heidarysafa, Sanjana Mendu, Laura E. Barnes, and Donald E. Brown. 2019. Text classification algorithms: A survey. *Information*, 10:150.
- Zhenzhong Lan, Mingda Chen, Sebastian Goodman, Kevin Gimpel, Piyush Sharma, and Radu Soricut. 2019. Albert: A lite bert for self-supervised learning of language representations. In *ICLR*.
- Jens Lehmann, Robert Isele, Max Jakob, Anja Jentzsch, Dimitris Kontokostas, Pablo N. Mendes, Sebastian Hellmann, Mohamed Morsey, Patrick van Kleef, S. Auer, and Christian Bizer. 2015. Dbpedia - a large-scale, multilingual knowledge base extracted from wikipedia. *Semantic Web*, 6:167–195.
- Mike Lewis, Yinhan Liu, Naman Goyal, Marjan Ghazvininejad, Abdelrahman Mohamed, Omer Levy, Veselin Stoyanov, and Luke Zettlemoyer. 2020. Bart: Denoising sequence-to-sequence pre-training for natural language generation, translation, and comprehension. In *ACL*.
- Han Liu, Xiaotong Zhang, Lu Fan, Xuandi Fu, Qimai Li, Xiao-Ming Wu, and Albert Y. S. Lam. 2019a. Reconstructing capsule networks for zero-shot intent classification. In *EMNLP*.

- Yinhan Liu, Myle Ott, Naman Goyal, Jingfei Du, Mandar Joshi, Danqi Chen, Omer Levy, Mike Lewis, Luke Zettlemoyer, and Veselin Stoyanov. 2019b. Roberta: A robustly optimized bert pretraining approach. ArXiv, abs/1907.11692.
- Andrew L. Maas, Raymond E. Daly, Peter T. Pham, Dan Huang, A. Ng, and Christopher Potts. 2011. Learning word vectors for sentiment analysis. In ACL.
- Julian McAuley and Jure Leskovec. 2013. Hidden factors and hidden topics: understanding rating dimensions with review text. In *RecSys*.
- Yu Meng, Yunyi Zhang, Jiaxin Huang, Chenyan Xiong, Heng Ji, Chao Zhang, and Jiawei Han. 2020. Text classification using label names only: A language model self-training approach. In *EMNLP*.
- Jinseok Nam, Eneldo Loza Mencía, and Johannes Fürnkranz. 2016. All-in text: Learning document, label, and word representations jointly. In AAAI.
- OpenAI. 2022. Chatgpt: Optimizing language models for dialogue. *OpenAI blog*.
- Fabio Petroni, Tim Rocktäschel, Patrick Lewis, Anton Bakhtin, Yuxiang Wu, Alexander H. Miller, and Sebastian Riedel. 2019. Language models as knowledge bases? In *EMNLP*.
- Alec Radford, Karthik Narasimhan, Tim Salimans, Ilya Sutskever, et al. 2018. Improving language understanding by generative pre-training.
- Alec Radford, Jeffrey Wu, Rewon Child, David Luan, Dario Amodei, Ilya Sutskever, et al. 2019. Language models are unsupervised multitask learners.
- Colin Raffel, Noam Shazeer, Adam Roberts, Katherine Lee, Sharan Narang, Michael Matena, Yanqi Zhou, Wei Li, and Peter J. Liu. 2020. Exploring the limits of transfer learning with a unified text-to-text transformer. *Journal of Machine Learning Research*, 21(140):1–67.
- Pranav Rajpurkar, Jian Zhang, Konstantin Lopyrev, and Percy Liang. 2016. Squad: 100,000+ questions for machine comprehension of text. In *EMNLP*.
- Nils Reimers and Iryna Gurevych. 2019. Sentence-bert: Sentence embeddings using siamese bert-networks. In *EMNLP*.
- Timo Schick and Hinrich Schütze. 2021a. Exploiting cloze-questions for few-shot text classification and natural language inference. In *EACL*.
- Timo Schick and Hinrich Schütze. 2021b. It's not just size that matters: Small language models are also few-shot learners. In *NAACL*.
- Taylor Shin, Yasaman Razeghi, Robert L Logan IV, Eric Wallace, and Sameer Singh. 2020. Autoprompt: Eliciting knowledge from language models with automatically generated prompts. In *EMNLP*.

- Richard Socher, Alex Perelygin, Jean Wu, Jason Chuang, Christopher D. Manning, A. Ng, and Christopher Potts. 2013. Recursive deep models for semantic compositionality over a sentiment treebank. In *EMNLP*.
- Jianlin Su, Jiarun Cao, Weijie Liu, and Yangyiwen Ou. 2021. Whitening sentence representations for better semantics and faster retrieval.
- Yi Sun, Yu Zheng, Chao Hao, and Hangping Qiu. 2021. Nsp-bert: A prompt-based zero-shot learner through an original pre-training task-next sentence prediction. *ArXiv*, abs/2109.03564.
- Alon Talmor, Jonathan Herzig, Nicholas Lourie, and Jonathan Berant. 2019. Commonsenseqa: A question answering challenge targeting commonsense knowledge. In *NAACL*.
- Alex Wang, Amanpreet Singh, Julian Michael, Felix Hill, Omer Levy, and Samuel R. Bowman. 2018. Glue: A multi-task benchmark and analysis platform for natural language understanding. In *BlackboxNLP@EMNLP*.
- Ben Wang. 2021. Mesh-Transformer-JAX: Model-Parallel Implementation of Transformer Language Model with JAX. https://github.com/ kingoflolz/mesh-transformer-jax.
- Han Wang, Canwen Xu, and Julian McAuley. 2022. Automatic multi-label prompting: Simple and interpretable few-shot classification. In NAACL.
- Yue Wang, Lijun Wu, Xiaobo Liang, Juntao Li, and Min Zhang. 2021. Are bert families zero-shot learners? a study on their potential and limitations. *OpenReview*, https://openreview.net/pdf?id=YLglAn-USkf.
- Alex Warstadt, Amanpreet Singh, and Samuel R. Bowman. 2019. Neural network acceptability judgments. *Transactions of the Association for Computational Linguistics*, 7:625–641.
- Jason Wei, Xuezhi Wang, Dale Schuurmans, Maarten Bosma, Ed Chi, Quoc Le, and Denny Zhou. 2022. Chain of thought prompting elicits reasoning in large language models. In *NeurIPS*.
- Adina Williams, Nikita Nangia, and Samuel R. Bowman. 2018. A broad-coverage challenge corpus for sentence understanding through inference. In *NAACL*.
- Congying Xia, Chenwei Zhang, Xiaohui Yan, Yi Chang, and Philip S. Yu. 2018. Zero-shot user intent detection via capsule neural networks. In *EMNLP*.
- Jingjing Xu, Qingxiu Dong, Hongyi Liu, and Lei Li. 2022. Go-tuning: Improving zero-shot learning abilities of smaller language models. *ArXiv*, abs/2212.10461.
- E. Zelikman, Yuhuai Wu, and Noah D. Goodman. 2022. Star: Bootstrapping reasoning with reasoning. *ArXiv*, abs/2203.14465.

Xiang Zhang, Junbo Jake Zhao, and Yann LeCun. 2015. Character-level convolutional networks for text classification. In *NIPS*.

A Appendix

A.1 Experimental Details

Table 8 shows all the manual templates of NSP-BERT. We show the prompt templates for NPPrompt-T5 in Table 9. Table 11 summarizes manual designed descriptions of each dataset for Semantic Retrieval. As for GPT-3, we query the OpenAI API¹ and test with Davinci-001 model. The prompts for GPT-3 are shown in Table 12. We list all templates and label names for NPPrompt of all experiments in Table 13. We also list the related words result in sentiment classification (GOOD/BAD) and NLI (YES/NO)) tasks in Table 14.

Dataset	Template
AG News	News: label name.
DBPedia	News: label name.
IMDB	This text shows <i>label name</i> sentiment.
Amazon	The attitude of this text is <i>label name</i> .

Table 8: Prompt templates of NSP-BERT (Sun et al.,2021) in Table 4.

Dataset	Template
AG News	x In this sentence, the topic is about [MASK]
DBPedia	$x_1 x_2$ In this sentence, x_1 is a [MASK]
IMDB	x In summary, the movie was [MASK]
Amazon	x All in all, it was [MASK]

Table 9: Prompt template of NPPrompt with T5-base (k = 15) in Tabel 6.

A.2 What label words do different PLMs choose?

RoBERTa-la	RoBERTa-large		ase	BERT-laı	·ge	BERT-base	
Word	Sim	Word	Sim	Word	Sim	Word	Sim
" school"	1.00	" school"	1.00	"school"	1.00	"school"	1.00
" School"	0.80	" School"	0.75	"School"	0.69	"School"	0.70
" schools"	0.77	" schools"	0.71	"schools"	0.63	"schools"	0.63
"school"	0.74	"school"	0.70	"college"	0.55	"college"	0.54
" SCHOOL"	0.69	"School"	0.70	"university"	0.50	"university"	0.51
"School"	0.68	" SCHOOL"	0.56	"student"	0.42	"College"	0.40
" university"	0.66	" college"	0.50	"church"	0.41	"church"	0.40
" college"	0.65	" university"	0.50	"house"	0.38	"student"	0.37
" Schools"	0.65	" Schools"	0.49	"education"	0.38	"students"	0.37
" schooling"	0.64	" schooling"	0.45	"students"	0.37	"Schools"	0.37
" preschool"	0.63	" preschool"	0.44	"class"	0.37	"academy"	0.37
"kindergarten"	0.63	"kindergarten"	0.41	"town"	0.37	"class"	0.36
" classroom"	0.60	" student"	0.41	"College"	0.36	"education"	0.36
" student"	0.58	" students"	0.39	"Schools"	0.36	"University"	0.35
" education"	0.58	" classroom"	0.38	"work"	0.35	"house"	0.35

Table 10: The top 15 similar words of SCHOOL category in the DBPedia dataset. Sim: similarity scores.

We summarize the label words of different PLMs for SCHOOL category in DBPedia in Table 10. RoBERTa-large and RoBERTa-base share similar sets of label words yet with a minor discrepancy

¹https://openai.com/api/

between their similarity scores. RoBERTa-large usually produces larger similarities than RoBERTabase. In contrast, the label words in RoBERTa are quite different from those in BERT.

A.3 Extension to Multi-Word Expressions

Here we extend our method to support multi-word label names like NATURALPLACE, MEANOFTRANSPORTATION and etc. The major part is to obtain related words to a multi-word label name. Once we obtain the related words, the rest non-parametric aggregation step remains identical. We consider two scenarios:

The label name is multi-word (i.e., phrase) and related words are still single-words To model the phrase, we use average contextualized embedding instead of word embedding for both label names and related single-words to compute cosine similarity. As suggested in (Su et al., 2021), we whiten the contextualized output of RoBERTa by a linear transformation obtained from the contextualized embedding of all words in vocabulary. To obtain the best result, we select the output of layer 6 of RoBERTa. This extension achieves 61% accuracy on the DBPedia dataset using the original multi-word label names (original label names can be found at https://rdrr.io/cran/textdata/man/dataset_dbpedia.html).

Both the label name and related words are phrases Since the search space of a related phrase is exponentially large in its length, we use another prompt to filter candidate words. The template we use is "[LABEL_NAME] can also be called [MASK]*n, where *n* is the length of the candidate. For example, if the label name is MEANOFTRANS-PORTATION and n = 2, the template will look like "Mean of transportation can also be called [MASK] [MASK].". We feed it to RoBERTa and filter top-k candidate phrases of masked prediction. Since masked prediction is conditionally independent of each mask, we further re-rank the top-kcandidate phrases by either the contextualized embedding method mentioned above or another autoregressive LM. For the latter one, we evaluate the perplexity of the template with [MASK] filled by candidate phrases. This generates 71% accuracy on DBPedia if the length of the phrase is two and the re-ranking is performed by GPT-2 (Radford et al., 2019).

Descriptions
AG News:
The politics category is related to politics, government, and law.
The sports category is related to sports, competition, and athletics.
The business category is related to business, portfolio, economics, and money.
The technology category is related to technology, software, system, and science.
DBPedia:
The company category is related to company, corporation, enterprise, brand, and business.
The school category is related to school, academy, university, and college.
The artist category is related to artist, art, painter, musician, singer, and creative.
The athlete category is related to athletes, sports, Olympic, and gym.
The politics category is related to politics, government, and law.
The transportation category is related to transportation, transport, vehicle, and traffic.
The building category is related to buildings, construction, and structure.
The mountain category is related to river, lake, bay, and mountain.
The village category is related to village, town, and rural.
The animal category is related to animal, wildlife, and nature.
The plant category is related to plant, shrub, tree, and forest.
The album category is related to album, lyrics, cd, and song.
The film category is related to film, movie, cinema, and video.
The book category is related to book, novel, and publication.
IMDB:
The bad category is related to negative and bad reviews.
The good category is related to positive and good reviews.
Amazon:
The bad category is related to negative and bad reviews.
The good category is related to positive and good reviews.

Table 11: Descriptions for Semantic Retrieval in Table 4.

Prompts for GPT-3 and ChatGPT

AG News :

[Descriptions] Definition: In this task, you are given a sentence. Your job is to classify the following sentence into one of the four different categories. The categories are: "politics", "sports", "business", and "technology". Input: [x]. Output: DBPedia:

[Descriptions] Definition: In this task, you are given a sentence. Your job is to classify the following sentence into one of the fourteen different categories. The categories are: "company", "school", "artist", "athlete", "politics", "transportation", "building", "mountain", "village", "animal", "plant", "album", "film", and "book". Input: [x]. Output:

[Descriptions] Definition: In this task, you are given a sentence. Your job is to classify the following sentence into one of the two categories. The categories are: "bad" and "good". Input: [x]. Output:

Amazon:

[Descriptions] Definition: In this task, you are given a sentence. Your job is to classify the following sentence into one of the two categories. The categories are: "bad" and "good". Input: [x]. Output:

Table 12: Prompts for GPT-3 and ChatGPT with descriptions [Descriptions] from Table 11 and input text [x].

IMDB:

Dataset	Template	Label Names		
AG News		category 1: world, politics		
		category 2: sports		
AU News	A [MASK] news : x .	category 3: business		
		category 4: technology, science		
		category 1: <i>company</i> category 2: <i>school</i> category 3: <i>artist</i> category 4: <i>sports</i> category 5: <i>politics</i> , <i>office</i>		
	$x_1 x_2$ In this sentence, x_1 is a [MASK].			category 6: transportation, car, bus, train
			category 7: building, construct, room, tower	
DBPedia		category 8: river, lake, mountain		
		category 9: village		
		category 10: animal, pet		
		category 11: <i>plant</i>		
		category 12: album		
		category 13: film		
		category 14: book, publication		
IMDB	x All in all, it was [MASK] .	positive: good	50	
		negative: <i>bad</i>		
Amazon	x All in all, it was [MASK] .	positive: good		
		negative: bad	17(
SST-2	x_1 It was [MASK] .	positive: <i>great</i> negative: <i>terrible</i>		
MNLI	neutral: <i>maybe</i>			
		contradiction: no		
MNLI-mm	x_1 ? [MASK] , x_2	entailment: yes		
		neutral: <i>maybe</i>		
		contradiction: no		
	0.5	entailment: Yes, Indeed, Overall		
QNLI	$x_1 \ ? \ [{\sf MASK}]$, x_2	not_entailment: No, Well, However	3	
RTE	0.5	entailment: Yes		
	x_1 ? [MASK] , x_2	not_entailment: No		
MRPC		equivalent: Yes		
	x_1 [MASK] , x_2	not_equivalent: No		
QQP		equivalent: Yes	9	
	x_1 [MASK] , x_2	not_equivalent: <i>No</i>		
~ ~ .	x_1 This is [MASK].		7	
CoLA		grammatical: <i>true</i>	-	

Table 13: Templates and label names for NPPrompt. k refers to the best neighborhood number for RoBERTa-large.

Good		BAD		Yes		No	
Word	Sim	Word	Sim	Word	Sim	Word	Sim
" good"	1.00	" bad"	1.00	"Yes"	1.00	" No"	1.00
" Good"	0.73	" Bad"	0.71	" yes"	0.79	" no"	0.80
" GOOD"	0.72	" terrible"	0.69	" YES"	0.73	"No"	0.74
"good"	0.69	" BAD"	0.69	"Yes"	0.72	" NO"	0.70
" great"	0.66	" horrible"	0.68	"Yeah"	0.72	" Nope"	0.62
" excellent"	0.66	"bad"	0.65	" Yep"	0.65	"Yes"	0.62
" decent"	0.66	" awful"	0.64	" Sure"	0.62	"no"	0.61
"Good"	0.65	"Bad"	0.64	" No"	0.62	" Nobody"	0.59
" nice"	0.64	" good"	0.63	" Indeed"	0.61	" Nos"	0.57
" bad"	0.63	" badly"	0.62	" yeah"	0.60	" The"	0.57
" better"	0.62	" crappy"	0.60	"yes"	0.59	"Yeah"	0.57
" wonderful"	0.58	" lousy"	0.60	"Wow"	0.59	"Nothing"	0.56
" best"	0.58	" worst"	0.60	" Absolutely"	0.58	"Not"	0.56
" terrific"	0.57	" horrendous"	0.60	"Nope"	0.58	" Never"	0.56
" fantastic"	0.57	"worse"	0.59	" Okay"	0.57	" None"	0.55
" mediocre"	0.57	" nasty"	0.59	" Oh"	0.57	" Number"	0.55
" lousy"	0.57	" shitty"	0.59	" Hello"	0.57	" So"	0.54
" satisfactory"	0.56	" dreadful"	0.59	" Hey"	0.57	" Any"	0.54
" marvelous"	0.56	" rotten"	0.58	"Nevertheless"	0.57	" And"	0.54
" GREAT"	0.56	" harmful"	0.58	" However"	0.56	"NO"	0.53

Table 14: The top 20 similar words of label names in sentiment classification (GOOD/BAD) and NLI (YES/NO) tasks.