Joint Counting, Detection and Re-Identification for Multi-Object Tracking

Weihong Ren, Denglu Wu, Hui Cao, Xi'ai Chen, Zhi Han, and Honghai Liu, Fellow, IEEE

Abstract—The recent trend in 2D multiple object tracking (MOT) is jointly solving detection and tracking, where object detection and appearance feature (or motion) are learned simultaneously. Despite competitive performance, in crowded scenes, joint detection and tracking usually fail to find accurate object associations due to missed or false detections. In this paper, we jointly model counting, detection and re-identification in an end-to-end framework, named CountingMOT, tailored for crowded scenes. By imposing mutual object-count constraints between detection and counting, the CountingMOT tries to find a balance between object detection and crowd density map estimation, which can help it to recover missed detections or reject false detections. Our approach is an attempt to bridge the gap of object detection, counting, and re-Identification. This is in contrast to prior MOT methods that either ignore the crowd density and thus are prone to failure in crowded scenes, or depend on local correlations to build a graphical relationship for matching targets. The proposed MOT tracker can perform online and real-time tracking, and achieves the state-of-the-art results on public benchmarks MOT16 (MOTA of 79.7%), MOT17 (MOTA of 81.3%) and MOT20 (MOTA of 78.9%). Source code is available at https://github.com/weihong9/CountingMOT.

Index Terms—multiple object tracking, crowd density map, object detection, person re-identification.

I. INTRODUCTION

ultiple object tracking (MOT) is an essential task for computer vision, and has been applied to many applications, such as industrial surveillance and autonomous driving. Tracking-by-detection has been a dominant paradigm for MOT for a long time, where object trajectories are obtained by associating object detections over a video through appearance features. Object detection [1–3] and re-identification (reID) [4–7] have achieved significant progress in recent years, but tracking-by-detection paradigm can hardly perform real-time tracking due to the separately compute-intensive models. Thus, the recent trend in MOT is jointly solving detection and tracking (JDT), where object detections and appearance features (or motions) are learned simultaneously. Despite many years of effort, JDT usually fails to find accurate object associations in crowd scenes due to missed or false detections.

Weihong Ren and Honghai Liu are with the School of Mechanical Engineering and Automation, State Key Lab of Robotics and Systems, Harbin Institute of Technology, Shenzhen 518055, China. (e-mail: renweihong@hit.edu.cn, honghai.liu@hit.edu.cn)

Denglu Wu is with the Shenzhen Duorou Intelligent System Co., Ltd., Shenzhen 518055, China (e-mail: wdlcas@gmail.com).

Hui Cao is with the School of Electrical Engineering, Xi'an Jiaotong University, Xi'an 710049, China (e-mail: huicao@mail.xjtu.edu.cn).

Xi'ai Chen and Zhi Han are with State Key Laboratory of Robotics, Shenyang Institute of Automation, Chinese Academy of Science, Beijing 110169, China. (e-mail: chenxiai@sia.cn, hanzhi@sia.cn)

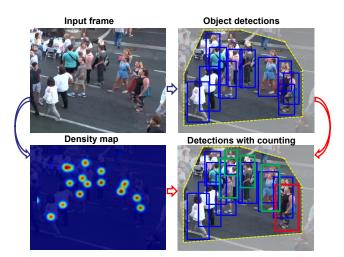


Fig. 1: Object detections with counting constraint in a crowd scene of *MOT20*. For clear visualization, we only show part of the object detections in the scene. Object detections in the top-right are generated by the state-of-the-art method FairMOT [9], which jointly produces object detections and reID features. However, FairMOT fails to locate occluded people in extremely crowd regions. By incorporating crowd density map (bottom-left) as a counting constraint, our proposed CountingMOT finds missed object detections (green boxes in the bottom-right) and also can eliminate false detections (the red box in the bottom-right).

The crowd density map was proposed for object counting [8], where the sum over a region in the map corresponds to the object count in that region. It predicts the object count without explicitly detecting objects, and thus is a reliable and informative clue in crowd scenes. Using multi-task learning technique, we propose a novel MOT approach, to jointly perform counting, detection and reID, especially for crowd scenes. We use object count from crowd density map to constrain the number of objects from detection task, which can help detection task to find missed detections. In return, we also use object detections to refine the quality of crowd density map, improving its localization ability. By imposing the mutual object-count constraints between detection and counting, the proposed model can recover missed detections or reject false detections. Besides, our approach can perform online and real-time multi-object tracking.

In Fig. 1, we show a qualitative comparison between the state-of-the-art MOT approach FairMOT [9] and our proposed CountingMOT. FairMOT is a typical JDT method which produces object detections and reID features simultaneously. However, in extremely crowded regions, it fails to locate occluded people and also generates some false detections (see top-right), resulting in failures of data association. By

incorporating the crowd density map, an informative clue in crowd scenarios (see bottom-left), into the object detection task, the proposed CountingMOT can find the missed object detections. Also, our method can correct false detections using the object count constraint from density map. E.g., in the right corner of the scene, there are four people together, and FairMOT misses an object and produces two inaccurate boxes in one person. Using the counting constraint from density map (bottom-left), our CountingMOT can recover the missed object, and the false detections also are eliminated.

Previous works [10, 11] have explored crowd density maps for multi-object tracking. They first predict the crowd density maps, and then rely on either a joint objective function or a discriminative model with initialized object detections for tracking. The approach of [10] uses appearance, motion and contextual information to solve multi-object tracking in highdensity crowd scenes, but it needs initial object detections in the first frame and then predicts the potential location of each object in the following frames by a quadratic objective function. Also, the method doesn't have an effective strategy to detect new objects, and thus usually works well for structure scenes. The recent method [11] proposes a trackingby-counting paradigm, which jointly models detection, and counting of multiple people as a network flow problem. It can achieve the global optimal detections and trajectories over a pre-given sequence of crowd density maps, but building a dense graph over the crowd density maps is time-consuming. Also, the tracking performance depends heavily on the crowd density maps. In contrast to [10, 11], our proposed approach is an end-to-end deep learning model, which simultaneously produces object detections, crowd density map, and reID features, and can perform online and real-time tracking. The counting task and the object detection task can boost each other by using the same object-count constraint within a given area, which makes our approach robust to crowd scenes.

Therefore, our contribution is an end-to-end MOT framework that jointly solves counting, object detection and reidentification simultaneously. By imposing mutual object-count constraints between detection and counting, the two tasks can be optimized and enhanced at the same time, making the proposed approach robust to crowd scenes. The proposed CountingMOT tries to find a balance between object detection and crowd density map estimation, which can help it to recover missed detections or reject false detections, and thus the MOT performance can be improved. Our approach is an attempt to bridge the gap of object detection, counting, and re-Identification. The experimental results demonstrate the superiority of our approach against the state-of-the-arts on public benchmarks.

The remainder of this paper is organized as follows. Section II reviews the previous MOT works, including *tracking-by-detection* and *joint detection-and-tracking*. Section III introduces our proposed CountingMOT, and the experiments on public benchmark datasets are conducted in Section IV. Finally, Section V concludes this work.

II. RELATED WORK

In this section, we briefly review the related works on *tracking-by-detection* MOT approaches, *joint detection-and-tracking* MOT approaches and crowd counting approaches. Comprehensive reviews on MOT can be found in [12, 13].

A. MOT approaches using tracking-by-detection

Tracking-by-detection is a standard paradigm for MOT, where the problem is split into two stages: object detection and data association. Here, we generally divide *tracking-by-detection* approaches into two categories, i.e., batch basis for offline scenarios [14–17] and frame-by-frame basis for online applications [18–20].

Early tracking-by-detection approaches regard data association as a global optimization problem using batch input, and various formulations are proposed, such as continuous energy optimization [21], min-cost network flow [22], and Conditional Random Field (CRF) [23]. However, the above traditional methods need to manually build a flow graph with hand-crafted features or costs, which is cumbersome for tracking. Recently, some approaches formulate the network flow of MOT into a fully differentiable neural network, which can adaptively learn features or costs for data association. E.g., [15] presents a deep network flow that expresses the optimum of network flow as a differentiable function of pairwise association costs, and it can perform data association in an end-to-end fashion. [17] constructs a flow graph of MOT using CNNs, where the nodes represent object detections and the edges indicate the associations across different frames. [24] also formulates the assignment costs as unary and pairwise potentials, and then uses a recurrent neural network to gradually refine tracklet association. Deep flow approaches can improve the tracking performance using the powerful neural networks, but the inability to real-time tracking shifts the further research [25]. Using batch detections as input, the MOT methods usually transform data association as an offline energy optimization problem. Though they can use long-term trajectory to recover missed or occluded detections, the batch processing strategy can hardly be applied to realtime applications.

To perform online and realtime tracking, [26] is a primary attempt towards online tracking where only detections from the previous and the current frames are presented. The MOT is solved by an assignment problem with the Hungarian algorithm where the assignment cost matrix is formulated by intersection-over-union (IOU). This method runs very fast, and it also indicates that tracking performance is highly dependent on detection results. To reduce Identity Switches (IDS), [27] further extends [26] by incorporating appearance information, making it a strong MOT tracker at high frame rates. [28] also proves that high-performance detection and deep appearance feature can lead to the state-of-the-art multiobject tracking results. Recent trend in MOT is to leverage the powerful representational ability of deep learning [29, 30] to perform online data association. Using recurrent neural networks (RNNs), [31] formulates data association and trajectory estimation into a neural network without tuning tedious hyper-parameters. However, this method can't run in real time. [29] proposed a deep affinity network to infer object affinities across different frames, and it is a realtime tracker with high tracking performance. Single object tracking (SOT) has achieved great advances, and MOT approaches can benefit from the development of SOT [32, 33]. [33] extends the detection network by adding a SOT branch for tracking objects, making the MOT task have the powerful discrimination ability of SOT. Based on the siamese tracker, [34] proposes a regionbased MOT network to simultaneously detect and associate object instances. Using graph convolutional network (GCN), [30] models MOT as a proposal generation and trajectory inference problem, but it still faces the problem of occlusion in crowd scenes. The above methods can improve tracking performance using the advances of deep learning, but they are subjected to wrong detections in crowd scenes, which is a key factor for MOT [26, 28, 34].

To handle missed detections or occlusions, [35] adopts a hierarchical tracking system using different priorities to resolve long-term occlusion. [36] integrates full body and body parts to address ambiguous identity associations for people tracking. [37] introduces a dynamic tracking system, which maintains tracking results for each frame by combining global and local search. The above methods can handle crowd scenes well, but they still follow the tracking-by-detection paradigm, which limits the tracking efficiency in real applications.

B. MOT approaches with joint detection-and-tracking

The tracking-by-detection MOT approaches usually focus on real-time data association, but pay little attention to the detection step and thus are not real-time MOT systems [9]. Recently, many efforts aim to solve object detection, feature embedding or motion prediction simultaneously [38–45]. [46] proposes a pioneering work that allows object detection and appearance embedding to be learned in a unified model, but the embedding is generated from a positive anchor which may shift to neighbouring objects in crowd scenes. Further, [38] modifies a one-stage detector to capture the instancelevel embedding, but it still suffers the identity ambiguity problem when two anchors are centered at the same grid. To address this ambiguity, [9] learns appearance embedding in an anchor-free approach, i.e., extracting reID features at the object center. [40] converts an object detector into a MOT tracker, by exploiting the bounding box regression branch to predict the new object positions in the next frame, but its performance is limited by the object detector. Also, [39] extends a classic detector CenterNet [1] to a MOT tracker which directly uses an additional branch to predict object motions, but it lacks the modelling of object appearance. Built on [39], [47] takes pairs of frames as input, allowing it to recover occluded object detections or trajectories using historical information, but it is not applicable to extremely crowd scenes. To realize one-step tracking, [41] directly predicts bounding tubes using spatialtemporal information in overlapped video clips. Using graph neural networks, [42] models both detection and data association in a relational graph, and it can improve object detection results using temporal relations. [44] proposes two modules to jointly learn appearance embedding and object motions, it proves that tracking clue enhances object detection and in return benefits object tracking. To distinguish similar objects, [45] presents a correlation tracking model that exploits the temporal context, which can make the trajectory temporarily consistent. The above *joint detection-and-tracking* approaches either utilize the temporal information to recover trajectories, or focus on learning discriminative embeddings. They may ignore the most important thing in MOT, i.e., object detection which is the dominant factor for tacking.

C. Counting, detection and tracking using density maps

Object counting aims to estimate the number of objects in an image, and it is different from object detection, which focuses on the individual object and usually suffers from occlusion. Crowd density map is an effective method for object counting, where the object count in a region corresponds to the sum over that region. Recent approaches use deep learning techniques to learn crowd density map and have proved that it is helpful to locate objects in crowd scenes.

Using crowd density map, [48] primarily proposes a "density-aware" detection and tracking framework, where the detections are encouraged to be consistent with the crowd density map. However, it only adopts a nearest-neighbour strategy for tracking and doesn't model object appearance, which could fail when two objects stay close to each other. As a pioneer work, [49] adopts crowd density map for small object detection, where integer programming is used to recover object locations from sliding windows over the density map. [50] proposes a depth-adaptive method to simultaneously estimate head counts and locate head positions. The method uses two independent branches to predict density map and head locations separately, but it doesn't establish a connection between the two tasks. [51] introduces a multi-column network for crowd counting, and head location is obtained by a classification task of the predefined boxes. In [52], a fusion tracker is proposed by combing crowd density map and a visual object tracker for tracking in crowd scenes. This method only considers single object tracking, and is not applicable for multi-object tracking. [53] proposes a joint body-face detector for multi-object tracking, but it may generate miss-matching between bodies and faces in crowd scenes. [11] presents a novel tracking paradigm, where detection, counting, and tracking are jointly formulated as a network flow problem on crowd density maps. Though this method can achieve detection and tracking through a global optimization, it should take much time to create a network-flow graph.

In contrast to the existing methods, our model jointly formulates counting, object detection and appearance embedding using a multi-task learning scheme. By imposing mutual object-count constraints between object detection and crowd density map, the two tasks can be simultaneously optimized and enhanced, making the tracking task robust to crowd scenes. Besides, the joint model can perform real-time detection and tracking simultaneously.

III. JOINT COUNTING, DETECTION AND REID MODEL

Our CountingMOT model has three homogeneous branches, and it optimizes object detection, counting and reID feature

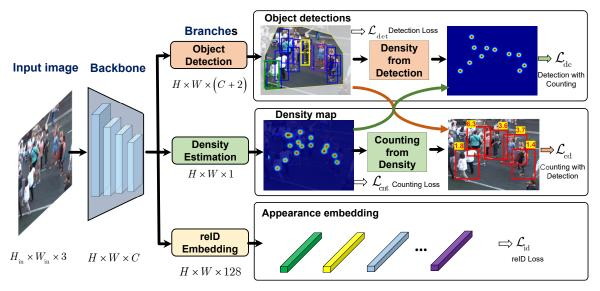


Fig. 2: The proposed CountingMOT model for joint Counting, Detection, and re-Identification. The input image is first fed to the backbone for multi-level feature extraction. Then, we add three homogeneous branches for simultaneously performing detection, counting and reID, respectively. Also, we create mutual constraints between detection and counting to improve detections in crowd scenes. The reID branch is used to generate appearance feature for data association.

simultaneously in one framework, shown in Fig. 2. Different from other joint detection-and-tracking methods, our model uses counting task (i.e., crowd density map) to enhance detection task in crowd scenes. The workflow of our method is as follows. Multi-scale features of an input image are first extracted by an encoder-decoder backbone, which are then adopted to simultaneously generate object detections, density map and reID features. For the object detection branch, it is not only supervised by detection loss, but also encouraged to be consistent with the crowd density map. Meanwhile, the predicted density map is constrained by the object count from object detections at the same time. The mutual constraints between detection and crowd density map can enhance each other, and work well for multi-object tracking in crowd scenes. Together with object detections, the reID features are finally used for data association. In the remainder of this section, we will introduce each component of our model: feature extractor, detection task, density map estimation task and reID task respectively.

A. Feature Extractor

Following [9], we also use DLA (Deep Layer Aggregation) as the backbone to extract multi-scale features. DLA is preliminary proposed for image classification, and then is enhanced by [54] with hierarchical skip connections. To improve feature map resolution, DLA iteratively aggregates low-resolution features to high-resolution features. Besides, the original convolution at each upsampling layer is replaced with deformable convolution to dynamically perceive different object scales. The revised DLA aggregates semantic and spatial fusion to capture information across layers, which has been proven more effective for object detection and tracking [9, 39, 54]. The parameter setting in DLA of this work is the same with the previous works. In the experimental part, we also prove that the CountingMOT can be built on YOLOX [55] detector.

As shown in Fig. 2, for an input image with size $H_{\rm in} \times W_{\rm in} \times 3$, the output feature map of the feature extractor is of size $H \times W \times 256$. Here, $H = H_{\rm in}/R$, $W = W_{\rm in}/R$, where the downsampling factor R is set to 4 in this work.

After feature extraction, we add three homogeneous branches to predict object detection, density map and reID feature, respectively. Each branch has a 3×3 convolutional layer with 256 channels after the feature extractor, followed by a 1×1 convolutional layer to produce the final output.

B. Detection task

The detection branch is an anchor-free method, responsible for estimating the object centers. The anchor-free method locates an object through object center, which is convenient for re-Identification feature learning [9]. It produces a set of object detections $\{(\hat{\mathbf{p}}_1,\hat{\mathbf{s}}_1),(\hat{\mathbf{p}}_2,\hat{\mathbf{s}}_2),...\}$ for each class $c \in \{0,...,C-1\}$, where $\hat{\mathbf{p}}_i=(\hat{p}_i^x,\hat{p}_i^y)$ is the object center and $\hat{\mathbf{s}}_i=(\hat{h}_i,\hat{w}_i)$ indicates the object scale (height and width). Specifically, the object centers are produced by a heatmap $\hat{M} \in [0,1]^{H\times W\times C}$, and the object scale is also generated by a scale map $\hat{S} \in [0,1]^{H\times W\times 2}$. Thus, the final output of the detection branch has C+2 channels.

Given a set of GT (Ground Truth) annotated boxes $\{(\mathbf{p}_i,\mathbf{s}_i)\}_1^N$, we first generate a GT heat map $M \in [0,1]^{H \times W \times C}$ using a Gaussian kernel

$$M = \sum_{i=1}^{N} \exp{-\frac{(x - p_i^x)^2 + (y - p_i^y)^2}{2\sigma_i^2}},$$
 (1)

where N represents the number of objects in the image, (x,y) represents a location at the heat map, and σ_i is the standard deviation, determined by the object scale. Then, the loss function for object center is a pixel-wise regression with a focal loss [56]

$$\mathcal{L}_{\text{center}} = -\frac{1}{N} \sum_{xyc} \begin{cases} \left(1 - \hat{M}_{xyc}\right)^{\alpha} \log\left(\hat{M}_{xyc}\right) & \text{if } M_{xyc} = 1\\ \left(1 - M_{xyc}\right)^{\beta} \left(\hat{M}_{xyc}\right)^{\alpha} \log\left(1 - \hat{M}_{xyc}\right) & \text{otherwise} \end{cases}, (2)$$

where α and β are the hyper-parameters in focal loss, and are set to 2 and 4, respectively.

For scale estimation, we can directly use L_1 loss between $\hat{\mathbf{s}}^i$ and \mathbf{s}^i . Since the downsampling factor R in the final feature map introduces quantization errors for object center, we thus add an additional offset branch to compensate for the errors. The GT offset is obtained by $\mathbf{o}^i = \left(\frac{p_i^x}{R}, \frac{p_i^y}{R}\right) - \left(\left\lfloor\frac{p_i^x}{R}, \frac{p_i^y}{R}\right\rfloor\right)$, and the corresponding predicted one is represented as $\hat{\mathbf{o}}^i$. Then, the loss for scale and offset can be written as

$$\mathcal{L}_{\text{scale}} = \sum_{i=1}^{N} \|\hat{\mathbf{s}}_{i} - \mathbf{s}_{i}\| + \|\hat{\mathbf{o}}_{i} - \mathbf{o}_{i}\|_{1}.$$
 (3)

Overall, the total loss for object detection task is

$$\mathcal{L}_{det} = \mathcal{L}_{center} + \mathcal{L}_{scale}. \tag{4}$$

C. Density map estimation task

Crowd density map estimation was first proposed for object counting [8], where the sum over a region in the map corresponds to the object count in that region. It can provide an informative clue for object localization since the GT density map is usually generated by blurring object annotations with a Gaussian kernel. In this work, for density map estimation, we directly use the extracted features from the backbone to generate a density map \hat{D} with size $H \times W \times 1$. Following the typical density map generation methods [57–59], we adopt a scale-adaptive strategy to generate density map for crowd scenes. All the object centers in an image are first represented by an indicator matrix, where "1" corresponds to an object while "0" is the background. Then, the GT density map is obtained by blurring each object center \mathbf{p}_i using a Gaussian kernel

$$D(\mathbf{p}) = \sum_{j=1}^{N} \delta(\mathbf{p} - \mathbf{p}_{j}) \otimes G_{\sigma_{j}}(\mathbf{p}), \tag{5}$$

where δ is the delta function, \otimes indicates the convolution operator, and G_{σ_j} is the 2D Gaussian kernel with standard deviation σ_j . Here, $\sigma_j = \gamma \bar{d}_j$ and \bar{d}_j is the average distances of k nearest neighbours. Different from the object heat map, the Gaussian kernel G_{σ_j} is normalized to "1" to keep the sum over the density map consistent with the number of objects. Finally, the Mean Square Error (MSE) loss and the Structural Similarity Index (SSIM) [60] loss are jointly adopted to measure the difference between \hat{D} and D

$$\mathcal{L}_{\text{cnt}} = \left\| \hat{D} - \mu \cdot D \right\|_{2}^{2} + \text{SSIM} \left(\hat{D}, \ \mu \cdot D \right), \tag{6}$$

where μ is an amplification factor to accelerate convergence and lower estimation error [61].

D. Mutual constraints between detection and counting

Object detection has achieved significant progress in recent years [62], but it usually fails to handle crowd scenes due to the heavy occlusions. Crowd density map is designed for crowd counting, and can provide an informative clue for object detection. By exploiting object count constraint, we establish connections between object detection and density map estimation, to jointly improve the tracking performance.

1) Detection with counting: After obtaining object detections from the detection branch, we first generate an indicator matrix U to represent the candidate object centers. Similar to GT density map generation (see (5)), the candidate detection matrix U is then blurred by a Gaussian kernel to generate a density map $U \otimes G_{\sigma_j}$, where σ_j is also determined by its k nearest neighbours. Intuitively, the density map $U \otimes G_{\sigma_j}$ should be consistent with the density map estimated by the density branch as shown in Fig. 2. Thus, the additional constraint for detection task can be formulated as

$$\mathcal{L}_{dc} = \left\| U \otimes G_{\sigma_j} - \hat{D} \right\|_2^2. \tag{7}$$

Usually, the estimated density map \hat{D} can accurately provide the object count information in a region, and thus it can implicitly help detection task to find occluded or missed detections. Note that U contains the trainable variables, and \hat{D} is fixed in this constraint.

2) Counting with detection: Detection task should accurately locate objects, and thus it usually has few false detections. Crowd density map focuses on counting of the whole scene, and we can use object detection task to enhance the localization ability of density map estimation task. For the predicted density map \hat{D} , we first predefine a set of sliding windows which move vertically and horizontally in the density map. Each 2D sliding window is vectorized as a 1D mask vector $\mathbf{w} \in \{0,1\}^{HW}$, where "1" means that a pixel is within the sliding window, and "0" otherwise. Thus, for a specific sliding window \mathbf{w}_k , its object count can be obtained from density map \hat{D}

$$n_k = (\mathbf{w}_k)^T \hat{\mathbf{d}},\tag{8}$$

where $\hat{\mathbf{d}}$ is also the vectorization of the density map \hat{D} . Also, the object count can be computed from the object detections

$$n_k = (\mathbf{w}_k)^T \mathbf{u},\tag{9}$$

where \mathbf{u} is the vectorization of object detections U. The predicted density map thus can be optimized through minimizing the counting difference between (8) and (9)

$$\mathcal{L}_{cd} = \frac{1}{K} \sum_{k=1}^{K} \left(\mathbf{w}_k^T \hat{\mathbf{d}} - \mathbf{w}_k^T \mathbf{u} \right)^2, \tag{10}$$

where K is the number of sliding windows, \mathbf{d} is the training variable and \mathbf{u} is fixed. The sliding windows are densely sampled from the crowd density map \hat{D} with size $H \times W \times 1$, which means that the number of sliding windows K equals to the product of H and W. The sliding window \mathbf{w}_k is an important factor for object detection, and further affects the tracking performance. The size of \mathbf{w}_k means how much region is used to calculate the difference between density map and

object detections. Usually, it is set to the average size of the objects in a scene. For a small \mathbf{w}_k , the sum (object count) within the crowd density map is less than 1, which may cause missed detections in the detection task due to the mutual constraints. Also, for a large \mathbf{w}_k , it contains too many objects, resulting in inaccurate detections. Please refer to section IV-D for further analysis.

E. ReID task

ReID task tries to learn appearance features to distinguish objects. Similar to object heat map \hat{M} and crowd density map \hat{D} , the reID branch outputs a feature map $\hat{E} \in \mathbb{R}^{H \times W \times 128}$, where \hat{E}_{ij} represents the embedding feature centered at (i,j), and 128 is the feature dimension. Following the work [9], the reID task can be regarded as a classification problem. For a given GT box, its embedding feature can be first extracted from the feature map \hat{E} , and then is converted to a class distribution vector \mathbf{q}^i through a softmax loss. The GT class label for the box can be represented as a one-hot vector, denoted as \mathbf{v}^i . The reID loss then can be computed as

$$\mathcal{L}_{id} = -\sum_{i=1}^{N} \sum_{l=1}^{L} \mathbf{v}^{i}(l) \log \left(\mathbf{q}^{i}(l)\right), \tag{11}$$

where L is the number of instance identities, and N also denotes the number of objects in the image. For training, only the embedding features located at object centers are used. To improve the robustness of reID features, we adopt image transformations including HSV (Hue, Saturation, Value) augmentation, rotation, scaling, translation and shearing for data preparation.

F. Overall loss for training CountingMOT

For CountingMOT, the object detection, density map estimation and reID feature can be trained simultaneously by using uncertainty weight [63]

$$\mathcal{L}_{\text{det-dc}} = \mathcal{L}_{\text{det}} + \mathcal{L}_{\text{dc}},$$

$$\mathcal{L}_{\text{cnt-cd}} = \mathcal{L}_{\text{cnt}} + \mathcal{L}_{\text{cd}},$$
(12)

$$\mathcal{L}_{\text{total}} = \frac{1}{2} \left(\frac{1}{e^{w1}} \mathcal{L}_{\text{det-dc}} + \frac{1}{e^{w2}} \mathcal{L}_{\text{cnt-cd}} + \frac{1}{e^{w3}} \mathcal{L}_{\text{id}} \right), \quad (13)$$
$$+ (w1 + w2 + w3)$$

where w_1 , w_2 and w_3 are trainable parameters to automatically balance the three tasks. For training, we first generate heat map, size map, box offset, density map and one-hot representation for each object identity. Then, the total loss is computed between the GT labels and the predicted outputs.

G. Online multi-object tracking

For each frame in a video sequence, the CountingMOT model jointly outputs object detections and their corresponding reID features. To avoid interference of object distractors, we adopt the hierarchical strategy for data association. First, the Kalman Filter is used to predict the location of each previous tracklet in the current frame. Then, the cosine distance on reID features and Mahalanobis distance on bounding boxes

are computed, respectively. Through a weighting parameter λ ($\lambda=0.98$), a final distance matrix can be obtained which is applied for preliminary matching. For the unmatched tracklets and detections, we further match them using IoU (Intersection over Union) with a given threshold τ ($\tau=0.5$). After that, the final unmatched tracklets will be maintained for 30 frames before termination, while the unmatched detections are initialized as new trackers. More details can be found in [27].

IV. EXPERIMENTS

In this section, we evaluate the CountingMOT model on some public MOT datasets *MOT16*, *MOT17* and *MOT20*. Note that *MOT20* contains some extremely crowd scenes which are very suitable to validate the anti-occlusion ability of MOT trackers. Also, we perform ablation studies to prove the effectiveness of the mutual constraints between detection and counting.

A. Datasets and metrics

Following [9], we also adopt the same experimental setup to train our CountingMOT model. Six additional datasets (some with box and identity annotations) are used for pre-training, and they contain various pedestrian scenes (e.g., street, station, malls or the wild).

For evaluation, the commonly CLEAR MOT metrics are adopted [75], e.g., MOTA (Multiple Object Tracking Accuracy), IDS (ID Switch), MT (Mostly Tracked Trajectories), ML (Mostly Lost Trajectories), FP (Number of False Positives), FN (Number of False Negatives) and etc. Also, IDF1 (ID F1 Score) is used to measure the correctly identified detections [76]. Recent approach [77] thinks that previous metrics overemphasize either detection or association, and thus it proposes a new MOT metric HOTA (Higher Order Tracking Accuracy) which matches at the detection level while considering association over the whole trajectory.

B. Implementation details

For training, we use the pre-trained parameters on the COCO dataset to initialize the CountingMOT model. The entire network is trained using the Pytorch framework with a batch size 12. The Adam optimizer is used for training with 30 epochs, where the starting learning rate is $1e^{-4}$ and then decays to $1e^{-5}$ at the 20 epochs. The input image for the model is resized to 1088×608 (namely $W_{\rm in}=1088$, $H_{\rm in}=608$), and the standard transforms including color jittering, rotation and scaling are also adopted. In total, the whole training process takes about 10 hours.

For the hyper-parameters, μ in (6) is set to 1000 for fast convergence. The size of the sliding window \mathbf{w}_k in (8) is set to 19×19 . We do some ablation studies in the experimental part to analyze the effect of the two parameters.

C. Evaluation on MOT challenge

We evaluate our CountingMOT model on the datasets from the MOT challenge, and compare it with the recent state-ofthe-art approaches including two-stage ones (e.g., [29, 64])

TABLE I: Comparison with the state-of-the-art trackers under the "private detector" protocol. The two-stage trackers are labeled by "*". The best results of each dataset are shown in **bold**, and the second best are in <u>underline</u>.

Dataset	Tracker	MOTA↑	IDF1↑	НОТА↑	MT↑	ML↓	FP↓	FN↓	IDs↓	FPS↑
MOT16	DeepSORT _2* [27]	61.4	62.2	50.1	32.8%	18.2%	12,852	56,668	781	6.4
	TLR [45]	<u>76.6</u>	74.3	61.0	47.8%	13.3%	10,860	30,756	979	15.9
	Trackor++ [40]	54.4	52.5	42.3	19.0%	36.9%	3,280	79,149	682	1.5
	GSDT [42]	74.5	68.1	56.6	41.2%	17.3%	8,913	36,428	1,229	1.6
	QuasiDense [43]	69.8	67.1	54.5	41.6%	19.8%	9,861	44,050	1,097	20.3
	TraDeS [44]	70.1	64.7	53.2	37.3%	20.0%	8,091	45,210	1,144	22.3
	TubeTK [41]	66.9	62.2	50.8	39.0%	16.1%	11,544	47,502	1,236	1.0
	FairMOT [9]	75.7	<u>75.3</u>	61.6	48.1%	<u>14.4%</u>	13,501	41,653	<u>621</u>	25.9
	GRTU* [64]	76.5	75.9	62.6	51.5 %	17.0%	11,438	30,866	584	0.3
	CTrackerV1 [65]	67.6	57.2	48.8	32.9%	23.1%	8,934	48,350	1,897	6.8
	MeMOT [66]	69.7	72.6	57.4	44.9%	16.6%	14,595	34,595	845	_
	CountingMOT (ours)	77.6	75.2	62.0	50.7%	14.8%	12,337	27,382	1,087	24.9
	UTM [67]	81.1	79.0	64.1	58.2%	12.6%	11,722	22,367	440	451.8
	CountingMOT_v2 (ours)	79.7	78.5	63.6	65.5%	9.0%	17,158	18,195	1,643	26.4
MOT17	TBC [11]	53.9	50.0	40.9	20.2%	36.7%	24,584	232,670	4,612	6.7
	SST* [29]	52.4	49.5	39.3	21.4%	30.7%	25,423	23,4592	8,431	3.9
	TLR [45]	76.5	73.6	60.7	47.6%	12.7%	29,808	99,510	3,369	15.6
	Trackor++ [40]	56.3	55.1	44.8	21.1%	35.3%	8,866	235,449	1,987	1.5
	GSDT [42]	66.2	68.7	55.5	40.8%	18.3%	26,397	120,666	3,318	4.9
	QuasiDense [43]	68.7	66.3	53.9	40.6%	21.9%	26,589	146,643	3,378	20.3
	TraDeS [44]	69.1	63.9	52.7	37.3%	20.0%	20,892	150,060	3,555	22.3
	TubeTK [41]	63.0	58.6	48.0	31.2%	19.9%	27,060	177,483	4,137	3.0
	CenterTrack [39]	67.8	64.7	52.2	36.4%	21.5%	18,498	160,332	2,583	17.5
	FairMOT [9]	73.7	72.3	59.3	43.2%	17.3%	27,507	117,477	3,303	25.9
	GRTU* [64]	74.9	75.0	62.0	49.7%	18.9%	32,007	107,616	1,812	3.6
	CTrackerV1 [65]	66.6	57.4	49.0	$\frac{32.2}{32.2}\%$	24.2%	22,284	160,491	5,529	6.8
	PermaTrack [47]	73.1	67.2	54.2	42.3%	19.1%	28,998	115,104	3,571	11.9
	CSTrack [68]	74.9	72.3	41.5	50.4%	15.5%	23,847	114,303	3,196	4.5
	MeMOT [66]	69.0	72.5	56.9	43.8%	18.0%	37,221	115,248	2,724	_
	Trackformer [69]	74.1	68.0	57.3	47.3%	10.4%	34,602	108,777	2,829	5.7
	CountingMOT (ours)	78.0	74.8	61.7	49.8%	15.4%	28,233	92,247	3,453	24.9
	Motion_Track* [70]	81.1	80.1	65.1	55.5%	16.7%	23,802	81,660	1,140	15.7
	SUSHI* [71]	81.1	83.1	66.5	58.3%	13.2%	32,313	73,245	1,149	21.1
	ByteTrack* [72]	80.3	77.3	63.1	53.2%	14.5%	25,491	83,721	2,196	29.6
	UTM [67]	81.8	77.3 78.7	64.0	56.4%	13.8%	25,491	76,298	1,431	1,355.
	CountingMOT_v2 (ours)	81.3	78.7 78.4	63.6	63.2%	9.9%	38,565	61,968	5,118	26.4
MOTO	8 – 1 ,									
MOT20	TBC [11]	54.4	50.1	- 10.1	33.4%	19.7%	37,937	195,242	2,580	5.6
	Trackor++ [40]	52.6	52.7	42.1	29.4%	26.7%	6,930	236,680	1,648	1.2
	FairMOT [9]	$\frac{61.8}{67.1}$	67.3	<u>54.6</u>	68.8%	7.6%	103,440	88,901	5,243	13.2
	GSDT [42]	67.1	68.6	53.6	53.1%	13.2%	31,913	135,409	3,230	1.5
	MLT* [73]	48.9	54.6	43.2	30.9%	22.1%	45,660	216,803	2,187	3.7
	TransCenter [74]	58.5	49.6	43.5	48.6%	14.9%	64,217	146,019	4,695	1.0
	CSTrack [68]	66.6	<u>68.6</u>	54.0	50.4%	15.5%	25,404	144,358	3,196	4.5
	MeMOT [66]	66.1	63.7	54.1	57.5%	14.3%	47,882	137,983	1,938	
	Trackformer [69]	68.6	65.7	54.7	53.6%	14.6%	20,348	140,373	2,474	5.7
	CountingMOT (ours)	70.2	72.4	57.0	62.0%	<u>12.1%</u>	33,531	117,886	2,795	<u>12.6</u>
	Motion_Track* [70]	78.0	76.5	62.8	71.3%	9.5%	28,629	84,152	1,165	15.0
	SUSHI [*] [71]	74.3	79.8	66.5	63.0%	14.5%	16,841	115,462	706	5.3
	ByteTrack* [72]	77.8	75.2	61.3	69.2%	9.5%	26,249	87,594	1,223	17.5
	UTM [67]	78.2	76.9	62.5	70.4%	8.6%	29,964	81,516	1,228	722.4
	CountingMOT_v2 (ours)	78.9	78.6	63.6	70.0%	8.9%	24,368	83,437	1,232	14.4

and JDT ones (e.g., [9, 39, 66, 69]). The tracking results on *MOT16*, *MOT17* and *MOT20* are summarized in Tab. I (the white part of the table). Note that all the results are directly taken from the related papers or MOT leaderboard.

For MOT17, our CountingMOT tracker performs the best among all the methods in terms of MOTA. The two-stage method GRTU [64] has a higher HOTA, since it adopts a recurrent module to associate potential tracks through long-term

dependency. However, this method runs a little slowly (3.6 FPS), and can't be applied to real-time tracking. By introducing density map as auxiliary information, our CountingMOT model can significantly improve FairMOT [9] (e.g., MOTA can be improved from 73.7 to 78.0). Besides, CountingMOT has less FP and FN compared with FairMOT on *MOT16* (FP of 12,337 vs 13501, FN of 27,382 vs 41,653), which implies that crowd density map can help to find missed object detections.

For *MOT17*, CountingMOT can also significantly improve FairMOT by decreasing FN from 117,477 to 92,247, but it slightly introduces more FP compared with FairMOT (28, 233 vs 27,507).

TBC [11] also adopts crowd density map to improve object detections, but it splits density map estimation and object detection into two separate steps. This means that object detections are highly dependent on the quality of density map, and they can't be optimized simultaneously, which affects the tracking performance (MOTA of 53.9) and running speed (FPS of 6.7) significantly. TBC needs to build a whole graph across all the frames, which makes it impossible for real applications. In Fig. 3, we also show some qualitative results on MOT17-07 test set. From left to right, frames are 130, 230 and 330, respectively. As observed, FairMOT [9] and CSTrack [68] lose object detections in some occluded situations (marked with red arrows) and thus have relatively worse tracking performance. Trackformer [69] can accurately locate occluded persons, but it may miss object detections in the far distance (zoom in for clear visualization). Using crowd density map as auxiliary information, our tracker has more object detections.

For the extremely crowd scenes MOT20, our method can further show its superior. E.g., CountingMOT achieves higher MOTA (70.2) and IDF1 (72.4). In our model, the density map can help the detection task to find occluded or missed detections. In return, the detection task can also enhance the localization ability of crowd density map. The two tasks can jointly improve the detection results, and thus can improve the tracking results. Compared with FairMOT [9], IDF1 is increased while IDs is significantly decreased (IDs of 2,795) vs 5,243). It is interesting that the FP of CountingMOT is significantly decreased from 103, 440 to 33, 531, but the FN is increased from 88,901 to 117,886. Crowd density map focuses on counting of the whole scene, and it can help to locate objects well in sparse scenes. However, for crowd scenes, the quality of the crowd density map will be affected, and thus the localization ability is weakened. For crowd scenes in MOT20, FairMOT introduces many false detections (FP of 103,440), and the estimated crowd density map can reject false detections using counting constraint (FP of 33,531 for CountingMOT). However, crowd density map also causes an increase of FN. Overall, the detection result is improved (MOTA of 70.2 vs 61.8). Also, the CountingMOT performs better than the recent two trackers MeMOT [69] and Trackformer [71] (e.g., MOTA of 70.2 vs 66.1 and 66.8). In Fig. 4, we also show some qualitative results on MOT17-20 test set. CSTrack [68] and Trackformer [69] focus more on data association, and they work well in sparse scenes (see Fig. 3). However, for the crowd scene, they lose too many object detections (see the "Num" in the figure). Our CountingMOT tracker has the most object count, which implicitly indicates that crowd density map indeed helps to locate occluded persons. Please see details in MOT challenge (our tracker is denoted as "CountingMOT").

Through the analysis of Tab. I, our CountingMOT model tries to find a balance between the object detection task and the crowd density map estimation task. For sparse scenes, the crowd density map has a relatively strong localization ability, and it can help object detection task to decrease FN.

For crowd scenes, the localization ability of crowd density map is weakened, but it can also help object detection task to reject false detections. Overall, the joint detection and counting indeed help to improve MOT performance (from MOTA and IDF1).

Recently, some methods use the high-performance detector YOLOX [55] to build MOT trackers, and have achieved significant progress [70–72]. To further validate our CountingMOT model, we change the backbone DLA-34 [39] to YOLOX [55] (denoted as "CountingMOT_v2"), which adopts Feature Pyramid Network (FPN) to extract multi-level features (denoted as "P3", "P4" and "P5") for object detection. Considering the feature resolution, we choose the "P4" level (1/16 of the input image) to build counting and reID tasks. The training details remains the same with the original YOLOX. The tracking results are reported in the gray part of Tab. I. For MOT17, CountingMOT_v2 performs better than other YOLOX based trackers Motion_Track [70], SUSHI [71] and ByteTrack [72] in terms of MOTA. However, it achieves relatively worse results than UTM [67] which proposes a identity-aware module to improve long-term associations. UTM also reports a very high FPS, and the reason may be it only calculate the association time. For MOT20, CountingMOT_v2 achieves the best MOTA, which indicates that the joint modelling of counting, detection and reID is effective for MOT.

D. Effect of sliding windows size \mathbf{w}_k

In (8), the sliding window size \mathbf{w}_k determines the region to count the objects, which will affect the final loss \mathcal{L}_{cnt-cd} . In other words, the size of the sliding window size \mathbf{w}_k means how much prior detection information is used for crowd density estimation. A large sliding window contains more object counts, but it weakens the constraint of localization for crowd density map. By contrast, a small sliding window can improve the location ability, but it ignores the counting ability of crowd density map. For the experiment, we train all the models on half of the training set and validate on another half (demoted as "validation set"). In Tab. II, we summarize the results on the validation set of MOT17 by using different sliding window size \mathbf{w}_k . As observed, the MOTA continuously increases when the sliding window size changes from 7 to 19. However, the MOTA drops when the sliding window size becomes larger than 19. For a small sliding window, it focuses more on individual detection and thus ignores the overall understanding of the scene. A large sliding window introduces more detection prior but the counting result is degraded. According to the ablation study, we choose $\mathbf{w}_k = 19$ in our work.

E. Effect of amplification factor μ

In (6), the amplification factor μ affects the performance of crowd density map. A small μ leads to the non-convergence of the counting task, while a large μ affects the accuracy of the detection result. In Tab. III, we perform an ablation study of the amplification factor μ on the validation set. As observed, when $\mu=1$, the CountingMOT model achieves relatively worse tracking results (MOTA of 62.7). We check the predicted crowd density map, and find that it is a map of



CountingMOT (ours)

Fig. 3: Qualitative results on MOT17-07 test set. As observed, all the trackers except ours loss object detections (marked with red arrows) and thus have relatively worse tracking performance. Also, our tracker has more object count.

TABLE II: Comparison of using different sliding window size w_k on the validation set of *MOT17*. The best results are shown in **bold**.

Sliding window size MOTA↑ IDF1↑ MT↑ $ML\downarrow$ IDS ↓ $w_k = 7$ 40.30% 24.8% 63.8 65.2 432 $w_k = 9$ 64.7 69.3 43.63% 17.27% 406 $w_k = 11$ 16.97% 303 67.8 70.3 45.15% $w_k = 13$ 69.0 16.97% 328 68.2 45.45% $w_k = 15$ 312 68.3 70.2 44.85% 16.67% $w_k = 17$ 69.5 75.6 46.06% 16.97% 280 49.55% 309 $w_k = 19$ 71.8 76.3 13.27% $w_k = 21$ 15.15% 345 70.8 74.8 45.76% $w_k = 23$ 68.8 74.3 44.85% 17.23% 361

all zeros. This indicates that the counting task is hardly trained when μ is small. As μ increases, the tracking performance is continuously improved (e.g., MOTA is improved from 62.7 to 71.8). However, MOTA drops when μ becomes too large. The reason is that a large μ highlights the importance of counting while undermines object detection. Thus, we choose $\mu=1000$

TABLE III: Effect of the amplification factor μ on the validation set of *MOT17*. The best results are shown in **bold**.

MOTA↑	IDF1↑	MT↑	ML↓	IDS ↓
62.7	65.2	40.30%	24.8%	438
66.5	69.4	38.94%	17.11%	451
67.9	71.3	41.59%	17.11%	414
71.8	76.3	49.55%	13.27%	309
67.7	72.7	41.59%	16.52%	428
67.5	70.5	41.30%	16.81%	446
	66.5 67.9 71.8 67.7	66.5 69.4 67.9 71.3 71.8 76.3 67.7 72.7	66.5 69.4 38.94% 67.9 71.3 41.59% 71.8 76.3 49.55% 67.7 72.7 41.59%	66.5 69.4 38.94% 17.11% 67.9 71.3 41.59% 17.11% 71.8 76.3 49.55% 13.27% 67.7 72.7 41.59% 16.52%

in our work, which is a good balance between counting and detection.

F. Effect of the mutual constraints

The mutual constraints are used to build connections between crowd density map and object detection. Crowd density map usually has a strong counting ability in crowd scenes, and it thus can provide an informative clue for object detection.



CountingMOT (ours)

Fig. 4: Qualitative results on *MOT17-20* test set. For the crowd scene, CSTrack [68] and Trackformer [69] lose too many object detections (see the "Num" in the figure), while our CountingMOT tracker has the most object count, which implicitly indicates that crowd density map indeed helps to locate occluded persons (zoom in for clear visualization).

In return, object detection can also improve the localization ability of crowd density map. We thus evaluate the effects of \mathcal{L}_{dc} and \mathcal{L}_{cd} on the validation data set. Also, we validate the effectiveness of the counting task, i.e., \mathcal{L}_{cnt} . In Tab. IV, we report the tracking results of different variants. When the \mathcal{L}_{cnt} is removed, the CountingMOT model will degrade into FairMOT which doesn't borrow prior information from counting. Thus, FairMOT achieves relatively worse tracking results. When FairMOT is only added with the counting task \mathcal{L}_{cnt} (without \mathcal{L}_{dc} and \mathcal{L}_{cd}), MOTA and IDF1 can be improved (e.g., MOTA of 69.1 vs 69.9), which indicates that the counting task implicitly improves the tracking performance. When only

 \mathcal{L}_{dc} is removed from CountingMOT (denoted as "w/o \mathcal{L}_{dc} "), the model can also slightly improve MOTA. In contrast, when only \mathcal{L}_{cd} is removed, the model can achieve the highest MT and lowest ML, which benefits from the crowd density map to find missed detections. Overall, the mutual constraints can achieve the best results, making the CountingMOT robust to crowded scenes.

To evaluate the effect of reID branch, we first train a variant of CountingMOT with only detection and counting tasks (denoted as "w/o \mathcal{L}_{id} "). Then, we use the ROI-Align strategy [78] to extract the feature of each bounding box from the backbone features. Finally, we use a fully connected layer

TABLE IV: Effect of mutual constraints \mathcal{L}_{dc} and \mathcal{L}_{cd} on the validation set of *MOT17*. The best results are shown in **bold**.

Mutual constraints	МОТА↑	IDF1↑	MT↑	ML↓	IDS ↓
w/o \mathcal{L}_{cnt}	69.1	72.8	42.18%	15.63%	299
w/o \mathcal{L}_{dc} , \mathcal{L}_{cd} ,	69.9	72.9	43.07%	16.22%	325
w/o $\mathcal{L}_{ ext{dc}}$	70.6	72.6	48.67%	14.74%	410
w/o $\mathcal{L}_{\mathrm{cd}}$	71.1	73.8	51.92%	12.98%	468
$\mathcal{L}_{dc} + \mathcal{L}_{cd}$	71.8	76.3	49.55%	13.27%	309
w/o \mathcal{L}_{id} (two-stage)	71.0	73.4	43.07%	15.04%	389
w/o \mathcal{L}_{dc} , \mathcal{L}_{cd} + TBC	70.0	74.3	42.18%	15.93%	334

to classify these bounding boxes and obtain reID features. This experiment is also conducted on the validation set of MOT17, and the result is reported in Tab. IV (the last row). As observed, the two-stage model "w/o \mathcal{L}_{id} " performs worse than our original CountingMOT (IDF1 of 73.4 vs 76.3), which indicates that the joint optimization of reID task can improve the tracking performance.

TBC [10] also adopts crowd density map to improve object detections, but it splits density map estimation and object detection into two separate steps. This means that object detections highly depend on the quality of crowd density map, and they can't be optimized simultaneously, which affects the tracking performance. Here, we also compare TBC with CountingMOT on the validation set of MOT17. For a fair comparison, we use CountingMOT without the mutual constraints \mathcal{L}_{dc} , \mathcal{L}_{cd} to generate the input (detections, density maps and reID features) for TBC. As observed in Tab. IV, from MOTA and IDF1, TBC works better than CountingMOT without \mathcal{L}_{dc} and \mathcal{L}_{cd} , and this is because TBC can use information across the whole video to perform data association. When \mathcal{L}_{dc} and \mathcal{L}_{cd} are added, CountingMOT can optimize object detection and crowd density map simultaneously, and thus achieves better results compared with TBC (e.g., MOTA of 71.8 vs 70.0).

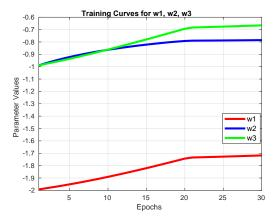


Fig. 5: Training Curves for w_1 , w_2 , w_3 .

G. Effect of the training parameters

In (13), w_1 , w_2 and w_3 are trainable parameters to automatically balance the detection, counting and reID tasks. For initialization, we set w_1 , w_2 and w_3 to -2, -1 and -1, respectively. In Fig.5, we show the training curves for the three parameters on the training set, and they coverage at the 20th epoch. In Fig. 6, the corresponding detection, counting and reID losses also converge at the same epoch. Meanwhile, we

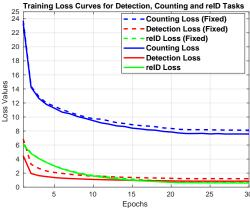


Fig. 6: Training loss curves for detection, counting an reID tasks.

show the loss curves for the three tasks (dotted lines in Fig. 6) when the training parameters are fixed ($w_1 = -2$, $w_2 = -1$ and $w_3 = -1$). As observed, the dotted lines converge at relatively high loss values, which indicates that the uncertainty weights are effective for multi-task training. On the validation set, automatically adjusting the three parameters also performs better than using fixed training parameters (MOTA of 71.8 vs 70.2, IDF1 of 76.3 vs 72.3).

The parameter w_1 controls the weight of object detection task, and its initial value may affect the tracking performance. To analyze the effect of w_1 , we initialize $w_2 = -1$, $w_3 = -1$, and change w_1 from -5 to -1 for different training models. The results of different parameter settings are reported in Tab. V, and we find that a smaller w_1 (larger weight for detection) can't improve the tracking performance. The reason is that the detection task is also constrained by the counting task. For the reID weight w_3 , according to our experiments, the tracking performance has little changes when it varies from -5 to -1.

TABLE V: Tracking results of different w_1 on the validation set of *MOT17*.

$w_2 = -1, w_3 = -1$	MOTA↑	IDF1↑	MT↑	ML↓	IDS ↓
$w_1 = -5$	60.2	69.3	41.89%	16.22%	482
$w_1 = -4$	68.4	71.9	43.66%	16.22%	476
$w_1 = -3$	71.3	74.1	48.67%	13.57%	374
$w_1 = -2$	71.8	76.3	49.55%	13.27%	309
$w_1 = -1$	70.7	72.7	51.33%	15.93%	391

H. Evaluation of crowd counting performance

To analyze the counting performance, we evaluate different models on the validation sets of *MOT17* and *MOT20* using MAE (Mean Absolute Error) and SSIM (Structure Similarity Index Measure). The validation sets are generated by uniformly splitting the original train sets (see IV-D). The counting results are reported in Tab. VI. "CountingModel" shares the same backbone with FairMOT, but it only has a counting branch. "FairMOT+Counting" is created by adding the additional counting task to FairMOT. Note that all the models in Tab. VI are first pre-trained on the extra datasets (see IV-A), and then are fine-tuned on the validation sets. As observed in Tab. VI, for *MOT17*, the CountingMOT achieves the highest MAE and SSIM. For the crowd scene *MOT20*, the CountingMOT has the highest SSIM, which implies that the

TABLE VI: Crowd counting performance of different models on the validation sets of *MOT17* and *MOT20*.

Models	MO	T17	MOT20		
Wiodels	MAE	SSIM	MAE	SSIM	
FairMOT	20.56	-	17.08	-	
CountingModel	18.04	0.84	16.11	0.70	
FairMOT+Counting	18.36	0.82	16.80	0.68	
CountingMOT	17.55	0.87	16.27	0.72	

estimated density map has a better localization ability. In summary, our CountingMOT model can improve FairMOT from the counting results, and it can also improve the localization ability of crowd density map in crowd scenes (from SSIM).

V. CONCLUSION

In this paper, we propose a multi-task model to jointly perform crowd counting, detection and re-Identification. Unlike the existing tracking-by-detection MOT methods, our CountingMOT model introduces the informative crowd density map to help recover missed or occluded object detections, which makes our model robust to crowd scenes. Also, the detection task can improve the quality of crowd density map. The mutual constraints between detection and counting can jointly improve the tracking performance. Our approach is an attempt to bridge the gap of counting, detection and re-Identification. Experimental results show that our model achieves the stateof-the-art results on MOT16 and MOT17. Also, the comparison on MOT20 indicates that our CountingMOT model can well solve multi-object tracking in crowd scenes. In the future, we will further improve the ReID task with unsupervised or semisupervised learning [5, 7, 79, 80]. For real applications, we will also consider the long-term association by jointly using the correlation filtering [32, 81, 82]

REFERENCES

- K. Duan, S. Bai, L. Xie, H. Qi, Q. Huang, and Q. Tian, "Centernet: Keypoint triplets for object detection," in *IEEE International Conference on Computer Vision*, 2019, pp. 6569–6578.
- [2] L. Liu, W. Ouyang, X. Wang, P. Fieguth, J. Chen, X. Liu, and M. Pietikäinen, "Deep learning for generic object detection: A survey," *International Journal of Computer Vision*, vol. 128, no. 2, pp. 261–318, 2020.
- [3] Z.-Q. Zhao, P. Zheng, S.-t. Xu, and X. Wu, "Object detection with deep learning: A review," *IEEE Transactions on Neural Networks and Learning Systems*, vol. 30, no. 11, pp. 3212–3232, 2019.
- [4] R. Hou, B. Ma, H. Chang, X. Gu, S. Shan, and X. Chen, "Iaunet: Global context-aware feature learning for person reidentification," *IEEE Transactions on Neural Networks and Learning Systems*, vol. 32, no. 10, pp. 4460–4474, 2020.
- [5] R. Zhou, X. Chang, L. Shi, Y.-D. Shen, Y. Yang, and F. Nie, "Person reidentification via multi-feature fusion with adaptive graph learning," *IEEE Transactions on Neural Networks and Learning Systems*, vol. 31, no. 5, pp. 1592–1601, 2019.
- [6] M. Ye, J. Shen, G. Lin, T. Xiang, L. Shao, and S. C. Hoi, "Deep learning for person re-identification: A survey and outlook," *IEEE Transactions* on Pattern Analysis and Machine Intelligence, 2021.
- [7] X. Gu, H. Chang, B. Ma, and S. Shan, "Motion feature aggregation for video-based person re-identification," *IEEE Transactions on Image Processing*, 2022.
- [8] V. Lempitsky and A. Zisserman, "Learning to count objects in images," in Advances in Neural Information Processing Systems.
- [9] Y. Zhang, C. Wang, X. Wang, W. Zeng, and W. Liu, "Fairmot: On the fairness of detection and re-identification in multiple object tracking," *International Journal of Computer Vision*, pp. 1–19, 2021.
- [10] A. Dehghan and M. Shah, "Binary quadratic programing for online tracking of hundreds of people in extremely crowded scenes," *IEEE Transactions on Pattern Analysis and Machine Intelligence*, pp. 568–581, 2017.

- [11] W. Ren, X. Wang, J. Tian, Y. Tang, and A. C. Chan, "Tracking-by-counting: Using network flows on crowd density maps for tracking multiple targets," *IEEE Transactions on Image Processing*, vol. 30, pp. 1439–1452, 2020.
- [12] G. Ciaparrone, F. L. Sánchez, S. Tabik, L. Troiano, R. Tagliaferri, and F. Herrera, "Deep learning in video multi-object tracking: A survey," *Neurocomputing*, vol. 381, pp. 61–88, 2020.
- [13] P. Dendorfer, A. Osep, A. Milan, K. Schindler, D. Cremers, I. Reid, S. Roth, and L. Leal-Taixé, "Motchallenge: A benchmark for singlecamera multiple target tracking," *International Journal of Computer Vision*, vol. 129, no. 4, pp. 845–881, 2021.
- [14] R. Yu, I. Cheng, B. Zhu, S. Bedmutha, and A. Basu, "Adaptive resolution optimization and tracklet reliability assessment for efficient multi-object tracking," *IEEE Transactions on Circuits and Systems for Video Technology*, vol. 28, no. 7, pp. 1623–1633, 2017.
- [15] S. Schulter, P. Vernaza, W. Choi, and M. Chandraker, "Deep network flow for multi-object tracking," in *IEEE Conference on Computer Vision* and Pattern Recognition, 2017, pp. 6951–6960.
- [16] J. Son, M. Baek, M. Cho, and B. Han, "Multi-object tracking with quadruplet convolutional neural networks," in *IEEE Conference on Computer Vision and Pattern Recognition*, 2017, pp. 5620–5629.
- [17] G. Brasó and L. Leal-Taixé, "Learning a neural solver for multiple object tracking," in *IEEE Conference on Computer Vision and Pattern Recognition*, 2020, pp. 6247–6257.
- [18] Q. Chu, W. Ouyang, H. Li, X. Wang, B. Liu, and N. Yu, "Online multi-object tracking using cnn-based single object tracker with spatialtemporal attention mechanism," in *IEEE International Conference on Computer Vision*, 2017, pp. 4836–4845.
- [19] J. Zhu, H. Yang, N. Liu, M. Kim, W. Zhang, and M.-H. Yang, "Online multi-object tracking with dual matching attention networks," in *European Conference on Computer Vision*, 2018, pp. 366–382.
- [20] S. Guo, J. Wang, X. Wang, and D. Tao, "Online multiple object tracking with cross-task synergy," in *IEEE Conference on Computer Vision and Pattern Recognition*, 2021, pp. 8136–8145.
- [21] A. Milan, K. Schindler, and S. Roth, "Multi-target tracking by discrete-continuous energy minimization," *IEEE Transactions on Pattern Analysis and Machine Intelligence*, vol. 38, no. 10, pp. 2054–2068, 2015.
- [22] A. A. Butt and R. T. Collins, "Multi-target tracking by lagrangian relaxation to min-cost network flow," in *IEEE Conference on Computer Vision and Pattern Recognition*, 2013, pp. 1846–1853.
- [23] B. Yang, C. Huang, and R. Nevatia, "Learning affinities and dependencies for multi-target tracking using a crf model," in *IEEE Conference on Computer Vision and Pattern Recognition*, 2011, pp. 1233–1240.
- [24] J. Xiang, G. Xu, C. Ma, and J. Hou, "End-to-end learning deep crf models for multi-object tracking deep crf models," *IEEE Transactions* on Circuits and Systems for Video Technology, vol. 31, no. 1, pp. 275– 288, 2020.
- [25] T. Gao, H. Pan, Z. Wang, and H. Gao, "A crf-based framework for tracklet inactivation in online multi-object tracking," *IEEE Transactions* on Multimedia, 2021.
- [26] A. Bewley, Z. Ge, L. Ott, F. Ramos, and B. Upcroft, "Simple online and realtime tracking," in *IEEE International Conference on Image Processing*, 2016, pp. 3464–3468.
- [27] N. Wojke, A. Bewley, and D. Paulus, "Simple online and realtime tracking with a deep association metric," in *IEEE International Conference on Image Processing*, 2017, pp. 3645–3649.
- [28] F. Yu, W. Li, Q. Li, Y. Liu, X. Shi, and J. Yan, "Poi: Multiple object tracking with high performance detection and appearance feature," in European Conference on Computer Vision, 2016, pp. 36–42.
- [29] S. Sun, N. Akhtar, H. Song, A. Mian, and M. Shah, "Deep affinity network for multiple object tracking," *IEEE Transactions on Pattern Analysis and Machine Intelligence*, vol. 43, no. 1, pp. 104–119, 2019.
- [30] P. Dai, R. Weng, W. Choi, C. Zhang, Z. He, and W. Ding, "Learning a proposal classifier for multiple object tracking," in *IEEE Conference on Computer Vision and Pattern Recognition*, 2021, pp. 2443–2452.
- [31] A. Milan, S. H. Rezatofighi, A. Dick, I. Reid, and K. Schindler, "Online multi-target tracking using recurrent neural networks," in AAAI Conference on Artificial Intelligence, 2017.
- [32] D. Yuan, X. Chang, P.-Y. Huang, Q. Liu, and Z. He, "Self-supervised deep correlation tracking," *IEEE Transactions on Image Processing*, vol. 30, pp. 976–985, 2020.
- [33] L. Zheng, M. Tang, Y. Chen, G. Zhu, J. Wang, and H. Lu, "Improving multiple object tracking with single object tracking," in *IEEE Conference* on Computer Vision and Pattern Recognition, 2021, pp. 2453–2462.
- [34] B. Shuai, A. Berneshawi, X. Li, D. Modolo, and J. Tighe, "Siammot: Siamese multi-object tracking," in *IEEE Conference on Computer Vision and Pattern Recognition*, 2021, pp. 12372–12382.

- [35] J. Xiao and M. Oussalah, "Collaborative tracking for multiple objects in the presence of inter-occlusions," *IEEE Transactions on Circuits and Systems for Video Technology*, vol. 26, no. 2, pp. 304–318, 2015.
- [36] Z. Fu, F. Angelini, J. Chambers, and S. M. Naqvi, "Multi-level cooperative fusion of gm-phd filters for online multiple human tracking," *IEEE Transactions on Multimedia*, vol. 21, no. 9, pp. 2277–2291, 2019.
- [37] X. Wang, Z. Chen, J. Tang, B. Luo, Y. Wang, Y. Tian, and F. Wu, "Dynamic attention guided multi-trajectory analysis for single object tracking," *IEEE Transactions on Circuits and Systems for Video Tech*nology, vol. 31, no. 12, pp. 4895–4908, 2021.
- [38] Z. Lu, V. Rathod, R. Votel, and J. Huang, "Retinatrack: Online single stage joint detection and tracking," in *IEEE Conference on Computer Vision and Pattern Recognition*, 2020, pp. 14668–14678.
- [39] X. Zhou, V. Koltun, and P. Krähenbühl, "Tracking objects as points," in European Conference on Computer Vision, 2020, pp. 474–490.
- [40] P. Bergmann, T. Meinhardt, and L. Leal-Taixe, "Tracking without bells and whistles," in *IEEE International Conference on Computer Vision*, 2019, pp. 941–951.
- [41] B. Pang, Y. Li, Y. Zhang, M. Li, and C. Lu, "Tubetk: Adopting tubes to track multi-object in a one-step training model," in *IEEE Conference* on Computer Vision and Pattern Recognition, 2020, pp. 6308–6318.
- [42] Y. Wang, K. Kitani, and X. Weng, "Joint object detection and multiobject tracking with graph neural networks," in *IEEE International Conference on Robotics and Automation*, 2021, pp. 13708–13715.
- [43] J. Pang, L. Qiu, X. Li, H. Chen, Q. Li, T. Darrell, and F. Yu, "Quasi-dense similarity learning for multiple object tracking," in *IEEE Conference on Computer Vision and Pattern Recognition*, 2021, pp. 164–173.
- [44] J. Wu, J. Cao, L. Song, Y. Wang, M. Yang, and J. Yuan, "Track to detect and segment: An online multi-object tracker," in *IEEE Conference on Computer Vision and Pattern Recognition*, 2021, pp. 12352–12361.
- [45] Q. Wang, Y. Zheng, P. Pan, and Y. Xu, "Multiple object tracking with correlation learning," in *IEEE Conference on Computer Vision and Pattern Recognition*, 2021, pp. 3876–3886.
- [46] Z. Wang, L. Zheng, Y. Liu, Y. Li, and S. Wang, "Towards real-time multi-object tracking," in *European Conference on Computer Vision*, 2020, pp. 107–122.
- [47] P. Tokmakov, J. Li, W. Burgard, and A. Gaidon, "Learning to track with object permanence," in *IEEE International Conference on Computer Vision*, 2021.
- [48] M. Rodriguez, I. Laptev, J. Sivic, and J.-Y. Audibert, "Density-aware person detection and tracking in crowds," in *IEEE International Con*ference on Computer Vision, 2011, pp. 2423–2430.
- [49] Z. Ma, L. Yu, and A. B. Chan, "Small instance detection by integer programming on object density maps," in *IEEE Conference on Computer Vision and Pattern Recognition*, 2015, pp. 3689–3697.
- [50] D. Lian, J. Li, J. Zheng, W. Luo, and S. Gao, "Density map regression guided detection network for rgb-d crowd counting and localization," in *IEEE Conference on Computer Vision and Pattern Recognition*, 2019, pp. 1821–1830.
- [51] D. B. Sam, S. V. Peri, M. N. Sundararaman, A. Kamath, and V. B. Radhakrishnan, "Locate, size and count: Accurately resolving people in dense crowds via detection," *IEEE Transactions on Pattern Analysis and Machine Intelligence*, 2020.
- [52] W. Ren, D. Kang, Y. Tang, and A. B. Chan, "Fusing crowd density maps and visual object trackers for people tracking in crowd scenes," in *IEEE Conference on Computer Vision and Pattern Recognition*, 2018, pp. 5353–5362.
- [53] J. Wan, J. Deng, X. Qiu, and F. Zhou, "Body-face joint detection via embedding and head hook," in *IEEE International Conference on Computer Vision*, 2021, pp. 2959–2968.
- [54] X. Zhou, D. Wang, and P. Krähenbühl, "Objects as points," arXiv preprint arXiv:1904.07850, 2019.
- [55] Z. Ge, S. Liu, F. Wang, Z. Li, and J. Sun, "Yolox: Exceeding yolo series in 2021," arXiv preprint arXiv:2107.08430, 2021.
- [56] T.-Y. Lin, P. Goyal, R. Girshick, K. He, and P. Dollár, "Focal loss for dense object detection," in *IEEE International Conference on Computer Vision*, 2017, pp. 2980–2988.
- [57] Y. Li, X. Zhang, and D. Chen, "Csrnet: Dilated convolutional neural networks for understanding the highly congested scenes," in *IEEE Conference on Computer Vision and Pattern Recognition*, 2018, pp. 1091–1100.
- [58] Q. Song, C. Wang, Z. Jiang, Y. Wang, Y. Tai, C. Wang, J. Li, F. Huang, and Y. Wu, "Rethinking counting and localization in crowds: A purely point-based framework," in *IEEE International Conference on Computer Vision*, 2021, pp. 3365–3374.
- [59] Q. Wang, T. Han, J. Gao, and Y. Yuan, "Neuron linear transformation:

- Modeling the domain shift for crowd counting," *IEEE Transactions on Neural Networks and Learning Systems*, vol. 33, no. 8, pp. 3238–3250, 2021.
- [60] Z. Wang, A. C. Bovik, H. R. Sheikh, and E. P. Simoncelli, "Image quality assessment: from error visibility to structural similarity," *IEEE Transactions on Image Processing*, vol. 13, no. 4, pp. 600–612, 2004.
- [61] J. Gao, W. Lin, B. Zhao, D. Wang, C. Gao, and J. Wen, "C[^] 3 framework: An open-source pytorch code for crowd counting," arXiv preprint arXiv:1907.02724, 2019.
- [62] Z. Zou, Z. Shi, Y. Guo, and J. Ye, "Object detection in 20 years: A survey," arXiv preprint arXiv:1905.05055, 2019.
- [63] A. Kendall, Y. Gal, and R. Cipolla, "Multi-task learning using uncertainty to weigh losses for scene geometry and semantics," in *IEEE Conference on Computer Vision and Pattern Recognition*, 2018, pp. 7482–7491
- [64] S. Wang, H. Sheng, Y. Zhang, Y. Wu, and Z. Xiong, "A general recurrent tracking framework without real data," in *IEEE International Conference* on Computer Vision, 2021, pp. 13219–13228.
- [65] J. Peng, C. Wang, F. Wan, Y. Wu, Y. Wang, Y. Tai, C. Wang, J. Li, F. Huang, and Y. Fu, "Chained-tracker: Chaining paired attentive regression results for end-to-end joint multiple-object detection and tracking," in *European Conference on Computer Vision*, 2020, pp. 145–161.
- [66] J. Cai, M. Xu, W. Li, Y. Xiong, W. Xia, Z. Tu, and S. Soatto, "Memot: Multi-object tracking with memory," in *IEEE Conference on Computer Vision and Pattern Recognition*, 2022, pp. 8090–8100.
- [67] S. You, H. Yao, B.-K. Bao, and C. Xu, "Utm: A unified multiple object tracking model with identity-aware feature enhancement," in *IEEE Conference on Computer Vision and Pattern Recognition*, 2023, pp. 21876–21886.
- [68] C. Liang, Z. Zhang, X. Zhou, B. Li, S. Zhu, and W. Hu, "Rethinking the competition between detection and reid in multiobject tracking," *IEEE Transactions on Image Processing*, vol. 31, pp. 3182–3196, 2022.
- [69] T. Meinhardt, A. Kirillov, L. Leal-Taixe, and C. Feichtenhofer, "Track-former: Multi-object tracking with transformers," in *IEEE Conference on Computer Vision and Pattern Recognition*, 2022, pp. 8844–8854.
- [70] Z. Qin, S. Zhou, L. Wang, J. Duan, G. Hua, and W. Tang, "Motiontrack: Learning robust short-term and long-term motions for multi-object tracking," in *IEEE Conference on Computer Vision and Pattern Recognition*, 2023, pp. 17 939–17 948.
- [71] O. Cetintas, G. Brasó, and L. Leal-Taixé, "Unifying short and long-term tracking with graph hierarchies," in *IEEE Conference on Computer Vision and Pattern Recognition*, 2023, pp. 22877–22887.
- [72] Y. Zhang, P. Sun, Y. Jiang, D. Yu, F. Weng, Z. Yuan, P. Luo, W. Liu, and X. Wang, "Bytetrack: Multi-object tracking by associating every detection box," in *European Conference on Computer Vision*. Springer, 2022, pp. 1–21.
- [73] Y. Zhang, H. Sheng, Y. Wu, S. Wang, W. Ke, and Z. Xiong, "Multiplex labeling graph for near-online tracking in crowded scenes," *IEEE Internet of Things Journal*, vol. 7, no. 9, pp. 7892–7902, 2020.
- [74] Y. Xu, Y. Ban, G. Delorme, C. Gan, D. Rus, and X. Alameda-Pineda, "Transcenter: Transformers with dense queries for multipleobject tracking," arXiv preprint arXiv:2103.15145, 2021.
- [75] K. Bernardin and R. Stiefelhagen, "Evaluating multiple object tracking performance: the clear mot metrics," EURASIP Journal on Image and Video Processing, vol. 2008, pp. 1–10, 2008.
- [76] E. Ristani, F. Solera, R. Zou, R. Cucchiara, and C. Tomasi, "Performance measures and a data set for multi-target, multi-camera tracking," in European Conference on Computer Vision. Springer, 2016, pp. 17– 35.
- [77] J. Luiten, A. Osep, P. Dendorfer, P. Torr, A. Geiger, L. Leal-Taixé, and B. Leibe, "Hota: A higher order metric for evaluating multi-object tracking," *International Journal of Computer Vision*, vol. 129, no. 2, pp. 548–578, 2021.
- [78] P. Voigtlaender, M. Krause, A. Osep, J. Luiten, B. B. G. Sekar, A. Geiger, and B. Leibe, "Mots: Multi-object tracking and segmentation," in *IEEE Conference on Computer Vision and Pattern Recognition*, 2019, pp. 7942–7951.
- [79] K. Chen, L. Yao, D. Zhang, X. Wang, X. Chang, and F. Nie, "A semisupervised recurrent convolutional attention model for human activity recognition," *IEEE Transactions on Neural Networks and Learning* Systems, vol. 31, no. 5, pp. 1747–1756, 2019.
- [80] S. Zhou, J. Wang, J. Shu, D. Meng, L. Wang, and N. Zheng, "Multinet-work collaborative feature learning for semisupervised person reidentification," *IEEE Transactions on Neural Networks and Learning Systems*, vol. 33, no. 9, pp. 4826–4839, 2021.
- [81] H. Hu, B. Ma, J. Shen, and L. Shao, "Manifold regularized correlation object tracking," *IEEE Transactions on Neural Networks and Learning*

Systems, vol. 29, no. 5, pp. 1786–1795, 2017. [82] A. Lukeźič, L. Č. Zajc, T. Vojíř, J. Matas, and M. Kristan, "Performance evaluation methodology for long-term single-object tracking," *IEEE Transactions on Cybernetics*, vol. 51, no. 12, pp. 6305–6318, 2020.