A New Linear Scaling Rule for Private Adaptive Hyperparameter Optimization

Ashwinee Panda^{*1} Xinyu Tang^{*1} Saeed Mahloujifar¹ Vikash Sehwag¹ Prateek Mittal¹

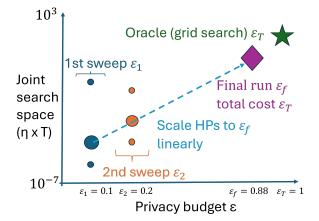


Figure 1. Visualization of our method. We use low-cost trials (small ε) to estimate hyperparameters (HPs) and scale these up to the privacy budget for the final run. We combine multiple HPs together, and have a prior that the scaling is linear.

Abstract

An open problem in differentially private deep learning is hyperparameter optimization (HPO). DP-SGD introduces new hyperparameters and complicates existing ones, forcing researchers to painstakingly tune hyperparameters with hundreds of trials, which in turn makes it impossible to account for the privacy cost of HPO without destroying the utility. We propose an adaptive HPO method that uses cheap trials (in terms of privacy cost and runtime) to estimate optimal hyperparameters and scales them up. We obtain state-of-theart performance on 22 benchmark tasks, across computer vision and natural language processing. across pretraining and finetuning, across architectures and a wide range of $\varepsilon \in [0.01, 8.0]$, all while accounting for the privacy cost of HPO.



Figure 2. Evaluation on ImageNet-1k finetuning. Our HPO only requires paying the privacy cost once, and can then be used to find good HPs for all values of $\varepsilon > 0.5$. We outperform prior work (Mehta et al., 2023b; Berrada et al., 2023) because our HPO finds better HPs, even though prior work has better non-private performance and **does not report the privacy cost of their HPO**.

1. Introduction

A crucial component of interfacing machine learning models closely with user data is ensuring that the process remains *private* (Team, 2017), and Differential Privacy (DP) is the gold standard for quantifying privacy risks and providing provable guarantees against attacks (Dwork et al., 2006). DP implies that the output of an algorithm e.g., the final weights trained by stochastic gradient descent (SGD) do not change much if a single datapoint in the dataset changes.

Definition 1.1 (Differential Privacy). A randomized mechanism \mathcal{M} with domain \mathcal{D} and range \mathcal{R} preserves (ε, δ) differential privacy iff for any two neighboring datasets $D, D' \in \mathcal{D}$ and for any subset $S \subseteq \mathcal{R}$ we have $\Pr[\mathcal{M}(D) \in$ $S] \leq e^{\varepsilon} \Pr[\mathcal{M}(D') \in S] + \delta$

where D and D' are neighboring datasets if they differ in a single entry, ε is the privacy budget and δ is the failure probability.

Differentially Private Stochastic Gradient Descent (DP-SGD) (Song et al., 2013; Abadi et al., 2016) is the standard privacy-preserving training algorithm for training neural networks on private data. For a batch size B and

^{*}Equal contribution ¹Princeton University. Correspondence to: Ashwinee Panda <ashwinee@princeton.edu>.

Proceedings of the 41st International Conference on Machine Learning, Vienna, Austria. PMLR 235, 2024. Copyright 2024 by the author(s).

learning rate η , DP-SGD has an update rule given by $w^{(t+1)} = w^{(t)} - \frac{\eta_t}{|B_t|} \left(\sum_{i \in B_t} \frac{1}{C} \operatorname{clip}_{C}(\nabla \ell(x_i, w^{(t)})) + \sigma \xi \right)$ where the changes to SGD are the per-sample gradient clipping $\operatorname{clip}_{C}(\nabla \ell(x_i, w^{(t)})) = \frac{C \times \nabla \ell(x_i, w^{(t)})}{\max(C, ||\nabla \ell(x_i, w^{(t)})||_2)}$, and addition of noise sampled from a *d*-dimensional Gaussian distribution $\xi \sim \mathcal{N}(0, 1)$ with standard deviation σ . These steps alter the bias-variance tradeoff of SGD and degrade utility, creating a challenging privacy-utility tradeoff.

Because private training introduces additional hyperparameters, biases optimization by clipping the gradient, and imposes privacy-utility tradeoffs for existing hyperparameters, hyperparameter optimization (HPO) in DP is challenging. Many prior works report doing hundreds of hyperparameter trials and do not report the privacy cost of HPO in their final privacy guarantee (De et al., 2022; Bu et al., 2022a;b; Mehta et al., 2023a;b; Berrada et al., 2023). These works either assume that HPO does not leak privacy, that the best HPs are known beforehand, or that they can be transferred from a public dataset that is similar to the private dataset.

More recently, researchers have proposed methods that do private HPO (Papernot & Steinke, 2021; Koskela & Kulkarni, 2023; Wang et al., 2023) with Rényi DP. These private HPO methods have been evaluated on MNIST and CIFAR10, but have not been validated on more challenging tasks in CV, or on LLMs.

We propose a new private adaptive HPO method (Figure 1), which we call the new linear scaling rule. We first estimate the optimal HPs for small privacy budgets. We then scale the searched HPs linearly up to larger privacy budgets. Our full method is described in Algorithm 2. We summarize our contributions:

- We demonstrate that our new linear scaling rule reduces the computation and privacy cost of HPO by an order of magnitude without sacrificing performance
- We compare our private HPO method to random search, grid search, and 3 prior methods for private HPO
- We evaluate our private HPO on 22 tasks spanning computer vision and natural language processing, fine-tuning and training from scratch, training models spanning from ResNets to multi-billion-parameter Transformers
- We find that models trained with our method can provide good performance even when there is a large shift between public and private data

2. Design

We provide a set of design goals for our adaptive private HPO method and explain their importance. We use simple axioms for optimization and privacy as building blocks to motivate the high-level design of our method. We conduct preliminary experiments to quantitatively determine the relationships between key hyperparameters. Ultimately we compose the many hyperparameters of interest in DP into a single scalar variable r, and present a simple adaptive approach for privately optimizing this parameter.

2.1. Design Goals

We draw our goals from the two simple baselines for HPO, random search and grid search. We define random search as drawing hyperparameters from the search space randomly and doing a single run with the entire privacy budget. We discuss variations on random search, such as doing multiple runs with smaller privacy budgets, in Section 5. Random search has low runtime, is parallelizable, and has low privacy cost, but typically does not provide good performance when the hyperparameter search space is large and the set of viable solutions is sparse. Grid search typically has high runtime and privacy cost, and is also parallelizable. Given sufficient trials, grid search should approach the performance of the oracle, the run with perfectly chosen hyperparameters.

Our method should provide:

- Better performance than random search and almost as good as the oracle; if we define the error rate of any HPO method as the difference in performance between that method and the oracle, our method should reduce the error rate relative to random search significantly.
- Better privacy cost than grid search and almost the same privacy cost as random search; the difference in privacy-utility tradeoff between our method and the oracle should not be the difference between a run with $\varepsilon = 0.1$ and $\varepsilon = 1.0$, it should be the relatively smaller gap between ex. $\varepsilon = 0.9$ and $\varepsilon = 1.0$.

2.2. Building Blocks of Linear Scaling

The design of our adaptive private HPO method is based on simple building blocks derived from known theorems in optimization and privacy. First we inspect the definition of DP-SGD and the nature of adaptive composition. Suppose we are taking T steps with noise σ to produce some ε guarantee. If we relax our privacy guarantee, so now we want to achieve some $\varepsilon^* > \varepsilon$, we can either a) fix T and reduce σ , b) increase T and fix σ , or c) some combination of (a) and (b). Second we turn to a rule of thumb that is popularly known as the original linear scaling rule; the optimal learning rate is inversely proportional to the noise scale in GD (Malladi et al., 2022). In the case of DP-GD, that is in the full batch setting where there is no noise due to SGD, the learning rate should be inversely proportional to σ . If we combine these two axioms, we get the following heuristic: **Proposition 2.1.** If we are taking T steps with noise σ and learning rate η to achieve a target ε^* , we can achieve a target $\hat{\varepsilon} > \varepsilon^*$ by either: a) Fix T, reduce σ , increase η) b) Increase T, fix σ , fix η c) Increase T slightly, reduce σ slightly, increase η slightly.

We now formalize this intuition.

3. Analysis of Private Gradient Descent

We analyze the excess empirical risk of private GD as the sum of two terms. The first term is the risk of non-private GD with the same hyperparameters. The second term is the divergence of private GD from non-private GD due to the added noise term.

We consider optimizing a function using Differentially Private Gradient Descent (DP-GD). The presence of noise in GD introduces a deviation between the iterates of GD with noise, denoted as w_T , and without noise, denoted as w_{T_b} , at iteration T. We first upper bound this deviation in expectation, which we refer to as the radius r. We then use this to upper bound the excess empirical risk of noisy GD. We finally use this bound to motivate the design of our private adaptive HPO method.

3.1. Assumptions

We present four assumptions that simplify the convergence analysis. We acknowledge that these assumptions do not hold true in all settings, but nevertheless provide an important foundation for illustrating the intuition of our method. We empirically validate the success of our algorithm in complex neural network settings, such as training a 13B-parameter OPT Transformer model on the benchmark SQuAD task, in Section 3.

- A function is α -strongly convex if for any two points x, y and any subgradient g at x, it holds that $f(y) \ge f(x) + g^{\top}(y-x) + \frac{\alpha}{2} ||y-x||^2$.
- A function is β-smooth if its gradient is β-Lipschitz continuous, meaning for any two points x, y, ||∇f(x) − ∇f(y)|| ≤ β||x − y||.
- A function is L-Lipschitz if there exists a positive L such that |f(x) − f(y)| ≤ L||x − y||
- A function satisfies the *bounded gradient assumption* if there exists a constant C such that $E[\|\nabla f(w)\| \le C \ \forall w \in \mathbb{R}^d$

The bounded gradient assumption is implied by convexity and Lipschitzness. This allows us to ignore the impact of clipping in DP-SGD, which reduces the analysis to that of noisy GD. The noise added at each iteration for privacy has an expected norm $\rho = \sqrt{d} \cdot \sigma$, where *d* is the dimension of the model, and σ is the scale of the noise. The learning rate η satisfies $0 < \eta < \frac{2}{\beta}$, ensuring convergence.

Let $c = \max(|1 - \eta \alpha|, |1 - \eta \beta|)$, which characterizes the contraction factor in the optimization process. Given that η is chosen appropriately, we have 0 < c < 1.

3.2. Definitions

The empirical loss $\mathcal{L}(w_T)$ for a model parameterized by w_T (ex. iterate T of GD) over a dataset $\mathcal{D} = \{(x_i, y_i)\}_{i=1}^N$ is defined as the average loss over all training samples:

$$\mathcal{L}(w_T) = \frac{1}{N} \sum_{i=1}^{N} \ell(f(x_i; w_T), y_i)$$

The goal of our private Hyperparameter Optimization (HPO) is to find the hyperparameter set Λ^* that minimizes the loss:

$$\Lambda^* = \operatorname*{argmin}_{\Lambda} \mathcal{L}_{val}(\Lambda)$$

where $\mathcal{L}_{val}(\Lambda)$ denotes the loss on a validation dataset for a given hyperparameter configuration Λ . Because Noisy GD typically does not overfit due to the heavy regularization effect of the noise, and to make the convergence analysis straightforward, we use the empirical loss as a proxy for the validation loss throughout. We will analyze the excess empirical risk to motivate the design of our private HPO method.

Let w_T be the T^{th} iterate of noisy GD that optimizes a function satisfying the assumptions, and w_{T_b} be the T^{th} iterate of non-noisy GD that optimizes that same function. We define the excess empirical risk of noisy GD as:

$$\begin{aligned} R_{\text{noisy}} &= E[\mathcal{L}(w_T)] - \mathcal{L}(w^*), \\ &\leq E[\mathcal{L}(w_T) - \mathcal{L}(w_{T_b})] + \mathcal{L}(w_{T_b}) - \mathcal{L}(w^*) \\ &\leq E[L \cdot \|w_T - w_{T_b}\|] + R_{\text{non-noisy}} \end{aligned}$$

Where $\mathcal{L}(w^*)$ denotes the empirical loss at the optimal parameter set (without noise). $R_{\text{non-noisy}} = \mathcal{L}(w_{T_b}) - \mathcal{L}(w^*)$ is the excess empirical risk of non-noisy GD. In the last line, we upper bounded the excess risk induced by noise $\mathcal{L}(w_{T_b}) - \mathcal{L}(w^*)$ by applying Lipschitzness of the loss.

We now bound $||w_T - w_{T_b}||$.

Theorem 3.1. Let w_T be the T^{th} iterate of noisy GD that optimizes an α -strongly convex and β -smooth function, and let w_{T_h} be the T^{th} iterate of non-noisy GD that optimizes

that same function. The "noisy radius" distance, the ℓ_2 -norm between w_T and w_{T_b} at iteration T, can be bounded in expectation as follows:

$$E[\|w_T - w_{T_b}\|] \le \rho\eta \times \left(\sum_{i=0}^{T-1} c^i\right) = r$$

Proof sketch. The full proof is in Appendix B.5. At each iteration the distance between the noisy iterate and the nonnoisy iterate contracts by a factor of $c = \max(|1 - \eta \alpha|, |1 - \eta \beta|)$ and then increases additively by $\rho \eta$. The overall distance then can be represented by scaling the additive noise term $\rho \eta$ by a geometric series that converges. Future work might incorporate additional factors such as momentum acceleration, bias introduced by clipping, or extend our analysis to the setting of more general neural networks. However, our objective here is to provide some theoretical intuition for our algorithm.

Substituting Theorem 3.1 into the excess empirical risk we get

$$R_{\text{noisy}} \leq Lr + R_{\text{non-noisy}}$$

where L is the Lipschitz constant, we can see that our private HPO needs to find HPs that are good for non-noisy optimization but do not create a large divergence between the noisy and non-noisy iterates.

4. Our Private HPO

We have established a relationship between the excess empirical risk and the noisy radius. We can now connect this back to our goal of doing private HPO, which is to find the HPs that minimize the excess empirical risk. We want to find $r^* = r(\varepsilon)$, the optimal value of r for a given value of ε . We will first *reduce the dimensionality* of the search problem and then *introduce a principled approximation*.

4.1. Reducing the Dimensionality of HPO

We want to reduce the dimensionality of HPO so that we can reduce the cost of HPO.

For fixed ε , if we increase or decrease T then we will correspondingly increase or decrease σ by the Composition Theorem of DP. The actual statements of DP composition are somewhat complicated, but we can simplify them as saying σ grows slower than αT for some constant α . Because $E[\rho] = \sqrt{d\sigma}$, we have that ρ grows slower than T.

The geometric series converges to $\frac{1}{1-c}$ as T increases, giving us $E[||w_T - w_{T_b}||] \leq (T\eta) \cdot (\sqrt{d}\frac{1}{1-c})$. Because we are interested in writing the radius in terms of hyperparameters that we can optimize, we drop the second term for

simplicity. Now we can write our hyperparameter of interest as $r = \eta \times T$, reducing the 2D HPO to 1D. If we wanted to search for additional terms such as the batch size or clipping threshold, we could incorporate them into our theory, but we empirically find that it's best to fix all other HPs to the values we provide and just search for η, T .

4.2. Our Private HPO

In order to find the optimal $r^* = r(\varepsilon)$ without exhaustively searching, we need to approximate $r(\varepsilon)$. A natural choice is Taylor approximation. We can sample points from $r(\varepsilon)$ at different values of ε via random search, use this to approximate a Taylor polynomial, and then use that Taylor polynomial to estimate r for any desired target ε . After we have our estimated r, we can decompose it into η, T by randomly sampling η, T until their product is close to r. This is the procedure we use in Figure 2, paying for the privacy cost of building the approximation and then using it to estimate the optimal HPs for many values of $\varepsilon \in [0.5, 8]$.

We now elaborate on the implementation of the method.

The first-order Taylor approximation of a function $r(\varepsilon)$ around a point ε_0 is given by $r(\varepsilon) \approx r(\varepsilon_0) + \frac{dr}{d\varepsilon}\Big|_{\varepsilon=\varepsilon_0} \cdot (\varepsilon - \varepsilon_0)$, which linearly approximates r near ε_0 . Because we cannot analytically determine $\frac{dr}{d\varepsilon}$, we will have to approximate this.

To approximate the first-order Taylor polynomial we fit a line. We first use random search to find two empirical points $(\varepsilon_1, r(\varepsilon_1))$ and $(\varepsilon_2, r(\varepsilon_2))$. We then fit a line to these points to obtain the parameters of the line m, b (slope and intercept). We finally estimate the optimal $r(\varepsilon_f) = m\varepsilon_f + b$ such that the composition of privacy guarantees for the entire private HPO satisfies a target privacy budget according to Theorem 2.3. In practice we choose smaller values of ε for these points such as $\varepsilon_1 = 0.1, \varepsilon_2 = 0.2$, that we find provide a good privacy-utility tradeoff.

More generally, we can approximate the Taylor polynomial by fitting a degree N polynomial with N + 1 points $(\varepsilon_1, r(\varepsilon_1)) \cdots (\varepsilon_{N+1}, r(\varepsilon_{N+1}))$. We provide results comparing the linear approximation to quadratic approximation in the 2nd common response PDF, but use the linear approximation throughout our work because we find that it provides a good privacy-utility tradeoff.

The full method is detailed in Algorithm 2. The final privacy guarantee including the cost of HPO is given by Theorem 4.1.

Theorem 4.1. The privacy guarantee of Algorithm 2 in terms of μ in f-DP is $\mu_t = \sqrt{n\mu_1^2 + n\mu_2^2 + \mu_f^2}$.

The proof and conversion to (ε, δ) -DP follow directly from Dong et al. (2022), so we defer it to Appendix B.5.

Table 1. Our method fixes six design choices: the architecture and initialization (for CV tasks only), the batch size (full batch), the
optimizer (SGD with momentum=0.9), the accounting method (PLV where all prior HPO methods use RDP), and the clipping norm (unit
clipping). We report the improvement derived from following each of these techniques with respect to a competitive baseline from prior
work on CIFAR100 at $\varepsilon = 0.1$.

Method	Baseline	Baseline Accuracy	Improvement
Classifier (no bias)	(Mehta et al., 2023b)	71.3	0.36
Zero Initialization	Random Initialization (De et al., 2022)	64.85	6.81
Gradient Descent	SGD(Batch=4096) (De et al., 2022)	70.2	1.46
Momentum ($\rho = 0.9$)	$\rho = 0$ (Bu et al., 2022a)	69.02	2.09
PLV Accounting	RDP (De et al., 2022)	68.43	3.23
Unit Clipping $(C = 1)$	$C \ll 1$ (Mehta et al., 2023a)	71.2	0.46

Implementing our method requires decomposing a target ε , δ -DP guarantee into a set of μ s; we provide code for this.

4.3. Limitations

Although this theory does not hold in general for training neural networks, we quantitatively evaluate the heuristic we develop in Section 3.4 and find that our method holds even for the complex setting of training Transformers on NLP benchmarks. Our HPO also requires more runtime than random search because it is adaptive.

Algorithm	1 Model Training Subroutine
Initialize	model weights w at 0
Decompo	se r into η , T without exceeding T_{max} or η_{max}
Use the P	LD accountant to calibrate σ given μ, T
for $i = 1$	$,2,\ldots,T$ do
Compu	te gradient with unit clipping and add noise
	$= \frac{1}{ D } \left(\sum_{i \in D} \operatorname{clip}_1(\nabla \ell(x_i, w^{(i)})) + \sigma \xi \right)$
Take a	step with momentum: $v^{(i)} \leftarrow \rho \cdot v^{(i-1)} + \nabla^{(i)}$,
$w^{(i)} \leftarrow$	$w^{(i-1)} - \eta v^{(i)}$
end for	
return tra	ained model w

Algorithm 2 Adaptive HPO Routine

Inputs: Privacy parameters for hyperparameter sweeps and final run μ_1, μ_2, μ_f , number of runs per sweep n, maximum learning rate η_{max} , maximum number of iterations T_{max} , dataset D, model MPerform n runs with μ_1 using Hyperparameter Sweep Subroutine (Algorithm 3); obtain the best-performing r_1 Perform n runs with μ_2 using Hyperparameter Sweep Subroutine (Algorithm 3), obtain the best-performing r_2 Perform linear interpolation to estimate the slope α and bias b of the line $r = \alpha \varepsilon + b$ given $(\mu_1, r_1), (\mu_2, r_2)$ Set $r^* = \alpha \mu_f + b$ given the estimated linear interpolation Launch the Model Training Subroutine (Algorithm 1) with r^*, μ_f , obtaining the final performance A_f **Output:** Final performance A_f , trained model M Algorithm 3 Hyperparameter Sweep Subroutine

Inputs: Privacy parameter μ , number of runs per swe	eep
n, search space for r	
for $i=1,2,\ldots,n$ do	

Uniformly sample r from the search space
Launch Model Training Subroutine (Algorithm 1) with
configuration r, μ , returning performance P_i
if P_i is the best performance so far on the training set
then set best-performing $r_i = r$
end for
noturn hast norfaming a

return best-performing r_i

5. Evaluation

We provide results on a range of image classification, distribution shift, and natural language processing tasks, for both finetuning of models pretrained on public data and training from scratch without any additional data. Due to the large scope of our evaluation, we defer all experimental details and full results for all datasets and models to Appendix A. We provide ablations on all steps of our method (B.2). We provide hyperparameter grid search results (B.4). We also provide the code to reproduce our results at this link.

Datasets. Image classification: ImageNet (Deng et al., 2009), CIFAR10 (training from scratch and finetuning), CI-FAR100 (Krizhevsky et al., 2009), FashionMNIST (Xiao et al., 2017), STL10 (Coates et al., 2011), EMNIST (Cohen et al., 2017). Because these image classification datasets are generally considered in-distribution of the pretraining data, we also provide results on a number of distribution shift datasets (Koh et al., 2020) . CI-FAR10 \rightarrow STL, CIFAR10p1, CIFAR10C, CIFAR100 \rightarrow CIFAR100C (Hendrycks & Dietterich, 2019), Waterbirds (Sagawa et al., 2019), FMoW (Christie et al., 2017), and Camelyon17 (Bándi et al., 2019). For NLP tasks we consider SQuAD (Rajpurkar et al., 2016) for Questions Answering, text classification tasks from the GLUE benchmark (Wang et al., 2019a): SST-2, ONLI, OOP, MNLI(m/mm) and for next word generation we use PersonaChat (Zhang et al., 2018a) and WikiText-2 (Merity et al., 2017), and Enron Emails (Klimt & Yang, 2004).

5.1. Effectiveness of the Linear Scaling Rule

ImageNet (with Public Data) In Figure 2 we compare the performance of our method on ImageNet against the competitive prior works of Mehta et al. (2023b); Berrada et al. (2023). Note that these works do not report the privacy cost of HPO and pretrain their models with JFT, Google's proprietary internal dataset; as a result the non-private performance of their models exceeds ours (rightmost points). Despite this, given sufficient budget ($\varepsilon > 0.5$) we match or exceed their performance while accounting for the privacy cost of HPO. The downside of our method is that for sufficiently small ε on sufficiently difficult datasets such as ImageNet, there is no way to keep the privacy cost of HPO small enough to retain enough budget to do a final run, because HP trials with too small a budget do not provide any information. We provide a deep dive into these points of comparison in Appendix A.

CIFAR-10 (without Public Data) In Table 2 we compare our method to random search and the grid search baseline, which does not consider the privacy cost of HPO. We significantly outperform random search, and approach the performance of grid search. To the best of our knowledge, we are the first to provide competitive performance when training on CIFAR10 without public data under a strict privacy budget while accounting for the privacy cost of HPO.

Table 2. Performance comparison of different methods on CI-FAR10. Our method outperforms prior work in linear probing settings when using a feature extractor pretrained on CIFAR100. In the setting where we do not have public data, we compare to random search and grid search and our method greatly outperforms random search.

CIFAR10 Acc with Public Data ($\varepsilon = 1$)	
Koskela & Kulkarni (2023)	67%
Papernot & Steinke (2021)	66%
Ours	70.5%
CIFAR10 Acc without Public Data ($\varepsilon = 1$)	
Random Search	44%
Grid Search (cost of HPO not incl.)	68%
Ours	62.63%

5.2. Comparison to other Private HPO

We provide a detailed comparison to 5 prior works in private HPO as well as the baselines of random search and grid search, and explain the design choices that enable our method to dominate all prior work.

5.2.1. COMPARISON TO RENYI HPO

We compare to three prior works that use Renyi DP to analyze HPO (Papernot & Steinke, 2021; Koskela & Kulkarni, 2023; Wang et al., 2023).

In Table 2 we report that our linear scaling is 3.5% better on CIFAR10 at $\varepsilon = 1$ in the experimental setting of Koskela & Kulkarni (2023): linear probing on a ResNet20 checkpoint pretrained on CIFAR100. Koskela & Kulkarni (2023) achieve 67% on CIFAR10 at $\varepsilon = 1$. In the same setting, the method of Papernot & Steinke (2021) obtains 66%. We apply the linear scaling rule in the same setting, so that only the hyperparameters our method selects are different, and obtain 70.5% at $\varepsilon = 1$. All methods use the same hyperparameter search space. The reason our method outperforms Koskela & Kulkarni (2023); Papernot & Steinke (2021) is because our prior is better than their random search, which is required by their method, enabling us to simultaneously allocate a smaller portion of the privacy budget to HPO while still finding better hyperparameters. We also use PLD accounting which is tighter than the RDP accounting their method requires. Neither of these can be fixed; that is, we cannot modify their method to integrate the linear scaling prior or to use PLD accounting. Even with PLD accounting, we would not be able to make up for the gap in accuracy that comes from our adaptive method. An interesting question for future work is whether we can do RDP analysis of our adaptive method. More details in Appendix A.1.

5.2.2. Comparison to parameter-free methods.

A related area is parameter-free HPO, that builds optimizers that do not require specifying the learning rate as a hyperparameter. In general it can be challenging to apply these parameter-free methods to DP, because the update rule for the scale of the gradient may not maintain its guarantees in the presence of noise (Li et al., 2023).

Comparison to DPAdamWosm. One parameter-free optimizer specifically designed for DP is DPAdamWOSM (Mohapatra et al., 2021). On ImageNet DPAdamWOSM achieves 79% at $\varepsilon = 1$), which is 8% lower than our method (87% at $\varepsilon = 1$). We do not find that the data-independent learning rate selection works well for ImageNet, and still requires tuning the number of iterations (see Appendix A.1).

Comparison to Mehta et al. (2023b) Mehta et al. (2023b) propose an approach where they fix the batch size to full batch, the number of steps to 1, and take a single step of DP-Adam with a very small learning rate. Their approach obtains just 81% at $\varepsilon \ge 1$ on ImageNet for a model whose non-private accuracy is 88.7%, because they take only a single step. Our method smoothly interpolates between the low-r setting for small ε and the large-r setting for large ε , and outperforms their method across all privacy budgets.

Reported numbers are mean over 5 trials.								
Dataset	Oracle	Ours	RERR					
CIFAR10	44	68	62.63	77.63				
CIFAR100	84.44	89.62	89.10	84.85				
ImageNet	81.2	88.6	86.7	73.97				
SQuAD	49.33	82.43	78.08	86.85				

Table 3. Comparing various HPO methods on CIFAR10 (without public data), CIFAR100, ImageNet, and SQuAD (with public data). Reported numbers are mean over 5 trials.

5.2.3. COMPARISON TO BASELINES: RANDOM SEARCH AND GRID SEARCH.

Linear scaling significantly outperforms random search. In Table 3 we report the performance for random search, our method, the oracle, and the relative error rate reduction (RERR). Across all datasets, our method significantly outperforms random search. We use the same logarithmic grid for both our method and random search that can be found in Appendix A. We vary this grid and find that the larger the search space, the more our method outperforms random search.

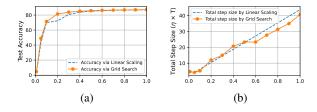


Figure 3. Training the beit architecture on CIFAR100, the linear scaling rule produces values for $r = \eta \times T$ close to that of grid search, and the performance drop is only apparent at $\varepsilon > 0.2$ because of the cost of HPO, and vanishingly small for larger ε .

Linear Scaling approaches grid search. We validate the effectiveness of linear scaling against the grid search baseline. In Fig. 3 (right) we compare Alg. 2 to the best run across 100 trials from the search space. The privacy cost of grid search is many times higher than that of our method at each value of ε , because we do not account for the privacy cost of grid search to illustrate that even when our method has to account for the privacy cost of HPO and the oracle (grid search) does not, our method is competitive. Our method finds near-optimal hyperparameters with just a fraction of the runtime and privacy cost of grid search.

5.3. Empirical Analysis of Linear Scaling

We now consider different architectures and validate our HPO method in the presence of distribution shifts. Full results can be found in Appendix B.1.

Architecture Search. In Table 4 we apply our method to

Table 4. We compare the best private and best non-private performances of all models on all datasets. We use the linear scaling rule to scale hyperparameters from $\varepsilon = 0.1$ to $\varepsilon = 1$, so our privacy analysis includes the cost of hyperparameter tuning.

Model	Dataset	$\varepsilon = 1$	$\varepsilon = 1$ $\varepsilon = \infty$	
beitv2	CIFAR10	98.90	99.00	0.10
	CIFAR100	89.10	91.57	2.47
	FMNIST	91.02	91.53	0.51
	STL10	99.69	99.81	0.12
	EMNIST	81.77	82.00	0.23
convnext	CIFAR10	96.75	97.22	0.47
	CIFAR100	83.47	86.59	3.12
	FMNIST	90.23	91.13	0.9
	STL10	99.61	99.71	0.10
	EMNIST	78.38	79.05	0.67
beit	CIFAR10	98.19	98.51	0.32
	CIFAR100	87.1	90.08	2.98
	FMNIST	90.55	91.6	1.05
	STL10	99.62	99.78	0.16
	EMNIST	81.48	83.25	1.77
vit-L	CIFAR10	98.29	98.44	0.40
	CIFAR100	86.18	89.72	3.54
	FMNIST	90.58	91.37	0.79
	STL10	99.62	99.76	0.14

different architectures that can serve as good backbones for high-accuracy DP classification across CIFAR10, CI-FAR100, FMNIST, STL10, and EMNIST. The private-non private utility gap diminishes with model accuracy. One architecture, beitv2, performs the best on all benchmarks and also has the highest non-private zero-shot ImageNet accuracy (Wightman, 2019). We conclude that architecture search can be done without any privacy cost by selecting the model with the best zero-shot performance on a representative benchmark such as ImageNet.

Distribution Shift. A concern in DP fine-tuning is that the pretraining datasets are too similar to the downstream tasks, which can violate privacy (Tramèr et al., 2022). In Table 5 we evaluate the robustness to distribution shift of models trained with our private HPO to non-private models, in the absence of any explicit regularization methods or any information about the distribution shift. These datasets are considered benchmark tasks for distribution shifts (Kumar et al., 2022b;c; Mehta et al., 2022) and include data that is not indistribution of the training data, making for a more realistic evaluation of the capabilities of our method to solve challenging tasks. We show that DP-SGD provides robustness to covariate, subpopulation and label distribution shifts for synthetic and natural datasets. Full details in Appendix B.1.

On Waterbirds, DP degrades the ID performance but actually improves the OOD performance. On fMoW and Camelyon17 that are datasets with a significant distribution shift from ImageNet and very different subgroups, DP does not significantly degrade performance and does not exacerbate

A New Linear Scaling Rule for Private Adaptive Hyperparameter Optimization

	Table 5. Evaluating our DP-HPO method on datasets with distribution shifts at $\varepsilon = 1$.							
	Waterbirds fMoW Camelyon $C10 \rightarrow STL$ $C10 \rightarrow C10p1$ $C10 \rightarrow C10C$ $C100 \rightarrow C100C$							
ID	92.31	45.44	93.91	98.90	98.90	98.90	89.65	
OOD	91.59	35.31	93.55	98.82	97.85	89.98	68.69	

Table 6. Linear scaling holds for GLUE tasks when training the full RoBERTa-base model

Task	ε	Acc	$r=\eta\times T$
	0.1	90.60	0.975
SST-2	0.2	90.83	1.95
	0.7	91.06	5.07
	0.1	82.54	3.9
QNLI	0.2	84.00	4.68
	1.3	86.25	26.52
	0.1	81.07	11.7
QQP	0.2	82.21	17.55
	1.2	84.69	64.35
	0.1	77.52(78.24)	11.7
MNLI(m/mm)	0.2	79.40(79.98)	17.55
	1.2	81.86(82.76)	64.35

disparities among subgroups. We also show that we can train models on CIFAR10 with DP and do zero-shot transfer to STL and CIFAR10p1. Finally, we evaluate the robustness of CIFAR-DP-trained models to the common corruptions of CIFAR10C/CIFAR100C, and note that DP training achieves some measure of intrinsic robustness to image corruptions.


5.4. Linear Scaling for language modeling

Prior work has generally focused on either CV or NLP because the methods used in DP fine-tuning differ greatly across data modalities (Li et al., 2022b; Mehta et al., 2023a); here we show that our method extends to NLP by validating on text classification and language modeling tasks with LoRA (Hu et al., 2021) and full fine-tuning. We fine-tune GPT-2 (Radford et al., 2019) with our method for three language modeling tasks that have been benchmarked in prior works (Li et al., 2022b; Shi et al., 2022; Gupta et al., 2022) on private fine-tuning: Persona-Chat (Zhang et al., 2018b), WikiText-2 (Merity et al., 2017) and Enron Emails (Klimt & Yang, 2004). We also fine-tune RoBERTa-base on four tasks in the GLUE benchmark: SST-2, QNLI, QQP and MNLI(m/mm) in Table 6. While prior works mainly focus on ε in {3,8}, in this work we are also interested in smaller ε s like 0.1. Appendix C.2 includes the details for the experimental set-up.

Linear scaling succeeds when random search fails. We consider the challenging setting from Malladi et al. (2024) of fine-tuning an OPT-13B model on just 1000 samples

from SQuADv2 with DP-SGD-LoRA. Random search runs sometimes do not improve much over zero shot performance, because the search space is so large and the viable set so small. In the initial phases of our method, the trials do not always succeed. Regardless, our method achieves $78\% \pm 3\%$ close to the oracle 82%, a RERR of 87.5%. Random search performs poorly for NLP tasks because HPO is generally more challenging (Li et al., 2022b). In the rest of the NLP datasets we consider, we compare our performance to prior work that doesn't consider the privacy cost of HPO.

Linear scaling holds for NLP tasks We analyze the performance gap between estimated total step size and optimal total step size by grid search to understand how well linear scaling performs on language modeling tasks. Fig. 4 plots the optimal perplexity and perplexity by estimated total step size at different values of ε on Enron emails. We can see that the linear scaling rule generalizes well for reported values of ε and the perplexity by the estimated total step size is close to the optimal perplexity. From Table 6 we can see that our method also works for the GLUE benchmark.



Step Size.

Figure 4. The linear scaling rule (accounting for the privacy cost of hyperparameter tuning) is competitive with grid search (nonprivate, doing N trials each with the given ε) on the Enron Emails dataset. Left: y-axis is Perplexity (lower is better).

The linear scaling rule outperforms prior results on differentially private language modeling tasks. We first run a qualitative evaluation on the previous benchmark SOTA (Li et al., 2022b) on PersonaChat trained with DP-SGD by following the linear scaling rule to increase the number of epochs. We can see in Table 7 that we can push the perplexity under 18 for $\varepsilon = 3$ and $\varepsilon = 8$; this performance is competitive with the non-private baseline. Furthermore, even when pushing for a stricter privacy guarantee $\varepsilon = 0.5$, we can still get perplexity of 21.25, that is better than the result of $\varepsilon = 8$ in (Li et al., 2022b). We also report the results of ablating these hyper-parameters and varying the

Perplexity.

Table 7. Linear scaling holds when fine-tuning all layers of GPT2 on PersonaChat and outperforms Li et al. (2022b)

$\varepsilon \left(\delta = \frac{1}{2 D_{\text{train}} } \right)$	0.7	3	∞
Li et al. (2022b)	-	24.59	18.52
Our Work	21.25	-	17.69

Table 8. Finetuning GPT-2 on WikiText-2 ($\delta = 10^{-6}$) and Enron ($\delta = \frac{1}{2|D_{\text{train}}|}$) with DP-SGD. Ppl is perplexity and TSS is Total Step Size. (* means estimated). Previously reported best perplexity of GPT-2 on WikiText-2 at $\varepsilon = 3$ is 28.84 in (Shi et al., 2022).

01 01 1-2 011	11 INI I		10 - 0	15 20.0	i ili (bili	i et ui., 2	2022).
	ε	0.1	0.2	0.5	1.4	2.2	3.0
WikiText-2	Ppl TSS	-		$28.37 \\ 0.02$			$27.69 \\ 0.12^*$
	ε	0.1	0.2	0.7	1.1	1.9	2.7
Enron							$10.14 \\ 13.98^{*}$

number of layers trained in Appendix C.3. We quantitatively validate the linear scaling rule on WikiText-2 and report the result in Table 8. For WikiText-2, a key observation is that when we compare our results to the best prior reported results in (Shi et al., 2022), for the same number of passes over the training data (20), we obtain lower perplexity for $\varepsilon = 0.2$ than they report for $\varepsilon = 3$. That is, by just increasing the effective step size from $\sim 8 \times 10^{-6}$ to $\sim 8 \times 10^{-3}$ we can strengthen the privacy guarantee without degrading performance.

5.5. Additional Ablations

We can apply our method to methods other than DP-SGD. Tang et al. (2024) recently proposed DP-ZO, a method for DP zeroth-order optimization, that privatizes the zeroth-order update to the model weights in the form of a scalar rather than the first-order gradient update. In Table 9 we find that our method can also optimize HPs for DP-ZO.

Although our method fits a 1-d polynomial with 2 points, we can in principle fit any degree-d polynomial with d + 1points. to approximate the relationship between r and ε . However, because using more points to fit the polynomial imposes more privacy cost for HPO, we use the same number of points and degree throughout all experiments. It is likely that for some datasets, it's important to tune the

Method	Mean Accuracy (Std)
Random Search	82.53 (1.01)
Our Private HPO	83.02 (0.86)
Grid Search	83.87 (0.50)

Table 9. Our method works beyond DP-SGD.

Method	Mean Accuracy (Std)
Linear (2)	86.69 (0.86)
Linear (3)	87.81 (0.86)
Quadratic (3)	86.64 (1.08)

Table 10. Using more points or a higher order approximation can improve performance.

Method	GPU Hours	Wall-clock time (hours)
Random	1	1
Grid	100	1
Ours	7	3

Table 11. Our method trades off runtime for performance with random search and grid search.

privacy budget allocated to the smaller trials, the number of points, etc. However, we are not interested in tuning the hyperparameters of our hyperparameter optimization method.

In Table 10 we evaluate the linear fit with 2 and 3 points for evaluation, and the quadratic fit with 3 points for evaluation, on ImageNet.

Throughout the paper we search for the two main HPs of interest η , T and fix other HPs such as batch size B and clipping threshold C. However, we can search for these as well. We can incorporate new HPs by updating the decomposition of r so that we optimize for the joint product of the HPs being optimized. We change it from $r = \eta \times T$ to $r = \eta \times T \times B \times C$. We evaluate on CIFAR100. The performance of our method when optimizing η , T, B, C is 87.9 ± 1.9 , which is worse than the 89.10 where we optimized η , T and fixed B, C.

One limitation of our method is the runtime, shown in Table 11.. We have worse runtime than random search and worse parallelization than grid search, which is embarrassingly parallel while our method requires serial runs.

Here the base time for a single HP trial is just 1 hour; this can change based on the task, but these proportions should remain similar. Random search just does 1 run so it has both the lowest GPU hours and wall-clock time. The oracle does a number of runs equal to the granularity of the search space, which here we approximate as 100. In the setting where 100 GPUs are available for the oracle, which may be realistic for large companies but is not realistic for our academic compute setting, these can all be done in parallel, so it uses 100 GPU hours but just 1 hour in wall-clock time. Our method typically does 7 runs: 3 for ε_1 , 3 for ε_2 , and 1 for ε_f , so the total number of GPU hours is 7. The serial dependency of our method requires that ε_f runs after ε_1 and ε_2 , but the 3 runs for $\varepsilon_1, \varepsilon_2$ can be parallelized so the wall-clock time is just 3 hours.

6. Related Work and Discussion

Related Work. We have performed detailed quantitative and qualitative comparisons to prior private HPO methods (Papernot & Steinke, 2021; Koskela & Kulkarni, 2023; Wang et al., 2023). These build on earlier work by Liu & Talwar (2018) that can do HPO by increasing the privacy cost roughly threefold. We improve over these works by significantly reducing the privacy budget required by HPO and adopting a robust prior on our hyperparameter search. Many non-private HPO methods have been used by prior DP papers that do not report the privacy cost of HPO, and a valuable future task would be to consider privatizing these. Multiple prior works (De et al., 2022; Cattan et al., 2022; Bu et al., 2022a;b; Mehta et al., 2023a;b; Berrada et al., 2023; Li et al., 2022b;a; Hu et al., 2021) consider the task of maximizing the privacy utility tradeoff of finetuning pretrained models. Although the main focus of our paper is private HPO, we also critically evaluate the efficacy of a range of techniques that have been proposed by these works such as data augmentation, fine-tuning the embedding layer, and weight averaging. A detailed discussion of these techniques is deferred to Appendix B.2 and Appendix C. Golatkar et al. (2022); Nasr et al. (2023); Amid et al. (2022) treat < 10% of the private training dataset and public and use it to improve DP-SGD. Although we do not use any private data during pretraining, future work can tackle applying our method to this alternate threat model. Sander et al. (2022) suggest doing HPO with smaller batch sizes and then scaling up the HPs to the full batch update. This idea is similar in spirit to the adaptive scaling that we propose, because the HP trials are cheaper from a runtime perspective than the final run. However, our approach is not only compute-efficient but also accounts for the privacy cost of HPO. Kuo et al. (2023) find that noisy HPO in the federated setting suffers, and suggest doing HPO on public proxy data (whose existence we don't assume) and transferring it to the private dataset.

Wang et al. (2023) propose a method for private adaptive HPO that provides an RDP guarantee for Bayesian HPO. They compare their method to random search under a total privacy budget of $\varepsilon = 15$, where at each iteration they sample a new set of HPs from their prior, and update their prior, and at each iteration random search samples a new set of HPs uniformly from the search space; each run has a base privacy cost, and it takes many runs for the distribution to converge. Their method can be seen as a version of ours that lacks the linear scaling prior and does not use cheap trials to find the parameters for the prior. As a result, they use much more budget in order to find a good distribution for the HPs. This more flexible approach can be superior to ours in settings where the HPs are not linear.

Discussion. DP researchers commonly confront the compute-intensive, privacy-expensive task of doing grid search with hundreds of trials to optimize the privacy-utility tradeoff of DP methods. Our work provides an alternative HPO method that reduces the compute and privacy costs of grid search by an order of magnitude without compromising accuracy across 20 tasks. Researchers using our method can accelerate the pace of research by reducing the compute needed to produce good results, and address the open question of accounting for the privacy cost of hyperparameter tuning, whether they are doing transfer learning in the presence of domain shifts, training from scratch, or applying PEFT methods to LLMs.

7. Impact Statement

This paper presents work whose goal is to improve the quality of models trained with differential privacy. Privacy is at the heart of many ongoing debates about AI. We submit that any work that makes it easier for organizations to train and release models with DP guarantees will positively benefit society. Additionally, this paper presents work whose goal is to advance the field of Machine Learning. There are many potential societal consequences of our work, none which we feel must be specifically highlighted here.

References

- Abadi, M., Chu, A., Goodfellow, I., McMahan, H. B., Mironov, I., Talwar, K., and Zhang, L. Deep learning with differential privacy. In *Proceedings of the 2016* ACM SIGSAC Conference on Computer and Communications Security. ACM, oct 2016. doi: 10.1145/2976749. 2978318.
- Amid, E., Ganesh, A., Mathews, R., Ramaswamy, S., Song, S., Steinke, T., Steinke, T., Suriyakumar, V. M., Thakkar, O., and Thakurta, A. Public data-assisted mirror descent for private model training. In *Proceedings of the 39th International Conference on Machine Learning*, pp. 517– 535. PMLR, 2022.
- Bao, H., Dong, L., Piao, S., and Wei, F. Beit: Bert pretraining of image transformers, 2021. URL https:// arxiv.org/abs/2106.08254.
- Basu, P., Roy, T. S., Naidu, R., Muftuoglu, Z., Singh, S., and Mireshghallah, F. Benchmarking differential privacy and federated learning for bert models, 2022.
- Berrada, L., De, S., Shen, J. H., Hayes, J., Stanforth, R., Stutz, D., Kohli, P., Smith, S. L., and Balle, B. Unlocking accuracy and fairness in differentially private image classification, 2023.

- Bu, Z., Mao, J., and Xu, S. Scalable and efficient training of large convolutional neural networks with differential privacy. *arXiv preprint arXiv:2205.10683*, 2022a.
- Bu, Z., Wang, Y.-X., Zha, S., and Karypis, G. Differentially private bias-term only fine-tuning of foundation models, 2022b.
- Bándi, P., Geessink, O., Manson, Q., Van Dijk, M., Balkenhol, M., Hermsen, M., Ehteshami Bejnordi, B., Lee, B., Paeng, K., Zhong, A., Li, Q., Zanjani, F. G., Zinger, S., Fukuta, K., Komura, D., Ovtcharov, V., Cheng, S., Zeng, S., Thagaard, J., Dahl, A. B., Lin, H., Chen, H., Jacobsson, L., Hedlund, M., Çetin, M., Halıcı, E., Jackson, H., Chen, R., Both, F., Franke, J., Küsters-Vandevelde, H., Vreuls, W., Bult, P., van Ginneken, B., van der Laak, J., and Litjens, G. From detection of individual metastases to classification of lymph node status at the patient level: The camelyon17 challenge. *IEEE Transactions on Medical Imaging*, 38(2):550–560, 2019. doi: 10.1109/TMI.2018.2867350.
- Cattan, Y., Choquette-Choo, C. A., Papernot, N., and Thakurta, A. Fine-tuning with differential privacy necessitates an additional hyperparameter search, 2022. URL https://arxiv.org/abs/2210.02156.
- Christie, G., Fendley, N., Wilson, J., and Mukherjee, R. Functional map of the world, 2017. URL https:// arxiv.org/abs/1711.07846.
- Coates, A., Ng, A., and Lee, H. An analysis of singlelayer networks in unsupervised feature learning. In *Proceedings of the fourteenth international conference on artificial intelligence and statistics*, pp. 215–223. JMLR Workshop and Conference Proceedings, 2011.
- Cohen, G., Afshar, S., Tapson, J., and van Schaik, A. Emnist: an extension of mnist to handwritten letters, 2017. URL https://arxiv.org/abs/1702.05373.
- Croce, F., Andriushchenko, M., Sehwag, V., Debenedetti, E., Flammarion, N., Chiang, M., Mittal, P., and Hein, M. Robustbench: a standardized adversarial robustness benchmark, 2021.
- Cutkosky, A. and Mehta, H. Momentum improves normalized SGD. In III, H. D. and Singh, A. (eds.), Proceedings of the 37th International Conference on Machine Learning, volume 119 of Proceedings of Machine Learning Research, pp. 2260–2268. PMLR, 13–18 Jul 2020. URL https://proceedings.mlr.press/ v119/cutkosky20b.html.
- De, S., Berrada, L., Hayes, J., Smith, S. L., and Balle, B. Unlocking high-accuracy differentially private image classification through scale, 2022. URL https: //arxiv.org/abs/2204.13650.

- Deng, J., Dong, W., Socher, R., Li, L.-J., Li, K., and Fei-Fei, L. Imagenet: A large-scale hierarchical image database. In 2009 IEEE Conference on Computer Vision and Pattern Recognition, pp. 248–255, 2009. doi: 10.1109/CVPR.2009.5206848.
- Diffenderfer, J., Bartoldson, B. R., Chaganti, S., Zhang, J., and Kailkhura, B. A winning hand: Compressing deep networks can improve out-of-distribution robustness, 2021. URL https://arxiv.org/abs/ 2106.09129.
- Dong, J., Roth, A., and Su, W. J. Gaussian differential privacy, 2019. URL https://arxiv.org/abs/1905.02383.
- Dong, J., Roth, A., Su, W. J., et al. Gaussian differential privacy. *Journal of the Royal Statistical Society Series B*, 84(1):3–37, 2022.
- Dosovitskiy, A., Beyer, L., Kolesnikov, A., Weissenborn, D., Zhai, X., Unterthiner, T., Dehghani, M., Minderer, M., Heigold, G., Gelly, S., Uszkoreit, J., and Houlsby, N. An image is worth 16x16 words: Transformers for image recognition at scale, 2020. URL https://arxiv.org/abs/2010.11929.
- Dwork, C., McSherry, F., Nissim, K., and Smith, A. Calibrating noise to sensitivity in private data analysis. In *Proceedings of the Third Conference on Theory of Cryptography*, TCC'06, pp. 265–284, Berlin, Heidelberg, 2006. Springer-Verlag. ISBN 3540327312.
- Dwork, C., Kohli, N., and Mulligan, D. Differential privacy in practice: Expose your epsilons! *Journal of Privacy* and Confidentiality, 9, 10 2019. doi: 10.29012/jpc.689.
- Erlingsson, U., Feldman, V., Mironov, I., Raghunathan, A., Talwar, K., and Thakurta, A. Amplification by shuffling: From local to central differential privacy via anonymity, 2018. URL https://arxiv.org/abs/ 1811.12469.
- Fang, H., Li, X., Fan, C., and Li, P. Improved convergence of differential private SGD with gradient clipping. In *The Eleventh International Conference on Learning Representations*, 2023a. URL https://openreview.net/ forum?id=FRLswckPXQ5.
- Fang, Y., Sun, Q., Wang, X., Huang, T., Wang, X., and Cao, Y. Eva-02: A visual representation for neon genesis, 2023b.
- Geirhos, R., Rubisch, P., Michaelis, C., Bethge, M., Wichmann, F. A., and Brendel, W. Imagenet-trained cnns are biased towards texture; increasing shape bias improves accuracy and robustness, 2018. URL https: //arxiv.org/abs/1811.12231.

- Ghalebikesabi, S., Berrada, L., Gowal, S., Ktena, I., Stanforth, R., Hayes, J., De, S., Smith, S. L., Wiles, O., and Balle, B. Differentially private diffusion models generate useful synthetic images, 2023.
- Golatkar, A., Achille, A., Wang, Y.-X., Roth, A., Kearns, M., and Soatto, S. Mixed differential privacy in computer vision, 2022.
- Gopi, S., Lee, Y. T., and Wutschitz, L. Numerical composition of differential privacy, 2021. URL https: //arxiv.org/abs/2106.02848.
- Goyal, P., Dollár, P., Girshick, R., Noordhuis, P., Wesolowski, L., Kyrola, A., Tulloch, A., Jia, Y., and He, K. Accurate, large minibatch sgd: Training imagenet in 1 hour, 2017. URL https://arxiv.org/abs/ 1706.02677.
- Gupta, S., Huang, Y., Zhong, Z., Gao, T., Li, K., and Chen, D. Recovering private text in federated learning of language models. In Advances in Neural Information Processing Systems (NeurIPS), 2022.
- Hendrycks, D. and Dietterich, T. Benchmarking neural network robustness to common corruptions and perturbations, 2019. URL https://arxiv.org/abs/ 1903.12261.
- Hoffer, E., Ben-Nun, T., Hubara, I., Giladi, N., Hoefler, T., and Soudry, D. Augment your batch: better training with larger batches, 2019. URL https://arxiv.org/ abs/1901.09335.
- Hu, E. J., Shen, Y., Wallis, P., Allen-Zhu, Z., Li, Y., Wang, S., Wang, L., and Chen, W. Lora: Low-rank adaptation of large language models, 2021.
- Hulkund, N., Suriyakumar, V. M., Killian, T. W., and Ghassemi, M. Limits of algorithmic stability for distributional generalization, 2023. URL https://openreview. net/forum?id=PoU_NqCStE5.
- Izmailov, P., Podoprikhin, D., Garipov, T., Vetrov, D., and Wilson, A. G. Averaging weights leads to wider optima and better generalization, 2018. URL https: //arxiv.org/abs/1803.05407.
- Kingma, D. P. and Ba, J. Adam: A method for stochastic optimization, 2014. URL https://arxiv.org/abs/ 1412.6980.
- Klimt, B. and Yang, Y. The enron corpus: A new dataset for email classification research. In *European conference* on machine learning, pp. 217–226. Springer, 2004.
- Koh, P. W., Sagawa, S., Marklund, H., Xie, S. M., Zhang, M., Balsubramani, A., Hu, W., Yasunaga, M., Phillips,

R. L., Gao, I., Lee, T., David, E., Stavness, I., Guo, W., Earnshaw, B. A., Haque, I. S., Beery, S., Leskovec, J., Kundaje, A., Pierson, E., Levine, S., Finn, C., and Liang, P. Wilds: A benchmark of in-the-wild distribution shifts, 2020. URL https://arxiv.org/abs/ 2012.07421.

- Koskela, A. and Kulkarni, T. Practical differentially private hyperparameter tuning with subsampling, 2023.
- Krizhevsky, A. et al. Learning multiple layers of features from tiny images. Technical report, Citeseer, 2009.
- Kulynych, B., Yang, Y.-Y., Yu, Y., Błasiok, J., and Nakkiran, P. What you see is what you get: Principled deep learning via distributional generalization, 2022.
- Kumar, A., Raghunathan, A., Jones, R., Ma, T., and Liang,
 P. Fine-tuning can distort pretrained features and underperform out-of-distribution, 2022a. URL https: //arxiv.org/abs/2202.10054.
- Kumar, A., Raghunathan, A., Jones, R., Ma, T., and Liang,
 P. Fine-tuning can distort pretrained features and underperform out-of-distribution, 2022b. URL https: //arxiv.org/abs/2202.10054.
- Kumar, A., Shen, R., Bubeck, S., and Gunasekar, S. How to fine-tune vision models with sgd, 2022c. URL https: //arxiv.org/abs/2211.09359.
- Kuo, K., Thaker, P., Khodak, M., Nguyen, J., Jiang, D., Talwalkar, A., and Smith, V. On noisy evaluation in federated hyperparameter tuning, 2023.
- Li, H., Chaudhari, P., Yang, H., Lam, M., Ravichandran, A., Bhotika, R., and Soatto, S. Rethinking the hyperparameters for fine-tuning, 2020. URL https: //arxiv.org/abs/2002.11770.
- Li, T., Zaheer, M., Liu, K. Z., Reddi, S. J., McMahan, H. B., and Smith, V. Differentially private adaptive optimization with delayed preconditioners, 2023.
- Li, X., Liu, D., Hashimoto, T., Inan, H. A., Kulkarni, J., Lee, Y., and Thakurta, A. G. When does differentially private learning not suffer in high dimensions? In *Advances in Neural Information Processing Systems*, pp. 28616– 28630, 2022a.
- Li, X., Tramèr, F., Liang, P., and Hashimoto, T. Large language models can be strong differentially private learners. In *International Conference on Learning Representations*, 2022b.
- Liu, J. and Talwar, K. Private selection from private candidates, 2018.

- Liu, Z., Mao, H., Wu, C.-Y., Feichtenhofer, C., Darrell, T., and Xie, S. A convnet for the 2020s, 2022. URL https://arxiv.org/abs/2201.03545.
- Malladi, S., Lyu, K., Panigrahi, A., and Arora, S. On the SDEs and scaling rules for adaptive gradient algorithms. In Oh, A. H., Agarwal, A., Belgrave, D., and Cho, K. (eds.), Advances in Neural Information Processing Systems, 2022. URL https://openreview.net/ forum?id=F2mhzjHkQP.
- Malladi, S., Gao, T., Nichani, E., Damian, A., Lee, J. D., Chen, D., and Arora, S. Fine-tuning language models with just forward passes, 2024.
- McMahan, H. B., Ramage, D., Talwar, K., and Zhang, L. Learning differentially private recurrent language models, 2017. URL https://arxiv.org/abs/1710. 06963.
- Mehta, H., Krichene, W., Thakurta, A. G., Kurakin, A., and Cutkosky, A. Differentially private image classification from features. *Transactions on Machine Learning Research*, 2023a. ISSN 2835-8856. URL https:// openreview.net/forum?id=Cj6pLclmwT. Expert Certification.
- Mehta, H., Thakurta, A. G., Kurakin, A., and Cutkosky, A. Towards large scale transfer learning for differentially private image classification. *Transactions on Machine Learning Research*, 2023b. ISSN 2835-8856. URL https:// openreview.net/forum?id=Uu8WwCFpQv. Expert Certification.
- Mehta, R., Albiero, V., Chen, L., Evtimov, I., Glaser, T., Li, Z., and Hassner, T. You only need a good embeddings extractor to fix spurious correlations, 2022. URL https: //arxiv.org/abs/2212.06254.
- Merity, S., Xiong, C., Bradbury, J., and Socher, R. Pointer sentinel mixture models. In *International Conference* on *Learning Representations*, 2017. URL https:// openreview.net/forum?id=Byj72udxe.
- Mohapatra, S., Sasy, S., He, X., Kamath, G., and Thakkar, O. The role of adaptive optimizers for honest private hyperparameter selection, 2021.
- Nasr, M., Mahloujifar, S., Tang, X., Mittal, P., and Houmansadr, A. Effectively using public data in privacy preserving machine learning. In *Proceedings of the* 40th International Conference on Machine Learning, pp. 25718–25732. PMLR, 2023.
- Panda, A., Mahloujifar, S., Bhagoji, A. N., Chakraborty, S., and Mittal, P. Sparsefed: Mitigating model poisoning attacks in federated learning with sparsification, 2021. URL https://arxiv.org/abs/2112.06274.

- Papernot, N. and Steinke, T. Hyperparameter tuning with renyi differential privacy, 2021. URL https: //arxiv.org/abs/2110.03620.
- Peng, Z., Dong, L., Bao, H., Ye, Q., and Wei, F. Beit v2: Masked image modeling with vector-quantized visual tokenizers, 2022. URL https://arxiv.org/abs/ 2208.06366.
- Polyak, B. and Juditsky, A. B. Acceleration of stochastic approximation by averaging. *Siam Journal on Control* and Optimization, 30:838–855, 1992.
- Qian, N. On the momentum term in gradient descent learning algorithms. *Neural networks*, 12(1):145–151, 1999.
- Qiao, S., Wang, H., Liu, C., Shen, W., and Yuille, A. Micro-batch training with batch-channel normalization and weight standardization, 2019. URL https:// arxiv.org/abs/1903.10520.
- Radford, A., Wu, J., Child, R., Luan, D., Amodei, D., and Sutskever, I. Language models are unsupervised multitask learners. 2019.
- Rahimian, H. and Mehrotra, S. Frameworks and results in distributionally robust optimization. *Open Journal of Mathematical Optimization*, 3:1–85, jul 2022. doi: 10. 5802/ojmo.15. URL https://doi.org/10.5802% 2Fojmo.15.
- Rajpurkar, P., Zhang, J., Lopyrev, K., and Liang, P. SQuAD: 100,000+ questions for machine comprehension of text. In *Proceedings of the 2016 Conference on Empirical Methods in Natural Language Processing*, pp. 2383–2392, 2016.
- Ryu, E. K. and Boyd, S. P. A primer on monotone operator methods. 2015.
- Sagawa, S., Koh, P. W., Hashimoto, T. B., and Liang, P. Distributionally robust neural networks for group shifts: On the importance of regularization for worst-case generalization, 2019. URL https://arxiv.org/abs/ 1911.08731.
- Sander, T., Stock, P., and Sablayrolles, A. Tan without a burn: Scaling laws of dp-sgd, 2022. URL https: //arxiv.org/abs/2210.03403.
- Shejwalkar, V., Ganesh, A., Mathews, R., Thakkar, O., and Thakurta, A. Recycling scraps: Improving private learning by leveraging intermediate checkpoints, 2022. URL https://arxiv.org/abs/2210.01864.
- Shi, W., Chen, S., Zhang, C., Jia, R., and Yu, Z. Just finetune twice: Selective differential privacy for large language models. arXiv preprint arXiv:2204.07667, 2022.

- Shorten, C. and Khoshgoftaar, T. M. A survey on image data augmentation for deep learning. *Journal of Big Data*, 6(1):60, Jul 2019. ISSN 2196-1115. doi: 10.1186/s40537-019-0197-0. URL https://doi.org/10.1186/s40537-019-0197-0.
- Song, S., Chaudhuri, K., and Sarwate, A. D. Stochastic gradient descent with differentially private updates. In 2013 IEEE Global Conference on Signal and Information Processing, pp. 245–248, 2013. doi: 10.1109/GlobalSIP. 2013.6736861.
- Sun, Z., Suresh, A. T., and Menon, A. K. The importance of feature preprocessing for differentially private linear optimization. In *International Conference on Learning Representations*, 2024.
- Sutskever, I., Martens, J., Dahl, G., and Hinton, G. On the importance of initialization and momentum in deep learning. In Dasgupta, S. and McAllester, D. (eds.), *Proceedings of the 30th International Conference on Machine Learning*, volume 28 of *Proceedings of Machine Learning Research*, pp. 1139–1147, Atlanta, Georgia, USA, 17– 19 Jun 2013. PMLR. URL https://proceedings. mlr.press/v28/sutskever13.html.
- Tang, X., Panda, A., Sehwag, V., and Mittal, P. Differentially private image classification by learning priors from random processes. In Advances in Neural Information Processing Systems, 2023.
- Tang, X., Panda, A., Nasr, M., Mahloujifar, S., and Mittal, P. Private fine-tuning of large language models with zerothorder optimization, 2024.
- Team, A. Learning with privacy at scale, 2017. URL https://docs-assets.developer. apple.com/ml-research/papers/ learning-with-privacy-at-scale.pdf.
- Touvron, H., Cord, M., Douze, M., Massa, F., Sablayrolles, A., and Jegou, H. Training data-efficient image transformers; distillation through attention. In Meila, M. and Zhang, T. (eds.), Proceedings of the 38th International Conference on Machine Learning, volume 139 of Proceedings of Machine Learning Research, pp. 10347–10357. PMLR, 18–24 Jul 2021. URL https://proceedings.mlr. press/v139/touvron21a.html.
- Tramèr, F., Kamath, G., and Carlini, N. Considerations for differentially private learning with large-scale public pretraining, 2022.
- Wang, A., Singh, A., Michael, J., Hill, F., Levy, O., and Bowman, S. R. GLUE: A multi-task benchmark and analysis platform for natural language understanding. In *International Conference on Learning Representations*,

2019a. URL https://openreview.net/forum? id=rJ4km2R5t7.

- Wang, H., Gao, S., Zhang, H., Su, W. J., and Shen, M. DPhyPO: An adaptive private framework for hyperparameter optimization. In *Thirty-seventh Conference on Neural Information Processing Systems*, 2023. URL https: //openreview.net/forum?id=3Py8A1j5N3.
- Wang, Y.-X., Balle, B., and Kasiviswanathan, S. P. Subsampled renyi differential privacy and analytical moments accountant. In Chaudhuri, K. and Sugiyama, M. (eds.), Proceedings of the Twenty-Second International Conference on Artificial Intelligence and Statistics, volume 89 of Proceedings of Machine Learning Research, pp. 1226–1235. PMLR, 16–18 Apr 2019b. URL https://proceedings.mlr.press/v89/ wang19b.html.
- Wightman, R. Pytorch image models. https://github. com/rwightman/pytorch-image-models, 2019.
- Wolf, T., Debut, L., Sanh, V., Chaumond, J., Delangue, C., Moi, A., Cistac, P., Rault, T., Louf, R., Funtowicz, M., Davison, J., Shleifer, S., von Platen, P., Ma, C., Jernite, Y., Plu, J., Xu, C., Scao, T. L., Gugger, S., Drame, M., Lhoest, Q., and Rush, A. M. Huggingface's transformers: State-of-the-art natural language processing, 2019. URL https://arxiv.org/abs/1910.03771.
- Xiao, H., Rasul, K., and Vollgraf, R. Fashion-mnist: a novel image dataset for benchmarking machine learning algorithms, 2017. URL https://arxiv.org/abs/1708.07747.
- Yousefpour, A., Shilov, I., Sablayrolles, A., Testuggine, D., Prasad, K., Malek, M., Nguyen, J., Ghosh, S., Bharadwaj, A., Zhao, J., Cormode, G., and Mironov, I. Opacus: Userfriendly differential privacy library in pytorch, 2021. URL https://arxiv.org/abs/2109.12298.
- Yu, D., Zhang, H., Chen, W., Yin, J., and Liu, T.-Y. Large scale private learning via low-rank reparametrization, 2021.
- Zhang, S., Dinan, E., Urbanek, J., Szlam, A., Kiela, D., and Weston, J. Personalizing dialogue agents: I have a dog, do you have pets too?, 2018a.
- Zhang, S., Dinan, E., Urbanek, J., Szlam, A., Kiela, D., and Weston, J. Personalizing dialogue agents: I have a dog, do you have pets too?, 2018b. URL https: //arxiv.org/abs/1801.07243.
- Zhu, Y. and Wang, Y.-X. Poission subsampled rényi differential privacy. In *Proceedings of the 36th International Conference on Machine Learning*, pp. 7634–7642. PMLR, 2019.

A. Further Results for Computer Vision Tasks

Our code is available at the following URL: https://anonymous.4open.science/r/dp-custom-32B9/README.md

A.1. Experimental Set-up

Hyperparameter Search Space. We use a logarithmic grid for the learning rate $\eta \in [10^{-7}, 10^{-4}]$. We use the same grid for the CIFAR training from scratch experiments, and the NLP experiments. We scale the learning rate by the batch size (the original linear scaling rule). The number of epochs depends on the maximum number of iterations that we can do in the provided time.

ImageNet details. The architecture is a modernized ViT (Fang et al., 2023b) pretrained on IN-21k Deng et al. (2009) with CLIP. We use a resource-efficient finetuning approach where we create a linear layer aggregating the intermediate representations from each Transformer block, following Tang et al. (2023). We apply the method from Sun et al. (2024) to preprocess the features, allocating a budget of $\varepsilon = 0.05$ for the private mean estimation. For the HPO, we do 3 runs at $\varepsilon = 0.1$, followed by 3 runs at $\varepsilon = 0.2$ and a final run at $\varepsilon = 0.88$, which produces a cumulative privacy cost including HPO of $\varepsilon = 1.0$. Here we express the privacy values in terms of ε for brevity, but the actual expressions are in terms of μ , the parameter for f-DP. Because of the nature of composition, the hyperparameter search only costs us the difference in performance between $\varepsilon = 0.88$ and $\varepsilon = 1.0$, which is minimal. We search across values of T ranging from 1 (a single epoch) to 20 (the most we can do in the maximum amount of time a job will run on our cluster). (Berrada et al., 2023) report that fine-tuning the full architecture produces better results than linear probing. However, we lack the computational resources to do full fine-tuning of large transformers, but we can do linear probing of the extracted features in under an hour on a single A100.

CIFAR training from scratch. We use the model from Tang et al. (2023), a WideResNet-16-4, and train only the last layer on the extracted features from previous layers. The model is pretrained on synthetic data that does not resemble real-world data. We choose this model because it is the SOTA model for CIFAR training from scratch, and we want to validate that our private HPO can produce competitive results in a setting where the zero-shot performance is poor (indeed, the zero-shot performance of this model is just random chance, because it has never seen any real images before) but the ceiling for performance is quite high.

Comparison to DPAdamWOSM details. We implement DPAdamWOSM (Mohapatra et al., 2021) to the best of our ability in wosm_impl.py since there is no code available, and tune the necessary hyperparameter T (# of epochs) between 1 and 200 and report the performance for the best value of T without accounting for the privacy cost of this tuning. The rest of the hyperparameter choices and model architecture mirror our own. At a high level, our linear scaling rule attempts to do a data-dependent learning rate selection, while DPAdamWOSM does a data-independent learning rate selection. It is natural that for hard tasks (ImageNet) the data-independent choice may not work well. We note that while DPAdamWOSM does not require tuning the learning rate, we still need to tune the number of epochs. Therefore, even if further tuning for DPAdamWOSM could match the utility of the linear scaling rule, it would not match the privacy guarantee. Ultimately we think these works are compatible, because we can use our HPO to tune the number of epochs in DPAdamWOSM.

Comparison to Koskela & Kulkarni (2023) details. . We implement the ability to train on a subset of ImageNet in our codebase by passing the flags start_idx, end_idx. As an initial test, we tried doing HPO on half the dataset by passing start_idx=0, end_idx=625. Our code will produce a random permutation of the chunks of ImageNet (1251 total) and then load the first half. We compare $\eta = 0.01, \eta = 1.0$ on this half-dataset. On the full dataset, these produce very different performance; $\eta = 0.01$ achieves 81% at $\varepsilon = 1.0$, while $\eta = 1.0$ achieves 87%. However, on the half dataset, the first learning rate achieves 43.2% performance, while the second achieves 41.4%. Inspecting the loss curves, we find that both learning rates overfit the training dataset and do not generalize to the validation set, but the second learning rate overfits more. We then try training two models on disjoint sets of the dataset. This may be an interesting direction for future work. We tried a number of other strategies to try and scale the idea of Koskela & Kulkarni (2023) to ImageNet scale, such as weight decay, smaller learning rate, single-epoch training, etc. but were unable to produce a recipe where performance on the half-dataset was consistently positively correlated with performance on the full dataset. We suspect that there is a factor of the number of classes that is needed to properly calibrate the subsampling.

ε	(Mehta et al., 2023b)	(Mehta et al., 2023a)	Ours	$r=\eta\times T$
0.25	75.6	-	79.0	250
0.50	79.4	86.1	81.6	750
1.00	81.1	86.8	83.2	1100
2.00	81.5	87.4	84.2	2000
10.0	81.7	-	85.4	2000
∞	86.9	88.9	85.7	2000

Table 12. Linear Scaling on ImageNet is competitive with (Mehta et al., 2023b) and (Mehta et al., 2023a)

Models. We evaluate five models: two masked-image modeling transformers, beit (Bao et al., 2021) and beitv2 (Peng et al., 2022), their backbone architecture ViT (Dosovitskiy et al., 2020) at both the base and large scales, and the pure convolutional architecture convnext (Liu et al., 2022). All models are pretrained on ImageNet-21k (Deng et al., 2009). These models span a range of input resolutions: beitv2 (224x224), convnext, vit-base, vit-large (384x384), and beit (512x512) and we upsample images to the necessary input size. For text generation we use GPT-2 (Radford et al., 2019) at the smallest scale, and RoBERTa-base.

Availability. Our results tune open source models from the PyTorch timm package (Wightman, 2019) using existing privacy accounting from (Gopi et al., 2021) and per-sample clipping code in (Yousefpour et al., 2021), and can be reproduced in minutes.

B. Further ImageNet Results.

We perform additional experiments on ImageNet with the same architecture as prior work to better understand the tradeoffs of our method. We use a ViT-g that was pretrained on laion-2b, to compare to the ViT-g models in prior work that were pretrained on JFT-4b. It is trivial that linear scaling outperforms a naive grid search, but we also compare the effectiveness of linear scaling against the hyperparameter selection strategies used in prior work (Mehta et al., 2023a). We find that use of our new rule can unlock significant improvements for a range of ε when we hold both approaches accountable for the privacy cost of hyperparameter tuning. We apply linear scaling to the ViT model used in (Mehta et al., 2023a) on CIFAR100. Although (Mehta et al., 2023a) do not directly state the hyperparameters for their best results, they specify that they use 200 hyperparameter trials with Bayesian optimization. While they obtain RDP guarantees, these guarantees do not include the privacy cost of non-privately tuning hyperparameters. We apply the linear scaling rule to extrapolate a value of r from $\varepsilon = 0.1$ to $\varepsilon = 1$, obtaining $r = 20 = \eta(0.2) \times T(100)$. We recover performance of 82.7% for $\varepsilon = 1$, a 2% improvement over the best result for DP-Adam in (Mehta et al., 2023a) while accounting for the privacy cost of hyperparameter tuning. They obtain their best result for DP-Adam at T = 10, but we cannot compute the corresponding value of r is $\approx 1000 \times$ smaller than ours. This is farther from the optimal non-private training, as evidenced by the performance gap.

Linear Scaling scales to ImageNet In Table 12 we do a granular comparison between our method and (Mehta et al., 2023b;a). We observe that our method is competitive with (Mehta et al., 2023a) even when accounting for the privacy cost of hyperparameter search, and that the linear scaling rule holds up at the scale of ImageNet for very large values of $r = \eta \times T$. The non-private accuracy of their closed-source model is 3.2% higher than our open-source model, and so the private accuracy at $\varepsilon = 2$ is also 3.2% higher.

However, ultimately our method and the method of Mehta et al. (2023a) are complementary, because their method introduces new hyperparameters that we intuit our linear scaling rule can optimize. We attempted to validate this intuition empirically but were unable to reproduce the results of Mehta et al. (2023a) because they and Mehta et al. (2023b) pretrain on the closedsource JFT dataset with billions of images. We note that all numbers we report for models pretrained on ImageNet-21k using first-order methods surpass those in (Mehta et al., 2023a), but for sufficiently small values of ε on harder datasets the second-order methods they propose provide better performance. We note that the method in Mehta et al. (2023a) only works for vision tasks, whereas our approach works for both vision and language tasks.

ε_1	ε_2	ε_f	Acc	Std
-	-	1.0	99.00	0.01
0.01	0.05	0.99	98.88	0.01
0.05	0.1	0.96	98.85	0.03
0.05	0.2	0.9	98.81	0.01
0.1	0.2	0.88	98.81	0.01
0.2	0.3	0.7	98.79	0.03

Table 13. The marginal cost of our HPO method is low. The first row represents the oracle. The dataset is CIFAR10.

The marginal cost of linear scaling is low. Table 13 shows that the marginal cost of our HPO method is low. In the case of CIFAR10, this is because the oracle at $\varepsilon = 0.1$ achieves > 98% accuracy.

Linear Scaling produces robust results. In Fig. 3 we report that following Algorithm 2 produces new state-of-the-art results for all values of ε , shown in Table 7. In Appendix A.1 we provide detailed computations of the linear interpolation for multiple datasets and in Appendix B.4 we provide full results across the entire hyperparameter search space.




Figure 5. Heatmaps for beit on CIFAR100. ε increases from $0.05 \rightarrow 1.0$ left to right on the grid-axis, iterations T increases from $5 \rightarrow 100$ left to right on the individual plot axis, and the learning rate η increases from $0.05 \downarrow 1$ top to bottom on the individual plot axis. As ε increases, left to right, the optimal value of $\eta \times T$ increases in accordance with the new linear scaling rule. Prior work has generally operated in the top-left regime, that is often suboptimal.

Decomposing r into η , T One of the advantages of our search method is that we combine the parameters that we need to search into one meta-parameter, the radius r, which allows us to perform linear interpolation and also allows us to improve the runtime of the intermediate HP trials. We uniformly sample r from the search space defined by $r_{min} = \eta_{min} \times T_{min}$, $(r_{max} = \eta_{max} \times T_{max})$. We evaluate 3 methods for decomposing r. 1) We decompose r by sampling η , T from their search spaces until their product is close to the target r. 2) We sample T uniformly, then get $\eta = r/T$. 3) We sample η , T uniformly from their search spaces. We don't observe any significant difference between these methods. Note that the product of uniform distributions is not uniform. The robustness of the rule that "combinations of η , T that evaluate to the same product perform similarly" is crucial to the success of our method, because it enables us to fit a line rather than a more complex function that might require more evaluations. In Figure 6 and Figure 5 our results validate that this rule is robust: we can move from one set of hyperparameters to another similarly performing set of hyperparameters by increasing the number of iterations T by a constant factor and decreasing the learning rate η by the same factor (or vice versa). We find that any inaccuracy incurred by estimating the best value of r, but does reduce the privacy cost of hyperparameter tuning immensely.

Method to Reduce ε	$\varepsilon = 0.7$	Degradation from $\varepsilon = 1.0$
Subsampling Increasing Noise	41.34% 84.07%	45.66% 2.93%
mercasing Noise	04.0770	2.9370

Table 14. Comparing methods to reduce privacy cost (ε) on ImageNet. Increasing noise is more effective than subsampling for reducing ε with minimal performance degradation.

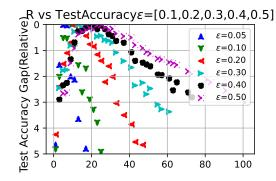


Figure 6. A scatter plot of $r = \eta \times T$ the total step size vs the relative gap in test accuracy on CIFAR100 Beitv2; this gap is measured as the difference between the test accuracy at the plotted value of r and the optimal value of r. Optimizing r for any value of ε and transferring this, e.g. via the linear scaling rule, will not reduce accuracy by much compared to the optimal hyperparameters.

Figure 7. We compare the best private and best non-private performances of all models on all datasets. We use the linear scaling rule to scale hyperparameters from $\varepsilon = 0.1$ to $\varepsilon = 1$, so our privacy analysis includes the cost of hyperparameter tuning.

Model	Dataset	$\varepsilon = 1$	$\varepsilon = \infty$	Gap
beitv2	CIFAR10	98.90	99.00	0.10
	CIFAR100	89.10	91.57	2.47
	FMNIST	91.02	91.53	0.51
	STL10	99.69	99.81	0.12
	EMNIST	81.77	82.00	0.23
convnext	CIFAR10	96.75	97.22	0.47
	CIFAR100	83.47	86.59	3.12
	FMNIST	90.23	91.13	0.9
	STL10	99.61	99.71	0.10
	EMNIST	78.38	79.05	0.67
beit	CIFAR10	98.19	98.51	0.32
	CIFAR100	87.1	90.08	2.98
	FMNIST	90.55	91.6	1.05
	STL10	99.62	99.78	0.16
	EMNIST	81.48	83.25	1.77
vit-L	CIFAR10	98.29	98.44	0.40
	CIFAR100	86.18	89.72	3.54
	FMNIST	90.58	91.37	0.79
	STL10	99.62	99.76	0.14

B.1. Linear Scaling enables empirical analysis

Many interesting questions in DP fine-tuning remain unanswered because of the immense computational overhead of evaluating hundreds of hyperparameter trials for each privacy budget, model architecture and dataset (Mehta et al., 2023a). We now employ the linear scaling rule to efficiently answer key questions in DP fine-tuning for vision tasks.

Impact of model architectures on differential privacy Many pretrained model architectures are available (Wolf et al., 2019) but prior work has generally engaged with a single architecture, e.g. beit (Bu et al., 2022a) or ViT (Mehta et al., 2023b). We leverage our method to answer three questions:

- What model architectures can provide good DP classifiers?
- Is the best model task-specific, e.g., is an architecture search required?
- Does the private-non private utility gap depend on the model architecture?

We report our findings in Tab. 7. We evaluate multiple transformer architectures in ViT (Dosovitskiy et al., 2020), beitv1 (Bao et al., 2021) and beitv2 (Peng et al., 2022), as well as the purely convolutional architecture Convnext (Liu et al., 2022). We

Dataset	$\varepsilon = 1.0 \text{ ID(OOD)}$	Prior ($\varepsilon = \infty$)
Waterbirds	92.31 (91.59)	98.3(80.4)
fMoW	45.44 (35.31)	49.1 (36.6)
Camelyon	93.91 (93.55)	99.5(96.5)
$\text{C10}\rightarrow\text{STL}$	99.0 (98.82)	97.5 (90.7)
$C10 \rightarrow C10p1$	99.0 (97.85)	97.5(93.5)
$C10 \rightarrow C10C$	99.0 (89.98)	96.56 (92.78)
$\rm C100 \rightarrow \rm C100C$	89.65 (68.69)	81.16 (72.06)

Figure 8. In-distribution (ID) and out-of-distribution (OOD) performance on benchmark distribution shift datasets. We use the linear scaling rule to scale hyperparameters from $\varepsilon = 0.1$ to $\varepsilon = 1$, so our privacy analysis includes the cost of hyperparameter tuning.

find that all architectures can serve as good backbones for high-accuracy DP classification. This is somewhat surprising because the different inductive biases of transformers and purely convolutional architectures tend to produce differently structured features, but we reason that the noise added by DP will 'smooth out' these decision boundaries regardless of architecture. We note that one architecture, beitv2, performs the best on all benchmarks and also has the highest non-private ImageNet accuracy (Wightman, 2019). We therefore recommend that practitioners do not worry about architecture search when fine-tuning as this can incur further privacy costs, and instead pick the best model available. We are encouraged to report that the private-non private utility gap diminishes with model accuracy, enabling us to report for the first time *lossless privacy* of 99.0% on CIFAR10 at $\varepsilon = 1$ (without considering the cost of HPO) and the gap is only < 0.10% if we consider the cost of HPO. We expect that as pretrained models become even better, future works may even be able to attain lossless privacy on CIFAR100, that we note remains somewhat challenging for private fine-tuning. We harness these insights for our next analyses.

DP models are robust to distribution shifts. If we assume the existence of some publicly available data for pretraining and then do DP fine-tuning on the private data, it's crucial that there is no privacy leakage between the public data and private data. There is only 0 distribution shift when public = private, and this violates the key assumption (no privacy leakage because public and private data are sufficiently different) in DP fine-tuning. If the public data is so different from the private data that it can be used for pretraining without privacy leakage, there must be some distribution shift. Benchmarking performance on datasets with distribution shifts is increasingly important because real-world problems almost always contain distribution shift between model training and inference (Rahimian & Mehrotra, 2022).

We show that DP-SGD provides robustness to covariate, subpopulation and label distribution shifts for synthetic and natural datasets. We compare to other methods that consider this question.

Details on OOD Experiments We specify exact details for all OOD experiments. Our training details are drawn from prior work (Kumar et al., 2022; b; Diffenderfer et al., 2021). **Waterbirds**: the ID \rightarrow OOD contains a well-studied spurious correlation in the binary classification problem. (Mehta et al., 2022) evaluate vision transformers without using group knowledge and obtain $\approx 80 \%$ ID accuracy, but much worse ($\approx 60\%$) OOD accuracy, and (Kumar et al., 2022c) tailor their method to this task and get the reported results. Surprisingly, just fine-tuning a linear model on the extracted features outperforms both works for OOD accuracy for $\varepsilon = 0.1$. This trend (sacrificing ID accuracy for increased OOD robustness) is seen in other OOD results, and we hypothesize that this is due to the inherent regularization present in DP-SGD.

Fmow: we train on region 3 (ID) and evaluate on regions 1,2 (OOD), following (Kumar et al., 2022b).

Camelyon17: we again follow (Kumar et al., 2022b).

CIFAR10 \rightarrow **STL10, CIFAR10p1:** We train privately on CIFAR10 using our best hyperparameters returned from the linear scaling rule and then transfer this to STL10/CIFAR10p1, with the label reassignment following (Kumar et al., 2022c).

Common Corruptions: We evaluate on the average severity of the 'gaussian blur' corruption.

We leverage our method to answer three questions:

• Can DP help when there is a domain shift from private fine-tuning to test?

- Can DP help when there is a domain shift from public data to private fine-tuning?
- Can DP fine-tuned models perform well in the zero-shot setting?

In Table 8 we compare the performance of our method across 8 benchmarks and find that the answer to all three of these questions is *yes*.

The Waterbirds dataset is a well-known benchmark for evaluating the robustness of models to spurious correlations. There is a domain shift between the private training data and the private test data created by class imbalance. We are surprised to find that in the absence of any other regularization methods, DP fine-tuning actually *improves* performance on the OOD split. We hypothesize that the lackluster OOD non-private performance is caused by the model overfitting to the spurious correlation in the training data, and that the inherent regularization of DP prevents the model from memorizing this spurious correlation. By comparing our results to Mehta et al. (2022) we determine that this robustness is unique to DP rather than an artifact of the pretrained model. Although DP does significantly degrade the ID performance, in situations where minimizing OOD error is more important, we believe that DP by itself can mitigate the domain shift from private fine-tuning to test.

Because our central assumption in DP fine-tuning is that there is no privacy leakage from the pretraining data to the private training data, it is important to understand how DP fine-tuning performs when there is a distribution shift between public data and private data. fMoW (Christie et al., 2017) and Camelyon17 (Bándi et al., 2019) are two datasets that represent a significant distribution from the pretraining data (ImageNet). We observe a similar relationship between ID and OOD degradation as above, where the OOD degradation is somewhat mitigated by DP. If we compare our results on Camelyon to the best results in Ghalebikesabi et al. (2023) we find that we can improve their best performance from 91.1% at $\varepsilon = 10$ to 93.91% at $\varepsilon = 1$. Although performance on fMoW remains quite poor, we note that it is not significantly worse than in the non-private setting. We believe that DP fine-tuning from pretrained models remains a viable strategy even when the publicly available pretraining data has a very large distribution shift from the private target data.

We finally consider the zero-shot setting, where we fine-tune a model on CIFAR and then transfer it without updating any parameters to private test datasets that once again represent a distribution shift from CIFAR. We report the performance in the OOD column. For the more minute distribution shifts of STL and CIFAR10p1 we find that the fine-tuned classifier can achieve remarkable performance without ever updating parameters on these datasets; that is, we just remap the labels as per (Kumar et al., 2022b). CIFAR10C and CIFAR100C represent larger distribution shifts and are used to benchmark the robustness of models to commonly reported image corruptions (Hendrycks & Dietterich, 2019). Our OOD performance on these larger distribution shifts is much worse, particularly for CIFAR100 where there is a > 20% degradation. Although this is lower than the top result on the RobustBench leaderboard (Croce et al., 2021) obtains 85% accuracy, we note that once again *we used no additional methods beyond DP to ensure robustness but managed to achieve reasonable performance to distribution shifts in zero-shot classification*.

Comparison to other works on distribution shift under DP. Prior work in distributionally robust optimization (DRO) has addressed this problem by using knowledge of the relative imbalances between groups, but recent work with vision transformers has shown that linear probing can perform well on datasets with distribution shifts (Mehta et al., 2022; Kumar et al., 2022a; c). Kulynych et al. (2022) proposes DP-IS-SGD that improves the robustness of DP-SGD by removing per-sample gradient clipping (therefore removing the introduced bias but also losing the privacy guarantee; see 4.2) and uses knowledge of the groups to sample subpopulations at different rates to improve robustness. Because our method uses DP-GD to maximize the signal-to-noise ratio of updates and requires clipping (because our primary goal is the privacy guarantee, unlike Kulynych et al. (2022) which focuses on DRO) and we do not assume knowledge of groups, we cannot make use of DP-IS-SGD. Hulkund et al. (2023) concludes that "[DP-SGD] is not a good candidate for improving robustness under covariate or subpopulation shift, as it comes at a major cost to accuracy." This conclusion runs counter to our findings, and we believe the reason is because their numerical findings are not conclusive. Our interpretation of their results is that because their DP-SGD degrades accuracy, it should also increase robustness; however we find that even when DP-SGD does not degrade accuracy it still improves robustness.

B.2. Detailed Ablations

In this subsection we deal with detailed ablations of each step in the method that we use. We ablate each step and show their individual benefits in Table 15. At a high level, we want to maximize the signal-to-noise ratio of updates, accelerate training to minimize the impact of noise on the optimization trajectory, and apply the linear scaling rule to select the best

Table 15. Our method fixes six design choices: the architecture and initialization (for CV tasks only), the batch size (full batch), the
optimizer (SGD with momentum=0.9), the accounting method (PLV where all prior HPO methods use RDP), and the clipping norm (unit
clipping). We report the improvement derived from following each of these techniques with respect to a competitive baseline from prior
work on CIFAR100 at $\varepsilon = 0.1$.

Method	Baseline	Baseline Accuracy	Improvement
Classifier (no bias)	(Mehta et al., 2023b)	71.3	0.36
Zero Initialization	Random Initialization (De et al., 2022)	64.85	6.81
Gradient Descent	SGD(Batch=4096) (De et al., 2022)	70.2	1.46
Momentum ($\rho = 0.9$)	$\rho = 0$ (Bu et al., 2022a)	69.02	2.09
PLV Accounting	RDP (De et al., 2022)	68.43	3.23
Unit Clipping $(C = 1)$	$C \ll 1$ (Mehta et al., 2023a)	71.2	0.46

hyperparameters while maintaining a given overall privacy budget.

1) Extract features from a private dataset using an open source feature extractor pretrained on a public dataset. A valid criticism of this approach in private fine-tuning is that the fine-tuning dataset can be in-distribution with the training dataset, and this may violate privacy. To address this we evaluate our method on eight datasets that have been used as distribution shift benchmarks in Sec. 5.

2) **Zero-initialize a linear classifier that maps features to classes.** Prior work has studied full network fine-tuning (Cattan et al., 2022; Bu et al., 2022a; De et al., 2022) but we find that by doing logistic regression on a linear classifier we minimize the number of parameters, and mitigate the curse of dimensionality. We further simplify the choice of initialization by initializing all parameters to zero.

3) Apply linear scaling to privately select the step size and number of steps. We propose a new linear scaling rule: increase either the step size η or number of steps T so that the total step size $r = \eta \times T$ is linear in ε . This reduces the hyperparameter search to a binary search in r. Furthermore we can do a hyperparameter search for r using a small privacy budget, and then linearly scale up this value to minimize the cost of hyperparameter search(Alg. 2). Using privacy loss accounting enables us to get competitive accuracy for privacy budgets as small as $\varepsilon = 0.01$, so these low-cost trials can inform better hyperparameters. our method already minimizes the private-nonprivate performance gap at $\varepsilon = 1.0$ as we show in Table 7, so spending $\varepsilon = 0.1$ for hyperparameter tuning does not significantly degrade accuracy. Unless stated explicitly otherwise, all privacy-utility tradeoffs reported for our method in the main body include the privacy cost of hyperparameter tuning via the linear scaling rule.

4) Compute the full batch gradient. This optimizes the signal-to-noise ratio of the update and enables use of large step sizes (Goyal et al., 2017). We achieve 91.52% accuracy on CIFAR10 (|D| = 5e4) for $\varepsilon = 0.01$ when training for 100 epochs with noise multiplier $\sigma = 2561$. When the noise is divided by the batch size, the effective noise multiplier is $\frac{\sigma}{|B|=5e4} \approx 0.05$ and the SNR is $\frac{1}{0.05} = 20$. When we use subsampling with sampling probability p = 0.2 and train for the same number of epochs under the same privacy budget, our effective noise multiplier is $\frac{\sigma}{|B|} = \frac{1145}{1e4} = 0.114$, and the corresponding SNR of $\frac{1}{0.114} = 8.7$ is much worse than in the full batch setting.

5) Clip per-sample gradients to unit norm. As per Eq. 1 reducing the per-sample gradient below 1 is equivalent to reducing η (and thus reducing the step size) while simultaneously biasing optimization. By setting c = 1 we can simplify $r = \eta \times T \times c$ to $r = \eta \times T$.

6) Use privacy loss variable accounting. Gopi et al. (2021) provides a tool to calibrate Gaussian noise for the given privacy budget and add noise to the gradient: this enables budgeting for small values of ε without underestimating privacy expenditure.

7) Use momentum. Acceleration has a host of well-known benefits for optimization and is ubiquitous in non-private optimization (Qian, 1999; Kingma & Ba, 2014), but prior work has not always used momentum because it can lead DP-SGD astray when the SNR of updates is low (De et al., 2022). Because we optimize the SNR of individual updates in (4), we can make use of momentum.

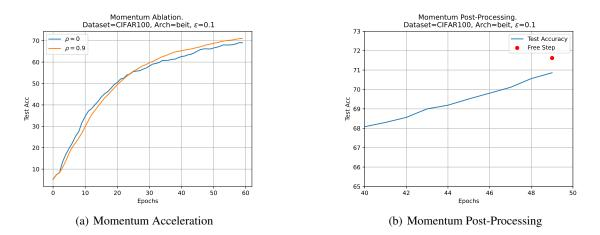


Figure 9. Ablation of momentum parameter during training (left) and post processing of the parameter exponential moving average stored in the momentum buffer to take an extra step 'for free' (right). Use of both methods increases performance slightly.

Momentum Accelerates Convergence. Despite the exhaustive study of the acceleration of gradient descent with momentum done by prior work (Sutskever et al., 2013; Qian, 1999) work on DP-SGD generally eschews the use of a momentum term. A notable exception (Mehta et al., 2023a) use AdamW rather than SGD with momentum; in a later section we discuss the reason to prefer SGD with momentum. The reason to use momentum to accelerated the convergence of DP-SGD is straightforward: the exponentially moving average of noisy gradients will have higher SNR than individual gradients. Furthermore, momentum is shown to provably benefit normalized SGD (Cutkosky & Mehta, 2020). In Fig. 9 we observe that momentum complements our new linear scaling rule and accelerates convergence. Separately, we report the improvement of taking a step 'for free' in the direction of the exponential moving average stored during training in the momentum buffer. Note that this exponential moving average is in no way tied to momentum, and it is equivalent to perform DP-SGD without acceleration, store an exponential moving average of gradients with decay parameter $\gamma = 0.9$, and then take an additional step in the direction of the stored gradient average after training has finished; we only use the momentum buffer for ease of implementation. As we discuss above when introducing the new linear scaling rule, we maximize performance by maximizing SNR and terminating training while the model is still improving. Intuitively we therefore expect that the momentum buffer will contain a good estimate of the direction of the next step that we would have taken had we continued training, and taking a step in this direction with our usual learning rate should only improve performance without any privacy loss. We use momentum with $\rho = 0.9$ in all other experiments and also take a 'free step' at the end of private training.

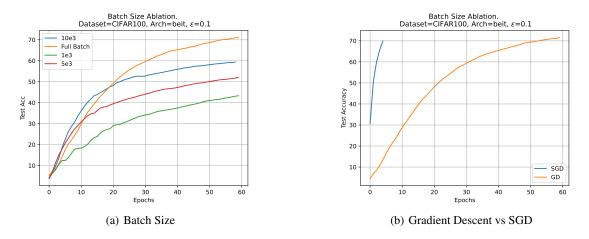


Figure 10. Ablation of batch size. Left: We vary the batch size using the learning rate and number of iterations tuned for full batch; all other batch sizes perform much worse. Right: We compare SGD and GD. For SGD we tune the batch size jointly with learning rate and number of iterations, arriving at a batch size of 4096 and plot the best performing run against full batch.

Full Batches Optimize Signal-to-Noise Ratio. Since its inception, the use of privacy amplification via Poisson subsampling and RDP has been a mainstay in the DP community (Zhu & Wang, 2019; Wang et al., 2019b; Erlingsson et al., 2018). Prior work almost universally uses privacy amplification via subsampling, but as early as (McMahan et al., 2017), and more recently in (De et al., 2022) it has become apparent that DP-SGD can actually benefit from large batch sizes because the signal-to-noise ratio (SNR) improves. Note that the noise term in 1 is divided by the batch size, so if we are willing to give up amplification via subsampling entirely, we can reduce the noise by a factor of 5e4 for the benchmark computer vision tasks. In Fig. 10 we report the improvement of full-batch DP-GD over Poisson subsampled DP-SGD. We attribute the success of DP-GD to the improvement in SNR. For example, we achieve 91.52% accuracy on CIFAR10 for $\varepsilon = 0.01$ when training for 100 epochs with learning rate $\eta = 0.01$ and noise multiplier $\sigma = 2561$. When the noise is divided by the batch size, the effective noise multiplier is $\frac{\sigma}{|B|=5e4} = 0.05$ and the SNR is $\frac{1}{0.051} = 20$. When we use subsampling with sampling probability p = 0.2 and train for the same number of epochs under the same privacy budget, our effective noise multiplier is $\frac{\sigma}{|B|} = \frac{1145}{1e4} = 0.114$, and the corresponding SNR of $\frac{1}{0.114} = 8.7$ is much worse than in the full batch setting. Although at |B| 1e4 0.114 first glance our analysis merely supports the typical conclusion that large batches are better in DP-SGD, (De et al., 2022) observe that DP-SGD is still preferrable to DP-GD because minibatching produces the optimal choice of noise multiplier. Our findings run counter to this: as discussed above, we contend that performance depends not only on the optimal noise multiplier but on our new linear scaling rule, and DP-GD unlocks the use of larger step sizes (Goyal et al., 2017). We use DP-GD instead of DP-SGD in all other experiments, removing the batch size from the hyperparameter tuning process and improving the overall privacy cost of deploying our baselines (Papernot & Steinke, 2021).

B.3. A Critical Evaluation of Proposed Techniques for Fine-Tuning

Prior work has proposed a number of ad-hoc techniques that improve performance in DP fine-tuning. Here we critically evaluate these techniques in the our method regime, and analyze why they reduce performance in our setting.

Small Clipping Norms Bias Optimization. The standard deviation of the noise added in DP-SGD scales with the sensitivity of the update, defined by the clipping norm parameter. To decrease the amount of noise added, prior work has used very strict clipping (Mehta et al., 2023a; Bu et al., 2022a). Intuitively, if the clipping norm parameter is already chosen to be some value smaller than the norm of the unclipped gradient, the gradient estimator is no longer unbiased and this may have a negative impact on optimization. In Fig. 12 we observe that decreasing the clipping norm below 1 only degrades performance. As we can see in equation 1, further decreasing the clipping norm is equivalent to training with a smaller learning rate, and this is suboptimal because Fig. 17 indicates that we can prefer to use larger learning rates. We use a clipping norm of 1 in all other experiments.

Initializing Weights to Zero Mitigates Variance in DP-GD. (Qiao et al., 2019) propose initializing the model parameters to very small values to improve the stability of micro-batch training, and (De et al., 2022) find that applying this technique to DP-SGD improves performance. In Fig. 11 we ablate the effectiveness of *zero initialization* with standard He initialization and find that the best performance comes from initializing the weights uniformly to zero. We initialize the classifier weights to zero in all other experiments.

Weight Averaging Cannot Catch Up To Accelerated Fine-Tuning. (Shejwalkar et al., 2022) perform an in-depth empirical analysis and find that averaging the intermediate model checkpoints reduces the variance of DP-SGD and improves model performance. (De et al., 2022) first proposed the use of an Exponential Moving Average (EMA) to mitigate the noise introduced by DP-SGD. Previously, methods that use stochastic weight averaging (SWA) during SGD have been proposed and are even available by default in PyTorch (Izmailov et al., 2018). The idea of averaging weights to increase acceleration was first proposed by (Polyak & Juditsky, 1992), and is theoretically well-founded. In Fig. 13 we compare EMA and SWA with no averaging and find that no averaging performs the best. This is because weight averaging methods work well when optimization has converged and the model is plotting a trajectory that orbits around a local minima in the loss landscape (Izmailov et al., 2018). That is to say, the model's distance from the initialization does not continually increase and at some point stabilizes so that the weight averaging method can 'catch up'. However, as discussed in Fig. 3 the optimal number of iterations for our method is to train for longer epochs without decaying the learning rate for convergence, because when the model converges the SNR decays. This is corroborated by Fig. 13, where we see that the distance from initialization is monotonically increasing. Our findings run counter to those of (Shejwalkar et al., 2022) for hyperparameters in line with our proposed linear scaling rule because we find that the best optimization regime for our method is precisely one where weight averaging can never catch up to the optimization trajectory. Therefore, the averaging methods only serve

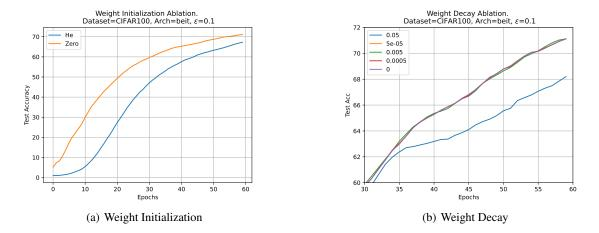


Figure 11. Ablation of two previously proposed methods: zero initialization of parameters and weight decay. Zero initialization increases accuracy in all experiments, but weight decay only degrades performance.

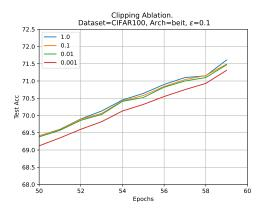


Figure 12. Because reducing the clipping norm is equivalent to reducing the learning rate, reducing the clipping norm below 1 only degrades performance on CIFAR100 for the beit architecture at $\varepsilon = 0.1$.

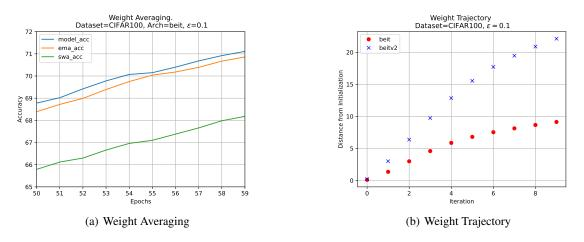


Figure 13. Left:Ablation of Weight Averaging. Right: Plot of distance from initialization. Weight Averaging does not improve performance because the model is monotonically moving away from the initialization and weight averaging cannot 'catch up'.

to lag one step behind no averaging.

Data Augmentation Does Not Work When Freezing Embeddings. Data augmentation is used during training to bias the model towards selecting features that are invariant to the rotations we use in the augmentations. (Geirhos et al., 2018) find that feature extractors pretrained on ImageNet are naturally biased towards texture features. (De et al., 2022) eschew traditional data augmentation and instead propose the use of multiple dataset augmentations or "batch augmentation", first introduced by (Hoffer et al., 2019), to mitigate the variance of DP-SGD. In Fig. 14 we ablate the effectiveness of batch augmentation and find that it does not noticeably improve accuracy during transfer learning. This is because dataset augmentation changes the prior of the model when training the entire network (Shorten & Khoshgoftaar, 2019), but when we freeze all layers but the classifier, the model does not have the capacity to change to optimize for the prior introduced by data augmentation, because the embedding layer is frozen.

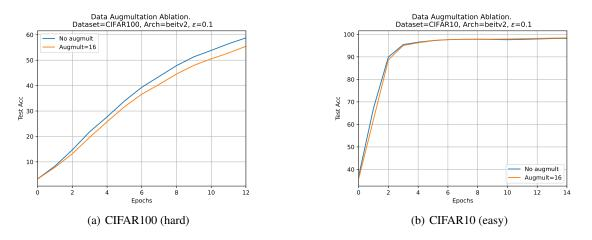


Figure 14. Ablation of Data Augmultation on two datasets. On both datasets, Data Augmultation lags behind the baseline because there is much more training data, and even at the end, Data Augmultation does not have a noticeable improvement.

Weight Decay Is Not Needed When Freezing Embeddings. Regularization methods such as weight decay are commonly used during pretraining to prevent overfitting, and the feature extractors we use are pretrained with AdamW (Dosovitskiy et al., 2020). One of the benefits of weight decay during fine-tuning is limiting the change of the embedding layer to not overfit and thus retain the features learned during pretraining (Kumar et al., 2022b). In the ongoing debate on whether to use weight decay during fine-tuning (Touvron et al., 2021), we submit that weight decay should not be used in private fine-tuning. In Fig. 11 we ablate a range of values of the weight decay parameter and observe that increasing the weight decay beyond a negligible amount (the gradient norm is $\approx 1e - 2$) only decreases accuracy, and no value of the weight decay increases accuracy. There are two reasons for this. The first is that we initialize the weights of the model to zero, so we do not expect the gradients to be large. The second is that we only train the last layer, and therefore there is no need to regularize the training of the embedding layer. This supports the conclusion of (Kumar et al., 2022c) that SGD with momentum is outperforms AdamW as long as the embedding layer is not updated.

B.4. Hyperparameter Ablations

We provide full heatmaps and pareto frontiers for all datasets and the 3 best performing models (we do not perform a full evaluation on the ViT in order to minimize any knowledge leak for the evaluation of the linear scaling rule with the strategy in (Mehta et al., 2023a)). We note that while all of these datasets are arguably in-distribution, our focus is on comparing the regime of optimization preferred by our method to those of other works, and this is achieved by producing results on benchmark tasks. We further note that STL10 is explicitly in-distribution for the pretraining dataset (ImageNet); we only use this dataset as a temporary stand-in for evaluation on ImageNet-1k, a common benchmark in prior work (Mehta et al., 2023a) to minimize the computational burden.

Hyperparameter Tuning and Selecting Epsilon. Prior work often uses unrealistic values of ε that provide no real privacy guarantee. While some prior work makes the case that hyperparameters need to be tuned even for non-private learning

Model	Dataset	$\varepsilon = 0.1$	$\varepsilon = 1$	$\varepsilon = \infty$	$\operatorname{Gap}\left(1-\infty\right)$
our method	CIFAR10	98.65	99.00	99.00	0.00
	CIFAR100	81.9	89.81	91.57	1.76
(Mehta et al., 2023a)	CIFAR10	95.8	96.3	96.6	0.3
	CIFAR100	78.5	82.7	85.29	2.59
(Bu et al., 2022a)	CIFAR10	-	96.7	97.4	0.7
	CIFAR100	-	83.0	88.4	5.4
(Cattan et al., 2022)	CIFAR10	-	95.0	96.4	1.4
	CIFAR100	-	73.7	82.1	8.4
(De et al., 2022)	CIFAR10	-	94.8	96.6	1.8
	CIFAR100	-	67.4	81.8	14.4

Table 16. We compare the best private and best non-private test accuracy performances of our method to prior work using models pretrained on ImageNet-21k and fine-tuned on CIFAR10 and CIFAR100. Full results are in Section 5.

and can be chosen beforehand, we show that this is not the case. Not only are the optimal choices of key hyperparameters different between training from scratch and transfer learning (Li et al., 2020), they are also different for non-private and private transfer learning (Li et al., 2022b; De et al., 2022). We now provide guidelines for selecting ε and broad intuition behind our choice to design a system that minimizes dependence on hyperparameters.

For a decade the standard values of ε proposed for privacy preserving statistics queries have fallen in the range of 0.1 in line with $e^{\varepsilon} \approx 1 + \varepsilon$ for $\varepsilon \ll 1$ (Dwork et al., 2006), and recently surveyed DP deployments generally abide by the rule of selecting $\varepsilon \approx 0.1$ (Dwork et al., 2019). We know that while all small values of ε generally behave the same, every large value of ε is fundamentally different in a unique way (Dwork et al., 2019). In line with these guidelines, we only evaluate $\varepsilon \in [0.01, 1.0]$ and perform most of our ablations on the most challenging task where we can see a range of performance: CIFAR100 for $\varepsilon = 0.1$.

B.5. Theory

Proposition B.1. The model training subroutine in 2 is (\sqrt{T}/σ) -GDP.

Corollary B.2. Algorithm 2 is $(\epsilon, \Phi(-\epsilon \cdot \sigma/\sqrt{T} + \sqrt{T}/2\sigma)) - e^{\epsilon} \cdot \Phi(-\epsilon \cdot \sigma/\sqrt{T} - \sqrt{T}/2\sigma))$ -DP. Also, for n-fold repetition, the algorithm is $(\epsilon, \Phi(-\epsilon \cdot \sigma/\sqrt{n \cdot T} + \sqrt{n \cdot T}/2\sigma)) - e^{\epsilon} \cdot \Phi(-\epsilon \cdot \sigma/\sqrt{n \cdot T} - \sqrt{n \cdot T}/2\sigma))$ -DP

Proof of Proposition 4.1:

Proof. Since we are using the full batch, each iteration of the algorithm is an instantiation of the Gaussian mechanism with sensitivity of 1 and Gaussian noise with standard deviation of σ . Hence, each iteration of the mechanism is $(1/\sigma)$ -GDP by Theorem 3.7 in (Dong et al., 2019). Then, since we have the adaptive composition of T of these mechanisms, the algorithm is (\sqrt{T}/σ) -GDP overall, using the composition theorem for GDP, as stated in Corollary 3.3 in (Dong et al., 2019).

Proof of Corollary B.2:

Proof. This directly follows from the GDP to DP conversion as stated in Corollary 2.13 in (Dong et al., 2019). Why does our HPO have low privacy cost? Our HPO has low privacy cost because of the nature of composition under GDP. Consider one sweep of our method with n = 3 that evaluates some $(T_1, \eta_1, \sigma_1), (T_2, \eta_2, \sigma_2))$ and we extrapolate (T_f, η_f, σ_f) , that works out to $\varepsilon_1 = 0.1, \varepsilon_2 = 0.2, \varepsilon_f = 0.88$. The composition for this according to (Dong et al., 2022) is $\mu_f = \sqrt{n\mu_1^2 + n\mu_2^2 + \mu_f^2}$ for $\mu_1 = \sqrt{T_1/\sigma_1^2}$. If we convert μ_f to $\varepsilon_f, \delta = 1e - 5$ -DP, we arrive at a final guarantee of (1, 1e - 5)-DP. The cost of HPO here in terms of the privacy utility tradeoff is actually just the marginal utility between $\varepsilon_f = 0.88$ and $\varepsilon_t = 1.0$. As we will show in Section 5, in many cases this marginal utility is negligible, and the value of cheap one-time measures that improve the performance of the rest of training such as HPO is very much worth it due to the nature of composition under GDP.

Proof of Thm. 3.1 The main idea of the proof is similar to the main result in Fang et al. (2023a) but is simpler because we only prove the result for linear models.

Proof. We first apply (Ryu & Boyd, 2015) to see that gradient descent with step size $\frac{2}{\beta} > \eta > \frac{2}{\alpha+\beta}$ on a α -strongly convex, β -smooth function is a max $(1 - \eta\beta, 1 - \eta\alpha)$ -contraction. Call this latter quantity *c*.

Now consider a sequence of benign updates from gradient descent w_b^t and a sequence of noisy updates for the same dataset w^t . Given the contractive property of GD, we have the following:

$$\left| \left(w_b^t - \eta \nabla f(w_b^t) \right) - \left(w^t - \eta \nabla f(w^{(t)}) \right) \right| \le c \left| w_b^t - w_b^{t-1} \right| \tag{1}$$

We apply the update rule in 1 and use Eq.1

$$w^{(t+1)} = w^{(t)} - \eta(\nabla f(w^{(t)}) + \sigma\xi)$$
(2)

$$\left| w_{b}^{t+1} - w^{t+1} \right| = \tag{3}$$

$$= \left| w_b^t - \eta \nabla f(w_b^t) - w^{(t)} + \eta \nabla f(w^{(t)}) - \sigma \xi \right|$$
(4)

$$\leq c \left| w_b^t - w^{(t)} \right| + \eta \rho \tag{5}$$

Now we have the following

$$\left|w^{t} - w_{b}^{t}\right| \leq c \left|w^{t-1} - w_{b}^{t-1}\right| + \rho\eta \tag{6}$$

We now proceed via induction. Assume for T - 1 the statement of Thm. 3.1 holds. By Eq.6 and the induction hypothesis we have

$$\left| w^{T-1} - w_b^{T-1} \right| \le \rho \eta \times \left(\sum_{i}^{T-2} c^i \right) \tag{7}$$

$$\left| w^{T} - w_{b}^{T} \right| \leq c(\rho\eta \times (\sum_{i}^{T-2} c^{i})) + \rho\eta$$

$$\tag{8}$$

$$\left| w^{T} - w_{b}^{T} \right| \le \rho \eta \times (\sum_{i}^{T-1} c^{i}).$$
(9)

$$\begin{split} \rho\eta \times (\sum_{i}^{T-1}c^{i}) &= \frac{\rho\eta(1-c^{T})}{1-c} \\ \rho\eta\frac{1-c^{T}}{1-c} &= \frac{\rho\eta(1-c^{T})}{\eta\cdot\min(\alpha,\beta)} = \frac{\rho(1-c^{T})}{\min(\alpha,\beta)} \end{split}$$

The intuition is clear: at iteration 0 there is no divergence. At iteration 1 there is $\eta\rho$ divergence. At iteration 2 the previous divergence contracts by c and increases by $\eta\rho$, so the divergence is $c^1\eta\rho + \eta\rho$. At iteration 3 the divergence is $c^2\eta\rho + c^1\eta\rho + \eta\rho = \eta\rho(c^2 + c + 1)$.

It remains to show that the conditions for convexity and smoothness are satisfied for the problem at hand. For the case of, ex, training a single linear layer on top of extracted features with GD, this is easy to prove. We defer to the analysis from Panda et al. (2021), which we reproduce here for the reader's convenience.

Example B.3 (Computing the Lipschitz constant for single-layer SGD training (Panda et al. (2021))). We compute the coordinatewise Lipschitz constant of the SGD protocol for a single layer neural network defined as $\sigma(\theta x)$, where σ is the softmax function and $\theta \in \mathbb{R}^d$ are the network parameters. For cross-entropy loss-based training using dataset D, we show that the constant $c = \frac{1}{4}$. Formally,

$$\sup_{D \in Z, \theta_1, \theta_2 \in \mathcal{M}} |\mathcal{G}(\theta_1, D)[i] - \mathcal{G}(\theta_2, D)[i]|_1 \leq \frac{1}{4} |\theta_1 - \theta_2|_1 \text{ for any coordinate index } i \in [d]$$

Without loss of generality, we assume that dataset D is comprised of samples of the form (x, y), where $x \in [0, 1]^m$, and $y \in \{0, 1\}^C$ is the one-hot encoded representation of any of the C classes. For the single layer neural network, the model parameters are denoted by $\theta \in \mathbb{R}^{C \times m}$, and the softmax layer by the function $\sigma(\cdot)$. The neural network can thus be represented as $\Phi(x, \theta) = \sigma(\theta x)$.

We define $g(\theta, x) = \frac{\partial \mathcal{L}(\Phi(x,\theta), y)}{\partial \theta}$ where \mathcal{L} is the softmax cross entropy loss function. For the SGD protocol, $\mathcal{A}(u) = u$, and $\mathcal{G}(\theta, D) = g(\theta, x)$. Our goal is to find a Lipschitz constant L such that, for all indices $i \in [C]$ and $j \in [m]$,

$$\sup_{x \in D, \theta_1, \theta_2} \frac{|g(\theta_1, x)_{ij} - g(\theta_2, x)_{ij}|_1}{|\theta_1 - \theta_2|_1} \le L$$
(10)

We define intermediate variable $z = \theta x$ and the neural network output distribution $p = \sigma(z)$, such that both $p, z \in \mathbb{R}^C$. Note, for a given target class t, the cross entropy loss function $\mathcal{L}(p, y) = -\log p_t$ where $p_t = \frac{e^{z_t}}{\sum_i e^{z_j}}$. Thus,

$$g(\theta, x)_{ij} = \frac{\partial \mathcal{L}}{\partial \theta_{ij}} = \sum_{c=1}^{C} \frac{\partial \mathcal{L}}{\partial z_c} \frac{\partial z_c}{\partial \theta_{ij}}.$$
(11)

Computing the terms of (11), we have $\frac{\partial \mathcal{L}}{\partial z_c} = p_t - 1$ for c = t; and $\frac{\partial \mathcal{L}}{\partial z_c} = p_c$ otherwise; and $\frac{\partial z_c}{\partial \theta_{ij}} = x_j$. Thus,

$$g(x,\theta)_{ij} = x_j(p_t - 1) \quad \text{for } i = t$$

= $x_j p_i \quad \text{for } i \neq t$ (12)

We compute the Hessian of $g(x, \theta)_{ij}$ *as:*

$$\frac{\partial g(x,\theta)_{ij}}{\partial \theta_{kl}} = x_j p_t (1-p_t) x_l \text{ for } k = t$$

$$= x_j p_k (1-p_k) x_l \text{ for } k \neq t$$
(13)

where $k \in [C], l \in [m]$. The maximum value of the Hessian in (13), occurs at $x_j = x_l = 1$, and $p_t = p_k = \frac{1}{2}$. Thus,

$$\max_{i,j,k,l} \frac{\partial g(x,\theta)_{ij}}{\partial \theta_{kl}} \leq \frac{1}{4} \quad \text{for } k = t$$

$$\leq \frac{1}{4} \quad \text{for } k \neq t \tag{14}$$

To obtain the Lipschitz constant, we first define the function

$$h(t) = g((1-t)\theta_1 + t\theta_2, x)_{ij}$$
 where $t \in [0, 1]$

Thus, $h(0) = g(\theta_1, x)_{ij}$ and $h(1) = g(\theta_2, x)_{ij}$. Since, the function h(t) is differentiable everywhere in (0, 1), using Mean Value Theorem, we know that there exists a point $t^* \in (0, 1)$ such that:

$$h(1) - h(0) \le h'(t^*)$$
 where $h'(t) = (\theta_2 - \theta_1)g'((1 - t)\theta_1 + t\theta_2, x)_{ijkl}.$ (15)

Rewriting (10), we get

$$\sup_{\substack{x \in D, \theta_1, \theta_2}} |g(\theta_1, x) - g(\theta_2, x)|_1 \\ \leq \sup_{\substack{x \in D, \theta_1, \theta_2}} |\max_{i,j} \{g(\theta_1, x)_{ij} - g(\theta_2, x)_{ij}\}|_1$$

Let i^* , j^* correspond to the indices where the maximum in the above equation occurs. Combining (14) and (15), we get:

$$\sup_{x \in D, \theta_1, \theta_2} |g(\theta_1, x)_{i^* j^*} - g(\theta_2, x)_{i^* j^*}|_1 \le \frac{1}{4} |\theta_1 - \theta_2|_1$$
(16)

Comparing (16) with (10) we get $c = \frac{1}{4}$.

C. Furthur Results for Language Modeling Tasks

In general it is not feasible to do full-batch experiments for the NLP tasks because the memory requirements of LLMs are very large. We therefore do the composition with the PoissonSubsampledGaussianMechanism class in the PLD accountant (Gopi et al., 2021), ensuring that our method still accounts for the privacy cost of HPO.

C.1. Related Works

Li et al. (2022b) provide methods for fine-tuning large language models under DP-SGD by proposing new clipping methods to mitigate the memory burden of per-sample gradient clipping. However, they do not achieve performance comparable to non-private models when fine-tuning a pretrained model on the PersonaChat dataset. We adapt their techniques to the hyperparameter settings that we show are optimal for DP fine-tuning, and produce similar performance to non-private fine-tuning on the PersonaChat dataset. Yu et al. (2021) report compelling results by only updating a sparse subset of the LLMs with LoRA (Hu et al., 2021). We fine-tune GPT2 and RoBerta; Basu et al. (2022) also fine-tune BERT models.

C.2. Experimental Set-up for Finetuning Language Models

Persona-Chat: We write code based on winners of ConvAI2 competition¹ and private-transformers library.² We first do clipping norm [0.1, 0.2, 0.5, 1.0], learning rate in $[2, 5, 10, 20, 50] \times 10^{-5}$, batch size 64 and epochs [3, 10, 20] at $\varepsilon = 3$ and $\varepsilon = 8$ and find that the clipping norm in this range achieves almost same perplexity with other hyperparams fixed. We then do hyperparameter tuning as reported in Table 17 to finetune GPT-2.

Table 17. Set of hyper-parameters used in the finetuning GPT-2.

Parameter	Values
Clipping Norm	0.1
Learning Rate	$[2, 5, 10, 20, 50, 100] \times 10^{-5}$
Batch Size	[64, 128, 256, 512, 1024, 2048]
Epochs	[3, 10, 20]

WikiText-2: We write code based on the HuggingFace transformers library GPT-2 example,³ source code by (Shi et al., 2022)⁴ and private-transformers library. The hyperparameter range for grid search is reported in Table 18.

Table 18. Set of hyper-parameters for grid search to finetune GPT-2 on WikiText-2. $\delta = 10^{-6}$.

Parameter	Values	
Clipping Norm	1	
Batch Size	2048 (Full Batch)	
Epochs	20	
Learning Rate for $\varepsilon = 0.2$	$[2, 4, 6, 8, 10] \times 10^{-4}$	
Learning Rate for $\varepsilon=0.5$	$[0.8, 1, 2] \times 10^{-3}$	

Enron Email: For Enron email dataset, we use the preprocessed dataset in (Gupta et al., 2022), where the non-private baseline of finetuned GPT-2 on this dataset is 7.09. The hyperparameter range for grid search is reported in Table 19.

C.3. Additional Results on Persona-Chat

We report the perplexity of GPT-2 on the Persona-Chat dataset at different epochs and batch size in Figure 15 (with tuned learning rate in Table 17) and we can see that larger batch size and longer epochs can achieve better perplexity, which is

¹https://github.com/huggingface/transfer-learning-conv-ai.

²https://github.com/lxuechen/private-transformers.

³HuggingFace transformers GPT-2 example code.

⁴https://github.com/wyshi/sdp_transformers

Parameter	Values
Clipping Norm	1
Batch Size	1024
Epochs	5
Learning Rate for $\varepsilon = 0.1$	$[2, 3, 4, 5, 6, 7, 8, 9, 10] imes 10^{-4}$
Learning Rate for $\varepsilon = 0.2$	$[0.6, 0.8, 1, 2, 3, 4, 6, 7] imes 10^{-3}$
Learning Rate for $\varepsilon = 0.5$	$[0.4, 0.6, 0.8, 0.9, 1, 1.1, 1.2, 1.3, 1.4, 1.5, 1.6, 1.8, 2] \times 10^{-2}$
Learning Rate for $\varepsilon = 1.0$	$[1, 2, 3, 4, 5, 6, 7, 8] imes 10^{-2}$
Learning Rate for $\varepsilon = 2.0$	$[2, 3, 4, 5, 6, 7, 8, 9, 10] imes 10^{-2}$
Learning Rate for $\varepsilon = 3.0$	$[0.6, 0.7, 0.8, 0.9, 1.0, 1.1, 1.2, 1.3, 1.4, 1.6, 1.8, 2.0] \times 10^{-1}$

Table 19. Set of hyper-parameters for grid search to finetune GPT-2 on Enron Email dataset. $\delta = \frac{1}{2|D_{\text{train}}|}$.

consistent with our linear scale rule. Besides, we also investigate fine-tuning multiple layers. With letting the embedding layer and last LayerNorm layer in transformer trainable, we consider fine-tuning only last block in transformer, first and last block in transformer and report the result in Table 20 and we can see that the best perplexity is achieved by fine-tuning the whole model.

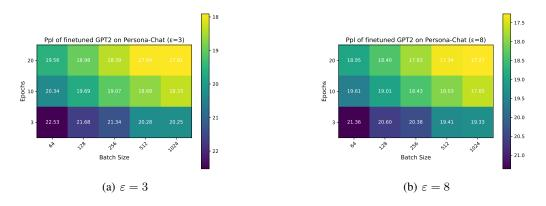


Figure 15. Comparison of perplexity at different batch size and epochs of GPT-2 on Persona-Chat dataset.

Table 20. Finetuning GPT-2 on Persona-Chat dataset including full model and different layers of model. We also include non-private baseline.

3	8
17.91	17.27
19.80	19.20
18.93	18.26
	17.91 19.80

C.4. Addtional Results on WikiText-2

We run the grid-search experiment for $\varepsilon \in \{0.2, 0.5, 1, 2, 3\}$ to evaluate the performance gap between the optimal total step size and the estimated total step size.⁵) and present the result in Figure 16. The linear rule scales well from $\varepsilon \in \{0.2, 0.5\}$ to $\varepsilon = 1$. Though for $\varepsilon \in \{2, 3\}$ the perplexity of total step size by linear scale rule is slightly higher than the optimal perplexity of total step size by grid search, the result by linear scale is better than previous SOTA (Shi et al., 2022), which is 28.84 at ($\varepsilon = 3, \delta = 10^{-6}$) by training 20 iterations.

⁵Due to the limit of computation resources, all experiments are done by training for 20 iterations. Further increasing the number of iterations will help improve the utility as shown by previous study (Li et al., 2022b; Shi et al., 2022), we leave longer iterations for further study.

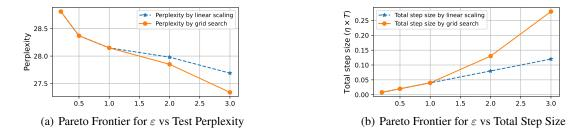




Figure 16. The linear scaling rule (accounting for the privacy cost of hyperparameter tuning) is competitive with grid search (non-private, doing N trials each with the given ε) in range [0.2, 1.0] on the WikiText-2 dataset. Left: y-axis is Perplexity (lower is better).



(f) CIFAR100 Convnext

Figure 17. Heatmaps for the reported datasets and architectures; lighter is better. Note that the scale of the axes differs from the heatmaps in the main body; this will be fixed in a future update. ε increases left to right with a different value for each heatmap according to: [0.01, 0.05, 0.1, 0.2, 0.3, 0.4, 0.5, 0.6, 0.7, 0.8, 0.9, 1.0], epochs increase from left to right on the x-axis of each heatmap according to: [1, 5, 10, 20, 30, 40, 50, 60, 70, 80, 90, 100], and the learning increases from top to bottom on the y-axis of each heatmap according to: [0.01, 0.05, 0.1, 0.25, 0.6, 0.70, 80, 90, 100], and the learning increases from top to bottom on the y-axis of each heatmap according to: [0.01, 0.05, 0.1, 0.15, 0.2, 0.25, 0.5, 1.0]. As ε increases, left to right, the optimal hyperparameters trend towards longer training with lower learning rates (bottom right).



(f) FashionMNIST Convnext

Figure 18. Heatmaps for the reported datasets and architectures; lighter is better. Note that the scale of the axes differs from the heatmaps in the main body; this will be fixed in a future update. ε increases left to right with a different value for each heatmap according to: [0.01, 0.05, 0.1, 0.2, 0.3, 0.4, 0.5, 0.6, 0.7, 0.8, 0.9, 1.0], epochs increase from left to right on the x-axis of each heatmap according to: [1, 5, 10, 20, 30, 40, 50, 60, 70, 80, 90, 100], and the learning increases from top to bottom on the y-axis of each heatmap according to: [0.01, 0.05, 0.1, 0.15, 0.2, 0.25, 0.5, 1.0]. As ε increases, left to right, the optimal hyperparameters trend towards longer training with lower learning rates (bottom right).

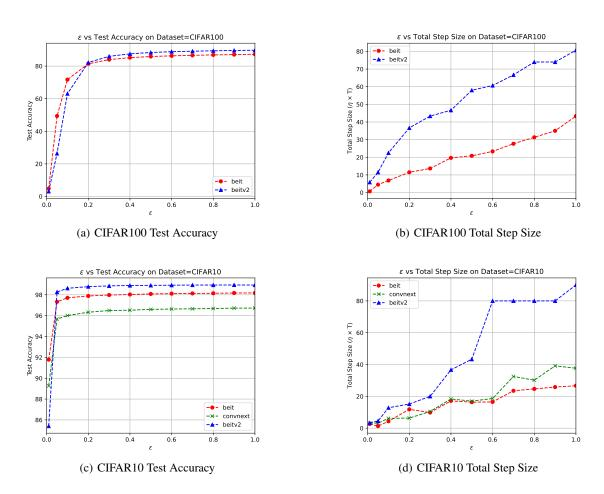


Figure 19. Pareto frontier for ε vs test accuracy and total step size for CIFAR10, and CIFAR100. Beitv2 excels for larger values of ε but beit and convnext are better for smaller values of ε . The inflection point varies across datasets.

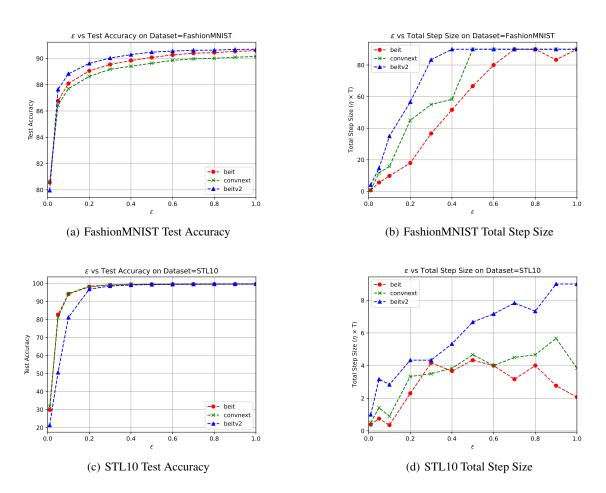


Figure 20. Pareto frontier for ε vs test accuracy and total step size for STL10 and FashionMNIST. Beitv2 excels for larger values of ε but beit and convnext are better for smaller values of ε . The inflection point varies across datasets.