# arXiv:2212.04314v1 [eess.IV] 8 Dec 2022

# A Scale-Arbitrary Image Super-Resolution Network Using Frequency-domain Information

Jing Fang\*, Yinbo Yu\*, *Member, IEEE*, Zhongyuan Wang, *Member, IEEE*, Xin Ding, Ruimin Hu, *Senior Member, IEEE* 

Abstract-Image super-resolution (SR) is a technique to recover lost high-frequency information in low-resolution (LR) images. Spatial-domain information has been widely exploited to implement image SR, so a new trend is to involve frequencydomain information in SR tasks. Besides, image SR is typically application-oriented and various computer vision tasks call for image arbitrary magnification. Therefore, in this paper, we study image features in the frequency domain to design a novel scalearbitrary image SR network. First, we statistically analyze LR-HR image pairs of several datasets under different scale factors and find that the high-frequency spectra of different images under different scale factors suffer from different degrees of degradation, but the valid low-frequency spectra tend to be retained within a certain distribution range. Then, based on this finding, we devise an adaptive scale-aware feature division mechanism using deep reinforcement learning, which can accurately and adaptively divide the frequency spectrum into the low-frequency part to be retained and the high-frequency one to be recovered. Finally, we design a scale-aware feature recovery module to capture and fuse multi-level features for reconstructing the high-frequency spectrum at arbitrary scale factors. Extensive experiments on public datasets show the superiority of our method compared with state-of-the-art methods.

Index Terms—Super-resolution, image frequency domain, arbitrary magnification, deep reinforcement learning

### I. INTRODUCTION

Image super-resolution (SR) is a promising approach that can recover a high-resolution (HR) image from its lowresolution (LR) counterpart. Image SR has been applied in various computer vision tasks, such as video compression [1], [2], image classification [3], [4], and object detection [5], [6]. Using image spatial features is the most popular way to implement image SR, e.g., CNN-based [7], [8], [9] and GAN-based networks [10], [11], [12], which have achieved superb results. In essence, compared to HR images, LR images lack highfrequency (HF) information caused by image degradation. This difference between LR and HR images provides another significant feature (*i.e.*, frequency-domain feature) for image SR [13], [14], [15], [16], [17]. Besides, most existing SR

The research was supported in part by the National Natural Science Foundation of China (NSFC) under Grant 91738302, Grant 62202387, Grant 62071339. (*Corresponding author: Ruimin Hu.*)

\* Equal Contribution.

J. Fang, Z. Wang and R. Hu are with the National Engineering Research Center for Multimedia Software, School of Computer Science, Wuhan University, Wuhan 430072, China. (e-mail: jingfang@whu.edu.cn; wzy\_hope@163.com; hrm@whu.edu.cn;).

Y. Yu is with the School of Cybersecurity, Northwestern Polytechnical University, Xi'an 710072, China (e-mail: yinboyu@nwpu.edu.cn).

X. Ding is with the School of Computer and Data Science, NingboTech University, Ningbo 315199, China (e-mail: XDing07@163.com).

methods focus on fixed scale factors, but arbitrary-scale SR has attracted increasing interest in many real-world applications such as image editing [18], [19] and object detection [20], [21]. Hence, in this paper, we aim to study arbitrary-scale image SR using frequency-domain information which remains to be an unsolved issue.

The spatial-domain image features have been exploited fully in existing SR networks [22], [23], [24], [25], which show compelling state-of-the-art (SOTA) performance. In recent, some researchers try to refresh the SOTA performance of SR tasks in the frequency domain [26], [27], [28], such as Discrete Wavelet Transform (DWT), Discrete Fourier Transform (DFT), and Discrete Cosine Transform (DCT). DWT has been explored in traditional model-based image SR, and recently in deep learning networks, yielding significant improvements [26], [29]. DWT includes not only the frequency domain component of the image but also its spatial domain component. In DFT, the conversion result of the input image contains real numbers and complex numbers, which increases the computational overhead [27], [30]. DCT only deals with real numbers and is more widely used [28], [31]. These methods utilize frequency-domain information to achieve image SR from multiple perspectives and achieve excellent results.

Considering the low computational complexity of DCT, we focus on image SR using DCT domain information. Since image degradation mainly occurs on HF spectral part of an LR image, how to divide its spectrum into LF part to be retained and HF part to be recovered has not been well studied previously. A simple solution to divide the spectrum is to calculate an average threshold from a set of LR-HR paired images statistically, like [31]. However, through our statistical analysis (see Section III), we find that in the DCT domain, the spectral degradation of different images starts from different frequency points. Using a fixed threshold to divide the spectrum into LF and HF spectrum can limit the accuracy of image SR. Besides, there is a need to express arbitrary-scale image SR within a single model in real-world application scenarios [19], [21]. Our statistical analysis results show that different scale factors also result in different degrees of image spectral degradation. Hence, to achieve a practical arbitrary-scale image SR approach using DCT information, it is necessary to divide image spectrum adaptively both according to scale factors and image features.

To address the above problem, we propose an end-toend trainable FREquEncy domain scale-arbitrary image Super-Resolution network, called FreeSR. We statistically analyze the spectral degradation degrees of different images at arbitrary scale factors in datasets DIV2K and Set5. Our analysis results show that the HF information of different images under different scale factors suffers from different degrees of degradation, but the LF spectra tend to be retained within a certain distribution range. Based on these results, we design an adaptive scale-aware feature division (SFD) mechanism based on deep reinforcement learning to realize a precise LF and HF spectra division for arbitrary-scale image SR tasks. Given the separated HF spectrum part of an LR image, we propose a scale-aware feature recovery (SFR) module to capture multilevel frequency features to adapt feature recovery for arbitraryscale factors. To our best knowledge, this is the first work that implements an end-to-end trainable image arbitrary-scale SR network using full frequency-domain information. Our main contributions are summarized as follows:

- We conduct a statistical analysis on different image SR datasets to learn the law of image degradation.
- We propose a scale-arbitrary image SR network both regarding to LF-HF division and feature adaptions in the frequency domain.
- Extensive experiments on public datasets (Set5, Set14, and Urban100) demonstrate the effectiveness of our SR network.

The outline of the paper is as follows. Section II reviews the related works. In Section III, we present the overview of our proposed method. The network architecture is illustrated in Section IV. Experimental results and analysis are given in Section V. Section VI concludes this paper.

### II. RELATED WORK

Image SR has been well-studied and achieved impressive performance due to the development of deep learning. The deep learning-based SR methods can be roughly classified into two categories according to the image processing domain: spatial-domain SR and frequency-domain SR. The existing mainstream SR methods focus on processing image SR in the spatial domain. Liu et al. [32] designed a cross convolution to extract edge features and achieved excellent results with more accurate edge restoration. Zhu et al. [9] proposed a lightweight single-image SR network based on an HRsize expectation-maximization attention mechanism for better balancing performance and applicability. Hong et al. [33] utilized the different distribution characteristics of channels in SR networks, and proposed a channel-wise distributionaware quantization scheme to improve the network efficiency. More comprehensive reviews on spatial-domain image SR are presented in [34], [35]. In all relevant studies, we focus on frequency-domain SR and arbitrary magnification methods, which are described in detail below.

### A. Frequency-domain Super Resolution

Numerous studies have demonstrated that frequency information of HR images can be expressed through CNNs. They convert images into various frequency domains, e.g., DFT, DCT, and DWT. Li *et al.* [13] transformed image super-resolution network into the frequency domain relying on convolution theorem. They cast convolutions in the spatial domain as products in the frequency domain, and non-linearity in the spatial domain as convolutions in the frequency domain, which is computationally efficient. Xue et al. [30] proposed a compact frequency domain neural network to reduce the model size of FNNSR. By using multiple convolutional layers with activation to learn the underlying structure, IFNNSR improved the quality of reconstructed images in the frequency domain. Guo et al. [31] integrated DCT into the network as a convolutional DCT (CDCT) layer and conducted a DCT deep SR network (ORDSR), achieving the best performance at the time. Xu et al. [17] innovatively designed a DCT spatial cube to achieve multi-level feature decomposition of LR images, and then revised an adaptive non-local double attention mechanism to achieve HF feature extraction adaptively, which can recover the HF information of the images effectively. Unlike the above two transforms, DWT is concerned with local spatial-domain information as well as local frequency-domain information. Alireza et al. [36] proposed a lightweight multi-domain SR network (SRNSSI), which is designed with a multi-domain residual block including a spatial-domain feature processing module for learning spatial information and a frequencydomain feature processing module for learning spectral information, enhancing the performance of the lightweight SR network. Xin et al. [37] decomposed the LR image into a series of wavelet coefficients (WCs), constructed a WCs prediction model to achieve the efficient and accurate reconstruction of the corresponding series of HR WCs, and then reconstructed the HR image. These methods focus on certain integer scale factors (e.g., X2, X3, X4), and each scale factor corresponds to a specific magnification module, which is thus not practical in real-world scenarios.

# B. Arbitrary-Scale Super Resolution

In the past few years, deep learning-based image superresolution has been widely studied, and these methods typically train a model for a fixed scale factor. Wang et al. [38] trained a single SR model for multiple fixed integer scale factors using a resolution-aware network (RAN) which consists of two sub-networks: a decision sub-network and an upsampling sub-network. Hu et al. [39] were the first to propose an arbitrary magnification network with only one model (Meta-SR). In most existing fixed-scale amplification networks, the parameters of the filters are learned directly from the training dataset. Unlike these methods, Meta-SR is designed with a weight prediction layer that can be trained to predict the weights for arbitrary-scale factors. Wang et al. [40] proposed a plug-in module that consists of a scaleaware up-sampling layer and multiple scale-aware feature adaption blocks, called ArbSR. The plug-in module enables the existing SR models to implement arbitrary magnification, where scale factors along horizontal and vertical directions could be different. Behjati et al. [41] designed a recursive structure of skip and dense connections to obtain lightweight feature extraction and realize single image arbitrary-scale super-resolution with a single model (OverNet). Pan et al. [42] regarded arbitrary upscaling and downscaling as one unified process and proposed a bidirectional arbitrary image

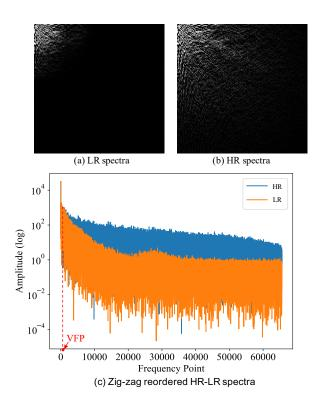


Fig. 1. (a) The spectra of bicubic-interpolation up-sampled LR image "butterfly". (b) The spectra of its corresponding HR image. (c) The zig-zag reordered HR-LR spectra.

rescaling network (BAIRNet) which using joint optimizing of arbitrary upscaling and downscaling to guarantee both upscaling accuracy and downscaling perception-quality. Yun et al. proposed an arbitrary magnification SR network  $(H^2 A^2 SR)$ , which performs feature adaption in the spatial domain, but magnificates features using zero padding and extracts HF components with a heurstic mask in the DCT domain. With an attention netowrk,  $H^2 A^2 SR$  has a substantial impact on SR image quality. As for real-world scenarios, Zhu et al. [19] coupled meta-learning with GAN to realize medical image arbitrary magnification. Fang et al. [43] analyzed the edge explicit expression of satellite images and proposed an arbitraryscale super-resolution network for satellite imagery based on edge enhancement. Different from these approaches, we use full frequency domain information to design an end-to-end trainable network for arbitrary-scale image SR.

### III. OVERVIEW

### A. Motivation

LR images are typically output by sensors with limited perception capabilities or down-sampled from HR images for saving storage space. Compared to HR images, LR images suffer from high information degradation in terms of high frequency. Fig. 1(a) and (b) are examples of LR and HR images ("butterfly" in Set5 [44]) in the DCT domain. Note that the LR image is magnified by 4.0 using bicubic interpolation so that it has the same scale as the HR image. In the DCT image, the LF information of the original image is distributed in the top left, and HF information is distributed in the down right. We can use the zig-zag algorithm to roll the image from the top left and can obtain the DCT spectra from low to high frequency points. Fig. 1(c) illustrates the degradation degrees between the LR and HR images along the frequency points. We can find that within a small range of LF points, the LR image shares the frequency information similar to the HR image. We call the end frequency point of the range as a valid frequency point (VFP). After the VFP, the LR spectra have significant information degradation. VFP can split the image DCT spectrum into LF information and HF information. Hence, besides being magnified to a target scale, the essence of image SR for an LR image is to restore that part of the lost HF information after the VFP. However, due to complex sources of LR images, how to find the VFP for different images is still challenging. To this end, this paper presents a statistical analysis of the image degradation degree to provide prior knowledge for deciding the value of VFP and restoring image HF information.

To establish a reasonable VFP search method, we statistically analyze several classical SR datasets (including DIV2K and Set14) to compare the differences in the degradation degree of different LR images at different scales. We randomly select  $8 \times 8$  blocks in each HR-LR image pair of these datasets and compare their DCT transformed frequencydomain features  $f_{HR}$  and  $f_{LR}$ . To analyze the difference between the frequency-domain features of HR and LR images, we normalize the difference between  $f_{HR}$  and  $f_{LR}$  as shown in the following equation:

$$f_d = |f_{HR} - f_{LR}| / f_{HR}.$$
 (1)

We set a threshold T to obtain the VFP from the normalized difference  $f_d$ . A VFP F is a frequency point, denoted as  $\forall i \in [0, F], f_d(i) < T$ . For example, we use T = 0.3 and show the statistical distribution of VFPs for the Set14 dataset in Fig. 2(a). We can find that at the same magnification scale, VFP has different values, rather than a single one, and between different scales, the values of VFP have different distributions. For example, at scale factor X2.0, the distribution of VFP ranges from 1 to 18, but at scale factor X4.0, the distribution only ranges from 1 to 7. Hence, the degradation degrees at different scales, or in different regions at the same scale have significant differences.

Considering that LR degradation is more severe as the scale factor increases, we should have a higher tolerance of the error between LR and HR images when the scale factor is larger. That is the threshold T for identifying the VFP should be different at different scales. Hence, after our repeated tests, we set the experience thresholds, T, as 0.09, 0.2, and 0.5 for scale factors X2.0, X3.0, and X4.0, respectively. Fig. 2(b) illustrates the VFP distribution of over seventy thousand  $8 \times 8$  blocks from the Set14 dataset. It can be seen that the maximum of VFPs at three scale factors are all not more than 13. Most of the VFPs are located in the range of [2, 4] (81.7% at X2.0, 76.8% at X3.0, and 81.3% at X4.0). Similarly, we also analyze the DIV2K dataset with these same thresholds and show the distributions of VFP in Fig. 2(c). We can also find that in DIV2K, the maximum value of VFP for all three scale factors is not more than 13. In summary, the above results suggest

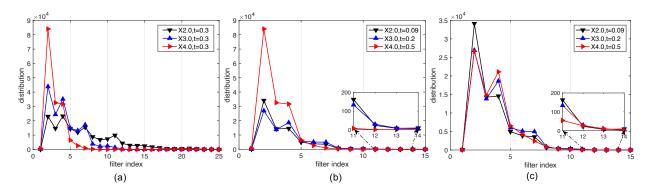


Fig. 2. Statistical analysis of the frequency features of HR-LR image pairs in dataset Set14 and DIV2K.

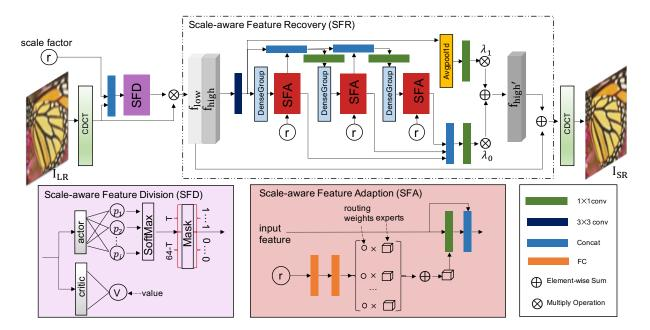


Fig. 3. The general framework of FreeSR. The input of network is the bicubic enlarged LR image  $I_{LR}$  and the scale factor r, and the output of the network is the SR result in spatial domain.

that we should select different VFPs in the range of 1 to 13 according to different image features and scale factors when performing image SR.

### B. Scale-aware Arbitrary Magnification Network

Our goal is to realize image arbitrary-scale SR using frequency (DCT) domain information. According to the above findings, the arbitrary-scale SR method should be scale-aware both in dividing low and high frequency points and restoring the lost HF information. To this end, we design an end-to-end trainable scale-aware SR network architecture (shown in Fig. 3). As shown in Fig. 2(a), the degradation of HF information varies for different scale factors, so when performing image arbitrary SR, our network considers two challenges: the first one is the adaptive identification of VFP; the second one is the scale-aware high-frequency feature recovery.

• To address the first challenge, we design a threshold selection mechanism based on deep reinforcement learning (DRL). By extracting the current LR's frequencydomain features and the scale factor as the state input, our mechanism can automatically generate a reasonable VFP. We use the MSE loss of the final SR and HR as the reward function of DRL to optimize the DRL policy.

• For the second challenge, we design a scale-aware feature recovery module in the DCT domain to capture multilevel features at arbitrary-scale factors. By utilizing a recursive structure, we improve the learning ability of the network and extract rich HF components.

### IV. METHODOLOGY

In this section, we present our proposed FreeSR in detail.

### A. Frequency Domain Transformation

As a special Fourier transform, discrete cosine transform (DCT) is lossless and reversible. Moreover, both its input and output are real numbers [45], DCT does not involve the calculation of the imaginary part, so it can reduce the computational complexity of networks compared to Fourier transformation. Assume that image I(x, y) of size  $H \times W$  in the spatial domain can be divided into  $H/N \times W/N$  blocks

of size  $N \times N$ , for the  $(i, j)^{th}$  block, the DCT coefficients are described as:

$$C_{i,j}(u,v) = \sum_{x=0}^{N-1} \sum_{y=0}^{N-1} I_{i,j}(x,y) \times w_{u,v}(x,y), \qquad (2)$$

where  $u, v \in \{0, 1, 2, ..., N - 1\}$ , and  $w_{u,v}(x, y)$  is the DCT basis function, defined as:

$$w_{u,v}(x,y) = C_{u,v} \cos\left[\frac{\pi}{N}(x+\frac{1}{2})u\right] \times \cos\left[\frac{\pi}{N}(y+\frac{1}{2})v\right], \quad (3)$$

$$C_{u,v} = \frac{\sqrt{1 + \alpha(u)}\sqrt{1 + \alpha(v)}}{N},\tag{4}$$

$$\alpha(u) = \begin{cases} 1 & if & u = 0, \\ 0 & otherwise. \end{cases}$$
(5)

$$\alpha(v) = \begin{cases} 1 & if \quad v = 0, \\ 0 & otherwise. \end{cases}$$
(6)

Through a zigzag reorder, the DCT basis  $\{w_{u,v}\}_{u,v=1,1}^{N,N}$  can be represented as  $\{w_i\}_{i=1}^{N\times N}$ . To establish an end-to-end network, in our method, the LR images  $I_{LR}$  are transformed into the frequency domain by a trainable CDCT layer [31]. We set N=8, thus, there are 64 filters  $\{w_i\}_{i=1}^{64}$  of size 8 × 8 in the CDCT layer. The input image x is convoluted with  $\{w_i\}_{i=1}^{64}$  to produce 64 frequency maps  $\{f_i\}_{i=1}^{64}$  of the entire image with a stride of S. Eq. 7 performs a convolution of an input image with a CDCT layer.

$$f_i = w_i * x, \forall i \in \{1, ..., 64\}.$$
(7)

With the above step, we obtain the spectral map  $\{f_i\}_{i=1}^{64}$  of the LR image  $I_{LR}$ .

# B. Scale-aware Feature Division

Given a DCT spectral map f of the bicubic-upsampled LR image, we need to identify the VFP F for f and divide finto a HF spectral map  $f_{high}$  and a LF spectral map  $f_{low}$ . As analyzed in Sec. III-A, the VFP F varies with scale factors and image contents. It is necessary to select different VFPs for different scale factors and different image blocks. The selection of VFP is an unsupervised learning task, and the goodness of VFP selection needs to be evaluated by the final image SR performance. Moreover, the value of VFP can also affect the effectiveness of HF information reconstruction and image SR, the degree of difference between the final SR image and the HR image can be used to motivate the selection of VFP. Therefore, we introduce reinforcement learning to optimize the VFP selection process by using the MSE loss of SR images and HR images as a reward value. Meanwhile, in order to build an end-to-end image SR deep learning model, we use a deep reinforcement learning network to implement adaptive VFP selection, thus realizing an end-to-end deep image SR network from image DCT transformation, LF-HF feature division, and HF feature reconstruction, ensuring the cooperative optimization of parameters in each module. Hence, based on on-policy actor-critic DRL, we design a scaleaware feature division (SFD) block in our FreeSR network to accomplish an adaptive LF-HF feature division.

The task of finding the precise VFP F for an image block can be formulated as a Markov decision process (MDP). Formally, an MDP can be described as a 5-tuple  $\langle S, A, P, R, \gamma \rangle$ , where S, A, R, and  $\gamma$  are the state space, action space, rewards, and discount factor, respectively. DRL is typically used to address sequential decision-making problems. But, the task of finding VFP F is an instant decision problem.  $\gamma \in [0, 1]$  specifies the importance between future rewards and the current reward, *i.e.*,  $\gamma = 0$  represents an agent only concerned with its immediate reward, while  $\gamma = 1$  denotes an agent striving for a long-term higher reward. Hence, by setting  $\gamma = 0$ , we perform the MDP in one step for the task of finding VFP. We describe the MDP in detail as follows:

**State Space**: In order to realize scale-aware property, we cascade the LR image  $(8 \times 8)$  spectra (64 dimensions) and a scale factor *r* to formulate the state *s* (a 65-dimension array):

$$s = \begin{bmatrix} f & r \end{bmatrix}. \tag{8}$$

Action Space: An action  $a \in A$  is the VFP for spectra division. As analyzed in Sec.III-A, the largest VFP for different DCT spectral maps (64 dimensions) at arbitrary-scale factors is 13. Hence, we set the action space A to be [1,13]. Given an action  $a \in [1, 13]$ , we generate a 64-dimension mask M, in which the value whose index is less than a is equal to be 1, otherwise 0:

$$M = [\underbrace{1\cdots 1}_{a} \underbrace{0\cdots 0}_{64-a}]. \tag{9}$$

With the mask M, we can generate a low  $f_{low}$  and high  $f_{high}$  spectral map by a multiply operation with the LR spectra  $f_{LR}$  and M:

$$f_{low} = f_{LR} \otimes M,$$
  
$$f_{high} = f_{LR} \otimes (1 - M).$$
 (10)

**Reward**: The reward function is used to optimize the DRL policy. Since our goal is to make the generated SR image approach the HR counterpart, we use the MSE loss of SR and HR images to set the reward function as follows:

$$R = 1 - \|I_{SR} - I_{HR}\|_2^2.$$
(11)

The closer the generated SR image is to the HR image, the higher the reward obtained by the DRL agent.

To integrate the optimization of the DRL policy with the major learning process for SR, we follow the actor-critic architecture to design an on-policy one-step DRL algorithm. An actor network  $\pi$  is parameterized by  $\theta$  and is responsible for generating actions for input states and interacting with the DRL environment. A critic network V is parameterized by  $\theta_v$  and is responsible for evaluating the performance of the actor and guiding action generations in the actor. By training the DRL model, we aim to obtain the policy  $\pi(a|s)$  which maps each state s to an action a so that the selected action can maximize the expected reward. The policy can be evaluated by the state-action value function  $Q_{\pi}(s, a)$ , which can be expressed as follows:

$$Q_{\pi}(s,a) = E_{\pi} [R_{t+1} + \gamma Q_{\pi}(S_{t+1}, A_{t+1}) | S_t = s, A_t = a]$$
  
=  $R_s^a + \gamma V_{\pi}(s')$   
=  $R_s^a.$  (12)

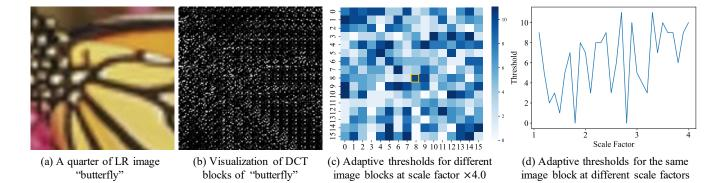


Fig. 4. The visualization of proposed adaptive VFP selection mechanism.

Note that we set  $\gamma = 0$  for concerned with the immediate reward. Besides,  $V_{\pi}(s)$  is the state value function, *i.e.*, the expectation of subsequent reward values for all possible actions A in the current state s:

$$V_{\pi}(s) = E\left\{\sum_{k=0}^{\infty} \gamma^{k} r_{k+1} | s_{0} = s, \pi\right\}$$
  
=  $E_{\pi} [R_{t+1}].$  (13)

The goal of the actor-critic algorithm is to find the best policy possible. We use the policy gradient method to update the policy parameter  $\theta$  as follows:

$$\theta := \theta + \alpha \nabla_{\theta} J(\theta), \tag{14}$$

$$\nabla_{\theta} J(\theta) = \frac{1}{N} \sum_{i=1}^{N} \nabla_{\theta} \log \pi_{\theta} \left( a_i \mid s \right) A^{\pi} \left( s, a_i \right), \qquad (15)$$

where  $\alpha$  is the learning rate and  $A_{\pi}$  is the advantage function and can be expressed as follows:

$$A_{\pi}(s,a) = Q_{\pi}(s,a) - V_{\pi}(s) = R_s^a - V_{\pi}(s).$$
(16)

According to the above function definition, we adopt an online training of the DRL model, i.e., when training the overall network architecture, the SR image generated by the current network and its corresponding HR image are used to calculate the action reward generated by the current DRL strategy, so as to update the DRL network parameters. This method enables effective fusion and synergistic optimization of VFP selection and HF feature recovery.

The visualization of our adaptive VFP selection mechanism is shown in Fig. 4. We display a quarter of the upsampled LR image "butterfly" with pixel  $128 \times 128$  in Fig. 4(a), and its corresponding  $16 \times 16$  DCT transformation blocks in Fig. 4(b), each of which stands for an  $8 \times 8$  image spectra. Fig. 4(c) shows the learned adaptive VFP of the  $16 \times 16$  blocks in Fig. 4(b) at scale factor ×4.0. It can be seen that different image blocks have different VFPs. Fig. 4(d) further illustrates that the VFP for the same image block highlighted in Fig. 4(c) also varies at different scale factors.

# C. Scale-aware Feature Recovery

Since the main task of SR is to recover the HF information from LR images, after adaptive feature division, we further conduct a scale-aware feature recovery (SFR) module to reconstruct the HF information of images at arbitrary scale factors. The recovered HF spectra  $f_{high'}$  is added on  $f_{low}$  to obtain the final image spectra  $f_{SR}$ . By a transpose convolution of the CDCT layer filters  $\{w_i\}_{i=1}^{64}$  and image spectra  $f_{SR}$ , the network outputs the final SR image  $I_{SR}$ .

Through the mask M generated in SFD, we obtain the HF spectra  $f_{high}$  and the LF spectra  $f_{low}$ . The HF spectra are first sent into a  $3 \times 3$  convolutional layer to extract the shallow features  $f_s$ . Then, we adopt the dense group in [41] to achieve a lightweight feature extraction by reusing information through a recursive structure of dense and skip connections, see Figure 3. The dense group is conducted by multiple modified versions of residual blocks (RBs) [46], which utilize wide low-rank convolutions instead of transitional residual blocks. By exploiting the inter-dependencies between feature channels, RBs focus on more informative features. The RB process is shown as:

$$f_o = \lambda_0 SE(WA(f_i)) + \lambda_i f_i, \tag{17}$$

where  $f_i$ ,  $f_o$  are the input and output of a residual block, WA is the wide activation operation, SE is the squeeze-and-excitation operation.

The input of an RB is connected in series with the output of all previous RBs in the group and merged with a  $1 \times 1$ convolution to form a locally dense group (LDG). The local information is progressively collected by  $1 \times 1$  convolution.

$$f_D = conv_{1\times 1}([f_0, ..., f_{D-1}]), \tag{18}$$

where  $f_D$  is the output feature map of LDG,  $[f_0, ..., f_{D-1}]$  is the concatenation operation of feature maps.

The output of LDG  $f_D$  and scale factor r are then sent into our proposed Scale-aware Feature Adaption (SFA) Block to realize arbitrary-scale feature learning. The SFA block is illustrated in Figure 3. First, the scale factor is sent into a model controller with two fully connected (FC) layers to generate routing weights. Then, we combine the routing weights with experts to achieve a scale-aware filter, in this scenario, experts stand for a set of convolutional kernels.

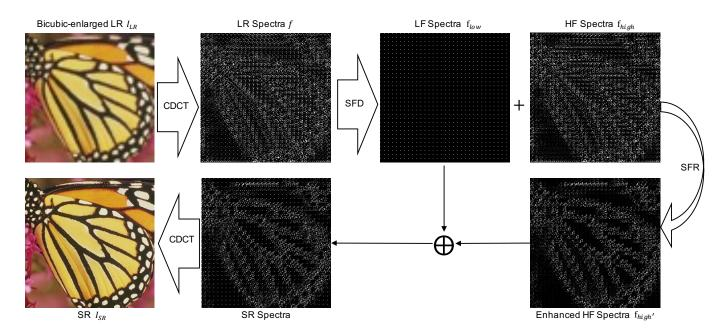


Fig. 5. Schematic diagram of input and output of each network module.

The predicted scale-aware features and input features are adaptively merged through a  $1 \times 1$  convolutional layer. Finally, the merged information is cascaded with the input feature to obtain the final output feature of the SFA block.

A recursion is performed in our network to achieve lightweight feature learning in the frequency domain. To ensure that no information is lost during the reconstruction process, a long-range skip connection is added to allow access to the original information and to encourage back-propagation of the gradients. We also design a global averaging pool "Avgpool1d" followed by a  $1 \times 1$  convolution layer to fully capture channel-wise dependencies from the aggregated information. The final HF spectra are then expressed as:

$$f_{high'} = \lambda_1 f_D + \lambda_0 \delta(conv_{1\times 1}(GAP(conv_{1\times 1}(f_s))))),$$
(19)

where  $f_{high'}$  is the output feature map,  $\delta$  is the ReLU activation, GAP is the global average pooling,  $\lambda_0, \lambda_1$  are learned parameters.

Finally, to ensure the effective retention of LF information and the cascading of low- and high- frequency information, SFR uses the mask M generated by the SFD module to remove the LF part of the recovered HF information  $f_{high'}$ :

$$f_{high'} = f_{high'} \otimes (1 - M). \tag{20}$$

 $f_{high'}$  is then added to the original  $f_{low}$  to form the final spectral feature  $f_{SR}$ . After sending it into a CDCT layer to realize the IDCT transformation, we obtain the SR results in the spatial domain. The step-by-step results of our network are shown in Fig. 5. It shows the low- and high- frequency characteristics and the enhanced HF spectrum in detail, including the LR image  $I_{LR}$ , the spectrum  $f_{LR}$ , the split LF spectrum  $f_{low}$  and HF spectrum  $f_{high}$ , the reconstructed HF spectrum  $f_{high'}$ , the final SR image spectrum  $f_{SR}$ , and the SR image  $I_{SR}$ .

# D. Loss Function

According to the method design, our loss function contains three parts: DCT transformation  $L_{DCT}$ , actor-critic cost-togo function  $L_{SFD}$ , and the frequency domain regularized loss function  $L_{SFR}$ . To guarantee reconstruction via the transpose convolution-based inverse, a pairwise orthogonality constraint on the filter/basis function of the CDCT layer is employed in our network.

$$\forall i \neq j, \left\| vec(w_i^T) vec(w_j) \right\|_2^2, \tag{21}$$

where  $i, j \in \{1, ..., 64\}$ , and  $vec(\cdot)$  is the vectorization operation that converts the matrix to a column vector. Besides, to preserve the order complexity of the DCT basis, we also introduce a regularization constraint:

$$\left\| var(w_t) - var(w_t^{dct}) \right\|_2^2,$$
 (22)

where  $t \in \{1, ..., 64\}$ ,  $w_t$  are the filters in CDCT layer,  $w_t^{dct}$  is the corresponding DCT basis function. var(w) is the variance of a filter w given by Bessel's correction version:

$$var(w) = \frac{1}{N^2 - 1} \sum_{m} (w^m - \frac{1}{N^2} \sum_{n} w^n)^2,$$
 (23)

where N = 8,  $\sum_{m} w^{m}$  and  $\sum_{n} w^{n}$  are the summation of all the elements in filter w. Ideally, the above two constraints should evaluate to be zero. Hence, we have the loss function  $L_{DCT}$  for DCT as follows:

$$L_{DCT} = \lambda \frac{1}{2} \sum_{(i,j), i \neq j} \|vec(w_i^T)vec(w_j)\|_2^2 + \mu \frac{1}{2} \sum_t \|var(w_t) - var(w_t^{dct})\|_2^2,$$
(24)

where  $\lambda$  and  $\mu$  are two weights for balancing these two constraints.



Fig. 6. Qualitative ablation study of different settings on "monarch", "barbara" in Set14 under scale factor  $\times 4.0$ . S1 is the baseline network ORDSR [31]. S2 introduces DG blocks on S1. S3 adds SFD on S2. S4 adds SFA on S3 (*i.e.*, FreeSR).

In our SFD block, the actor-critic operates in the forward, and the policy and value networks are updated at every step. According to the policy gradient method shown in Eq. (14), we use the following loss function to update the actor policy:

$$L_{\pi} = -\frac{1}{N} \sum_{i=0}^{N} A_{\pi_{\theta}}(s, a) log \pi_{\theta}(s, a) + \beta H(\pi_{\theta}(s, a)), \quad (25)$$

where we introduce the entropy H of the policy to the objective function. Adding H can improve network exploration by preventing premature convergence to suboptimal deterministic policies, and  $\beta$  is a weight to achieve the modulation of the entropy of the strategy, which is experimentally verified to be optimal when set to 0.01 [47].

The value function update usually adopts mean square error MSE as the loss function:

$$L_v = \frac{1}{2} \|R_s^a - V_\pi(s)\|_2^2.$$
(26)

The total actor-critic loss in the SFD block is defined as:

$$L_{SFD} = \frac{1}{2} (L_{\pi} + L_{v}).$$
 (27)

The goal of SFR is to restore the lost HF information, which is similar to feature extractions in the spatial domain. We can design a loss function for SFR, which, however, cannot constrain sufficient optimization for the end-to-end image SR. Hence, we use the MSE loss in the spatial domain to make the generated SR images approach the ground truth.

$$L_{SFR} = \frac{1}{2} \left\| I_{SR} - I_{HR} \right\|_{2}^{2}.$$
 (28)

Therefore, the total loss of our SR network is expressed as:

$$L_{total} = L_{SFR} + L_{DCT} + \omega L_{SFD}, \tag{29}$$

where  $\omega$  is used to modulate the weight of the reinforcement learning network, which is experimentally verified to be optimal when set to 0.1.

### V. EXPERIMENTS

# A. Data and Settings

We conduct experiments on the widely used Set14 dataset [48] and DIV2K dataset [49]. We crop all HR images to size 96 × 96 as training data, the HR images are down-sampled with a total of 30 scale factors in steps of 0.1 in the range of [1.1, 4.0], and then up-sampled using bicubic interpolation to form LR images with the same size as the HR images. To ensure the robustness and generalization of our method, we choose several commonly used datasets for testing: Set5 [44], Set14 [48], Urban100 [50], and DIV2K [49]. Our experiments are conducted on an NVIDIA GTX 3090Ti GPU with the PyTorch platform. The learning rate is initialized to  $2 \times 10^{-4}$ , and we add CosineAnnealingLR to change the learning rate following [51].

Two commonly used full-reference image quality evaluation metrics: peak signal-to-noise ratio (PSNR) and structural similarity (SSIM), are introduced in our work to evaluate the performance of different SR methods. Moreover, in real-world scenarios, we only have LR images without corresponding HR reference images. Hence, the no-reference image quality

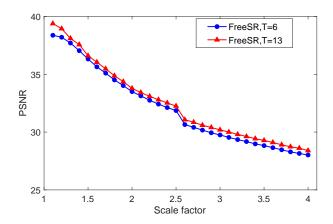


Fig. 7. Ablation study of VFP of scale-aware feature division module.

 TABLE I

 PSNR/SSIM RESULTS ACHIEVED BY OUR NETWORK WITH DIFFERENT

 SETTINGS ON SET14 OF SCALE FACTOR ×4.0.

Model	SFD	SFR		PSNR↑/SSIM↑	
Settings	SFD	SFA	DG	FSINK [/SSINI]	
S1	X	X	X	28.33/0.776	
S2	X	X	1	28.57/0.781	
S3	1	X	1	28.89/0.790	
S4	1	1	1	29.05/0.794	

evaluation indices such as natural image quality evaluator (NIQE) [52] and spatial-spectral entropy-based quality (SSEQ) [53] are introduced for further quality evaluation. Note that, all metrics were calculated in the luminance channel.

# B. Ablation Study

To assess the effectiveness of our proposed SFD and SFR, we conduct an ablation study on the Set14 dataset. Since the trainable CDCT layer is proposed in ORDSR [31] which is an image SR network in the frequency domain, we use it as the baseline. Hence, we have the first setting S1 the same as the ORDSR network, which has a CDCT layer for transforming an image into the DCT domain, a fixed threshold (3 for  $\times 4.0$ ) to divide LF and HF spectra, and multi-layer CNNs (15 layers) as the feature learning module. Based on S1, we further analyze the impact of the dense group (DG) used in our network (S2), in which we replace the 15 CNN layers with 3 DGs with the same connections as our SFR. Then, we include our SFD module into S2 as the setting S3 to evaluate the necessity of adaptive VFP selection. The last setting S4 applies both our SFD and SFR to investigate the overall effect of our proposed frequency-domain scale-aware arbitrary image SR (FreeSR).

It can be observed from Table I that the performance benefits from DG, SFD, and SFA. Compared with **S1**, the PSNR and SSIM values of **S2** are improved by 0.24dB and 0.64%. That is because DG can learn richer features through dense and skip connections than multi-layer CNNs in **S1**. When adding SFD to **S2**, the average PSNR and SSIM values of **S3** are significantly improved by 0.32 dB and 1.2%, respectively. This shows that adaptive segmentation of LF and HF information can achieve better performance than using fixed threshold segmentation. With our SFA blocks, the performance of **S4** is

TABLE II Comparison results of PSNR†/SSIM† on different datasets with scale factor of 2, 3, and 4. Bold indicates the best performance.

		PSNR↑/SSIM↑				
dataset	scale	FNNSR [13]	IFNNSR [30]	ORDSR [31]	FreeSR	
	×2.0	35.18/0.941	35.65/0.951	35.53/0.941	36.83/0.964	
Set5	×3.0	31.39/0.880	31.82/0.890	32.22/0.890	34.68/0.935	
	×4.0	29.31/0.823	29.76/0.840	30.52/0.852	32.51/0.897	
	×2.0	31.38/0.893	31.74/0.903	32.57/0.909	33.67/0.917	
Set14	×3.0	28.29/0.799	28.73/0.822	29.82/0.831	30.85/0.85	
	×4.0	26.58/0.723	26.97/0.737	28.34/0.777	29.05/0.794	
	×2.0	27.86/0.864	28.16/0.881	29.05/0.886	30.70/0.911	
Urban100	×3.0	25.16/0.757	25.48/0.782	26.38/0.800	27.56/0.841	
	×4.0	24.40/0.709	24.77/0.734	25.01/0.740	25.62/0.772	


further improved by 0.16dB and 0.5% compared to **S3**. Both SFD and SFA can improve the performance of the algorithm and SFD contributes more to our network.

We further show the visual comparison results of different settings in Fig. 6. It can be observed that the image reconstruction performance gradually improves as the modules are introduced one by one. For image "monarch", the enlarged parts show the body and wing of the butterfly, and the reconstructed image of **S4** has clearer and finer details than other settings. For image "barbara", both **S1**, **S2**, **S3** generate a deformed contour of the books, and the book contour generated by **S4** is more accurate. It suggests that both SFD and SFR are indispensable in our approach. Therefore, both SFD and SFR can significantly improve the visual effect of our network.

In Section III-A, we qualitatively analyze the VFP distributions of more than 70,000 image blocks, and the maximum VFP distributions at different scale factors are close to [1, 13]. but most of them are concentrated in the range of [2, 4]. To further demonstrate that different threshold selection leads to differences in network performance, we train FreeSR under different VFP selection ranges (i.e., the action space size in SFD), and then compare the impact of different VFP selection ranges on the SR network performance. Here, we choose two different action spaces [1, 6] and [1, 13], and evaluate the PSNR of the reconstructed images under 30 scale factors. Fig. 7 shows the final comparison results. It suggests that the FreeSR network can achieve better reconstruction performance when a larger VFP selection range is set. Notice that the larger the VFP, the slower the network convergence. To trade off network performance and training time, we set action space as [1, 13] during our training process.

### C. Comparison with State-of-the-art Methods

In this section, we compare the proposed FreeSR with representative and SOTA SR methods, both fixed scale and arbitrary scale. Since our work is complemented in the frequency domain, we first compare it with representative frequency-domain SR networks, such as FNNSR [13], IFNNSR [30], ORDSR [31], on integer scale factors X2/X3/X4. The experiments are conducted on widely used benchmark datasets Set5, Set14, and Urban100. The PSNR/SSIM results are shown in Table V-B, bold represents the best results. It can be observed from Table V-B that our FreeSR achieves the best performance compared to other frequency-domain SR networks. For example, at a scale factor of 4.0, the average PSNR and SSIM



baboon" in Set14

IFNNSR[22] /22.53dB

ORDSR<sup>[20]</sup> /22.68dB



Fig. 8. Recovered image of different frequency-domain methods under scale factor ×4.0.

of FreeSR are improved by 1.2 dB and 0.01 over ORDSR on the Set5 dataset. These frequency-domain SR networks try to recover as much HF information as possible. Therefore, the accurate division of LF-HF information and the precise learning of HF features are the keys to the design of frequencydomain SR network architecture. FNNSR and IFNNSR have limited reconstruction effects because they do not consider the division of LF-HF information. ORDSR applies a fixed threshold to divide the image spectrum into LF and HF spectrum, and multiple convolutional layers to extract HF features, which also has limited feature extraction performance. Our network architecture yields the finest performance through an adaptive feature division mechanism to retain the LF spectrum, and a feature recovery mechanism to extract multilevel features at arbitrary scale factors.


The qualitative results of different frequency-domain SR methods under scale factor  $\times 4$  are shown in Fig. 8. We select images "comic" and "baboon" in Set14 to demonstrate the reconstruction effect. It can be observed from Fig. 8 that our method tends to produce clear edges and detailed texture. For example, the pendants on the neck and the beard of the baboon recovered from our method are sharper and closer to the texture structure of HR images than other methods. The PSNR results of FreeSR are better than others due to the precise retention of LF information and recovery of HF features.

The amplification performance at integer scale factors shows

TABLE III PSNR↑/SSEQ↓ results of arbitrary upscale factors on Set5 DATASET, \* DENOTES THAT THE MODULES ARE RETRAINED WITH OUR TRAINING DATASET. THE BEST RESULTS ARE IN BOLD.

Scale	×1.2	×1.5	×2.0
OverNet [41]*	43.40/32.03	40.32/33.48	36.22/35.92
ArbSR [40]*	43.42/33.27	40.37/34.92	36.59/36.85
FreeSR	43.89/29.54	40.41/31.65	36.83/34.66
Scale	×2.3	×2.6	×3.0
OverNet [41]*	36.15/40.26	36.06/42.97	34.55/44.28
ArbSR [40]*	36.44/41.95	36.12/43.52	34.59/44.89
FreeSR	36.59/37.94	36.17/41.56	34.68/43.22
Scale	×3.4	×3.7	×4.0
OverNet [41]*	33.45/46.19	32.31/49.65	32.26/52.47
ArbSR [40]*	33.49/46.82	32.68/50.96	32.46/53.14
FreeSR	33.60/45.74	32.92/48.72	32.51/51.53

the superiority of our method in frequency-domain SR networks. We further verify the performance of the proposed method at arbitrary-scale factors. The existing arbitrary-scale SR networks [39], [40], [41], [21] are all implemented in the spatial or spatial-spectral domain. We choose the SOTA arbitrary magnification network OverNet [41] and ArbSR [40] for comparison. These networks are retrained on the same dataset for a fair comparison. The PSNR/SSEQ results of arbitrary-scale factors on the Urban100 dataset are shown in



"woman" in Set5

OverNet<sup>[29]</sup> /53.24/6.126

ArbSR<sup>[19]</sup>/53.11/6.119

FreeSR/52.79/5.928



HR/SSEQ //NIQE

Fig. 9. Recovered image of different arbitrary magnification methods under scale factor  $\times 3.5$ .

Table III. It can be observed that our method achieves better PSNR results compared with OverNet and ArbSR, and the SSEQ results are improved significantly. The qualitative results are shown in Fig. 9, we choose two reconstructed images of scale factor  $\times 3.5$  from the Urban100 dataset to present the SR performance. The subjective effect on the image "woman" shows that FreeSR can generate clear eye edges and eye details, while OverNet and ArbSR intend to produce blurry and artificial textures. Our method is designed with a precise feature division and multi-level feature adaption, therefore can eliminate artifacts and learn accurate and realistic details.

The quantitative and qualitative results demonstrate the priority of our method in frequency and spatial domain SR networks. In real-world scenarios, the efficiency of the algorithm is also a very important factor in evaluating the performance of the algorithm. Therefore, we further evaluate the running time and parameters of different arbitrary-scale SR networks. Table IV shows the average running time of images from the Set5 dataset. All the networks are implemented on the PyTorch platform, the run-time testing work is carried out on the MacOS M2 chip with an 8GB CPU. It can be observed that FreeSR can reconstruct SR images faster than ArbSR and OverNet. For example, at scale factor  $\times 2.0$ , the average time to reconstruct an image is 23.378s for the ArbSR algorithm, 2.6425s for the OverNet algorithm, and only 0.47s for our method. In addition, there are differences in the running time of the spatial-domain arbitrary-scale SR methods (ArbSR,

TABLE IV AVERAGE RUNNING TIME COMPARISON ON SET5 DATASET.

scale	ArbSR	OverNet	FreeSR
×2.0	23.378s	2.6425s	0.4700s
×3.0	10.768s	1.3193s	0.4698s
×4.0	6.093s	0.6609s	0.4699s
parameters	40.4M	0.92M	3.23M

OverNet) at different scale factors. This is because ArbSR and OverNet have different input LR image sizes at different scale factors. The larger the scale factor, the smaller the input image size is, and thus the shorter the running time. Our FreeSR enlarges the LR image to the same size as the HR image before feeding it into the network. And the size of the image fed into the network is the same at different scale factors, so the running time is almost the same. As for the network parameters, OverNet implements a lightweight structure and thus has fewer parameters than other networks, and FreeSR has much fewer parameters than ArbSR. In summary, our approach can provide better reconstruction results while maintaining algorithmic efficiency.

# D. Discussion

Although FreeSR is an efficient arbitrary-scale SR model, it still has some promotion space for its applicability. First, the image spatial-domain feature contributes a lot to the SR network. In the future, we will involve spatial features in this work to achieve a spatial-spectral feature cooperative SR network for better SR performance. Second, FreeSR currently only supports image arbitrary SR within a scale factor range [1.1, 4.0]. It is worthing to improve FreeSR for a larger and more practical scale factor range [54]. Third, the scene of real-time video compression is more urgent for image SR technology [55], [56], and video codec depends on many DCT operations. Hence, it is possible to integrate our FreeSR into the video codec framework to achieve efficient video compression.

### VI. CONCLUSION

In this paper, we propose FreeSR, a novel frequency-domain scale-aware image super-resolution network. By quantitatively analyzing the frequency spectra of LR-HR image pairs under different scale factors in the frequency domain, we prove that the LR image suffers from different degradations of high frequency information both regarding to scale factors and image content. We devise a scale-aware feature division module based on a deep reinforcement learning network, to realize a precise LF and HF spectra division. Moreover, we design a scale-aware feature recovery module in the frequency domain to capture multi-level features of arbitrary-scale factors. Experimental results show that our method outperforms the SOTA arbitrary-scale SR networks.

### REFERENCES

- S. Ma, X. Zhang, C. Jia, Z. Zhao, S. Wang, and S. Wang, "Image and video compression with neural networks: A review," *IEEE Transactions* on Circuits and Systems for Video Technology, vol. 30, no. 6, pp. 1683– 1698, 2019.
- [2] J. Yang, C. Yang, F. Xiong, F. Wang, and R. Wang, "Learned low bitrate video compression with space-time super-resolution," in *Proceedings of the IEEE/CVF Conference on Computer Vision and Pattern Recognition*, 2022, pp. 1786–1790.
- [3] L. Sun, C. Ma, Y. Chen, Y. Zheng, H. J. Shim, Z. Wu, and B. Jeon, "Low rank component induced spatial-spectral kernel method for hyperspectral image classification," *IEEE Transactions on Circuits and Systems for Video Technology*, vol. 30, no. 10, pp. 3829–3842, 2020.
- [4] J. Xie, L. Fang, B. Zhang, J. Chanussot, and S. Li, "Super resolution guided deep network for land cover classification from remote sensing images," *IEEE Transactions on Geoscience and Remote Sensing*, vol. 60, pp. 1–12, 2021.
- [5] W. Zhou, Q. Guo, J. Lei, L. Yu, and J.-N. Hwang, "Ecffnet: Effective and consistent feature fusion network for rgb-t salient object detection," *IEEE Transactions on Circuits and Systems for Video Technology*, vol. 32, no. 3, pp. 1224–1235, 2021.
- [6] M. Haris, G. Shakhnarovich, and N. Ukita, "Task-driven super resolution: Object detection in low-resolution images," in *International Conference on Neural Information Processing*, 2021, pp. 387–395.
- [7] J. Fang, H. Lin, X. Chen, and K. Zeng, "A hybrid network of cnn and transformer for lightweight image super-resolution," in *Proceedings of the IEEE/CVF Conference on Computer Vision and Pattern Recognition*, 2022, pp. 1103–1112.
- [8] J. Li, F. Fang, J. Li, K. Mei, and G. Zhang, "Mdcn: Multi-scale dense cross network for image super-resolution," *IEEE Transactions on Circuits and Systems for Video Technology*, vol. 31, no. 7, pp. 2547– 2561, 2021.
- [9] X. Zhu, K. Guo, S. Ren, B. Hu, M. Hu, and H. Fang, "Lightweight image super-resolution with expectation-maximization attention mechanism," *IEEE Transactions on Circuits and Systems for Video Technology*, vol. 32, no. 3, pp. 1273–1284, 2022.
- [10] K. Jiang, Z. Wang, P. Yi, G. Wang, K. Gu, and J. Jiang, "Atmfn: Adaptive-threshold-based multi-model fusion network for compressed face hallucination," *IEEE Transactions on Multimedia*, vol. 22, no. 10, pp. 2734–2747, 2019.

- [11] S. You, B. Lei, S. Wang, C. K. Chui, A. C. Cheung, Y. Liu, M. Gan, G. Wu, and Y. Shen, "Fine perceptive gans for brain mr image superresolution in wavelet domain," *IEEE Transactions on Neural Networks* and Learning Systems, pp. 1–13, 2022.
- [12] R. Chen and Y. Zhang, "Learning dynamic generative attention for single image super-resolution," *IEEE Transactions on Circuits and Systems for Video Technology*, pp. 1–1, 2022.
- [13] J. Li, S. You, and A. Robles-Kelly, "A frequency domain neural network for fast image super-resolution," in 2018 International Joint Conference on Neural Networks, 2018, pp. 1–8.
- [14] Y. Zhang, M. e Jing, Y. Fan, and X. Zeng, "Single image super-resolution neural network using frequency-domain information," in 2020 IEEE 15th International Conference on Solid-State Integrated Circuit Technology, 2020, pp. 1–3.
- [15] J. Liu, Y. Xie, H. Song, W. Yuan, and L. Ma, "Residual attention network for wavelet domain super-resolution," in *Proceedings of the IEEE International Conference on Acoustics, Speech and Signal Processing*, 2020, pp. 2033–2037.
- [16] R. Cai, Y. Ding, and H. Lu, "Frequet: A frequency-domain image super-resolution network with dicrete cosine transform," arXiv preprint arXiv:2111.10800, 2021.
- [17] R. Xu, X. Kang, C. Li, H. Chen, and A. Ming, "Dct-fanet: Dct based frequency attention network for single image super-resolution," *Displays*, vol. 74, p. 102220, 2022.
- [18] S. Son and K. M. Lee, "Srwarp: Generalized image super-resolution under arbitrary transformation," in *Proceedings of the IEEE/CVF Conference on Computer Vision and Pattern Recognition*, 2021, pp. 7782– 7791.
- [19] J. Zhu, C. Tan, J. Yang, G. Yang, and P. Lio', "Arbitrary scale superresolution for medical images," *International Journal of Neural Systems*, vol. 31, no. 10, p. 2150037, 2021.
- [20] F. Zou, W. Xiao, W. Ji, K. He, Z. Yang, J. Song, H. Zhou, and K. Li, "Arbitrary-oriented object detection via dense feature fusion and attention model for remote sensing super-resolution image," *Neural Computing and Applications*, vol. 32, no. 18, pp. 14549–14562, 2020.
- [21] J.-S. Yun and S.-B. Yoo, "Single image super-resolution with arbitrary magnification based on high-frequency attention network," *Mathematics*, vol. 10, no. 2, p. 275, 2022.
- [22] J. Zhang, C. Long, Y. Wang, H. Piao, H. Mei, X. Yang, and B. Yin, "A two-stage attentive network for single image super-resolution," *IEEE Transactions on Circuits and Systems for Video Technology*, vol. 32, no. 3, pp. 1020–1033, 2021.
- [23] H. Wu, Z. Zou, J. Gui, W.-J. Zeng, J. Ye, J. Zhang, H. Liu, and Z. Wei, "Multi-grained attention networks for single image super-resolution," *IEEE Transactions on Circuits and Systems for Video Technology*, vol. 31, no. 2, pp. 512–522, 2020.
- [24] J. Liang, H. Zeng, and L. Zhang, "Details or artifacts: A locally discriminative learning approach to realistic image super-resolution," in *Proceedings of the IEEE/CVF Conference on Computer Vision and Pattern Recognition*, 2022, pp. 5657–5666.
- [25] Y. Zuo, Q. Wu, Y. Fang, P. An, L. Huang, and Z. Chen, "Multi-scale frequency reconstruction for guided depth map super-resolution via deep residual network," *IEEE Transactions on Circuits and Systems for Video Technology*, vol. 30, no. 2, pp. 297–306, 2020.
- [26] P. Liu, H. Zhang, K. Zhang, L. Lin, and W. Zuo, "Multi-level waveletcnn for image restoration," in *Proceedings of the IEEE conference on computer vision and pattern recognition workshops*, 2018, pp. 773–782.
- [27] D. Fuoli, L. Van Gool, and R. Timofte, "Fourier space losses for efficient perceptual image super-resolution," in *Proceedings of the IEEE/CVF International Conference on Computer Vision*, 2021, pp. 2360–2369.
- [28] Z. Zhao, J. Zhang, S. Xu, Z. Lin, and H. Pfister, "Discrete cosine transform network for guided depth map super-resolution," in *Proceedings of the IEEE/CVF Conference on Computer Vision and Pattern Recognition*, 2022, pp. 5697–5707.
- [29] T. Guo, H. Seyed Mousavi, T. Huu Vu, and V. Monga, "Deep wavelet prediction for image super-resolution," in *Proceedings of the IEEE* conference on computer vision and pattern recognition workshops, 2017, pp. 104–113.
- [30] S. Xue, W. Qiu, F. Liu, and X. Jin, "Faster image super-resolution by improved frequency-domain neural networks," *Signal, Image and Video Processing*, vol. 14, no. 2, pp. 257–265, 2020.
- [31] T. Guo, H. S. Mousavi, and V. Monga, "Adaptive transform domain image super-resolution via orthogonally regularized deep networks," *IEEE Transactions on Image Processing*, vol. 28, no. 9, pp. 4685–4700, 2019.
- [32] Y. Liu, Q. Jia, X. Fan, S. Wang, S. Ma, and W. Gao, "Cross-srn: Structure-preserving super-resolution network with cross convolution,"

IEEE Transactions on Circuits and Systems for Video Technology, vol. 32, no. 8, pp. 4927–4939, 2022.

- [33] C. Hong, H. Kim, S. Baik, J. Oh, and K. M. Lee, "Daq: Channelwise distribution-aware quantization for deep image super-resolution networks," in *Proceedings of the IEEE/CVF Winter Conference on Applications of Computer Vision*, 2022, pp. 2675–2684.
- [34] W. Yang, X. Zhang, Y. Tian, W. Wang, J.-H. Xue, and Q. Liao, "Deep learning for single image super-resolution: A brief review," *IEEE Transactions on Multimedia*, vol. 21, no. 12, pp. 3106–3121, 2019.
- [35] D. C. Lepcha, B. Goyal, A. Dogra, and V. Goyal, "Image superresolution: A comprehensive review, recent trends, challenges and applications," *Information Fusion*, vol. 91, pp. 230–260, 2023.
- [36] A. Esmaeilzehi, M. O. Ahmad, and M. N. S. Swamy, "Srnssi: A deep light-weight network for single image super resolution using spatial and spectral information," *IEEE Transactions on Computational Imaging*, vol. 7, pp. 409–421, 2021.
- [37] J. Xin, J. Li, X. Jiang, N. Wang, H. Huang, and X. Gao, "Wavelet-based dual recursive network for image super-resolution," *IEEE Transactions* on Neural Networks and Learning Systems, vol. 33, no. 2, pp. 707–720, 2022.
- [38] Y. Wang, L. Wang, H. Wang, and P. Li, "Resolution-aware network for image super-resolution," *IEEE Transactions on Circuits and Systems for Video Technology*, vol. 29, no. 5, pp. 1259–1269, 2018.
- [39] X. Hu, H. Mu, X. Zhang, Z. Wang, T. Tan, and J. Sun, "Meta-sr: A magnification-arbitrary network for super-resolution," in *Proceedings* of the IEEE Conference on Computer Vision and Pattern Recognition, 2019, pp. 1575–1584.
- [40] L. Wang, Y. Wang, Z. Lin, J. Yang, W. An, and Y. Guo, "Learning a single network for scale-arbitrary super-resolution," in *Proceedings of the IEEE/CVF international conference on computer vision*, 2021, pp. 4801–4810.
- [41] P. Behjati, P. Rodriguez, A. Mehri, I. Hupont, C. F. Tena, and J. Gonzalez, "Overnet: Lightweight multi-scale super-resolution with overscaling network," in *Proceedings of the IEEE/CVF Winter Conference on Applications of Computer Vision*, 2021, pp. 2694–2703.
- [42] Z. Pan, B. Li, D. He, M. Yao, W. Wu, T. Lin, X. Li, and E. Ding, "Towards bidirectional arbitrary image rescaling: Joint optimization and cycle idempotence," in *Proceedings of the IEEE/CVF Conference on Computer Vision and Pattern Recognition*, 2022, pp. 17 389–17 398.
- [43] J. Fang, J. Xiao, X. Wang, D. Chen, and R. Hu, "Arbitrary scale super resolution network for satellite imagery," *China Communications*, vol. 19, no. 8, pp. 234–246, 2022.
- [44] M. Bevilacqua, A. Roumy, C. Guillemot, and M.-L. Alberi-Morel, "Lowcomplexity single-image super-resolution based on nonnegative neighbor embedding," *BMVA press*, vol. 135, pp. 1–10, 2012.
- [45] S. A. Khayam, "The discrete cosine transform (dct): theory and application," *Michigan State University*, vol. 114, pp. 1–31, 2003.
- [46] J. Yu, Y. Fan, J. Yang, N. Xu, Z. Wang, X. Wang, and T. Huang, "Wide activation for efficient and accurate image super-resolution," arXiv preprint arXiv:1808.08718, 2018.
- [47] V. Mnih, A. P. Badia, M. Mirza, A. Graves, T. Lillicrap, T. Harley, D. Silver, and K. Kavukcuoglu, "Asynchronous methods for deep reinforcement learning," in *Proceedings of the International conference* on machine learning. PMLR, 2016, pp. 1928–1937.
- [48] S. Schulter, C. Leistner, and H. Bischof, "Fast and accurate image upscaling with super-resolution forests," in *Proceedings of the IEEE* conference on computer vision and pattern recognition, 2015, pp. 3791– 3799.
- [49] E. Agustsson and R. Timofte, "Ntire 2017 challenge on single image super-resolution: Dataset and study," in *Proceedings of the IEEE Conference on Computer Vision and Pattern Recognition Workshops*, 2017, pp. 126–135.
- [50] J.-B. Huang, A. Singh, and N. Ahuja, "Single image super-resolution from transformed self-exemplars," in *Proceedings of the IEEE conference on computer vision and pattern recognition*, 2015, pp. 5197–5206.
- [51] S. Mishra, T. Yamasaki, and H. Imaizumi, "Improving image classifiers for small datasets by learning rate adaptations," in 2019 16th International Conference on Machine Vision Applications. IEEE, 2019, pp. 1–6.
- [52] A. Mittal, R. Soundararajan, and A. C. Bovik, "Making a "completely blind" image quality analyzer," *IEEE Signal processing letters*, vol. 20, no. 3, pp. 209–212, 2012.
- [53] L. Liu, B. Liu, H. Huang, and A. C. Bovik, "No-reference image quality assessment based on spatial and spectral entropies," *Signal processing: Image communication*, vol. 29, no. 8, pp. 856–863, 2014.

- [54] J. Lee and K. H. Jin, "Local texture estimator for implicit representation function," in *Proceedings of the IEEE/CVF Conference on Computer Vision and Pattern Recognition*, 2022, pp. 1929–1938.
- [55] J. Yang, C. Yang, F. Xiong, F. Wang, and R. Wang, "Learned low bitrate video compression with space-time super-resolution," in *Proceedings of* the IEEE/CVF Conference on Computer Vision and Pattern Recognition Workshops, 2022, pp. 1786–1790.
- [56] M. Afonso, F. Zhang, and D. R. Bull, "Video compression based on spatio-temporal resolution adaptation," *IEEE Transactions on Circuits* and Systems for Video Technology, vol. 29, no. 1, pp. 275–280, 2019.