RANA: Relightable Articulated Neural Avatars

Umar Iqbal^{1*} Akin Caliskan^{2*} Koki Nagano¹ Sameh Khamis¹ Pavlo Molchanov¹ Jan Kautz¹ ¹NVIDIA ²University of Surrey, UK https://nvlabs.github.io/RANA/



Figure 1. We present, RANA, an approach for learning dynamic and relightable full-body avatars from monocular RGB videos. A training frame of the person is shown in the first column. RANA can synthesize images of the person under novel poses, viewpoints, and lighting environments. In the insets, we show the synthesized albedo image, the normal map, and the target HDRI light map.

Abstract

We propose RANA, a relightable and articulated neural avatar for the photorealistic synthesis of humans under arbitrary viewpoints, body poses, and lighting. We only require a short video clip of the person to create the avatar and assume no knowledge about the lighting environment. We present a novel framework to model humans while disentangling their geometry, texture, and also lighting environment from monocular RGB videos. To simplify this otherwise ill-posed task we first estimate the coarse geometry and texture of the person via SMPL+D model fitting and then learn an articulated neural representation for photorealistic image generation. RANA first generates the normal and albedo maps of the person in any given target body pose and then uses spherical harmonics lighting to generate the shaded image in the target lighting environment. We also propose to pretrain RANA using synthetic images and demonstrate that it leads to better disentanglement between geometry and texture while also improving robustness to novel body poses. Finally, we also present a new photorealistic synthetic dataset, Relighting Humans, to quantitatively evaluate the performance of the proposed approach.

1. Introduction

Articulated neural avatars of humans have numerous applications across telepresence, animation, and visual content creation. To enable the widespread adoption of these neural avatars, they should be easy to generate and animate under novel poses and viewpoints, able to render in photo-

^{*}equal contribution. The work was partially done during AC's internship at NVIDIA.

realistic image quality, and easy to relight in novel environments. Existing methods commonly aim to learn such neural avatars using monocular videos [38–40, 46, 50, 58]. While this allows photo-realistic image quality and animation, the synthesized images are always limited to the lighting environment of the training video. Other works directly tackle relighting of human avatars but do not provide control over the body pose [19,34]. Moreover, these approaches often require multiview images recorded in a Light Stage for training, which is limited to controlled settings only. Some recent methods aim to relight RGB videos of a dynamic human but do not provide control over body pose [13].

In this work, we present the Relightable Articulated Neural Avatar (RANA) method, which allows photo-realistic animation of people under any novel body pose, viewpoint, and lighting environment. To create an avatar, we only require a short monocular video clip of the person in unconstrained environment, clothing, and body pose. During inference, we only require the target novel body pose and the target novel lighting information.

Learning relightable neural avatars of dynamics humans from monocular RGB videos recorded in unknown environments is a challenging problem. First, it requires modeling the complex human body articulations and geometry. Second, in order to allow relighting under novel environments, the texture, geometry, and illumination information have to be disentangled, which is an ill-posed problem to solve from RGB videos [8]. To address these challenges, we first extract canonical, coarse geometry and texture information from the training frames using a statistical human shape model SMPL+D [5, 30, 33]. We then propose a novel convolutional neural network that is trained on synthetic data to remove the shading information from the coarse texture. We augment the coarse geometry and texture with learnable latent features and pass them to our proposed neural avatar framework, which generates refined normal and albedo maps of the person under the target body pose using two separate convolutional networks. Given the normal map, albedo map, and lighting information, we generate the final shaded image using spherical harmonics (SH) lighting [41]. During training, since the environment lighting is unknown, we jointly optimize it together with the person's appearance and propose novel regularization terms to prevent the leaking of lighting into the albedo texture. We also propose to pre-train the avatar using photo-realistic synthetic data with ground-truth albedo and normal maps. During pretraining, we simultaneously train a single avatar model for multiple subjects while having separate neural features for each subject. This not only improves the generalizability of the neural avatar to novel body poses but also learns to decouple the texture and geometry information. For a new subject, we only learn a new set of neural features and fine-tune the avatar model to capture fine-grained person-specific details. In our experiments, the avatar for a novel subject can be learned within 15k training iterations.

To the best of our knowledge, RANA is the first method to enable relightable and articulated neural avatars. Hence, in order to quantitatively evaluate the performance of our method, we also propose a novel photo-realistic synthetic dataset, Relighting Humans (RH), with ground truth albedo, normals, and lighting information. The Relighting Humans dataset allows for simultaneous evaluation of the performance in terms of novel pose and novel light synthesis. We also perform a qualitative evaluation of RANA on the People Snapshot dataset [5] to compare with other baselines.

Our contributions can be summarized as follows:

- We present, RANA, a novel framework for learning relightable articulated neural avatars from short unconstrained monocular videos. The proposed approach is very easy to train and does not require any knowledge about the environment of the training video.
- Our proposed approach can synthesize photorealistic images of humans under any arbitrary body pose, viewpoint, and lighting. It can also be used for relighting videos of dynamic humans.
- We present a new photo-realistic synthetic dataset for quantitative evaluation and to further the research in this direction.

2. Related work

Mesh Based Human Avatars. These methods represent human avatars using a rigged mesh and an associated texture map. Earlier methods captured human avatars using multi-view cameras [10, 45] or with the help of depth sensors [9, 63]. However, their adoption remained limited due to the constrained hardware requirements. The recent works, therefore, focus on creating the avatars from monocular videos [4, 5] or images [6, 20, 22, 30, 56]. The methods [4, 5, 30] use body model fitting to capture the humans, while more recent methods use data-driven implicit functions combined with pixel-aligned features [42] for human reconstruction [6, 22, 56, 63]. The main limitation of these methods is that the shading information is baked into the texture, therefore, the avatars cannot be rendered with novel lights. PHORUM [6] is the only exception, however, it creates the avatar from a single image and relies on data-driven priors to hallucinate the occluded regions of the person. Hence, the generated images may not be the true representation of the person. In contrast, our approach uses video data to capture a detailed human representation, while also allowing the rendering of the person in novel lighting.

Neural Human Avatars. More recent methods learn a neural representation of the person and use neural renderers [49] to directly generate photorealistic images in




Table 1. Comparison of some of the representative methods for neural human avatar creation. Ours (RANA) is the only method that allows novel view, pose and light synthesis.

the target body pose and viewpoints [7, 11, 16, 21, 51, 55]. These methods are generally classified into 2D or 3D neural rendering based methods [49]. The 3D neural rendering methods represent the person using neural radiance fields [35] and render the target images using volume rendering [26, 38, 39, 50, 54]. The 2D neural rendering methods, on the other hand, use CNNs to render the images [18,40,58,62]. One limitation of the 3D neural rending methods is that the avatar has to be created from scratch for each person. In contrast, the 2D based methods offer some generalizability by sharing the neural renderer across multiple subjects [40]. Our method falls into the 2D neural rendering paradigm as we use CNNs to generate the albedo and normal images of the person. In particular, we take inspiration from ANR [40] for designing our framework. Tab. 1 compares existing neural avatar creation methods. Ours is the only method that allows synthesis under novel poses, viewpoints, and lighting, while also being generalizable.

Human Relighting. Relighting of human images has been studied extensively in the literature [14,25,27,29,31,43,47, 48,53,61,64]. However, these methods cannot render relighted images in novel body poses and viewpoints. Some recent methods allow relighting from novel views but provide no control over the body pose [13, 19, 36, 57]. Our approach, in contrast, provides full control over the body pose, viewpoint, and lighting.

3. Method

Our goal is to learn a relightable articulated neural avatar, RANA, that can synthesize photorealistic images of the person under any target body pose, viewpoint, and lighting. To create the avatar, we use a small video sequence $I = \{I_f\}_{f=1}^F$ with F video frames and assume no knowledge about the lighting environment and body poses present in the video. We parameterize RANA using the SMPL [33] body model to control the animation and use Spherical Harmonics (SH) [41] lighting to model the lighting. During inference, we only need the target body pose and target lighting information in the form of SH coefficients and do not require any exemplar images for groundtruth. Learning RANA from a monocular video requires capturing the geometry and appearance of the dynamic human while also disentangling the shading information. In order to tackle this ill-posed problem, we first capture the coarse geometry using the SMPL+D fits (Sec. 3.1). We use the coarse geometry to extract a coarse texture map from the training images which is converted to an albedo texture map using a convolutional network (Sec. 3.2). We then propose RANA that generates the refined albedo and normal maps. The refined normal maps are used to obtain the shading map using SH lighting which is combined with the refined albedo map to obtain the final image in the target body pose and light (Sec. 3.3). An overview of our method can be seen in Fig. 2. In the following, we describe each of these modules in greater detail.

3.1. Coarse Geometry Estimation

Given the training frames, we first estimate the coarse geometry of the person including the clothing and hair details. For this, we employ the SMPL+D [4, 30] variant of the SMPL body model [33]. SMPL is a linear function $M(\theta, \beta)$ that takes the body pose $\theta \in \mathbb{R}^{72}$ and shape parameters $\beta \in \mathbb{R}^{10}$ as input and produces a triangulated mesh $\mathbf{M} \in \mathbb{R}^{V \times 3}$ with V=6890 vertices. SMPL only captures the undressed shape of the body and ignores the clothing and hair details. For this, SMPL+D adds a set of 3D offsets $\mathbf{D} \in \mathbf{R}^{V \times 3}$ to SMPL to capture the additional geometric details, *i.e.*, $M(\theta, \beta, \mathbf{D}) \in \mathbb{R}^{V \times 3}$ can also model clothed humans. We refer the readers to [4, 30] for a detailed description of SMPL+D.

For fitting SMPL+D to training images, we first estimate the parameters of SMPL using an off-the-shelf method SM-PLify3D [23]. Since the person in the video remains the same, we optimize a single β for the entire video. We then fix the pose $\{\theta\}_{f=1}^{F}$ and shape β parameters and optimize for the offsets **D** using the following objective:

$$\mathbf{D} = \underset{\mathbf{D}'}{\operatorname{argmin}} \sum_{f=1}^{F} \mathcal{L}(M(\theta_f, \beta, \mathbf{D}')) = \mathcal{L}_{\operatorname{Sil}} + \mathcal{L}_{\operatorname{smooth}}.$$
 (1)

Here the term \mathcal{L}_{Sil} is the silhouette loss. We obtain the silhouette of SMPL+D vertices S_f for frame f using a differentiable renderer [32] while the target silhouette \hat{S}_t is obtained using a person segmentation model [12]. We define the \mathcal{L}_{Sil} loss as

$$\mathcal{L}_{\rm Sil} = \frac{1}{F} \sum_{f=1}^{F} |S_f - \hat{S}_f|.$$
 (2)

The term \mathcal{L}_{smooth} is a laplacian smoothing term to encourage the smooth surface of the mesh:

$$\mathcal{L}_{\text{smooth}} = \frac{1}{F} \sum_{f=1}^{F} ||L\mathbf{M}_{f}||, \qquad (3)$$

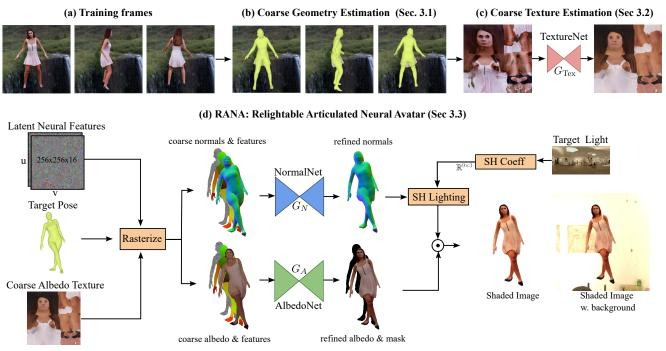


Figure 2. Overview of the proposed approach. (a) shows some training frames. (b) We estimate the coarse geometry of the person using the SMPL+D body model. (c) The SMPL+D fits are used to extract a UV texture map, which we process using TextureNet to obtain a coarse albedo texture map. (d) Given a target body pose, we rasterize person-specific neural features, coarse albedo, and coarse normals from SMPL+D to the target body pose and pass them to NormalNet and AlbedoNet to obtain refined normal and albedo maps, respectively. We then use the normal map and spherical harmonics lighting to obtain the shading image, which is multiplied with refined albedo to produce the shaded image. AlbedoNet also generates a binary mask, which we use to overlay the shaded image onto the background.

where L is the mesh Laplacian operator Note that we optimize a single set of **D** for the entire video, hence it does not model any pose-dependent geometric deformations. Some examples of SMPL+D can be seen in Fig. 2b.

3.2. Coarse Albedo Estimation

Given the SMPL+D fits for the training frames, we estimate an albedo texture map T_A of the person in the UV space of SMPL. We follow [5] and first extract a partial texture map for each frame by back-projecting the image colors of all visible vertices to the UV space. The final texture map T_I is then generated by calculating the median color value of most orthogonal texels from all frames. Depending on the available body poses in the training video, the obtained texture map can be noisy, and still have missing regions, *e.g.*, hand regions are often very noisy as no hand tracking is performed during SMPL fitting. Also, to ensure plausible relighting, the unknown shading from the texture map has to be removed, which is a challenging problem since decomposing shading and albedo is an ill-posed problem.

To address these problems, we propose TextureNet, G_{Tex} (Fig. 2c), which takes a noisy texture map T_I with unknown lighting as input and produces a clean albedo texture map as output, *i.e.*, $T_A = G_{\text{Tex}}(T_I)$. One main challenge for training such a model is the availability of training pairs of noisy/shaded and albedo texture maps. We generate

these pairs using 400 rigged characters from the Render-People dataset [2]. Since each character in RenderPeople has different UV coordinates, we follow [30] and register the characters with SMPL to obtain ground-truth UV maps in consistent SMPL UV coordinates. For noisy pairs, we generate images with random poses and lighting and extract texture maps like any other video mentioned above. We train $G_{\rm Tex}$ using the following losses:

$$\mathcal{L}_{\text{Tex}} = \mathcal{L}_{\text{pixel}} + \mathcal{L}_{\text{VGG}} + \mathcal{L}_{\text{GAN}}.$$
 (4)

Here \mathcal{L}_{pixel} is the L_1 loss between the predicted and groundtruth albedo texture maps, \mathcal{L}_{VGG} is L_1 difference between their VGG features, and \mathcal{L}_{GAN} is a typical GAN loss [17, 37]. More details about data generation and training of G_{Tex} are provided in Sec. A.1. Some examples of estimated albedo maps can be seen in Fig. 3.

3.3. Relightable Articulated Neural Avatar

The coarse albedo texture and geometry obtained so far lack photo-realism and fine-grained details of the person. First, the topology of SMPL+D is fixed and cannot fully capture the fine geometric details, for example, loose clothing or long hairs. Second, the TextureNet can confuse the texture of the person with shading and may remove some texture details while estimating the albedo texture map. In this section, we present RANA which utilizes the coarse



Figure 3. Examples of estimated albedo maps from noisy/shaded maps using our proposed TextureNet (Sec. 3.2). The first row shows some examples from the PeopleSnapshot dataset, while the second row shows examples from our proposed RelightingHuman dataset.

geometry and albedo map and generates photo-realistic images of the person. We parametrize RANA using the SMPL body model and SH lighting [5]. Specifically, RANA takes the target body pose θ and the target lighting in the form of second-order spherical harmonics coefficients $E \in \mathbb{R}^{9\times 3}$ as input and synthesizes the target image $I^{\theta,E}$ as:

$$I^{\theta,E} = \text{RANA}(\theta, E, K), \tag{5}$$

where K corresponds to the intrinsic parameters of the target camera viewpoint. One main challenge in learning such a neural avatar from a short RGB video is to maintain the disentanglement of geometry, albedo, and lighting, as any learnable parameters can overfit the training frames disregarding plausible disentanglement. Hence, we design RANA such that a plausible disentanglement is encouraged during training. Specifically, RANA consists of two convolutional neural networks NormalNet, G_N , and AlbedoNet, G_A , each responsible for generating the normal map $I_N^{\theta} \in \mathbb{R}^{h \times w \times 3}$, and albedo map, $I_A^{\theta} \in \mathbb{R}^{h \times w \times 3}$, of the person in the body pose θ , respectively. It also consists of a set of subject-specific latent neural features $Z \in \mathbb{R}^{256 \times 256 \times 16}$ in UV coordinates to augment the details available in the coarse albedo map and geometry.

More specifically, given the target body pose θ , we first generate the SMPL+D mesh $\mathbf{M}^{\theta} = M(\theta, \beta, \mathbf{D})$, where the shape parameters β and clothing offsets \mathbf{D} are the ones obtained in Sec. 3.1. We then use \mathbf{M}^{θ} to differentiably rasterize [32] the latent features Z and coarse albedo texture T_A to obtain a features image I_Z^{θ} and coarse albedo image \bar{I}_A^{θ} in the target body pose. We also rasterize a coarse normal image \bar{I}_N^{θ} and a UV image I_{uv}^{θ} using the normals and UV coordinates of M^{θ} , respectively. The refined normal image I_N^{θ} and refined albedo image I_A^{θ} are then obtained as

$$I_N^{\theta} = G_N(I_Z^{\theta}, \bar{I}_N^{\theta}, \gamma(I_{\rm uv}^{\theta})), \tag{6}$$

$$I_A^{\theta}, S^{\theta} = G_A(I_Z^{\theta}, \bar{I}_A^{\theta}, \gamma(I_{\rm uv}^{\theta})), \tag{7}$$

where S^{θ} is the person mask in the target pose and γ corresponds to the positional encoding of the UV coordinates [35]. Given the lighting E, we obtain the shading image $I_S^{\theta,E}$ using the normal map I_N^{θ} and SH lighting [41]. Under the usual assumptions of Lambertian material, distant lighting, and no cast shadows, the final shaded image $I^{\theta,E}$ is then obtained as

$$I^{\theta,E} = I^{\theta}_A \cdot I^{\theta,E}_S. \tag{8}$$

An overview of RANA can be seen in Fig. 2d. Since the lighting environment of the training video is unknown, we also optimize the second order SH coefficients $E \in \mathbb{R}^{9\times 3}$ [41] of the training video during training. Note that none of the learnable parameters in RANA depend on the lighting information. Hence, if the disentanglement of normals, albedo, and lighting during training is correct, we can simply replace *E* during inference with any other novel lighting environment to obtain relit images. We train RANA with the following objective:

$$\mathcal{L} = \mathcal{L}_{\text{pixel}} + \mathcal{L}_{\text{face}} + \mathcal{L}_{\text{mask}} + \mathcal{L}_{\text{VGG}} + \mathcal{L}_{\text{GAN}} \quad (9) + \mathcal{L}_{\text{reg}}^{\text{albedo}} + \mathcal{L}_{\text{reg}}^{\text{normal}}. \quad (10)$$

Here $\mathcal{L}_{\text{pixel}}$ is the L_1 difference between the generated image $I^{\theta,E}$ and the ground-truth training frame, $\mathcal{L}_{\text{face}}$ is the L_1 difference between their face regions to assign a higher weight to face, and $\mathcal{L}_{\text{mask}}$ is the binary-cross-entropy loss between the estimated mask S^{θ} using G_A and the pseudoground-truth mask obtained using a person segmentation model [12]. The term \mathcal{L}_{VGG} is the L_1 difference between the VGG features of generated and ground-truth images, and \mathcal{L}_{GAN} is the commonly used GAN loss [17, 37]. The term $\mathcal{L}_{\text{reg}}^{\text{albedo}}$ is the albedo regularization term that prevents the light information from leaking into the albedo image:

$$\mathcal{L}_{\text{reg}}^{\text{albedo}} = ||\sigma(I_A^{\theta}, k) - \sigma(\bar{I}_A^{\theta}, k)||^2.$$
(11)

Here I_A^{θ} is the albedo image obtained using G_A , \bar{I}_A^{θ} is the coarse albedo image, and σ is the Gaussian smoothing operator with a kernel size k=51. $\mathcal{L}_{\text{reg}}^{\text{albedo}}$ encourages the overall color information in I_A^{θ} to be close to \bar{I}_A^{θ} while disregarding the texture information. Similarly, $\mathcal{L}_{\text{reg}}^{\text{normal}}$ is the normal regularization loss which prevents the normal image I_N^{θ} to move very far from the coarse normal image \bar{I}_N^{θ} :

$$\mathcal{L}_{\text{reg}}^{\text{albedo}} = |S_{\text{smpl}}^{\theta} I_N^{\theta} - S_{\text{smpl}}^{\theta} \bar{I}_N^{\theta}|, \qquad (12)$$

where S_{smpl}^{θ} is the rasterized mask of SMPL+D mesh. It ensures that the regularization is applied only on the pixels where SMPL+D normals are valid. Note that no groundtruth supervision is provided to G_A and G_N . They are mostly learned via the image reconstruction losses, while the disentanglement of normals and albedo is ensured via the novel design of RANA and regularization losses.

3.3.1 Pre-training using synthetic data

While we design RANA such that it generalizes well to novel body poses, the networks G_A and G_N may still overfit to the body poses available in the training video, in particular, when the coarse geometry and albedo are noisy. A significant advantage of RANA is that it can be trained simultaneously for multiple subjects, *i.e.*, we use different neural features Z for each subject while sharing the networks G_A and G_N . This not only allows the model to see diverse body poses during pre-training but also helps in learning to disentangle normals and albedo. Hence, we propose to pretrain G_A and G_N on synthetic data. For this, we use 400 rigged characters from the RenderPeople dataset. We generated 150 albedo and normal images for each subject under random body poses and pretrain both networks using ground-truth albedo and normal images. We use the L_1 loss for both terms. For a new subject, we learn the neural features Z from scratch and only fine-tune G_A . During our experiments, we found that fine-tuning G_N is not required if the model is pretrained (see Sec. 4.3).

4. Experiments

In this section, we evaluate the performance of RANA using two different datasets. We perform an ablation study to validate our design choices and also compare our method with state-of-the-art and other baselines.

4.1. Datasets

Relighting Human Dataset. We propose a new photorealistic synthetic dataset to quantitatively evaluate the performance of our method. We use 49 rigged characters from the RenderPeople dataset [2] to generate photo-realistic images for each subject. We use HDRI maps from PolyHaven [1] to illuminate the characters and use the CMU motion capture dataset [3] to pose the characters. In contrast to our proposed method that uses image-based lighting, we use full Path Tracing to generate the dataset. Hence, it is the closest setting to an in-the-wild video, and any future work that uses a more sophisticated lighting model can be evaluated on this dataset. For a fair evaluation, we ensure that none of the characters is used during the training in Sec 3.2 and Sec 3.3. All testing images come with a ground-truth albedo map, a normal map, a segmentation mask, and light information. For our experiments, we evaluate on all 49 characters and learn a separate RANA model for each subject. We develop two different protocols for evaluation:

a) Novel Pose and Light Synthesis. This protocol evaluates the quality in terms of novel pose and light synthesis. We generate 100 training images for each subject rotating 360° with A-pose in front of the camera with fixed lighting. For testing, we generate 150 frames for each subject with random body pose and random light in each frame.

b) Novel Light Synthesis. This protocol evaluates the relighting ability of the methods. We generate 150 frames for train and test sets. The train set is generated with fixed lighting and random body poses. The body poses in the test set are exactly the same as the train sets, but each frame is generated using a different light source.

People Snapshot Dataset. [5]. This dataset consists of real videos of characters rotating in front of the camera. We use this dataset for qualitative evaluation.

4.2. Metrics

We report several metrics to evaluate the quality of synthesized images as well as the disentanglement of normal and albedo images. For synthesized images and albedo maps, we use Learned Perceptual Patch Similarity (LPIPS \downarrow) [60], Deep Image Structure and Texture Similarity (DISTS \downarrow) [15], Structural Similarity Index (SSIM \uparrow) [52] and Peak Signal-to-Noise Ratio (PSNR \uparrow). For normals, we compute the error in degrees (°).

4.3. Ablation study

We evaluate different design choices of RANA in Tab. 2 and Fig 4. We use protocol-a of the Relighting Humans dataset for all experiments. We first report the results of the final model which includes all loss terms in (15) and pretraining using synthetic data (Sec. 3.3.1). The full model achieves an LPIPS score of 0.217 for image synthesis and 0.219 for albedo map reconstruction. If we remove the loss term $\mathcal{L}_{reg}^{albedo}$ from (15), the LPIPS scores for image and albedo map reconstruction increase to 0.249 and 0.264, respectively. Note that the error for albedo maps increases significantly while the error for normal maps remains roughly the same. This indicates that without $\mathcal{L}_{reg}^{albedo}$ the light information leaks into the albedo image. An example of this behavior can also be seen in Fig 4c (w/o $\mathcal{L}_{reg}^{albedo}$).



(a) Ground Truth (b) Full Model (c) w/o $\mathcal{L}_{reg}^{albedo}$ (d) w/o coarse geo. & tex. (e) w/o pre-training Figure 4. **Ablation Study**. Impact of the different components of the proposed approach. Our full model yields the best results. Without the $\mathcal{L}_{reg}^{albedo}$ loss, the light information leaks into the albedo texture resulting in incorrect illumination. If we do not use coarse geometry and albedo texture, the resulting model does not generalize well to novel body poses. Similarly, training the model from scratch, without any pretraining on synthetic data, can result in an incorrect disentanglement of texture and geometry.

Mathad	Image			Normal Map Albe		Albed	do Map		
Method	LPIPS \downarrow	$FLIP\downarrow$	SSIM ↑	PSNR ↑	Degree [°] \downarrow	LPIPS \downarrow	$FLIP\downarrow$	$SSIM \uparrow$	PSNR \uparrow
Full model	0.217	0.204	0.751	19.498	64.350	0.219	0.207	0.779	21.832
w/o $\mathcal{L}_{\mathrm{albedo}}$	0.249	0.241	0.697	15.199	64.064	0.264	0.257	0.713	15.688
w/o coarse geo. & tex.	0.242	0.222	0.730	18.580	65.887	0.260	0.232	0.751	20.778
w/o pre-training	0.301	0.293	0.669	13.798	74.215	0.327	0.307	0.696	15.632
fine-tune G_N	0.219	0.205	0.746	19.198	64.226	0.221	0.210	0.778	21.577

Table 2. Ablation study. We evaluate the impact of different components of the proposed method. See Fig. 4 for a qualitative comparison.

Next, we evaluate the impact of coarse geometry and albedo texture on RANA. If we do not use coarse geometry and albedo, LPIPS score increases to 0.242 as compared to 0.217 for the full model. The normal error also increases to 65.9° from 64.3° . This is also evident from the qualitative results shown in Fig 4d, indicating that coarse geometry and albedo help in improved image synthesis quality, in particular when the target body pose is far from the training poses. Next, we evaluate the impact of pretraining on synthetic data. Without the pretraining, all error metrics increase significantly. Specifically, the LPIPS score for image reconstruction increases from 0.217 to 0.301, while the normal error increases from 64.3° to 74.2° . If we look at Fig 4e, we can see that shading information leaks into both the normals and albedo maps. Hence, pretraining the networks also help with the plausible disentanglement of geometry, texture, and light. Thanks to the design of RANA, we can pretrain on as many subjects as available, which is not possible with most of the state-of-the-art methods for human synthesis [38, 39, 50]. Finally, As discussed in Sec 3.3.1, we keep the network G_N fixed during finetuning if RANA is pretrained on synthetic data. In the last row of Tab. 2, we evaluate the case when G_N is also fine-tuned. We can see that it has a negligible impact on the results.

4.4. Comparison with other methods

Since RANA is the first neural avatar method that allows novel light and pose synthesis, we ourselves build some baselines as follows: **SMPL+D:** We rasterize the SMPL+D mesh normals and albedo texture (Sec. 3.1 & Sec. 3.2) in the target body pose and use SH lighting to generate the shaded images.

ANR [40]+**RH** [27]: We train an ANR [40] model which synthesizes images in the lighting of the training video. We then pass the generated images to the single-image human relighting method [27] to obtain the relighted images for the target light. We use the publicly available source code and models of [27].

Relighting4D [13] is a state-of-the-art human video relighting method. We use the publicly available source code and train it on our dataset.

The results are summarized in Tab. 3 and Fig 5. We do not report results of Relighting4D [13] for protocol-a since it cannot handle novel body poses as can be seen in Fig 5 (column-5). For protocol-a, our method clearly outperforms other baselines for final image synthesis results. Surprisingly, the SMPL+D baseline yields better numbers for albedo reconstruction, even though it provides overly smooth albedo textures. Our qualitative investigation (see Sec. A.4) suggests that the used image quality assessment metrics penalize color differences more than missing texture details. For very bright scenes, RANA can still leak some lighting information to the albedo texture resulting in higher errors for albedo maps even though it provides significantly better texture details than SMPL+D. This is evident from Fig. 5 and the final image synthesis results where RANA significantly outperforms SMPL+D baseline.

For protocol-b, RANA outperforms Relighting4D [13]



Figure 5. Comparison with the baselines and state-of-the-art methods. Column 1 shows a reference frame with the target body pose and lighting in the insets. In the absence of true reference images, for the Snapshot dataset (rows 1-2), we show training frames for reference. Columns 2-5 compare different methods for protocol-a, while columns 6-7 provide a comparison for protocol-b.

Method	Image			Normal Map			Albedo Map		
	LPIPS \downarrow	DISTS \downarrow	SSIM \uparrow	PSNR \uparrow	$Degree^\circ\downarrow$	\downarrow LPIPS \downarrow	DISTS \downarrow	SSIM \uparrow	$PSNR \uparrow$
Protocol (a): Novel Pose and Light Synthesis									
Ours	0.217	0.204	0.751	19.498	64.350	0.219	0.207	0.779	21.832
SMPL+D	0.265	0.225	0.751	19.678	64.121	0.216	0.182	0.811	22.623
ANR [40] + RH [28]	0.275	0.416	0.664	17.495	N.A.	0.266	0.429	0.656	14.804
Protocol (b): Novel Light Synthesis									
Ours	0.173	0.171	0.842	22.338	62.823	0.200	0.179	0.865	24.721
Relighting4D [13]	0.192	0.342	0.654	21.080	65.099	0.263	0.374	0.593	20.014

Table 3. Comparison with the baselines and state-of-the-art methods. See Fig. 5 for qualitative comparison.

across all metrics. Some qualitative comparisons can be seen in Fig. 5 (columns 6-7), where RANA clearly yields better image relighting results. Note that each model for Relighting4D [13] requires 260k iterations for training whereas RANA models are trained only for 15k iterations, thanks to our novel design that allows pre-training on synthetic data, allowing quick fine-tuning for new subjects. In contrast, Relighting4D [13] by design cannot be pretrained easily on multiple subjects. Finally, we provide additional qualitative results in the supplementary video.

5. Conclusion and Future Work

We presented RANA which is a novel framework for learning relightable and articulated neural avatars of humans. We demonstrated that RANA can model humans from unconstrained RGB videos while also disentangling their geometry, albedo texture, and environmental lighting. We showed that it can generate photorealistic images of people under any novel body pose, viewpoints, and lighting. RANA can be trained simultaneously for multiple people and we showed that pretraining it on multiple (400) synthetic characters significantly improves the image synthesis quality. We also proposed a new photorealistic synthetic dataset to quantitatively evaluate the performance of our proposed method, and believe that it will prove to be very useful to further the research in this direction.

The most pressing limitation of RANA is the assumption of Lambertian surface, no cast shadows, and image-based lighting. In the future, we hope to incorporate more sophisticated physically-based rendering in our framework which will hopefully result in better image quality and normal maps with more details. Moreover, RANA does not explicitly model motion-dependent clothing deformations. Modeling clothing deformations from a short video clip would be interesting future work.

A. Appendix

We provide the implementation details of our proposed approach in Sec. A.1 and Sec. A.2. We also provide more details about our proposed Relighting Humans dataset in Sec. A.3. Finally, we provide qualitative results to compare RANA with SMPL+D baseline for albedo texture map estimation in Sec. A.4. The qualitative results augment our comments regarding Tab. 3.

A.1. Implementation details of TextureNet

We use a vanilla U-Net architecture for TextureNet. It takes a noisy/shaded UV texture map with a resolution of 512×512 as input and produces the abledo texture with the same resolution as output. We also concatenate a 2D tensor of UV coordinates with the input texture map to provide part-specific information to TextureNet. We train the network using Adam optimizer with a batch size of 8 and a learning rate of $1e^{-4}$ with cosine annealing and a minimum learning rate of $1e^{-5}$. To avoid overfitting during training, we perform random noise augmentation to the input texture maps including coarse dropout, gaussian noise, random brightness, and MixUp ($\beta = 0.4$) [59]. As mentioned in the paper we train the model with the following loss function:

$$\mathcal{L}_{\text{Tex}} = \mathcal{L}_{\text{pixel}}(T_A, \hat{T}_A) + \lambda_{\text{VGG}} \mathcal{L}_{\text{VGG}}(T_A, \hat{T}_A) + \lambda_{\text{GAN}} \mathcal{L}_{\text{GAN}}(T_A),$$

where T_A and \tilde{T}_A are the predicted and ground-truth albedo texture maps, respectively. \mathcal{L}_{pixel} and \mathcal{L}_{VGG} correspond to the L_1 difference between ground-truth and predicted albedo texture maps and their VGG features, respectively. We use VGG16 to calculate the VGG features and use the features from relu_1_2, relu_2_2, relu_3_3 and relu_4_3 layers. For \mathcal{L}_{GAN} we use the PatchGAN discriminator [24]. We empirically set $\lambda_{VGG}=1$ and $\lambda_{GAN}=10$.

A.2. Implementation details of RANA

Similar to TextureNet, we use vanilla U-Net for AlbedoNet and NormalNet.

A.2.1 Pretraining.

For pretraining RANA, we use 400 characters from RenderPeople and generate 150 samples in the random body poses for each character. Each sample consists of a groundtruth albedo map, a normal map, and the person segmentation mask. We then train AlbedoNet and NormalNet using Adam optimizer with a batch size of 16 and learning rate of $1e^{-4}$ with cosine annealing and minimum learning rate of $1e^{-5}$. We optimize the following objective:

$$\mathcal{L} = \mathcal{L}_{normal} + \lambda_{a} \mathcal{L}_{albedo} + \lambda_{m} \mathcal{L}_{mask}$$

where,

$$\begin{split} \mathcal{L}_{\text{normal}} = & \mathcal{L}_{\text{pixel}}(I_N^{\theta}, \hat{I}_N^{\theta}) + \\ & \lambda_{\text{VGG}} \mathcal{L}_{\text{VGG}}(I_N^{\theta}, \hat{I}_N^{\theta}) + \\ & \lambda_{\text{GAN}} \mathcal{L}_{\text{GAN}}(I_N^{\theta}), \end{split}$$
$$\begin{aligned} \mathcal{L}_{\text{albedo}} = & \mathcal{L}_{\text{pixel}}(I_A^{\theta}, \hat{I}_A^{\theta}) + \\ & \lambda_{\text{VGG}} \mathcal{L}_{\text{VGG}}(I_A^{\theta}, \hat{I}_A^{\theta}) + \\ & \lambda_{\text{GAN}} \mathcal{L}_{\text{GAN}}(I_A^{\theta}), \end{split}$$

and

$$\mathcal{L}_{\text{mask}} = \text{BCE}(S^{\theta}, \hat{S}^{\theta}).$$

Here I_N^{θ} and \hat{I}_N^{θ} are the predicted and ground-truth normal maps, I_A^{θ} and \hat{I}_A^{θ} are the predicted and ground-truth albedo maps, and S^{θ} and \hat{S}^{θ} are the predicted and ground-truth segmentation mask of the person. We empirically chose $\lambda_a = 0.5$, $\lambda_m = 10$, $\lambda_{\rm VGG} = 5$, and $\lambda_{\rm GAN} = 0.1$. We train the model at the resolution of 512×512 for 230 epochs.

A.2.2 Personalization.

Given the RGB video of a novel subject, we optimize the latent features Z and lighting environment E of the video from scratch and only fine-tune AlbedoNet (G_A) . We keep G_A fixed for the first 1000 iterations and only optimize Z and E. This allows optimization of the latent features Z to be compatible with the pretrained G_A and G_N . We then optimize G_A , Z, and E jointly for a total of 15k iterations. As mentioned in Sec. 3.3, we optimize the following objective

$$\mathcal{L} = \mathcal{L}_{\text{pixel}} + \lambda_f \mathcal{L}_{\text{face}} + \lambda_m \mathcal{L}_{\text{mask}}$$
(13)

$$+\lambda_{\rm VGG}\mathcal{L}_{\rm VGG}+\lambda_{\rm GAN}\mathcal{L}_{\rm GAN} \qquad (14)$$

$$+ \lambda_{\mathrm{reg}}^{a} \mathcal{L}_{\mathrm{reg}}^{\mathrm{albedo}} + \lambda_{\mathrm{reg}}^{n} \mathcal{L}_{\mathrm{reg}}^{\mathrm{normal}}.$$
 (15)

We chose $\lambda_f=1$, $\lambda_m=10$, $\lambda_{\rm VGG}=5$, $\lambda_{\rm GAN}=0.1$, $\lambda_{\rm reg}^a=0.5$ and $\lambda_{\rm reg}^n=0.25$, For $\mathcal{L}_{\rm face}$, we project the nose keypoint of SMPL body model on to the image and crop a 100×100 patch around the face to compute the loss. All other losses are calculated on the 512×512 generated images as mentioned above.

A.3. Relighting Human Dataset

We provide more details about our proposed Relighting Humans dataset. The dataset consists of 49 subjects with 26 males and 23 female characters. The characters come in all appearances, including long hair, loose clothing, jackets, hats, head scarves, etc. Some example characters can be seen in Fig. 6. Moreover, we also provide some examples of training and testing sequences for protocol-a and protocol-b in Fig. 7 and Fig. 8, respectively.

A.4. Qualitative comparison with SMPL+D baseline

As reported in Tab. 3, SMPL+D baseline yields better quantitative results than RANA even though it provides overly smoothed texture details due to TextureNet confusing shading and texture during albedo texture map estimation. On the other hand, RANA recovers significantly better texture details, but sometimes lighting can still leak into albedo texture, especially for very bright or complex lighting environments. We found that the used evaluation metrics penalize color differences more than the texture details as we show in Fig. 9. In any case, RANA provides significantly better results for final image reconstruction as shown in Tab. 3.

References

- [1] Poly Haven, 2020. https://hdrihaven.com. 6
- [2] Render People, 2020. https://renderpeople.com/ 3d-people. 4, 6
- [3] Carnegie Mellon University Graphics Lab: Motion Capture Database. http://mocap.cs.cmu.edu, 2014. 6
- [4] Thiemo Alldieck, Marcus Magnor, Weipeng Xu, Christian Theobalt, and Gerard Pons-Moll. Detailed human avatars from monocular video. In *3DV*, 2018. 2, 3
- [5] Thiemo Alldieck, Marcus Magnor, Weipeng Xu, Christian Theobalt, and Gerard Pons-Moll. Video based reconstruction of 3d people models. In *CVPR*, June 2018. 2, 4, 5, 6
- [6] Thiemo Alldieck, Mihai Zanfir, and Cristian Sminchisescu. Photorealistic monocular 3d reconstruction of humans wearing clothing. In CVPR, 2022. 2
- [7] Guha Balakrishnan, Amy Zhao, Adrian V Dalca, Fredo Durand, and John Guttag. Synthesizing images of humans in unseen poses. In *CVPR*, 2018. 3
- [8] Jonathan T. Barron and Jitendra Malik. Shape, illumination, and reflectance from shading. In *TPAMI*, 2020. 2
- [9] Federica Bogo, Michael J Black, Matthew Loper, and Javier Romero. Detailed full-body reconstructions of moving people from monocular rgb-d sequences. In *ICCV*, 2015. 2
- [10] Joel Carranza, Christian Theobalt, Marcus A Magnor, and Hans-Peter Seidel. Free-viewpoint video of human actors. *ToG*, 2003. 2
- [11] Caroline Chan, Shiry Ginosar, Tinghui Zhou, and Alexei A Efros. Everybody dance now. In *ICCV*, 2019. 3
- [12] Liang-Chieh Chen, George Papandreou, Florian Schroff, and Hartwig Adam. Rethinking atrous convolution for semantic image segmentation. In CVPR, 2017. 3, 5

- [13] Zhaoxi Chen and Ziwei Liu. Relighting4d: Neural relightable human from videos. In ECCV, 2022. 2, 3, 7, 8
- [14] Paul Debevec, Tim Hawkins, Chris Tchou, Haarm-Pieter Duiker, Westley Sarokin, and Mark Sagar. Acquiring the reflectance field of a human face. In *Annual conference on Computer Graphics and Interactive Techniques*, 2000. 3
- [15] Keyan Ding, Kede Ma, Shiqi Wang, and Eero P. Simoncelli. Image Quality Assessment: Unifying Structure and Texture Similarity. *TPAMI*, 2022. 6
- [16] Patrick Esser, Ekaterina Sutter, and Bjorn Ommer. A variational U-Net for conditional appearance and shape generation. In *CVPR*, 2018. 3
- [17] Ian Goodfellow, Jean Pouget-Abadie, Mehdi Mirza, Bing Xu, David Warde-Farley, Sherjil Ozair, Aaron Courville, and Yoshua Bengio. Generative adversarial nets. In *NeurIPS*, 2014. 4, 5
- [18] Artur Grigorev, Karim Iskakov, Anastasia Ianina, Renat Bashirov, Ilya Zakharkin, Alexander Vakhitov, and Victor Lempitsky. Stylepeople: A generative model of fullbody human avatars. In CVPR, 2021. 3
- [19] Kaiwen Guo, Peter Lincoln, Philip Davidson, Jay Busch, Xueming Yu, Matt Whalen, Geoff Harvey, Sergio Orts-Escolano, Rohit Pandey, Jason Dourgarian, et al. The relightables: volumetric performance capture of humans with realistic relighting. In *TOG*, 2019. 2, 3
- [20] Tong He, Yuanlu Xu, Shunsuke Saito, Stefano Soatto, and Tony Tung. Arch++: Animation-ready clothed human reconstruction revisited. In *ICCV*, 2021. 2
- [21] Zhichao Huang, Xintong Han, Jia Xu, and Tong Zhang. Fewshot human motion transfer by personalized geometry and texture modeling. In *CVPR*, 2021. 3
- [22] Zeng Huang, Yuanlu Xu, Christoph Lassner, Hao Li, and Tony Tung. ARCH: Animatable reconstruction of clothed humans. In CVPR, 2020. 2
- [23] Umar Iqbal, Kevin Xie, Yunrong Guo, Jan Kautz, and Pavlo Molchanov. Kama: 3d keypoint aware body mesh articulation. In *3DV*, 2021. 3
- [24] Phillip Isola, Jun-Yan Zhu, Tinghui Zhou, and Alexei A Efros. Image-to-image translation with conditional adversarial networks. In CVPR, 2017. 9
- [25] Chaonan Ji, Tao Yu, Kaiwen Guo, Jingxin Liu, and Yebin Liu. Geometry-aware single-image full-body human relighting. In ECCV, 2022. 3
- [26] Wei Jiang, Kwang Moo Yi, Golnoosh Samei, Oncel Tuzel, and Anurag Ranjan. Neuman: Neural human radiance field from a single video. In *ECCV*, 2022. 3
- [27] Yoshihiro Kanamori and Yuki Endo. Relighting humans: Occlusion-aware inverse rendering for full-body human images. In *SIGGRAPH*, 2018. 3, 7, 8
- [28] Yoshihiro Kanamori and Yuki Endo. Relighting humans: Occlusion-aware inverse rendering for full-body human images. In SIGGRAPH Asia, 2018. 8
- [29] Manuel Lagunas, Xin Sun, Jimei Yang, Ruben Villegas, Jianming Zhang, Zhixin Shu, Belen Masia, and Diego Gutierrez. Single-image full-body human relighting. In *Eurographics* Symposium on Rendering (EGSR), 2021. 3

Image (Path Traced)	Albedo Image	Nomral Map	Segmentation Mask
	× ·		

Figure 6. Example subjects from our proposed Relighting Humans dataset. We provide the ground-truth albedo map, normal map and segmentation masks as the ground truths.




Figure 7. Example training (column-1) and testing (column 2-4) samples for **Protocol-a** of the proposed Relighting Humans dataset. The training frames are generated in an A-pose with the same lighting, while each of the test frames has a random body pose and lighting environment.

- [30] Verica Lazova, Eldar Insafutdinov, and Gerard Pons-Moll. 360-degree textures of people in clothing from a single image. In *3DV*, 2019. 2, 3, 4
- [31] Guannan Li, Chenglei Wu, Carsten Stoll, Yebin Liu, Kiran Varanasi, Qionghai Dai, and Christian Theobalt. Capturing




Figure 8. Example training (rows 1,3,5) and testing (rows 2,4,6) samples for **Protocol-b** of the proposed Relighting Humans dataset. The training frames are generated with fixed lighting and random body poses. The testing frames have exactly the same body poses as training frames but with different lighting environments.

relightable human performances under general uncontrolled illumination. In *Computer Graphics Forum*. Wiley Online Library, 2013. 3

- [32] Shichen Liu, Tianye Li, Weikai Chen, and Hao Li. Soft rasterizer: A differentiable renderer for image-based 3d reasoning. In *ICCV*, 2019. 3, 5
- [33] Matthew Loper, Naureen Mahmood, Javier Romero, Gerard Pons-Moll, and Michael J. Black. SMPL: A skinned multiperson linear model. *SIGGRAPH ASIA*, 2015. 2, 3
- [34] Abhimitra Meka, Rohit Pandey, Christian Haene, Sergio

Orts-Escolano, Peter Barnum, Philip Davidson, Daniel Erickson, Yinda Zhang, Jonathan Taylor, Sofien Bouaziz, Chloe Legendre, Wan-Chun Ma, Ryan Overbeck, Thabo Beeler, Paul Debevec, Shahram Izadi, Christian Theobalt, Christoph Rhemann, and Sean Fanello. Deep relightable textures - volumetric performance capture with neural rendering. *SIGGRAPH*, 39(6), 2020. 2

[35] Ben Mildenhall, Pratul P. Srinivasan, Matthew Tancik, Jonathan T. Barron, Ravi Ramamoorthi, and Ren Ng. NeRF: Representing scenes as neural radiance fields for view syn-



Figure 9. Qualitative comparison with SMPL+D baseline for albedo map reconstruction. We show the ground-truth albedo maps (column 1), reconstructed albedo maps by RANA (column 2), and the reconstructed albedo map by SMPL+D baseline (column 3). We also show a reference training frame (column 4) which is used to create the avatar. We overlay the SSIM and LPIPS scores on the reconstructed albedo maps. SMPL+D yields better quantitative metrics even though it generates overly smooth albedo maps. In contrast, RANA provides significantly better texture details but sometimes the light information still leaks into the albedo textures. The SSIM and LPIPS metrics seem to penalize more for color difference than missing texture details.

thesis. In ECCV, 2020. 3, 5

- [36] Rohit Pandey, Sergio Orts Escolano, Chloe Legendre, Christian Haene, Sofien Bouaziz, Christoph Rhemann, Paul Debevec, and Sean Fanello. Total relighting: learning to relight portraits for background replacement. *TOG*, 2021. 3
- [37] Taesung Park, Ming-Yu Liu, Ting-Chun Wang, and Jun-Yan Zhu. Semantic image synthesis with spatially-adaptive normalization. In *CVPR*, pages 2337–2346, 2019. 4, 5
- [38] Sida Peng, Junting Dong, Qianqian Wang, Shangzhan Zhang, Qing Shuai, Xiaowei Zhou, and Hujun Bao. Animatable neural radiance fields for modeling dynamic human bodies. In *ICCV*, 2021. 2, 3, 7
- [39] Sida Peng, Yuanqing Zhang, Yinghao Xu, Qianqian Wang, Qing Shuai, Hujun Bao, and Xiaowei Zhou. Neural Body: Implicit neural representations with structured latent codes for novel view synthesis of dynamic humans. In CVPR, 2021. 2, 3, 7
- [40] Amit Raj, Julian Tanke, James Hays, Minh Vo, Carsten Stoll, and Christoph Lassner. ANR-articulated neural rendering for virtual avatars. In CVPR, 2021. 2, 3, 7, 8
- [41] Ravi Ramamoorthi and Pat Hanrahan. An efficient representation for irradiance environment maps. In SIGGRAPH, 2001. 2, 3, 5
- [42] Shunsuke Saito, Tomas Simon, Jason Saragih, and Hanbyul Joo. Pifuhd: Multi-level pixel-aligned implicit function for high-resolution 3d human digitization. In CVPR, 2020. 2
- [43] Z. Shu, E. Yumer, S. Hadap, K. Sunkavalli, E. Shechtman, and D. Samaras. Neural face editing with intrinsic image disentangling. In *CVPR*, 2017. 3
- [44] Aliaksandra Shysheya, Egor Zakharov, Kara-Ali Aliev, Renat Bashirov, Egor Burkov, Karim Iskakov, Aleksei Ivakhnenko, Yury Malkov, Igor Pasechnik, Dmitry Ulyanov, et al. Textured Neural Avatars. In CVPR, 2019. 3
- [45] Jonathan Starck and Adrian Hilton. Surface capture for performance-based animation. *IEEE Computer Graphics* and Applications, 2007. 2
- [46] Shih-Yang Su, Frank Yu, Michael Zollhöfer, and Helge Rhodin. A-NeRF: Articulated neural radiance fields for learning human shape, appearance, and pose. In *NeurIPS*, 2021. 2
- [47] Tiancheng Sun, Jonathan T Barron, Yun-Ta Tsai, Zexiang Xu, Xueming Yu, Graham Fyffe, Christoph Rhemann, Jay Busch, Paul E Debevec, and Ravi Ramamoorthi. Single image portrait relighting. In *SIGGRAPH*, 2019. 3
- [48] Daichi Tajima, Yoshihiro Kanamori, and Yuki Endo. Relighting humans in the wild: Monocular full-body human relighting with domain adaptation. *Computer Graphics Forum*, 2021. 3
- [49] Ayush Tewari, Justus Thies, Ben Mildenhall, Pratul Srinivasan, Edgar Tretschk, W Yifan, Christoph Lassner, Vincent Sitzmann, Ricardo Martin-Brualla, Stephen Lombardi, et al. Advances in neural rendering. *Computer Graphics Forum*, 41(2):703–735, 2022. 2, 3

- [50] Shaofei Wang, Katja Schwarz, Andreas Geiger, and Siyu Tang. ARAH: Animatable volume rendering of articulated human sdfs. In *ECCV*, 2022. 2, 3, 7
- [51] Tuanfeng Y Wang, Duygu Ceylan, Krishna Kumar Singh, and Niloy J Mitra. Dance in the wild: Monocular human animation with neural dynamic appearance synthesis. In *3DV*, 2021. 3
- [52] Z. Wang, A. C. Bovik, H. R. Sheikh, and E. P. Simoncelli. Image quality assessment: From error visibility to structural similarity. *TIP*, 2004. 6
- [53] Zhibo Wang, Xin Yu, Ming Lu, Quan Wang, Chen Qian, and Feng Xu. Single image portrait relighting via explicit multiple reflectance channel modeling. In *ToG*, 2020. 3
- [54] Chung-Yi Weng, Brian Curless, Pratul P Srinivasan, Jonathan T Barron, and Ira Kemelmacher-Shlizerman. HumanNerf: Free-viewpoint rendering of moving people from monocular video. In CVPR, 2022. 3
- [55] Lingbo Yang, Pan Wang, Chang Liu, Zhanning Gao, Peiran Ren, Xinfeng Zhang, Shanshe Wang, Siwei Ma, Xiansheng Hua, and Wen Gao. Towards fine-grained human pose transfer with detail replenishing network. In *TIP*, 2021. 3
- [56] Ze Yang, Shenlong Wang, Sivabalan Manivasagam, Zeng Huang, Wei-Chiu Ma, Xinchen Yan, Ersin Yumer, and Raquel Urtasun. S3: Neural shape, skeleton, and skinning fields for 3d human modeling. In CVPR, 2021. 2
- [57] Yu-Ying Yeh, Koki Nagano, Sameh Khamis, Jan Kautz, Ming-Yu Liu, and Ting-Chun Wang. Learning to relight portrait images via a virtual light stage and synthetic-to-real adaptation. *SIGGRAPH ASIA*, 2022. 3
- [58] Jae Shin Yoon, Duygu Ceylan, Tuanfeng Y. Wang, Jingwan Lu, Jimei Yang, Zhixin Shu, and Hyun Soo Park. Learning motion-dependent appearance for high-fidelity rendering of dynamic humans from a single camera. In CVPR, 2022. 2, 3
- [59] Hongyi Zhang, Moustapha Cisse, Yann N. Dauphin, and David Lopez-Paz. mixup: Beyond empirical risk minimization. In *ICLR*, 2018. 9
- [60] Richard Zhang, Phillip Isola, Alexei A Efros, Eli Shechtman, and Oliver Wang. The unreasonable effectiveness of deep features as a perceptual metric. In *CVPR*, 2018. 6
- [61] Xiuming Zhang, Sean Fanello, Yun-Ta Tsai, Tiancheng Sun, Tianfan Xue, Rohit Pandey, Sergio Orts-Escolano, Philip Davidson, Christoph Rhemann, Paul Debevec, et al. Neural light transport for relighting and view synthesis. ACM Transactions on Graphics (TOG), 2021. 3
- [62] Hao Zhao, Jinsong Zhang, Yu-Kun Lai, Zerong Zheng, Yingdi Xie, Yebin Liu, and Kun Li. High-fidelity human avatars from a single rgb camera. In CVPR, 2022. 3
- [63] Tiancheng Zhi, Christoph Lassner, Tony Tung, Carsten Stoll, Srinivasa G Narasimhan, and Minh Vo. Texmesh: Reconstructing detailed human texture and geometry from rgb-d video. In ECCV, 2020. 2
- [64] Hao Zhou, Sunil Hadap, Kalyan Sunkavalli, and David W. Jacobs. Deep single portrait image relighting. In *ICCV*, 2019. 3