Yggdrasil Decision Forests: A Fast and Extensible Decision Forests Library

Mathieu Guillame-Bert gbm@google.com Google Switzerland

Richard Stotz richardstotz@google.com Google Switzerland

ABSTRACT

Yggdrasil Decision Forests is a library for the training, serving and interpretation of decision forest models, targeted both at research and production work, implemented in C++, and available in C++, command line interface, Python (under the name TensorFlow Decision Forests), JavaScript, Go, and Google Sheets (under the name Simple ML for Sheets). The library has been developed organically since 2018 following a set of four design principles applicable to machine learning libraries and frameworks: simplicity of use, safety of use, modularity and high-level abstraction, and integration with other machine learning libraries. In this paper, we describe those principles in detail and present how they have been used to guide the design of the library. We then showcase the use of our library on a set of classical machine learning problems. Finally, we report a benchmark comparing our library to related solutions.

CCS CONCEPTS

• Computing methodologies \rightarrow Classification and regression trees; Supervised learning; Boosting; Bagging.

KEYWORDS

machine learning, decision forests, random forest, gradient boosted trees, library, yggdrasil decision forests, tensorflow

ACM Reference Format:

Mathieu Guillame-Bert, Sebastian Bruch, Richard Stotz, and Jan Pfeifer. 2023. Yggdrasil Decision Forests: A Fast and Extensible Decision Forests Library. In Proceedings of the 29th ACM SIGKDD Conference on Knowledge Discovery and Data Mining (KDD '23), August 6–10, 2023, Long Beach, CA, USA. ACM, New York, NY, USA, 18 pages. https://doi.org/10.1145/3580305.3599933

KDD '23, August 6-10, 2023, Long Beach, CA, USA

© 2023 Copyright held by the owner/author(s).

ACM ISBN 979-8-4007-0103-0/23/08.

https://doi.org/10.1145/3580305.3599933

Sebastian Bruch sbruch@acm.org Pinecone United States

Jan Pfeifer janpf@google.com Google Switzerland

1 INTRODUCTION

This work introduces Yggdrasil Decision Forests (YDF), a library for the training, serving, and interpretation of decision forests[†]. Decision forests are a rich class of Machine Learning (ML) models that utilize decision trees as weak learners to learn powerful functions. Decision forests stand out for their ease of use due to the relatively small number of hyper-parameters that enjoy intuitive default values and stability; their competitive and often superior performance on tabular data; their native support for numerical and categorical features without the need for preprocessing; their robustness to noisy data; their sample efficiency; and, their lightweight training and fast inference. Popular decision forests learning algorithms include Random Forests [3], Gradient Boosted Decision Trees [9], AdaBoost [25], and popular decision tree learning algorithms include C4.5 [23], and CART [4].



Figure 1: Logo of the YDF library. Yggdrasil is a mythological holy tree in the Nordic culture. While not as ambious as the Yggdrasil tree, our library aims to reach and support all relevant domains of machine learning.

In spite of the advances in other areas of ML and the growth of neural networks in particular over the past decade, decision forests remain competitive solutions to many real-world problems and, as a technology, are integral to many production systems to date, as evidenced by the many open-source libraries [7, 13]. As such, software libraries that facilitate the use of decision forests are central to software engineering in industry as well as academic

Permission to make digital or hard copies of part or all of this work for personal or classroom use is granted without fee provided that copies are not made or distributed for profit or commercial advantage and that copies bear this notice and the full citation on the first page. Copyrights for third-party components of this work must be honored. For all other uses, contact the owner/author(s).

[†]Yggdrasil Decision Forests, whose logo is illustrated in Figure 1, is available at https://github.com/google/yggdrasil-decision-forests.

research, with the design choices behind them having significant ramifications for research and development. While we acknowledge that this is a challenge faced by software libraries in general, it is particularly more acute in ML due to its many moving parts and the sheer volume of novel methods and algorithms that make up a training or inference algorithm. If the library proves rigid and hard to extend in the face of rapid and often unforeseen developments in the literature, by continually building atop that stack, developers and researchers alike run the risk of creating overly complex and hard-to-maintain software which may ultimately constrain product quality and the scope of research.

With that in mind, we developed YDF based on four design principles: simplicity of use; safety of use; modularity and highlevel abstraction; and compatibility and integration with other ML libraries. These guidelines have proved consequential for the development of YDF, which is what motivated us to share them with the community for the benefit of software engineers and researchers. We discuss the four pillars of YDF in Section 2. To explain how these guidelines determined the design choices in the development of YDF, we discuss its architecture in detail in Section 3.1. In Section 4, we present an application of YDF to classical ML problems, followed by a complete benchmark to compare YDF with existing solutions in Section 5. Section 6 concludes this work.

YDF is used in several internal products with an estimated number of predictions in the tens of millions per second. YDF is integrated with TensorFlow [1], making it easy for users to integrate it and compare it to other machine learning algorithms, such as neural networks. This is particularly helpful as YDF is integrated in our internal AutoML systems, and has proven to be successful compared to deep models on certain tasks: YDF is the preferred solution in approximately a quarter of real-world use cases, with tens of thousands of models trained every day.

2 FOUR DESIGN PRINCIPLES

2.1 Simplicity of use

Simplicity of use refers to the ease and efficiency with which a typical user of the library can deploy and maintain a solution. This is an increasingly difficult objective because, with the democratization of ML, the users of ML libraries now include not just researchers and experienced software engineers, but also a diverse population of non-ML researchers, students, and hobbyists among others. In addition to standard software library development best practices, therefore, simplicity in the context of an ML library entails the following properties:

High-level interactions and messages: The API, documentation, error messages, and results (such as model evaluation reports), should communicate with enough abstraction that is easily digested by the user but that nonetheless provides enough context for troubleshooting. This often means communicating ideas at a high and intuitive level with as much detail as necessary to allow the user to build a mental model of the library and its workflows. In addition, error messages must provide directions and guidelines to resolve the underlying issues. To illustrate this point, we write in Table 1 two messages that describe the same underlying error from a supervised binary classification pipeline. Sensible default values and behavior: The library should rely on meaningful and documented default parameters and behaviors. Those default values and behaviors should be explicit to and adjustable by the user so that they can be tailored to their specific use case. For instance, while the quality of a model can often be improved by optimizing the hyperparameters of the learning algorithm, some hyper-parameter values give sufficiently satisfactory results in most cases (e.g., a shrinkage rate of 0.1 is reasonable for most cases in gradient boosted trees learning). As another example, YDF can automatically determine the characteristics and semantic (e.g., numerical vs. categorical) of an input feature-as detailed in Section 3.4. The output of this automated system is then presented to the user, which gives the user an opportunity to rectify an incorrectly determined type or to modify it arbitrarily.

In practice, YDF takes this rule one step further by adopting the following philosophy: Any operation that can be automated should be automated, the user should be made aware of the automation, and should be given control over it. This is summarized in YDF's motto: *"With only five lines of configuration, you can produce a functional, competitive, trained and tuned, fully evaluated and analysed machine learning model. With four more lines of configuration, you can compare this model to any other machine learning model.* With three more *lines, you can deploy your model in production.*".

Clarity and transparency: The user should have an accurate mental model of what the library does. To that end, the library must concretely define its concepts and terminology, and must accurately document metrics and algorithms with citations to the literature where appropriate. The library should explicitly note any heuristic or approximation that it uses for efficiency reasons on large datasets (e.g., evaluation on a random subset of the dataset). Reports should be self-contained, readable, and exhaustive.

2.2 Safety of use

Applied ML is rather unusual in that errors can lead to suboptimal yet entirely functional models! As an obvious example, tuning the hyper-parameters of a model on a held-out test dataset can lead to great offline but poor live model performance. This effect can be hard to distinguish from the impact of a distributional shift. Other common ML mishaps include modeling features according to an incorrect semantic (e.g., numerical features interpreted as categorical, thereby preventing the model from using order and scale information), or comparing trained models without accounting for the training and evaluation uncertainties.

The *safety of use* principle aims to reduce the likelihood for both experienced and inexperienced users to introduce such errors and increase the chances of catching them during development. For an ML library this entails the following:

Warning and error messages : Just as a compiler warns the user of potential mistakes, an ML library should look for possible errors and alert the user accordingly. When error seems likely or the impact of a potential error catastrophic, the error should interrupt the operation by default, with an

Table 1: Example of (a) poor and (b) well-written messages for an error.

(a) Invalid tensor shape name="internal_tensor_1" shape=[None, 4], dtype=int64, [large stack...]

(b) Binary classification training (task=BINARY_CLASSIFICATION) requires a training dataset with a label having 2 classes, however, 4 classe(s) were found in the label column "color". Those 4 classe(s) are [blue, red, green, yellow]. Possible solutions: (1) Use a training dataset with two classes, or (2) use a learning algorithm that supports single-class or multi-class classification e.g. learner='RANDOM_FOREST'

option to ignore it explicitly. When error seems less likely, a non-interrupting warning will do instead.

Furthermore, the note on high-level interactions and messages stated in the previous section applies to these warnings as well. For instance, the training of a multi-class classification model on a label that looks like a numerical value (i.e., with a large number of unique values), the error could state that: The classification label column "revenue" looks like a regression column (4,123 unique values or 50,000 examples, 99% of the values look like numbers). Solutions: or (2) disable the error with disable_error.classification_

look_like_regression=true.

Easily accessible, correct methods : The library should make it easy to (automatically) execute what is considered ML best practices. Explanations of those practices should be well documented and easily available to the user. For example, model evaluation should contain confidence bounds with a sufficiently detailed description of how they are computed (e.g., bootstrapping, closed form solution, approximation) and how they may be used. Similarly, model comparison should include the results of appropriate statistical tests.

2.3 Modularity and high level abstraction

Modularity is a well-understood but informal blueprint for providing adaptability in software design [27]. In YDF, modularity implies that any sufficiently-complex part of the code may be understood as an independent module, with the interface between the various modules relying on clearly and concretely defined high-level concepts that do not expose their internals, and that are extensible and interchangeable. The initial version of every module can be as simple and generic as possible, even at the expense of execution efficiency, to facilitate readability.

At the start of development, modularity incurs a development cost and may therefore seem unwarranted. In fact, overly generic and slow code can be counterproductive. In YDF, however, we observed that modularity brought about many advantages as we elaborate shortly. As the library grows with newly published techniques, some modules become overly complex or inefficient. In cases like that, modularity allows for the re-writing of a specific module in isolation without having to understand the library in its entirety. It also allows recycling unit- and integration-tests of the previous version of the module. A re-write may often involve breaking up a single module into sub-modular parts.

Consider, as an example, the splitter routines that are at the core of every decision tree learning algorithm and are responsible for selecting split conditions for an intermediate node in the tree. In YDF, the initial splitter implementation was a single module handling only numerical features on classification labels. The splitter was implemented using an "in-sorting" approach (i.e., sorting feature values for each node) making it simple to implement and test, usable for both deep and shallow trees, but slower than more advanced or specialized splitters. A few other splitters supporting other common feature types were later added as separate modules.

As support for other types of features (e.g., categorical, pre-sorted numerical, categorical-set [10], with or without missing values), other types of labels (e.g., regression, ranking), parameters (e.g., (1) Configure the training as a regression with task=REGRESSIONdivide and conquer growth, global growth [26], oblique splits [29]), and shape of trees (e.g., shallow, deep) became necessary, the splitters were refactored and sub-modularized. YDF splitter code is now organized into three types of modules responsible for label type, feature type, and the specific splitting logic, with the resulting organization favoring code reuse and reducing the cost of extension and maintenance. For example, the module handling binary classification (label type) is used for all feature types, and the module handling categorical features (feature type) is used for all label types. This new design incorporated the engineering experience acquired during the implementation of the first generation of splitters.

> Modularity also allows for the cohabitation of both genericand-slow and specialized-and-fast code, where the initial simple modules serve as the ground truth in unit testing of specialized or optimized modules. For example, as mentioned above, the first YDF splitters used a simple in-sorting approach. Later, more efficient but complex splitters (e.g., pre-sorting approach, distributed approach) used the in-sorting approach as unit tests. In the case of deep trees (e.g., trees trained by the Random Forest learning algorithm), in-sorting is sometimes more efficient than pre-sorting. The modularity thus allows YDF to dynamically choose the most efficient splitter implementation for each node.

2.4 Integration with other ML libraries

ML libraries and frameworks should easily interact with each other and allow compositions. The possibility of interaction between libraries reduces the risk of the "framework trapping effect," in which the user is limited to the methods available in the library they are most familiar with, or on which the project relies, possibly missing some more suitable methods available in other libraries, resulting in sub-optimal solutions. For example, while R [24] contains a rich variety of data mining and decision forest libraries, it is not trivial for TensorFlow [1] users to use them.

Composability is important for both research and advanced production work. For example, the composition of decision forests and neural networks can lead to improvements in model quality [5, 10, 14, 16]. But neural network libraries often show poor

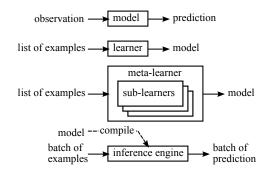


Figure 2: High level modules in YDF.

efficiency when executing the branching algorithms used to train decision forests, making the composability of neural networks and decision forests libraries a prerequisite for such hybrid research.

3 STRUCTURE OF YDF

In this section, we present the design decisions behind YDF and show the role the principles of Section 2 played in the formation of these decisions. Figure 2 depicts the high-level structure of YDF. We explain each of the components in this figure in the remainder of this section.

3.1 LEARNER-MODEL abstraction

YDF's inter-module communication and user API relies on two model-agnostic ML concepts: LEARNERS and MODELS. A MODEL is a function, in the mathematical sense, that takes an observation as input, and returns a prediction. A LEARNER is a function that takes a list of examples as input and returns a MODEL. An EXAMPLE is a couple {OBSERVATION, LABEL}.

The LEARNER-MODEL abstraction is simple but generic enough for the integration of any new learning algorithm because it makes few assumptions about how the learning algorithm or model work internally. LEARNERS, for example, are not required to rely on stochastic gradient descent for optimization.

The LEARNER-MODEL abstraction is commonly used in the nonparametric learning R [24] packages [17, 28, 32]. In contrast, in Python ML libraries, we more routinely encounter the ESTIMATOR-PREDICTOR paradigm. For example, in scikit-learn [6] both the training and inference logic are encoded into the same object using the *model.fit* and *model.predict* functions. A similar design choice exists in XGBoost [7] and TensorFlow [1]. Note that, for consistency, the port of YDF in TensorFlow, called *TensorFlow Decision Forests*, uses the ESTIMATOR-PREDICTOR abstraction.

We argue that the distinction between LEARNERS and MODELS allows for the separation of training and inference logic (the inference logic is generally simpler than training) as well as code reuse (i.e., different LEARNERS can train the same type of MODEL, and a given LEARNER can produce different types of MODELS). For example, Breiman et al. [4] and Guillame-Bert and Teytaud [11] are two algorithms to train Random Forest models. While the algorithms are different in the way they learn random forests, the models they produce have a similar structure, and the same post-training Random Forest-specific tools are applicable to both LEARNER's outputs. Finally, the separation of the learning and inference logic facilitates the development of technology-agnostic tools such as hyper-parameter tuners, cross-validation learner evaluators, model ensemblers, feature selection algorithms, and model agnostic interpreters.

To illustrate the benefit of separating the learning and inference logic for library integration and efficiency, consider the following example. Suppose a LEARNER trains a linear and a decision tree MODEL using two separate external libraries and returns the best performing one. The MODEL returned by the learner is either a linear model *or* a decision tree, compatible with the tooling and the respective external library. Deploying the model to a production service so as to generate predictions only requires loading the inference logic of one of the models. By comparison, if the learning and inference logic are packed into the same object, this object is not directly compatible with the external libraries. Finally, loading the model in a production setting to generate predictions requires loading (or at least making accessible) the inference and training logic of both models and the model selection logic.

In YDF, MODELS and LEARNERS are implemented by deriving abstract model and learner C++ classes respectively. This abstraction is independent of the task at hand: YDF includes LEARNERS with support for classification, regression, ranking, and uplifting tasks. The abstract classes expose various additional functionality common to many learners and models, such as (de-)serialization, determining variable importance, and human-readable summary.

A new LEARNER can be integrated into YDF using a C++ registration mechanism (e.g., REGISTER_AbstractLearner(MyLearner)) see Section 3.5 for details on the YDF registration mechanism. YDF comes with a few built-in LEARNERS such as CART [15], Random Forest [3] and Gradient Boosted Trees [9], as well as *meta*-learners that we will describe in Section 3.2. Additionally, YDF offers learners that are effectively wrappers to other ML libraries.

3.2 Meta-learners

One of the interesting properties of the LEARNER-MODEL abstraction is that it allows for the composition of algorithms. To illustrate this point, consider a hyper-parameter tuner which is code that is responsible for finding the optimal hyper-parameters of a learner. It turns out that a hyper-parameter tuner can itself also be thought of as a LEARNER: It returns a model trained with a base LEARNER but using the optimal hyper-parameter values. To make matters more interesting, the method used by the hyper-parameter tuner to assess the optimality of candidate hyper-parameters (e.g., cross-validation, train-validation) is itself a hyper-parameter of the hyper-parameter tuner! We call all such LEARNERs that use another or multiple other LEARNERS, META-LEARNERS.

Other META-LEARNERS include: the "calibrator" which calibrates the predictions of a MODEL; the "ensembler" which ensembles a set of MODELS; and the "feature selector" which determines the optimal subset of input features for a LEARNER on a given dataset. Yggdrasil Decision Forests: A Fast and Extensible Decision Forests Library




Figure 3: Representation of the three imbricated META-LEARNERS.

META-LEARNERS too can be composed together. Figure 3 shows an example of a calibrator META-LEARNER containing an ensembler, which itself contains both a hyper-parameter tuner optimising a Random Forest LEARNER, and a vanilla (i.e., without hyperparameter tuning) Gradient Boosted Tree LEARNER.

3.3 Model validation

By default, YDF LEARNERS do not take validation datasets as input. Instead, if the learning algorithm requires a validation dataset (e.g., for early-stopping), it is extracted once (for train-validation) or multiple times (for cross-validation) from the training dataset by the LEARNER implementation itself. The amount of examples to extract is a hyper-parameter of the LEARNER. For applications where distribution shift is a potential issue, YDF LEARNERS support an optional validation dataset as input. Each LEARNER can use this validation dataset as desired.

3.4 Automated feature ingestion

One of the more important facets of an input feature is its semantic, which directly determines its mathematical properties. Using the appropriate feature semantics is critical to train good models. YDF defines several model agnostic feature semantics: *Numerical features* (i.e., features with numerical semantics) are values in a continuous or discrete space with total ordering and scale significance. These generally represent quantities or counts, such as the age of a person, or the number of items in a bag. *Categorical features* are values in a discrete space without order. They are generally used to represent types such as the color *red* in the set {*red*, *blue*, *green*}. Other semantics include structural information like *categorical sets* (i.e., where a value is a set of categories), *categorical lists*, *numerical lists*, *numerical sets*, *text*, *boolean*, and *hashes*.

It is worth noting that the value of a feature may be *missing* or *unavailable* and that, for multi-valued features such as categorical sets in particular, a missing value is semantically different from the empty set. Algorithms take great care in handling missing values and different algorithms can handle missing values differently, which is referred to as imputation strategy. The decision tree learning algorithm used in decision forest LEARNERS, for example, supports *global* and *local* imputation where missing values are replaced by the mean (numerical features) or most frequent (categorical feature) value estimated on the whole dataset (global) or the examples in the same tree node.

Generally speaking, the semantics of an input feature cannot be determined reliably from values or its representation. For example, the string "2" in a CSV file could be a numerical value, a categorical value, free text, or a numerical list with only one element. YDF uses a number of heuristics to assist the user in automatically determining feature semantics and build auxiliary data structures and metadata as required for the given feature type (such as dictionaries for categorical features). As we noted previously, while basic heuristics often yield reasonable results, YDF insists that the user validate and optionally modify the automatically determined feature semantics.

3.5 Modularity

YDF is organized into interchangeable modules. Most modules are implemented with object-oriented programming inheritance, that is, by deriving and registering an abstract class. The LEARNERS and MODELS, "inference engines", and "distributed computation backend" modules are presented respectively in Sections 3.1, 3.7, and 3.9. Here, we describe other noteworthy modules.

- **READERS** read a stream of examples. Different dataset readers support different file formats.
- **WRITERS** write a stream of examples as a dataset with support for many file formats.
- **Decision tree IO** imports and exports a decision tree from and to a file stored on disk. This module is used by all models made of trees.
- **SPLITTERS** are algorithms that find the splitting conditions in a decision tree.

Official modules are directly part of the YDF code base. But custom modules can be hosted outside of the YDF code base using a Bazel [19] third-party dependency.

3.6 Model self evaluation

It is often essential to validate the quality of a model (i.e., to determine if quality is satisfactory) and use this information to direct model development (i.e., select the more performant model). A typical method to estimate model quality is by evaluating metrics of interest on held-out examples that are not seen by the learning algorithm. While simple, this method can be problematic and unstable in applications with a small amount of labeled data.

Other approaches to obtaining a fair estimate of model quality includes out-of-bag evaluation and cross-validation methods. In YDF, we abstract out all such model validation methods as a model SELF-EVALUATION module, leading to a powerful model-agnostic abstraction that can be utilized by LEARNERS and META-LEARNERS alike. For example, the feature-selector META-LEARNER can choose the optimal input features for a Random Forest MODEL using Outof-bag SELF-EVALUATION.

3.7 Inference engine

The most naïve algorithm to compute the prediction of a decision tree is made up of a single *while* loop that iterates from the root node of the tree, taking the left or right branch according to the node condition, and terminating at one of the leaves. This is shown in Appendix A.

This simple algorithm is, however, inefficient on modern CPUs due to its slow and unpredictable random memory access pattern and branching mispredictions [2]. This observation inspired a line of research to optimize tree inference by using more complex but more efficient tree traversal logic. A prominent example of tree inference algorithms is QuickScorer [18]. It can efficiently infer decision trees with up to 64 nodes on a 64-bit CPU, with the obvious caveat that it does not extend to larger trees such as those generated by the Random Forest algorithm [3].

In addition to the tree traversal algorithm, another factor that contributes to the latency of tree inference is the types of conditions in decision nodes. An inference algorithm that only supports one type of condition will inevitably be faster than an algorithm that supports many types. Additionally, instruction-level parallelism when available often has an outsize impact on latency. Finally, hardware accelerators (e.g. GPU, TPU, FPGA) allow for significant optimization as well.

To handle this diversity of solutions and to maximize model inference speed, but to shield the user from this complexity, YDF introduces the concept of *inference engine* or *engine* for short. An engine is the result of a possibly *lossy* compilation of a MODEL for a specific inference algorithm. In other words, we compile a MODEL into an engine, which is chosen based on the model structure and available hardware. In this way, space, complexity, and latency can be traded off depending on which factors are important to a particular production environment. For example, when the program size is important, such as on embedded devices like Internet-ofthings, and when the model is known in advance, YDF can be compiled with only the required engine.

3.8 Splitters

Splitters are modules that find the optimal decision for a given node according to a splitting criteria. Their complexity, therefore, is tied to the number and type of features as well as the cardinality of their space of values. By default, YDF's splitters are *exact* for numerical features, in the sense that numberical values are taken on face value and are in no way transformed (e.g., by discretization). This naturally leads to more candidate splits to be considered, an approach that could prove slow when the value of a feature cover a large range. This exact approach is similar to XGBoost [7] but different from LightGBM [13]. Like those libraries, YDF also supports *approximate* splitting but discretization, leading to a significant speed-up at the cost of a potential degredation to model quality.

In addition to numerical features, YDF natively supports categorical features with exact splitting [8] (similar to LighGBM), random categorical projection [3], and one-hot encoding (similar to XGBoost). Finally, YDF has special support for oblique numerical splits [29] and categorical-set splits [10].

3.9 Distributed training

Distributed training is essential for training on large datasets and computationally-intensive learning algorithms such as hyper-parameter tuners. To facilitate the development of distributed algorithms, YDF defines an API with the primitives necessary for decision forest distributed training, along with a distributed training framework for common META-LEARNERS, all with built-in fault-tolerance.

The implementation of this API are modulable, with two particular implementations available based on gRPC and TensorFlow Parameter Server distribution strategies. But because the development and testing of distributed algorithms can be cumbersome, YDF also contains a third implementation specialized for development, debugging, and unit-testing. This implementation simulates multi-worker computation in a single process, making it easy to use breakpoints or execute the distributed algorithm step by step. How the user selects which distributed implementation to use is a single piece of configuration.

The YDF implementation of decision forests distributed training relies on both "feature parallel" and 'example parallel" distribution based on the work of Guillame-Bert and Teytaud [11]. Each *training worker* is responsible for a subset of input features. Communication between workers is optimized with a delta-bit encoding and multi-round hierarchical synchronization so as to minimize the maximum network IO among workers. The type and number of features allocated to each worker is dynamically adjusted to handle fluctuation in worker availability due to concurrent execution. Workers evaluate the quality of the model on a validation dataset, and possibly trigger early stopping of the training.

3.10 Multi API and integration with other ML frameworks

C and C++ code is generally well supported by other languages. YDF is available in C++, on the web platform using JavaScript and WebAssembly, in Go, and Command line interface (CLI). YDF is also available in Python through TensorFlow [1] under the name TensorFlow Decision Forests, making it compatible with the TensorFlow ecosystem. YDF supports NumPy [12] and Pandas [31] making it easy to use on small datasets in Python. YDF can read scikit-learn [6] decision forest models. YDF is also available as a Google Sheets add-on under the name Simple ML for Sheets [20]. This add-on makes standard modeling actions such as model training, evaluation and interpretation available without coding. It also exposes ML concepts to non-ML savvy users. For example, the task of "predicting missing values" is implemented using model training+inference, while the task of "detecting abnormal values" is implemented using cross-validation.

It is worth noting that models and training configurations are cross-API compatible. For example, a model trained with the Python API can be run with the JavaScript API.

3.11 Backwards compatibility and default values

YDF models are fully backwards compatible—as an anecdote, models trained in 2018 are still usable today. Additionally, the YDF training logic is deterministic: The same LEARNER on the same dataset always returns the same MODEL. This last rule may only be violated by changes in the underlying pseudo-random number generator implementation.

An important property of YDF, and a constraint we impose on the development of the library, is that hyper-parameters are backwards compatible: Running a LEARNER configured with a given set of hyper-parameters always returns the same MODEL—modulo changes to the pseudo-random number generators. This implies that default hyper-parameters cannot change and that all newer methods of learning are disabled by default. By construction, the default values of all hyper-parameters are set to the values recommended in the paper that introduces the algorithm or in the authors' implementation of it. For example, by default, classification Random Forest uses an attribute sampling ratio of the square root of the total number of features as recommended by Breiman [3].

To simplify the use of the library, particularly for users who would like to use the latest algorithms in YDF but who are not wellversed in the literature and may not understand fully the hyperparameters involved, YDF offers a hyper-parameter template system. For example, a learner configured with the benchmark_rank1 parameter template will be trained with the best hyper-parameters according to our benchmark on a large number of real-world datasets. The benchmark_rank1@v1 template for the gradient boosted trees learner [9] uses global tree growth [26] (i.e., best first or leaf-wise growth), sparse oblique splits [29], and random categorical splits [3]. As new versions of YDF are released, those hyper-parameters can change but YDF retains version information. For example, a learner configured with the benchmark_rank1@v1 will be trained on the best hyper-parameters in version 1 of this template.

4 USAGE EXAMPLES

This section demonstrates a use case where we apply YDF for binary classification on the Adult dataset (also known as the Census Income dataset). This dataset is stored in two CSV files containing the training and test examples. Input features are either numerical or categorical, with some feature values missing.

We first highlight how one may use YDF with the CLI API to train, evaluate and analyse a classical gradient boosted trees model. This API is similar (but less verbose) than the C++ interface. We then show how to use the TensorFlow Decision Forests API and the Simple ML for Sheets tool to do the same task. In all three cases, the hyper-parameters of the learner are left to their default values. In addition, the input features are not explicitly fed to YDF; instead, YDF will use all available features (excluding labels) with automated semantic detection.

4.1 The CLI API

The following is the CLI usage example. The resulting artefacts dataspec, model information, model evaluation report, and model inference benchmark report—are included in Appendix B for completeness.

```
# Detect feature semantics, producing dataspec
infer_dataspec --dataset=csv:train.csv
    --output=dataspec.pbtxt
```

```
# Print details of the inferred semantics
show_dataspec --dataspec=dataspec.pbtxt
```

```
# Configure the learner
cat <<EOF > learner.pbtxt
task: CLASSIFICATION
label: "income"
learner: "GRADIENT_BOOSTED_TREES"
EOF
```

```
# Train the model
train --dataset=csv:train.csv \
    --dataspec=dataspec.pbtxt \
    --config=learner.pbtxt \
    --output=model_path
```

Display information about the model show_model --model=model_path

```
# Evaluate the model
evaluate --dataset=csv:test.csv \
    --model=model_path
```

Generate model predictions
predict --dataset=csv:test.csv \

```
--model=model_path \
--output=csv:predictions.csv
```

Benchmark the model inference speed benchmark_inference --dataset=csv:test.csv \ --model=model_path

4.2 The Python and Tensorflow API

In this section, we showcase the TensorFlow Decision Forests API. The port of YDF in TensorFlow does not use the YDF model

evaluation logic demonstrated in Section 4.1. Instead, TensorFlow native metric implementations are used for evaluation.

```
import tensorflow_decision_forests as tfdf
import pandas as pd
# Load datasets as Pandas dataframes
train_df = pd.read_csv("train.csv")
test_df = pd.read_csv("test.csv")
# Convert the datasets to TensorFlow format
train_ds = tfdf.keras
     pd_dataframe_to_tf_dataset(train_df,
    label="income")
test_ds = tfdf.keras
    .pd_dataframe_to_tf_dataset(test_df,
    label="income")
# Train a model
model = tfdf.keras
     GradientBoostedTreesModel()
model.fit(train_ds)
# Summary of the model structure.
model.summary()
# Evaluate the model.
model.compile(metrics=["accuracy"])
print(model.evaluate(test_ds,
    return_dict=True))
```

4.3 Simple ML for Sheets

In this section, we showcase the Simple ML for Sheets tool. The dataset is provided as a training and testing sheets of data as shown in fig. 4. The user open the training sheet, selects the "train a model" task and clicks on "Train" (fig. 5). After a few seconds, a model is trained with default hyper-parameters. The user then runs the "evaluate a model" task and obtain an evaluation report similar to the one shown in sec. B.3. Finally, the user runs the "Understand a model" task and a details model report similar to the one presented in sec. B.1, sec. B.2 and fig. 7.

5 EXPERIMENTS

We compare the accuracy of YDF v0.2.5 to four popular decision forests learning libraries: XGBoost v1.5.1 (XGB) [7], scikit-learn

KDD '23, August 6-10, 2023, Long Beach, CA, USA

Κ	L	м	N	0
age	workclass	education	occupation	income
44	Private	7th-8th	Machine-op-inspct	<=50K
20	Private	Some-college	Other-service	<=50K
40	Private	HS-grad	Adm-clerical	<=50K
30	Private	Some-college	Exec-managerial	<=50K
67	Self-emp-inc	HS-grad	Prof-specialty	>50K
18	Private	Some-college	Sales	<=50K
51	Private	Bachelors	Prof-specialty	<=50K
32	Private	Bachelors	Exec-managerial	>50K
33	Private	10th	Handlers-cleaners	<=50K
46	Private	HS-grad	Handlers-cleaners	<=50K
56	Private	HS-grad	Other-service	<=50K
44	Private	Masters	Exec-managerial	>50K
41	Private	Assoc-voc	Prof-specialty	<=50K
19	Private	HS-grad	Sales	<=50K
27	Private	Some-college	Prof-specialty	>50K

Figure 4: Example of training data presented in a spreadsheet in Simple ML for Sheets.

Simple ML for Sheets X
What do you want to do? 🛛 🐐
Train a model 🗸 🗸
Learn how to use this task 🔀
Name of the model
Label
income 🗸
> Source columns ()
> Advanced options
Train

Figure 5: Configuration of the "Train a model" task in Simple ML for Sheets.

v1.0.2 (SKLearn) [6], LightGBM v3.0.0.99 (LGBM) [13], and TensorFlow BoostedTrees Estimators v2.9.1 (TF BTE) [21]). We also include a linear classifier (TF Linear) on 70 small tabular (binary and multi-class) classification datasets from the OpenML repository [30]. The list of datasets used in our evaluation appears in Appendix C.7. The number of examples ranges from 150 to 96, 320, with a mean of 8, 647 examples per dataset. The number of features ranges from 5 to 1, 777, with a mean of 119 input features per dataset.

5.1 Learners

For each library, we evaluate learners using both their default hyperparameters as well as hyper-parameter values tuned using an automated tuner. The default hyper-parameters of each library might differ, except for the "number of trees" which is universally fixed to 500. Learners that use the default hyper-parameter values are tagged with "*(default hp)*."

As noted in Section 3.11, YDF sets the default values for all hyper-parameters to reflect the configurations in the original publication. To complement these results, we also evaluate a setting in which hyper-parameters are drawn from our benchmark configuration benchmark_rank1@v1, and tag these learners with (*benchmark hp*'). The definition of the *default* and benchmark_rank1@v1 hyper-parameters are presented in appendix C.1.

Tuned learners are tagged with *Autotuned*. We conduct hyperparameter tuning by aggregating results from 300 unique random trials. Trials are scored either by log loss (noted *(opt loss)*) or accuracy (noted *(opt acc)*). For Random Forest models we use out-of-bag evaluation for validation, whereas for Gradient Boosted models we set aside 10% of the training data for validation. The hyperparameters tuned by each library are listed in Appendix C.2.

Finally, we note that Scikit-learn, XGBoost and TensorFlow BoostedTrees Estimators libraries do not offer native support for categorical features. As such, for these learners, we encode all categorical features using one-hot encoding.

5.2 Metrics

We evaluate all pairs of dataset and learner using a 10-fold crossvalidation protocol, where fold splits are consistent across learners to facilitate a fair comparison. Note that, the hyper-parameter tuning is applied independently on each of the 10 folds for each library.

We measure accuracy, AUC (for binary classification), training time, and inference latency of each model. We further report the overall mean and median rank of each learner across all datasets, the number of wins or losses between pairs of learners, and the mean training and inference time of each learner.

5.3 Computing resources

We train each model on a single machine without using distributed training and with a 20 threads limit. The inference of the model is evaluated with a single thread for YDF, and a number of threads selected by the library for other learners. The reported training and inference times exclude dataset reading. In aggregate, we trained a total of 1.3 million models consisting of 840 million trees.

5.4 Results

Due to space constraints, we have included the mean cross-validation accuracy of all learners on every dataset in Appendix C.4, and a pairwise comparison of learners Appendix C.3. Here, we present a summary of these results in Figure 6 where we render the *mean rank* of each learner—equivalent to the "mean rank" column in the table reported in Appendix C.4. The mean rank is the average, over all datasets, of the rank of the learner (between 1 and 16) compared to other learners. We also show in Table 2 the average training and inference duration for each learner.

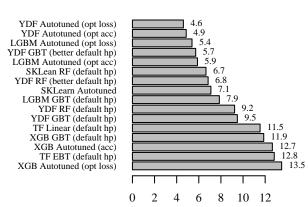


Figure 6: Mean learner ranks: The rank of the 16 learners averaged over the 70 datasets. The smaller, the better.

Table 2: Training and inference duration in seconds of (untuned) learners, using the default hyper-parameters of the respective libraries, averaged over 10 cross-validation folds and 70 datasets. Learners are ordered according to their quality rank reported in Figure 6. Individual measures for each datasets and learners are given in Appendix C.5 and C.6.

Learner	training (s)	inference (s)
YDF GBT (benchmark hp)	39.99	0.108
SKLean RF (default)	7.01	0.250
YDF RF (benchmark hp)	29.86	0.598
LGBM GBT (default)	4.91	0.061
YDF RF (default)	4.41	0.326
YDF GBT (default)	34.79	0.044
TF Linear (default)	55.59	8.050
XGB GBT (default)	20.72	0.015
TF EBT (default)	212.06	1.949

5.5 Observations

On the mean accuracy computed over 70 datasets, we make the following observations:

- No one learner is always better than another learner. The largest difference is between auto-tuned YDF and XGBoost with 612 wins and 88 losses. The effective difference of quality between closely-ranked learners is rather small. For example, the average difference in accuracy between auto-tuned YDF and LightGBM is about 0.5% for a standard deviation of 1.9%—see Appendix C.4.
- YDF performs better than other candidate libraries both with and without automatically tuned hyper-parameters. The YDF setting where the tuner optimizes for loss has rank 1, and YDF with benchmark hyper-parameters has rank 4, standing above all other non-tuned learners.
- Automatically tuned LightGBM comes in close second place with respect to mean rank, but ranks first in terms of the number of pairwise wins and losses.

- For Random Forests and Gradient Boosted Trees learners, YDF with all its features enabled—see Section 3.11—performs significantly better than YDF with the default hyper-parameters.
- Tuning the hyper-parameters increases the quality of YDF and LightGBM learners significantly (+4 and +6 rank change respectively).
- Surprisingly, scikit-learn and XGBoost without hyper-parameter tuning offer slightly better (respectively +2 and +1 rank change) results than with hyper-parameter tuning. We believe that is due to the relatively small size of the datasets and the one-hot encoding of categorical features, tuning the hyper-parameters makes the model more prone to overfitting. Note that the same hyper-parameter tuning library is used for all the learners.
- XGBoost and TF Boosted Trees on average yield a lower accuracy than a linear model. Gradient Boosted Trees models perform better than Random Forest models in terms of accuracy.

Moving on to the training speed of the models, we observe that LightGBM is significantly faster to train than YDF and XGBoost models for the GBT algorithm. This comparative performance can be explained by the difference in the configuration of the splitter algorithms in the three libraries. See Section 3.8. YDF is slightly faster than scikit-learn for the RF algorithm but much faster than TensorFlow based models.

On the inference speed of the models, we observe that:

- Ignoring the different number of threads used, the inference speed of gradient boosted tree models trained default hyper-parameters is the fastest with XGBoost, followed by YDF, followed by LightGBM. Gradient Boosted Trees models trained with TF Estimator Boosted Trees are two orders of magnitude slower.
- As expected, the much larger Random Forest models are slower than Gradient Boosted Trees models. However, YDF Random Forest inference is slighly slower than scikit-learn.
- YDF with "benchmark hp", which notably includes oblique splits, are significantly slower to train and to infer than the "default" version.
- The algorithmic complexity of inference of the linear model is significantly less than that of the decision forest models. Surprisingly, the inference of linear models executed through TensorFlow are slowest.

6 CONCLUSION

We presented a new library for the training, inference, and interpretation of decision forest models called Yggdrasil decision forests. The library is designed around four principles to ensure extensibility to new methods and efficient usage. While designed for this library, we believe these principles carry over to other machine learning libraries. We showed how to use the CLI and Python APIs of Yggdrasil and empirically compared its quality and speed with existing libraries. KDD '23, August 6-10, 2023, Long Beach, CA, USA

REFERENCES

- [1] Martín Abadi, Paul Barham, Jianmin Chen, Zhifeng Chen, Andy Davis, Jeffrey Dean, Matthieu Devin, Sanjay Ghemawat, Geoffrey Irving, Michael Isard, et al. 2016. Tensorflow: A system for large-scale machine learning. In 12th {USENIX} Symposium on Operating Systems Design and Implementation ({OSDI} 16). 265–283.
- [2] Nima Asadi, Jimmy Lin, and Arjen P. de Vries. 2014. Runtime Optimizations for Tree-Based Machine Learning Models. *IEEE Transactions on Knowledge and Data Engineering* 26, 9 (2014), 2281–2292.
- [3] L Breiman. 2001. Random Forests. Machine Learning 45 (10 2001), 5-32.
- [4] Leo Breiman, Jerome H Friedman, Richard A Olshen, and Charles J Stone. 1984. Classification and regression trees. Routledge.
- [5] Sebastian Bruch, Jan Pfeifer, and Mathieu Guillame-bert. 2020. Learning Representations for Axis-Aligned Decision Forests through Input Perturbation.
- [6] Lars Buitinck, Gilles Louppe, Mathieu Blondel, Fabian Pedregosa, Andreas Mueller, Olivier Grisel, Vlad Niculae, Peter Prettenhofer, Alexandre Gramfort, Jaques Grobler, Robert Layton, Jake VanderPlas, Arnaud Joly, Brian Holt, and Gaël Varoquaux. 2013. API design for machine learning software: experiences from the scikit-learn project. In ECML PKDD Workshop: Languages for Data Mining and Machine Learning. 108–122.
- [7] Tianqi Chen and Carlos Guestrin. 2016. XGBoost: A Scalable Tree Boosting System. In Proceedings of the 22nd ACM SIGKDD International Conference on Knowledge Discovery and Data Mining (San Francisco, California, USA) (KDD '16). ACM, New York, NY, USA, 785–794.
- [8] Walter D. Fisher. 1958. On Grouping for Maximum Homogeneity. J. Amer. Statist. Assoc. 53, 284 (1958), 789–798.
- [9] Jerome H. Friedman. 2001. Greedy function approximation: A gradient boosting machine. *The Annals of Statistics* 29, 5 (2001), 1189 – 1232.
- [10] Mathieu Guillame-Bert, Sebastian Bruch, Petr Mitrichev, Petr Mikheev, and Jan Pfeifer. 2020. Modeling Text with Decision Forests using Categorical-Set Splits. https://doi.org/10.48550/ARXIV.2009.09991
- [11] Mathieu Guillame-Bert and Olivier Teytaud. 2018. Exact Distributed Training: Random Forest with Billions of Examples. CoRR abs/1804.06755 (2018). arXiv:1804.06755
- [12] Charles R. Harris, K. Jarrod Millman, Stéfan J van der Walt, Ralf Gommers, Pauli Virtanen, David Cournapeau, Eric Wieser, Julian Taylor, Sebastian Berg, Nathaniel J. Smith, Robert Kern, Matti Picus, Stephan Hoyer, Marten H. van Kerkwijk, Matthew Brett, Allan Haldane, Jaime Fernández del Río, Mark Wiebe, Pearu Peterson, Pierre Gérard-Marchant, Kevin Sheppard, Tyler Reddy, Warren Weckesser, Hameer Abbasi, Christoph Gohlke, and Travis E. Oliphant. 2020. Array programming with NumPy. Nature 585 (2020), 357–362.
- [13] Guolin Ke, Qi Meng, Thomas Finley, Taifeng Wang, Wei Chen, Weidong Ma, Qiwei Ye, and Tie-Yan Liu. 2017. Lightgbm: A highly efficient gradient boosting decision tree. Advances in neural information processing systems 30 (2017), 3146– 3154.
- [14] Guolin Ke, Zhenhui Xu, Jia Zhang, Jiang Bian, and Tie-Yan Liu. 2019. DeepGBM: A Deep Learning Framework Distilled by GBDT for Online Prediction Tasks. In Proceedings of the 25th ACM SIGKDD International Conference on Knowledge Discovery & Data Mining (Anchorage, AK, USA) (KDD '19). Association for Computing Machinery, 384–394.
- [15] Charles J. Stone R.A. Olshen Leo Breiman, Jerome Friedman. 1984. Classification and Regression Trees. Chapman and Hall/CRC.
- [16] Pan Li, Zhen Qin, Xuanhui Wang, and Don Metzler. 2019. Combining Decision Trees and Neural Networks for Learning-to-Rank in Personal Search.
- [17] Andy Liaw and Matthew Wiener. 2002. Classification and Regression by randomForest. R News 2, 3 (2002), 18–22.
- [18] Claudio Lucchese, Franco Maria Nardini, Salvatore Orlando, Raffaele Perego, Nicola Tonellotto, and Rossano Venturini. 2015. QuickScorer: A Fast Algorithm to Rank Documents with Additive Ensembles of Regression Trees. In Proceedings of the 38th International ACM SIGIR Conference on Research and Development in Information Retrieval (Santiago, Chile) (SIGIR '15). Association for Computing Machinery, New York, NY, USA, 73–82.
- [19] Ingo Lütkebohle. 2015. Bazel build tool. https://bazel.build. [Online; accessed 12-September-2022].
- [20] Richard Stotz Luiz GUStavo Martins Ashley Oldacre Jocelyn Becker Glenn Cameron Mathieu Guillame-Bert, Jan Pfeifer. [n. d.]. Simple ML for Sheets. ([n. d.]). https://simplemlforsheets.com/
- [21] Natalia Ponomareva, Soroush Radpour, Gilbert Hendry, Salem Haykal, Thomas Colthurst, Petr Mitrichev, and Alexander Grushetsky. 2017. Tf boosted trees: A scalable tensorflow based framework for gradient boosting. In *Joint European Conference on Machine Learning and Knowledge Discovery in Databases*. Springer, 423–427.
- [22] Sergei Popov, Stanislav Morozov, and Artem Babenko. 2019. Neural oblivious decision ensembles for deep learning on tabular data. arXiv preprint arXiv:1909.06312 (2019).
- [23] John Quinlan. 1994. C4. 5: Programs for machine learning.

- [24] R Core Team. 2022. R: A Language and Environment for Statistical Computing. R Foundation for Statistical Computing, Vienna, Austria. https://www.R-project. are/a
- [25] Robert E Schapire. 2013. Explaining adaboost. In *Empirical inference*. Springer, 37–52.
- [26] Haijia Shi. 2007. Best-first Decision Tree Learning.
- [27] Kevin J. Sullivan, William G. Griswold, Yuanfang Cai, and Ben Hallen. 2001. The Structure and Value of Modularity in Software Design. *SIGSOFT Softw. Eng. Notes* 26, 5 (sep 2001), 99–108.
- [28] Beth Atkinson Terry Therneau and Brian Ripley. [n. d.]. rpart: Recursive Partitioning and Regression Trees. ([n. d.]). https://CRAN.R-project.org/package=rpart
- [29] Tyler M. Tomita, James Browne, Cencheng Shen, Jaewon Chung, Jesse L. Patsolic, Benjamin Falk, Carey E. Priebe, Jason Yim, Randal Burns, Mauro Maggioni, and Joshua T. Vogelstein. 2020. Sparse Projection Oblique Randomer Forests. J. Mach. Learn. Res. 21, 1, Article 104 (jan 2020), 39 pages.
- [30] Joaquin Vanschoren, Jan N. van Rijn, Bernd Bischl, and Luis Torgo. 2014. OpenML: Networked Science in Machine Learning. SIGKDD Explor. Newsl. 15, 2 (jun 2014), 49–60.
- [31] Wes McKinney. 2010. Data Structures for Statistical Computing in Python. In Proceedings of the 9th Python in Science Conference, Stéfan van der Walt and Jarrod Millman (Eds.). 56 – 61.
- [32] Marvin N. Wright and Andreas Ziegler. 2017. ranger: A Fast Implementation of Random Forests for High Dimensional Data in C++ and R. Journal of Statistical Software 77, 1 (2017), 1–17.

A NAÏVE DECISION TREE INFERENCE

Algorithm 1: Simple tree inference algorithm

Input: example <i>x</i>
$c \leftarrow$ root node of the tree
while <i>c</i> is not a leaf do
$e \leftarrow$ evaluate the condition of c on x
if e is True then
$c \leftarrow \mathbf{Positive Child of } c$
else
$c \leftarrow $ Negative Child of c
end if
end while
return <i>c</i> 's value

B ARTEFACTS FROM THE CLI USAGE EXAMPLE

B.1 Column information

Sample from the column information (dataspec) returned by *show_dataspec*.

Number of records: 22792 Number of columns: 15

Number of columns by type: CATEGORICAL: 9 (60%) NUMERICAL: 6 (40%)

Columns:

CATEGORICAL: 9 (60%)

3: "education" CATEGORICAL has-dict vocab-size:17 zero-ood-items most-frequent:"HS-grad" 7340 (32.2043%)

14: "income" CATEGORICAL has-dict vocab-size:3 zero-ood-items most-frequent:"<=50K" 17308 (75.9389%)

5: "marital_status" CATEGORICAL has-dict vocab-size:8
zero-ood-items most-frequent:"Married-civ-spouse" 10431 (45.7661%)
...

NUMERICAL: 6 (40%)

```
0: "age" NUMERICAL mean: 38.6153 min: 17 max: 90 sd: 13.661
   10: "capital_gain" NUMERICAL mean:1081.9 min:0 max:99999
sd:7509_48
   11: "capital_loss" NUMERICAL mean:87.2806 min:0 max:4356
sd:403.01
   . . .
Terminology:
   nas: Number of non-available (i.e. missing) values.
   ood: Out of dictionary.
   manually-defined: Attribute which type is manually defined
by the user i.e. the type was not automatically inferred.
      tokenized: The attribute value is obtained through
tokenization.
   has-dict: The attribute is attached to a string dictionary
e.g. a categorical attribute stored as a string.
   vocab-size: Number of unique values.
B.2 Model information
Sample from the result returned by show_model.
Type: "GRADIENT_BOOSTED_TREES"
Task: CLASSIFICATION
Label: "income"
Input Features (14):
   age
   workclass
   fnlwgt
   . . .
   hours_per_week
   native_country
Variable Importance: NUM_AS_ROOT:
               "age" 37 ###############
   1.
   2. "capital_gain" 24 #########
   3. "marital_status" 22 #########
   4. "hours_per_week" 21 #######
   . . .
Variable Importance: NUM_NODES:
          1.
            2.
          3.
               "age" 557 ###########
   4
   . . .
Loss: BINOMIAL_LOG_LIKELIHOOD
Validation loss value: 0.578763
Number of trees per iteration: 1
Number of trees: 186
```

Total number of nodes: 9898

Count: 186 Average: 53.2151 StdDev: 7.25844

Number of nodes by tree:

Min: 23 Max: 63 Ignored: 0

[23, 25) 1 0.54% 0.54%

[25, 27) 0 0.00% 0.54% [27, 29) 0 0.00% 0.54% **B.3** Model evaluation report

2342 : HigherCondition

5 : ContainsCondition

. . .

2509 : ContainsBitmapCondition

The evaluation report is composed of both text and plots (fig.7). The dataset was evaluated on 9769 examples for an accurate of 0.8734, and with a 95% confidence boundaries of [0.8678 0.8789] computed with bootstrapping (W). Other common binary classification metrics are reported (AUC, PR-AUC, AP, logloss, error rate).

Count: 5042 Average: 4.86573 StdDev: 0.443584 Min: 2 Max: 5 Ignored: 0 _____ [2,3] 30 0.60% 0.60% [3, 4) 113 2.24% 2.84% [4, 5) 361 7.16% 10.00% # Number of training obs by leaf: Count: 5042 Average: 757.465 StdDev: 2542.45 Min: 5 Max: 20094 Ignored: 0 -----5, 1009) 4426 87.78% 87.78% #### Г [1009, 2014) 192 3.81% 91.59% . . . [8041, 9045) 11 0.22% 97.42% [9045, 10050) 11 0.22% 97.64% Attribute in nodes: 703 : occupation [CATEGORICAL] 659 : fnlwgt [NUMERICAL] 614 : education [CATEGORICAL] 47 : sex [CATEGORICAL] 34 : race [CATEGORICAL] Attribute in nodes with depth ≤ 0 : 37 : age [NUMERICAL] 24 : capital_gain [NUMERICAL] 22 : marital_status [CATEGORICAL] 3 : workclass [CATEGORICAL] 2 : occupation [CATEGORICAL] Attribute in nodes with depth <= 1: 80 : fnlwgt [NUMERICAL] 77 : capital_gain [NUMERICAL] 73 : age [NUMERICAL] 33 : hours_per_week [NUMERICAL] 29 : relationship [CATEGORICAL] Condition type in nodes:

Depth by leafs:

```
KDD '23, August 6-10, 2023, Long Beach, CA, USA
```

```
Evaluation:
Number of predictions (without weights): 9769
Number of predictions (with weights): 9769
Task: CLASSIFICATION
Label: income
Accuracy: 0.873477 CI95[W][0.867811 0.878978]
LogLoss: 0.277841
ErrorRate: 0.126523
Default Accuracy: 0.758727
Default LogLoss: 0.552543
Default ErrorRate: 0.241273
Confusion Table:
truth\prediction
       <00D> <=50K >50K
<00D>
         0
                0
                       0
<=50K
          0
              6962
                    450
>50K
          0
               786 1571
Total: 9769
One vs other classes:
  "<=50K" vs. the others
    auc: 0.929051 CI95[H][0.92419 0.93390]
                  CI95[B][0.92355 0.93420]
    p/r-auc: 0.9756 CI95[L][0.97184 0.97888]
                   CI95[B][0.97323 0.97791]
    ap: 0.975609 CI95[B][0.97323 0.97790]
  ">50K" vs. the others
    auc: 0.929051 CI95[H][0.92170 0.9364]
                  CI95[B][0.92369 0.93454]
    p/r-auc: 0.83002 CI95[L][0.81431 0.8446]
                    CI95[B][0.81766 0.8431]
    ap: 0.829984 CI95[B][0.8175 0.84308]
```

B.4 Model inference benchmark report

Following is the inference benchmark report. The model was run 20 times over the whole dataset. Three engines have been found compatible with the model. The fastest one, called GradientBoost-edTreesQuickScorer shows an average inference time of $1.066\mu s$ per examples on a single CPU:

1.066 106.6 GradientBoostedTreesQuickScorer 6.7385 673.85 GradientBoostedTreesGeneric 15.829 1582.9 Generic slow engine

C EXPERIMENTS

C.1 Default and benchmark_rank1@v1 hyper-parameters

The following hyper-parameters have been used for non-hyperparameter tuned learners.

Random Forest default hyper-parameters

- categorical_algorithm: CART
- growing_strategy: LOCAL

- max_depth: 16
- min_examples: 5
- num_candidate_attributes: Breiman rule of thumb
- split_axis: AXIS_ALIGNED

Random Forest rank1@v1 hyper-parameters

Same as the default hyper-parameters with the following changes.

- categorical_algorithm: RANDOM
- split_axis: SPARSE_OBLIQUE
- sparse_oblique_normalization: MIN_MAX
- sparse_oblique_num_projections_exponent: 1

Gradient Boosted Trees hyper-parameters

- early_stopping: LOSS_INCREASE
- l1_regularization: 0
- l2_regularization: 0
- max_depth: 6
- num_candidate_attributes: -1 i.e. all
- shrinkage: 0.1
- sampling_method: NONE
- use_hessian_gain: false
- growing_strategy: LOCAL
- categorical_algorithm: CART
- split_axis: AXIS_ALIGNED

Gradient Boosted rank1@v1 hyper-parameters

Same as the default hyper-parameters with the following changes.

- growing_strategy: BEST_FIRST_GLOBAL
- categorical_algorithm: RANDOM
- split_axis: SPARSE_OBLIQUE
- sparse_oblique_normalization: MIN_MAX
- sparse_oblique_num_projections_exponent: 1

C.2 Hyper-parameter space for hyper-parameter tuning

The following hyper-parameter were considered during automatic hyper-parameter optimization.

- **Yggdrasil Decision Forests** : Min sample per leaf: 2 to 10. Categorical splitting algorithm: CART or Random. Splits: Axis aligned or Sparse. Random Forest: Max depth: 12 to 30. Gradient Boosted Trees: Hessian splits: Yes or No. Shrinkage: 0.02 to 0.15. Num candidate attribute ratio: 0.2 to 1.0. Growing strategy: divide-and-conquer (with max depth in 3 to 8) or global (with max num nodes in 16 to 256).
- **LightGBM** : We use similar hyper-parameters as for YDF as well as remarks regarding parameter tuning from the Light-GBM documentation. Gradient Boosted Trees: Num leafs: 16 to 256. Min data in leaf: 2 to 10. Max depth: 3 to 8. Learning rate: 0.02 to 0.15. Bagging fraction: 0.5 to 1.0. Feature faction: 0.2 to 1.0.
- **XGBoost** : We use similar hyper-parameters as used in [22] as well as remarks regarding parameter tuning on the XG-Boost documentation. Gradient Boosted Trees: Eta (shrink-age): 0.002 to 0.015. Max depth: 2 to 9. Subsample: 0.5 to 1.0. ColSample by tree: 0.2 t o 1.0. Min child weight: 2 to 10.
- **Scikit-learn** : Random Forest: Max depth: 12 to 30. Min sample per leaf: 1 to 40.

Guillame-Bert et al.

Yggdrasil Decision Forests: A Fast and Extensible Decision Forests Library

C.3 Pair wise learner comparison

Tab. 3 shows the pairwise comparison between each learners regarding accuracy.

C.4 Accuracies

Tab. 4 shows the accuracy for each learner on each dataset. The reported values are the average over the 10 cross-validation rounds. Learners are sorted by average global rank (the first learners are the better).

C.5 Training time

Tab. 6 shows the training time of each learner on each dataset. The reported values are the average over the 10 cross-validation rounds.

C.6 Inference time

Tab. 7 shows the inference time of each learner on each dataset. The reported values are the average over the 10 cross-validation rounds.

C.7 Datasets

Tab. 5 shows statistics about each dataset. The reported values are the average over the 10 cross-validation rounds.

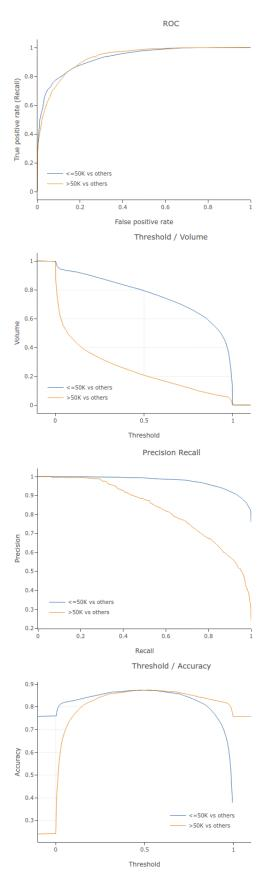


Figure 7: Example of model evaluation report plots

KDD '23, August 6-10, 2023, Long Beach, CA, USA

wins and losses) is 'number of datasets x number folds'. Ties are counted as 0.5 win / 0.5 loss. For example, a large number of wins and a large positive mean Table 3: Pairwise comparison between each learners regarding accuracy. Each cell contains the "number of wins / number of losses (average accuracy difference)" of the row learner compared to the column learner over all the datasets and all the cross-validation folds. The number of comparisons (sum of among of metric difference (only which one is better). The cell is green iif. more than half of the pairwise comparisons are won. Note that the number of wins and the cell color does not take into account the metric difference indicates that the row learner is better that the column learner. Learners are sorted by average global rank (the first learners are the better)

16 XGB Autotuned (opt loss)	15 TF EBT (default hp)	14 XGB Autotuned (opt acc)	13 XGB GBT (default hp)	12 TF Linear (default hp)	11 YDF GBT (default hp)	10 YDF RF (default hp)	9 LGBM GBT (default hp)	8 SKLearn Autotuned	7 YDF RF (benchmark hp)	6 SKLean RF (default hp)	5 LGBM Autotuned (opt acc) 306/394 294/406 328/372 327/374	4 YDF GBT (benchmark hp) 305/396 298/402 355/345	3 LGBM Autotuned (opt loss) 323/377 315/385	2 YDF Autotuned (opt acc)	1 YDF Autotuned (opt loss)	
88/612	100/600	95/605	116/585	138/563	202/498	177/524	235/465	258/442 265/435	243/457	273/428	306/394	305/396	323/377	359/341		1
88/612 98/602 92/608 109/591 100/600 144/556 107/593 126/575 118/582 146/554 166/535 404/297	100/600 107/594 131/569 126/574 140/560 162/539 112/588 145/555 145/555 163/537 181/520 <mark>417/283</mark>	$105/596\ 111/589\ 123/578\ 116/584\ 153/547\ 112/589\ 131/570\ 140/561\ 161/540\ 179/521\ 424/276$	116/585 120/580 136/565 137/564 137/563 207/493 197/503 198/503 154/547 261/440 227/473 <mark>442/258</mark>	$147/554 \ 163/538 \ 159/542 \ 163/538 \ 182/518 \ 180/521 \ 176/525 \ 196/505 \ 205/495 \ 229/471$	202/498 192/508 202/498 211/490 215/485 295/405 279/421 293/408 254/447 360/340	$177/524 \ \ 201/499 \ \ 215/485 \ \ 209/492 \ \ 231/469 \ \ 247/453 \ \ 249/451 \ \ 235/466 \ \ 275/426$	235/465 235/465 258/442 286/415 265/435 346/354 354/347 344/356		243/457 243/458 281/419 266/435 283/418 318/383	273/428 269/432 308/392 294/406 315/386	294/406	298/402	315/385		341/359 377/323 396/305 394/306 428/273 457/243 442/258 465/235 524/177 498/202 563/138	2
92/608	131/569	111/589	136/565	163/538	202/498	215/485	258/442	294/407	281/419	308/392	328/372	355/345		385/315	377/323	3
109/591	126/574	123/578	137/564	159/542	211/490	209/492	286/415	282/418	266/435	294/406	327/374		345/355	402/298	396/305	4
100/600	140/560	116/584	137/563	163/538	215/485	231/469	265/435	294/407 282/418 300/401 358/343 368/332	283/418	315/386		$374/327 \ 406/294 \ 435/266 \ 418/282 \ 415/286 \ 492/209 \ 490/211 \ 542/159$	345/355 372/328 392/308 419/281 407/294 442/258 485/215 498/202	385/315 402/298 406/294 432/269 458/243 435/265 465/235 499/201 508/192 554/147	394/306	5
144/556	162/539	153/547	207/493	182/518	295/405	247/453	346/354	358/343	318/383		$386/315\ 418/283\ 401/300\ 435/265\ 469/231\ 485/215\ 538/163$	406/294	392/308	432/269	428/273	6
107/593	112/588	112/589	197/503	180/521	279/421	249/451	354/347	368/332		383/318 343/358 354/346 453/247 405/295 518/182	418/283	435/266	419/281	458/243	457/243	7
126/575	145/555	131/570	198/503	176/525	293/408	235/466	344/356		332/368	343/358	401/300	418/282	407/294	435/265	442/258	8
118/582	145/555	140/561	154/547	196/505	254/447	275/426		356/344	332/368 347/354 451/249 421/279 521/180	354/346	435/265	415/286	442/258	465/235	465/235	9
146/554	163/537	161/540	261/440	205/495	360/340		426/275	356/344 466/235 408/293 525/176	451/249	453/247	469/231	492/209	485/215	499/201	524/177	10
166/535	181/520	179/521	227/473	229/471		340/360 495/205	426/275 447/254 505/196	408/293	421/279	405/295	485/215	490/211	498/202	508/192	498/202	11
			442/258		471/229		-		_		-		538/163	554/147		12
240/461	257/444	252/449		258/442	473/227	440/261	547/154	503/198	503/197	493/207	563/137	564/137	565/136	580/120	585/116	13
240/461 324/376 396/305	257/444 286/414		449/252	276/424	473/227 521/179 520/181 535/166	440/261 540/161 537/163 554/146	$547/154\ 561/140\ 555/145\ 582/118$	570/131	$503/197\ 589/112\ 588/112\ 593/107$	493/207 547/153 539/162 556/144	$563/137\ 584/116\ 560/140\ 600/100$	$564/137\ 578/123\ 574/126\ 591/109$	589/111	580/120 596/105 594/107 602/98	585/116 605/95 600/100 612/88	14
396/305		414/286	449/252 444/257 461/240	283/417	520/181	537/163	555/145	555/145	588/112	539/162	560/140	574/126	569/131	594/107	600/100	15
	305/396	414/286 376/324	461/240	258/442 276/424 283/417 297/404	535/166	554/146	582/118	503/198 $570/131$ $555/145$ $575/126$	593/107	556/144	600/100	591/109	565/136 589/111 569/131 608/92	602/98	612/88	16

SteelPlatesF, (7) Adult, (8) BloodTrans, (9) IntAds, (10) PC1, (11) Nomao, (12) Cylinder, (13) GestureSeg, (14) Madelon, (15) Numerai 28.6, (16) RobotNav, (17)
BankMark, (18) CNAE9, (19) KC1, (20) Phishing, (21) CMC, (22) Pen Digits, (23) JChess2PCs, (24) Segment, (25) DNA, (26) MFeatK, (27) OzoneL8, (28) Splice, (29)
Wilt, (30) Letter, (31) Semeion, (32) Churn, (33) CreditG, (34) FOTheorem, (35) Mice Protein, (36) Vowel, (37) Balance Scale, (38) ClimateC, (39) JM1, (40) PC4, (41) Spambase, (42) Phoneme, (43) Diabetes, (44) MFeatF, (45) Bioresponce, (46) ILPD, (47) KRvsKP, (48) Satimage, (49) Car, (50) CreditA, (51) AnalcatdataD, (52)
Eucalyptus, (53) MFeat Zernike, (54) TicTacToe, (55) Analcatdata, (56) Eletricity, (57) MFeat Pixel, (58) Texture, (59) Iris, (60) Beast W, (61) Isolet, (62) PC3, (63) Table 4: Accuracy of each learner on each datasets. Datasets are indexed from 1 to 70 as follow: (1) MFeatFou, (2) Adult, (3) Vehicule, (4) DressesS, (5) MFeat, (6) Sick, (64) Opt Digits, (65) WDBC, (66) Banknote, (67) Har, (68) Connect4, (69) KC2, (70) GSarBD.

Learner	Med.Rank Avg.Rank	tank 1		4	5	9	7	8	6	10	11	12 1	13 1					19	20	21	22	23	24	25	26	1.7.	07	77	30
YDF Autotuned (opt loss)	4 4.6	.842	.870	9. 797.	l .		796 .8	868 .778	l .	.938	· ·	· ·		828 .5	520.9	997 .90	907 .925	l .	l .	l .	·	· ·	l .	.961	l .	.946	.967	.985	.975
YDF Autotuned (opt acc)		.834	.873			·	•																	.963	.967	.943	.966	.984	.973
LGBM Autotuned (opt loss)	5 5.4	.834	.876					74 .761			•					•			6.972				1.986	.964		.942	.964	.984	.970
YDF GBT (benchmark hp)		.843	.874	•						. '	•	. 776		•	•			2 .860			•			.962		.944	.965	.985	.973
LGBM Autotuned (opt acc)	5.75 5.9	.832	.875	•				74 .767	•	. '	•		•		•				•		•	•		.963		.944	.964	.984	.970
SKLean RF (default hp)		.834	. 854 .7	748 .ć	606 .7														. '					.957		.944	.969	.983	.969
YDF RF (benchmark hp)	5	.844	.871	764 .6	618 .7	709 .8(803 .8	869 .769			•							9 .871	•			•	3.980	.946		.944	.967	.985	.964
SKLearn Autotuned		.833	.865 .	747 .6		701 .78	787 .8		•	•	.970		•						4.974		•	2.828	3.981	.956		.943	.968	.982	.968
LGBM GBT (default hp)	8 7.9	.833	.874 .	760 .5		•		873 .765	•		.972		•						7 .971		•		3.986	.961		.940	.964	.984	.966
YDF RF (default hp)		.839	. 867	752 .5	598 .7	703 .78	782 .8		9.970	.935	.967	. 706	652 .7	732 .5	518 .9	995.9(908 .847	7 .869	96. 964	4 .550	0 .989	. 823	3 .978	.955	.957	.941	969.	.984	.953
YDF GBT (default hp)	10 9.5	.808	.874 .	760 .5	572 .6	37. 769.	786 .8'	873 .767	7 .974	. 941	.972	.737	645 .8		520 .9	99. 766	909 .912	2 .856	6 .971	1 .545	5 .989	869.	.981	.962	.936	.941	.963	.984	.957
TF Linear (default hp)		.814	.852 .	765 .5	588 .7	729 .69	697 .8	852 .777	7 .949	.931	.936	. 774 .	473 .5	558 .5	519.7	701 .88	887 .902		6.928	8 .514	4 .945	5 .674	1.924	.936	.939	.942	.942	.946	.768
XGB GBT (default hp)	12 11.9	.810	. 698.	760 .6	602 .7	.714 .76	768 .8		796. 0	. 939	.966	. 806	613 .8		516.9	994 .9(904 .907	7 .853	3 .954	4 .551	1 .985	5 .861	1 .972	.947		.937	.954	.981	.955
XGB Autotuned (acc)		.806	.862 .7	719 .5	566 .7	703 .75			6 .965	.926	.958		601 .8	819.5	518 .9	988.90	903 .866		2 .949	9 .547	7 .976	5 .831	1 .966	.949	-	.935	.956	779.	.910
TF EBT (default hp)	13.25 12.8	.799	.859	739 .5	580 .7	714 .75			5 .967		.937	.759	528 .7	738 .5			900 .839		9.940	0.553	3 .966		8.969	.943		.937	.955	.982	.803
XGB Autotuned (opt loss)	14 13.5	.816	.862	734 .6	.9. 909	37. 869.			7 .960	.932	•	•	•		518 .9	987 .90	900 .864		2 .947	7 .559	779. 9	7 .834	1.967	.947		.935	.952	.974	.916
Learner	31 32	33	34 3	35 30	36 37	7 38			41	42		44	45 4	46 4	~	3 49		51		53			56	57	58	59	60		
<u>YDF</u> Autotuned (opt loss)		.946	. 946 .960	6	6	1.000 .97	975 .9	.966 .944	4 .818	.914		.910	00	0	804 .6	6	994 .918	8 .997		~		I .810	. 995	.994	.917	.976	.995	.940	.954
YDF Autotuned (opt acc)		.942										908				-									-	.973	.994	.953	.956
LGBM Autotuned (opt loss)		.948	958	740 6				862 .941	1.816	.910		006		972 8				6 .995	5 .857	7 .208	8 .621		799. 8	993	934	975	987	940	.961
YDF GBT (henchmark hn)		946	964																								993	947	963
LGBM Autotimed (ont acc)		946	958																								986	940	957
SKT ean RF (default hn)		946	020	-		-	-	-	-			-	-		-			-		-	-					•	070	053	090
YDF RF (benchmark hp)		.912	. 096.								.951							• •	• •			• •		979.		.968	989.	953	969
SKLearn Autotuned		.944	959	768 .6																				.992		979.	.980	940	.964
LGBM GBT (default hp)		930	960																					.982		966	985	947	954
YDF RF (default hn)		927	959								949													789		974	973	940	959
YDF GBT (default hn)		606	957								954													980		956	981	967	960
TF Linear (default hn)		915	865						-															266		961	984	913	957
XGR GRT (default hn)		895	954									. ~												096		044	973	070	044
XGB Autohined (acc)		893	948				-				•	•	•	•	•		-			•	•	•		964		955	958	953	961
TE FRT (default hn)		843	510	•		~	-				•	•	•	•	•	•	•	•	•	•		•	•	996	•	037	040	020	096
XGB Autotuned (opt loss)		.882	939	• •		• •			7 .807	. 889	.931	• •	751 .9	952 .7	. 77 .6		973 .89	4 :93	5 .85	8 .190	0.55(. 740	.936	.955	.846	.957	.957	887	.949
Learner		61	62	1-	1-				1	1-																			
YDF Autotuned (opt loss)		.963	. 006.	5	5	2	8																						
YDF Autotuned (opt acc)		.961	.895					.993 .860	0 .833																				
LGBM Autotuned (opt loss)		.960	.894		-																								
YDF GBT (benchmark hp)		.959	.891					992 .847		.870																			
LGBM Autotuned (opt acc)		.960	. 897	9. 179			9. 46		0 .841																				
SKLean RF (default hp)		.945	. 906.	967 .9		958 .99	993 .9																						
YDF RF (benchmark hp)		.939	. 668.	6. 696	979 .9	96. 796.	6. 666	981 .804																					
SKLearn Autotuned		.947	.902	964 .9	984 .9	6 [.] 096	993 .9	981 .81																					
LGBM GBT (default hp)		.952	. 895 .	974 .9	980 .9	956 .99	992 .9	991 .852																					
YDF RF (default hp)		.945	. 006.	950 .9	980 .9	958 .99	9. 10	979 .802	2 .833																				
YDF GBT (default hp)		.930	. 895 .	•	974 .9		992 .9			.865																			
TF Linear (default hp)		.944	.892	963 .9	970.9	984 .98	9. 186	•																					
XGB GBT (default hp)		.940	.885 .	•	968 .9	•:	99	•	•																				
XGB Autotuned (acc)		.932	. 895 .	•	966 .9:	935 .96	.6. 696	•	3 .837																				
TF EBT (default hp)		.580	.889	÷				951.709	9 .822																				
XGB Autotuned (opt loss)		.932	.889	961 .9	965 .9	.912 .93	931 .9'	71 .773	3 .824	. 837																			

Table 5: Name and size of the datasets.

Dataset	Examples	Features	Categorical features	Numerical features
Adult	48842	14	8	6
Adult v2	32561	14	8	6
Analcatdata_Authorship	841	70	0	70
AnalcatData_Dmft Balance Scale	797 625	4	2	2
Bank Marketing	45211	16	9	4 7
Banknote_Authentication	1372	4	0	4
Beast_W	699	9	1	8
Bioresponce	3751	1776	0	1776
Blood_Transfusion_Service_Center	748	4	0	4
Car Churn	1728	6	6	0
Climate Model Simulation Crashes	5000 540	20 20	0	20 20
CMC	1473	20	0	20
CNAE9	1080	856	0	856
Connect4	67557	42	0	42
Credit_Approval	690	15	11	4
Credit_G.	1000	20	13	7
Cylinder_Bands	540	39	35	4
Diabetes DNA	768	8	0	8
Dresses_Sales	3186 500	180 12	11	180 1
Eletricity	45312	8	0	8
Eucalyptus	736	19	14	5
First_Order_Theorem_Proving	6118	51	0	51
Gesture_Phase_Segmentation_Preocessed	9873	32	0	32
GSar_Bio_Deg	1055	41	0	41
Har	10299	561	0	561
ILPD Internet Advertisements	583 3279	10 1558	1	9 1558
Iris	150	1558	0	1558
Isolet	7797	617	0	617
JM1	10885	21	5	16
Jungle_Chess_2PCs	44819	6	0	6
KC1	2109	21	0	21
KC2	522	21	0	21
KR_vs_KP Letter	3196 20000	36 16	36 0	0 16
Madelon	20000	500	0	500
MFeat Factors	2000	216	0	216
MFeat_Fourier	2000	76	0	76
MFeat_Karhunen	2000	64	0	64
MFeat_Morphological	2000	6	0	6
MFeat_Pixel	2000	240	0	240
MFeat_Zernike Mice Protein	2000 1080	47 81	0 53	47 28
Nomao	34465	118	0	118
Numerai 28.6	96320	21	0	21
Opt_Digits	5620	64	0	64
Ozone_Level_8h	2534	72	0	72
PC1	1109	21	0	21
PC3	1563	37	0	37
PC4 Pop Digita	1458	37	0	37
Pen_Digits Phishing_Websites	10992 11055	16 30	0	16 30
Phoneme	5404	5	0	5
Satimage	6430	36	0	36
Segment	2310	19	0	19
Semeion	1593	256	0	256
Sick	3772	29	29	0
Spambase	4601	57	0	57
Splice Steel Plates Fault	3190 1941	61 27	61 0	0 27
Texture	5500	40	0	40
Tic_Tac_Toe	958	9	9	
Vehicule	846	18	0	18
Vowel	990	12	2	10
Wall_Robot_Navigation	5456	24	0	24
WDBC	569	30	0	30
Wilt	4839	5	0	5

Learner	Avg. 1	2	2		3 4	5	9	8	6	10	1		2 1	3 14	1	5 1	6 1	7	8	19 2	0 2	2	3	25
YDF GBT (benchmark hp)	28.74 28.13		31.69 3	3.92 (6.29 2.		9.60 8	Ľ.	4.79 50	56.94 5.		57.92 3		83.13 31	31.61 25	25.96 2	27.95 2:	22.84 6			22.45 3.	34.49 1:	128.10 7.76	
SKLearn RF (default)	8.26 6	6.49 1	16.50 4	4.66 3	3.68 3.	4			3.92 11												-			
YDF TRF (benchmark hp)	19.81 1	12.22 1	10.63 2	2.73 2	2.76 2.	2.57 3.	3.05 5	5.31 2.	, ,	0	2.77 69		2.70 2	_	_	93.70 6			27.63 3	3.19 4	L.75 6.	6.15 7.	7.80 3.	7 9.51
LGBM GBT (default)	1.22 3	3.78 0	0.94 0	0.05 (0.12 0.	U		-	U			4.01 0			-		-	0.83 0		0			74 0.79	
YDF RF (default)	4.60 3	3.88 5	5.27 2	2.46 2	2.46 2.				2.37 5.	5.22 2.5					4.68 19		3.17 5.				3.17 3.			2.68 3.66
YDF GBT (default)	20.61 32.99		13.56 3	3.40 4	4.91 4.	-			2.77 39	39.38 3.3		72.21 3		56.64 30	-		6				17.98 2	29.24 34	34.34 8.	
TF Linear (dedault)	68.15 23.10		55.12 6	6.93 8	8.52 9.	-		12.84 5.		564.50 11		118.00 1	15.94 2			107.40 1	14.46 60	~	0	_		18.15 53	53.38 12	65 79.39
XGB GBT (default)	6.70 7	7.89 1	17.26 0.07		0.23 0.	-		1.56 0.	0.01 10	10.13 0.0			0.34 3	35.00 2.	2.76 1.	1.95 2	2.43 6.	6.71 1	16.55 0	0.10 2	2.28 8.	8.89 1.	17.49 1.	
TF EBT (default)	91.45 112.40		62.17 1	12.62 1	11.73 7.		~	31.60 7.	7.62 21	_			13.08 6	68.11 77		136.70 2	26.35 6	62.48 8		10.06 2		131.40 8		35.04 83.15
	2	26 2	7 2	28 2	29 3(30 31	1 3	32 33	3	1 35		36 3	7 3	38 39		40 4	1 4.	42 4	43 4	44 4	5 4	46 4	47 48	
YDF GBT (benchmark hp)	2	24.47 4	4.88 7	7.54 4	4.56 2				3.44 21	21.27 29			5.02 3			4.89 9	9.55 7.	7.10 2			53.99 3.	3.00 1(10.53 21	21.36 14.59
SKLearn RF (default)	4	4.92 3	3.81 5	5.08 3	3.74 9.	9.33 3.	3.51 4				3.22 4.	4.03 2		2.31 9.	9.55 4.				2.58 4	4.66 1				
YDF TRF (benchmark hp)	1	10.03 4	L.53 4	4.35 2	2.79 1:																	2.46 2.	2.62 11	58 2.40
LGBM GBT (default)	5	5.36 0	0.28 0	0.59 (0.07 8.			0.18 0.	0.04 2.	2.38 1.3			0.06 0			0 0.09	0.33 0.	0.13 0			2.17 0.			0.99 0.23
YDF RF (default)	3	3.55 2	2.76 2	2.78 2	2.47 4.		3.64 2															2.33 2.	2.56 3.	
YDF GBT (default)	2	28.73 4	4.04 6	6.76 3	3.21 7	75.54 53			3.33 24					3.00 3.										24.83 9.59
TF Linear (dedault)	2	24.08 3	33.50 2	24.81 1	11.31 23				11.85 27						~	~		~				7.70 20	20.07 20	
XGB GBT (default)	80	8.11 0	0.42 5	5.92 (0.17 7:			-			2.08 1.			0.05 7.3	-	-				12.75 9	-	0.02 1.	1.64 4.	
TF EBT (default)	1	102.80 2	20.86 2	22.34 1	10.84 13	2	0		8.46 1(~		29.06 7		~	_	~	19.50 1	14.19 6			345.00 6.	6.02 1:	3.11 70	76.87 7.85
	5	50 5	1	52	53 55	53 55	55 5	7 5.	7 5.	3 6(6		62 6	3 64	1 6	55 6	6 6	7 6	68 6	59 7	0			
YDF GBT (benchmark hp)	3	3.45 3	3.35 5	5.83 1	17.24 4.		_			53.75 3.	3.74 69	697.50 3	3.59 2				6.37 2:	238.80 2	216.00 3	3.01 5	.28			
SKLearn RF (default)	3	3.12 4	4.82 3	3.18 6	6.49 2.				-	7.91 5.3			-	7.06 8.			3.62 23				2.80			
YDF TRF (benchmark hp)	2	2.54 2	2.42 3	3.77 8	8.92 2.		3.17 1		9.28 1(10.17 2.4	-		3.35 1	11.83 7.	7.83 2.	2.47 2	2.43 25	255.80 3	39.40 2	2.39 2	2.96			
LGBM GBT (default)	0	0.05 0	0.04 0	0.08 2	2.26 0.								-			-	0.11 5!				60.			
YDF RF (default)	2	2.40 2	2.40 2	2.47	5.38 2.					4.08 2.3		27.40 2	2.51 2	2.40 3.			2.34 10		13.06 2		.45			
YDF GBT (default)	3	3.06 3	3.09 4	4.35 1	10.84 6.		~	27.73 32			•••	_					8.72 20	267.00 1	_		4.66			
TF Linear (dedault)	6	9.29 5	5.22 8	8.91 1	16.38 6.						.,	307.40 1	13.79 2	24.14 35		-	6.83 28	280.90 9	92.53 1	10.89 1	15.16			
XGB GBT (default)	0	0.09 0		1.49	5.28 0.	-					0	-				0.11 0	0.10 24		-	Ŭ	0.11			
TE EDT (Jafamla)																								

1																								l	
reather	ΔV ^G	F	•	•	U	+	U	o	0	4	10	11		13 14			/1 01		1						
YDF GBT (benchmark hp)	0.090	0.028	0.099	0.004	0.011	0.001	0.015	0.016	0.002	0.142	0.002	0.118	0.005 0	0.184 0.	0.025 0.	0.020 0	0.064 0.	0.052 0.1			0.056 0.3	$0.135 \ 1.044$	0.019	19 0.032	2 0.054
SKLearn RF (default)	0.260	0.232	0.281	0.154	0.166	0.173	0.225	0.292	0.163	0.324	0.172	0.259	0.185 (0.337 0.	0.183 0.	0.506 0	0.378 0.35	+-		0.160 0.	0.206 0.308	308 0.5	14 0.22	20 0.31	6 0.197
YDF RF (benchmark hp)	0.767	0.145	2.271	0.163	0.063	0.028	0.161	0.148		0.985	0.035	1.318	0.025 1	1.144 0.			0.076 2.07	9		_	0.421 0.3	313 3.1	75 0.05	52 0.190	
LGBM GBT (default)	0.043	0.015	0.037	0.004	0.004	0.003	0.010	0.010		0.020	0.003	0.068	0.003 (0.096 0.	0.009 0.		0.021 0.020	5		_	0.022 0.071	071 0.5	62 0.01	19 0.01	1 0.
YDF RF (default)	0.434	0.145		0.121		0.026	0.157			0.034		0.652	0.014 (5		0.089 0.	0.344	344 2.3	47 0.03	38 0.210	0.0.
YDF GBT (default)	0.036	0.012	0.017	0.003		0.002	0.007	0.009		0.003	0.001	0.034	0.002 0				0.024 0.01	01		_	0.011 0.085	085 0.5	19 0.01	11 0.01;	2 0.
TF Linear (dedault)	10.013	3 4.710	1.236	0.757		1.371	0.547	1.918		100.200	1.240		2.639 2		0			-			399 1.:	224 0.6	25 1.45	57 12.30	00 3.
XGB GBT (default)	0.010		0.010	0.002	0.003	0.000	0.004	0.004		0.003			0.001 (~			0.005 0.030	030 0.1	19 0.00	0.00 ·	4 0.
TF EBT (default)	2.102	1.087	0.702	0.408	0.495	0.591	0.371	0.549		19.470		1.609	1.667 (0.652 6.	6.620 0.		0.531 0.66;		9.656 0.1		0.671 0.4	432 0.4	09 0.47	72 2.02;	7 1.
		27	28	29	30	31	32	33	34	35	36	37	38 3	39 40) 41		42 43		45		46 47	47 48	49	48 49 50	51
YDF GBT (benchmark hp)		0.003	0.006	0.006	1.339	0.073	0.009	0.001	0.050	0.056	0.046	0.008	0.001 (0.011 0.	0.005 0.	0.013 0	0.020 0.	0.001 0.0			0.001 0.0	0.005 0.037	37 0.02	29 0.00	10.
SKLearn RF (default)		0.296	0.239	0.178	0.436	0.257	0.384	0.159	0.292	0.193	0.235	0.199	0.189 (0.223 0.	0.192 0.	0.310 0	0.323 0.133				0.151 0.2	224 0.3		30 0.17;	
YDF RF (benchmark hp)		0.061	0.146	0.050	2.020	0.230	0.164	0.069	0.721	0.027	0.077	0.026	0.011 (0.744 0.	0.043 0.	0.243 0	0.235 0.03;		0.124 3.0	3.085 0.	0.032 0.048	048 0.286	86 0.033	33 0.025	
LGBM GBT (default)		0.004	0.013	0.005	0.771	0.016	0.006	0.003	0.034	0.017	0.015	0.004	0.009 (0.005 0.	0.004 0.	0.007 0	0.008 0.003	~		_	0.003 0.006	006 0.0		22 0.005	5 0.004
YDF RF (default)		0.040	0.140	0.025		0.165	0.094	0.049	0.554	0.025	0.059	0.029	0.007 (0.532 0.		0.102 0	0.171 0.034	+		_	0.026 0.062	062 0.2		55 0.040	
YDF GBT (default)		0.001	0.011	0.001	0.639	0.033	0.002	0.001		0.060	0.013	0.003	0.001 (0.002 0.	0.002 0.	0.003 0	0.004 0.001	_		_	0.001 0.0	008 0.020		27 0.00	
TF Linear (dedault)		4.563	3.803	0.561 1.182		15.110	1.426	1.615	3.343	2.902	1.002	0.567	1.271 1	1.503 2.	2.470 3.	3.537 0	0.563 0.744		\sim	108.400 0.	0.885 2.990	990 2.3		30 1.43;	
XGB GBT (default)		0.001	0.004	0.001	0.279	0.007	0.001	0.001		0.003	0.005	0.003	0.001 (0.004 0.	0.001 0.	0.002 0	0.001 0.001			_	0.001 0.0	0.008 0.0		94 0.00	
TF EBT (default)		1.379	1.784	0.326	0.580	3.175	0.624			0.886									3.641 22	-		$1.344 \ 0.674$	74 0.401	01 0.760	
		52	53	53	55	57	57	58	60	61	62	63	64 6	65 66	5 67		68 69	70							
YDF GBT (benchmark hp)	_	0.009	0.022	0.007	0.034	0.270	0.079	0.123	0.003	0.909	0.003	0.003	0.085 (0.004 0.	0.017 0.	0.204 1	1.520 0.	0.002 0.0	003						
SKLearn RF (default)		0.297	0.274	0.152	0.142	0.353	0.206	0.280	0.122	0.240	0.150	0.246	0.386 (0.142 0.	•		0.397 0.165	165 0.143	[43						
YDF RF (benchmark hp)		0.065	0.146	0.044	0.023	2.025	0.147	0.171	0.011	1.648	0.060		0.289 (0.009 0.	0.013 0.	0.643 7	7.489 0.02	1)51						
LGBM GBT (default)		0.004	0.013	0.005	0.008	0.244	0.019	0.056	0.003	0.283	0.003	0.005	0.039 (0.003 0.	0.004 0.	0.076 1	1.242 0.00:	ω	003						
YDF RF (default)		0.067	0.126	0.032	0.022	1.160	0.129	0.175	0.006	1.153	0.038	0.021	0.252 (0.004 0.	-	0.545 3	3.133 0.01)34						
YDF GBT (default)		0.006	0.011	0.005	0.012	0.034	0.033	0.049		0.331	0.001	0.003	0.054 (0.001 0.	0.003 0.	0.116 0	0.534 0.000	0	001						
TF Linear (dedault)		1.567	3.299	0.786		1.118	13.840	2.991		40.150	2.289	2.052	3.758 1	1.937 0.	0.443 3;	~	3.191 1.47	-	142						
XGB GBT (default)		0.003	0.005	0 001	0.003	0.044	0.006	0.010	0.001	0.057	0.000	0.002	0.013 (0.000 0.	0.001 0.	0.029 0	0.227 0.00	-	01						

Table
e 7:
Table 7: Inference time of the test set, averaged over the 10 fold cross-validation, for each learner and each dataset.
nce tin
ne of
the te
st set,
avera
ged o
ver th
e 10 f
old cr
oss-va
lidati
ation, for e
r each
ı learn
er and
l each
datas
et. Da
tasets
are ir
ndexed
d simi
larly a
ıs tab.
4.