Recognizing Object by Components with Human Prior Knowledge Enhances Adversarial Robustness of Deep Neural Networks

Xiao Li, Ziqi Wang, Bo Zhang, Fuchun Sun, Fellow, IEEE, and Xiaolin Hu, Senier Member, IEEE

Abstract—Adversarial attacks can easily fool object recognition systems based on deep neural networks (DNNs). Although many defense methods have been proposed in recent years, most of them can still be adaptively evaded. One reason for the weak adversarial robustness may be that DNNs are only supervised by category labels and do not have part-based inductive bias like the recognition process of humans. Inspired by a well-known theory in cognitive psychology – recognition-by-components, we propose a novel object recognition model ROCK (Recognizing Object by Components with human prior Knowledge). It first segments parts of objects from images, then scores part segmentation results with predefined human prior knowledge, and finally outputs prediction based on the scores. The first stage of ROCK corresponds to the process of decomposing objects into parts in human vision. The second stage corresponds to the decision process of the human brain. ROCK shows better robustness than classical recognition models across various attack settings. These results encourage researchers to rethink the rationality of currently widely-used DNN-based object recognition models and explore the potential of part-based models, once important but recently ignored, for improving robustness.

Index Terms—Adversarial Robustness, Cognitive Psychology Inspired, Robust Object Recognition, Part-based Model.

1 INTRODUCTION

Eep Neural Networks (DNNs) can be easily fooled by inputs with tiny deliberately designed perturbations. Such inputs are known as adversarial examples [1], [2]. Adversarial examples greatly hinder real-world applications of DNNs [3], [4]. The existence of adversarial examples suggests a significant difference between recognition mechanisms of DNNs and that of human, as human can hardly be fooled by such examples. To alleviate the threat of adversarial examples, a large number of defense methods have been proposed, e.g., image pre-processing [5], [6], loss function modification [7], [8], and gradient regularization [9], [10]. Nevertheless, attackers can still evade most of these methods methods with specially designed tricks, denoted as *adaptive* attacks [11], [12]. Another idea for defense is to augment the training set by incorporating adversarial examples, which leads to Adversarial Training (AT) methods [1], [13], [14], [15], [16], [17]. These methods are generally recognized as the most effective defense methods under adaptive attack. However, AT has poor generalizability to unknown attacks [18], and there is still a large gap in recognition accuracy between adversarial and benign examples for adversarially trained DNNs.

Human visual system is much more robust against adversarial examples [19], [20]. Imitating human vision process may help improve the robustness of object recognition mod-

els. According to recognition-by-components – a cognitive psychological theory [21], human prefers to recognize objects by first dividing them into major components and then identifying the structural description and spatial relation of these components. This recognition-by-components theory has been supported by numerous psychological experiments [22], [23], [24]. The recognition of parts (we use "part" and "component" interchangeably in the paper) is also one of the basic skills of infants to perceive the world around them [25]. Our work enhances the robustness of DNNs from this perspective: utilizing part-based inductive bias and human prior knowledge. Here, part-based inductive bias refers to recognition based on object parts. Unfortunately, the widely used recognition models nowadays based on DNNs are generally supervised by object category labels and ignore such part-based inductive bias. We refer to these models as Recognizing Object as a Whole (ROW) models in this paper. These models may inevitably recognize objects relying on some features unintelligible to human and not robust enough from the human perspective [26]. This point of view is also reflected by a recent study [27] in which DNNs are shown to perform recognition relying more on texture-based features while humans perform recognition relying more on shape-based features.

Inspired by the aforementioned psychological evidence and recent observations of DNNs, we propose a novel method to enhance the robustness of DNNs by using part segmentation techniques, mimicking the human recognition process explicitly: recognizing object parts and utilizing commonsense knowledge to perform judgment. We term it ROCK, Recognizing Object by Components with human prior Knowledge. The difference between ROCK and ROW models is shown in Fig. 1. Specifically, we supervise the recognition model by part labels to perform part segmenta-

X. Li, B. Zhang, F. Sun and X. Hu are with the Department of Computer Science and Technology, Institute for Artificial Intelligence, State Key Laboratory of Intelligent Technology and Systems, BN-Rist, Tsinghua University, Beijing, 100084, China. Z. Wang is with the Department of Computer Science, University of Illinois Urbana-Champaign, IL, USA. [†]X. Hu is the corresponding author. [‡]X. Li and Z. Wang contribute equally. Email: lixiao20@mails.tsinghua.edu.cn; ziqiw9@illinois.edu; dcszb@mail.tsinghua.edu.cn; fcsun@tsinghua.edu.cn; xlhu@mail.tsinghua.edu.cn.

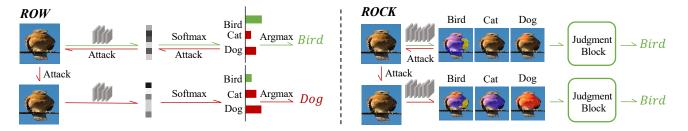


Fig. 1. Comparison between *ROCK* and *ROW models*. Green arrows denote the recognition process of benign images, and red arrows denote the generation and recognition process of adversarial images. Given an image, no matter benign or adversarial, ROCK predicts all predefined parts represented by segmentation results, and chooses a category as the output using a judgment block.

tion. For example, when ROCK tries to recognize an object in an image as a *bird*, it first segments the *head*, *torso*, and other parts. Then it uses a judgment block to score part segmentation results by some predefined commonsense knowledge. Finally, it recognizes the object as a *bird*. With the parts segmented, it is possible to jump out of the pure data-driven feature of most machine learning methods and incorporate such human prior knowledge. Fig. 2 gives the pipeline of ROCK. The first stage of ROCK corresponds to the process of decomposing objects into parts in human vision. The second stage corresponds to the decision process of the human brain. Here we use commonsense knowledge with as little controversy as possible, such as: *"if an object is a bird, its torso should be connected with its head and legs"*. We call such commonsense knowledge as topological homogeneity.

The idea of using parts for object recognition has a long history in computer vision. Before the resurgence of DNNs, a part was often represented by templates and other local features, and statistical models were used to recognize objects based on these representations [28], [29], [30], [31]. Nowdays those part-based recognition models have been largely overlooked because they can not compete with DNNs in terms of accuracy. Unlike those earlier methods, ROCK maintains the advantage of their human-like recognition process while leveraging the strong representation ability of DNNs.

To show the effectiveness of ROCK, we performed various kinds of adversarial attacks. Conventional gradientbased attacks such as PGD [32] can not attack ROCK directly as the scoring algorithm of ROCK is not differentiable. Thus, we applied adaptive PGD attacks to our model. We designed five different adaptive attacks to show the robustness of ROCK. We also evaluated ROCK under transferbased attacks and query-based attacks. Experimental results consistently showed that ROCK was more robust than ROW models. When combined with AT, ROCK also outperformed ROW models in similar settings. Further experiments showed that ROCK learned more shape-based features. These results suggest that mimicking human perception process is a promising direction for developing more robust object recognition models. Note that one concurrent work [33] also shows the robustness of part-based models.

2 RELATED WORK

2.1 Adversarial Attack and Defense

Adversarial examples are first discovered on object recognition models [2]. One typical setting is that the adversarial noise is bounded by a small norm-ball $|| \cdot ||_p \leq \epsilon$ so that humans can not perceive it. Several white-box adversarial attack methods in this setting have been developed [1], [32], [34], [35], [36], most of which have a similar principle: crafting adversarial examples based on the input gradient [37]. Massive early works [38], [39] use obfuscated gradients to defend against such attacks but they can still be evaded through specially designed tricks [11]. After that, the adaptive attack has become the standard to evaluate the adversarial defense methods. In an adaptive attack, the defense method is transparent to the adversary. Therefore, the adversary can exploit this knowledge to find the weaknesses in the defense. Tramèr et al. [12] show that quite a few recent defenses perform adaptive attacks incompletely and can still be circumvented. Except for white-box attacks, black-box attacks consider a more practical setting where the adversary does not have access to the whole model and cannot obtain the input gradient directly. Some query-based black-box attacks such as SPSA [40] and NES [41] try to estimate the gradient by finite difference. Among adversarial defense methods, AT is generally considered to be the most effective defense strategy. Lots of recent works [15], [16], [17] focus on improving AT from various aspects.

Adversarial examples are also demonstrated in semantic segmentation and object detection tasks [42], [43]. Xie et al. [42] propose DAG to attack the detection and segmentation models iteratively. A few works [44], [45] claim that some techniques of semantic segmentation models (e.g., multiscale processing) seem to enhance the robustness of CNNs. However, they do not provide reliable experimental evidence or show the robustness of the segmentation paradigm itself.

2.2 Part-Based Recognition

Before the resurgence of DNNs, many object recognition methods [28], [29], [30], [31] represented objects in terms of parts arranged in a deformable configuration. They represented a part by a template or other local features such as wavelet-like feature [46] and SIFT [47]. Statistical models were used to recognize objects based on part representation. For example, Burl et al. [28] modeled objects as random constellations of parts, and the recognition was carried out by maximizing the sum of the shape log-likelihood ratio and the responses to part detectors. Crandall et al. [29] proposed statistical models for recognition by explicitly modeling the spatial priors of parts. However, since the rise of the end-toend models based on DNNs, those part-based recognition models have been largely overlooked. Parts have been rarely

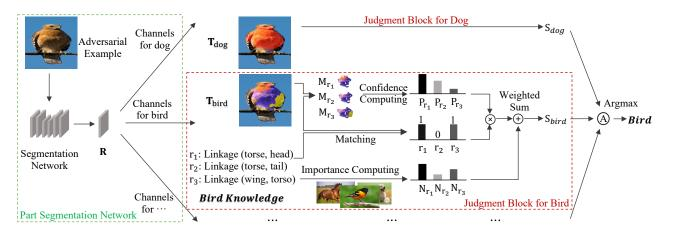


Fig. 2. The pipeline of ROCK. Given an input benign or adversarial image, we first perform part segmentation for each category and then use a judgment block to evaluate each segmentation result. The category with the highest score (*bird* in this image) is chosen as the output.

used as auxiliaries or explicit intermediate representations of general object recognition models except in some few-shot learning settings [48], [49], [50]. Parts get attentions only in some specialized tasks, e.g., object parsing [51], [52], [53], [54] and 3D object understanding [55], [56]. Another series of work on modeling parts is capsule networks [57], [58], [59], which use capsules to replace traditional neurons in DNNs to encode spatial relations as well as the existence of parts. However, capsule networks encode these features in vectors in an implicit way and are hard to generalize to large datasets like ImageNet [60]. Several recent studies [61], [62] show that capsule networks do not have advantages over traditional DNNs on adversarial robustness.

2.3 Knowledge Enhanced Machine Learning

Most ROW models have data-driven nature. One of the modules of ROCK utilizes human prior knowledge, which makes ROCK to be a hybrid system with both data- and knowledge-driven techniques. Recently the combination of data- and knowledge-driven approaches has drawn attention. A related topic is neural-symbolic AI [63]. It is believed that incorporating prior knowledge into machine learning models can make them more interpretable [64]. To the best of our knowledge, only one work [65] incorporated domain knowledge to improve robustness of DNNs on traffic sign recognition. That work uses multiple independent models, which are parallel to a DNN, to capture prior knowledge to make a decision, while ROCK uses prior knowledge after the output of a DNN to make a decision. ROCK further validates that the combination of data- and knowledge-driven approaches, even with simple human prior knowledge, has advantages over pure data-driven approaches on general object recognition.

3 ROCK

The pipeline of ROCK is illustrated in Fig. 2. ROCK recognizes objects in two stages. It first uses a segmentation network to segment the object into parts of different object categories. Then it utilizes a judgment block to score each segmentation result and perform recognition over the object.

3.1 Part Segmentation Network

Suppose that we have an image dataset $\{I\}$ of *C* categories with object labels $\{y_c\}$. For each object category *c*, we specify a set of part categories. These part category sets are disjoint. In this work, we assume all objects to have several parts (see Conclusion and Discussion). The part labels of all object categories are denoted by $\{y_p\}$. A ROW method usually trains a DNN by minimizing a softmax cross-entropy loss based on the output of the DNN and $\{y_c\}$. ROCK does not use object labels in this way. Instead, we train a part segmentation network F parameterized by θ_F , where F can be an arbitrary fully convolutional network (FCN [66]). F generates part response maps $\mathbf{R} = \operatorname{softmax}(F(\mathbf{I}; \theta_F)) \in$ $[0,1]^{(K+1)\times H\times W}$, where K denotes the number of parts (channels) and $H \times W$ denotes the resolution. The extra one channel indicates the background. During the training procedure, the FCN is trained in the same way as in usual segmentation tasks supervised by $\{y_p\}$. The key of ROCK is to obtain recognition outputs from the segmentation results in the inference stage.

During the inference stage, we obtain the part response maps \mathbf{R} by the segmentation network. Let $\mathbf{B} \in [0, 1]^{H \times W}$ denote the background channel. We then split \mathbf{R} with K + 1 channels into groups and channels in the same group correspond to parts belonging to the same object category. We denote channels of the same group as $\mathbf{R}_c \in [0, 1]^{K_c \times H \times W}$ and all channels' indices of \mathbf{R}_c as $\Omega_c = \{i_1, \dots, i_{K_c}\}$, where K_c denotes the number of part categories in object category c and $\bigcup_c \Omega_c = \{1, \dots, K\}$. We name \mathbf{R}_c as part response for c and Ω_c as part set of c. After generating the part response for all categories, each \mathbf{R}_c is evaluated by a judgment block.

3.2 Judgment Block

The judgment block is a module that uses human prior knowledge to score segmentation results. We use the concept *linkage* to build topology-based commonsense knowledge rules. The final category prediction of ROCK is the category that best matches these rules, e.g., if we detect a *bird head* and a *bird torso*, this object has a higher probability of being predicted as a *bird* if these two parts are *linked*. Some rules are listed in Fig. 3. More can be found in Appendix A. The

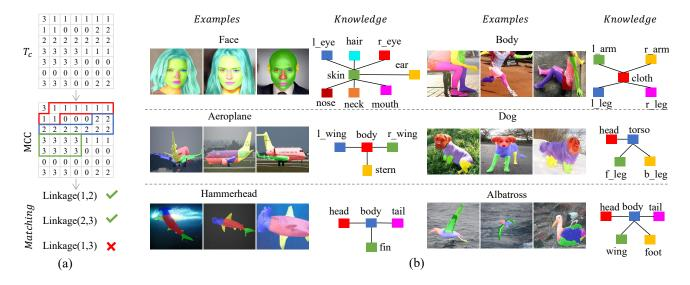


Fig. 3. Illustration of knowledge matching. (a) A toy example of knowledge matching. The number in each lattice of T_c indicates the part label at the corresponding location. First, the MCC is calculated for each part, and then these MCCs are judged by linkage rules. (b) Examples from Face-Body (upper), Pascal-Part-C (middle), and PartImageNet-C (lower). To the right of the images, colored blocks denote annotated object parts and lines between them denote predefined linkage rules abstracted from commonsense knowledge.

concept *linkage* can be applied if and only if corresponding parts are segmented out. So we first detect parts from the part segmentation results. On each \mathbf{R}_c , a part label $\mathbf{T}_c(i, j)$ at each location is predicted:

$$\mathbf{T}_{c}(i,j) = \begin{cases} 0, & \text{if } \mathbf{B}(i,j) \ge \sum_{k \in \Omega_{c}} \mathbf{R}_{c}(k,i,j) \\ \arg \max_{k \in \Omega_{c}} \mathbf{R}_{c}(k,i,j), & \text{otherwise.} \end{cases}$$
(1)

According to this definition, $\mathbf{T}_c(i, j) > 0$ indicates that a part whose label belongs to category c is present at location (i, j). We then calculate the Maximal Connected Component (MCC) for each predicted part label p in \mathbf{T}_c (Fig. 3(a) shows three MCCs for three part labels), denoted by a mask $\mathbf{M}_p \in \{0, 1\}^{H \times W}$. For each part label, we keep the MCC as the real part area and remove other connected components considering that part segmentation results inevitably have false positives.

Let \mathbf{M}_{p_1} and \mathbf{M}_{p_2} denote the masks of the MCCs of two parts that are in the same \mathbf{T}_c . These two parts are considered to be *linked* if and only if $\mathbf{M}_{p_1} \cup \mathbf{M}_{p_2}$ is a connected component. As Fig. 3(b) shows, each category has a predefined set of linkage rules abstracted from commonsense knowledge. If two detected parts in \mathbf{T}_c are linked, and this rule appears in the predefined set of rules of category c, we say that this rule matches category c. Let \mathbf{M}_r denote the sum of two part masks involved in a linkage rule r, $\mathbf{V}_c(i, j) = \max_{k \in \Omega_c} \mathbf{R}_c(k, i, j)$ denotes the maximal part response where the maximum operation is applied on channels, then the matching confidence of rule r is computed as:

$$P_{r}^{c} = \sum_{i=1,j=1}^{H,W} \mathbf{V}_{c}(i,j) \cdot \mathbf{M}_{r}(i,j).$$
(2)

Clearly, if more detected linkage rules in an image match a category and the matched linkage rules of the category have greater matching confidence, that category is more likely to be the real category to which the image belongs. So an intuitive scoring strategy is to compute the final score for category c as the sum of the matching confidence of detected linkage rules in $\mathbf{T}_c: \sum_{r \in \mathcal{L}_c} \mathbbm{1}_{[\mathrm{match}(r,c)]} \cdot P_r^c$, where \mathcal{L}_c denotes the predefined linkage rule set of category c, $\mathbbm{1}_{[\mathrm{match}(r,c)]}$ is one if the linkage rule r matches category c, and zero otherwise. However, this strategy neglects that different linkage rules are of different importance. For example, a *head-torso linkage* may be more important than a *torso-wing linkage* to help human recognize *bird*, as sometimes a *wing* is not that easily noticed. Besides, some parts like *cat leg* are often obscured in real images. So we use the linkage distribution in the training set to estimate the importance of different linkage rules, and the final score of c is computed by:

$$S_{c} = \frac{\sum_{r \in \mathcal{L}_{c}} N_{r} \cdot \mathbb{1}_{[\text{match}(r,c)]} \cdot P_{r}^{c}}{\sum_{r \in \mathcal{L}_{c}} N_{r}}$$
(3)

where N_r denotes the number of occurrence of the linkage rule r in the training set. Here, we assign each linkage rule r of category c a weight $\frac{N_r}{\sum_{r \in \mathcal{L}_c} N_r}$. If the linkage rule rrarely appears in the training set, its weight contributes little to S_c . Finally, the final prediction for image **I** is $c^* = \arg \max_{c \in \{1, \dots, C\}} S_c$.

4 EXPERIMENTS

4.1 Datasets

Pascal-Part [67] and PartImageNet [68] are the only two existing datasets that offer part labels on a general set of categories to our best knowledge, but they were designed for object detection and part segmentation, respectively. We adjusted them for object recognition and call them Pascal-Part-C and PartImageNet-C, where "C" stands for classification. In addition, we collected a new Face-Body object recognition dataset from other datasets. Here we briefly describe these datasets and more details can be found in Appendix A. We will release Pascal-Part-C and TABLE 1 Classification accuracies (%) under transfer-based attacks. Adversarial examples were generated on *source* models and evaluated on *target* models.

Source	Target		Fac	e-Body			Pasca	l-Part-C			PartImageNet-C			
		PGD-40	FGSM	MIM-20	PGD-400	PGD-40	FGSM	MIM-20	PGD-400	PGD-40	FGSM	MIM-20	PGD-400	
	ROW _X -101	69.9	92.0	69.2	70.9	29.9	35.8	23.0	31.5	9.3	13.9	5.4	10.1	
ROW-50	ROW _M -50	30.4	85.9	45.9	29.7	23.4	34.0	20.0	25.9	12.0	16.9	7.6	13.4	
	ROCK	98.5	99.5	99.1	98.5	50.0	52.2	46.8	50.0	33.9	25.4	26.1	33.4	
	ROW-50	71.8	87.0	61.1	74.8	32.6	39.0	27.4	35.7	12.4	16.5	10.4	12.6	
ROW _X -101	ROW _M -50	61.6	92.4	71.0	64.3	22.5	34.9	20.0	23.9	18.6	22.4	14.9	19.6	
	ROCK	99.2	99.6	98.9	99.0	46.1	52.1	41.0	47.0	31.8	25.3	26.0	31.6	
	ROW-50	40.3	84.3	44.3	40.6	13.6	24.7	13.5	13.9	13.4	14.3	8.3	14.5	
ROW _M -50	ROW_X -101	65.4	92.1	69.3	65.8	11.1	23.2	8.1	10.1	17.0	17.2	10.2	17.9	
	ROCK	98.3	99.6	98.7	98.6	29.5	41.7	27.1	29.8	21.5	18.2	14.2	21.6	

PartImageNet-C and the code of ROCK to encourage followup works after the paper is revised¹.

The Face-Body dataset was created from two open datasets: CelebAMask-HQ [52] and LIP [51]. The former has faces with facial part segmentation labels such as *mouth* and *ear*. The latter has body part segmentation labels such as *arm* and *leg*. We used CelebAMask-HQ as one category *face*. As images of persons contain faces, we only used body parts of LIP images as the category *body*. Finally, we got 11,767 body images and 11,767 face images. See Fig. 3(b) (upper) for examples.

The Pascal-Part-C dataset was built from the Pascal-Part dataset [69], which was originally used for the object detection task. We used images and labels from 10 categories: *person, cat, car, bird, dog, aeroplane, bus, horse, train,* and *sheep*. Pascal-Part contains multiple categories per image, so we extracted objects with little overlap according to object bounding boxes. A total of 8,609 images with 37 different kinds of part segmentation labels were kept. See Fig. 3(b) (middle) for examples.

The PartImageNet-C dataset was built from the PartImageNet dataset [68], which was originally used for part segmentation. PartImageNet consists of 24,095 images of 158 object categories. We removed categories with images fewer than 100. We found that the labels of certain categories are not suitable for part segmentation, e.g., *car* is annotated with *side mirror*. We removed these categories. A total of 20,509 images from 125 categories were kept. See Fig. 3(b) (lower) for examples.

4.2 Experimental Settings

In all experiments, we used ResNet-50 [70] and ResNeXt-101 [71] as two baselines, denoted by ROW-50 and ROW_X-101 respectively. For comparison, the segmentation network we used in ROCK was a slightly modified ResNet-50 (denoted by ROW_M-50). The main difference between ROW_M-50 and ROW-50 is that ROW_M-50 changed the first 3×3 convolutions in each B3 and B4 to be two dilated convolutions with the dilation of 2 and 4 respectively, to obtain the segmentation output with the resolution of 28×28 . And to reduce the extra computational cost introduced by larger feature maps in B3 and B4, ROW_M-50 reduced the width from 256 and 512

to 192 and 384, respectively, and used depth-wise separable convolutions [72] to replace dense convolutions in B3 and B4. We also compared ROCK with ROW_M -50.

We performed experiments on the three datasets mentioned above, considering that existing popular datasets for image classification task are missing part labels. The input resolution of 224 × 224 was used, as that on the ImageNet dataset [60]. Note that ROCK does not rely on precise segmentation results to work, so during training, we downsampled the part labels to 28 × 28 to lower down computational cost. Moreover, we only matched top-10 categories ranked by the foreground size of \mathbf{T}_c if the number of categories was large. As a result, the extra knowledge matching cost was quite low (the time complexity is $\mathcal{O}(HW)$). With these designs, ROCK and ROW_M-50 had comparable theoretical computational cost (Table A1). The actual training time is basically consistent with the theoretical Flops.

Unless otherwise specified, all models were optimized using stochastic gradient descent with an initial learning rate of 0.1 and a momentum of 0.9. Data augmentation included random flipping and cropping. The normalization of the inputs used a mean of 0.5 and a standard deviation of 0.5. All models were trained from scratch with random initialization for 200 epochs by using 4 RTX 3090 GPUs. Following [73], ROCK used polynomial decay with a power of 0.9, while ROW models used multi-step decay that scales the learning rate by 0.1 after the 150th and 170th epochs. Focal loss [74], a variant of softmax cross-entropy loss, was used to accelerate the convergence of the segmentation network.

4.3 Adversarial Robustness

Following [15], [65], [75], all attacks were considered under the commonly used norm-ball $||\mathbf{x} - \mathbf{x}_{adv}||_{\infty} \le \epsilon/255$, which bounded the maximal difference for each pixel of an image \mathbf{x} . The value of ϵ was relative to the pixel intensity scale of 255. All pixels were scaled to [0, 1] before being attacked.

4.3.1 Transfer-Based Attacks

Adversarial examples have transferability [76] across different models, i.e., an adversarial example that is crafted for fooling one object recognition model may also fool other models. We first performed experiments to show the robustness of ROCK under transfer-based attacks based on ROW models. Here adversarial examples were generated

^{1.} Face-Body is restricted by the license, but we will release the processing code to build it from the original datasets.

ROCK's accuracies (%) under various adaptive attacks. All attacks iterated 40 steps using PGD with step size $\epsilon/8$. We highlight the **lowest** accuracies of ROCK under the five adaptive attacks.

Method	Fa	Face-Body			cal-Part	-C	Part	lmageNe	t-C
	Benign	$ \epsilon = 1$	$\epsilon = 2$	Benign	$\epsilon = 1$	$\epsilon=2$	Benign	$\epsilon = 0.5$	$\epsilon = 1$
Random Targeted		89.6 88.1	50.1 45.2		29.0 36.5	8.6 8.8		$35.8 \\ 40.5$	$13.3 \\ 17.8$
Untargeted	100	89.3	51.8	80.7	35.5	9.4	66.7	40.0	16.7
Background Importance		$94.8 \\ 96.8$	$\begin{array}{c} 68.7 \\ 73.0 \end{array}$		33.1 28.2	$\begin{array}{c} 10.6 \\ 8.7 \end{array}$		36.7 31.3	14.1 10.7

TABLE 3 Classification accuracies (%) of ROCK and ROW models under the white-box attacks and AutoAttack. The lowest accuracies of ROCK under five adaptive attacks are reported here.

Target		Face-Body				Pasc	al-Par	t-C		PartImageNet-C					
	Benign	PGI	-40	Auto A	Attack = 2	Benign	PGI	2-40	Auto A	Attack $c = 2$	Benign Acc	PGE	-40	AutoA	
		$ \epsilon - 1$	c — 4	$ \epsilon - 1$	c — 4	Π				c — 4		e — 0.0	$ \epsilon - 1 $	ε — 0.0	ε — 1
ROW-50	99.9	74.4	14.3	72.3	12.0	80.0	3.5	0.0	2.9	0.0	62.1	20.2	3.9	19.3	3.5
ROW_{M} -50	99.9	84.7	22.4	83.5	18.7	80.0	5.4	0.0	3.9	0.0	66.3	23.1	5.4	22.2	4.8
ROW _X -101	99.9	85.3	25.6	83.9	18.7	81.7	2.7	0.0	2.7	0.0	66.2	20.5	3.2	19.3	2.7
ROCK	100	88.1	45.2	87.4	43.3	80.7	28.2	8.6	23.3	5.7	66.7	31.3	10.7	28.7	9.2

using MIM [35], FGSM [1], and PGD [32], and all attacks used the maximal intensity $\epsilon = 8$. Note that MIM and PGD are iterative methods and the perturbation step size 1 was used. In what follows, the number suffixes denote iteration steps. Table 1 shows the accuracies under transfer-based attacks on three datasets. ROCK was consistently more robust than ROW models against various transfer-based attacking methods.

4.3.2 White-Box Adaptive Attacks

Adaptive attack [11], [12] must be performed before claiming real adversarial robustness. If the defense model is differentiable, it is easy to perform adaptive attack. Nevertheless, ROCK has a non-differentiable knowledge matching operation $(\mathbb{1}_{[match(r,c)]})$. Thus, we designed five adaptive attack methods that depend on differentiable parts of ROCK.

Since the first stage of ROCK is segmentation, and the score is highly dependent on segmentation results, one intuitive idea is to attack the segmentation network and force it to give false segmentation results. So we adapted the DAG [42] method to attack our model. DAG is originally an iterative targeted attack that tries to make the segmentation outputs to the specified adversarial labels. We empirically found that better attack results could be achieved if we changed the original DAG, which only attacked the pixels with ground-truth segmentation results per step, to attack all pixels simultaneously. We revised the DAG method to make it have a stronger attack performance and adjusted it to the l_{∞} setting. The modified version is shown in Algorithm 1. Here $F(\mathbf{x}, t) \in \mathbb{R}^{K+1}$ denotes the logits at location t of the image **x**, and $F_{\text{foot}}(\cdot, \cdot) \in \mathbb{R}$ denotes the value of part channel foot, where K denotes the number of parts (channels). \mathcal{L} denotes the ground-truth part label set and \mathcal{L}' denotes the adversarial part label set. The attack method's performance relied on the choice of \mathcal{L}' . We first designed four different

Algorithm 1: Modified DAG

Input : image x with resolution $H \times W$;
segmentation model $F(\cdot, \cdot) \in \mathbb{R}^{K+1}$;
the ground-truth part label set
$\mathcal{L} = \{l_1, \cdots, l_N\}$, where $N = H \cdot W$;
the adversarial part label set $\mathcal{L}' = \{l'_1,, l'_N\}$;
\mathbf{x} 's target location set $\mathcal{T} = \{t_1,, t_N\}$;
the maximal iteration steps M ;
the attack intensity ϵ ;
the perturbation step size α .
Output: adversarial example \mathbf{x}' .
1 $\mathbf{x_0} \leftarrow \mathbf{x}, \mathbf{r} \leftarrow 0, m \leftarrow 0;$
2 while $m < M$ do
$\mathbf{s} \mid \mathbf{r}_{\mathbf{m}} \leftarrow \sum_{t_n \in \mathcal{T}} [\nabla_{\mathbf{x}_{\mathbf{m}}} F_{l'_n}(\mathbf{x}_{\mathbf{m}}, t_n) - \nabla_{\mathbf{x}_{\mathbf{m}}} F_{l_n}(\mathbf{x}_{\mathbf{m}}, t_n)];$
4 $\mathbf{r_m} \leftarrow \alpha \cdot \operatorname{sgn}(\mathbf{r_m});$
5 $\mathbf{r} \leftarrow \operatorname{clip}(\mathbf{x}_{\mathbf{m}} + \mathbf{r}_{\mathbf{m}} - \mathbf{x}, \min = -\epsilon, \max = \epsilon);$
$\mathbf{a} \mathbf{x_{m+1}} \leftarrow \operatorname{clip}(\mathbf{x} + \mathbf{r}, \min = 0, \max = 1);$
7 $m \leftarrow m+1;$
8 end
9 $\mathbf{x}' \leftarrow \mathbf{x_m}.$
Return : x'

variants of adaptive attack by setting different adversarial part labels \mathcal{L}' : (i) We removed adversarial part label set and changed DAG to be an untargeted attack. (ii) We set \mathcal{L}' to be ground-truth part labels \mathcal{L} of another image, e.g., we tried to change the segmentation result of a *bird* to that of a *cat*. (iii) We set \mathcal{L}' as the background (zero) so that none of the parts could be segmented. (iv) We randomly set \mathcal{L}' for each pixel so that segmentation results were broken and none of the MCCs could be detected. We name these four variants as *untargeted*, *targeted*, *background*, and *random*, respectively. The idea of the fifth attack method is inspired by a previous work [12]: we directly ignored the non-differentiable knowledge matching

TABLE 4

Classification accuracies (%) under the query-based black-box attack. We set σ used in SPSA and NES to be 0.001 and the number of random samples in each iteration step to be 128. Both SPSA and NES attacks iterated 40 steps. Performing them needed to query a model 5,120 times in total. RayS used 5,000 search steps.

		Pascal-Part-C						PartImageNet-C						
Target	SPSA		NES		Ra	RayS		SPSA		ES	RayS			
	$\epsilon = 4$	$\epsilon = 8$	$\epsilon = 4$	$\epsilon = 8$	$\epsilon = 2$	$\epsilon = 4$	$\epsilon = 4$	$\epsilon = 8$	$\epsilon = 4$	$\epsilon = 8$	$\epsilon = 2$	$\epsilon = 4$		
ROW-50	33.5	10.7	33.8	10.7	32.1	9.8	17.4	4.7	17.4	5.4	17.6	9.0		
ROW_{M} -50	34.7	10.8	35.0	11.3	36.3	12.2	17.3	5.7	17.9	5.4	24.5	5.3		
ROW_X -101	22.9	9.8	22.9	9.4	29.9	11.1	19.3	5.2	18.5	4.9	19.5	5.3		
ROCK	60.5	52.3	58.0	51.3	46.1	22.5	35.9	24.6	37.1	27.0	38.0	16.1		

operation and only attacked the remaining differentiable computation of the final score. This attack followed the computation in Eq. (3) so it took into account the importance of different linkage rules. We name this attack method as *importance*.

All of these adaptive attacks were performed iteratively with PGD-40 with the perturbation step size $\epsilon/8$. Table 2 shows that ROCK could defend against all five adaptive attacks relatively well. We report the **lowest** recognition accuracy corresponding to the strongest adaptive attack under the five adaptive attacks for each experimental setting in Table 3. The accuracies of ROW models under whitebox attacks using PGD-40 are listed alongside. The results show that the lowest accuracy of ROCK was higher than the accuracies of ROW models in each setting, indicating higher robustness of ROCK than that of ROW models under white-box attack settings.

We then evaluated the robustness of ROCK and ROW models under AutoAttack [77], a strong attack approach widely used in the community. It is a combination of variants of PGD [77] and Square attack [78], a query-based attack method. Since the three variants of PGD depend on the gradient of the target model whereas ROCK is not differentiable, we let them use the gradient used in the strongest adaptive attack. Table 3 shows that ROCK and ROW models had similar accuracies on benign images. However, when ϵ increased, the accuracies of ROW models dropped quickly, while ROCK maintained relatively high accuracy under both adaptive attacks and AutoAttack. Fig. 4 shows ROCK's part segmentation results on some examples which ROCK can still successfully identify after being attacked. Although the segmentation results were significantly disturbed, some linkage relationships remained.

Since Face-Body is a toy dataset with only two categories, further experiments were only performed on Pascal-Part-C and PartImageNet-C.

4.3.3 Black-Box Query-Based Attacks

We then performed three query-based attacks, SPSA [40], NES [41], and RayS [79], to avoid the potential sub-optimal adaptive strategies. SPSA and NES can bypass the nondifferentiable part of ROCK and obtain an approximate gradient of the final score by drawing random samples. SPSA samples direction vectors from the Rademacher distribution while NES samples from the Gaussian distribution. RayS is a search-based method designed for hard-label outputs. Table 4 shows that ROCK was consistently more robust than




Fig. 4. ROCK's part segmentation results on examples which ROCK can still successfully identify after being attacked. The examples are chosen from Pascal-Part-C and the attack method was PGD-40 ($\epsilon = 1$).

ROW models under various query-based attack methods and intensities. When the attack intensity ϵ was set to 8, ROCK was significantly more robust than ROW models. For instance, ROCK achieved 52.3% accuracy while ROW_X-101 achieved only 9.8% accuracy on Pascale-Part-C under SPSA.

4.4 Combining with Adversarial Training

ROCK can be combined with AT, which is generally recognized as an effective way to defend against adversarial attacks. We used different popular AT methods including PGD-AT [32], TRADES [16], and TRADES-AWP [17]. PGD-AT is directly trained on examples generated by PGD while TRADES tries to minimize the classification loss on benign images and the KL-divergence between outputs of benign and adversarial images. TRADES-AWP combines TRADES and AWP [17] to further improve adversarial robustness. We notice that model weight averaging is helpful to improve robustness [80], so TRADES-AWP combined with exponential moving average, denoted as TRADES-AWP-EMA, was also evaluated to investigate the gains obtained by ROCK with strong AT methods. In what follows, We call TRADES, TRADES-AWP, and TRADES-AWP-EMA as TRADES-like methods.

We performed AT on ROW models by using adversarial examples generated by PGD and evaluated these models under PGD attack and AutoAttack. We performed AT on ROCK by using adversarial examples generated by the *random* attack as described before, and evaluated ROCK under the five adaptive attacks and AutoAttack. The accuracy of ROCK could increase further if the same attack method is used in training and evaluation.

For each AT method, we set the maximal perturbation ϵ to be 8 and extended the training to 300 epochs. On Pascal-

TABLE 5

Classification accuracies (%) of ROW models and ROCK combined with four AT methods. The lowest accuracies of ROCK under five adaptive attacks are reported here.

			Pase	al-Par	-C			PartIr	nageN	et-C	
AT Method	Target	Benign		D-40			Benign		D-40	AutoA	
		Acc	$\epsilon = 4$	$\epsilon = 8$	$\epsilon = 4$	$\epsilon = 8$	Acc	$\epsilon = 4$	$\epsilon = 8$	$\epsilon = 4$	$\epsilon = 8$
	ROW-50	72.5	50.6	27.5	49.5	25.4	49.6	26.6	12.1	25.5	10.5
PGD-AT	ROW _M -50	70.4	49.2	26.1	48.6	25.5	50.9	29.5	12.2	27.0	10.4
I GD-AI	ROW _X -101	71.9	48.9	26.6	47.9	25.3	53.2	26.6	11.2	25.1	10.5
	ROCK	71.5	50.0	29.0	49.0	26.8	51.6	31.1	14.6	28.1	11.8
	ROW-50	70.3	46.7	27.9	45.6	25.8	50.1	27.2	12.4	23.8	10.4
TRADES	ROW _M -50	73.7	49.3	27.1	46.9	25.2	49.3	26.3	10.8	22.8	8.1
I KADE5	ROW _X -101	74.4	50.6	27.9	46.4	25.9	51.6	30.5	14.9	28.1	12.9
	ROCK	70.4	50.9	30.8	47.1	27.6	52.8	34.1	19.3	30.0	15.5
	ROW-50	70.6	47.2	27.8	45.9	24.7	52.3	30.8	14.3	26.9	11.1
TRADES-AWP	ROW _M -50	70.2	48.4	28.9	46.9	25.6	54.2	31.9	14.1	27.0	11.1
IRADES-AWI	ROW _X -101	73.3	52.0	30.3	50.0	29.1	54.6	33.7	16.1	29.8	13.6
	ROCK	73.0	53.8	32.6	52.4	31.6	54.9	35.7	18.6	34.0	17.6
	ROW-50	70.9	48.7	28.8	47.7	26.3	52.6	31.3	14.1	26.6	11.5
TRADES-AWP-EMA	ROW _M -50	72.4	50.6	26.6	49.8	25.1	53.5	30.3	13.4	24.6	9.7
	ROW _X -101	75.1	51.2	30.3	50.9	28.8	55.0	33.4	16.4	29.3	14.2
	ROCK	73.4	53.4	32.6	52.6	31.7	54.5	35.6	18.5	34.2	17.3
	ROCK _X -101	75.4	56.4	34.5	56.0	33.1	55.6	38.2	22.2	36.5	20.4

TABLE 6

Classification accuracies (%) on 15 types of image corruptions. "mCA" denotes the mean accuracy averaged over different types of corruptions. The first block (row 2-5) lists the results of models with standard training, and the second block (row 6-10) lists the results of models with TRADES-AWP-EMA training.

Method	mCA]	Noise			Bl	ur			Wea	ther			Digit	tal	
Method		Gaussian	Shot	Impulse	Defocus	Glass	Motion	Zoom	Snow	Frost	Fog	Bright	Contra	Elastic	Pixel	JPEG
ROW-50	35.8	28.0	28.4	25.1	36.9	42.0	42.3	31.1	21.2	24.2	24.8	45.2	16.7	57.7	58.0	55.8
ROW _M -50	38.2	30.7	29.7	27.4	39.1	43.8	42.2	31.7	22.5	29.3	28.2	48.2	18.9	60.7	61.2	59.1
ROW _X -101	38.8	30.1	29.8	27.7	38.7	45.6	44.4	30.9	25.9	29.4	28.5	50.5	17.4	61.5	61.7	59.5
ROCK	40.4	31.3	31.0	29.3	40.0	48.6	40.9	28.2	27.2	32.6	32.7	55.1	22.6	63.1	63.0	61.0
ROW-50	29.1	25.1	28.3	21.8	29.7	37.1	36.0	32.8	18.1	15.1	3.0	34.5	4.6	50.3	48.8	51.0
ROW_{M} -50	29.1	29.7	27.2	20.5	28.0	36.2	35.0	30.5	18.4	16.5	3.1	34.3	4.4	50.7	49.8	51.7
ROW _x -101	30.3	32.1	29.9	21.7	28.9	37.0	36.3	32.2	19.6	17.3	2.7	36.6	4.6	52.2	51.1	53.0
ROCK	30.6	34.8	33.0	25.8	27.2	34.5	33.6	30.1	23.3	17.6	3.1	36.6	4.7	51.9	49.9	53.5
ROCK _X -101	32.1	35.2	33.6	25.3	30.3	37.9	36.8	33.6	24.3	19.5	2.9	39.5	3.7	52.8	51.8	54.5

Part-C, we set the step size of PGD iterations to be 1 and the number of iterative steps to be 10. On PartImageNet-C, we set the step size to be 2 and the number of iterative steps to be 5 to save the computational cost. In addition, we set the regularization parameter $1/\lambda$ to be 6 for all TRADES-like methods and $\gamma = 5 \times 10^{-3}$ for all AWP methods on both datasets. When combining with TRADES-like methods, we found that ROCK had a bias to segment pixels to be *background* with the increasing number of categories, which was harmful to the recognition accuracy. Therefore, we divided $\mathbf{B}(i, j)$ in Eq. (1) by a scale factor \sqrt{C} when combining ROCK with TRADES-like methods in inference, where *C* is the number of object categories.

Experimental results in Table 5 and Table A2 show that in general ROCK with AT was substantially more robust than ROW models with AT in different AT settings. For example, even with the strong AT method TRADES-AWP-EMA, ROCK could obtain 17.3% accuracy under AutoAttack ($\epsilon = 8$) on PartImageNet-C, which was 5.8% higher than ROW-50. The largest model ROW_X-101 obtained the best robustness in general among different ROW models. We were interested in whether ROCK could be further boosted by using such a large backbone with strong AT method. So we replaced ROCK's backbone with a slightly modified ResNeXt-101 (it used two dilated convolutions like ROW_M-50), denoted as ROCK_X-101. When combined with TRADES-AWP-EMA, ROCK_X-101 could further improve the robustness on both datasets (see the last row in Table 5). These results indicate that the combination of ROCK and AT can lead to better adversarial robustness.

4.5 Against Common Corruptions

We also investigated the robustness of ROCK under common image corruptions. Following the method proposed TABLE 7

Classification accuracies (%) of ROCK and its incomplete counterparts under PGD-40 attack. "P", "K", and "W" denote "Part", "Knowledge", and "Weight", respectively.

Target	Pase	cal-Part	-C	PartImageNet-C				
	Benign	$ \epsilon = 1$	$\epsilon = 2$	Benign	$\epsilon = 0.5$	$\epsilon = 1$		
w/o P	82.2	14.4	2.8	66.0	24.9	6.0		
w/ P, w/o K	84.8	19.4	1.7	69.8	27.9	8.8		
w/ K, w/o W	81.1	27.5	8.1	66.5	30.9	10.7		
ROCK	80.7	28.2	8.6	66.7	31.3	10.7		

TABLE 8 Classification accuracies (%) of DeiT-Ti and ROCK with DeiT-Ti as backbone (ROCK_T) under PGD-40 attack. DeiT-Ti was pretrained on ImageNet-1K and then fine-tuned on the two datasets for 20 epochs.

Target	Pase	cal-Part	-C	Part	lmageNe	et-C
	Benign	$\epsilon = 1$	$\epsilon = 2 $	Benign	$ \epsilon=0.5$	$\epsilon = 1$
DeiT-Ti ROCK _T	91.9 80.4	15.8	0.1	66.2	24.1	4.6
ROCKT	89.4	27.0	6.6	66.8	30.2	8.1

in [81], we generated different types of corrupted images on PartImageNet-C. The results of different models on these corrupted images are shown in Table 6. Here the classification accuracies were tested under each corruption averaged on five levels of severity. We adopt accuracy as the metric to be consistent with other results, while this metric can be easily converted into the corruption error metric [15]. We report the results with both standard training setting and AT setting in Table 6. In general ROCK had better robustness in most types of image corruptions in various training settings.

4.6 Ablation Study

4.6.1 Effectiveness of Each Module

We conducted experiments to investigate the usefulness of each module in ROCK. ROCK has two stages: part segmentation and knowledge matching. To show the effectiveness of part segmentation, we first evaluated a pure segmentation model, that only segmented out object label per pixel instead of part label (denoted by w/o P). The knowledge matching module is based on part segmentation results. To show the effectiveness of knowledge, we also evaluated part segmentation model that only uses the sum of confidence (output from softmax function) of all pixels (w/ P, w/o K) as the final score, without considering human prior knowledge. Finally, we evaluated the model that uses human prior knowledge but does not consider the importance of different knowledge (w/ K, w/o W). Experimental results in Table 7 showed that part labels themselves were effective in enhancing robustness, that the human prior knowledge based on part segmentation further enhanced robustness, and that taking the importance of different knowledge into account was slightly useful. We observed that human prior knowledge sightly decreased accuracies on benign images. The reason might be that human prior knowledge was not considered in the training stage of the part segmentation network.

Classification accuracies (%) of ROCK_{Few} and comparison models under PGD-40 attack on the randomly selected 50 categories on PartImageNet-C. ROCK_{Full} denotes the model trained by all part labels.

Target	Benign	$\epsilon = 0.5$	$\epsilon = 1$	$\epsilon=2$
ROW-50 ROW _M -50 ROW _X -101	72.8 71.8 72.1	$25.1 \\ 25.8 \\ 22.8$	$5.4 \\ 6.3 \\ 5.2$	$0.6 \\ 0.6 \\ 0.0$
$\begin{array}{c} ROCK_{\mathrm{Few}} \\ ROCK_{\mathrm{Full}} \end{array}$	$71.1 \\ 74.5$	$36.2 \\ 43.2$	$\begin{array}{c} 14.5 \\ 19.4 \end{array}$	$2.1 \\ 3.9$

4.6.2 Transformer Backbone

Recently Vision Transformers [82], [83] have achieved impressive accuracy on object recognition tasks as well as several down-stream tasks. Transformers can also be used as the backbone of ROCK. We designed such a method in which coarse segmentation results were obtained naturally by merging all tokens of the transformer output. One 3×3 convolutional layer was added to adjust the segmentation channels. Table 8 shows that ROCK using a Transformer DeiT-Ti [83] as the backbone was also more robust than the original DeiT-Ti.

4.7 Reducing the Dependence on Part Labels

ROCK is fully-supervised so part labels are needed, which potentially influences its practical usefulness as getting part labels for an object is more expensive than getting a category label. We tried to alleviate this problem in two ways.

4.7.1 A Few-Shot Learning Setting

We first investigated the few-shot part label setting. We assume that only a few images of some categories have part labels, while most images of these categories do not have part labels and only have category label. We randomly selected 50 categories on PartImageNet-C (125 categories in all) and randomly selected 10 images per category, then on these categories, we used the part labels of the selected 10 images only and set the part labels of other images invisible. We used all part labels of the remaining 75 categories to ensure that the part segmentation network have enough part label supervision. This condition could be relaxed if a large dataset with part labels is available for pre-training ROCK, but investigating that will deviate from the main concern of the paper, and we leave it as future work. We trained a part segmentation network on all 125 categories with these part labels only. We denote this model as $ROCK_{Few}$, indicating that it used only 10 part labels per category on the 50 categories.

To make use of the category labels of those images that lacked part labels, $ROCK_{Few}$ used a simple training strategy to align the supervision of part labels and category labels. The alignment is based on such knowledge: for an image of a bird, although lacking part labels, we could be sure that its part labels should be composed of *bird torso*, *bird head*, ..., and *background*, instead of part labels of other categories, e.g., *dog torso*, *dog head*, and so on. So on those images without part labels, we supervised ROCK_{Few} by random part labels of corresponding categories during the initial 100




Fig. 5. Examples of pseudo part labels kept (left) and filtered out (right).

TABLE 10 Classification accuracies (%) of $\text{ROCK}_{\mathrm{Pseudo}}$ and some comparison models under PGD-40 attack when the models were trained on 45 selected categories on PartImageNet-C.

Target	Benign	$\epsilon = 0.5$	$\epsilon = 1$	$\epsilon=2$
ROW-50 ROW _M -50 ROW _X -101	65.0 67.3 68.1	$27.3 \\ 30.0 \\ 29.6$	$6.5 \\ 7.3 \\ 8.0$	$0.1 \\ 0.0 \\ 0.0$
${ m ROCK}_{ m Pseudo} \ { m ROCK}_{ m Real}$	$\begin{array}{c} 61.0\\ 69.1 \end{array}$	$\begin{array}{c} 35.0\\ 37.6\end{array}$	$\begin{array}{c} 19.6 \\ 22.6 \end{array}$	$\begin{array}{c} 4.3 \\ 5.0 \end{array}$

training epochs, and by the part labels of corresponding categories predicted by $ROCK_{Few}$ itself online during the last 100 training epochs.

In Table 9, we report the results when only considering the classification of the selected 50 categories (the models were trained on 125 categories, but we masked out the remaining 75 categories). When performing attack on all 125 categories, ROCK_{Few} obtained 64.1% benign accuracy, and 29.6%, 8.2% accuracies under PGD-40 attack when $\epsilon = 0.5$ and 1, respectively. These results are only slightly lower than those with all labels for training (the three numbers are 66.7%, 31.3%, and 10.7% in that case; see Table 3). Therefore, ROCK has the ability to adaptively use these few-shot part labels to improve robustness.

4.7.2 An Unsupervised Learning Setting

We also tried to use some unsupervised part segmentation methods to generate pseudo part labels, and then use these pseudo part labels to substitute real part labels for training ROCK. We investigated several unsupervised part segmentation techniques [84], [85], [86], [87]. Most methods need to train an independent model for the generation of pseudo part labels of a single category. We made a preliminary attempt on several categories on PartImageNet-C and chose one method [85] to conduct the complete experiments considering the balance between their training efficiency and result quality. This method generates part segmentation results by disentangling shape and appearance of an image in a self-supervised optimization way. Then the shape, represented by segmentation map, can be used as pseudo part labels.

With this method [85], we trained 125 different unsupervised part segmentation models on the 125 categories on PartImageNet-C. However, the method failed to generate reasonable pseudo part labels on several categories on PartImageNet-C. For example, the models performed poorly on several categories of *snakes* and the generated part labels were not even on the objects (Fig. 5). A potential reason is that PartImageNet-C is more difficult than the datasets used in the original paper [85]. We manually filtered out these categories

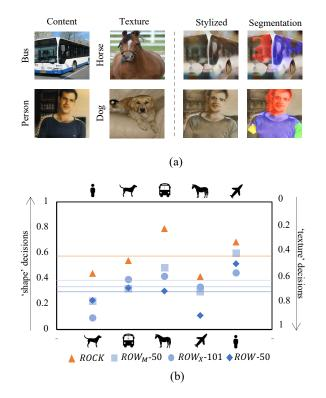


Fig. 6. Texture and shape cue conflict experiment. (a) Two cue conflict images (the third column) and their segmentation results by ROCK (the fourth column). The first two columns show the images that were used to create the cue conflict images, e.g., we stylize *bus* with *horse*'s texture in the first row. (b) Classification results of the ROCK (orange) and ROW (blue) models on Pascal-Part-C. The top icons are the original categories (content images), while the bottom icons are the transferred categories (texture images). Compared with ROW models, ROCK biased more towards shape categories.

and kept 45 categories with relatively reasonable pseudo part labels. Fig. 5 shows some examples of pseudo part labels. As the pseudo part labels had no clear semantics compared with real part labels, such as *head* and *leg*, we cannot define linkage rules from human prior knowledge directly as illustrated in Fig. 3. Instead, we counted the linkage relationships between all pseudo part labels in the training dataset, and assumed that the linkage rule of a category should exist if 90% images have such linkage relationships.

We trained a part segmentation model by the pseudo part labels on the 45 categories, denoted as $ROCK_{Pseudo}$. For comparison, we also trained ROCK by the real part labels, denoted as $ROCK_{Real}$, and ROW models on the 45 categories. The results are shown in Table 10. With the pseudo part labels, the robustness gains of $ROCK_{Pseudo}$ are close to $ROCK_{Real}$. $ROCK_{Pseudo}$ caused a slight decrease in benign accuracy. This might be due to many misleading pseudo parts labels.

Although the current unsupervised part segmentation methods cannot perform well on all categories, we believe that with the further advancement of unsupervised part segmentation, the gap between pseudo part labels and real part labels can be further reduced. Then the dependence of ROCK on real part labels can be largely alleviated.

4.8 Texture versus Shape Bias

ROCK is inspired by the human recognition process. We were interested in whether its robustness aligns with human

preference of shape bias over texture bias during object recognition [27], [88]. To investigate whether ROCK depends more on shape-based features, following [27], we performed a cue conflict experiment that was based on images with contradicting texture and shape evidence. For example, we changed the texture of all *person* images to the texture of *dog* with the style transfer technique [89], and then evaluated models on these images having shape of a person and texture of a dog. Fig. 6(a) (row two, column three) shows one such example. Humans prefer to recognize it as a person [27]. However, when we evaluated ROW models on such images with binary classification (only considering dog and person), 77.2% images were recognized as dog and only 22.8% were recognized as person by ROW-50. In contrast, ROCK recognized 54.1% as dog and 45.9% as person (column one in Fig. 6(b)). We conducted five pairs of such experiments. Fig. 6(b) shows that ROCK was much more biased towards the shape category than the three ROW models. The last column of Fig. 6(a) shows some segmentation results using ROCK. More can be found in Fig. A1. ROCK's segmentation can still output reasonable results on stylized images with significantly modified textures. The results demonstrate the robustness of ROCK with respect to texture change.

5 CONCLUSION AND DISCUSSION

In this work, we propose ROCK, a novel attack-agnostic recognition model based on part segmentation, inspired by a well-known cognitive psychology theory recognition-bycomponents. By explicitly imitating human vision process, extensive experiments showed that ROCK is significantly more robust than conventional DNNs for object recognition across various attack settings. A cue conflict experiment demonstrated that ROCK's decision-making process is more human-like. The success of ROCK highlights the great potential of part-based models and the advantages of incorporating human prior knowledge on robustness.

Limitations

First, ROCK requires part labels of objects, which are more expensive to obtain than the category labels. We consider the problem from the following aspects. (i) If the idea of ROCK based on recognition-by-components theory is proved to be much more robust than previous methods (which needs many researchers' effort), then it will urge the community to re-evaluate the cost for making ROCK and its extensions more practical, i.e., providing part labels of objects. This is possible especially in risk-averse applications such as autonomous driving because robustness is quite important in those applications. (ii) Providing part labels is not that impractical. First, as we can see, many segmentation datasets are publicly available. Second, our experiments showed that for object recognition, part labels do not need to be fine-grained. 28×28 coarse part labels on images with the resolution of 224×224 were enough to achieve good results, making the annotation cost affordable. (iii) As shown in Section 4.7, we can figure out some methods to reduce the demand for part labels.

Second, currently ROCK is unable to handle objects without parts (e.g., a *basketball*). Nevertheless, the notion

of *part* can be extended to meaningful patterns on objects (e.g., curves on a basketball).

Finally, topological homogeneity used in this work is simple human prior knowledge about objects. More advanced knowledge, such as visual knowledge graph [90] for each category, can be incorporated to improve the performance in future.

ACKNOWLEDGMENTS

This work was supported by the National Natural Science Foundation of China (Nos. U19B2034, 62061136001, 61836014).

REFERENCES

- I. J. Goodfellow, J. Shlens, and C. Szegedy, "Explaining and harnessing adversarial examples," in *ICLR*, 2015.
- [2] C. Szegedy, W. Zaremba, I. Sutskever, J. Bruna, D. Erhan, I. Goodfellow, and R. Fergus, "Intriguing properties of neural networks," arXiv preprint arXiv:1312.6199, 2013.
- [3] K. Eykholt, I. Evtimov, E. Fernandes, B. Li, A. Rahmati, C. Xiao, A. Prakash, T. Kohno, and D. Song, "Robust physical-world attacks on deep learning visual classification," in *IEEE Conf. Comput. Vis. Pattern Recog. (CVPR)*, 2018, pp. 1625–1634.
- [4] X. Zhu, X. Li, J. Li, Z. Wang, and X. Hu, "Fooling thermal infrared pedestrian detectors in real world using small bulbs," in AAAI, 2021, pp. 3616–3624.
- [5] F. Liao, M. Liang, Y. Dong, T. Pang, X. Hu, and J. Zhu, "Defense against adversarial attacks using high-level representation guided denoiser," in *IEEE Conf. Comput. Vis. Pattern Recog. (CVPR)*, 2018, pp. 1778–1787.
- [6] D. Zhou, T. Liu, B. Han, N. Wang, C. Peng, and X. Gao, "Towards defending against adversarial examples via attack-invariant features," in *Int. Conf. Mach. Learn. (ICML)*, vol. 139, 2021, pp. 12835–12845.
- [7] T. Pang, C. Du, and J. Zhu, "Max-mahalanobis linear discriminant analysis networks," in *Int. Conf. Mach. Learn. (ICML)*, vol. 80, 2018, pp. 4013–4022.
- [8] T. Pang, K. Xu, Y. Dong, C. Du, N. Chen, and J. Zhu, "Rethinking softmax cross-entropy loss for adversarial robustness," in *ICLR*, 2020.
- [9] A. S. Ross and F. Doshi-Velez, "Improving the adversarial robustness and interpretability of deep neural networks by regularizing their input gradients," in AAAI, 2018, pp. 1660–1669.
- [10] E. C. Yeats, Y. Chen, and H. Li, "Improving gradient regularization using complex-valued neural networks," in *Int. Conf. Mach. Learn.* (*ICML*), vol. 139, 2021, pp. 11953–11963.
- [11] A. Athalye, N. Carlini, and D. A. Wagner, "Obfuscated gradients give a false sense of security: Circumventing defenses to adversarial examples," in *Int. Conf. Mach. Learn. (ICML)*, vol. 80, 2018, pp. 274– 283.
- [12] F. Tramèr, N. Carlini, W. Brendel, and A. Madry, "On adaptive attacks to adversarial example defenses," in Adv. Neural Inform. Process. Syst. (NeurIPS), 2020.
- [13] Y. Dong, Z. Deng, T. Pang, J. Zhu, and H. Su, "Adversarial distributional training for robust deep learning," in Adv. Neural Inform. Process. Syst. (NeurIPS), 2020.
- [14] S. Gowal, S.-A. Rebuffi, O. Wiles, F. Stimberg, D. A. Calian, and T. A. Mann, "Improving robustness using generated data," Adv. Neural Inform. Process. Syst. (NeurIPS), vol. 34, 2021.
- [15] T. Pang, X. Yang, Y. Dong, T. Xu, J. Zhu, and H. Su, "Boosting adversarial training with hypersphere embedding," in *Adv. Neural Inform. Process. Syst. (NeurIPS)*, 2020.
- [16] H. Zhang, Y. Yu, J. Jiao, E. P. Xing, L. E. Ghaoui, and M. I. Jordan, "Theoretically principled trade-off between robustness and accuracy," in *Int. Conf. Mach. Learn. (ICML)*, vol. 97, 2019, pp. 7472– 7482.
- [17] D. Wu, S. Xia, and Y. Wang, "Adversarial weight perturbation helps robust generalization," in Adv. Neural Inform. Process. Syst. (NeurIPS), 2020.
- [18] H. Zhang, H. Chen, Z. Song, D. S. Boning, I. S. Dhillon, and C. Hsieh, "The limitations of adversarial training and the blindspot attack," in *ICLR*, 2019.

- [19] Z. Zhou and C. Firestone, "Humans can decipher adversarial images," *Nature Communications*, vol. 10, no. 1, pp. 1–9, 2019.
- [20] X. Li, J. Li, T. Dai, J. Shi, J. Zhu, and X. Hu, "Rethinking natural adversarial examples for classification models," arXiv preprint arXiv:2102.11731, 2021.
- [21] I. Biederman, "Recognition-by-components: a theory of human image understanding." *Psychological Review*, vol. 94, no. 2, p. 115, 1987.
- [22] J. E. Hoffman and B. Subramaniam, "The role of visual attention in saccadic eye movements," *Perception & Psychophysics*, vol. 57, no. 6, pp. 787–795, 1995.
- [23] E. Rosch and C. B. Mervis, "Family resemblances: Studies in the internal structure of categories," *Cognitive Psychology*, vol. 7, no. 4, pp. 573–605, 1975.
- [24] B. Tversky and K. Hemenway, "Objects, parts, and categories." *Journal of Experimental Psychology: General*, vol. 113, no. 2, p. 169, 1984.
- [25] R. A. Haaf, A. L. Fulkerson, B. J. Jablonski, J. M. Hupp, S. S. Shull, and L. Pescara-Kovach, "Object recognition and attention to object components by preschool children and 4-month-old infants," *Journal of Experimental Child Psychology*, vol. 86, no. 2, pp. 108–123, 2003.
- [26] A. Ilyas, S. Santurkar, D. Tsipras, L. Engstrom, B. Tran, and A. Madry, "Adversarial examples are not bugs, they are features," in Adv. Neural Inform. Process. Syst. (NeurIPS), 2019, pp. 125–136.
- [27] R. Geirhos, P. Rubisch, C. Michaelis, M. Bethge et al., "Imagenettrained cnns are biased towards texture; increasing shape bias improves accuracy and robustness," in *ICLR*, 2019.
- [28] M. C. Burl, M. Weber, and P. Perona, "A probabilistic approach to object recognition using local photometry and global geometry," in *Eur. Conf. Comput. Vis. (ECCV)*, vol. 1407, 1998, pp. 628–641.
- [29] D. J. Crandall, P. F. Felzenszwalb, and D. P. Huttenlocher, "Spatial priors for part-based recognition using statistical models," in *IEEE Conf. Comput. Vis. Pattern Recog.* (CVPR), 2005, pp. 10–17.
- [30] P. F. Felzenszwalb, R. B. Girshick, D. A. McAllester, and D. Ramanan, "Object detection with discriminatively trained part-based models," *IEEE Trans. Pattern Anal. Mach. Intell. (TPAMI)*, vol. 32, no. 9, pp. 1627–1645, 2010.
- [31] R. Fergus, P. Perona, and A. Zisserman, "Object class recognition by unsupervised scale-invariant learning," in *IEEE Conf. Comput. Vis. Pattern Recog. (CVPR)*, 2003, pp. 264–271.
- [32] A. Madry, A. Makelov, L. Schmidt, D. Tsipras, and A. Vladu, "Towards deep learning models resistant to adversarial attacks," in *ICLR*, 2018.
- [33] C. Sitawarin, K. Pongmala, Y. Chen, N. Carlini, and D. A. Wagner, "Part-based models improve adversarial robustness," arXiv preprint arXiv:2209.09117, vol. abs/2209.09117, 2022.
- [34] S. Moosavi-Dezfooli, A. Fawzi, and P. Frossard, "Deepfool: A simple and accurate method to fool deep neural networks," in *IEEE Conf. Comput. Vis. Pattern Recog. (CVPR)*, Jun. 2016, pp. 2574– 2582.
- [35] Y. Dong, F. Liao, T. Pang, H. Su, J. Zhu, X. Hu, and J. Li, "Boosting adversarial attacks with momentum," in *IEEE Conf. Comput. Vis. Pattern Recog. (CVPR)*, 2018, pp. 9185–9193.
- [36] A. Madry, A. Makelov, L. Schmidt, D. Tsipras, and A. Vladu, "Towards deep learning models resistant to adversarial attacks," arXiv preprint arXiv:1706.06083, 2017.
- [37] Y. Dong, Q. Fu, X. Yang, T. Pang, H. Su, Z. Xiao, and J. Zhu, "Benchmarking adversarial robustness on image classification," in *IEEE Conf. Comput. Vis. Pattern Recog. (CVPR)*, 2020, pp. 318–328.
- [38] C. Guo, M. Rana, M. Cissé, and L. van der Maaten, "Countering adversarial images using input transformations," in *ICLR*, 2018.
- [39] C. Xie, J. Wang, Z. Zhang, Z. Ren, and A. L. Yuille, "Mitigating adversarial effects through randomization," in *ICLR*, 2018.
- [40] J. Uesato, B. O'Donoghue, P. Kohli, and A. van den Oord, "Adversarial risk and the dangers of evaluating against weak attacks," in *Int. Conf. Mach. Learn. (ICML)*, vol. 80, 2018, pp. 5032–5041.
- [41] A. Ilyas, L. Engstrom, A. Athalye, and J. Lin, "Black-box adversarial attacks with limited queries and information," in *Int. Conf. Mach. Learn. (ICML)*, vol. 80, 2018, pp. 2142–2151.
- [42] C. Xie, J. Wang, Z. Zhang, Y. Zhou, L. Xie, and A. L. Yuille, "Adversarial examples for semantic segmentation and object detection," in *Int. Conf. Comput. Vis. (ICCV)*, 2017, pp. 1378–1387.
- [43] V. Fischer, M. C. Kumar, J. H. Metzen, and T. Brox, "Adversarial examples for semantic image segmentation," in *ICLR (Workshop)*, 2017.

- [44] A. Arnab, O. Miksik, and P. H. S. Torr, "On the robustness of semantic segmentation models to adversarial attacks," in *IEEE Conf. Comput. Vis. Pattern Recog. (CVPR)*, 2018, pp. 888–897.
- [45] C. Xiao, R. Deng, B. Li, F. Yu, M. Liu, and D. Song, "Characterizing adversarial examples based on spatial consistency information for semantic segmentation," in *Eur. Conf. Comput. Vis. (ECCV)*, vol. 11214, 2018, pp. 220–237.
- [46] C. Papageorgiou, M. Oren, and T. A. Poggio, "A general framework for object detection," in *Int. Conf. Comput. Vis. (ICCV)*, 1998, pp. 555–562.
- [47] D. G. Lowe, "Object recognition from local scale-invariant features," in Int. Conf. Comput. Vis. (ICCV), 1999, pp. 1150–1157.
- [48] J. He, A. Kortylewski, and A. Yuille, "Compas: Representation learning with compositional part sharing for few-shot classification," arXiv preprint arXiv:2101.11878, 2021.
- [49] W. Xu, H. Wang, Z. Tu et al., "Attentional constellation nets for few-shot learning," in ICLR, 2020.
- [50] D. Zhang, W. Zeng, J. Yao, and J. Han, "Weakly supervised object detection using proposal- and semantic-level relationships," *IEEE Trans. Pattern Anal. Mach. Intell. (TPAMI)*, vol. 44, no. 6, pp. 3349– 3363, 2022.
- [51] K. Gong, X. Liang, D. Zhang, X. Shen, and L. Lin, "Look into person: Self-supervised structure-sensitive learning and a new benchmark for human parsing," *IEEE Conf. Comput. Vis. Pattern Recog. (CVPR)*, pp. 6757–6765, 2017.
- [52] C. Lee, Z. Liu, L. Wu, and P. Luo, "Maskgan: Towards diverse and interactive facial image manipulation," in *IEEE Conf. Comput. Vis. Pattern Recog. (CVPR)*, 2020, pp. 5548–5557.
- [53] U. Michieli, E. Borsato, L. Rossi, and P. Zanuttigh, "Gmnet: Graph matching network for large scale part semantic segmentation in the wild," in *Eur. Conf. Comput. Vis. (ECCV)*, vol. 12353, 2020, pp. 397–414.
- [54] Y. Zhao, J. Li, Y. Zhang, and Y. Tian, "Multi-class part parsing with joint boundary-semantic awareness," in *Int. Conf. Comput. Vis.* (*ICCV*), 2019, pp. 9176–9185.
- [55] Q. Liu, A. Kortylewski, Z. Zhang, Z. Li, M. Guo, Q. Liu, X. Yuan, J. Mu, W. Qiu, and A. Yuille, "Cgpart: A part segmentation dataset based on 3d computer graphics models," *IEEE Conf. Comput. Vis. Pattern Recog. (CVPR)*, 2022.
- [56] K. Mo, S. Zhu, A. X. Chang, L. Yi, S. Tripathi, L. J. Guibas, and H. Su, "Partnet: A large-scale benchmark for fine-grained and hierarchical part-level 3d object understanding," in *IEEE Conf. Comput. Vis. Pattern Recog. (CVPR)*, 2019, pp. 909–918.
- [57] P. K. Mensah, A. F. Adekoya, M. A. Ayidzoe, and E. Y. Baagyire, "Capsule networks - A survey," J. King Saud Univ. Comput. Inf. Sci., vol. 34, no. 1, pp. 1295–1310, 2022.
- [58] Y. Liu, D. Zhang, Q. Zhang, and J. Han, "Part-object relational visual saliency," *IEEE Trans. Pattern Anal. Mach. Intell. (TPAMI)*, vol. 44, no. 7, pp. 3688–3704, 2022.
- [59] D. Zhang, B. Wang, G. Wang, Q. Zhang, J. Zhang, J. Han, and Z. You, "Onfocus detection: Identifying individual-camera eye contact from unconstrained images," *Science China Information Sciences*, vol. 65, no. 6, pp. 1–12, 2022.
- [60] O. Russakovsky, J. Deng, H. Su, J. Krause, S. Satheesh, S. Ma et al., "Imagenet large scale visual recognition challenge," Int. J. Comput. Vis. (IJCV), vol. 115, no. 3, pp. 211–252, 2015.
- [61] J. Gu, V. Tresp, and H. Hu, "Capsule network is not more robust than convolutional network," in *IEEE Conf. Comput. Vis. Pattern Recog. (CVPR)*, 2021, pp. 14309–14317.
- [62] F. Michels, T. Uelwer, E. Upschulte, and S. Harmeling, "On the vulnerability of capsule networks to adversarial attacks," arXiv preprint arXiv:1906.03612, 2019.
- [63] K. Yi, J. Wu, C. Gan, A. Torralba, P. Kohli, and J. Tenenbaum, "Neural-symbolic VQA: disentangling reasoning from vision and language understanding," in *Adv. Neural Inform. Process. Syst.* (*NeurIPS*), 2018, pp. 1039–1050.
- [64] L. von Rueden, S. Mayer, K. Beckh, B. Georgiev et al., "Informed machine learning-a taxonomy and survey of integrating prior knowledge into learning systems," in *IEEE Transactions on Knowl*edge and Data Engineering, 2021.
- [65] N. M. Gürel, X. Qi, L. Rimanic, C. Zhang, and B. Li, "Knowledge enhanced machine learning pipeline against diverse adversarial attacks," in *Int. Conf. Mach. Learn. (ICML)*, vol. 139, 2021, pp. 3976– 3987.
- [66] J. Long, E. Shelhamer, and T. Darrell, "Fully convolutional networks for semantic segmentation," in *IEEE Conf. Comput. Vis. Pattern Recog.* (CVPR), 2015, pp. 3431–3440.

- [67] X. Chen, R. Mottaghi, X. Liu, S. Fidler, R. Urtasun, and A. L. Yuille, "Detect what you can: Detecting and representing objects using holistic models and body parts," in *IEEE Conf. Comput. Vis. Pattern Recog. (CVPR)*, 2014, pp. 1979–1986.
- [68] J. He, S. Yang, S. Yang, A. Kortylewski, X. Yuan, J.-N. Chen, S. Liu, C. Yang, and A. Yuille, "Partimagenet: A large, high-quality dataset of parts," arXiv preprint arXiv:2112.00933, 2021.
- [69] M. Everingham, L. V. Gool, C. K. I. Williams, J. M. Winn, and A. Zisserman, "The pascal visual object classes (VOC) challenge," *Int. J. Comput. Vis. (IJCV)*, vol. 88, no. 2, pp. 303–338, 2010.
- [70] K. He, X. Zhang, S. Ren, and J. Sun, "Deep residual learning for image recognition," in *IEEE Conf. Comput. Vis. Pattern Recog.* (CVPR), 2016, pp. 770–778.
- [71] S. Xie, R. B. Girshick, P. Dollár, Z. Tu, and K. He, "Aggregated residual transformations for deep neural networks," in *IEEE Conf. Comput. Vis. Pattern Recog. (CVPR)*, 2017, pp. 5987–5995.
- [72] A. G. Howard, M. Zhu, B. Chen, D. Kalenichenko, W. Wang, T. Weyand, M. Andreetto, and H. Adam, "Mobilenets: Efficient convolutional neural networks for mobile vision applications," arXiv preprint arXiv:1704.04861, 2017.
- [73] L. Chen, G. Papandreou, I. Kokkinos, K. Murphy, and A. L. Yuille, "Deeplab: Semantic image segmentation with deep convolutional nets, atrous convolution, and fully connected crfs," *IEEE Trans. Pattern Anal. Mach. Intell. (TPAMI)*, vol. 40, no. 4, pp. 834–848, 2018.
- [74] T. Lin, P. Goyal, R. B. Girshick, K. He, and P. Dollár, "Focal loss for dense object detection," *IEEE Trans. Pattern Anal. Mach. Intell.* (*TPAMI*), vol. 42, no. 2, pp. 318–327, 2020.
- [75] C. Xie, Y. Wu, L. van der Maaten, A. L. Yuille, and K. He, "Feature denoising for improving adversarial robustness," in *IEEE Conf. Comput. Vis. Pattern Recog. (CVPR)*, 2019, pp. 501–509.
- [76] N. Papernot, P. McDaniel, and I. Goodfellow, "Transferability in machine learning: from phenomena to black-box attacks using adversarial samples," *arXiv preprint arXiv*:1605.07277, 2016.
 [77] F. Croce and M. Hein, "Reliable evaluation of adversarial robustness
- [77] F. Croce and M. Hein, "Reliable evaluation of adversarial robustness with an ensemble of diverse parameter-free attacks," in *Int. Conf. Mach. Learn.* (*ICML*), vol. 119, 2020, pp. 2206–2216.
- [78] M. Andriushchenko, F. Croce, N. Flammarion, and M. Hein, "Square attack: A query-efficient black-box adversarial attack via random search," in *Eur. Conf. Comput. Vis. (ECCV)*, vol. 12368, 2020, pp. 484–501.
- [79] J. Chen and Q. Gu, "Rays: A ray searching method for hard-label adversarial attack." ACM, 2020, pp. 1739–1747.
- [80] S. Rebuffi, S. Gowal, D. A. Calian, F. Stimberg, O. Wiles, and T. A. Mann, "Data augmentation can improve robustness," in *Adv. Neural Inform. Process. Syst. (NeurIPS)*, 2021, pp. 29 935–29 948.
- [81] D. Hendrycks and T. G. Dietterich, "Benchmarking neural network robustness to common corruptions and perturbations," in *ICLR*, 2019.
- [82] A. Dosovitskiy, L. Beyer, A. Kolesnikov, D. Weissenborn *et al.*, "An image is worth 16x16 words: Transformers for image recognition at scale," in *ICLR*, 2021.
- [83] H. Touvron, M. Cord, M. Douze *et al.*, "Training data-efficient image transformers & distillation through attention," in *Int. Conf. Mach. Learn.* (*ICML*), vol. 139, 2021, pp. 10347–10357.
- [84] W. Hung, V. Jampani, S. Liu, P. Molchanov, M. Yang, and J. Kautz, "SCOPS: self-supervised co-part segmentation," in *IEEE Conf. Comput. Vis. Pattern Recog. (CVPR)*, 2019, pp. 869–878.
- [85] S. Liu, L. Zhang, X. Yang, H. Su, and J. Zhu, "Unsupervised part segmentation through disentangling appearance and shape," in *IEEE Conf. Comput. Vis. Pattern Recog. (CVPR)*, 2021, pp. 8355–8364.
- [86] X. He, B. Wandt, and H. Rhodin, "Ganseg: Learning to segment by unsupervised hierarchical image generation," in IEEE Conf. Comput. Vis. Pattern Recog. (CVPR), 2022, pp. 1215–1225.
- [87] J. Xu, S. D. Mello, S. Liu, W. Byeon, T. M. Breuel, J. Kautz, and X. Wang, "Groupvit: Semantic segmentation emerges from text supervision," in *IEEE Conf. Comput. Vis. Pattern Recog. (CVPR)*, 2022, pp. 18113–18123.
- [88] M. Sun, Z. Li, C. Xiao, H. Qiu, B. Kailkhura, M. Liu, and B. Li, "Can shape structure features improve model robustness under diverse adversarial settings?" in *Int. Conf. Comput. Vis. (ICCV)*, 2021, pp. 7526–7535.
- [89] X. Huang and S. J. Belongie, "Arbitrary style transfer in real-time with adaptive instance normalization," in *Int. Conf. Comput. Vis.* (*ICCV*), 2017, pp. 1510–1519.
- [90] S. Monka, L. Halilaj, S. Schmid, and A. Rettinger, "Learning visual models using a knowledge graph as a trainer," in *ISWC*, 2021, pp. 357–373.



Xiao Li received the B.E. degree from Tsinghua University, China, in 2020, where he is currently pursuing the Ph.D. degree with the Department of Computer Science and Technology. His research interests include robustness and privacy of machine learning systems and object detection, especially making deep neural networks transparent and robust against adversarial attacks.



Ziqi Wang received the B.E. degree from the Department of Computer Science and Technology, Tsinghua University, in 2021. He is currently a Ph.D. student at the University of Illinois Urbana-Champaign, focusing on natural language processing and machine learning. His primary interest is information extraction and knowledge grounding.



Bo Zhang graduated from the Department of Automatic Control, Tsinghua University, Beijing, China, in 1958. Currently, he is a Professor in the Department of Computer Science and Technology, Tsinghua University and a Fellow of Chinese Academy of Sciences, Beijing, China. His main interests are artificial intelligence, pattern recognition, neural networks, and intelligent control. He has published over 150 papers and four monographs in these fields.



Fuchun Sun (Fellow, IEEE) received the B.S. and M.S. degrees from the Naval Aeronautical Engineering Academy, Yantai, China, in 1986 and 1989, respectively, and the Ph.D. degree from Tsinghua University, Beijing, China, in 1998. From 1998 to 2000, he was a Post-Doctoral Fellow with the Department of Automation, Tsinghua University, where he is currently a Professor with the Department of Computer Science and Technology. His current research interests include intelligent control, neural networks, fuzzy sys-

tems, variable structure control, nonlinear systems, and robotics.



Xiaolin Hu (S'01, M'08, SM'13) received the B.E. and M.E. degrees in Automotive Engineering from Wuhan University of Technology, Wuhan, China, and the Ph.D. degree in Automation and Computer-Aided Engineering from The Chinese University of Hong Kong, Hong Kong, China, in 2001, 2004, 2007, respectively. He is now an Associate Professor at the Department of Computer Science and Technology, Tsinghua University, Beijing, China. His current research interests include deep learning and computational

neuroscience. Now he is an Associate Editor of IEEE Transactions on Pattern Analysis and Machine Intelligence, IEEE Transactions on Image Processing and Cognitive Neurodynamics.

TABLE A1

Computational cost of ROCK and three ROW models. Computational cost increases slowly with the number of object categories.

Target		Flops			Parameters					
	Face-Body	Pascal-Part-C	PartImageNet-C	Face-Body	Pascal-Part-C	PartImageNet-C				
ROW-50	4.11 <i>G</i>	4.11G	4.11G	23.51M	23.53M	23.76M				
ROW_{M} -50	8.67G	8.67G	8.67G	10.17M	10.18M	10.36M				
ROW _x -101	8.01G	8.01G	8.01G	42.13M	42.14M	42.38M				
ROCK	8.69G	8.71G	9.27G	10.19M	10.22M	10.94M				

TABLE A2

The accuracies (%) of ROCK combined with AT under five adaptive attacks. All attacks iterated 40 steps by using PGD with step size $\epsilon/8$. The adversarial examples used by AT were generated by one of the adaptive attacks, *random*, with the same setting as in evaluation. We highlight the **lowest** accuracies of ROCK under the five adaptive attacks in each setting.

Dataset		Pascal-Part-C										
AT Method	P P	PGD-AT			TRADES TRA		DES-AWP		TRADES-AWP-EMA			
Attack	Benign	$\epsilon = 4$	$\epsilon=8$	Benign	$\epsilon = 4$	$\epsilon = 8$	Benign	$\epsilon = 4$	$\epsilon = 8$	Benign	$ \epsilon=4$	$\epsilon = 8$
Random Targeted		$54.2 \\ 57.2$	$40.1 \\ 42.4$		$56.0 \\ 58.8$	$41.9 \\ 43.7$		$58.6 \\ 61.3$	$43.0 \\ 48.5$		$57.0 \\ 60.4$	42.7 46.8
Untargeted	71.5	56.2	41.9	70.4	58.2	43.2	73.0	61.1	48.2	73.4	60.2	47.6
Background Importance		56.6 50.0	42.5 29.0		57.0 50.9	43.5 30.8		59.8 53.8	46.0 32.6		58.3 53.4	45.5 32.6
Dataset	PartImageNet-C											
AT Method	P	PGD-AT		TRADES TRA		TRADES-AWP		TRADES-AWP-EMA				
Attack	Benign	$\epsilon = 4$	$\epsilon = 8$	Benign	$\epsilon = 4$	$\epsilon = 8$	Benign	$ \epsilon = 4$	$\epsilon = 8$	Benign	$ \epsilon=4$	$\epsilon = 8$
Random Targeted Untargeted	51.6	$37.1 \\ 40.1 \\ 40.7$	20.0 23.2 23.7	52.8	37.4 40.9 39.3	22.4 27.0 24.8	54.9	$ \begin{array}{c} 40.1 \\ 42.6 \\ 41.9 \end{array} $	$24.2 \\ 29.0 \\ 27.3$	54.5	$\begin{vmatrix} 39.4 \\ 42.7 \\ 41.7 \end{vmatrix}$	24.2 29.0 26.8
Background Importance	51.0	40.7 37.1 31.1	20.2 14.6	52.0	39.3 38.4 34.1	24.8 23.2 19.3	04.9	41.9 41.0 35.7	27.3 26.3 18.6	04.0	40.9 35.6	20.8 26.3 18.5




Fig. A1. Three other cue conflict images (the third and the sixth column) and their segmentation results by ROCK (the fourth and the seventh column). The columns of *texture* and *content* show the images used to create the cue conflict images. In the first row, we stylize *dog* with *bus*'s texture. In the second row, we stylize *aeroplane* with *human* texture. In the third row, we stylize *horse* with *aeroplane*'s texture.

APPENDIX A Additional Dataset Processing Details

A.1 Face-Body

CelebAMask-HQ is a human face dataset for face parsing, containing 30,000 face images with part labels. To simplify the task, we removed some small part labels (e.g., eyebrow, denoted by Eye_g) and merged part labels not related to predefined linkage rules (e.g., L_lip to Mouth) into eight kinds of different part labels (i.e., Nose, Neck, L_eye, Mouth, Ear, Hair, E_eye, Skin). The mappings between part labels of CelebAMask-HQ and Face-Body are shown in Table A3 (left). LIP is a dataset that focuses on the semantic understanding of persons, containing 24,217 images. We removed images with small resolutions (the width or height less than 100 pixels). We merged all part labels into six kinds of part labels (i.e., head, cloth, left-arm, right-arm, left-leg, right-leg). The mappings are shown in Table A3 (right). As the images of humans contain human faces, we only used the body parts of LIP. That is, we manually cut out images and kept the human body parts in LIP only. Finally, we got 11,767 body images. To maintain data balance, we randomly selected 11,767 face images from the 30,000 images in CelebAMask-HQ. We divided Face-Body into *train/val* with a ratio of 4:1.

A.2 Pascal-Part-C

Since the number of part labels for each object category in Pascal-Part is unbalanced, and some categories (e.g., chair) are not even annotated, so we removed categories with labels fewer than 400 to avoid potential risk of underfitting. As mentioned in the paper, we only used images and labels from 10 categories. Still, some parts of these 10 categories contained many low-quality labels or did not have enough labels, which might harm the performance of segmentation networks. To alleviate this problem, we removed parts with many incorrect labels and merged the remaining parts according to their semantic meanings. The mappings are shown in Table A6 at the end of the Appendix as it is quite large. After the merging process, one category had about four kinds of part labels on average. Since Pascal-Part contains multiple categories per image, we extracted images according to object bounding boxes to ensure that one image only contained one category. We enlarged each side of the groundtruth bounding box by 15% in all directions to keep enough background and then used these new bounding boxes to extract the original images. After that, we discarded the extracted images with sides fewer than 40 pixels. Note that the extracted images may still contain multiple categories because of the intersection of objects. To tackle this problem, we discarded the extracted images with an Intersection over Union (IoU) larger than 25% with other extracted images in the original images. Since the extracted images had many more *person* objects than other objects, we set the IoU threshold to 5% if the extracted image contained a person. Finally, we set all intersection parts of the extracted images to be black. As the size of Pascal-Part-C is relatively small, we divided Pascal-Part-C into *train/val* with a ratio of 9:1. Fig. 3(b) (middle) shows the examples of two categories and Fig. A2 shows the examples of the other eight categories


of Pascal-Part-C and corresponding linkage rules of each category.

A.3 PartImageNet-C

PartImageNet includes 158 categories from 11 supercategories and each super-category has similar part labels, e.g, 23 different categories of cars are all annotated with body, tier, and side mirror. As mentioned in the paper, we removed certain super-categories with labels unsuitable for part segmentation. For example, car is annotated with side mirror, body, and tier only. But side mirror is unsuitable for segmentation as it is quite tiny in a image. Pascal-Part-C might give more appropriate labels for a *car* (the second column in Fig. A2). After that, 125 categories from eight super-categories were kept. The complete list of categories we used in PartImageNet-C is shown in Table A4. The linkage rules of PartImageNet-C are defined on super-categories due to the characteristics of the part labels (Table A5) but ROCK distinguished the part labels of several different categories from the same super-category in practice. We divided PartImageNet-C into *train/val* with a ratio of 9:1.

TABLE A3 Mappings between part labels in CelebAMask-HQ and Face-Body (left) and mappings between part labels in LIP and Face-Body (right).

Celebahqmask Parts Face-Body Parts		LIP Parts	Face-Body Parts	
Background	Background	Background	Background	
Nose	Nose	Hat	Head	
Eye_g	Background	Hair	Head	
Cloth	Background	Glove	Background	
Neck	Neck	Sunglasses	Head	
L_eye	L_eye	UpperClothes	Cloth	
Ear r	Background	Dress	Cloth	
Neck 1	Background	Coat	Cloth	
Hat	Background	Socks	Background	
			Cloth	
L_lip	Mouth	Jumpsuits	Cloth	
L_ear	Ear	Scarf	Cloth	
Mouth	Mouth	Skirt	Cloth	
R_brow	Background	Face	Head	
U_lip	Mouth	Left-arm	Left-arm	
Hair	Hair	Right-arm	Right-arm	
R_eye	R_eye R_eye		Left-leg	
Skin	Skin Skin		Right-leg	
L_brow	Background	Left-shoe	Background	
R_ear Ear		Right-shoe	Background	



Examples

Knowledge

torso

l_leg r_leg

leg

Fig. A2. Examples of other eight categories from Pascal-Part-C. In the bottom panels, colored blocks denote object parts, and lines between them denote predefined linkage rules.

b_leg

leg

tail

leg

rlside

head

 f_{leg}

backside

TABLE A4 The complete list of categories we used in PartImageNet-C.

n01693334	n02002724	n02492035	n01632458	n02492660	n02097474	n01630670	n01440764
n02006656	n02397096	n01855672	n01739381	n01688243	n02096177	n02109961	n01695060
n02444819	n04482393	n01729977	n02130308	n02441942	n02071294	n02102973	n02489166
n02483362	n01828970	n02058221	n01742172	n02422699	n02423022	n02124075	n02129604
n02486261	n01694178	n03792782	n01687978	n02101388	n02033041	n02488702	n01608432
n02112137	n01664065	n02090379	n02536864	n02486410	n02091831	n01665541	n02025239
n02133161	n01749939	n02484975	n02422106	n02356798	n02412080	n01692333	n01669191
n02009912	n02132136	n02443114	n02487347	n01753488	n02510455	n02481823	n01728572
n02690373	n02102040	n02098105	n02415577	n01744401	n02089867	n01641577	n02480855
n02096585	n01644900	n02607072	n01740131	n01729322	n02100583	n02128385	n01443537
n02493793	n01756291	n01735189	n02114367	n01698640	n01755581	n04509417	n02099601
n02442845	n02009229	n02125311	n02483708	n01748264	n01685808	n02514041	n01614925
n01689811	n02109525	n02490219	n01484850	n02134084	n01843065	n01824575	n02101006
n01667778	n02092339	n02134418	n01667114	n02085782	n02120079	n04552348	n02017213
n02493509	n01491361	n02447366	n01494475	n02655020	n02494079	n02417914	n01728920
n02480495	n02835271	n01697457	n01644373	n01734418			

TABLE A5 The complete list of linkage rules on PartImageNet-C. The linkage rules are defined on super-categories.

Quadruped Biped		Fish	Bird	
$\begin{array}{l} \text{Head} \longleftrightarrow \text{Body} \\ \text{Foot} \longleftrightarrow \text{Body} \\ \text{Tail} \longleftrightarrow \text{Body} \end{array}$	$ \begin{array}{c} \text{Head} \longleftrightarrow \text{Body} \\ \text{Body} \longleftrightarrow \text{Hand} \\ \text{Foot} \longleftrightarrow \text{Body} \\ \text{Tail} \longleftrightarrow \text{Body} \end{array} $	$ \begin{array}{c} \text{Head} \longleftrightarrow \text{Body} \\ \text{Body} \longleftrightarrow \text{Fin} \\ \text{Tail} \longleftrightarrow \text{Body} \end{array} $	$\begin{array}{c} \text{Head} \longleftrightarrow \text{Body} \\ \text{Wing} \longleftrightarrow \text{Body} \\ \text{Body} \longleftrightarrow \text{Tail} \\ \text{Body} \longleftrightarrow \text{Foot} \end{array}$	
Snake	Reptile	Bicycle	Aeroplane	
$Head \longleftrightarrow Body$	$ \begin{array}{c} Head \longleftrightarrow Body \\ Foot \longleftrightarrow Body \\ Tail \longleftrightarrow Body \end{array} $	$ \begin{array}{c} \operatorname{Body} \longleftrightarrow \operatorname{Head} \\ \operatorname{Seat} \longleftrightarrow \operatorname{Body} \\ \operatorname{Tier} \longleftrightarrow \operatorname{Body} \end{array} $	$ \begin{array}{l} \text{Head} \longleftrightarrow \text{Body} \\ \text{Body} \longleftrightarrow \text{Engine} \\ \text{Wing} \longleftrightarrow \text{Body} \\ \text{Tail} \longleftrightarrow \text{Body} \end{array} $	

TABLE A6 Mappings between part labels in Pascal-Part and Pascal-Part-C.

Pascal-Part Parts	Pascal-Part-C Parts	Pascal-Part Parts	Pascal-Part-C Parts	Pascal-Part Parts	Pascal-Part-C Parts
background	background	cat_rear	background	dog_lbleg	dog_bleg
car_fliplate	background	cat_leye	background	dog_lbpa	dog_bleg
car_frontside	car_frontside	cat_reye	background	dog_tail	dog_torso
car_rightside	car rlside	cat_nose	background	dog_rbleg	dog_bleg
car_door	car_rlside	cat_torso	cat_torso	dog_neck	dog_head
car_rightmirror	background	cat_neck	cat_head	dog_rbpa	dog_bleg
car_headlight	background	cat_lbleg	cat_bleg	train_coach	train_coach
car wheel	car rlside	cat_lbpa	cat_bleg	train head	train head
car_window	background	cat_rbleg	cat_bleg		
car leftmirror	background	cat_rbpa	cat bleg	train hfrontside	train head
car backside	car_backside	cat_tail	cat_torso	train_hleftside	train_head
car_leftside	car_rlside	cat_lfleg	cat_fleg	train_cleftside	train_coach
car roofside	background	cat_lfpa	cat_fleg	train_hroofside	train_head
car_bliplate	background	cat_rfleg	cat_fleg	train_cfrontside	train_coach
bird head	bird head	cat rfpa	cat fleg	train crightside	train coach
bird_leve	background	aeroplane_body	aeroplane body	train_hrightside	train head
bird_beak	bird_head	aeroplane_lwing	aeroplane_lwing	train_croofside	train_coach
bird_torso	bird_torso	aeroplane_engine	aeroplane_body	train_cbackside	train_coach
bird_lwing	bird_wing	aeroplane_stern	aeroplane_stern	train hbackside	train_head
-			<u> </u>		
bird_tail	bird_torso	aeroplane_wheel	background	bus_headlight	background
bird_reye	background	aeroplane_rwing	aeroplane_rwing	bus_roofside	background
bird_neck	bird_head	aeroplane_tail	aeroplane_stern	bus_fliplate	bus_frontside
bird_rwing	bird_wing	sheep_head	sheep_head	bus_leftside	bus_lrside
bird_lleg	bird_leg	sheep_lear	background	bus_bliplate	background
bird_lfoot	bird_leg	sheep_rear	background	bus_backside	bus_frontside
bird_rleg	bird_leg	sheep_leye	background	bus_frontside	bus_frontside
bird_rfoot	bird_leg	sheep_reye	background	bus_rightside	bus_lrside
person_head	person_head		sheep_head	bus_door	bus_lrside
person_torso	person_torso	sheep_rhorn	sheep_head	bus_leftmirror	background
person_ruarm	person_rarm	sheep_muzzle	background	bus_rightmirror	background
person_rlleg	person_rleg	sheep_torso	sheep_torso	bus_wheel	background
person_ruleg	person_rleg	sheep_neck	sheep_head	bus_window	background
person_rfoot	person_rleg	sheep_lflleg	sheep_leg	horse_head	horse_head
person_leye	background	sheep_lfuleg	sheep_leg	horse_lear	background
person_mouth	background	sheep_lblleg	sheep_leg	horse_rear	background
person_hair	background	sheep_lbuleg	sheep_leg	horse_leye	background
person_nose	background	sheep_rblleg	sheep_leg	horse_muzzle	background
person_llarm	person_larm	sheep_rbuleg	sheep_leg	horse_rbho	horse_leg
person_luarm	person_larm	sheep_rflleg	sheep_leg	horse_torso	horse_torso
person_lhand	person_larm	sheep_rfuleg	sheep_leg	horse_neck	horse_head
person_neck	person_head	sheep_tail	sheep_torso	horse_lfuleg	horse_leg
person_luleg	person_lleg	dog_head	dog_head	horse_rfuleg	horse_leg
person_rear	background	dog_lear	background	horse_lblleg	horse_leg
person_reye	background	dog_rear	background	horse_lbuleg	horse_leg
person_lebrow	background	dog_leye	background	horse_lbho	horse_leg
person_rebrow	background	dog_reye	background	horse_rblleg	horse_leg
person_rlarm	person_rarm	dog_muzzle	background	horse_rbuleg	horse_leg
person_llleg	person_lleg	dog_nose	background	horse_reye	background
person_lfoot	person_lleg	dog_torso	dog_torso	horse_lflleg	horse_leg
	background	dog_lfleg	dog_fleg	horse_lfho	horse_leg
person_lear person_rhand	person_rarm	dog_lfpa	dog_fleg	horse_rflleg	horse_leg
person_lear			dog_fleg dog_fleg	horse_rflleg horse_rfho	horse_leg horse_leg