CC-3DT: Panoramic 3D Object Tracking via Cross-Camera Fusion

Tobias Fischer * ETH Zürich tobias.fischer@vision.ee.ethz.ch Yung-Hsu Yang * National Tsing Hua University royyang@gapp.nthu.edu.tw

Suryansh Kumar ETH Zürich sukumar@vision.ee.ethz.ch Min Sun National Tsing Hua University sunmin@ee.nthu.edu.tw **Fisher Yu** ETH Zürich i@yf.io

Abstract: To track the 3D locations and trajectories of the other traffic participants at any given time, modern autonomous vehicles are equipped with multiple cameras that cover the vehicle's full surroundings. Yet, camera-based 3D object tracking methods prioritize optimizing the single-camera setup and resort to post-hoc fusion in a multi-camera setup. In this paper, we propose a method for panoramic 3D object tracking, called CC-3DT, that associates and models object trajectories both temporally and across views, and improves the overall tracking consistency. In particular, our method fuses 3D detections from multiple cameras before association, reducing identity switches significantly and improving motion modeling. Our experiments on large-scale driving datasets show that fusion before association leads to a large margin of improvement over post-hoc fusion. We set a new state-of-the-art with 12.6% improvement in average multi-object tracking accuracy (AMOTA) among all camera-based methods on the competitive NuScenes 3D tracking benchmark, outperforming previously published methods by 6.5% in AMOTA with the same 3D detector. Project page: vis.xyz/pub/cc-3dt.

Keywords: Autonomous driving, 3D multi-object tracking, Cross-camera fusion

1 Introduction

Locating and tracking dynamic objects reliably in 3D is vital to safe autonomous driving systems. Advanced techniques with complex pipelines generally use multiple 3D sensor modalities ranging from stereo cameras to LiDAR and radar. Conversely, a high-quality surround-view camera system provides a low-cost alternative to expensive 3D active sensors to capture a vehicle's surroundings with a panoramic view. Many modern consumer vehicles are equipped with such multi-camera systems. Yet, it is still challenging to effectively utilize temporal and cross-camera association of moving objects in 3D. Such an approach can help to track objects in the long term as cameras can locate them from different viewpoints.

Existing camera-based 3D object tracking methods are designed for single-camera setups [1, 2, 3]. Since those camera-based approaches follow the tracking-by-detection paradigm [4], the major difference between them lies in the association of detections over time [5, 6, 7, 8]. For instance, Zhou et al. [2] relies on 2D motion to associate objects over time, while Chaabane et al. [3] utilizes object appearance. In contrast, Hu et al. [1] combines appearance and 3D motion information. Even though these recent methods perform well on the temporal association of object tracks, they fail to associate object tracks in 3D across multiple cameras installed on the vehicle.

Therefore, we propose an effective *cross-camera fusion* method to the multi-camera 3D tracking problem. We merge 3D detections and their appearance information from multiple cameras into a single 3D tracking component that performs both temporal and cross-camera association. Given

6th Conference on Robot Learning (CoRL 2022), Auckland, New Zealand.

^{*}Equal contribution

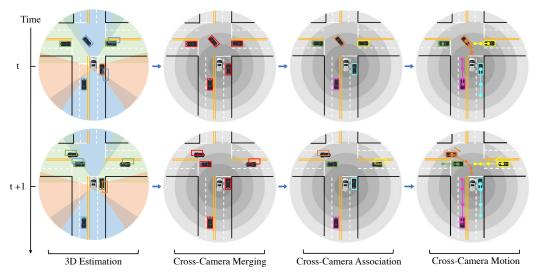


Figure 1: **Method overview**. We first perform 3D object detection and appearance feature extraction for each camera view independently. Then, we lift the camera-space detections into world-space and merge them using non-maximum suppression [11] in 3D. Next, we associate the detections with existing tracks across all cameras. Finally, we refine the detections given the trajectories of the associated tracks across cameras.

the cross-camera association, we leverage a cross-camera motion model to improve the quality of single-frame 3D detections even when an object has just appeared in a particular camera's field of view (FOV), leading to highly accurate tracking with much smoother trajectory of objects in 3D. We call the resulting panoramic 3D object tracking method CC-3DT. The flexible model can work with various 3D object detection methods.

We test CC-3DT on multiple challenging datasets, namely NuScenes [9] and Waymo Open [10]. CC-3DT can associate objects both temporally and across cameras, leading to 17% relative improvement over the single-camera baseline on NuScenes. CC-3DT can exploit the synergy between cross-camera association, leading to longer cross-camera trajectories, and improved object motion modeling, leading to further improved object association. Consequently, we observe significant improvements in both AMOTP and AMOTA scores. Leveraging the cross-camera information not only provides smoother object trajectories but also offers a new state-of-the-art for camera-based 3D object tracking on the competitive NuScenes [9] benchmark, outperforming existing camera-based methods by a large margin.

2 Related Work

Camera-based 3D detection. Driven by the success of convolutional neural networks (CNNs) in object detection [11, 12, 13, 14, 15], recent works on camera-based 3D object detection have been using CNNs to regress the 3D parameters of objects from an image [16, 17, 18, 19, 20, 21]. In contrast, another line of works [22, 23, 24] lifts the image to a 3D point cloud using single image depth prediction and detects objects in the 3D point cloud, similar to LiDAR-based 3D object detection [28]. Inspired by this, Wang et al. [29] propose to use a transformer network for 3D object detection from multiple cameras. Our work extends beyond single image 3D detection by performing temporal refinement of the 3D bounding box parameters, improving upon the initial detection result.

2D multi-object tracking. Recent works on MOT follow the tracking-by-detection paradigm [4], where per-frame object detections are associated using different cues, such as 2D motion [30, 5, 31, 32, 33, 2], visual appearance [34, 35, 6, 8, 36, 3, 37, 38] or 3D motion [39, 40, 41, 42, 43]. Recently, researchers have explored the use of transformers in MOT [44, 45, 46]. These works take inspiration from Carion et al. [28] and use the query-based detection process for temporal query propagation to track objects across time with a transformer. In addition, there is a broad range of literature on multi-camera MOT [47, 48, 49, 50, 51]. Those works focus on scenarios with highly

overlapping, stationary surveillance cameras in *e.g.* smart city applications [52]. Their aim is to overcome occlusion problems in monocular MOT systems. On the other hand, our work focuses on multi-camera tracking in the context of autonomous driving, where the cameras usually have little overlap and are mounted on a moving platform.

Camera-based 3D multi-object tracking. In the realm of 3D MOT, there are many methods that rely on LiDAR sensors since they provide both accurate 3D localization and 360-degree coverage of the environment [39, 53, 54, 55, 56, 57]. On the contrary, camera-based 3D MOT has been approached by only a handful of works [1, 2, 3]. Those methods are conceptually similar to 2D MOT systems, employing tracking-by-detection using motion or appearance cues for association. While sharing the properties of 2D MOT systems, the camera-based approaches cannot benefit from the 360-degree coverage of the LiDAR-based 3D MOT methods. Nevertheless, none of the methods above consider cross-camera association explicitly. Concurrent to our work, Zhang et al. [58] propose MUTR3D, a method that combines Wang et al. [29] with the ideas in [44, 45, 46] into a transformer-based multi-camera 3D tracking method. However, our work differs significantly from MUTR3D in that we do not rely on a transformer for joint detection and association, but fuse the detections from multiple cameras into a single tracking component. Moreover, our method outperforms MUTR3D significantly in experimental evaluation, even with a weaker 3D detector.

3 Method

We first introduce our panoramic 3D tracking pipeline inspired by Hu et al. [1, 59]. Afterward, we detail our cross-camera association and motion modeling. Our method is illustrated in Figure 1.

3.1 Overview

Assume we are given a set of input images I_t from cameras M and the corresponding camera locations in world-frame ξ_t in a sequence of time steps T. We aim to find the set of tracks $\mathcal{T} = \{\tau^1, \ldots, \tau^N\}$ corresponding to the objects in the scene. Each track $i \in [1, N]$ consists of a set of states $\langle \tau_t^i, \tau_{t+1}^i, \ldots \rangle$ depending on the time steps that the object is visible in. Each state $\tau_t^i = \langle \mathbf{f}_t^{\tau^i}, \mathbf{b}_t^{\tau^i}, \mathbf{c}_t^{\tau^i} \rangle$ at a specific time $t \in T$ consists of an appearance embedding $\mathbf{f}_t^{\tau^i} \in \mathbb{R}^{256}$, a 3D bounding box $\mathbf{b}_t^{\tau^i} \in \mathbb{R}^7$ and a confidence value $c_t^{\tau^i} \in [0, 1]$. The 3D bounding box is defined as $\mathbf{b}_t^{\tau^i} = [x, y, z, \theta, l, w, h]$ where (x, y, z, θ) define the 3D center of the object and its orientation around the vertical axis in 3D world-frame, and (l, w, h) define the object dimensions.

3D estimation and merging. We use a 3D estimation network to extract detections \mathcal{D}_t^m from an input image I_t^m of camera m at time t. We lift all detections \mathcal{D}_t^m from all cameras $m \in M$ to world space with ξ_t^m and merge them with non-maximum suppression (NMS) in 3D, obtaining multi-camera detections \mathcal{D}_t . The detections $d \in \mathcal{D}_t$ share the same state space with tracks \mathcal{T} , *i.e.* $d_t = \langle \mathbf{f}_t^d, \mathbf{b}_t^d, c_t^d \rangle$.

Data association. We associate the detections \mathcal{D}_t with active tracks \mathcal{T}_t at time t by greedy assignment given an affinity matrix $\mathbf{A}(\mathcal{T}_t, \mathcal{D}_t) \in \mathbb{R}^{||\mathcal{T}_t|| \times ||\mathcal{D}_t||}$ that combines appearance, location, and velocity correlation. We compute the appearance correlation based on the appearance embedding similarity in [37, 38] as

$$\mathbf{a}_{\mathsf{deep}}(\tau_t, d_t) = \frac{1}{2} \left[\frac{\exp(\mathbf{f}_t^d \cdot \mathbf{f}_t^{\tau})}{\sum_{d \in \mathcal{D}} \exp(\mathbf{f}_t^d \cdot \mathbf{f}_t^{\tau})} + \frac{\exp(\mathbf{f}_t^d \cdot \mathbf{f}_t^{\tau})}{\sum_{\tau \in \mathcal{T}} \exp(\mathbf{f}_t^d \cdot \mathbf{f}_t^{\tau})} \right]. \tag{1}$$

The location correlation is based on the absolute difference between the predicted and observed 3D bounding box parameters as

$$\mathbf{a}_{\mathsf{loc}}(\tau_t, d_t) = \exp(\frac{-|\mathbf{b}_t^{\tau} - \mathbf{b}_t^d|}{r}),\tag{2}$$

where r is a constant scalar. The motion correlation considers the absolute difference between the predicted motion $V_{\tau_t} = P_{\tau_{t-1}}P_{\tau_t}$ and observed pseudo motion $V_{d_t} = P_{\tau_{t-1}}P_{d_t}$ and the centroid distance $|P_{\tau_t} - P_{d_t}|$ as

$$\mathbf{a}_{\text{motion}}(\tau_t, d_t) = w_{\text{cos}} \, \mathbf{a}_{\text{centroid}} + (1 - w_{\text{cos}}) \, \mathbf{a}_{\text{pseudo}}$$
where,
$$\mathbf{a}_{\text{centroid}} = \exp(\frac{-|P_{\tau_t} - P_{d_t}|}{r}), \, \mathbf{a}_{\text{pseudo}} = \exp(\frac{-|V_{\tau_t} - V_{d_t}|}{r}), \, w_{\text{cos}} = \angle(V_{\tau_t}, V_{d_t}).$$
(3)

 w_{cos} is defined as cosine similarity of two motion vectors to favor centroid distance if the motion vectors are in the same hemisphere and pseudo motion otherwise, so that we do not match a pair with conflicting motions. Note that we transform object center P into world-frame using ξ to account for ego-motion. Given the individual affinities, $\mathbf{A}(\mathcal{T}_t, \mathcal{D}_t)$ is computed as

$$\mathbf{A}(\mathcal{T}_t, \mathcal{D}_t) = w_{\texttt{deep}} \mathbf{A}_{\texttt{deep}}(\mathcal{T}_t, \mathcal{D}_t) + (1 - w_{\texttt{deep}}) \mathbf{A}_{\texttt{motion}}(\mathcal{T}_t, \mathcal{D}_t) \cdot \mathbf{A}_{\texttt{loc}}(\mathcal{T}_t, \mathcal{D}_t),$$
(4)

where w_{deep} is a constant that weighs appearance and a hybrid of motion and location correlation.

Motion model. We employ two LSTM networks Φ_{pred} and Φ_{update} to handle the extrapolation and update of trajectories given track histories and new observations, respectively. Before data association, we use Φ_{pred} to propagate the previous object state \mathbf{b}_{t-1} one time step into the future to compute the location and motion correlation. We input the previous n-1 = 5 object velocities $\mathbf{v}_{t-n:t-1}^{\tau}$ and the previous LSTM hidden state \mathbf{h}_{t-1}^{pred} into the network, where an object velocity is defined as $\mathbf{v}_t^{\tau} = \mathbf{b}_t^{\tau} - \mathbf{b}_{t-1}^{\tau}$. The network outputs the predicted velocity $\hat{\mathbf{v}}_t^{\tau}$, $\mathbf{h}_t^{pred} = \Phi_{pred}(\mathbf{v}_{t-n:t-1}^{\tau}, \mathbf{h}_{t-1}^{pred})$. After data association, we use Φ_{update} to estimate a velocity refinement given the predicted velocity $\hat{\mathbf{v}}_t^{\tau}$, observed velocity $\mathbf{v}_t^{\prime \tau}$, confidence of the associated detection c_t^{τ} and previous hidden state \mathbf{h}_{t-1}^{pred} . The velocity refinement \mathbf{v}_t^{τ} , $\mathbf{h}_t^{update} = \Phi_{update}([\hat{\mathbf{v}}_t^{\tau}, \mathbf{v}_t^{\prime \tau}, c_t^{\tau}]$, $\mathbf{h}_{t-1}^{update})$ in turn refines the object state $\mathbf{b}_t^{\tau} = \mathbf{b}_{t-1}^{\tau} + \mathbf{v}_t^{\tau}$. Note that for both networks, we first use a linear projection to encode each input into a 64-dimensional vector which we omit for ease of notation.

Track management. In order to handle newly appearing, disappearing, and reappearing objects during inference, we keep an online track memory where each track $\tau \in \mathcal{T}$ is assigned one of three possible states {active, inactive, dead}. At each time step t, all tracks currently marked as active or inactive are used to calculate their affinity with the current detections \mathcal{D}_{\sqcup} . If a detection $d_t \in \mathcal{D}_{\sqcup}$ matches with a track $\tau \in \mathcal{T}$, d_t , it will be assigned to τ . If a track τ has no matching detection, it will transition into state inactive. If τ did not have a matching detection for L time steps, τ transitions into state dead and will no longer be considered. Note that we propagate the position of inactive tracks forward in time with Φ_{pred} to properly match tracks in cases of occlusion. Each detection without matching track spawns a new track in active state.

3.2 Cross-camera association

Hu et al. [1] employs a separate tracker for each camera $m \in M$. In particular, the data association of each camera happens independently, as well as the track management and motion modeling. Since each camera has only a limited FOV, there are many disappearing and re-appearing tracks, making the association prone to error and the trajectories less stable. In addition, object identity will not be preserved across camera views. We explore how a panoramic multi-camera tracker can overcome those limitations with a few simple modifications to the tracking pipeline.

First, we investigate how performance is affected if we use NMS in 3D to naively combine the existing tracks from single-camera trackers. We call this approach detect \rightarrow track \rightarrow merge. Next, we introduce the detect \rightarrow merge \rightarrow track paradigm, *i.e.* instead of aggregating the tracking result of camera-dependent trackers, we *first* aggregate the *detection* results from all cameras $m \in M$ and subsequently apply global data association, motion modeling, and track management. The advantages of this are threefold. (*i*) In the regions where the cameras have an overlapping FOV, the multi-camera tracker has access to more detection candidates, meaning that an object that is highly truncated in one camera can be better recognized in a neighboring camera. (*ii*) Cross-camera data association results in long trajectories that span across multiple cameras, which allows for a richer track history and thus better motion modeling. (*iii*) Our data association scheme leverages appearance, location and velocity information to follow tracks more effectively across cameras compared to 3D NMS based merging of single-camera tracking results.

3.3 Cross-camera motion modeling

A crucial advantage of our panoramic tracker is that we can exploit longer trajectories across camera views for motion modeling. This leads to an improved multi-frame refinement via Φ_{update} and more accurate location prediction via Φ_{pred} , which in turn benefits the data association since we can expect better estimates for the affinities $a_{loc}(\tau_t, d_t)$ and $a_{motion}(\tau_t, d_t)$. In addition, we propose to

integrate cross-camera trajectories into the training process of the motion model. The intuition is that due to object truncation, single-view 3D localization at image borders is usually brittle. Thus, if we train the motion model on these trajectories, it can handle those situations better. In contrast to Hu et al. [1], who create the trajectory training data per camera and train on the union of the single-camera trajectories, we create a cross-camera trajectory dataset that matches ground truth trajectories spanning multiple cameras to the aggregated set of detections from all cameras. To match detections to a ground truth trajectory, we use birds-eye-view (BEV) distance instead of Intersection-over-Union (IoU) of 2D bounding boxes in Hu et al. [1].

To train Φ_{pred} and Φ_{update} , we randomly sample a ground truth trajectory and extract the matched ground truth and detection pairs in a random temporal window Δt of fixed size, possibly spanning across multiple camera views. We use the set of detections to simulate inference, *i.e.* we obtain the predicted velocities $\hat{\mathbf{v}}_{\Delta t}$ from Φ_{pred} given the track history and the refined velocities $\mathbf{v}_{\Delta t}$ from Φ_{update} given the predicted velocity, the observed velocity, and the detection confidence. We use the ground truth trajectory to calculate the ground truth velocities $\tilde{\mathbf{v}}_{\Delta t}$ and the trajectory loss

$$\mathcal{L}_{\text{traj}}(\mathbf{v}_{\Delta t}, \hat{\mathbf{v}}_{\Delta t}, \tilde{\mathbf{v}}_{\Delta t}) = \frac{1}{||\Delta t||} \sum_{t \in \Delta t} \delta(\hat{\mathbf{v}}_t, \tilde{\mathbf{v}}_t) + \delta(\mathbf{v}_t, \tilde{\mathbf{v}}_t),$$
(5)

where $\delta(\cdot, \cdot)$ is the Huber loss [60]. Moreover, we add a regularization term that encourages Φ_{pred} to predict a smooth trajectory over Δt :

$$\mathcal{L}_{\texttt{linear}}(\hat{\mathbf{v}}_{\Delta t}) = \frac{1}{||\Delta t||} \sum_{t \in \Delta t} ||(\hat{\mathbf{v}}_{t+1} - \hat{\mathbf{v}}_t) - (\hat{\mathbf{v}}_t - \hat{\mathbf{v}}_{t-1})||_1.$$
(6)

Finally, we calculate the overall loss \mathcal{L}_{motion} as a weighted combination of the above terms

$$\mathcal{L}_{\text{motion}}(\mathbf{v}_{\Delta t}, \hat{\mathbf{v}}_{\Delta t}, \tilde{\mathbf{v}}_{\Delta t}) = \mathcal{L}_{\text{traj}}(\mathbf{v}_{\Delta t}, \hat{\mathbf{v}}_{\Delta t}, \tilde{\mathbf{v}}_{\Delta t}) + w_{\text{linear}}\mathcal{L}_{\text{linear}}(\hat{\mathbf{v}}_{\Delta t}).$$
(7)

4 Experiments

Datasets. We evaluate our method on two popular 3D MOT benchmarks. First, we experiment on the NuScenes benchmark [9] which consists of street scenes captured in varying scenery and geographic areas in Boston and Singapore. The scenes are captured from a moving vehicle with a multiple sensors attached. It provides six different camera views with a 360-degree coverage of the environment. In total, the dataset contains 1000 sequences sampled at 2 Hz. Second, we evaluate our method on the Waymo Open benchmark [10], which has similar characteristics to the NuScenes benchmark. However, the sampling rate is 10 Hz, and the five cameras mounted on the vehicle cover only about a 5/8 azimuth angle of the horizon.

Evaluation metrics. We follow the evaluation protocol in NuScenes using the metrics in Weng et al. [53]. The main metrics are average multi object tracking accuracy (AMOTA) and average multi object tracking precision (AMOTP) which are integrals over MOTA / MOTP [61] scores computed via n-point interpolation. AMOTA is defined as AMOTA = $\frac{1}{n-1}\sum_{r \in \{\frac{1}{n-1}, \frac{2}{n-1}, \dots, 1\}}$ MOTA_r, where MOTA_r = max (0, 1 - $\frac{\text{IDS}_r + \text{FP}_r + \text{FN}_r + -(1-r)\text{P}}{r\text{P}}$). Specifically, MOTA_r is a recall normalized MOTA and IDS_r, FP_r, FN_r are number of ID switches, false positives and false negatives at recall r. P is the total number of ground truth positives. AMOTP is defined as AMOTP = $\frac{1}{n-1}\sum_{r \in \{\frac{1}{n-1}, \frac{2}{n-1}, \dots, 1\}} \frac{\sum_{i,t} d_{i,t}}{\sum_{t} \text{TP}_t}$ where $d_{i,t}$ is the BEV distance between track *i* and its ground truth track at time *t* and *TP_t* denotes the number of matched ground truth tracks at time *t*.

Implementation details. We train the 3D estimation network using ResNet-101 [62] as backbone with batch size of 32 for 24 epochs with random image flipping as data augmentation on 8 V100 GPUs. The initial learning rate is set to 0.01 with a linear learning rate warm-up in the first 1000 iterations. We decay the learning rate by a factor of 10 at epochs 16 and 22, respectively. We use SGD [63] with a momentum of 0.9 and a weight decay of 0.0001. For NuScenes, we use 1600×900 resolution and train on the training set only. On Waymo Open, we scale the images to 1280×854 resolution and use batch size of 16 during training. We decay the learning rate by a factor of 5 at epochs 8, 12, 16, 20, 22, respectively. To merge 3D detections across cameras, we use NMS with a 3D IoU threshold of 0.1. To generate the cross-camera trajectory dataset, we use a matching threshold of 2 meters BEV distance. We train Φ_{pred} and Φ_{update} with batch size of 128 for 100 epochs. We use $w_{linear} = 0.001$ and Adam [64] with AMSGrad and a weight decay of 0.0001.

Table 1: **Pipeline and motion modeling ablation study.** We compare the tracking performance of our method with the single-camera baseline [1] and the detect \rightarrow track \rightarrow merge paradigm on the NuScenes validation split. We further analyze the benefit of motion modeling across all pipelines, both with LSTM motion model and a Kalman Filter baseline (KF3D).

Pipeline	Motion Model	AMOTA ↑	AMOTP \downarrow	RECALL \uparrow	MOTA \uparrow	$\mathrm{IDS}\downarrow$
	-	0.221	1.529	0.371	0.193	5256
QD-3DT [1]	KF3D	0.232	1.530	0.393	0.206	5574
	LSTM	0.247	1.507	0.399	0.218	5919
	-	0.248	1.500	0.386	0.212	4451
$Detect \rightarrow Track \rightarrow Merge$	KF3D	0.256	1.506	0.408	0.225	4256
U	LSTM	0.264	1.490	0.413	0.235	4470
	-	0.249	1.490	0.405	0.212	2399
$Detect \rightarrow Merge \rightarrow Track$	KF3D	0.279	1.501	0.415	0.252	1982
	LSTM	0.283	1.490	0.444	0.262	2131

Table 2: **Motion model training ablation study.** We compare our modified training scheme for the LSTM motion model with cross-camera trajectories to the single-camera baseline on the NuScenes validation split. [†] denotes using new training scheme for 3D estimation network.

Method	Trajectory data	matching	Total Trajectories	AMOTA \uparrow	AMOTP \downarrow	$\text{IDS}\downarrow$
CC-3DT	Single-camera	2D IoU	29527	0.283	1.490	2131
CC-3DT CC-3DT†	Cross-camera	BEV Distance	36112	0.289 0.311	1.483 1.433	2129 2536

4.1 Ablation studies

Cross-camera association. In Table 1, we compare the pipeline in Hu et al. [1], naive merging of single camera results (detect \rightarrow track \rightarrow merge) and our pipeline described in section 3.2 using the LSTM motion model, a Kalman Filter baseline (KF3D) and no motion model. Note that all individual components are consistent while only changing the high-level pipeline to provide a fair comparison. We observe that naive merging helps the overall performance and results in a gain of 1.7% in AMOTA using the LSTM motion model. With our cross-camera association (detect \rightarrow merge \rightarrow track), we observe another 1.9% gain in AMOTA while the IDS are cut in half, highlighting the effectiveness of cross-camera association. Note that while KF3D has slightly less IDS than LSTM, its recall level is also lower, *i.e.* IDS are lower due to lower recall not better association. Interestingly, the gain of cross-camera association is very small when not using a motion model (0.1%), supporting our hypothesis that the motion model benefits greatly from cross-camera association. Moreover, the influence of the motion model on the final tracking performance is the highest when using cross-camera association, improving from 24.9% to 28.3% AMOTA. Our results underline the importance of cross-camera association to achieve consistent tracking results.

Cross-camera motion modeling. Table 1 also shows that motion modeling improves through the use of cross-camera trajectories, *i.e.* we observe a higher gain in AMOTA of 3.4% (LSTM) and 2.0% (KF3D) versus using no motion model compared to only 2.6% (LSTM) and 1.1% (KF3D) when using the pipeline in Hu et al. [1]. The effect of training the motion model with cross-camera trajectories (see section 3.3) is illustrated in Table 2. We observe another improvement of 0.6% in AMOTA compared to utilizing cross-camera trajectories only during inference. Moreover, Table 2 shows that the total number of trajectories for training increases, which can be attributed to the fact that for a trajectory to be considered for training, it needs to be at least $||\Delta t||$ time steps long. Cross-camera trajectories help to increase training data diversity. In sum, we achieve a gain of 4.2% in AMOTA, equating to a 17% relative improvement compared to the single-camera baseline.

Qualitative comparison. Figure 2 illustrates CC-3DT results compared to the baselines in Table 1. While our proposed CC-3DT preserves object identity and exhibits a smooth, accurate trajectory for the object moving across camera views, the baselines struggle with object localization and object association. Specifically, QD-3DT [1] cannot preserve the object identity while naive merging (detect \rightarrow track \rightarrow merge) results in poor localization, showing the benefit of our method.

Table 3: **Comparison to MUTR3D [58] using different motion models**. We report tracking performance on the NuScenes validation split. We use DETR3D [29] as detector for fair comparison.

Method	Motion model	AMOTA \uparrow	$AMOTP \downarrow$	RECALL \uparrow	MOTA \uparrow	$\text{IDS}\downarrow$
MUTR3D [58]	SimpleTrack	0.293	1.307	0.418	0.263	1695
	FFN	0.294	1.498	0.427	0.267	3822
CC-3DT	-	0.307	1.394	0.434	0.263	2419
	KF3D	0.353	1.379	0.478	0.316	2050
	LSTM	0.359	1.361	0.498	0.326	2152




Figure 2: **Qualitative comparison.** Different types of cross-camera association on NuScenes validation split. We plot the 3D car states in camera and 3D views and depict car identity as color. Clearly, CC-3DT provides a smooth and precise trajectory across cameras (green). Detect \rightarrow Track \rightarrow Merge shows awry car localization (purple), while QD-3DT lacks car identity (violet).

3D estimation network training scheme. Following [29] and different from [1], we optimize the 3D estimation network training scheme by increasing the learning rate of the 3D detection head by a factor of 10. As shown in Table 2, this improves the overall performance by 2.2% in AMOTA. Note that IDS increase due to increased recall of our detector.

4.2 Comparison to state-of-the-art

Comparison on the NuScenes benchmark. We evaluate our method the NuScenes benchmark in Table 4. On the validation set, we outperform the state-of-the-art method MUTR3D by 1.7% with a weaker detector, by 6.5% in AMOTA with the same detector (DETR3D [29]), and by 13.5% with a stronger detector (BEVFormer [66]). Our AMOTP is significantly lower (1.361 vs. 1.498) with the same detector, meaning that our trajectories are more precise. We also have the lowest IDS, meaning that our association works best. The testing set results corroborate our findings, *i.e.* we outperform MUTR3D by as much as 12.4% in AMOTA and achieve the lowest AMOTP and IDS. We set a new state-of-the-art of 42.9% and 41.0% AMOTA on the validation and testing sets, respectively.

	Method	Detector	AMOTA \uparrow	AMOTP \downarrow	RECALL \uparrow	MOTA \uparrow	$\mathrm{IDS}\downarrow$
	DEFT [3]	CenterNet [65]	0.201	N/A	N/A	0.171	N/A
uc	QD-3DT [1]	Faster-RCNN [11]	0.247	1.507	0.405	0.221	5919
Validation	MUTR3D [58]	DETR3D [29]	0.294	1.498	0.427	0.267	3822
'alic		Faster-RCNN [11]	0.311	1.433	0.472	0.278	2536
>	CC-3DT	DETR3D [29]	0.359	1.361	0.498	0.326	2152
		BEVFormer [66]	0.429	1.257	0.534	0.385	2219
	CenterTrack [2]	CenterNet [65]	0.046	1.543	0.233	0.043	3807
	DEFT [3]	CenterNet [65]	0.177	1.564	0.338	0.156	6901
හ	QD-3DT [1]	Faster-RCNN [11]	0.217	1.550	0.375	0.198	6856
Testing	MUTR3D [58]	DETR3D [29]	0.270	1.494	0.411	0.245	6018
Ĕ		Faster-RCNN [11]	0.284	1.470	0.427	0.251	2945
	CC-3DT	DETR3D [29]	0.357	1.343	0.472	0.317	3070
		BEVFormer [66]	0.410	1.274	0.538	0.357	3334

Table 4: **Comparison to state-of-the-art.** We compare the tracking performance of our method with existing camera-based methods on the NuScenes validation and testing sets.

Comparison to MUTR3D. Table 3 provides additional comparison to MUTR3D using different motion models. MUTR3D reports results with a Kalman Filter baseline [67] and a feed-forward network (FFN). While the FFN can only improve marginally upon the Kalman Filter baseline, our motion model significantly outperforms the Kalman Filter baseline (KF3D). Also, our cross-camera association is more effective than the transformer-based one in MUTR3D (lower IDS). Note that while MUTR3D with Kalman Filter has the lowest IDS, the detection recall is also much lower.

Comparison on the Waymo Open benchmark.

We compare with [1] on the validation split of Waymo Open. The comparison in Table 5 shows that our method performs better in MOTA than QD-3DT, while also having a lower Mismatch ratio, meaning that we have both better overall and association performance. We outperform QD-3DT significantly on each of the 3D IoU thresholds. Note that we do not evaluate with an IoU threshold of 0.7, as it is too restrictive for camerabased methods to achieve a meaningful score.

Table 5: **Comparison on Waymo Open.** We compare our 3D Vehicle Tracking results with QD-3DT on the validation set of the Waymo Open benchmark (Level 2 difficulty).

Method	3D IoU	\mid MOTA \uparrow \mid	$Mismatch \downarrow$
QD-3DT [1]	0.3	0.1867	0.0134
	0.5	0.0308	0.0055
CC-3DT	0.3	0.2032	0.0069
	0.5	0.0480	0.0018

4.3 Limitations

Our method could fail if the predicted 3D detection is amiss. Specifically, in cases of high occlusion or truncation, the object's 3D properties are often ambiguous to the observer, *e.g.* an object's 3D center could even be out of the camera FOV. This is especially pronounced for big or close objects that are often only partially visible. While combining information from multiple time steps in our motion model alleviates those issues, integrating this information during the detection stage could further improve the results. These challenges can also influence the classification performance of the 3D detector. If an object is highly occluded or truncated, it is often challenging to infer its category from a single image, especially for semantically similar classes (*e.g.* bus and truck). However, if the category is estimated incorrectly, object identity may not be preserved.

5 Conclusion

This paper presents an effective 3D object tracking method in a multi-camera setting. The key idea we present is to merge 3D detections of multiple cameras into a single 3D tracking component that handles both temporal and cross-camera association. By leveraging cross-camera association, we observe improved motion model quality, leading to enhanced object association and smoother trajectories across camera views. As a result, the suggested approach outperforms existing methods by a large margin achieving state-of-the-art results on the widely-used NuScenes benchmark.

6 Acknowledgments

This work is supported by Ministry of Science and Technology of Taiwan (MOST 110-2634-F-002-051). We gratefully thank National Center for High-performance (NCHC) for the storage and computational resource.

References

- [1] H.-N. Hu, Y.-H. Yang, T. Fischer, T. Darrell, F. Yu, and M. Sun. Monocular quasi-dense 3d object tracking. *IEEE Transactions on Pattern Analysis and Machine Intelligence*, 2022.
- [2] X. Zhou, V. Koltun, and P. Krähenbühl. Tracking objects as points. In *European Conference* on Computer Vision, 2020.
- [3] M. Chaabane, P. Zhang, J. R. Beveridge, and S. O'Hara. Deft: Detection embeddings for tracking. arXiv preprint arXiv:2102.02267, 2021.
- [4] D. Ramanan and D. A. Forsyth. Finding and tracking people from the bottom up. In *IEEE Conference on Computer Vision and Pattern Recognition*, 2003.
- [5] F. Yu, W. Li, Q. Li, Y. Liu, X. Shi, and J. Yan. POI: multiple object tracking with high performance detection and appearance feature. In *European Conference on Computer Vision Workshop*, 2016.
- [6] N. Wojke, A. Bewley, and D. Paulus. Simple online and realtime tracking with a deep association metric. In *International Conference on Image Processing*, 2017.
- [7] P. Bergmann, T. Meinhardt, and L. Leal-Taixé. Tracking without bells and whistles. *arXiv* preprint arXiv:1903.05625, 2019.
- [8] Z. Lu, V. Rathod, R. Votel, and J. Huang. Retinatrack: Online single stage joint detection and tracking. In *IEEE Conference on Computer Vision and Pattern Recognition*, 2020.
- [9] H. Caesar, V. Bankiti, A. H. Lang, S. Vora, V. E. Liong, Q. Xu, A. Krishnan, Y. Pan, G. Baldan, and O. Beijbom. nuscenes: A multimodal dataset for autonomous driving. In *IEEE Conference* on Computer Vision and Pattern Recognition, 2020.
- [10] P. Sun, H. Kretzschmar, X. Dotiwalla, A. Chouard, V. Patnaik, P. Tsui, J. Guo, Y. Zhou, Y. Chai, B. Caine, et al. Scalability in perception for autonomous driving: Waymo open dataset. In *IEEE Conference on Computer Vision and Pattern Recognition*, 2020.
- [11] S. Ren, K. He, R. Girshick, and J. Sun. Faster r-cnn: Towards real-time object detection with region proposal networks. In *IEEE Transactions on Pattern Analysis and Machine Intelligence*, 2017.
- [12] W. Liu, D. Anguelov, D. Erhan, C. Szegedy, S. Reed, C.-Y. Fu, and A. C. Berg. Ssd: Single shot multibox detector. In *European Conference on Computer Vision*, 2016.
- [13] J. Redmon, S. Divvala, R. Girshick, and A. Farhadi. You only look once: Unified, real-time object detection. In *IEEE Conference on Computer Vision and Pattern Recognition*, 2016.
- [14] J. Redmon and A. Farhadi. Yolo9000: Better, faster, stronger. In IEEE Conference on Computer Vision and Pattern Recognition, 2017.
- [15] T.-Y. Lin, P. Goyal, R. Girshick, K. He, and P. Dollár. Focal loss for dense object detection. In IEEE International Conference on Computer Vision, 2017.
- [16] X. Chen, K. Kundu, Y. Zhu, A. G. Berneshawi, H. Ma, S. Fidler, and R. Urtasun. 3D object proposals for accurate object class detection. In *Advances in Neural Information Processing Systems*, 2015.
- [17] X. Chen, K. Kundu, Z. Zhang, H. Ma, S. Fidler, and R. Urtasun. Monocular 3D object detection for autonomous driving. In *IEEE Conference on Computer Vision and Pattern Recognition*, 2016.

- [18] A. Mousavian, D. Anguelov, J. Flynn, and J. Košecká. 3D bounding box estimation using deep learning and geometry. In *IEEE Conference on Computer Vision and Pattern Recognition*, 2017.
- [19] G. Brazil and X. Liu. M3D-RPN: Monocular 3D region proposal network for object detection. In *IEEE International Conference on Computer Vision*, 2019.
- [20] A. Simonelli, S. R. Bulo, L. Porzi, M. López-Antequera, and P. Kontschieder. Disentangling monocular 3D object detection. In *IEEE International Conference on Computer Vision*, 2019.
- [21] D. Park, R. Ambrus, V. Guizilini, J. Li, and A. Gaidon. Is pseudo-lidar needed for monocular 3d object detection? In *IEEE International Conference on Computer Vision*, 2021.
- [22] Y. Wang, W.-L. Chao, D. Garg, B. Hariharan, M. Campbell, and K. Q. Weinberger. Pseudo-LiDAR from visual depth estimation: Bridging the gap in 3D object detection for autonomous driving. In *IEEE Conference on Computer Vision and Pattern Recognition*, 2019.
- [23] X. Ma, Z. Wang, H. Li, P. Zhang, W. Ouyang, and X. Fan. Accurate monocular 3D object detection via color-embedded 3D reconstruction for autonomous driving. In *IEEE International Conference on Computer Vision*, 2019.
- [24] C. Reading, A. Harakeh, J. Chae, and S. L. Waslander. Categorical depth distribution network for monocular 3d object detection. In *IEEE Conference on Computer Vision and Pattern Recognition*, 2021.
- [25] Y. Zhou and O. Tuzel. Voxelnet: End-to-end learning for point cloud based 3d object detection. In *IEEE Conference on Computer Vision and Pattern Recognition*, 2018.
- [26] S. Shi, X. Wang, and H. Li. PointRCNN: 3D object proposal generation and detection from point cloud. In *IEEE Conference on Computer Vision and Pattern Recognition*, 2019.
- [27] A. H. Lang, S. Vora, H. Caesar, L. Zhou, J. Yang, and O. Beijbom. PointPillars: Fast encoders for object detection from point clouds. In *IEEE Conference on Computer Vision and Pattern Recognition*, 2019.
- [28] N. Carion, F. Massa, G. Synnaeve, N. Usunier, A. Kirillov, and S. Zagoruyko. End-to-end object detection with transformers. In *European Conference on Computer Vision*, 2020.
- [29] Y. Wang, V. Guizilini, T. Zhang, Y. Wang, H. Zhao, and J. M. Solomon. Detr3d: 3d object detection from multi-view images via 3d-to-2d queries. In *The Conference on Robot Learning* (*CoRL*), 2021.
- [30] A. Bewley, Z. Ge, L. Ott, F. T. Ramos, and B. Upcroft. Simple online and realtime tracking. In *International Conference on Image Processing*, 2016.
- [31] B. Xiao, H. Wu, and Y. Wei. Simple baselines for human pose estimation and tracking. In European Conference on Computer Vision, 2018.
- [32] D. Held, S. Thrun, and S. Savarese. Learning to track at 100 FPS with deep regression networks. In *European Conference on Computer Vision*, 2016.
- [33] C. Feichtenhofer, A. Pinz, and A. Zisserman. Detect to track and track to detect. In *IEEE International Conference on Computer Vision*, 2017.
- [34] C. Kim, F. Li, A. Ciptadi, and J. M. Rehg. Multiple hypothesis tracking revisited. In *IEEE International Conference on Computer Vision*, 2015.
- [35] L. Leal-Taixé, C. Canton-Ferrer, and K. Schindler. Learning by tracking: Siamese CNN for robust target association. In *IEEE Conference on Computer Vision and Pattern Recognition* Workshop, 2016.
- [36] Y. Zhang, C. Wang, X. Wang, W. Zeng, and W. Liu. Fairmot: On the fairness of detection and re-identification in multiple object tracking. arXiv preprint arXiv:2004.01888, 2020.

- [37] J. Pang, L. Qiu, X. Li, H. Chen, Q. Li, T. Darrell, and F. Yu. Quasi-dense similarity learning for multiple object tracking. In *IEEE Conference on Computer Vision and Pattern Recognition*, 2021.
- [38] T. Fischer, J. Pang, T. E. Huang, L. Qiu, H. Chen, T. Darrell, and F. Yu. Qdtrack: Quasi-dense similarity learning for appearance-only multiple object tracking. *arXiv preprint arXiv:2210.06984*, 2022.
- [39] D. Held, J. Levinson, and S. Thrun. Precision tracking with sparse 3d and dense color 2d data. In *IEEE International Conference on Robotics and Automation*, 2013.
- [40] D. Mitzel and B. Leibe. Taking mobile multi-object tracking to the next level: People, unknown objects, and carried items. In *European Conference on Computer Vision*, 2012.
- [41] A. Osep, W. Mehner, M. Mathias, and B. Leibe. Combined image-and world-space tracking in traffic scenes. In *IEEE International Conference on Robotics and Automation*, 2017.
- [42] S. Sharma, J. A. Ansari, J. K. Murthy, and K. M. Krishna. Beyond pixels: Leveraging geometry and shape cues for online multi-object tracking. In *IEEE International Conference on Robotics* and Automation, 2018.
- [43] J. Luiten, T. Fischer, and B. Leibe. Track to reconstruct and reconstruct to track. *IEEE Robotics* and Automation Letters, 2020.
- [44] T. Meinhardt, A. Kirillov, L. Leal-Taixe, and C. Feichtenhofer. Trackformer: Multi-object tracking with transformers. arXiv preprint arXiv:2101.02702, 2021.
- [45] P. Sun, J. Cao, Y. Jiang, R. Zhang, E. Xie, Z. Yuan, C. Wang, and P. Luo. Transtrack: Multipleobject tracking with transformer. arXiv preprint arXiv: 2012.15460, 2020.
- [46] F. Zeng, B. Dong, T. Wang, X. Zhang, and Y. Wei. Motr: End-to-end multiple-object tracking with transformer. arXiv preprint arXiv:2105.03247, 2021.
- [47] Z. Tang, M. Naphade, M.-Y. Liu, X. Yang, S. Birchfield, S. Wang, R. Kumar, D. Anastasiu, and J.-N. Hwang. Cityflow: A city-scale benchmark for multi-target multi-camera vehicle tracking and re-identification. In *IEEE Conference on Computer Vision and Pattern Recognition*, 2019.
- [48] X. Han, Q. You, C. Wang, Z. Zhang, P. Chu, H. Hu, J. Wang, and Z. Liu. Mmptrack: Largescale densely annotated multi-camera multiple people tracking benchmark. arXiv preprint arXiv:2111.15157, 2021.
- [49] E. Ristani and C. Tomasi. Features for multi-target multi-camera tracking and re-identification. In *IEEE Conference on Computer Vision and Pattern Recognition*, 2018.
- [50] Y. He, X. Wei, X. Hong, W. Shi, and Y. Gong. Multi-target multi-camera tracking by trackletto-target assignment. *IEEE Transactions on Image Processing*, 2020.
- [51] K. Shim, S. Yoon, K. Ko, and C. Kim. Multi-target multi-camera vehicle tracking for cityscale traffic management. In *IEEE Conference on Computer Vision and Pattern Recognition Workshop*, 2021.
- [52] M. Naphade, S. Wang, D. C. Anastasiu, Z. Tang, M.-C. Chang, X. Yang, Y. Yao, L. Zheng, P. Chakraborty, C. E. Lopez, A. Sharma, Q. Feng, V. Ablavsky, and S. Sclaroff. The 5th ai city challenge. In *IEEE Conference on Computer Vision and Pattern Recognition Workshop*, 2021.
- [53] X. Weng, J. Wang, D. Held, and K. Kitani. 3d multi-object tracking: A baseline and new evaluation metrics. In *IEEE/RSJ International Conference on Intelligent Robots and Systems*, 2020.
- [54] T. Yin, X. Zhou, and P. Krähenbühl. Center-based 3d object detection and tracking. *IEEE Conference on Computer Vision and Pattern Recognition*, 2021.
- [55] C. Luo, X. Yang, and A. Yuille. Exploring simple 3d multi-object tracking for autonomous driving. In *IEEE International Conference on Computer Vision*, 2021.

- [56] Y. Wang, K. Kitani, and X. Weng. Joint object detection and multi-object tracking with graph neural networks. In *IEEE International Conference on Robotics and Automation*, 2021.
- [57] A. Kim, A. Ošep, and L. Leal-Taixé. Eagermot: 3d multi-object tracking via sensor fusion. In IEEE International Conference on Robotics and Automation, 2021.
- [58] T. Zhang, X. Chen, Y. Wang, Y. Wang, and H. Zhao. Mutr3d: A multi-camera tracking framework via 3d-to-2d queries. arXiv preprint arXiv:2205.00613, 2022.
- [59] H.-N. Hu, Q.-Z. Cai, D. Wang, J. Lin, M. Sun, P. Krähenbühl, T. Darrell, and F. Yu. Joint monocular 3d vehicle detection and tracking. 2019.
- [60] P. J. Huber. Robust estimation of a location parameter. *The Annals of Mathematical Statistics*, 1964.
- [61] K. Bernardin and R. Stiefelhagen. Evaluating multiple object tracking performance: The clear mot metrics. *EURASIP Journal on Image and Video Processing*, 2008, 01 2008. doi:10.1155/ 2008/246309.
- [62] K. He, X. Zhang, S. Ren, and J. Sun. Deep residual learning for image recognition. In Proceedings of the IEEE conference on computer vision and pattern recognition, pages 770–778, 2016.
- [63] H. Robbins and S. Monro. A stochastic approximation method. *The annals of mathematical statistics*, pages 400–407, 1951.
- [64] D. P. Kingma and J. Ba. Adam: A method for stochastic optimization. *arXiv preprint* arXiv:1412.6980, 2014.
- [65] X. Zhou, D. Wang, and P. Krähenbühl. Objects as points. arXiv preprint arXiv:1904.07850, 2019.
- [66] Z. Li, W. Wang, H. Li, E. Xie, C. Sima, T. Lu, Q. Yu, and J. Dai. Bevformer: Learning bird'seye-view representation from multi-camera images via spatiotemporal transformers. *arXiv* preprint arXiv:2203.17270, 2022.
- [67] Z. Pang, Z. Li, and N. Wang. Simpletrack: Understanding and rethinking 3d multi-object tracking. arXiv preprint arXiv:2111.09621, 2021.

In this appendix, we provide additional results on 3D detection performance of CC-3DT on NuScenes [9], an ablation study on the effect of different 3D detectors, technical details about the 3D estimation model, more qualitative results and a runtime analysis.

A 3D detection results on NuScenes

We evaluate the 3D detection results of CC-3DT with DETR3D [29] as 3D detector on the NuScenes validation split. As shown in Table 6, our 3D tracking framework with cross-camera motion model can also improve the overall 3D detection results. Compared to our Kalman Filter baseline (KF3D), the LSTM motion model refines the 3D estimation better and achieves higher mAP and lower mATE (mean Average Translation Error). By learning the cross-camera motion, our framework estimates more accurate object velocity and achieves lower mAVE (mean Average Velocity Error). Overall, CC-3DT improves not only 3D tracking performance but also benefits the 3D detection results.

B Effect of different 3D detectors

We evaluate the overall performance with different 3D detectors with our CC-3DT on the NuScenes dataset. In Table 7, among of all methods, our proposed CC-3DT achieves the best NDS and AMOTA when the most accurate detection results in BEVFormer [66] are used. Thus, we show that our method is robust to the 3D detector being used and that it can benefit from more accurate 3D detections.

C 3D estimation model

The 3D estimation model in CC-3DT consists of a 3D detector and an appearance feature extractor. The appearance features are extracted by the similarity head with the generated 2D bounding boxes as region proposal. We use 4 convolutional layers followed by one fully-connected layer as the similarity head following QDTrack [37, 38], and train the 3D estimation network using the same 3D detector as in QD-3DT [1].

C.1 Similarity head training

We use quasi-dense similarity learning [37, 1, 38] to train our similarity head. Given a key frame at time t, we sample a reference frame within a temporal interval n, where $n \in [-2, 2]$ for NuScenes [9] due to its low sampling frequency and $n \in [-3, 3]$ for Waymo Open [10]. For the estimated 3D bounding boxes \mathbf{b}_t , each has its corresponding 2D bounding box \mathbf{e}_t^d on the image \mathbf{I}_t^m . We optimize the appearance embedding \mathbf{f}_t^d for each 2D proposal \mathbf{e}_t^d using a multi-positive cross-entropy loss as

$$\mathcal{L}_{\text{embed}} = \log[1 + \sum_{\mathbf{p}_{t+n}^d} \sum_{\mathbf{n}_{t+n}^d} \exp(\mathbf{f}_t^d \cdot \mathbf{n}_{t+n}^d - \mathbf{f}_t^d \cdot \mathbf{p}_{t+n}^d)], \tag{8}$$

where the appearance embedding \mathbf{f}_t^d should be similar to its positive reference embeddings \mathbf{p}_{t+n}^d , and dissimilar to all its negative reference embeddings \mathbf{n}_{t+n}^d . We apply an auxiliary loss based on the cosine similarity of the appearance embedding \mathbf{f}_t^d in the key frame and its corresponding embedding in the reference frame \mathbf{f}_{t+n}^d as

$$\mathcal{L}_{\text{aux}} = \left(\frac{\mathbf{f}_t^d \cdot \mathbf{f}_{t+n}^d}{||\mathbf{f}_t^d|| \cdot ||\mathbf{f}_{t+n}^d||} - \mathbb{1}(\mathbf{e}_t^d, \mathbf{e}_{t+n}^d))^2,$$
(9)

where $\mathbb{1}(\mathbf{e}_t^d, \mathbf{e}_{t+n}^d)$ is 1 if \mathbf{e}_t^d and \mathbf{e}_{t+n}^d are matched to the same ground truth object and 0 otherwise. The overall loss for similarity head training is

$$\mathcal{L}_{\texttt{similarity}} = \lambda_{\texttt{embed}} \, \mathcal{L}_{\texttt{embed}} + \mathcal{L}_{\texttt{aux}},\tag{10}$$

and we use λ_{embed} as 0.25 for training on both datasets.

3D Detector	Motion Model	NDS \uparrow	$mAP\uparrow$	$\text{mATE}\downarrow$	$mAVE\downarrow$
DETR3D [29]	KF3D	0.4138 0.4189 0.4326	0.3244	0.6803 0.6846 0.6594	0.8545 0.8506 0.7716

Table 6: **Motion model ablation study.** 3D detection results of CC-3DT with different motion models on the NuScenes validation split.

Table 7: **Detector ablation study.** Comparison of 3D tracking performance of CC-3DT using different 3D detectors on the NuScenes validation split.

3D Detector	NDS↑	AMOTA \uparrow	AMOTP \downarrow	RECALL \uparrow	MOTA \uparrow	$\mathrm{IDS}\downarrow$
Baseline	0.3868	0.311	1.433	0.472	0.278	2536
DETR3D [29]	0.4326	0.359	1.361	0.498	0.326	2152
BEVFormer [66]	0.4781	0.429	1.257	0.534	0.385	2219

C.2 Baseline 3D detector

We develop the baseline 3D detector based on Faster R-CNN [11] as in [1]. We estimate the 3D center (x, y, z) by regressing a logarithmic depth value, and an offset from the Faster R-CNN generated 2D bounding box center to the projected 3D bounding box center. For the object confidence c, we regress the score by generating the target confidence score as an exponential of negative L1 distance between depth estimation and ground truth. We estimate the object dimensions (l, w, h) by regressing a logarithmic value, and estimate the object orientation θ following Mousavian et al. [18], *i.e.* we learn to classify the angle into 2 bins with binary cross-entropy loss and regress the residual relative to the belonging bin center. We us Huber loss [60] for the 3D box regression losses.

C.3 Different 3D detectors

As shown in Table 7, our proposed CC-3DT works with different existing 3D detectors. To extract appearance embeddings given only 3D bounding boxes, we generate the corresponding 2D bounding boxes by projecting the 3D bounding boxes to the images. We use these 2D bounding boxes to extract the appearance embedding from the image where the 3D bounding box is visible in. In addition, we use the 3D score estimated by the 3D detector as our object confidence for the motion model and only keep the boxes if the score is greater than 0.05.

C.4 3D tracker settings

We use $\mathbf{w}_{deep} = 0.5$ for the affinity matrix A and 0.5 as the matching score threshold. 0.8 is set as the score threshold to start a new track for the baseline 3D detector, while 0.1 and 0.2 are used for DETR3D [29] and BEVFormer [66] considering the higher quality of the 3D detections. We use 0.5 as the score threshold to continue a track for the baseline 3D detector and 0.05 and 0.1 for DETR3D and BEVFormer. We keep 10 frames for the tracks and 1 frame for the backdrops. Because we use lower score threshold for DETR3D and BEVFormer 3D detectors, we do not keep the backdrops for them. Following [37, 1, 38], we apply 0.8 as the momentum to update the appearance features inside the tracks We use 0.7 and 0.3 2D IoU threshold for duplicate removal on each camera for the new detections and the backdrops.

D Runtime analysis

We provide a breakdown of the runtime of our pipeline in Table 8. We measure the runtime using a single RTX 3090 graphics card at batch size 1 on the NuScenes dataset. One batch element consists of 6 images at 900×1600 pixel resolution. Note that the setup can differ between datasets and that this may affect the runtime, depending on how many images need to be processed simultaneously. We compare the runtime of our LSTM motion model with the Kalman Filter (KF3D) baseline, and find that the LSTM is slower (0.072s vs. 0.016s). However, we observe that the majority of the total

Table 8: **Runtime analysis.** We analyse the contribution of the different components in our pipeline to the total runtime in seconds on the NuScenes dataset. We measure the runtime of processing a complete sample consisting of 6 images at full resolution (900×1600 pixels).

Motion model	3D Detection	Appearance feature	Data association	Motion model Tot	tal
KF3D	0.381	0.002	0.037	0.016 0.44	
LSTM	0.381	0.002	0.029	0.072 0.44	

runtime is occupied by the 3D detection method, while our data association and motion modeling is responsible only for a minor part of the total runtime. We ablate the effect of using different detectors with our method in section B. Note that the motion model used affects the association results, which influences the runtime of the data association.

E Qualitative results

We show qualitative results on the Waymo Open and NuScenes datasets in Figure 3, Figure 4 and Figure 5, respectively. We plot the 3D bounding boxes in the image view and depict object identity as box color. For NuScenes, we provide both front and back cameras results and show that our CC-3DT can associate the objects across camera borders.



Figure 3: Qualitative results of our tracker on the Waymo Open validation split. Note the consistent identity of objects moving along camera borders.




Figure 4: Qualitative results of our tracker on the front camera of the NuScenes validation split. Note the consistent identity of objects moving along camera borders.




Figure 5: Qualitative results of our tracker on the back cameras of the NuScenes validation split. Note the consistent identity of objects moving along camera borders.