SLAN: Self-Locator Aided Network for Cross-Modal Understanding

Jiang-Tian Zhai^{1*†}

Qi Zhang^{2*} Tong Wu² Xing-Yu Chen² Bo Ren² Ming-Ming Cheng¹ CS, Nankai University¹ Tencent Youtu Lab² Jiang-Jiang Liu^{1†}

scok30@sina.com, {labyrinth7x, clinene0322, j04.liu}@gmail.com


{townswu,timren}@tencent.com,cmm@nankai.edu.cn

Abstract

Learning fine-grained interplay between vision and language allows to a more accurate understanding for Vision-Language tasks. However, it remains challenging to extract key image regions according to the texts for semantic alignments. Most existing works are either limited by textagnostic and redundant regions obtained with the frozen detectors, or failing to scale further due to its heavy reliance on scarce grounding (gold) data to pre-train detectors. To solve these problems, we propose Self-Locator Aided Network (SLAN) for cross-modal understanding tasks without any extra gold data. SLAN consists of a region filter and a region adaptor to localize regions of interest conditioned on different texts. By aggregating cross-modal information, the region filter selects key regions and the region adaptor updates their coordinates with text guidance. With detailed region-word alignments, SLAN can be easily generalized to many downstream tasks. It achieves fairly competitive results on five cross-modal understanding tasks (e.g., 85.7% and 69.2% on COCO image-to-text and text-to-image retrieval, surpassing previous SOTA methods). SLAN also demonstrates strong zero-shot and fine-tuned transferability to two localization tasks.

1. Introduction

Recent years have witnessed growing interest in exploring relationships between vision and language modalities. A wide range of applications have been boosted by its rapid development, such as multi-modal search engines [4, 8, 10] and recommender systems [7, 29, 30]. It motivates researchers to find semantic correspondence between two modalities and bridging their visual-semantic discrepancy. Some earlier works [12, 13, 21, 27] focused on learning joint embeddings for these two modalities, while more recent



(c) Object Detection

(d) Phrase Grounding

Figure 1. Visualization on four different tasks. We visualize the activation map for text-to-image retrieval task in (a). As for the caption task in (b), we visualize regions selected by our model. Besides cross-modal understanding task, SLAN can transfer to localization tasks, shown in (c) and (d), and we list the confidence score for each region.

ones [14, 22, 41] have turned to considering latent visionlanguage alignments at the level of regions and words.

In order to achieve fine-grained cross-modal alignments, some works [17, 18, 23] use object detectors to extract key regions in images. Treated as black boxes, the detectors only support for fixed vocabulary object detection. Meanwhile, the extracted regions cannot adapt to different text information due to the freezing parameters of the detectors. To alleviates the problem, VinVL [41] applies a pre-trained object detector with more than 2000 classes and attributes to enrich local visual representations. However, the extended label set still limits the perceptive capability of object detectors for cross-modal understanding compared to free-form text from real-world scenes.

Recently, more works have attempted to apply learn-

^{*}Indicates equal contributions.

[†]Work done when interning at Tencent Youtu Lab.

able region locators for cross-modal tasks, which extract regions of interest conditioned on different texts. Unlike previous methods using frozen object detectors, MDETR [14] builds an end-to-end framework on datasets with region-to-word annotations. GLIP [22] directly proposes grounded language-image pre-training for learning object-level, language-aware, and semantic-rich visual representation. These methods demonstrate their effectiveness in cross-modal reasoning by introducing trainable locators. However, in order to supervise the training of locators, these methods require a certain amount of region-toword grounding annotations (gold data), which are based on burdensome and expensive annotation efforts. It limits their applications on existing larger scale of cross-modal datasets which have abundant but coarse-grained image and text pairs.

To address the problems above, we propose Self-Locator Aided Network (SLAN) for cross-modal understanding. The designed self-locator is capable of accurately locating regions of interest based on different texts. Specifically, the self-locator consists of a region filter to select important regions and a region adaptor to update coordinates of regions with text guidance. By incorporating the self-locator into our framework, SLAN performs context-aware region extraction and cross-modal feature fusion. Moreover, SLAN is trained solely on datasets with paired images and texts, making it scalable to larger pre-training settings for further performance improvements. With fine-grained region-word alignments, SLAN has a more detailed understanding of interactions in vision and language modalities.

To sum up, our contributions have four aspects:

- We propose a framework termed SLAN to capture fine-grained interplay between vision and language modalities. A self-locator is introduced to perform text-guided region adaptation, enabling dynamic region-word alignments for cross-modal understanding tasks.
- We demonstrate that SLAN can be easily applied to large-scale pre-training on cross-modal datasets, because it is free from training with gold data.
- We naturally generalize SCAN to some localization tasks, such as object detection and phrase grounding, due to its ability to locate key regions in images.
- Experiments on five cross-modal understanding and two localization tasks demonstrate the effectiveness of our method. For example, SLAN achieves state-ofthe-art performance on COCO image-text retrieval.

2. Related Work

2.1. Vision-language Task

Many efforts have been made to explore relationships between visual and textual modalities, then apply the knowledge to various downstream multi-modal tasks. Some previous methods propose loss functions and network structure to learn semantic vision-language alignments. DeViSE [11] first introduces a linear layer to unify image and text embeddings. TBNN [31] learns cross-modal features and applies contrastive losses. The instance loss is introduced in [42] to train the dual encoder. Other methods introduce some prior tools or knowledge to assist the image-text matching analysis. For example, SGG [35] considers the internal relations between visual regions and compares them with the text structure. ViSTA [9] applies OCR [3] to extract text from images for richer cross-modal labels.

In recent years, a prevailing direction applies crossmodal pre-training on some larger datasets. CLIP [27] pre-trains with 400M image-text pairs collected from the web, building global relations between images and texts. BLIP [20] benefits from large-scale web data by filtering out noisy ones, and performs vision-language understanding and generation tasks. Beit-3 [32] adopts mask-then-predict self-supervised training on large-scale monomodal data (*i.e.*, images, and texts) and multi-modal data (*i.e.*, imagetext pairs) to learn internal cross-modal dependencies.

Aside from these attempts, exploring local relations between words in text and objects in the image works efficiently in cross-modal pre-training. It helps localize more accurate objects according to corresponding words, and provides cues for downstream tasks.

2.2. Localization for Vision-language Task

There are two kinds of methods whose differences are whether the detection module are frozen or trained to adapt to cross-modal tasks. The first kind introduces a frozen object detector to extract detailed visual representations. SCAN uses Faster R-CNN pre-trained on Visual Genomes to choose key regions for matching with word embeddings. Instead of using a traditional object detector trained with relatively few classes and data, some later works (e.g., VinVL [41], Oscar [23]) increase the number of detection labels and introduce some attribute information to complement previous visual concepts.

The other kind relies on fine-grained annotations of the cross-modal dataset to perform pre-training. MDETR [14] introduces a modulated detector with multi-modal datasets, which have precise alignments between phrases in text and objects in the images. GLIP [22] applies grounded pre-training to learn object-level, language-aware, and semantic-rich visual representations. These methods link object detection with phrase grounding (region-word align-

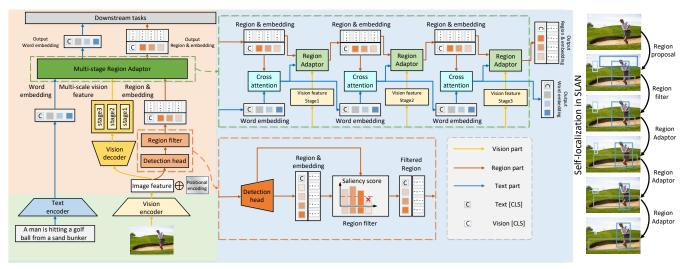


Figure 2. Overall framework of our proposed SLAN, consisting of two unimodal encoders for embedding images and text and a self-locator for fine-grained region-word alignments. The self-locator performs saliency prediction with a region filter and progressive regression with a region adaptor. The learned vision and language features with cross-modal awareness are used for downstream tasks.

ments), enabling models to learn from richer semantic knowledge from both modalities. However, these methods require cross-modal data with fine-grained annotations, limiting their application on larger-scale pre-training settings.

3. SLAN

We will introduce our proposed SLAN in this section. As shown in Figure 2, our framework consists of three components, two unimodal encoders and a self-locator. We first briefly introduce two unimodel encoders. Then we introduce the detailed structures of SLAN which adaptively select informative regions with text guidance. Finally, we list our pre-training objectives.

3.1. Unimodal Encoding

We introduce the vision and text encoder to learn visual and textual representations with D dimensions. For text feature extraction, we use BERT [15] as our text encoder, encoding words into a shared semantic space. A text [CLS] token is added to word embeddings to summarize the whole sentence. For image feature extraction, we encode images and obtain the vision feature map V with high-level semantics.

3.2. Self-locator for Cross-modal Understanding

Since fine-grained region-word alignments are important for cross-modal relation exploration, our self-locator is built on DETR [5] to output original regions. Region embeddings are extracted from the feature map V. A vision [CLS] token is then obtained from global average pooling of region embeddings. Different from most traditional object detection tasks that use the pre-defined label set, cross-modal tasks usually have a wider vocabulary and free-form textual expressions. Therefore, our self-locator is adapted to introduce a region filter for region saliency prediction and a region adaptor for progressive region regression for cross-modal tasks. By replacing fixed vocabulary prediction with region saliency prediction, our self-locator assigns each region a saliency score to estimate the probability that the region is useful for the alignment process. For traditional detection settings, the regression targets are annotated region coordinates. Since there is no grounding (gold) annotations in our setting, we propose progressive region regression supervised by a weighted summation of updated regions.

3.2.1 Vision Decoder: Pyramid Feature Extraction

Our proposed self-locator is designed for regression in a coarse-to-fine manner, requiring visual features of multiscale and pyramid hierarchy. Considering these characteristics, we adopt a vision decoder after the global visual feature to extract multi-scale feature maps. Let F_i $(i \in 1, 2, ..., L)$ denotes the *i*-th level of decoder features separately, where L is the number of layers of the self-locators. Then F_i is fed to the *i*-th level of self-locator regression.

3.2.2 Region Filter: Region Saliency Prediction

When describing images, people usually focus on limited salient regions in the images. However, original detection models (e.g., DETR) output a relatively large number of region proposals (e.g., 100) for images, which are

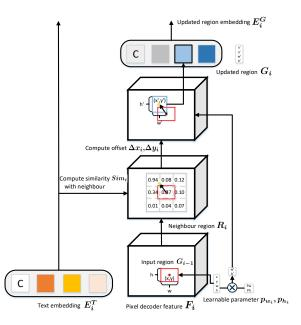


Figure 3. Illustration of one level of the region adaptor to update each region's coordinate with text guidance. We use the feature map from vision decoder to extract region embeddings and explore latent region-word alignments.

mostly redundant for text descriptions. If we directly select all detected regions, it will lead to unnecessary computational cost and might cause the model to learn some meaningless region-to-word pairs. The strategy to control the maximum number of selected regions. The strategy is as follows: (a) Normalize all saliency scores of these regions. After this process, the scores are represented as $S = \{S_1, ..., S_k\}, S_i \in \mathbb{R}$, with the maximum value of 1. (b) Sort these regions in descending order according to their saliency scores. (c) Select regions with saliency scores above the threshold $h(S_i > h)$. (d) If the number of selected regions is greater than hyper-parameter T, the selflocator picks the first T regions. Finally, we weight region embeddings by the scores.

3.2.3 **Region Adaptor: Progressive Region Regression**

This module aims at adjusting the coordinates of proposed regions to align with words with the same semantics. The difficulty comes from no annotated text-referenced regions as ground truths. We transform this problem into the L cascaded coarse-to-fine progressive regression. We set L to 3 in default. As shown in Figure 3, the i-th level of the region regression receives three inputs: word embeddings $E_{i-1}^T \in \mathbb{R}^{N^T \times D}$, region embeddings $E_{i-1}^G \in \mathbb{R}^{N^G \times D}$ with their coordinates $G_i \in \mathbb{R}^{N^G \times 4}$, and a global decoder feature map $F_i \in \mathbb{R}^{H_i \times W_i \times D}$, where N^T and N^G denotes the number of words and selected regions respectively.

- **Input:** Image x, region embeddings E_0^G , text embeddings E_0^T , pyramid feature map F_i , neighbour size (NH_i, NW_i) , total region regression layers L.
- **Output:** Updated regions G_{out} , region supervision on detection head \overline{G} , visual token v_{cls} , textual token t_{cls} .
- 1: $G_0, S, E_0^G \leftarrow \text{Detection}(x)$
- 2: $G_0, E_0^G \leftarrow$ Region Saliency Prediction (G_0, S, E_0^G)
- 3: for $i \in \{1, 2, ..., L\}$ do
- $E_i^G, E_i^T \leftarrow \text{Cross attention}(E_{i-1}^G, E_{i-1}^T)$ 4:
- $R_i \leftarrow (NH_i, NW_i)$ 5:
- $E_i^{Ne} \leftarrow \text{Neighbour Embedding}(R_i, G_{i-1})$ $Sim_i \leftarrow \text{Similarity}(E_i^{Ne}, E_i^T)$ 6:
- 7:
- $\Delta x_i, \Delta y_i \leftarrow Offset(Sim_i)$ 8:
- p_{w_i}, p_{h_i} are learnable parameters. 9:
- $\begin{array}{l} G_i \leftarrow \text{Update}(G_{i-1}, \Delta x_i, \Delta y_i, p_{w_i}, p_{h_i}) \\ E_i^G \leftarrow \text{Embedding}(G_i, f_i) \end{array}$ 10:
- 11:
- 12: end for
- 13: $v_{cls}, t_{cls} \leftarrow \text{ExtractCLS}(E_{out}^G, E_{out}^T)$ 14: $G_{out} \leftarrow G_L, \ \overline{G} \leftarrow (\sum_{i=1}^L G_i)/L$

We describe the procedure for progressive region regression in Algorithm 1. The cross-modality multi-head attention layers fuse region and word embeddings and model their interactions as follows:

$$Attn = \frac{E_{i-1}^G E_{i-1}^{T^{\top}}}{\sqrt{D}}$$

$$E_i^G = Softmax(Attn)E_{i-1}^T, \qquad (1)$$

$$E_i^T = Softmax(Attn^{\top})E_{i-1}^G$$

where D denotes the dimension of embeddings. With crossmodal semantics, the updated vision-aware word embeddings E_i^T are able to guide region coordinate updates by searching for highly correlated regions around the original one. Specifically, the neighborhood of the region q =(x, y, w, h) is defined as a region of size (NH_i, NW_i) centered on it, where NH_i and NW_i are pre-defined parameters for the *i*-th level in region regression. And the neighborhood is split to $K \times K$ regions to compute region-word similarities, as shown in Figure 3, where each region embedding is extracted with RoIAlign and average pooling from F_i . With different response scores to words, neighbor regions aggregate context information to the central one. The coordinate update for the central region is in the form of weighted summation of coordinates of neighbor center points as follows:

$$w' = p_w w, \quad h' = p_h h,$$

$$x' = x + \Delta x, \quad y' = y + \Delta y,$$

$$\Delta x = \sum_{j=0}^{K^2 - 1} s_j H_j(\lfloor \frac{j}{K} \rfloor - \lfloor \frac{K}{2} \rfloor),$$

$$\Delta y = \sum_{j=0}^{K^2 - 1} s_j W_j((j \mod K) - \lfloor \frac{K}{2} \rfloor),$$
(2)

where $\lfloor \cdot \rfloor$ is the round down operation, p_w and p_h are learnable parameters, and s_j is the maximum similarity between the embedding of the *j*-th neighbor region and all word embeddings.

For each original region g, let g_i denotes the updated version after the *i*-th layer of region regression. We take the average of them as the ground truth and apply the L_1 and GIoU regression loss:

$$\overline{g} = \frac{\sum_{i=1}^{L} g_i}{L} \qquad (3)$$
$$\mathcal{L}_{reg}(g) = \mathcal{L}_{L1}(g, \overline{g}) + \mathcal{L}_{GIoU}(g, \overline{g})$$

3.3. Pre-training Objectives with SLAN

Our SLAN pretrains on image-text pairs and learns finegrained region-word alignments, supervised by three common losses.

Image-Text Matching Loss (ITM) predicts whether a given image-text pair is positive or not, which can be viewed as a binary classification problem. The visual and textual [CLS] tokens (v_{cls}, t_{cls}) are concatenated and sent to a linear layer f_c . The ITM loss is formalized as follows:

$$\mathcal{L}_{itm}(I,T) = H(f_c(cat(v_{cls}, t_{cls})), y_{v,t}), \qquad (4)$$

where $y_{v,t}$ denotes the matching relation (1 for matched and 0 for unmatched), and *H* is the cross-entropy loss for classification. We directly select positive pairs from the dataset and build hard negative samples with batch sampling, following ALBEF [21].

Image-Text Contrastive Loss (ITC) ensures that visual and textual embeddings share the same semantic space and the positive (matched) image-text pairs are pulling closer than negative (unmatched) ones. We use two queues I_q, T_q to save the latest visited image and text samples. For each image-text pair (I, T), the softmax-normalized cross-modal similarity is computed as as:

$$p_{i2t}(I,T,T_q) = \frac{exp(sim(I,T)/\tau)}{\sum_{T'\in T_q} exp(sim(I,T')/\tau)},$$

$$p_{t2i}(T,I,I_q) = \frac{exp(sim(T,I)/\tau)}{\sum_{I'\in I_q} exp(sim(T,I')/\tau)},$$
(5)

where τ is a temperature parameter and $sim(\cdot)$ measures cross-modal similarity, which is implemented by the dot

product between image and text embeddings. Following ALBEF [21], we compute ITC loss as:

$$\mathcal{L}_{itc}(I,T) = -log(p_{i2t}(I,T,T_q)) - log(p_{t2i}(T,I,I_q)).$$
(6)

Language Modeling Loss (LM) encourages the model to predict masked words with context information. We randomly mask 15% text tokens and apply the masked language modeling loss as follows:

$$\mathcal{L}_{lm}(I,T) = H(p_{mask}(I,T), y_{mask}), \tag{7}$$

where y_{mask} denotes the masked word to predict and $p_{mask}(I,T)$ is its predicted probability.

The full pre-training objective is the combination of the downstream loss and our constraint on progressive region regression, computed as follows:

$$\mathcal{L}_{all} = \mathcal{L}_{ds} + \mathcal{L}_{reg} \tag{8}$$

where \mathcal{L}_{all} is the downstream loss and \mathcal{L}_{reg} denotes the summation of the regression loss in Equation 3 for all regions.

$$\mathcal{L}_{ds}(I,T) = \mathcal{L}_{itm}(I,T) + \mathcal{L}_{itc}(I,T) + \mathcal{L}_{lm}(I,T).$$
(9)

4. Experiments

We first pre-train our method on a combined dataset of 14M image-text pairs from five datasets: COCO [24], Visual Genome [16] (excluding COCO images), Conceptual Captions [6], Conceptual [6], and SBU Captions [25]. The data statistics are described in supplementary. We evaluate the proposed SLAN by comparing it to other state-of-theart cross model methods on several downstream tasks. The ablation studies are further conducted to study how each component of our method influences the performance.

4.1. Implementation Details

We choose $BERT_{base}$ [15] as our text encoder, which is initialized from HuggingFace [34]. For the vision encoder, we explore four options: one is the CNN model ResNet50, and three kinds of ViT: ViT-Base, ViT-Large and ViT-Huge, which are all random initialized. As for the neighbour size for each region adaptor, we use a ratio r_i to denote them: $(NH_i, NW_i) = (r_iH_i, r_iW_i)$, where $r_1, r_2, r_3 = 1, 0.5, 0.25$, respectively. We pre-train SLAN for 20 epochs. For different options of the vision encoder, the batch size is set to 1280, 960, 640, 640 for ResNet50, Vit-B, Vit-L and Vit-H, respectively. The AdamW optimize is adopted with the initial learning rate 3e-4, and the learning rate is linearly decayed to 0. We resize the input images to 224×224 .

Method		Zero-shot				Fine-tune							
Method	# Images	Im	age \rightarrow	Text	Te	$xt \rightarrow Ir$	nage	Im	age \rightarrow	Text	Te	$xt \rightarrow Ir$	nage
		R@1	R@5	R@10	R@1	R@5	R@10	R@1	R@5	R@10	R@1	R@5	R@10
ALIGN [21]	1.8B	88.6	98.7	99.7	75.7	93.8	96.8	95.3	99.8	100.0	84.9	97.4	98.6
FILIP [38]	300M	89.8	99.2	99.8	75.0	93.4	96.3	96.6	100.0	100.0	87.1	97.7	99.1
BLIP [20]	14M	94.8	99.7	100.0	84.9	96.7	98.3	96.6	99.8	100.0	87.2	97.5	98.8
BEIT-3 [32]	21M	94.9	99.9	100.0	81.5	95.6	97.8	98.0	100.0	100.0	90.3	98.7	99.5
Ours	14M	96.0	100.0	100.0	86.1	97.0	98.5	98.1	100.0	100.0	90.2	99.0	99.6

Table 1. Comparison with state-of-the-art image-text retrieval methods on Flickr30k. We use Recall@k scores as the evaluation metric under zero-shot and fine-tuning settings.

Method	Pre-training	Retrieval	I(COCO)	C	aption	(COCO))	VQA(V	VQAv2)	NLVF	R(NLVR2)
Method	Data	I2T R@1	T2I R@1	B@4	Μ	С	S	test-dev	test-std	dev	test-P
Oscar [23]	6.5M	73.5	57.5	37.4	30.7	127.8	23.5	73.6	73.8	79.1	80.3
VinVL [41]	8.85M	75.4	58.8	38.5	30.4	130.8	23.4	76.5	76.6	82.6	83.9
SimVLM [33]	1.8B	-	-	40.6	33.7	143.3	25.4	80.0	80.3	84.5	85.1
GLIPv2-H [40]	16M	-	-	-	-	131.0	-	74.6	74.8	-	-
CoCa [39]	4.8B	-	-	40.9	33.9	143.6	24.7	82.3	82.3	86.1	87.0
BLIP [20]	14M	82.4	65.1	40.4	-	136.7	-	78.2	78.3	82.1	82.2
Ours	14M	85.7	69.2	43.7	34.1	144.3	25.6	83.4	83.5	90.4	91.3

Table 2. Comparison on more downstream tasks. For COCO retrieval, I2T and T2I represent image to text and text to image retrieval task, respectively. For COCO image captioning, we report BLEU@4 (B@4), METEOR (M), CIDEr (C), and SPICE (S) on the Karpathy test split. For VQA, we evaluate the vqa-score on VQAv2 test-dev and test-standard (test-std) splits. For NLVR, we report accuracy on NLVR2 development set (dev) and public test set (test-P).

4.2. Comparison on The Downstream Tasks

We compare our approach with state-of-the-art methods on five challenging cross-modal understanding tasks, including image-text retrieval, image captioning, visual question answering, natural language visual reasoning, zeroshot video-text retrieval. Besides, we transfer our method to two localization tasks: object detection and phrase grounding. The default vision encoder is Vit-Huge, if not specified.

4.2.1 Image-Text Retrieval

Given an image, the task expects to retrieve the corresponding text from the text gallery through the input image, and vice versa. We evaluate our method on Flickr30k [26] under zero-shot and fine-tune settings with Karpathy split and the performance is evaluated in terms of Recall@k. The comparative results are shown in Table 1. Specifically, on the same pre-training setting, SLAN also outperform BLIP [20] by 3.3% in average recall@1 on COCO. This performance gain explains the efficiency of learning finegrained alignments from coarse annotations.

4.2.2 Image Captioning

Given an input image, this task generates a sentence description to describe the image in detail. We use COCO Karpathy split to fine-tune and evaluate our method. Our

Method	R@1↑	$R@5\uparrow$	R@10 \uparrow	$MdR\downarrow$
ClipBERT [19]	22.0	46.8	59.9	6
VideoCLIP [36]	30.9	55.4	66.8	-
FiT† [2]	43.3	65.6	74.7	2
BLIP† [20]	43.3	65.6	74.7	2
Ours†	46.8	70.5	83.6	1.5

Table 3. Comparisons with state-of-the-art methods for text-video retrieval on the 1k test split of the MSRVTT [37] dataset. †denotes the zero-shot settings, while others are fine-tuned ones.

SLAN outperforms most previous methods under this efficient setting, as shown in Table 2.

4.2.3 Visual Question Answering

Visual Question Answering (VQA) [1] requires the model to predict an answer from an image and a question. We follow [20] and treat VQA as an open-ended questiongeneration task. We fuse the image embedding with the question embedding and send them to the question decoder to get the result. As shown in Table 2, SLAN outperform other method by at least 1.1% on VQAv2 test-dev and teststd with less or equal pre-training data.

Mathad	Method Backbone	ne Params(M)	Pretrain Data(M)		Object Detection(COCO)		Phrase Grounding(Flickr30k		(Flickr30k)
Wiethod			Image-Text	Region-Word	Zero-shot	Fine-tune	R@1	R@5	R@10
DETR [5]	ResNet50	42	0	0	-	42.0	-	-	-
MDETR [14]	ResNet101	185	0	0.2	-	-	84.3	93.9	95.8
GLIP [22]	Swin-Large	430	24	3	49.8	60.8	87.1	96.9	98.1
GLIPv2 [40]	Swin-Huge	870	16	3	-	60.2	87.7	97.3	98.5
Ours	ResNet50	322	14	0	46.9	59.2	86.8	96.6	97.4
Ours	Vit-Base	383	14	0	47	59.6	87.4	96.9	98.2
Ours	Vit-Large	601	14	0	48.5	60.5	89.1	98.0	98.9
Ours	Vit-Huge	929	14	0	50.1	63.5	90.6	98.6	99.3

Table 4. Comparison on two localization tasks: Object Detection on COCO and Phrase Grounding on Flickr30k. The pre-training data covers: image-text pairs and word-specific region annotations. we evaluate zero-shot and fine-tune settings on object detection. We use recall@k scores to evaluate phrase grounding task.

Trainable	Adaptor	COCO		Flick	r30k
Detector	Number	TR@1	IR@1	TR@1	IR@1
×	0	68.5	53.5	85.0	74.1
~	0	69.1	53.8	86.7	76.2
~	1	70.0	57.2	88.3	77.4
~	2	70.8	57.5	88.7	78.1
~	3	72.1	58.3	90.3	78.9

Table 5. Effect of training detection module and region adaptor. \bigstar in the first coloum denotes applying a frozen detection module and no self-locator. TR@1 and IR@1 denote recall@1 of image to text and text to image retrieval. To evaluate the effect of the self-locator against a frozen detection module, we load the pre-trained weight from COCO Detection to compare with our method for line 1. The remaining experiments train from scratch. We use Vit-Base as the vision encoder.

Thrashold	CO	CO	Flickr30k		
Threshold	TR@1	IR@1	TR@1	IR@1	
-	69.4	54.1	85.9	74.7	
-	70.6	56.8	87.5	77.3	
0.3	71.2	57.6	89.1	78.2	
0.5	72.1	58.3	90.3	78.9	
	0.12	Threshold TR@1 - 69.4 - 70.6 0.3 71.2	- 69.4 54.1 - 70.6 56.8 0.3 71.2 57.6	Threshold TR@1 IR@1 TR@1 - 69.4 54.1 85.9 - 70.6 56.8 87.5 0.3 71.2 57.6 89.1	

Table 6. Different settings of the region filter.

4.2.4 Natural Language Visual Reasoning

Natural Language Visual Reasoning (NLVR2) [28] measures whether a sentence describes a pair of images. We extract the image and text embeddings from the image-text input, which are fused by a cross-attention layer. We use a binary classification module to predict their relations. As shown in Table 2, our results surpass others by a large margin, showing the importance of learning fine-grained crossmodal alignments.

4.2.5 Zero-shot Video-Text Retrieval

Besides the image-text tasks mentioned above, our method can generalize to the video-text retrieval task. We randomly

select m frames of the video input and concatenate them to get an image-text sequence, then we feed them directly into our image-text retrieval model. The performance in Table 3 is comparable to others, demonstrating the crossmodal knowledge learned in our method is semantic-rich.

4.2.6 Localization Tasks

We conduct two localization tasks: object detection on COCO, and phrase grounding on Flickr30k. For the text input on the object detection task, we use a prompt composed of concatenated labels of COCO (e.g. detect: person, bicycle, car, ..., toothbrush). We adopt the output from the last layer of the Table 4 has exciting results about SLAN on localization tasks. For example, in the task of object detection with Vit-Base as the backbone, SLAN achieves comparable results to GLIP using a larger backbone and 3M gold data, i.e., Swin-Large, only slightly worse on object detection task, but still slightly better on grounding task. When applying a larger backbone Vit-Huge, our method significantly outperforms all comparison methods.

4.3. Ablation Study

4.3.1 Effect of Self-locator

Importance of learnable detection module. As shown in the first row of Table 5, we replace our self-locator with a frozen detector pre-trained on COCO Detection, and the second row is the result of our learnable detector. We do not load the detector with pre-trained weights, but only finetune on the downstream task datasets. Our method improves on average about 0.5% and 2% on COCO and Flickr30k's image-to-text and text-to-image retrieval tasks, respectively. Number of region adaptors for region regression. The region adaptor performs progressive regression on the regions output by the detector to provide more accurate region localization for cross-modal understanding tasks. As shown in Table 5, as the number of region adaptors increases from

M - 411	Deelshaara	D		COCO		
Method	Васкоопе	Params(M)	FLOPS(G)	TR@1	IR@1	
BLIP	Vit-Base	370	558	81.9	64.3	
BLIP	Vit-Large	810	1594	82.4	65.1	
Coca	Vit-Huge	2100	4103	83.0	65.5	
Beit-3	Vit-Huge	1900	-	84.8	67.2	
Ours	ResNet50	322	324	85.1	68.9	

Table 7. Comparison of model parameter and FLOPS on crossmodal retrieval task. The FLOPS is calculated with the image of 384x384 resolution. The Backbone denotes the vision encoder.

0 to 3, the retrieval performance can be significantly improved by an average of more than 3%.

Region filter for saliency prediction. Table 6 illustrates how the region filter affects the performance on COCO and Flickr30k retrieval tasks. Learnable detector is trained from scratch and the number of region adaptors is set to 3. The first and second rows show that when the regions are sorted by saliency score and selected by a certain number, we can achieve an performance gain of 2% on each dataset. When using the saliency score threshold, our region filter is able to remove redundant regions that negatively affect crossmodal adaptation with higher performance.

4.3.2 Computational Cost

Table 7 illustrates the computational cost of our method and other state-of-the-art methods. Our method has the smallest amount of parameters and FLOPS because in this experiments our vision backbone is a relatively lightweight ResNet50. However, our retrieval performance significantly outperforms other methods. As far as our concerned, our method is efficient and high-performance.

4.4. Visualization Analysis

4.4.1 Text-guided Region Adaptation

As shown in Figure 4, our region adaptor produces textspecific results with relatively high confidence. When we change the detailed description of the sentence, e.g., "a man in a red coat" to "a man in black pants", the interesting phenomenon is that the attention regions of our self-locator are also shifted accordingly with relatively high confidence.

4.4.2 Region adaptation during training phases

SLAN learns to localize accurate regions given input sentences. As illustrated in Figure 5, as training progresses, the regions of interest outputed by our model gradually become accurate. This demonstrates that our model can be trained without grounding annotation and can gradually learn finegrained image-text alignment information.

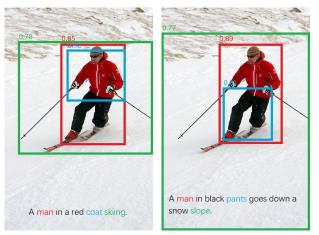


Figure 4. Illustration of text-specific region adaptation. We colorize three words per sentence and use the corresponding colors to mark the regions with the highest matching scores. This denotes the interpretable region adaptation of our method, which brings fine-grained cross-modal feature fusion for downstream tasks.




Figure 5. Visualization of region proposal during pre-training. The numbers under images denote the relative training duration, where 1 represents the whole pre-training procedure. The referenced text is "A man in a green shirt is doing the trick on a skateboard."



Figure 6. Coarse-to-fine process of the region adaptation. We also list the matching score between the regions and counterpart words.

4.4.3 Coarse-to-fine Region Adaptation

To verify the calibration effect of region adaptation, we visualize an image with its text in Figure 6. Model locates more accurate regions of interest with higher similarity scores after three levels of region adaptor. This shows that our self-locator hierarchically refines the related regions of provided words.

5. Conclusions and Future Work

In this paper, we present the Self-Locator Aided Network (SLAN), which incorporates the self-locator to adapt proposed regions for cross-modal alignments without extra grounding (region-to-word) annotations. Experimental results show that our method achieves a strong performance on many cross-modal understanding tasks. Besides, the self-locator can also be transferred to some localization tasks, and demonstrates its potential on them. We hope SLAN provides a new direction for learning finegrained cross-modal alignments without relying on expensive grounding annotations.

References

- Stanislaw Antol, Aishwarya Agrawal, Jiasen Lu, Margaret Mitchell, Dhruv Batra, C Lawrence Zitnick, and Devi Parikh. Vqa: Visual question answering. In *ICCV*, 2015. 6
- [2] Max Bain, Arsha Nagrani, Gül Varol, and Andrew Zisserman. Frozen in time: A joint video and image encoder for end-to-end retrieval. In *ICCV*, 2021. 6
- [3] Ali Furkan Biten, Ruben Tito, Andres Mafla, Lluis Gomez, Marçal Rusinol, Ernest Valveny, CV Jawahar, and Dimosthenis Karatzas. Scene text visual question answering. In *ICCV*, 2019. 2
- [4] Yue Cao, Mingsheng Long, Jianmin Wang, and Shichen Liu. Collective deep quantization for efficient cross-modal retrieval. In AAAI, 2017. 1
- [5] Nicolas Carion, Francisco Massa, Gabriel Synnaeve, Nicolas Usunier, Alexander Kirillov, and Sergey Zagoruyko. End-toend object detection with transformers. In *ECCV*, 2020. 3, 7, 12
- [6] Soravit Changpinyo, Piyush Sharma, Nan Ding, and Radu Soricut. Conceptual 12m: Pushing web-scale image-text pretraining to recognize long-tail visual concepts. In *CVPR*, 2021. 5
- [7] Hui Chen, Guiguang Ding, Xudong Liu, Zijia Lin, Ji Liu, and Jungong Han. Imram: Iterative matching with recurrent attention memory for cross-modal image-text retrieval. In *CVPR*, 2020. 1
- [8] Kan Chen, Trung Bui, Chen Fang, Zhaowen Wang, and Ram Nevatia. Amc: Attention guided multi-modal correlation learning for image search. In *CVPR*, 2017. 1
- [9] Mengjun Cheng, Yipeng Sun, Longchao Wang, Xiongwei Zhu, Kun Yao, Jie Chen, Guoli Song, Junyu Han, Jingtuo Liu, Errui Ding, et al. Vista: Vision and scene text aggregation for cross-modal retrieval. In CVPR, 2022. 2
- [10] Benjamin Elizalde, Shuayb Zarar, and Bhiksha Raj. Cross modal audio search and retrieval with joint embeddings based on text and audio. In *ICASSP*, 2019. 1
- [11] Andrea Frome, Gregory S Corrado, Jonathon Shlens, Samy Bengio, Jeffrey Dean, Marc'Aurelio Ranzato, and Tomas Mikolov. Devise: A deep visual-semantic embedding model. In *NIPS*, 2013. 2
- [12] Zhe Gan, Yen-Chun Chen, Linjie Li, Chen Zhu, Yu Cheng, and Jingjing Liu. Large-scale adversarial training for visionand-language representation learning. *NIPS*, 2020. 1
- [13] Chao Jia, Yinfei Yang, Ye Xia, Yi-Ting Chen, Zarana Parekh, Hieu Pham, Quoc Le, Yun-Hsuan Sung, Zhen Li, and Tom Duerig. Scaling up visual and vision-language representation learning with noisy text supervision. In *ICML*. 1
- [14] Aishwarya Kamath, Mannat Singh, Yann LeCun, Gabriel Synnaeve, Ishan Misra, and Nicolas Carion. Mdetrmodulated detection for end-to-end multi-modal understanding. In *ICCV*, 2021. 1, 2, 7, 13
- [15] Jacob Devlin Ming-Wei Chang Kenton and Lee Kristina Toutanova. Bert: Pre-training of deep bidirectional transformers for language understanding. In NAACL-HLT, 2019. 3, 5

- [16] Ranjay Krishna, Yuke Zhu, Oliver Groth, Justin Johnson, Kenji Hata, Joshua Kravitz, Stephanie Chen, Yannis Kalantidis, Li-Jia Li, David A Shamma, et al. Visual genome: Connecting language and vision using crowdsourced dense image annotations. *IJCV*, 2017. 5
- [17] Chia-Wen Kuo and Zsolt Kira. Beyond a pre-trained object detector: Cross-modal textual and visual context for image captioning. In *CVPR*, 2022. 1
- [18] Kuang-Huei Lee, Xi Chen, Gang Hua, Houdong Hu, and Xiaodong He. Stacked cross attention for image-text matching. In ECCV, 2018. 1
- [19] Jie Lei, Linjie Li, Luowei Zhou, Zhe Gan, Tamara L Berg, Mohit Bansal, and Jingjing Liu. Less is more: Clipbert for video-and-language learning via sparse sampling. In CVPR, 2021. 6
- [20] Junnan Li, Dongxu Li, Caiming Xiong, and Steven Hoi. Blip: Bootstrapping language-image pre-training for unified vision-language understanding and generation. In *ICML*, 2022. 2, 6, 12
- [21] Junnan Li, Ramprasaath R Selvaraju, Akhilesh Gotmare, Shafiq R Joty, Caiming Xiong, and Steven Chu-Hong Hoi. Align before fuse: Vision and language representation learning with momentum distillation. In *NeurIPS*, 2021. 1, 5, 6
- [22] Liunian Harold Li, Pengchuan Zhang, Haotian Zhang, Jianwei Yang, Chunyuan Li, Yiwu Zhong, Lijuan Wang, Lu Yuan, Lei Zhang, Jenq-Neng Hwang, et al. Grounded language-image pre-training. In CVPR, 2022. 1, 2, 7
- [23] Xiujun Li, Xi Yin, Chunyuan Li, Pengchuan Zhang, Xiaowei Hu, Lei Zhang, Lijuan Wang, Houdong Hu, Li Dong, Furu Wei, et al. Oscar: Object-semantics aligned pre-training for vision-language tasks. In ECCV, 2020. 1, 2, 6
- [24] Tsung-Yi Lin, Michael Maire, Serge Belongie, James Hays, Pietro Perona, Deva Ramanan, Piotr Dollár, and C Lawrence Zitnick. Microsoft coco: Common objects in context. In ECCV, 2014. 5, 12
- [25] Vicente Ordonez, Girish Kulkarni, and Tamara Berg. Im2text: Describing images using 1 million captioned photographs. *NIPS*, 2011. 5
- [26] Bryan A Plummer, Liwei Wang, Chris M Cervantes, Juan C Caicedo, Julia Hockenmaier, and Svetlana Lazebnik. Flickr30k entities: Collecting region-to-phrase correspondences for richer image-to-sentence models. In *ICCV*, 2015. 6
- [27] Alec Radford, Jong Wook Kim, Chris Hallacy, Aditya Ramesh, Gabriel Goh, Sandhini Agarwal, Girish Sastry, Amanda Askell, Pamela Mishkin, Jack Clark, et al. Learning transferable visual models from natural language supervision. In *ICML*, 2021. 1, 2
- [28] Alane Suhr, Stephanie Zhou, Ally Zhang, Iris Zhang, Huajun Bai, and Yoav Artzi. A corpus for reasoning about natural language grounded in photographs. ACL, 2019. 7
- [29] Rui Sun, Xuezhi Cao, Yan Zhao, Junchen Wan, Kun Zhou, Fuzheng Zhang, Zhongyuan Wang, and Kai Zheng. Multimodal knowledge graphs for recommender systems. In *CIKM*, 2020. 1

- [30] Hao Wang, Doyen Sahoo, Chenghao Liu, Ee-peng Lim, and Steven CH Hoi. Learning cross-modal embeddings with adversarial networks for cooking recipes and food images. In *CVPR*, 2019. 1
- [31] Liwei Wang, Yin Li, Jing Huang, and Svetlana Lazebnik. Learning two-branch neural networks for image-text matching tasks. *TPAMI*, 2018. 2
- [32] Wenhui Wang, Hangbo Bao, Li Dong, Johan Bjorck, Zhiliang Peng, Qiang Liu, Kriti Aggarwal, Owais Khan Mohammed, Saksham Singhal, Subhojit Som, et al. Image as a foreign language: Beit pretraining for all vision and vision-language tasks. *arXiv preprint arXiv:2208.10442*, 2022. 2, 6
- [33] Zirui Wang, Jiahui Yu, Adams Wei Yu, Zihang Dai, Yulia Tsvetkov, and Yuan Cao. Simvlm: Simple visual language model pretraining with weak supervision. In *ICLR*, 2021. 6
- [34] Thomas Wolf, Lysandre Debut, Victor Sanh, Julien Chaumond, Clement Delangue, Anthony Moi, Pierric Cistac, Tim Rault, Rémi Louf, Morgan Funtowicz, et al. Transformers: State-of-the-art natural language processing. In *EMNLP*, 2020. 5
- [35] Danfei Xu, Yuke Zhu, Christopher B Choy, and Li Fei-Fei. Scene graph generation by iterative message passing. In *CVPR*, 2017. 2
- [36] Hu Xu, Gargi Ghosh, Po-Yao Huang, Dmytro Okhonko, Armen Aghajanyan, Florian Metze, Luke Zettlemoyer, and Christoph Feichtenhofer. Videoclip: Contrastive pre-training for zero-shot video-text understanding. *EMNLP*, 2021. 6
- [37] Jun Xu, Tao Mei, Ting Yao, and Yong Rui. Msr-vtt: A large video description dataset for bridging video and language. CVPR, 2016. 6
- [38] Lewei Yao, Runhui Huang, Lu Hou, Guansong Lu, Minzhe Niu, Hang Xu, Xiaodan Liang, Zhenguo Li, Xin Jiang, and Chunjing Xu. Filip: Fine-grained interactive language-image pre-training. In *ICLR*, 2021. 6
- [39] Jiahui Yu, Zirui Wang, Vijay Vasudevan, Legg Yeung, Mojtaba Seyedhosseini, and Yonghui Wu. Coca: Contrastive captioners are image-text foundation models. *arXiv preprint arXiv:2205.01917*, 2022. 6
- [40] Haotian Zhang, Pengchuan Zhang, Xiaowei Hu, Yen-Chun Chen, Liunian Harold Li, Xiyang Dai, Lijuan Wang, Lu Yuan, Jenq-Neng Hwang, and Jianfeng Gao. Glipv2: Unifying localization and vision-language understanding. *NIPS*, 2022. 6, 7
- [41] Pengchuan Zhang, Xiujun Li, Xiaowei Hu, Jianwei Yang, Lei Zhang, Lijuan Wang, Yejin Choi, and Jianfeng Gao. Vinvl: Revisiting visual representations in vision-language models. In *CVPR*, 2021. 1, 2, 6
- [42] Zhedong Zheng, Liang Zheng, Michael Garrett, Yi Yang, Mingliang Xu, and Yi-Dong Shen. Dual-path convolutional image-text embeddings with instance loss. *TOMM*, 2020. 2

	#Image	#Text
COCO	113K	567K
Visual Genome	100K	769K
SBU captions	860K	860K
Conceptual Captions	3M	3M
Conceptual	10M	10M

Table 8. The number of images and texts in our pre-training datasets.

Pre-trained	COCO		Flickr30k		
Detector	TR@1	IR@1	TR@1	IR@1	
×	85.1	68.9	97.4	88.2	
~	85.6	67.7	97.6	88.4	

Table 9. Comparison on loading the pre-trained detection module. We set the vision encoder as ResNet50.

Feature	COCO		Flick	r30k
Source	TR@1	IR@1	TR@1	IR@1
Encoder	82.4	66.7	96.2	87.5
Decoder	85.1	68.9	97.4	88.2
D:00	C	1.1	1	

Table 10. Different source of multi-scale vision feature on SLAN.

A. Appendices

A.1. Details of Pre-training Dataset


We list the statistic of each dataset used for pre-training. The overall pre-training dataset has 14M image-text pairs, without any fine-grained region-to-word annotations.

A.2. Load Detection Weights for Pre-training

We pre-train our SLAN from scratch in default. Besides, we also attempt to load the pre-trained weights on COCO Detection [24] for the detection module (DETR [5]), which provides more prior knowledges to learn the overall architecture. As shown in Table 9, loading pre-trained detection module brings 0.5% and 0.8% on recall@1 of COCO image-text retrieval, while training from scratch also performs relatively well. This also demonstrates that our SLAN can learn rich cross-modal alignments without any pre-defined information.

A.3. Multi-scale Vision Feature

We ablate with two kinds of multi-scale vision feature used in the region adaptor. The default setting in the paper is to introduce a vision decoder to provide rich visual semantic knowledge. To prove its necessity, we use the vision encoder for generating multi-scale vision feature and list results in Table 10. The experiment with decoder vision feature outperforms the other one with more than 2% on recall@1 of COCO image-text retrieval.



Before Region Filter

After Region Filter

Figure 7. Illustration of the image before and after our region filter. The caption is "A guy wearing shorts and a white t-shirt is skateboarding down the road, while someone sits and watches him from the curb".



Text: A lonely man heads off on a mountain trail wearing a bright red jacket.

Figure 8. Text-to-image retrieval on Flickr30k. We list top-5 retrieved images given query text for two methods, and highlight the ground truth with red box.




Figure 9. We compare our method with MDETR on phrase grounding in Flickr30k. The query text is: A group of people are playing soccer on the field.

A.4. Visualization of Region Filter

As shown in Figure 7, our region filter selects salient regions for further adaptation with words. It effectively focuses on informative regions.

A.5. Visualization of image-text retrieval and Phrase Grounding

We list the retrieval results of our SLAN and BLIP [20] for comparison. SLAN can capture more fine-grained re-

lation between the query text and images, (*e.g.*, red jacket in retrieved images). This leads to more accurate retrieval performance and our method successfully marks the ground truth as the top-1 retrieval result.

To show the detail-aware localization ability of SLAN, we also compare with MDETR [14] in Figure 9. Both methods recognize the people in the image, while our SLAN also locates the soccer with relatively high confidence.