Towards Generalized Open Information Extraction

Bowen Yu 1,2 , Zhenyu Zhang 2,3 , Jingyang Li 1 , Haiyang Yu 1 , Tingwen Liu 2,3 , Jian Sun 1 , Yongbin Li 1 , Bin Wang 4

¹ DAMO Academy, Alibaba Group

²Institute of Information Engineering, Chinese Academy of Sciences
²School of Cyber Security, University of Chinese Academy of Sciences
³Xiaomi AI Lab, Xiaomi Inc., Beijing, China

{yubowen.ybw,qiwei.ljy,yifei.yhy,shuide.lyb}@alibaba-inc.com {zhangzhenyu1996,liutingwen}@iie.ac.cn wangbin11@xiaomi.com

Abstract

Open Information Extraction (OpenIE) facilitates the open-domain discovery of textual facts. However, the prevailing solutions evaluate OpenIE models on in-domain test sets aside from the training corpus, which certainly violates the initial task principle of domainindependence. In this paper, we propose to advance OpenIE towards a more realistic scenario: generalizing over unseen target domains with different data distributions from the source training domains, termed Generalized OpenIE. For this purpose, we first introduce GLOBE, a large-scale human-annotated multi-domain OpenIE benchmark, to examine the robustness of recent OpenIE models to domain shifts, and the relative performance degradation of up to 70% implies the challenges of generalized OpenIE. Then, we propose DragonIE, which explores a minimalist graph expression of textual fact: directed acyclic graph, to improve the OpenIE generalization. Extensive experiments demonstrate that DragonIE beats the previous methods in both in-domain and out-of-domain settings by as much as 6.0% in F1 score absolutely, but there is still ample room for improvement.

1 Introduction

Open Information Extraction (OpenIE) aims to mine open-domain facts indicating a semantic relation between a predicate phrase and its arguments from plain text (Etzioni et al., 2008), without fixed relation vocabulary. OpenIE developments have been demonstrated to benefit various domains and applications, such as knowledge base population (Dong et al., 2014), question answering (Fader et al., 2014), and summarization (Fan et al., 2019)

Recently, OpenIE has seen remarkable advances. Regarding different strategies for representing open fact, recent techniques with deep neural models can be subsumed under two categories, i.e., sequence-based and graph-based. Sequence-based models predict the facts one by one in an auto-regressive fashion with iterative labeling or generation framework (Cui et al., 2018; Sun et al., 2018; Kolluru et al., 2020a,b), which is the most classical solution in OpenIE. Graph-based method formulates OpenIE as a maximal clique discovery problem based on the span-level text graph (Yu et al., 2021), in which the edge between two spans is defined as the combination of their roles in corresponding fact. To the end, $O(m^2)$ edges of $O(r^2)$ types are constructed for a fact with m spans of r roles.

Owning to the exquisite design, both sequencebased and graph-based models can identify complicated facts, thus constantly refreshing performance on benchmarks. Nonetheless, it is still unexplored whether these models are sufficient for true open-domain extraction. This doubt comes from that the training and test data in existing OpenIE benchmarks are generally independent and identically distributed, i.e., drawn from the same domain (Stanovsky et al., 2018; Sun et al., 2018; Gashteovski et al., 2019). However, this assumption does not hold in practice. Built on domainindependence (Niklaus et al., 2018), OpenIE models have to process diverse text, it is common to observe domain shifts among training and test data in applications. Therefore, the performance on indomain benchmarks may not exactly measure the generalization of out-of-domain extraction.

Starting from this concern, we carry out extensive experiments to investigate whether state-of-theart OpenIE models preserve good performance on unseen target domains. To provide a reliable benchmark, we publicize the first *Generalized OpenIE* dataset containing 110,122 open facts annotated humanly on 20,899 sentences collected from 6 completely different domains. We find out that, there are some noticeable semantic differences between open facts in different domains, posing challenges

^{*} Corresponding author.

to the generalization of OpenIE models. Because of domain shifts, in sequence-based models, the accuracy in each step prediction declines significantly, and the early errors are magnified later. Similarly, in the graph-based model, the reduced edge prediction ability struggles to accurately connect $O(m^2)$ edges of $O(r^2)$ types especially when the span number m and role number r are both no small in complicated facts. As a result, their F1 scores degrade as much as 70% relatively (from 43% to 13%) when applied to unfamiliar domains, thus cannot work well in real-world extraction.

The above observations demonstrate full-fledged open-domain extraction still has a long way to go, and suggest a way for a more generalized OpenIE model: we should reduce the extraction complexity to lower the potential risk of prediction errors in domain shifts. This is essentially the Occam's Razor principle (Rasmussen and Ghahramani, 2000): among all functions which fit the training data well, simpler functions are expected to generalize better. Therefore, we explore a minimalist expression of open fact: by sequentially connecting the boundary positions of all spans in the fact with their order in the text, each open fact can be simply modeled as a directed acyclic graph. Then OpenIE is equivalent to predicting the graph adjacency matrix and decoding facts from the directed graph. This idea leverages the sequential priors to reduce the complexity of function space (edge number and type) in the previous graph-based model from quadratic to linear, while avoiding auto-regressive extraction in sequence-based models, thus improving generalization. We implement it in DragonIE, a Directed acyclic graph based open Information Extractor.

We perform extensive in-domain and out-ofdomain experiments for OpenIE. On the previous commonly used in-domain evaluation, DragonIE outperforms the state-of-the-art method, with substantial gains of up to 3.6% average F1 score, 3x speedup, and 5x convergence. Meantime, it reduces the number of edges by 66% and the number of edge types by 88% compared with the previous graph-based method. On our newly proposed outof-domain benchmark, DragonIE further improves the performance gap to 6.0%, and still exceeds the previous methods with only 10% training data, showing better generalization. Detailed analysis shows that DragonIE can effectively represent overlapping, nested, discontinuous, and multiple facts despite its simplicity. We also perform a qualitative

| Datasets | #Sents | #Facts | Human? | Shift? |
|-------------------|--------|---------|--------|--------|
| OIE2016 (2016) | 3,180 | 8,477 | Х | Х |
| SAOKE (2018) | 46,930 | 166,370 | / | Х |
| CaRB (2019) | 1,282 | 5,263 | / | X |
| OpenIE4 (2020b) | 92,774 | 190,661 | × | X |
| LSOIE-wiki (2021) | 24,296 | 56,662 | X | × |
| GLOBE (our) | 20,899 | 110,122 | ✓ | 1 |

Table 1: Comparison of representative OpenIE datasets. Human means the dataset is human-annotated rather than model-derived or converted from other corpus. Shift denotes the dataset supports the evaluation of OpenIE generalization performance with domain shift.

analysis that summarizes typical extraction errors and outlines the future directions.

2 Pilot Experiment

To quantitatively evaluate the robustness of OpenIE model against domain shifts, we first propose a standard evaluation setup for generalized OpenIE. Then, we conduct pilot experiments as well as empirical analyses in this section.

2.1 Generalized OpenIE Evaluation Setup

Given a sentence, OpenIE aims to output a set of facts in the form of (subject, predicate, object₁, \cdots , $object_n$), and all of them are stated explicitly in the text (Yu et al., 2021). As shown in Table 1, Most existing OpenIE datasets assume that the training and test data are identically distributed without domain shift, which is certainly opposite to the task principle of domain independence. To address this issue, we present GLOBE, a GeneraLized OpenIE BEnchmark. Firstly, sentences in GLOBE are collected from six distinct data sources, including insurance, education, finance, government, medicine, and news, which distinguishes GLOBE from existing datasets. Then, GLOBE is annotated following the guidelines of SAOKE (Sun et al., 2018), the largest human-annotated OpenIE dataset collected from Baidu Encyclopedia. Thus they can combine to produce a complete training-test evaluation setup, comprehensively evaluating generalized OpenIE. Specifically, the models are first trained on the SAOKE training set, and then the model with the best performance on the SAOKE dev set is selected to output results on GLOBE. The annotation details and descriptive statistics of GLOBE are presented in Appendix A.

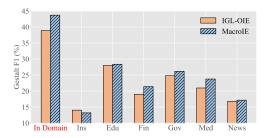


Figure 1: Gestalt F1 score comparasion on six out-of-domain test sets and the original in-domain test set.

2.2 Result Analysis

We select the best-performing sequence model IGL-OIE (Kolluru et al., 2020a), and graph model MacroIE (Yu et al., 2021), for our pilot experiments. The evaluation metric is gestalt F1 score (Yu et al., 2021). Note that there are ore datasets and metrics in the main experiments (Section 4).

Figure 1 shows a detailed comparison across different domains and models on GLOBE. From the results we can see that: compared with the performances on SAOKE under in-domain setting, both the sequence-based and graph-based models encounter great performance drops on out-of-domain GLOBE, with a relative decline of 35%-70% in F1 score. This indicates that the robustness of OpenIE model may be challenged in cross-domain generalization. Intuitively, there are obvious differences in the topic and style of texts in different domains. For example, in the medical domain, subject and object are usually rare biological terminology, which is less covered in the limited general-domain training data. Such a semantic shift degrades the prediction ability of the model fitted to the training set.

Exacerbating this issue further, modern OpenIE models often contain multiple prediction steps. Under domain shifts, every step is likely to go wrong, resulting in a collapse in the overall performance. Specifically, sequence-based models predict facts auto-regressively, an mispredicted fact will directly affect the extraction of all the following facts. The graph-based model requires $O(m^2)$ edges of $O(r^2)$ types for a fact with m spans of r roles. In GLOBE, the built graph contains an average of 28.5 edges with a total of 176 edge types for each open fact, and the wrong prediction of any edge may lead to the overall failure. Thus, these methods are vulnerable to out-of-domain generalization.

John is the premier and first minister of British Columbia

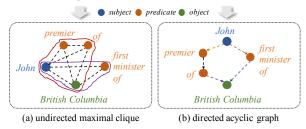


Figure 2: An example of representing open facts as an undirected maximal clique or a directed acyclic graph.

3 Methodology

From the above observations, we know that recent OpenIE models are too complex to generalize. In this section, we propose a simplified expression of open fact: directed acyclic graph. We start with the motivation of our new graph structure, then go through the implementation details.

3.1 Motivation

How to properly model open fact is the most important problem in OpenIE system design. The previous graph-based model treats spans belonging to one open fact as an undirected clique such that spans are pairwise connected with a combination of their roles as the edge type. Whereas, as shown in Figure 2, there is actually a natural reading order from left to right between spans in the text. Such sequential prior means we can simply connect the edges between adjacent spans in the text to determine open facts. In this way, the model no longer has to identify the pairwise relation between each span pair, which lessens the learning burden by reducing the edge numbers from $O(m^2)$ to O(m). Moreover, benefiting from the directed edge, we can assign the role of one connected span as the edge type, and recursively obtain the roles of all spans, thus greatly simplifying the edge type space from $O(r^2)$ to O(r). Meanwhile, the edges can be predicted in parallel, thus solving the cascade error in previous auto-regressive models.

3.2 Directed Acyclic Graph

The above operation actually converts each input text to a directed acyclic graph (DAG). In graph theory, a DAG consists of vertices and edges, with each edge directed from one vertex to another, such that following those directions will never form a closed loop. DAG can be topologically ordered, by arranging the vertices as a linear ordering with the edge directions. This feature is consistent with

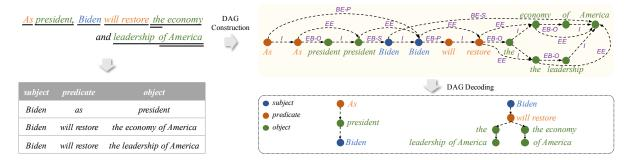


Figure 3: An overview of DargonIE. When building DAG, it enumerates each word pair and predict their edges. Thus, for spans with a single word, such as *As*, there will be two vertexes refer to the beginning and ending words.

what we want to combine span in the order that it appears in the text. If we treat each continuous span involved in one fact asserted by the input text as a vertex in DAG, and connect oriented edges, from one vertex to another one that later appears in the text and belongs to the same fact. Then in the simple case shown in Figure 2, each directed path from root to leaf vertex represents an open fact.

Unfortunately, such an elegant paradigm is not suitable for all scenarios. When dealing with some complex cases like Figure 3, it encounters the following challenges: (1) The granularity of text is word, while the granularity of open fact is span, so it is necessary to predict not only the relations between spans but also what is a span in the fact; (2) Different spans may be overlapping and share some words, as the span of America is enclosed in another span leadership of America in the case of Figure 3. (3) Different facts may be overlapping and share some fact elements (either subject, predicate or object). For example, Biden acts as the subject in all the three facts and is not the root vertex. Therefore, we cannot simply assume that each path in the DAG represents an open fact.

DAG Construction. These challenges prompt us to design the following three types of edges to avoid ambiguous extraction: (1) intra-span edge: it connects the beginning and ending words of a span with a I tag. (2) inter-span edge: it connects the Ending word of a span and the Beginning/Ending word of the next span in the fact with a EB-X/EE tag, respectively, where X represents the role of the next span. Intuitively, each span can be uniquely identified by its two boundary words, and the double inter-span edge design helps distinguish overlapping spans. If we only connect the ending words of two spans, such as the and America, we cannot determine whether the subsequent span of the is leadership of America or of America, because they have the same ending word, and it is the same with

just using the EB-X tag. (3) *intra-fact edge*: it connects the **B**eginning word of the first span and the **E**nding word of the last span in a fact with a BE-X tag to delimit the boundary of a fact. In this way, even for overlapping facts, we can accurately judge the range of each fact within DAG. Because only the role of the subsequent span is indicated in the inter-span edge, the role of the first span in the fact is unknown, so we specify it in BE-X.

DAG Decoding. With the edge definition above, we first find all BE-X edges to determine the beginning and ending words of target facts, and then traverse all paths between them, in which each path represents a fact. During decoding each path, all the I edges are utilized to determine the spans in the path, then we can judge the role of each span according to the EB-X edge and distinguish overlapping spans with the EE edge. Finally, spans in each path are combined according to their roles to output structured facts. Besides, DAG can naturally identify discontinuous facts, where each element in open fact may contain multiple spans. we can splice the spans of the same role in the order of the text to get the discontinuous element. In Section 5.2, we empirically conclude that our constructed DAG has been a minimalist expression of open fact: arbitrarily removing any edge will reduce the representation ability. The Occam's Razor principle has stated that among all functions that have a good training set fit, the simplest one is likely to generalize better. Thus DAG is expected to have great generalization in OpenIE.

3.3 Architecture

Therefore, OpenIE is transformed into how to build a desired DAG. To this end, we propose DragonIE, a **Directed acyclic graph based open Information** Extractor. Intuitively, the edges defined in DAG depict the relation between words in the text, so DragonIE enumerates all word pairs and makes

parallel prediction¹:

$$\mathbf{h}_1, \cdots, \mathbf{h}_n = \operatorname{Encoder}(w_1, \cdots, w_n), \quad (1)$$

$$\mathbf{s}_{i,j} = \mathbf{h}_i^{\mathsf{T}} \mathbf{U} \mathbf{h}_j + \mathbf{W} [\mathbf{h}_i; \mathbf{h}_j] + \mathbf{b},$$
 (2)

$$\mathbf{p}_{i,j} = \operatorname{Sigmoid}(\mathbf{s}_{i,j}). \tag{3}$$

It first maps each word w_i into a d-dimensional contextual vector $\mathbf{h_i} \in \mathbf{R}^d$ with a basic encoder such as BERT (Devlin et al., 2019). Then each $(\mathbf{h}_i, \mathbf{h}_j)$ is fed to a pairwise score function, followed by a Sigmoid layer to yield the probability of each edge type $\mathbf{p}_{i,j} \in \mathbf{R}^c$ (Wang et al., 2020, 2021). During training, we optimize the parameters θ of DragonIE to minimize the cross-entropy loss:

$$J(\theta) = -\sum_{i=1}^{n} \sum_{j=i}^{n} \sum_{k=1}^{c} (\mathbf{y}_{i,j}[k] \log(\mathbf{p}_{i,j}[k]) + (1 - \mathbf{y}_{i,j}[k]) \log(1 - \mathbf{p}_{i,j}[k]), \quad (4)$$

where $\mathbf{p}_{i,j}[k] \in [0,1]$ is the predicted probability of (w_i, w_j) along the k-th edge type, and $\mathbf{y}_{i,j}[k] \in \{0,1\}$ is ground truth. At inference, a threshold δ tuned on the dev set is applied to filter low confidence prediction and get the final edge labels.

4 Experimental Setup

4.1 Datasets

In our experiments, we evaluate the models on three datasets. (1) **SAOKE** (Sun et al., 2018) is the largest human-annotated OpenIE dataset annotated from Baidu Encyclopedia. It contains 20k samples for training, 2k for validation, and 2k for testing. Their division is independent and identically distributed so that SAOKE can be used as the standard dataset under the in-domain setting. (2) GLOBE is the largest multi-domain OpenIE test set proposed in Section 2.1. It follows the annotation scheme of SAOKE, but the domains are different, so it can effectively verify the performance of OpenIE models under the out-of-domain setting. (3) CarB (Bhardwaj et al., 2019) is the first crowdsourced OpenIE dataset containing 1,282 sentences. Recently, it is widely used in testing models trained on OpenIE4 (Kolluru et al., 2020b). However, OpenIE4 is automatically-derived with great data noise, and the annotation scheme is inconsistent with CarB, so the results on CarB are relatively unreliable.

4.2 Implementation Details

We implement DragonIE by initializing the encoder parameters from BERT for English (Devlin et al., 2019) and Chinese (Cui et al., 2020). DragonIE is optimized by BertAdam with a maximum sequence length of 200, an epoch number of 30, and a learning rate of 1e-5. The threshold δ is selected from [0.2, 0.4]. We select the model with best performance on validation set to output results on test set. Hyper-parameters are selected based on the validation set, and all experiments are conducted on a single Tesla V100 GPU.

4.3 Baselines and Evaluation metrics

We employ recent neural models as strong baselines: sequential labeling (IGL-OIE (Kolluru et al., 2020a)), sequential generation (IMoJIE (Kolluru et al., 2020b)), and graph-based (MacroIE (Yu et al., 2021)) models. Following the convention (Yu et al., 2021), we evaluate the performance with three most widely adopted metrics: CaRB-single (Kolluru et al., 2020a), CaRB-multi (Bhardwaj et al., 2019) and Gestalt (Sun et al., 2018). Each criterion produces three values: F1 score, the area under P-R curve (AUC), and the point in the P-R curve corresponding to the optimal F1 (Opt. F1).

5 Experimental Results

Our experiments aim to answer three questions:

- Q1 How does DragonIE compare to other methods in both in-domain and out-of-domain settings?
- **Q2** Does DragonIE effectively handle complex extraction scenarios despite its simplicity?
- **Q3** What causes the performance gap between out-of-domain and in-domain OpenIE?

5.1 Overall Performance (Q1)

Table 2-4 report the results of different models on all three datasets. We can see that DragonIE establishes a new state-of-the-art for this task, and the improvement is statistically significant on the 5% level for all datasets. On the standard **in-domain** OpenIE benchmark SAOKE, DragonIE improves upon the previous best-performing model MacroIE in F1 score by absolute margins of 3.8, 3.9, and 3.3 points in CaRB-single, CaRB-multi, and Gestalt, respectively. We use the models trained on SAOKE to get predictions on the **out-of-domain** benchmark GLOBE. Similar to in-domain experiments, DragonIE constantly achieves better results than existing methods, and the absolute gains are more

¹To clearly explore whether a more simplified graph structure can bring better generalization, we reuse the architecture of previous graph-based method (Yu et al., 2021) here.

| $Model \downarrow - Metric \to$ | (| CaRB-single | | | CaRB-multi | | | Gestalt | | |
|----------------------------------|------|-------------|--------|------|------------|--------|------|---------|--------|--|
| | F1 | AUC | Opt.F1 | F1 | AUC | Opt.F1 | F1 | AUC | Opt.F1 | |
| IMoJIE (Kolluru et al., 2020b) | 36.6 | 22.6 | 37.0 | 38.7 | 25.4 | 39.5 | 36.4 | 22.5 | 37.3 | |
| IGL-OIE (Kolluru et al., 2020a) | 37.6 | 22.8 | 38.4 | 39.3 | 25.5 | 40.6 | 37.1 | 23.6 | 38.4 | |
| MacroIE (Yu et al., 2021) | 41.2 | 24.5 | 41.5 | 42.7 | 27.8 | 43.7 | 42.8 | 27.2 | 43.7 | |
| DragonIE (ours) | 45.0 | 29.0 | 45.1 | 46.6 | 31.3 | 46.7 | 46.1 | 30.1 | 46.1 | |

Table 2: In-domain Evaluation: Main results on the in-domain benchmark SAOKE.

| $Model \downarrow - Metric \to$ | CaRB-single | | | CaRB-multi | | | Gestalt | | |
|--|--------------|--------------|--------------|--------------|--------------|--------------|--------------|------------|--------------|
| | F1 | AUC | Opt.F1 | F1 | AUC | Opt.F1 | F1 | AUC | Opt.F1 |
| IGL-OIE (Kolluru et al., 2020a) MacroIE (Yu et al., 2021) | 24.9 25.5 | 10.5 10.0 | 25.1 25.6 | 27.5 27.1 | 10.5 11.4 | 27.7 27.2 | 21.1 22.4 | 8.2 7.5 | 21.7 22.5 |
| DragonIE (ours) | 30.9 | 15.1 | 31.0 | 33.3 | 17.5 | 33.5 | 28.6 | 13.1 | 28.7 |

Table 3: Out-of-domain Evaluation: Main results on the out-of-domain benchmark GLOBE.

| $Model \downarrow - Metric \to$ | CaRB-single | | | CaRB-multi | | | Gestalt | | |
|----------------------------------|-------------|------|--------|------------|------|--------|---------|-----|--------|
| | F1 | AUC | Opt.F1 | F1 | AUC | Opt.F1 | F1 | AUC | Opt.F1 |
| IGL-OIE (Kolluru et al., 2020a) | 41.0 | 22.9 | 41.1 | 52.2 | 33.7 | 52.4 | 10.1 | 5.4 | 9.7 |
| MacroIE (Yu et al., 2021) | 43.5 | 25.0 | 43.8 | 54.8 | 36.3 | 55.1 | 12.9 | 6.0 | 13.1 |
| DragonIE (ours) | 43.9 | 25.3 | 44.1 | 55.1 | 36.4 | 55.1 | 13.6 | 6.3 | 13.7 |

Table 4: In-domain Evaluation: Main results on CaRB. The models are trained on the noisy OpenIE4 dataset.

impressive compared with the in-domain setting: from 3.6 to 6.0 F1 points on average, although there is still ample room for improvement (we will discuss it in Section 5.3). The detailed comparison results in each domain of GLOBE are reported in Appendix B.2. Even for CaRB has much noise in the training data, our method still improves all evaluation metrics. These observations verify that DragonIE has the flexibility to fact extraction, generalization to domain shift, and great robustness to data noise. We believe this is because DragonIE explores a more concise and efficient OpenIE formulation, which avoids autoregressive prediction in previous sequence-based models, and simplifies the complexity of open fact in the graph-based model. In practice, to meet the complex extraction requirements, the maximal clique built by MacroIE for each open fact in SAOKE and GLOBE contains an average of 28.5 edges, with a total of 176 edge types, while DragonIE has an average of only 9.6 edges under 21 types. We provide a detailed edge space comparison in Appendix B.4. The simpler, the more essential, and the more effective.

Another advantage of simpler design is faster convergence and inference speed. As shown in Table 5, with the same hyper-parameters, Drago-

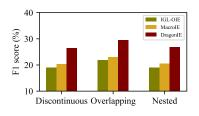
| | MacroIE | DragonIE | Speedup |
|--------------------------------------|---------|----------|---------|
| Convergence (epoch) Testing (second) | 4 | 20 | 5x |
| | 136 | 409 | 3x |

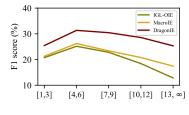
Table 5: Comparison in convergence and testing time on SAOKE, measured in epochs and seconds respectively.

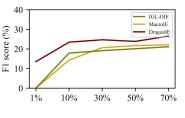
nIE achieves the best results in 4 epochs, while MacroIE requires 20 epochs to reach the peak. Moreover, DragonIE accelerates the testing time by 3 times. While the decoding of MacroIE needs a time-consuming maximal clique discovery algorithm like Bron–Kerbosch (Bron and Kerbosch, 1973), whose time complexity is $O(3^{n/3})$ for an n-vertex graph. DragonIE avoids this issue, thus obtaining large speed improvement.

5.2 Detailed Analysis (Q2)

A potential concern is whether the better generalization of the simple DAG-based OpenIE formulation is at the expense of extracting complex facts, as simplicity usually leads to a reduction in representation capability. To answer this question, we perform a fine-grained evaluation on GLOBE. (1) We select the sentences containing discontinuous or overlapping or nested facts from GLOBE to form







(a) Complicated Extraction

(b) Multiple Extraction

(c) Low-resource Extraction

Figure 4: Gestalt F1 scores on (a) complicated extraction, (b) multiple extraction, and (c) low-resource extraction. All the analyses are conducted on GLOBE. We also report the comparison results on SAOKE in Appendix B.3.

| Model \downarrow - Benchmark \rightarrow | GLOBE | SAOKE |
|---|--------------|--------------|
| DragonIE | 28.6 | 45.8 |
| inner-span edge EEinter-fact edge BE-X | 26.1 25.4 | 45.1 42.0 |
| Next span role labeling | 25.8 | 44.6 |

Table 6: Ablation study of DragonIE. Numbers denote the corresponding Gestalt F1 scores.

three complex test sets. Here discontinuous means that at least one fact element in the sentence is not a continuous span, overlapping means that multiple facts in the sentence share at least one element, while nested means that different elements share some common spans. These three patterns are the most common complex facts in OpenIE, and their distribution is detailed in Appendix A.1. (2) We validate DragonIE's capability in extracting different numbers of open facts by splitting the sentences into five classes according to the fact count. (3) We conduct low-resource experiments on five different partitions of the original SAOKE training sets (1/10/30/50/70%). As presented in Figure 4, DragonIE attains consistent gains in all classes across three settings, indicating that our model is more suitable for complicated scenarios than the baselines. It is worth noting that when using 1% of the training data, only DragonIE achieves a non-zero F1 score, and using 10% of the training data can surpass the performance of baselines under the full data, indicating better generalization.

In addition, we conduct a set of ablation tests on the graph to verify that our DAG is already a minimalist expression of open fact. Table 6 shows that: (i) when only connecting the ending word of one span and the beginning word of the next span (EB-X) and removing the edge connected with the ending word of the next span (EE), the F1 score drops by 1.6% in average since it cannot accurately represent nested facts, as demonstrated in Section 3.2; (II) Removing the intra-fact edge and treating each path from the root vertex to the

| Error \downarrow - Benchmark \rightarrow | GLOBE | SAOKE |
|--|-------|-------|
| Wrong Boundary | 5 | 4 |
| Wrong Extraction | 5 | 7 |
| Uninformative Extraction | 13 | 10 |
| Incomplete Extraction | 12 | 2 |
| Missing Extraction | 26 | 17 |

Table 7: Error analysis of DragonIE. We report the number of false facts belonging to five major error classes on the analysis set (containing 100 gold facts) of in-domain and out-of-domain benchmarks.

leaf vertex on the DAG as a fact hurts the results by 3.5 F1 pts in average, which is difficult to extract overlapping facts; (III) Marking the role of the next span on edge instead of the combination of two-span roles brings a remarkable improvement (2.0% averagely), since it effectively compresses the edge type space from $O(r^2)$ to O(r). Note that the intra-span edges cannot be ablated because they recognize spans. On the whole, each edge in our built DAG is indispensable.

5.3 Qualitative Evaluation (Q3)

Although DragonIE achieves state-of-the-art results in all the benchmarks, there are still substantial differences between the out-of-domain and in-domain performance. We compare the mistakes made by DragonIE with two analysis sets that sample from the test set of GLOBE and SAOKE, respectively, and summarize the error types. The sampling strategy requires that the sentences in the analysis set contain 100 gold open facts. Table 7 reports five major error classes and the number of corresponding false facts on the two benchmarks.

Wrong Boundary is a too large or too small boundary for an element in an open fact. Wrong Extraction describes an open fact that does not hold in the original sentence. They are the least common error types in both settings, showing that our model can identify the correct span and fact across domains. It would be interesting to see if

introducing causal inference (Nan et al., 2021), or mutual information maximization (Zhang et al., 2020) to strengthen the correlation between facts and sentences, can improve the performance. Uninformative Extraction is widely present in the output of various domains, it usually does not provide information gain. We think a promising improvement direction is applying an additional postprocessing model to judge the informativeness of each open fact. Incomplete Extraction omits critical information resulting in unclear fact semantics. Missing Extraction is an outcome where the model fails to predict the open fact. According to statistics from Table 7, these two types of errors are the root cause of the performance gap between in-domain and out-of-domain settings. We believe the following research directions are worth following for them: (1) Pre-training models on a massive corpus with OpenIE-oriented self-supervised tasks to sufficiently capture domain-robust OpenIE exclusive features (Lu et al., 2022); (2) Leveraging the domain generalization techniques to learn the invariances across domains, i.g., meta learning (Li et al., 2018a; Geng et al., 2019; Zhao et al., 2022), adversarial learning (Li et al., 2018b), and contrastive learning (Kim et al., 2021).

6 Related Work

OpenIE. From rule-based systems and statistical methods (Fader et al., 2011; Corro and Gemulla, 2013; Gashteovski et al., 2017), to neural models (Cui et al., 2018; Stanovsky et al., 2018; Roy et al., 2019), OpenIE research has experienced three technological evolutions in the past decade. Each evolution brings a more expressive architecture, and meantime requiring much more training data. To this day, the best-performing OpenIE model either predicts open facts in the sentence auto-regressively (Kolluru et al., 2020a,b), or represents each open fact as a maximal clique on the graph with quadratic edge numbers and types (Yu et al., 2021). Such trends pose two potentially challenges: (1) The popular evaluation protocol mainly operates with the i.i.d. assumption, i.e., the training domain is the same as the test domain (Stanovsky et al., 2018; Sun et al., 2018; Gashteovski et al., 2019; Yu et al., 2020; Zhang et al., 2022), which is contrary to the domain-independent discovery objective of OpenIE (Niklaus et al., 2018). Although the existing studies have achieved surprising performance under i.i.d. evaluation, their generalization for true open extraction has not been evaluated. Some works try to use OpenIE4 (Kolluru et al., 2020b) to train the model and verify it on CarB (Bhardwaj et al., 2019), but the noise annotation of OpenIE4 and the different annotation standards of the two datasets make the evaluation results unreliable. (2) As revealed by our preliminary experiments, recent OpenIE models always encounter great performance drops in the out-ofdomain setting. Their complex auto-regressive prediction process and graph structure may overfit the training data specifics, resulting in unsatisfactory cross-domain generalization. In this paper, we present the first systematic study to examine how robust OpenIE methods are when trained and tested on different datasets (domains), and further propose a minimalist expression of open fact to implicitly improve the generalization behavior.

Domain Generalization. The main goal of domain generalization is to learn a domain-invariant representation from multiple source domains so that a model can generalize well across unseen target domains (Kim et al., 2021; Mi et al., 2021). Recent advances mainly focus on three aspects: data augmentation, model design, and robust training. Augmenting the dataset with transformations such as mix-up (Zhang et al., 2021) improves generalization (Pandey et al., 2021). A simplified model design mines the task essence to resist domain shifts (Ghosh and Motani, 2021). Robust training methods hope to optimize a shared feature space, i.e, by minimizing maximum mean discrepancy (Tzeng et al., 2014), transformed feature distribution distance (Muandet et al., 2013), or covariances (Sun and Saenko, 2016). This paper primarily explores generalized OpenIE from the perspective of model design. How to combine data augmentation and robust training to further improve the generalization will be our future work.

7 Conclusion

In this paper, we lay out and study generalized OpenIE for the first time. We release GLOBE, a large-scale, high-quality, multi-domain benchmark with 110,122 open facts, to evaluate the generalization of OpenIE models. Furthermore, we explore the minimalist graph expression of open fact: directed acyclic graph, to reduce the extraction complexity and improve the generalization behavior. Experimental results show that our proposed method outperforms state-of-the-art baselines in both in-

domain and out-of-domain settings. This work is a starting point towards building more practical OpenIE models with stronger generalization, and we also present fine-grained analyses which point out promising avenues for further improvement.

8 Limitations

While this work has made some progress towards generalized OpenIE, it still has some limitations. First, to produce a complete training-test evaluation setup with the largest human-annotated OpenIE dataset SAOKE, our annotated GLOBE benchmark is in Chinese. We speculate that the same conclusions can be observed in other languages, and leave this for future work. Second, although the proposed DragonIE method greatly exceeds the baselines, there is still a significant performance degradation under the out-of-domain setting compared with the in-domain setting. We will continue to work to narrow the performance gap.

References

- Sangnie Bhardwaj, Samarth Aggarwal, and Mausam Mausam. 2019. CaRB: A crowdsourced benchmark for open IE. In *Proceedings of the 2019 Conference on Empirical Methods in Natural Language Processing and the 9th International Joint Conference on Natural Language Processing (EMNLP-IJCNLP)*, pages 6262–6267, Hong Kong, China. Association for Computational Linguistics.
- Coen Bron and Joep Kerbosch. 1973. Algorithm 457: finding all cliques of an undirected graph. *Communications of the ACM*.
- Luciano Del Corro and Rainer Gemulla. 2013. Clausie: clause-based open information extraction. In 22nd International World Wide Web Conference, WWW '13, Rio de Janeiro, Brazil, May 13-17, 2013, pages 355–366. International World Wide Web Conferences Steering Committee / ACM.
- Lei Cui, Furu Wei, and Ming Zhou. 2018. Neural open information extraction. In *Proceedings of the 56th Annual Meeting of the Association for Computational Linguistics*, pages 407–413, Melbourne, Australia. Association for Computational Linguistics.
- Yiming Cui, Wanxiang Che, Ting Liu, Bing Qin, Shijin Wang, and Guoping Hu. 2020. Revisiting pretrained models for Chinese natural language processing. In *Proceedings of the 2020 Conference on Empirical Methods in Natural Language Processing: Findings*, pages 657–668, Online. Association for Computational Linguistics.

- Jacob Devlin, Ming-Wei Chang, Kenton Lee, and Kristina Toutanova. 2019. BERT: Pre-training of deep bidirectional transformers for language understanding. In Proceedings of the 2019 Conference of the North American Chapter of the Association for Computational Linguistics: Human Language Technologies, pages 4171–4186, Minneapolis, Minnesota. Association for Computational Linguistics.
- Xin Dong, Evgeniy Gabrilovich, Geremy Heitz, Wilko Horn, Ni Lao, Kevin Murphy, Thomas Strohmann, Shaohua Sun, and Wei Zhang. 2014. Knowledge vault: a web-scale approach to probabilistic knowledge fusion. In *The 20th ACM SIGKDD International Conference on Knowledge Discovery and Data Mining, KDD '14, New York, NY, USA August 24 27, 2014*, pages 601–610. ACM.
- Oren Etzioni, Michele Banko, Stephen Soderland, and Daniel S Weld. 2008. Open information extraction from the web. *Communications of the ACM*, 51(12):68–74.
- Anthony Fader, Stephen Soderland, and Oren Etzioni. 2011. Identifying relations for open information extraction. In *Proceedings of the 2011 Conference on Empirical Methods in Natural Language Processing*, pages 1535–1545, Edinburgh, Scotland, UK. Association for Computational Linguistics.
- Anthony Fader, Luke Zettlemoyer, and Oren Etzioni. 2014. Open question answering over curated and extracted knowledge bases. In *The 20th ACM SIGKDD International Conference on Knowledge Discovery and Data Mining, KDD '14, New York, NY, USA August 24 27, 2014*, pages 1156–1165. ACM.
- Angela Fan, Claire Gardent, Chloé Braud, and Antoine Bordes. 2019. Using local knowledge graph construction to scale Seq2Seq models to multi-document inputs. In *Proceedings of the 2019 Conference on Empirical Methods in Natural Language Processing and the 9th International Joint Conference on Natural Language Processing (EMNLP-IJCNLP)*, pages 4186–4196, Hong Kong, China. Association for Computational Linguistics.
- Kiril Gashteovski, Rainer Gemulla, and Luciano del Corro. 2017. MinIE: Minimizing facts in open information extraction. In *Proceedings of the 2017 Conference on Empirical Methods in Natural Language Processing*, pages 2630–2640, Denmark. Association for Computational Linguistics.
- Kiril Gashteovski, Sebastian Wanner, Sven Hertling, Samuel Broscheit, and Rainer Gemulla. 2019. Opiec: An open information extraction corpus. In *AKBC*.
- Ruiying Geng, Binhua Li, Yongbin Li, Xiaodan Zhu, Ping Jian, and Jian Sun. 2019. Induction networks for few-shot text classification. In *Proceedings of the 2019 Conference on Empirical Methods in Natural Language Processing and the 9th International*

- Joint Conference on Natural Language Processing (EMNLP-IJCNLP), pages 3904–3913.
- Rohan Ghosh and Mehul Motani. 2021. Network-tonetwork regularization: Enforcing occam's razor to improve generalization. *Advances in Neural Information Processing Systems*, 34.
- Daehee Kim, Youngjun Yoo, Seunghyun Park, Jinkyu Kim, and Jaekoo Lee. 2021. Selfreg: Self-supervised contrastive regularization for domain generalization. In *Proceedings of the IEEE/CVF International Conference on Computer Vision*, pages 9619–9628.
- Keshav Kolluru, Vaibhav Adlakha, Samarth Aggarwal, Mausam, and Soumen Chakrabarti. 2020a. OpenIE6: Iterative Grid Labeling and Coordination Analysis for Open Information Extraction. In *Proceedings of the 2020 Conference on Empirical Methods in Natural Language Processing (EMNLP)*, pages 3748–3761, Online. Association for Computational Linguistics.
- Keshav Kolluru, Samarth Aggarwal, Vipul Rathore, Mausam, and Soumen Chakrabarti. 2020b. IMoJIE: Iterative memory-based joint open information extraction. In *Proceedings of the 58th Annual Meet*ing of the Association for Computational Linguistics, pages 5871–5886, Online. Association for Computational Linguistics.
- Da Li, Yongxin Yang, Yi-Zhe Song, and Timothy M. Hospedales. 2018a. Learning to generalize: Metalearning for domain generalization. In *Proceedings of the Thirty-Second AAAI Conference on Artificial Intelligence, New Orleans, Louisiana, USA, February 2-7, 2018*, pages 3490–3497. AAAI Press.
- Ya Li, Xinmei Tian, Mingming Gong, Yajing Liu, Tongliang Liu, Kun Zhang, and Dacheng Tao. 2018b. Deep domain generalization via conditional invariant adversarial networks. In *Proceedings of the European Conference on Computer Vision (ECCV)*, pages 624–639.
- Yaojie Lu, Qing Liu, Dai Dai, Xinyan Xiao, Hongyu Lin, Xianpei Han, Le Sun, and Hua Wu. 2022. Unified structure generation for universal information extraction. In *Proceedings of the 60th Annual Meeting of the Association for Computational Linguistics*, pages 5755–5772.
- Haitao Mi, Qiyu Ren, Yinpei Dai, Yifan He, Jian Sun, Yongbin Li, Jing Zheng, and Peng Xu. 2021. Towards generalized models for beyond domain api task-oriented dialogue. In AAAI-21 DSTC9 Workshop.
- Krikamol Muandet, David Balduzzi, and Bernhard Schölkopf. 2013. Domain generalization via invariant feature representation. In *Proceedings of the 30th International Conference on Machine Learning, ICML 2013, Atlanta, GA, USA, 16-21 June 2013*, volume 28 of *JMLR Workshop and Conference Proceedings*, pages 10–18. JMLR.org.

- Guoshun Nan, Jiaqi Zeng, Rui Qiao, Zhijiang Guo, and Wei Lu. 2021. Uncovering main causalities for long-tailed information extraction. In *Proceedings of the 2021 Conference on Empirical Methods in Natural Language Processing*, pages 9683–9695, Online and Punta Cana, Dominican Republic. Association for Computational Linguistics.
- Christina Niklaus, Matthias Cetto, André Freitas, and Siegfried Handschuh. 2018. A survey on open information extraction. In *Proceedings of the 27th International Conference on Computational Linguistics*, pages 3866–3878, Santa Fe, New Mexico, USA. Association for Computational Linguistics.
- Prashant Pandey, Mrigank Raman, Sumanth Varambally, and Prathosh Ap. 2021. Generalization on unseen domains via inference-time label-preserving target projections. In *Proceedings of the IEEE/CVF Conference on Computer Vision and Pattern Recognition*, pages 12924–12933.
- Carl Edward Rasmussen and Zoubin Ghahramani. 2000. Occam's razor. In Advances in Neural Information Processing Systems 13, Papers from Neural Information Processing Systems (NIPS) 2000, Denver, CO, USA, pages 294–300. MIT Press.
- Arpita Roy, Youngja Park, Taesung Lee, and Shimei Pan. 2019. Supervising unsupervised open information extraction models. In *Proceedings of the 2019 Conference on Empirical Methods in Natural Language Processing and the 9th International Joint Conference on Natural Language Processing (EMNLP-IJCNLP)*, pages 728–737, Hong Kong, China. Association for Computational Linguistics.
- Jacob Solawetz and Stefan Larson. 2021. LSOIE: A large-scale dataset for supervised open information extraction. In *Proceedings of the 16th Conference of the European Chapter of the Association for Computational Linguistics: Main Volume*, pages 2595–2600, Online. Association for Computational Linguistics.
- Gabriel Stanovsky and Ido Dagan. 2016. Creating a large benchmark for open information extraction. In *Proceedings of the 2016 Conference on Empirical Methods in Natural Language Processing*, pages 2300–2305, Austin, Texas. Association for Computational Linguistics.
- Gabriel Stanovsky, Julian Michael, Luke Zettlemoyer, and Ido Dagan. 2018. Supervised open information extraction. In *Proceedings of the 2018 Conference of the North American Chapter of the Association for Computational Linguistics: Human Language Technologies*, pages 885–895, New Orleans, Louisiana. Association for Computational Linguistics.
- Baochen Sun and Kate Saenko. 2016. Deep coral: Correlation alignment for deep domain adaptation. In *European conference on computer vision*, pages 443–450. Springer.

- Mingming Sun, Xu Li, Xin Wang, Miao Fan, Yue Feng, and Ping Li. 2018. Logician: A unified end-to-end neural approach for open-domain information extraction. In *Proceedings of the Eleventh ACM International Conference on Web Search and Data Mining, WSDM 2018, Marina Del Rey, CA, USA, February 5-9, 2018*, pages 556–564. ACM.
- Eric Tzeng, Judy Hoffman, Ning Zhang, Kate Saenko, and Trevor Darrell. 2014. Deep domain confusion: Maximizing for domain invariance. *arXiv preprint arXiv:1412.3474*.
- Yucheng Wang, Bowen Yu, Yueyang Zhang, Tingwen Liu, Hongsong Zhu, and Limin Sun. 2020. Tplinker: Single-stage joint extraction of entities and relations through token pair linking. In *Proceedings of the 28th International Conference on Computational Linguistics*, pages 1572–1582.
- Yucheng Wang, Bowen Yu, Hongsong Zhu, Tingwen Liu, Nan Yu, and Limin Sun. 2021. Discontinuous named entity recognition as maximal clique discovery. In *Proceedings of the 59th Annual Meeting of the Association for Computational Linguistics and the 11th International Joint Conference on Natural Language Processing (Volume 1: Long Papers)*, pages 764–774.
- Bowen Yu, Yucheng Wang, Tingwen Liu, Hongsong Zhu, Limin Sun, and Bin Wang. 2021. Maximal clique based non-autoregressive open information extraction. In *Proceedings of the 2021 Conference on Empirical Methods in Natural Language Processing*, pages 9696–9706, Online and Punta Cana, Dominican Republic. Association for Computational Linguistics.
- Bowen Yu, Zhenyu Zhang, Xiaobo Shu, Tingwen Liu, Yubin Wang, Bin Wang, and Sujian Li. 2020. Joint extraction of entities and relations based on a novel decomposition strategy. In *Proceedings of ECAI*, pages 2282–2289. IOS Press.
- Linjun Zhang, Zhun Deng, Kenji Kawaguchi, Amirata Ghorbani, and James Zou. 2021. How does mixup help with robustness and generalization? In 9th International Conference on Learning Representations, ICLR 2021, Virtual Event, Austria, May 3-7, 2021. OpenReview.net.
- Yan Zhang, Ruidan He, Zuozhu Liu, Kwan Hui Lim, and Lidong Bing. 2020. An unsupervised sentence embedding method by mutual information maximization. In *Proceedings of the 2020 Conference on Empirical Methods in Natural Language Processing*, pages 1601–1610, Online. Association for Computational Linguistics.
- Zhenyu Zhang, Bowen Yu, Haiyang Yu, Tingwen Liu, Cheng Fu, Jingyang Li, Chengguang Tang, Jian Sun, and Yongbin Li. 2022. Layout-aware information extraction for document-grounded dialogue: Dataset, method and demonstration. In *Proceedings of the 30th ACM International Conference on Multimedia*, pages 7252–7260.

Yingxiu Zhao, Zhiliang Tian, Huaxiu Yao, Yinhe Zheng, Dongkyu Lee, Yiping Song, Jian Sun, and Nevin Zhang. 2022. Improving meta-learning for low-resource text classification and generation via memory imitation. In *Proceedings of the 60th Annual Meeting of the Association for Computational Linguistics (Volume 1: Long Papers)*, pages 583–505

A GLOBE Dataset

A.1 Dataset Construction

To build GLOBE, we select six distinct data sources for human annotation: (1) **Insurance**, we use 保险 条款 (insurance policy) as the query, and retrieve relevant pdf documents in Baidu search engine² as the data source of the insurance domain; (2) Education, we select the pages under the education topic in the Wikipedia classification index³ as the data source of the education domain; (3) Finance, we crawl public financial reports, including the stock market, business, investment, and other topics, as the data source of the finance domain; (4) Government, we download official documents issued by government departments from the policy document library of the State Council⁴ as the data source of the government domain; (5) Medicine, we leverage the medical entity dictionary as a set of queries, and searched relevant texts in medical forums⁵ and online treatment manuals⁶ as the data source of the medicine domain; (6) News, we crawl news under the international news section of the Chinese News Service⁷ as the data source of the news domain. We used PDFPlumber⁸ to extract text from PDF documents, and used goose39 to extract the text of web pages.

We carefully select experienced annotators for dataset construction. A principled training procedure is adopted to ensure the annotators are well trained, and the annotators are required to pass test tasks. All annotators are required to study the annotation guidelines of SAOKE carefully. Before annotating GLOBE, the annotators need to have a test: labeling the sentences randomly selected in SAOKE and comparing them with the original annotations. Only those with a Gestalt F1 score greater than 0.95 are qualified for the final annotation. Two annotators label each sentence, and if they have disagreements on one sentence, one or more annotators are asked to judge it.

| | Ins | Edu | Fin | Gov | Med | News |
|------------|-------|-------|-------|-------|-------|-------|
| Number | 2,485 | 3,464 | 2,097 | 3,620 | 5,411 | 3822 |
| Percentage | 11.9% | 16.6% | 10.0% | 17.3% | 25.9% | 18.3% |

Table 8: The number and proportion of sentences belonging to different domains in GLOBE.

| | Overlapping | Discontinuous | Nested | Complicated |
|------------|-------------|---------------|--------|-------------|
| Number | 17,413 | 17,361 | 13,153 | 19,977 |
| Percentage | 83.3% | 83.1% | 62.9% | 95.6% |

Table 9: The number and proportion of sentences containing complicated facts in GLOBE.

| | [0,3] | [4,6] | [7,9] | [10,12] | [13,∞] |
|------------|-------|-------|-------|---------|--------|
| Number | 8,975 | 6,771 | 2,562 | 1,323 | 1,268 |
| Percentage | 42.9% | 32.4% | 12.3% | 6.3% | 6.1% |

Table 10: The number and proportion of sentences containing different number of facts in GLOBE.

A.2 Dataset Statistics

The final GLOBE dataset consists 110,122 open facts annotated on 20,899 sentences spanning 6 distinct domains, making it the largest and most diverse human-annotated OpenIE test set. This new dataset allows us to quantify the OpenIE performance in various downstream applications, and to better understand the limits of generalization exhibited by the most recent OpenIE methodology. Table 8 shows the number and proportion of sentences belonging to different domains. It can be found that there are at least 2k sentences in each domain, so the performance of OpenIE model can be fully measured. We count the number of sentences in the data set that contains at least one complicated fact, as shown in Table 9. Here discontinuous means that at least one fact element in the sentence is not a continuous span, overlapping means that multiple facts in the sentence share at least one element, while nested means that different elements share some common spans. It can be seen that identifying the discontinuous, overlapping, and nested facts is very important for OpenIE, because the sentences containing complicated facts account for 95.6% in GLOBE. We also report the fact number distribution in Table 10. Most sentences contain more than 4 facts, and even 6.1% sentences contain more than 12 facts, which increases the difficulty of extraction. As presented in the detailed analysis part of the main experiment, our proposed DragonIE model attains consistent gains in complicated fact extraction and multiple fact extraction.

²https://www.baidu.com

https://zh.wikipedia.org/wiki/

⁴http://www.gov.cn/zhengce/zhengcewenjianku/index.htm

⁵https://www.dxy.cn

⁶https://www.msdmanuals.cn/home

⁷https://www.chinanews.com.cn/world/

⁸https://github.com/jsvine/pdfplumber

⁹https://github.com/goose3/goose3

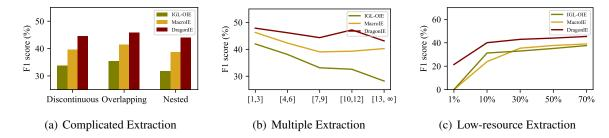


Figure 5: Gestalt F1 scores on (a) complicated extraction, (b) multiple extraction, and (c) low-resource extraction. All the analyses are conducted on the SAOKE test set.

B Detailed Experiments

B.1 Detailed Evaluation metrics

We report performance values computed by the three most widely adopted metrics in the OpenIE literature.: (1) CaRB-single considers the number of common words in (gold, predicted) pair for each argument of the fact by greedily matching gold with one of the predicted facts; (2) CaRB-multi allows a gold fact to be matched to multiple predicted ones, thus more relaxed than CaRB-single; (3) Gestalt converts each fact into a string and uses the Gestalt function to measure the string similarity of (gold, predicted) pair. Therefore, it requires not only the coincidence of tokens, but also the consistency of token order, thus being the most stringent metric.

B.2 Detailed Performance Comparison

Table 11-16 summarize the detailed results in 6 domains of the GLOBE dataset. DragonIE has significantly exceeded the baseline model in 54 evaluation metrics of 6 domains, which once again proves the effectiveness of our method. It is worth noting that there are great differences in the extraction performance in different domains, the highest F1 score of DragonIE is only 33.6%, indicating that there is still much room for improvement toward practical out-of-domain applications.

B.3 Detailed Analysis on SAOKE

Similar with the detailed analysis conducted on GLOBE in the main experiment, we also perform a fine-grained evaluation on SAOKE. (1) We select the sentences containing discontinuous or overlapping, or nested facts from SAOKE to form three complex test sets. (2) We validate DragonIE's capability in extracting different numbers of open facts by splitting the sentences into five classes according to the fact count. (3) We conduct low-resource experiments on five different partitions of the original SAOKE training sets (1/10/30/50/70%). As

presented in Figure 4, DragonIE again attains gains in all classes across three settings, consistent with the observation on GLOBE.

B.4 Deatiled Analysis on Edge Type Space

In Table 2, we list the edge type sets of MacroIE and DragonIE on SAOKE (also GLOBE). MacroIE needs 176 edge types, while DragonIE has only 21 edge types, reducing the edge types by 88%. Next, let's analyze the reasons carefully. Theoretically, MacroIE needs $O(r^2)$ edge types, while DragonIE is O(r), r represents the number of possible role types in open facts. There are 6 roles in SAOKE: {subject, predicate, object, time, place, qualifier}.

For MacroIE, different spans belonging to the same fact are connected to each other, by linking the beginning position and ending position of two spans, that is, there are 4 position types {B2B, B2E, E2B, E2E }. There is also a NEXT edge between adjacent spans belonging to the same kind of element to indicate the original order of spans. Therefore, a total of $(6 \times 6 + 1) \times 4 = 148$ edge types are required to represent the relations between 6 kinds of spans. In addition, SAOKE also defines 7 virtual predicates{ =, BIRTH, DEATH, NOT, DESC, ISA, IN}, which do not appear in the text. It is necessary to set virtual nodes for them and connect them to the boundary tokens of other elements in the fact. Therefore, $7 \times 4 = 28$ edge types are also required. So MacroIE needs 148 + 28 = 176 kinds of edges.

For DragonIE, it needs to set up a EB type edge and a BE type edge for each role, as well as a EE edge and a I edge. To identify the virtual predicate, DragonIE connects the object to the virtual predicate node, so there are 7 additional edges. So DragonIE needs $2 \times 6 + 2 + 7 = 21$ kinds of edges.

| $Model \downarrow - Metric \to$ | CaRB-single | | | CaRB-multi | | | Gestalt | | |
|----------------------------------|-------------|-----|--------|------------|------|--------|---------|-----|--------|
| | F1 | AUC | Opt.F1 | F1 | AUC | Opt.F1 | F1 | AUC | Opt.F1 |
| IGL-OIE | 18.1 | 5.6 | 18.7 | 21.3 | 7.7 | 22.2 | 15.0 | 4.0 | 14.0 |
| MacroIE | 16.7 | 4.6 | 16.9 | 18.8 | 6.0 | 19.0 | 13.2 | 2.9 | 13.3 |
| DragonIE (ours) | 24.7 | 9.5 | 25.3 | 28.1 | 12.5 | 29.0 | 20.8 | 7.4 | 21.4 |

Table 11: Out-of-domain Evaluation: Main results on the insurance domain of GLOBE.

| $Model\downarrow-Metric\to$ | CaRB-single | | | CaRB-multi | | | Gestalt | | |
|-----------------------------|-------------|------|--------|------------|------|--------|---------|------|--------|
| | F1 | AUC | Opt.F1 | F1 | AUC | Opt.F1 | F1 | AUC | Opt.F1 |
| IGL-OIE | 30.7 | 15.2 | 30.9 | 33.2 | 17.9 | 33.6 | 28.0 | 13.6 | 29.1 |
| MacroIE | 31.0 | 13.3 | 31.0 | 32.7 | 15.0 | 32.7 | 28.4 | 10.9 | 28.4 |
| DragonIE (ours) | 34.5 | 18.9 | 34.8 | 37.0 | 21.7 | 37.3 | 33.4 | 17.8 | 33.6 |

Table 12: Out-of-domain Evaluation: Main results on the education domain of GLOBE.

| $Model\downarrow$ - $Metric\to$ | CaRB-single | | | CaRB-multi | | | Gestalt | | |
|---------------------------------|-------------|------|--------|------------|------|--------|---------|------|--------|
| | F1 | AUC | Opt.F1 | F1 | AUC | Opt.F1 | F1 | AUC | Opt.F1 |
| IGL-OIE | 22.2 | 8.6 | 22.6 | 24.5 | 10.4 | 25.0 | 19.0 | 6.2 | 19.5 |
| MacroIE | 23.8 | 8.6 | 23.8 | 25.3 | 9.8 | 25.4 | 21.4 | 6.5 | 21.4 |
| DragonIE (ours) | 30.1 | 13.5 | 30.1 | 32.6 | 15.7 | 32.7 | 26.9 | 11.0 | 27.2 |

Table 13: Out-of-domain Evaluation: Main results on the finance domain of GLOBE.

| $Model\downarrow$ - $Metric\to$ | CaRB-single | | | CaRB-multi | | | Gestalt | | |
|---------------------------------|-------------|------|--------|------------|------|--------|---------|------|--------|
| | F1 | AUC | Opt.F1 | F1 | AUC | Opt.F1 | F1 | AUC | Opt.F1 |
| IGL-OIE | 26.3 | 11.1 | 26.4 | 28.9 | 13.2 | 28.9 | 24.8 | 10.2 | 25.3 |
| MacroIE | 28.3 | 12.5 | 28.3 | 30.1 | 14.3 | 30.3 | 26.1 | 10.2 | 26.2 |
| DragonIE (ours) | 32.6 | 16.5 | 32.7 | 35.1 | 19.2 | 35.4 | 32.9 | 16.2 | 33.0 |

Table 14: Out-of-domain Evaluation: Main results on the government domain of GLOBE.

| $Model\downarrow$ - $Metric\to$ | CaRB-single | | | CaRB-multi | | | Gestalt | | |
|---------------------------------|-------------|------|--------|------------|------|--------|---------|------|--------|
| | F1 | AUC | Opt.F1 | F1 | AUC | Opt.F1 | F1 | AUC | Opt.F1 |
| IGL-OIE | 26.6 | 12.0 | 26.7 | 29.0 | 13.9 | 29.1 | 21.0 | 8.5 | 21.3 |
| MacroIE | 27.9 | 12.0 | 28.2 | 29.1 | 13.2 | 29.5 | 23.8 | 8.8 | 24.0 |
| DragonIE (ours) | 34.5 | 18.5 | 34.6 | 36.4 | 20.6 | 36.6 | 31.0 | 15.0 | 31.1 |

Table 15: Out-of-domain Evaluation: Main results on the medicine domain of GLOBE.

| $Model \downarrow - Metric \to$ | CaRB-single | | | CaRB-multi | | | Gestalt | | |
|----------------------------------|-------------|-----|--------|------------|------|--------|---------|-----|--------|
| | F1 | AUC | Opt.F1 | F1 | AUC | Opt.F1 | F1 | AUC | Opt.F1 |
| IGL-OIE | 21.5 | 7.4 | 21.7 | 23.9 | 9.1 | 24.2 | 16.8 | 4.9 | 17.3 |
| MacroIE | 20.1 | 5.9 | 20.1 | 21.6 | 6.9 | 21.7 | 17.2 | 4.1 | 17.2 |
| DragonIE (ours) | 23.6 | 9.1 | 23.7 | 25.9 | 10.6 | 26.0 | 20.7 | 7.2 | 20.8 |

Table 16: Out-of-domain Evaluation: Main results on the news domain of GLOBE.

Model

Edge Type Set

MacroIE

ROLE-PAIR->predicate->qualifier-E2B, PREDEFINED-CLI->NOT-E2E, ROLE-PAIR->place->predicate-B2E, PREDEFINED-CLI->BIRTH-B2B, ROLE-PAIR->place->time-E2B, ROLE-PAIR->qualifier->time E2B, ROLE-PA PAIR->subject->qualifier-E2B, ROLE-PAIR->qualifier->predicate-E2E, ROLE-PAIR->subject->subjec ROLE-PAIR->subject->time-E2E. ROLE-PAIR->object->qualifier-E2B, ROLE-PAIR->time->object-E2B, PREDEFINED-CLI->DEATH-B2E, ROLE-PAIR->predicate->qualifier-B2B, ROLE-PAIR->object->qualifier-E2E, ROLE-PAIR->place->subject-E2E, ROLE-PAIR->time->place-B2B, ROLE-PAIR->subject->object-B2E, ROLE-PAIR->time->subject-E2E, PREDEFINED-CLI->NOT-B2E, ROLE-PAIR->place->subject-B2B, ROLE-PAIR->subject-B2B, ROLE-PAIR->subje PAIR->subject->qualifier- E2E, ROLE-PAIR->object->subject-E2B, ROLE-PAIR->predicate->place-E2B, ROLE-PAIR->subject->time-B2E, ROLE-PAIR->subject->place-B2B, ROLE-PAIR->place->object-B2E, ROLE-PAIR->time-B2B, ROLE-PAIR->object->place-E2B, ROLE-PAIR->qualifier->predicate-B2B, PREDEFINED-CLI->ISA-B2E, ROLE-PAIR->time->predicate-E2E, ROLE-PAIR->time->time-E2B, ROLE-PAIR place->object-E2E, ROLE-PAIR->place->qualifier-B2B, PREDEFINED-CLI->=-B2E, ROLE-PAIR->qualifier-B2B, PREDEFINED-CLI->=-B2E, ROLE-PAIR->qualifier-PAIR->qualifier-PAIR->qualifier-PAIR->qualifier-PAIR->qualifier-PAIR->qualifier-PAIR->qualifier-PAIR->qualifier-PAIR->qualifier-PAIR->qualifier-PAIR->qualifier-PAIR->qualifier-PAIR->qualifier-PAIR->qualifier-PAIR->qualifier-PAIR->quali >time-E2E, ROLE-PAIR->subject->place-B2E, ROLE-PAIR->subject->predicate-B2E, ROLE-PAIR->qualifier->object-E2E, ROLE-PAIR->predicate->place-B2B, PREDEFINED-CLI->DESC-B2B, ROLE-PAIR->place->predicate-E2E, ROLE-PAIR->subject->object-E2B, ROLE-PAIR->predicate qualifier-B2E, ROLE-PAIR->object->predicate-E2B, NEXT-E2E, ROLE-PAIR->time->qualifier-B2B, PREDEFINED-CLI->BIRTH-E2E, ROLE-PAIR->predicate->predicate-B2E, ROLE-PAIR->time-> predicate-E2B, ROLE-PAIR->object->place-B2B, ROLE-PAIR->qualifier->object-E2B, ROLE-PAIR->time->qualifier-E2E, ROLE-PAIR->subject->predicate-B2B, ROLE-PAIR->place->qualifier-E2B, ROLE-PAIR->place->place-B2E, ROLE-PAIR->time->predicate-B2E, ROLE-PAIR->subject->object-B2B, ROLE-PAIR->predicate->time-E2E, PREDEFINED-CLI->=-B2B, PREDEFINED-CLI->NOT-B2B, ROLE-PAIR->predicate->subject-E2E, ROLE-PAIR->qualifier->object-B2E, ROLE-PAIR->time->time-E2E, ROLE-PAIR->place->predicate-B2B, ROLE-PAIR->time->qualifier-E2B. ROLE-PAIR->object->subject-B2B, ROLE-PAIR->subject->qualifier-B2E, PREDEFINED-CLI->DEATH-B2B, ROLE-PAIR->object->place-B2E, ROLE-PAIR->object->predicate-B2B, PREDEFINED-CLI->IN B2E, ROLE-PAIR->object-E2E, ROLE-PAIR->qualifier->subject-E2E, ROLE-PAIR->time->object-E2E, PREDEFINED-CLI->=-E2E, ROLE-PAIR->qualifier->predicate-E2B, ROLE-PAIR->subject->time-B2B, PREDEFINED-CLI->=-E2E, ROLE-PAIR->qualifier->predicate-E2B, ROLE-PAIR->subject->time-B2B, ROLE-PAIR->time->object-B2E, ROLE-PAIR->subject-B2E, ROLE-PAIR->subject-B2B, ROLE-PA ROLE-PAIR->object->qualifier-B2B, PREDEFINED-CLI->BIRTH-E2B, ROLE-PAIR->object->object-B2B, ROLE-PAIR->subject->predicate-E2B, ROLE-PAIR->qualifier-Squalifier-E2B, ROLE-PAIR->subject->place-E2E, ROLE-PAIR->object->time-E2B, ROLE-PAIR->time->predicate-B2B, ROLE-PAIR->object->qualifier-B2E, ROLE-PAIR->predicate->time-E2B, ROLE-PAIR->time->qualifier-B2E, ROLE-PAIR->predicate->object-B2B, ROLE-PAIR->predicate-S0B, ROLE-PA ROLE-PAIR->place->time-B2E, ROLE-PAIR->predicate->qualifier-E2E, PREDEFINED-CLI->DESC-E2E, ROLE-PAIR->predicate-E2B, ROLE-PAIR->qualifier->predicate-B2E, ROLE-PAIR->predicate->place-place B2E, ROLE-PAIR->object->object-B2E, ROLE-PAIR->qualifier->place-B2E, PREDEFINED-CLI->DESC-B2E, ROLE-PAIR->time->place-B2E, ROLE-PAIR->subject->predicate-E2E, PREDEFINED-CLI ISA-E2E, ROLE-PAIR->time->place-B2E, ROLE-PAIR->subject->predicate-E2E, PREDEFINED-CLI ISA-E2E, ROLE-PAIR->time->place-B2E, ROLE-PAIR->subject->predicate-E2E, PREDEFINED-CLI ISA-E2E, ROLE-PAIR->time->place-B2E, ROLE-PAIR->subject->predicate-E2E, PREDEFINED-CLI ISA-E2E, ROLE-PAIR->time->place-B2E, ROLE-PAIR->time->place-B2E, ROLE-PAIR->time->place-B2E, ROLE-PAIR->time->place-B2E, ROLE-PAIR->time-place-B2E, ROLE-PAIR->time-plac PAIR->object->predicate-E2E, ROLE-PAIR->predicate->object-E2B, PREDEFINED-CLI->DEATH-E2E, PREDEFINED-CLI->IN-E2E, ROLE-PAIR->qualifier->qualifier B2E, ROLE-PAIR->object->time-B2E, ROLE-PAIR-PAIR->object->subject-B2E, ROLE-PAIR->place->subject-B2E, NEXT-B2E, PREDEFINED-CLI->NOT-E2B, NEXT-B2B, ROLE-PAIR->place->object-E2B, ROLE-PAIR->predicate->subject-E2B, PREDEFINED-CLI->DESC-E2B, PREDEFINED-CLI->IN-E2B, ROLE-PAIR->subject->subject-E2B, ROLE-PAIR->qualifiersubject-B2E, PREDEFINED-CLI->DEATH-E2B, ROLE-PAIR->object->time-E2E, PREDEFINED-CLI->ISA-B2B, ROLE-PAIR->place->subject-E2B, ROLE-PAIR->place-E2B, ROLE-PAIR-> subject->qualifier-B2B, ROLE-PAIR->qualifier->place-E2B, ROLE-PAIR->object->predicate-B2E, ROLE-PAIR->qualifier->place-B2B, ROLE-PAIR->qualifier->qualifier->gpa ROLE-PAIR->predicate->subject-B2E, ROLE-PAIR->predicate->time-B2E, PREDEFINED-CLI->BIRTH-B2E, ROLE-PAIR->predicate->time-B2B, ROLE-PAIR->qualifier->place-E2E, ROLE-PAIR->qualifier-Squalifier-E2E, ROLE-PAIR->time->subject-E2B, ROLE-PAIR->object->object-E2E, ROLE-PAIR->qualifier->subject-B2B, PREDEFINED-CLI->=-E2B, ROLE-PAIR->place->qualifier-B2E, ROLE-PAIR->predicate->predicate-B2B, ROLE-PAIR->subject->time-E2B, ROLE-PAIR->subject->object-E2E, ROLE-PAIR->place->qualifier-E2E, ROLE-PAIR->subject->place-E2B, ROLE-PAIR->predicate->object-B2E, ROLE-PAIR->subject-PAIR->time->place-E2B, ROLE-PAIR->place->place-PAIR->place->place-PAIR->subject-B2E, ROLE-PAIR->time->place-E2B, ROLE-PAIR->place->place-PAIR->place->place-PAIR B2B, ROLE-PAIR->time-B2E, ROLE-PAIR->object-E2B, ROLE-PAIR->time->place-E2E, ROLE-PAIR->place-F2E, ROLE-PAIR->time-B2B, ROLE-PAIR->time->subject-B2B, PREDEFINED-CLI->IN-B2B, ROLE-PAIR->time->place-F2E, ROLE-PAIR->time-F2E, ROLE-PAIR->time-F2E, ROLE-PAIR->time-F2E, ROLE-F2E, ROLE-ROLE-PAIR->predicate->place-E2E, ROLE-PAIR->place->time-E2E, PAIR->predicate->predicate-E2E. ROLE-PAIR->object->place-E2E, ROLE-PAIR->qualifier->time-B2B, ROLE-PAIR->object->time-B2B, NEXT-E2B, ROLE-PAIR->time->object-B2B, ROLE-PAIR->predicate->object-E2E, PREDEFINED-CLI->ISA-E2B, ROLE-PAIR->qualifier->object-B2B, ROLE-PAIR->qualifier->subject-E2B, ROLE-PAIR->predicate->subject-B2B, ROLE-PAIR->place->predicate-E2B, ROLE-PAIR->qualifier->time-B2E, ROLE-PAIR->place->predicate-E2B, ROLE-PAIR->place->object-B2B

DragonIE

BE-object, BE-place, BE-predicate, BE-qualifier, BE-subject, BE-time, object->=, object-> BIRTH, object-> IN, object->NOT, object->DESC, object->ISA, object->DEATH, EE, I, EB-object, EB-place, EB-predicate, EB-qualifier, EB-subject, EB-time

Table 17: The edge type set of MacroIE and DragonIE