PCT-CycleGAN: Paired Complementary Temporal Cycle-Consistent Adversarial Networks for Radar-Based Precipitation Nowcasting

Jaeho Choi*

Korea Meteorological Administration Seoul, Republic of Korea jaehochoi2021@korea.kr

Yura Kim Seoul, Republic of Korea yrkim110@korea.kr

Kwang-Ho Kim Korea Meteorological Administration Korea Meteorological Administration Seoul, Republic of Korea khkim777@korea.kr

Sung-Hwa Jung Korea Meteorological Administration Seoul, Republic of Korea shjung95@korea.kr

ABSTRACT

The precipitation nowcasting methods have been elaborated over the centuries because rain has a crucial impact on human life. Not only quantitative precipitation forecast (QPF) models and convolutional long short-term memory (ConvLSTM), but also various sophisticated methods such as the latest MetNet-2 are emerging. In this paper, we propose a paired complementary temporal cycleconsistent adversarial networks (PCT-CycleGAN) for radar-based precipitation nowcasting, inspired by cycle-consistent adversarial networks (CycleGAN), which shows strong performance in imageto-image translation. PCT-CycleGAN generates temporal causality using two generator networks with forward and backward temporal dynamics in paired complementary cycles. Each generator network learns a huge number of one-to-one mappings about timedependent radar-based precipitation data to approximate a mapping function representing the temporal dynamics in each direction. To create robust temporal causality between paired complementary cycles, novel connection loss is proposed. And torrential loss to cover exceptional heavy rain events is also proposed. The generator network learning forward temporal dynamics in PCT-CycleGAN generates radar-based precipitation data 10 minutes from the current time. Also, it provides a reliable prediction of up to 2 hours with iterative forecasting. The superiority of PCT-CycleGAN is demonstrated through qualitative and quantitative comparisons with several previous methods.

Ikhyun Cho

Korea Meteorological Administration Seoul, Republic of Korea ehcho@kma.go.kr

CCS CONCEPTS

 Computing methodologies → Computer vision; Machine learning; • Applied computing \rightarrow Earth and atmospheric sciences; Forecasting.

KEYWORDS

PCT-CycleGAN; generative model; weather radar; precipitation nowcasting

ACM Reference Format:

Jaeho Choi, Yura Kim, Kwang-Ho Kim, Sung-Hwa Jung, and Ikhyun Cho. 2023. PCT-CycleGAN: Paired Complementary Temporal Cycle-Consistent Adversarial Networks for Radar-Based Precipitation Nowcasting. In Proceedings of the 32nd ACM International Conference on Information and Knowledge Management (CIKM '23), October 21–25, 2023, Birmingham, United Kingdom. ACM, New York, NY, USA, 11 pages. https://doi.org/10.1145/3583780.3615006

1 INTRODUCTION

Rain has had a close influence on human life since ancient times. Therefore, precipitation forecasting has always been a topic of human interest. There have been many attempts to predict precipitation from a meteorological point of view. Typically, the development of numerical weather prediction (NWP) models has been at the center of these attempts [52, 56]. The NWP models support good quantitative precipitation forecasting across a wide timeline. However, the NWP models cannot guarantee accuracy in the first few hours because they develop the convective-scale structures in the early stages of forecasting [50]. This limitation is called a spinup problem. To solve this problem, the importance of nowcasting, which focuses on short-term forecasting, has increased.

In meteorology, nowcasting generally refers to a model or forecasting that accurately predicts weather within about two hours from now. In particular, the precipitation nowcasting is generally based on weather radar observations. Although various quantitative precipitation forecast (QPF) models exist [14, 54], perfect precipitation nowcasting is always a challenge. With the great success of generative models such as generative adversarial networks (GANs) [17, 18], there are increasing attempts to use these for precipitation nowcasting. However, there are very few successful cases. This is because precipitation data include various distributions that

^{*}Corresponding author. This research was supported by the "Development of radar based severe weather nowcasting technology (KMA2021-03122)" of "Development of integrated application technology for Korea weather radar" project funded by the Weather Radar Center, Korea Meteorological Administration.

Publication rights licensed to ACM. ACM acknowledges that this contribution was authored or co-authored by an employee, contractor or affiliate of a national government. As such, the Government retains a nonexclusive, royalty-free right to publish or reproduce this article, or to allow others to do so, for Government purposes only CIKM '23, October 21-25, 2023, Birmingham, United Kingdom

^{© 2023} Copyright held by the owner/author(s). Publication rights licensed to ACM. ACM ISBN 979-8-4007-0124-5/23/10...\$15.00 https://doi.org/10.1145/3583780.3615006

Jaeho Choi, Yura Kim, Kwang-Ho Kim, Sung-Hwa Jung, and Ikhyun Cho

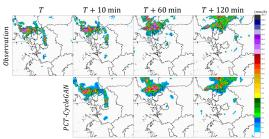


Figure 1: Precipitation nowcasting in Seoul using paired complementary temporal cycle-consistent adversarial networks (PCT-CycleGAN). The starting point *T* is 2022-08-07 00:00 (UTC).

are very difficult to learn, so in-depth analysis and understanding of precipitation data through collaboration between artificial intelligence researchers and meteorologists are required.

Inspired by cycle-consistent adversarial networks (CycleGAN) [58], we propose a novel precipitation nowcasting method which is called paired complementary temporal cycle-consistent adversarial networks (PCT-CycleGAN) as shown in Figure 1. PCT-CycleGAN trains two generators and two discriminators in paired complementary cycles. One generator learns mapping into one step future (forward temporal dynamics), and the other learns mapping into one step past (backward temporal dynamics). The two discriminators determine whether the mapping into the future and the past are appropriate, respectively. Here, we focus on a regional part of the mesoscale convective system. Therefore, the mapping from the distributions of current precipitation echoes to the distributions of future precipitation echoes and vice versa can be finitely modeled. In addition, the mapping should guarantee the temporal causality that does not reverse or stop. PCT-CycleGAN removes the identity loss added in the vanilla CycleGAN and adds paired data and connection loss concepts to guarantee robust temporal causality. We evaluate PCT-CycleGAN on three different datasets according to the Köppen-Geiger climate classification criteria [5]. As a result, PCT-CycleGAN outperforms the existing representative QPF model, the McGill algorithm for precipitation nowcasting by lagrangian extrapolation (MAPLE) [54], during a lead time of two hours. It also outperforms convolutional long short-term memory (ConvLSTM) [48], a representative recurrent neural networks (RNNs) series model for precipitation nowcasting. And comparison with MetNet-2 [11], the latest deep learning model for precipitation nowcasting, is also performed. The critical success index (CSI) [47], the peak signal-to-noise ratio (PSNR), and the structural similarity index measure (SSIM) are used for comparative evaluation [55].

The remainder of this paper is structured as follows. Section 2 reviews related work briefly. Section 3 describes the details of PCT-CycleGAN such as proposed objective functions and network architectures. Section 4 demonstrates the superiority of our proposed method through evaluation and discusses its limitations. Finally, we conclude the paper in Section 5.

2 RELATED WORK

• Generative Adversarial Networks. GANs are one of the most innovative ideas that have succeeded in the field of artificial intelligence [17, 33]. GANs consist of two kinds of networks, which

are called generator and discriminator. The goal of the generator is to learn the probability distribution that generated the training data [18]. In other words, the generator becomes possible to generate fake data that is difficult to discriminate from real data through the training process. The goal of the discriminator is to distinguish between real and fake data. During the training process, the quality of generated fake data is increased via the discriminator's feedback. • Least Squares Generative Adversarial Networks. The key to the optimization of the regular GANs is to minimize the Jensen-Shannon divergence (JSD) between the model's distribution and the data-generating process [17]. However, this approach causes weaknesses such as mode collapse and learning instability. Thus, there were attempts to improve the objective function of regular GANs. Instead of the minimum of JSD, Wasserstein GANs (WGANs) [1], which find the minimum value of earth mover's distance (EMD), and its improved version with gradient penalty (GP), WGAN-GP appeared [19]. And least squares GANs (LSGANs) [37, 38], which find the minimum value of Pearson χ^2 divergence, also appeared. In particular, LSGANs are used in many GAN-based applications because of their simple implementation and good performance [8, 10, 30, 41, 60]. We adopt the adversarial losses of LSGANs as a part of our optimization functions because of their faster and more stable convergence rate.

• Cycle-Consistent Adversarial Networks. The image-to-image translation is one of the popular topics in the deep learning area, and various studies have been made [13, 23, 24, 28, 34, 35, 43, 58]. In particular, techniques based on GANs become a golden key in the field of image-to-image translation because of their powerful ability to formulate and generate high-resolution images [57]. As a pioneer, Pix2Pix succeeded in paired image-to-image translation using conditional GANs [24]. Based on this, CycleGAN solved the unpaired image-to-image translation using cycle-consistency loss [58]. CycleGAN, which assumes the relationship between the two domains as a bijection, is shown good performance in various fields [25, 29, 32, 39, 43]. In particular, the applied study of Kwon and Park used CycleGAN to predict the next frame for the video [29]. Their proposed multi-input-single-output generator, which should maintain the input sequence of images, does not create temporal causality via CycleGAN by itself. However, PCT-CycleGAN obtains temporal causality from its own losses without forced input sequences.

• **Precipitation Nowcasting via Deep Learning.** Accurate precipitation nowcasting is a long-standing challenge in meteorology because rain has a huge impact on human life. Various meteorological models for precipitation nowcasting were built [12, 15, 16, 40, 44, 52, 54], but it is always a difficult problem for humans to accurately consider complex factors for natural phenomena. As the deep learning model has great success in various fields, several attempts are active to apply this to precipitation nowcasting. The ConvLSTM, which can make better predictions than the method based on the optical flow of consecutive radar maps, appeared in 2015 [48]. Following the success of ConvLSTM, various models for precipitation nowcasting based on RNNs emerged to capture temporal changes in radar echoes [2, 6, 7, 26, 36, 49]. In 2020, RainNet, which uses an encoder-decoder architecture such as U-Net, appeared [3]. After the birth of RainNet, many models for precipitation nowcasting used U-Net architecture [4, 20, 46, 53]. In recent years, ResNet-based models are in the spotlight [21]. Two representative models using residual blocks of ResNet, the deep generative model of rainfall (DGMR) and MetNet-2 showed successful results for several hours of precipitation forecasting [11, 45]. To obtain temporal causality, DGMR and MetNet-2 use the convolutional gated recurrent unit (ConvGRU) and ConvLSTM, respectively [51]. In other words, both models also depend on RNNs. We adopt residual blocks for performance, but not RNNs. Nevertheless, PCT-CycleGAN guarantees great predictive results within the scope of nowcasting.

3 PROPOSED METHOD

As described in Figure 2, PCT-CycleGAN consists of two cycles and uses composite hybrid surface rainfall (HSR) [42], the radarbased precipitation data. A total of four different networks are trained in two cycles. *Generator*_{forward} and *Generator*_{backward} learn the mapping from present to future and from future to present, respectively. *Discriminator*(t_{i+step}) and *Discriminator*(t_i) evaluate the mapping accuracy of *Generator*_{forward} and *Generator*_{backward}, respectively.

For clarity, we briefly explain the notations used in the rest of the paper. A sample of data, HSR_i , used as input to the model is denoted as follows:

$$HSR_i \triangleq \left(HSR(t_i)_{real}, \ HSR(t_{i+step})_{real} \right), \tag{1}$$

where t_i is an arbitrary element of $T_n = \{t_1, t_2, \dots, t_n\}$, the arithmetic sequence of discrete-time; $n \in \mathbb{Z}^+$, $i \in \mathbb{Z}^+$, $step \in \mathbb{Z}^+$, and $i + step \leq n$. Note that $HSR(t_i)_{real}$ represents real HSR data at time t_i . *Cycle* 1, which predicts the future from the known present and predicts the present again from the predicted future, is defined as follows:

$$Cycle \ 1 \ \triangleq HSR(t_i)_{real} \xrightarrow{G_f} HSR(t_{i+step})_{fake}$$
$$\xrightarrow{G_b} HSR(t_i)_{cycled}, \tag{2}$$

where subscripts fake and cycled represent data generated from real and data generated from fake, respectively; G_f and G_b indicate $Generator_{forward}$ and $Generator_{backward}$ in Figure 2, respectively. Cycle 2, which predicts the present from the known future and predicts the future again from the predicted present, is defined as follows:

$$Cycle 2 \triangleq HSR(t_{i+step})_{real} \xrightarrow{G_b} HSR(t_i)_{fake}$$
$$\xrightarrow{G_f} HSR(t_{i+step})_{cycled}, \tag{3}$$

where variables are identical to variables in Equation (2). In addition, $Discriminator(t_{i+step})$ and $Discriminator(t_i)$ are denoted as $D(t_{i+step})$ and $D(t_i)$, respectively. $\delta(t_{i+step})_{real}$, $\delta(t_{i+step})_{fake}$, $\delta(t_i)_{real}$, and $\delta(t_i)_{fake}$, the outputs of $D(t_{i+step})$ and $D(t_i)$, are denoted as follows:

$$\delta(t_{i+step})_{real} \triangleq D(t_{i+step}) (HSR(t_{i+step})_{real}), \tag{4}$$

$$\delta(t_{i+step})_{fake} \triangleq D(t_{i+step}) \big(HSR(t_{i+step})_{fake} \big), \tag{5}$$

$$\delta(t_i)_{real} \triangleq D(t_i) (HSR(t_i)_{real}), \tag{6}$$

$$\delta(t_i)_{fake} \triangleq D(t_i) \big(HSR(t_i)_{fake} \big). \tag{7}$$

And the L1 norms $L1(t_{i+step})_{fake}$, $L1(t_{i+step})_{cycled}$, $L1(t_i)_{fake}$, and $L1(t_i)_{cucled}$ are denoted as follows:

$$L1(t_{i+step})_{fake} \triangleq \left\| HSR(t_{i+step})_{fake} - HSR(t_{i+step})_{real} \right\|_{1}, \tag{8}$$
$$L1(t_{i+step})_{cucled}$$

$$\triangleq \left\| HSR(t_{i+step})_{cycled} - HSR(t_{i+step})_{real} \right\|_{1}, \qquad (9)$$

$$L1(t_{i})_{colo}$$

$$\triangleq \left\| HSR(t_i)_{fake} - HSR(t_i)_{real} \right\|_1, \tag{10}$$

$$L1(t_i)_{cucled}$$

$$\triangleq \left\| HSR(t_i)_{cycled} - HSR(t_i)_{real} \right\|_1.$$
(11)

Note that Equations (4)–(7) are used in Section 3.1.1; Equations (8)–(11) are used in Section 3.1.2 and 3.1.3.

3.1 Optimization

PCT-CycleGAN receives HSR_i as input and distributes $HSR(t_i)_{real}$ and $HSR(t_{i+step})_{real}$ to Cycle 1 and Cycle 2, respectively. With the complementary optimization of Cycle 1 and Cycle 2, the model obtains robust temporal causality. Our proposed objective functions can be formulated into four kinds of terms, *i.e.*, adversarial loss, cycle-consistency loss, connection loss, and torrential loss. The description of the four losses continues in Section 3.1.1, 3.1.2, 3.1.3, and 3.1.4 respectively.

3.1.1 Adversarial Loss. We apply adversarial losses to match the distributions of $HSR(t_{i+step})_{real}$ and $HSR(t_{i+step})_{fake}$. (Adversarial Loss (forward) in Figure 2.) Likewise, we also apply adversarial losses to match the distribution of $HSR(t_i)_{real}$ and $HSR(t_i)_{fake}$. (Adversarial Loss (backward) in Figure 2.) In particular, we adopt the adversarial losses of LSGANs and extend them for two complementary cycles [37, 38]. In other words, our adversarial losses are as follows:

$$\mathcal{L}_{adv}(D(t_{i+step}))$$

$$= \frac{1}{2} \mathbb{E}_{HSR(t_{i+step})_{real} \sim p(t_{i+step})} \left[\left(\delta(t_{i+step})_{real} - 1 \right)^{2} \right]$$

$$+ \frac{1}{2} \mathbb{E}_{HSR(t_{i})_{real} \sim p(t_{i})} \left[\left(\delta(t_{i+step})_{fake} \right)^{2} \right], \quad (12)$$

$$\mathcal{L}_{adv}(G_{f})$$

$$= \frac{1}{2} \mathbb{E}_{HSR(t_i)_{real} \sim p(t_i)} \Big[(\delta(t_{i+step})_{fake} - 1)^2 \Big],$$
(13)

$$\mathcal{L}_{adv}(D(t_i)) = \frac{1}{2} \mathbb{E}_{HSR(t_i)_{real} \sim p(t_i)} \left[\left(\delta(t_i)_{real} - 1 \right)^2 \right] + \frac{1}{2} \mathbb{E}_{HSR(t_{i+step})_{real} \sim p(t_{i+step})} \left[\left(\delta(t_i)_{fake} \right)^2 \right], \quad (14)$$

$$\mathcal{L}_{adv}(G_b)$$

$$= \frac{1}{2} \mathbb{E}_{HSR(t_{i+step})_{real} \sim p(t_{i+step})} \Big[\left(\delta(t_i)_{fake} - 1 \right)^2 \Big], \qquad (15)$$

where $p(t_{i+step})$ and $p(t_i)$ indicate distributions of $HSR(t_{i+step})_{real}$ and $HSR(t_i)_{real}$, respectively.

In our preliminary experiments, training using the adversarial losses of regular GANs was not successful. Also, training using

Jaeho Choi, Yura Kim, Kwang-Ho Kim, Sung-Hwa Jung, and Ikhyun Cho

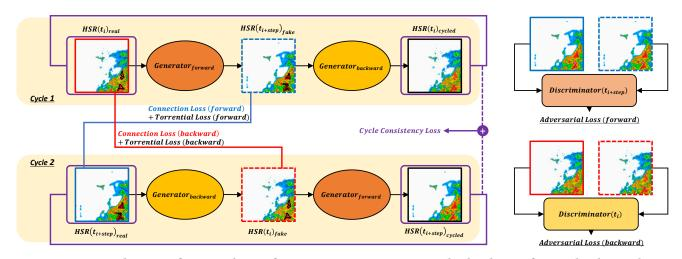


Figure 2: Training schematic of PCT-CycleGAN for precipitation nowcasting with a batch size of 1. For the clear and concise explanation, $Generator_{forward}$, $Generator_{backward}$, $Discriminator(t_{i+step})$, and $Discriminator(t_i)$ are denoted as G_f , G_b , $D(t_{i+step})$, and $D(t_i)$, respectively. Two generators (G_f and G_b) and two discriminators ($D(t_{i+step})$ and $D(t_i)$) are trained via two cycles. G_f and G_b generate the fake composite hybrid surface rainfall (HSR) of the next time step and the previous time step from the input HSR, respectively. $D(t_{i+step})$ discriminates the fake HSR generated by G_f and the real HSR. Similarly, $D(t_i)$ discriminates the fake HSR generated by G_f and the real HSR. Similarly, $D(t_i)$ discriminates the fake HSR generated by G_f and the real $HSR(t_i)$, and generates cycled $HSR(t_i)$ again from the generated future, *i.e.*, $Cycle 1 \triangleq HSR(t_i)_{real} \rightarrow HSR(t_{i+step})_{fake} \rightarrow HSR(t_i)_{cycled}$. Cycle 2 generates the one-step fake past from the real $HSR(t_{i+step})$, and generates cycled $HSR(t_{i+step})_{real} \rightarrow HSR(t_i)_{fake} \rightarrow HSR(t_{i+step})_{cycled}$. The final goal of the model is to make real, fake, and cycled HSR identical. In other words, it should be $HSR(t_i)_{real} \approx HSR(t_i)_{cycled}$ and $HSR(t_{i+step})_{real} \approx HSR(t_{i+step})_{fake} \approx HSR(t_{i+step})_{cycled}$ after training. Black marks in $HSR(t_i)_{real}$, $HSR(t_i)_{fake}$, $HSR(t_i)_{fake}$, $HSR(t_{i+step})_{real}$, and $HSR(t_{i+step})_{fake}$ represent precipitation above the threshold used for the computation of torrential losses.

WGAN-GP required more time. So the adversarial losses of LSGANs were finally chosen.

3.1.2 Cycle-Consistency Loss. We apply the cycle-consistency loss into the time-series domain to create temporal causality [58]. In other words, the cycle-consistency loss is used to satisfy the following conditions:

$$HSR(t_{i+step})_{cycled} \approx HSR(t_{i+step})_{real},$$
 (16)

$$HSR(t_i)_{cycled} \approx HSR(t_i)_{real}.$$
 (17)

Therefore, the cycle-consistency loss, represented in purple in Figure 2, is as follows:

$$\mathcal{L}_{cyc}(G_{f}, G_{b})$$

$$= \mathbb{E}_{HSR(t_{i+step})_{real} \sim p(t_{i+step})} \Big[L1(t_{i+step})_{cycled} \Big]$$

$$+ \mathbb{E}_{HSR(t_{i})_{real} \sim p(t_{i})} \Big[L1(t_{i})_{cycled} \Big].$$
(18)

Here, $p(t_{i+step})$ and $p(t_i)$ indicate distributions of $HSR(t_{i+step})_{real}$ and $HSR(t_i)_{real}$, respectively.

3.1.3 Connection Loss. We apply novel connection losses with adversarial losses to satisfy the following conditions:

$$HSR(t_{i+step})_{real} \approx HSR(t_{i+step})_{fake},$$
 (19)

$$HSR(t_i)_{real} \approx HSR(t_i)_{fake}.$$
 (20)

To satisfy Equations (19) and (20), the connection loss (forward) $\mathcal{L}_{con}(G_f)$ and connection loss (backward) $\mathcal{L}_{con}(G_b)$ are as follows:

$$= \mathbb{E}_{HSR_i \sim (p(t_i), \ p(t_{i+step}))} \left[L1(t_{i+step})_{fake} \right], \qquad (21)$$

 $\mathcal{L}_{con}(G_b)$

(c)

$$= \mathbb{E}_{HSR_i \sim (p(t_i), p(t_{i+step}))} \Big[L1(t_i)_{fake} \Big], \tag{22}$$

where $p(t_i)$ and $p(t_{i+step})$ indicate distributions of $HSR(t_i)_{real}$ and $HSR(t_{i+step})_{real}$, respectively. Also, in Figure 2, $\mathcal{L}_{con}(G_f)$ and $\mathcal{L}_{con}(G_b)$ are represented in blue and red, respectively.

In our preliminary experiments, using only adversarial losses and cycle-consistency loss did not capture the changes over time well. However, the identity loss, additionally adopted in the original CycleGAN to improve performance [58], could not be used in our experiments because it breaks temporal causality. For example, G_f should always be a mapping from the present to the future, but if the identity loss is added, it can also represent a mapping from the present to the present. Instead of the identity loss, we added connection losses, inspired by Pix2Pix [24], to help G_f and G_b capture the temporal changes.

3.1.4 Torrential Loss. We apply torrential losses to cover exceptional heavy rain events well. The torrential loss aims to maximize the CSI of generated HSR [47]. According to design criteria, the threshold of CSI is constrained to a high value above 25mm/h. Therefore, the torrential loss (forward) $\mathcal{L}_{tor}(G_f)$ and torrential

PCT-CycleGAN

CIKM '23, October 21-25, 2023, Birmingham, United Kingdom

import tensorflow as tf	1
	2
class Torrential(tf.keras.losses.Loss):	3
definit(self, threshold, epsilon = 0):	4
<pre>super(Torrential, self)init()</pre>	5
self.threshold = threshold	6
self.epsilon = epsilon	7
	8
def call(self, y_true, y_pred):	9
<pre>binary_boolean_true = tf.where(condition=(y_true >= self.threshold), x=1, y=0)</pre>	10
binary_boolean_pred = tf.where(condition=(y_pred >= self.threshold), x=1, y=0)	11
num_hit_mask = tf.reduce_sum(input_tensor=(binary_boolean_true & binary_boolean_pred))	12
num_total_mask = tf.reduce_sum(input_tensor=(binary_boolean_true binary_boolean_pred))	13
if num_total_mask == 0:	14
return tf.cast(x=0, dtype=tf.float32) + self.epsilon	15
else :	16
csi = num_hit_mask / num_total_mask	17
return tf.cast(x=tf.math.abs(x= (1 - csi)), dtype=tf.float32) + self.epsilon	18
Figure 3: Pseudo-code of torrential loss in the TensorFlow 2.x style.	

loss (backward) $\mathcal{L}_{tor}(G_b)$ are as follows:

 $\mathcal{L}_{tor}(G_f) = \begin{cases} 0, \text{ if } CSI_{\theta}(t_{i+step})_{fake} \text{ does not exist,} \\ \mathbb{E}_{HSR_i \sim (p(t_i), p(t_{i+step}))} \left[1 - CSI_{\theta}(t_{i+step})_{fake} \right], \text{ otherwise,} \end{cases}$ (23)

$$\mathcal{L}_{tor}(G_b) = \begin{cases} 0, \text{ if } CSI_{\theta}(t_i)_{fake} \text{ does not exist,} \\ \mathbb{E}_{HSR_i \sim (p(t_i), p(t_{i+step}))} \left[1 - CSI_{\theta}(t_i)_{fake} \right], \text{ otherwise.} \end{cases}$$
(24)

Here, θ , $CSI_{\theta}(t_{i+step})_{fake}$, and $CSI_{\theta}(t_i)_{fake}$ are the threshold, CSI of $HSR(t_{i+step})_{fake}$, and CSI of $HSR(t_i)_{fake}$, respectively. $p(t_i)$ and $p(t_{i+step})$ indicate distributions of $HSR(t_i)_{real}$ and $HSR(t_{i+step})_{real}$, respectively.

The concept of CSI [47], a de facto standard metric for weather forecasting, may be unfamiliar to non-meteorologists. Thus, we provide the pseudo-code of torrential loss to help readers understand in Figure 3.

3.1.5 Total Objective Function. According to Equations (12)–(15),
(18), and (21)–(24), total objective functions are as follows:

$$\min_{D(t_{i+step})} : \mathcal{L}(D(t_{i+step}))
= \mathcal{L}_{adv}(D(t_{i+step})),$$
(25)

$$\min_{G_f} : \mathcal{L}(G_f)$$

$$= \mathcal{L}_{adv}(G_f) + \lambda_{cyc} \mathcal{L}_{cyc}(G_f, G_b)$$

$$+ \lambda_{con} \mathcal{L}_{con}(G_f) + \lambda_{tor} \mathcal{L}_{tor}(G_f),$$
(26)

$$\min_{\substack{D(t_i) \\ G_b}} : \mathcal{L}(D(t_i)) = \mathcal{L}_{adv}(D(t_i)),$$
(27)

$$\begin{array}{ll} & \text{in} & : \mathcal{L}(G_b) \\ & = \mathcal{L}_{adv}(G_b) + \lambda_{cyc} \mathcal{L}_{cyc}(G_f, G_b) \\ & + \lambda_{con} \mathcal{L}_{con}(G_b) + \lambda_{tor} \mathcal{L}_{tor}(G_b), \end{array} \tag{28}$$

where $\lambda_{cyc} \in \mathbb{R}^+$, $\lambda_{con} \in \mathbb{R}^+$, and $\lambda_{tor} \in \mathbb{R}^+$ control their relative importance. Our objective functions satisfy Equations (16), (17), (19), and (20); thus, our model achieves the following final goals:

$$HSR(t_{i+step})_{real} \approx HSR(t_{i+step})_{fake}$$
$$\approx HSR(t_{i+step})_{cycled}, \tag{29}$$

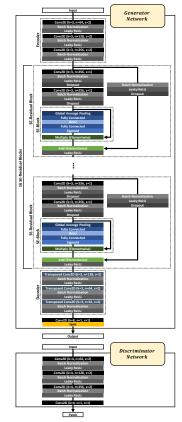


Figure 4: Network architectures of generators and discriminators. The generators consist of the encoder, squeeze-andexcitation (SE)-residual blocks [21, 22], and decoder. The discriminators use the architecture of PatchGANs [31]. Here, k, n, and s in the convolution layers and the transposed convolution layers are the kernel size, the number of feature maps, and the stride, respectively.

$$HSR(t_i)_{real} \approx HSR(t_i)_{fake}$$
$$\approx HSR(t_i)_{cycled}.$$
 (30)

These goals guarantee the temporal causality of Cycle 1 and Cycle 2.

3.2 Network Architecture

Our generators G_f and G_b have the same network architectures. And our discriminators $D(t_{i+step})$ and $D(t_i)$ have the same network

Jaeho Choi, Yura Kim, Kwang-Ho Kim, Sung-Hwa Jung, and Ikhyun Cho

Table 1: Three different HSR datasets information.

Dataset	Seoul	Jeju Island	Daegwallyeong	
Köppen-Geiger Climate Classification	Dwa	Cfa	Dfb	
Spatial Area	240km×240km	240km×240km	240km×240km	
Spatial Resolution	1km	1km	1km	
Temporal Resolution	5 minutes	5 minutes	5 minutes	
Train Dataset	2021-07-01 ~	2021-07-01 \sim	2021-07-01 \sim	
IIalli Dataset	2021-12-31	2021-12-31	2021-12-31	
Test Dataset	2022-07-01 ~	2022-08-01 \sim	2022-08-01 \sim	
Test Dataset	2022-09-30	2022-09-30	2022-09-30	

architectures. The network architectures of our discriminators and generators are shown in Figure 4.

3.2.1 Generator Architecture. The generator network has an encoder, 16 squeeze-and-excitation (SE)-residual blocks [21, 22], and a decoder. The encoder reduces the size of the input HSR and extracts 256 features. The SE-residual block is a core part of the generator network, a combination of the residual block and the SE-block. We add the dropout layers in the residual blocks for robustness. We use a small number of residual blocks, so we do not use the bottle-neck block according to the design policy of the original ResNet. The decoder is paired with the encoder and restores the size of the reduced HSR data. The convolution layer just before the output is for fine resizing, and tanh is used for the final activation function.

In our preliminary experiments, U-Net architecture [46], which is widely used in the meteorological field, failed to learn as the data distributions became more diverse. We estimated that the failure of U-Net is due to the skip-connection techniques using the concatenation layers that copy and paste channels. Instead, we used the residual blocks which use elementwise sum operations for skip-connection techniques [21]. Also, the addition of the SE-blocks increased the quality of the generated data [22].

3.2.2 Discriminator Architecture. The discriminator network uses the architecture of PatchGANs [31]. In other words, our discriminator network classifies whether the output data patch is real or fake. Such the patch-unit discriminator is lighter than the full-data discriminator [24]. We use the 31×31 patch size to distinguish. However, the patch size can be flexibly changed according to the size of the input data.

4 RESULTS

We first describe the datasets used and training details. We then demonstrate the superiority of PCT-CycleGAN through qualitative and quantitative evaluations. Finally, we discuss the limitations of the proposed model.

4.1 Datasets

As shown in Table 1, we use HSR datasets from three regions with different Köppen-Geiger climate classifications [5]. The default of *step*, the interval between paired data, is 2. In other words, the default time interval between paired data is 10 minutes.

4.2 Training Details

In the data preprocessing process, we remove the pair HSR_i , where $HSR(t_i)_{real} == HSR(t_{i+step})_{real}$. This is to focus on the extinction

Table 2: Quantitative comparisons of precipitation nowcast-
ing in Seoul.

Method	Metric	+20 <i>min</i>	+40min	+60min	+80min	+100min	+120min
PCT-CycleGAN	PSNR	25.558	24.641	24.462	24.192	24.125	24.104
rCI-CycleGAN	SSIM	0.898	0.885	0.870	0.854	0.844	0.842
MAPLE	PSNR	25.050	23.517	23.351	23.057	23.981	23.818
	SSIM	0.897	0.864	0.847	0.837	0.830	0.836
ConvLSTM	PSNR	22.599	20.825	20.098	20.542	20.223	19.593
CONVESTIM	SSIM	0.858	0.850	0.843	0.841	0.829	0.821
MetNet-2	PSNR	24.078	23.453	25.744	25.125	25.990	23.551
	SSIM	0.895	0.884	0.898	0.900	0.897	0.893

Table 3: Quantitative comparisons of precipitation nowcasting in Jeju Island.

Method	Metric	+20 <i>min</i>	+40min	+60 <i>min</i>	+80min	+100min	+120min
PCT-CycleGAN	PSNR	31.389	32.121	32.268	28.776	28.748	27.768
PCI-CycleGAN	SSIM	0.956	0.949	0.930	0.903	0.899	0.900
MAPLE	PSNR	30.528	27.431	26.266	25.467	24.922	24.944
	SSIM	0.961	0.942	0.905	0.876	0.864	0.866
ConvLSTM	PSNR	33.244	31.697	31.442	29.935	27.775	26.747
	SSIM	0.965	0.943	0.922	0.912	0.886	0.884
MetNet-2	PSNR	27.505	28.532	29.013	28.976	28.678	27.746
Wether-2	SSIM	0.922	0.910	0.885	0.875	0.871	0.880

Table 4: Quantitative comparisons of precipitation nowcasting in Daegwallyeong.

Method	Metric	+20min	+40min	+60min	+80min	+100min	+120min
PCT-CycleGAN	PSNR	28.839	28.728	28.711	28.968	29.876	27.799
FCI-CycleGAN	SSIM	0.878	0.872	0.877	0.877	0.875	0.857
MAPLE	PSNR	28.507	27.991	27.865	27.920	27.937	27.349
	SSIM	0.906	0.896	0.888	0.882	0.869	0.848
ConvLSTM	PSNR	28.549	27.589	27.062	27.082	23.354	24.339
	SSIM	0.904	0.908	0.812	0.802	0.851	0.849
MetNet-2	PSNR	29.285	28.742	28.272	28.776	28.892	23.928
	SSIM	0.915	0.881	0.884	0.906	0.870	0.812

and development of radar echoes. Then, the refined dataset is normalized to [-1, 1]. In the generator and discriminator networks, we set the momentum for the moving average of batch normalization to 0.8 and the negative slope of Leaky ReLU to 0.2. We also set the drop rate of the dropout layer to 0.4. As the optimizer, we use the Adam with momentum parameters $\beta_1 = 0.5$ and $\beta_2 = 0.999$ [27]. The learning rate and batch size are set to 0.0002 and 16, respectively. We set $\theta = 30$ in torrential losses (23) and (24). In our objective functions (26) and (28), we set $\lambda_{cyc} = 10$, $\lambda_{con} = 10$, and $\lambda_{tor} = 100$. We use the NVIDIA A100 Tensor Core GPU for training.

4.3 Evaluation

In this section, comparative evaluations and ablation studies are conducted. In our experiments, PCT-CycleGAN performs iterative forecasting in 10-minute increments.

4.3.1 Comparison against Baselines. Our method is compared both qualitatively and quantitatively to the three baselines. The first baseline is MAPLE [9, 54], one of the best QPF models. Note that MAPLE we used is a 2021 version that has gone through many years of optimization and variational computation method improvement [9]. The second baseline is ConvLSTM based on RNNs [48]. ConvLSTM is the most commonly used learning method for precipitation now-casting. The third baseline is MetNet-2 [11], the latest sophisticated precipitation nowcasting method. For qualitative evaluation, we use the CSI as a metric [47]. For quantitative evaluation, we use PSNR and SSIM as metrics [55]. CSI, PSNR, and SSIM are all the higher the better.

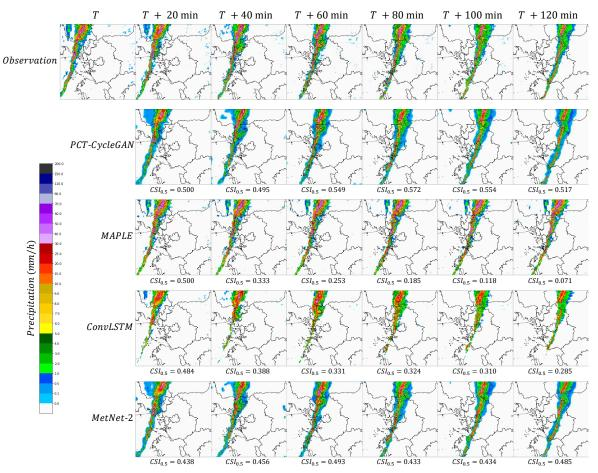


Figure 5: Qualitative comparisons of precipitation nowcasting in Seoul. The starting point *T* is 2022-09-23 01:00 (UTC). The threshold of the critical success index (CSI) is 0.5mm/h.

• Seoul Dataset (Dwa). As shown in Figure 5, in the experimental results of the CSI-based qualitative evaluation, PCT-CycleGAN guaranteed the highest score in all time points. The CSI of PCT-CycleGAN and MetNet-2 remained relatively uniform compared to the CSI of other baselines during a lead time of two hours. In particular, PCT-CycleGAN predicted the extinction of radar echoes better than MAPLE. And PCT-CycleGAN predicted the shape of the squall line better than ConvLSTM [59]. As shown in Table 2, PCT-CycleGAN scored the best in both PSNR and SSIM during a lead time of 40 minutes. After 40 minutes, PCT-CycleGAN was slightly behind MetNet-2.

• Jeju Island Dataset (Cfa). As shown in Figure 6, PCT-CycleGAN and MetNet-2 maintained great CSI for a lead time of 2 hours. As shown in Table 3, PCT-CycleGAN scored the best in both PSNR and SSIM except for only 20 and 80 minutes.

• Daegwallyeong Dataset (Dfb). As shown in Figure 7, MAPLE guaranteed the highest CSI during a lead time of 40 minutes [9]. However, MAPLE could not express the decay of the strong precipitation echoes, and the performance continued to decrease over time. From 80 minutes, PCT-CycleGAN outperformed the others. Some falsely generated precipitation echoes appeared in the results of

Table 5: Quantitative comparisons with and without connection loss.

Metric	With Connection Loss	Without Connection Loss
PSNR	22.881	20.829
SSIM	0.895	0.867

 Table 6: Quantitative comparisons with and without torrential loss.

Metric	With Torrential Loss	Without Torrential Loss
PSNR	27.577	23.599
SSIM	0.881	0.827

PCT-CycleGAN, but they were under the CSI threshold. MetNet-2 showed a poor prediction of weak precipitation echoes compared to PCT-CycleGAN but showed similar overall performance. As shown Table 4, PCT-CycleGAN recorded the highest PSNR from 60 minutes and the highest SSIM from 100 minutes.

Due to various factors such as topography and wind, the performance of nowcasting may vary by case. Nevertheless, it is encouraging that PCT-CycleGAN performs outstandingly in all datasets.

4.3.2 Ablation Study. We conduct ablation studies with two clear goals. The first goal is to prove the effectiveness of the proposed connection loss. We remove only connection loss, with no changes

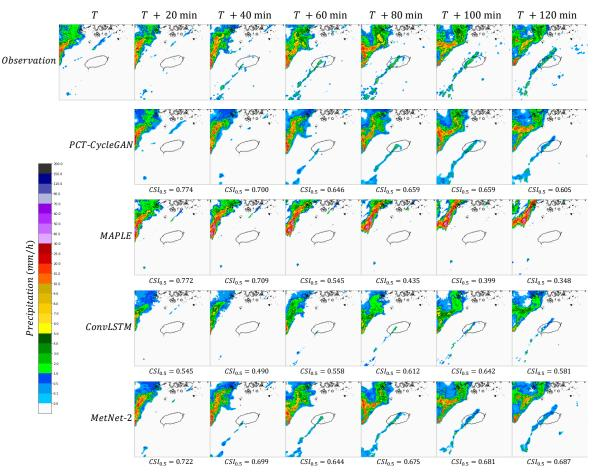


Figure 6: Qualitative comparisons of precipitation nowcasting in Jeju Island. The starting point *T* is 2022-09-11 17:30 (UTC). The threshold of the CSI is 0.5mm/h.

in other experimental conditions. As shown in Figure 8 and Table 5, connection loss makes temporal causality more robust, resulting in sharper outputs. This is evidenced by the higher values of CSI, PSNR, and SSIM when using connection loss.

The second goal is to prove the effectiveness of the proposed torrential loss. We remove only torrential loss, with no changes in other experimental conditions. Figure 9 shows an uncommon heavy rain event in Seoul on August 8, 2022. PCT-CycleGAN with torrential loss shows better performance compared to PCT-CycleGAN without torrential loss. In particular, the difference in nowcasting performance is evident in areas with heavy rainfall. The difference among the CSI is overwhelming. As shown in Table 6, it can be observed that the values of PSNR and SSIM are also higher when using torrential loss.

4.4 Limitations and Discussions

PCT-CycleGAN does iterative forecasting, so it forecasts an (N+1)step future from an *N*-step future. Therefore, errors in the *N*-step future can lead to persistent errors at (N+1)-step future and beyond. The failure case can be seen in Figure 10. The purple boxes show the mispredicted radar echoes. The misprediction at T + 40 min causes persistent errors. It is an aspect that cannot be solved by qualitative or quantitative evaluation alone. A supervisor algorithm or a more sophisticated loss function will be required.

The typhoon case nowcasting results are shown in Figure 11. In this case, the prediction details of PCT-CycleGAN are not good. In particular, empty-echo areas (black boxes) predicted by PCT-CycleGAN to be free of rain are hopeless. This indicates that PCT-CycleGAN should learn more cases about unusual meteorological phenomena to be a perfect model.

5 CONCLUSION

We proposed a novel PCT-CycleGAN for precipitation nowcasting. Two generator networks and two discriminator networks were trained in the paired complementary temporal cycles. One of the generator networks learned forward temporal dynamics and the other learned backward temporal dynamics. We proposed connection loss to make the temporal causality of PCT-CycleGAN more robust. We also proposed torrential loss to improve performance in exceptional heavy rain events. As a result, PCT-CycleGAN showed comparable performance (better in many cases) against the latest precipitation nowcasting methods without any other complex architectures or training skills. This was demonstrated through evaluation using CSI, PSNR, and SSIM.

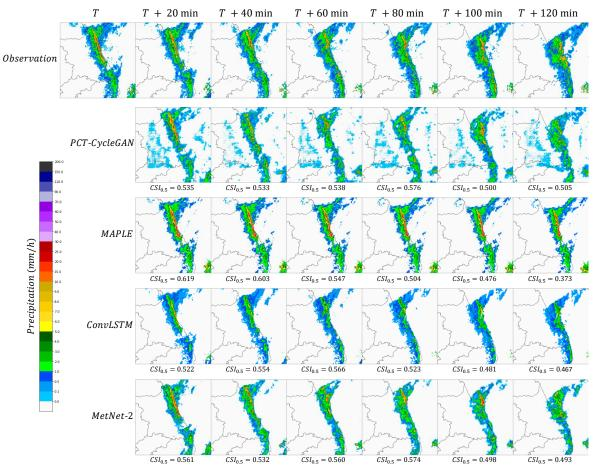


Figure 7: Qualitative comparisons of precipitation nowcasting in Daegwallyeong. The starting point *T* is 2022-09-19 01:00 (UTC). The threshold of the CSI is 0.5mm/h.

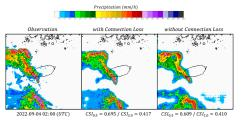


Figure 8: Qualitative comparisons with and without connection loss. Subscripts indicate threshold values (mm/h).

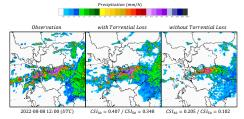


Figure 9: Qualitative comparisons with and without torrential loss. Subscripts indicate threshold values (mm/h).

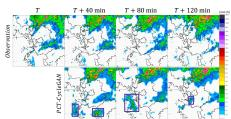


Figure 10: Failure case in Seoul. The starting point *T* is 2022-08-07 15:00 (UTC).




Figure 11: Failure case in Daegwallyeong. The starting point *T* is 2022-09-05 15:00 (UTC).

Jaeho Choi, Yura Kim, Kwang-Ho Kim, Sung-Hwa Jung, and Ikhyun Cho

REFERENCES

- Martin Arjovsky, Soumith Chintala, and Léon Bottou. 2017. Wasserstein generative adversarial networks. In *ICML*.
- [2] Ata A. Asanjan, Tiantian Yang, Kuolin Hsu, Soroosh Sorooshian, Junqiang Lin, and Qidong Peng. 2018. Short-term precipitation forecast based on the PERSIANN system and LSTM recurrent neural networks. *Journal of Geophysical Research: Atmospheres* 123, 22 (2018), 12543–12563.
- [3] Georgy Ayzel, Tobias Scheffer, and Maik Heistermann. 2020. RainNet v1.0: A convolutional neural network for radar-based precipitation nowcasting. *Geoscientific Model Development* 13, 6 (2020), 2631–2644.
- [4] Vijay Badrinarayanan, Alex Kendall, and Roberto Cipolla. 2017. Segnet: A deep convolutional encoder-decoder architecture for image segmentation. *IEEE TPAMI* 39, 12 (2017), 2481–2495.
- [5] Hylke E. Beck, Niklaus E. Zimmermann, Tim R. McVicar, Noemi Vergopolan, Alexis Berg, and Eric F. Wood. 2018. Present and future Köppen-Geiger climate classification maps at 1-km resolution. *Scientific Data* 5, 180214 (2018), 1–12.
- [6] Lei Chen, Yuan Cao, Leiming Ma, and Junping Zhang. 2020. A deep learningbased methodology for precipitation nowcasting with radar. *Earth and Space Science* 7, 2 (2020), 1–10.
- [7] Suting Chen, Xin Xu, Yanyan Zhang, Dongwei Shao, Song Zhang, and Mingjian Zeng. 2022. Two-stream convolutional LSTM for precipitation nowcasting. *Neural Computing and Applications* 34 (2022), 13281–13290.
- [8] Zhiqin Chen, Vladimir G. Kim, Matthew Fisher, Noam Aigerman, Hao Zhang, and Siddhartha Chaudhuri. 2021. Decor-gan: 3d shape detailization by conditional refinement. In CVPR.
- [9] Ikhyun Cho and Geun-Hyeok Ryu et al. 2021. Development of integrated application technology for Korea weather radar. Weather Radar Center.
- [10] Christine Dewi, Rung-Ching Chen, Yan-Ting Liu, Xiaoyi Jiang, and Kristoko D. Hartomo. 2021. Yolo V4 for advanced traffic sign recognition with synthetic training data generated by various GAN. *IEEE Access* 9 (2021), 97228–97242.
- [11] Lasse Espeholt, Shreya Agrawal, Casper Sønderby, Manoj Kumar, Jonathan Heek, Carla Bromberg, Cenk Gazen, Rob Carver, Marcin Andrychowicz, Jason Hickey, Aaron Bell, and Nal Kalchbrenner. 2022. Deep learning for twelve hour precipitation forecasts. *Nature Communications* 13, 5145 (2022), 1–10.
- [12] Neil I. Fox and Christopher K. Wikle. 2005. A Bayesian quantitative precipitation nowcast scheme. Weather and Forecasting 20, 3 (2005), 264–275.
- [13] Leon A. Gatys, Alexander S. Eckerand, and Matthias Bethge. 2016. Image style transfer using convolutional neural networks. In *CVPR*.
- [14] Konstantine P. Georgakakos and Michael D. Hudlow. 1984. Quantitative precipitation forecast techniques for use in hydrologic forecasting. Bulletin of the American Meteorological Society 65, 11 (1984), 1186–1200.
- [15] Urs Germann and Isztar Zawadzki. 2002. Scale-dependence of the predictability of precipitation from continental radar images. Part I: Description of the methodology. *Monthly Weather Review* 130, 12 (2002), 2859–2873.
- [16] Urs Germann and Isztar Zawadzki. 2004. Scale dependence of the predictability of precipitation from continental radar images. Part II: Probability forecasts. *Journal* of Applied Meteorology and Climatology 43, 1 (2004), 74–89.
- [17] Ian Goodfellow, Jean Pouget-Abadie, Mehdi Mirza, Bing Xu, David Warde-Farley, Sherjil Ozair, Aaron Courville, and Yoshua Bengio. 2014. Generative adversarial nets. In *NeurIPS*.
- [18] Ian Goodfellow, Jean Pouget-Abadie, Mehdi Mirza, Bing Xu, David Warde-Farley, Sherjil Ozair, Aaron Courville, and Yoshua Bengio. 2020. Generative adversarial networks. *Commun. ACM* 63, 11 (2020), 139–144.
- [19] Ishaan Gulrajani, Faruk Ahmed, Martin Arjovsky, Vincent Dumoulin, and Aaron Courville. 2017. Improved training of wasserstein gans. In *NeurIPS*.
- [20] Lei Han, He Liang, Haonan Chen, Wei Zhang, and Yurong Ge. 2022. Convective precipitation nowcasting using U-Net Model. *IEEE Transactions on Geoscience* and Remote Sensing 60 (2022), 1–8.
- [21] Kaiming He, Xiangyu Zhang, Shaoqing Ren, and Jian Sun. 2016. Deep residual learning for image recognition. In CVPR.
- [22] Jie Hu, Li Shen, and Gang Sun. 2018. Squeeze-and-excitation networks. In CVPR.
- [23] Xun Huang, Ming-Yu Liu, Serge Belongie, and Jan Kautz. 2018. Multimodal unsupervised image-to-image translation. In ECCV.
- [24] Phillip Isola, Jun-Yan Zhu, Tinghui Zhou, and Alexei A. Efros. 2017. Image-toimage translation with conditional adversarial networks. In CVPR.
- [25] Zihan Jiang, Renbo Zhang, Yubo Guo, Mingrui Hu, Liu He, Fumin Li, and Zimin Zhu. 2022. Noise interference reduction in vision module of intelligent plant cultivation robot using better Cycle GAN. *IEEE Sensors Journal* 22, 11 (2022), 11045–11055.
- [26] Dinu M. Jose, Amala M. Vincent, and Gowdagere S. Dwarakish. 2022. Improving multiple model ensemble predictions of daily precipitation and temperature through machine learning techniques. *Scientific Reports* 12, 4678 (2022), 1–25.
- [27] Diederik P. Kingma and Jimmy L. Ba. 2015. Adam: A method for stochastic optimization. In ICLR.
- [28] Minsu Ko, Eunju Cha, Sungjoo Suh, Huijin Lee, Jae-Joon Han, Jinwoo Shin, and Bohyung Han. 2022. Self-supervised dense consistency regularization for image-to-image translation. In CVPR.

- [29] Yong-Hoon Kwon and Min-Gyu Park. 2019. Predicting future frames using retrospective cycle gan. In CVPR.
- [30] Chang-Ki Lee, Yu-Jeong Cheon, and Wook-Yeon Hwang. 2022. Least squares generative adversarial networks-based anomaly detection. *IEEE Access* 10 (2022), 26920–26930.
- [31] Chuan Li and Michael Wand. 2016. Precomputed real-time texture synthesis with markovian generative adversarial networks. In ECCV.
- [32] Wenda Li and Jian Wang. 2021. Residual learning of cycle-GAN for seismic data denoising. *IEEE Access* 9 (2021), 11585–11597.
- [33] Yitong Li, Zhe Gan, Yelong Shen, Jingjing Liu, Yu Cheng, Yuexin Wu, Lawrence Carin, David Carlson, and Jianfeng Gao. 2019. Storygan: A sequential conditional gan for story visualization. In CVPR.
- [34] Ming-Yu Liu, Thomas Breuel, and Jan Kautz. 2017. Unsupervised image-to-image translation networks. In *NeurIPS*.
- [35] Ming-Yu Liu and Oncel Tuzel. 2016. Coupled generative adversarial networks. In *NeurIPS*.
- [36] Chuyao Luo, Xutao Li, and Yunming Ye. 2021. PFST-LSTM: A spatiotemporal LSTM model with pseudoflow prediction for precipitation nowcasting. *IEEE Journal of Selected Topics in Applied Earth Observations and Remote Sensing* 14 (2021), 843–857.
- [37] Xudong Mao, Qing Li, Haoran Xie, Raymond Y. K. Lau, Zhen Wang, and Stephen P. Smolley. 2017. Least squares generative adversarial networks. In *ICCV*.
- [38] Xudong Mao, Qing Li, Haoran Xie, Raymond Y. K. Lau, Zhen Wang, and Stephen P. Smolley. 2019. On the effectiveness of least squares generative adversarial networks. *IEEE TPAMI* 41, 12 (2019), 2947–2960.
- [39] Shawn Mathew, Saad Nadeem, Sruti Kumari, and Arie Kaufman. 2020. Augmenting colonoscopy using extended and directional cyclegan for lossy image translation. In CVPR.
- [40] Sabino Metta, Jost V. Hardenberg, Luca Ferraris, Nicola Rebora, and Antonello Provenzale. 2009. Precipitation nowcasting by a spectral-based nonlinear stochastic model. *Journal of Hydrometeorology* 10, 5 (2009), 1285–1297.
- [41] Debadyuti Mukherkjee, Pritam Saha, Dmitry Kaplun, Aleksandr Sinitca, and Ram Sarkar. 2022. Brain tumor image generation using an aggregation of GAN models with style transfer. *Scientific Reports* 12, 9141 (2022), 1–16.
- [42] Young-A Oh, Mi-Kyung Suk, Sung-Hwa Jung, and Kunll Jang. 2018. Hybrid surface rainfall estimation for operational application using dual polarization radar network in Korea. In ERAD.
- [43] Taesung Park, Alexei A. Efros, Richard Zhang, and Jun-Yan Zhu. 2020. Contrastive learning for unpaired image-to-image translation. In ECCV.
- [44] Clive E. Pierce, Elizabeth Ebert, Alan W. Seed, Michael Sleigh, Christopher G. Collier, Neil I. Fox, Norman Donaldson, James W. Wilson, Rita Roberts, and Cynthia K. Mueller. 2004. The nowcasting of precipitation during Sydney 2000: an appraisal of the QPF algorithms. *Weather and Forecasting* 19, 1 (2004), 7–21.
- [45] Suman Ravuri, Karel Lenc, Matthew Willson, Dmitry Kangin, Remi Lam, Piotr Mirowski, Megan Fitzsimons, Maria Athanassiadou, Sheleem Kashem, Sam Madge, Rachel Prudden, Amol Mandhane, Aidan Clark, Andrew Brock, Karen Simonyan, Raia Hadsell, Niall Robinson, Ellen Clancy, Alberto Arribas, and Shakir Mohamed. 2021. Skilful precipitation nowcasting using deep generative models of radar. *Nature* 597, 7878 (2021), 672–677.
- [46] Olaf Ronneberger, Philipp Fischer, and Thomas Brox. 2015. U-net: Convolutional networks for biomedical image segmentation. In MICCAI.
- [47] Joseph T. Schaefer. 1990. The critical success index as an indicator of warning skill. Weather and Forecasting 5, 4 (1990), 570–575.
- [48] Xingjian Shi, Zhourong Chen, Hao Wang, Dit-Yan Yeung, Wai-Kin Wong, and Wang-Chun Woo. 2015. Convolutional LSTM network: A machine learning approach for precipitation nowcasting. In *NeurIPS*.
- [49] Xingjian Shi, Zhihan Gao, Leonard Lausen, Hao Wang, Dit-Yan Yeung, Wai-Kin Wong, and Wang-Chun Woo. 2017. Deep learning for precipitation nowcasting: A benchmark and a new model. In *NeurIPS*.
- [50] Chris J. Short and Jon Petch. 2022. Reducing the spin-up of a regional NWP system without data assimilation. *Quarterly Journal of the Royal Meteorological Society* 148, 745 (2022), 1623–1643.
- [51] Mennatullah Siam, Sepehr Valipour, Martin Jagersand, and Nilanjan Ray. 2017. Convolutional gated recurrent networks for video segmentation. In *ICIP*.
- [52] Juanzhen Sun, Ming Xue, James W. Wilson, Isztar Zawadzki, Sue P. Ballard, Jeanette Onvlee-Hooimeyer, Paul Joe, Dale M. Barker, Ping-Wah Li, Brian Golding, Mei Xu, and James Pinto. 2014. Use of NWP for nowcasting convective precipitation: Recent progress and challenges. *Bulletin of the American Meteorological Society* 95, 3 (2014), 409–426.
- [53] Kevin Trebing, Tomasz Stańczyk, and Siamak Mehrkanoon. 2021. SmaAt-UNet: Precipitation nowcasting using a small attention-UNet architecture. *Pattern Recognition Letters* 145 (2021), 178–186.
- [54] Barry J. Turner, Isztar Zawadzki, and Urs Germann. 2004. Predictability of precipitation from continental radar images. Part III: Operational nowcasting implementation (MAPLE). *Journal of Applied Meteorology and Climatology* 43, 2 (2004), 231–248.
- [55] Zhou Wang, Alan C. Bovik, Hamid R. Sheikh, and Eero P. Simoncelli. 2004. Image quality assessment: from error visibility to structural similarity. IEEE TIP 13, 4

PCT-CycleGAN

(2004), 600-612.

- [56] James W. Wilson, N. A. Crook, Cynthia K. Mueller, Juanzhen Sun, and Michael Dixon. 1998. Nowcasting thunderstorms: A status report. *Bulletin of the American Meteorological Society* 79, 10 (1998), 2079–2100.
- [57] Linfeng Zhang, Xin Chen, Xiaobing Tu, Pengfei Wan, Ning Xu, and Kaisheng Ma. 2022. Wavelet knowledge distillation: Towards efficient image-to-image translation. In CVPR.
- [58] Jun-Yan Zhu, Taesung Park, Phillip Isola, and Alexei A. Efros. 2017. Unpaired image-to-image translation using cycle-consistent adversarial networks. In *ICCV*.
- [59] Edward J. Zipser. 1977. Mesoscale and convective-scale downdrafts as distinct components of squall-line structure. *Monthly Weather Review* 105, 12 (1977), 1568–1589.
- [60] Zhengxia Zou, Wenyuan Li, Tianyang Shi, Zhenwei Shi, and Jieping Ye. 2019. Generative adversarial training for weakly supervised cloud matting. In *ICCV*.