# Look Around and Refer: 2D Synthetic Semantics Knowledge Distillation for 3D Visual Grounding

Eslam Mohamed Bakr, Yasmeen Alsaedy, Mohamed Elhoseiny King Abdullah University of Science and Technology (KAUST)

{eslam.abdelrahman, yasmeen.alsaedi, mohamed.elhoseiny}@kaust.edu.sa

# Abstract

The 3D visual grounding task has been explored with visual and language streams comprehending referential language to identify target objects in 3D scenes. However, most existing methods devote the visual stream to capturing the 3D visual clues using off-the-shelf point clouds encoders. The main question we address in this paper is "can we consolidate the 3D visual stream by 2D clues synthesized from point clouds and efficiently utilize them in training and testing?". The main idea is to assist the 3D encoder by incorporating rich 2D object representations without requiring extra 2D inputs. To this end, we leverage 2D clues, synthetically generated from 3D point clouds, and empirically show their aptitude to boost the quality of the learned visual representations. We validate our approach through comprehensive experiments on Nr3D, Sr3D, and ScanRefer datasets and show consistent performance gains compared to existing methods. Our proposed module, dubbed as Look Around and Refer (LAR), significantly outperforms the state-of-the-art 3D visual grounding techniques on three benchmarks, i.e., Nr3D, Sr3D, and ScanRefer. The code is available at https://eslambakr.github.io/LAR.github.io/.

# 1 Introduction

Visiolinguistic modeling has attracted much attention over the past decade due to impact on various areas, including visual question answering [3, 36], 3D scene captioning [7], image-text matching [26, 44], visual relation detection [25], and scene graph generation [42]. Consequently, understanding natural language utterances and grounding them to real-world scenarios is attractive due to their importance in many real applications, such as robot navigation and interaction in indoor environment [22] [40].

Visual Grounding (VG) has been explored in recent years in the context of 2D [16, 30, 46, 55, 57], extending object detection to a more complex task. However, for real robots to intelligently ground a given utterance on a natural scene in a challenging environment like a crowded indoor or outdoor scene, 3D representations are needed to understand the surrounding environment better. Therefore, 3D visual grounding task have been proposed by ReferIt3D [2] and Scan-Refer [5]. The ReferIt3D [2] introduces two datasets containing natural and synthetic language utterances,




Figure 1: Overview of our proposed approach, where we aim to localize a referred object given an input utterance and 3D scene. Our novel approach generates 2D synthetic images for each object in the scene by placing virtual cameras surrounding the object. This novel approach enables us to leverage the rich 2D semantics representation without needing authentic extra 2D images not to limit potential application scenarios.

36th Conference on Neural Information Processing Systems (NeurIPS 2022).

Table 1: Comparison of various 3D visual grounding models. Where GT indicates ground truth boxes are used, Pred. indicates a pretrained detector is used to get the objects proposals. We show that Looking-outside [18] and SAT [52] are using additional inputs such as the over all scene point clouds  $S_{pc}$ , and extra 2D images  $2D_{Img}$ , respectively.  $O_{pc}$  refers to object's point cloud.

	Refit3D [2]	Lang. Refer [37]	InstRef [58]	<b>TGNN</b> [17]	Looking outside [18]	<b>D3Net</b> [6]	TransRef3D [13]	<b>3DVG</b> [59]	<b>SAT</b> [52]	Ours
Obj. Proposal	GT	GT	Pred.	Pred.	Pred.	Pred.	GT	Pred.	GT	GT
Lang. Encoder	RNN	DistilBert	GloVE	GloVE	RoBERTa	GRU	DistilBert	GloVE	BERT	BERT
Visual Input	$O_{PC}$	$O_{PC}$	$O_{PC} + S_{PC}$	$O_{PC}$	$O_{PC} + S_{PC}$	$O_{PC}$	$O_{PC}$	$O_{PC}$	$O_{PC} + 2D_{Img}$	$O_{PC}$

namely Nr3D and Sr3D, respectively, which aims to determine the referent object from pre-defined objects set for each scene. In contrast, ScanRefer [5] aims to predict 3D bounding boxes for the referent object based on a given language description and 3D point clouds. Both ScanRefer [5] and ReferIt3D [2] are built on the ScanNet dataset [8]. The critical difference, which made ReferIt3D [2] more challenging, is that in each scene, several object instances belong to the same fine-grained category as the referent, namely distractors.

Due to the sparsity and disorganization of the 3D point clouds, SAT [52] explores utilizing the 2D images provided by the ScanNet dataset [8] during training to assist point-cloud-language joint representation learning. SAT [52] proposes three variants; 1) The baseline, non-SAT, relies only on the 3D point clouds while tackling the grounding task. 2) Utilizing 2D semantics during the training phase only and masking them while inference, we termed it SAT. 3) Utilizing the 2D semantics in both phases, i.e., training and testing, we termed it SAT-GT. However, requiring extra 2D inputs in training or inference limits potential application scenarios. To tackle this drawback, we hypothesized that incorporating synthetic 2D semantics will consolidate the 3D learned representation while not requiring any additional info. To this end, we propose a novel 2D Synthetic Images Generator (SIG) that projects the 3D point clouds into multi-view 2D images, as shown in Figure 1. To the best of our knowledge, LAR is the first method that augment learning of 3D tasks with synthetic 2D semantics. In addition, we propose a novel multi-modal transformer-based architecture. Our proposed architecture, LAR, on Nr3D outperforms SAT [52] by boosting the accuracy by 1.6% while exceeding all existing approaches that did not use any additional information than the 3D point clouds by a wider margin, i.e., 5.0% to the closest one. Also, LAR architecture achieves state-of-the-art results on Sr3D and ScanRefer benchmarks, 59.35% and 54.6%, respectively. Another variant is tailored from our architecture to be compared against SAT-GT, where geometry information and ground-truth class labels are concatenated to the 2D images; synthetic in our case and original images in SAT case. Our LAR architecture outperforms SAT-GT by 11.7% ( 62% for our method and 50.3% for that). Our contributions are summarized as follows:

- We propose a novel End-to-End multi-modal transformer-based architecture, LAR, for the 3D visual grounding task that relies only on 3D point clouds, which exploits the synthetic 2D images generated by our SIG module.
- We verify the effectiveness of our LAR architecture throughout extensive experiments with various benchmarks, i.e., Nr3D, Sr3D, and ScanRefer, which show that utilizing our 2D synthetic semantics significantly enhances the results.
- Through detailed analysis, we examine our method's internal behavior and validity.

# 2 Related Work

Our novel architecture draws success from several areas, including 2D visual grounding, 3D visual grounding, and 2D semantics in 3D tasks.

**–2D visual grounding.** 2D visual grounding is locating an object based on a natural language description. Flickr30k [32] and ReferItGame [20] generated referring expressions for a particular object in an image used to identify which object is being referred to. Prior works [56, 27, 29] have attempted to localize these referred objects based on the given expressions by focusing on the bounding-box level. In contrast, [53, 10] focus on the pixel- level predictions. Another 2D visual grounding taxonomy is the one-stage, also known as a single-stage framework, versus the two-stage framework. Single-stage methods (e.g., [38, 49, 50]) fuse the linguistic query with each pixel/patch of the image, and generate a set of possible bounding box candidates. In contrast, the two-stage framework [45, 54, 56] uses the visual image semantics to generate object proposals. Afterward, the

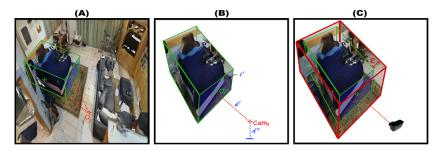


Figure 2: Simplified overview of our 2D Synthetic Images Generator (SIG) module. First, we determine the prominent face of each object w.r.t the scene center. Then, the camera is located at a distance  $d^f$  from that face and at a distance  $d^{up}$  from the room's floor. Finally, we randomly extend the region of interest by  $\epsilon$ .

grounding prediction is selected by comparing each proposal to the language query. Consequently, 2D visual grounding methods can guide learning 3D relationships. Driven by this, we explore using 2D synthetic semantics to consolidate the 3D visual stream.

-3D visual grounding. Table 1 summarizes the existing 3D visual grounding (3D VG) models whether a ground truth object proposal is used or a pre-trained detector is utilized to generate the proposals. Also, it summarizes whether extra info is used alongside the object's 3D point cloud or not. 3D visual grounding field has undergone extensive research and made considerable progress over the last few years [2, 5, 12, 17, 59, 1, 37, 13, 58, 19, 52, 6, 19]. A 3D visual grounding task uses language instruction along with a 3D scene [8] as input in order to estimate a bounding box that allocates the most relevant object to the provided expression. However, the literature offers several extensions, such as using auxiliary input to improve localizing 3D objects [52]. Previous work [2, 12, 17, 59, 1, 13, 58, 19], focuses on improving the language and 3D scene fusion by adopting a two-stage framework. The first stage outputs 3D object proposals given a 3D point cloud representing a scene. Secondly, visual and linguistic features are fused to compute a confidence score for each 3D object proposal. The first stage could be skipped by directly using the ground-truth proposals instead of predicting them [52] [13] [2]. In contrast, [6, 19, 59] do not assume the access to the ground-truth objects and use an object detector to extract the proposals. Intuitively, if the detector fails, the referring performance will significantly decrease. Therefore, we focus on the main training objective related to the grounding task, which is learning 3D visual-language joint representations by assuming access to the ground-truth boxes. In addition, we explore the other setting that utilizes detector-generated proposals, which is mentioned in Appendix 5.

-2D semantics in 3D tasks. 2D semantics contains useful information that can be used to detect 3D objects. The representations of visual scenes consist of point clouds, meshes, or volumes, while 2D images consist of pixel grids. Combining the best of two worlds can enhance 3D object localization. Researchers have attempted to solve the 3D detection problem by adopting different ways of representing RGB-D data [34, 48, 23, 15, 41, 24]. By either projecting the 2D image on the 3D scene [34, 48, 24] or fuse both 2D features with the 3D [23, 15, 43, 41], [33]. SAT [52] leveraged 2D semantics to perform the 3D VG task. However, requiring extra 2D inputs limits potential application scenarios. In contrast, in this work, we generate synthetic 2D images during the training phase, which is also used in the inference phase. The synthetic images enable us to consolidate the 3D visual stream by 2D semantics without requiring extra 2D inputs.

# 3 Look Around and Refer (LAR)

LAR aims to enhance the visual module, which in turn enhances the final objective, i.e., referential accuracy. By incorporating the synthetic 2D semantics alongside the 3D point clouds, LAR inherently captures the correlations between the 2D and the 3D streams. To design a general framework to fit in any 3D application, when the input is 3D point clouds, the need for extra information, such as 2D semantics, should be bypassed. To this end, a 2D synthetic images generator, namely SIG, is introduced, which is discussed in Section 3.1. Then, we demonstrate how to learn robust representations by aligning the generated 2D semantics with the 3D ones by incorporating our SIG module into our proposed architecture, depicted in Section 3.2.

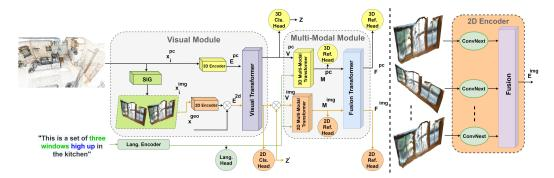


Figure 3: Detailed overview of LAR. The Visual Module incorporates rich 3D representation from the extracted 3D object points with the 2D synthetic image features using Visual Transformer. The 2D synthetic images are first extracted by SIG and then processed by a shared ConvNext backbone. Simultaneously, language descriptions are transformed into tokens and embedded into a feature vector. Then, the Multi-Modal Module fuses the output of the Visual Module separately by two Transformers. Finally, the output of the Multi-Modal Transformers is processed by Fusion Transformers.

# 3.1 Look Around: 2D Synthetic Images Generator

LAR exploits synthetic 2D semantics to reinforce the learned 3D representations. Consequently, this section will demonstrate our 2D Synthetic Images Generator (SIG) module that projects arbitrary 3D Point clouds representing an object to a 2D image. First, we introduce the essential operations of our module on a single image, then show how we extend it to fulfill a multi-view setup.

A 3D scene,  $S \in \mathbb{R}^{N \times 6}$ , is represented by N points with spatial and color information, i.e., XYZ, and RGB, respectively. Following the previous works [2] [1] [37] [52], the object proposals  $x_i^{pc}$  for each scene are known, either generated by one of the off-the-shelf 3D object detectors or manually annotated. The object proposal  $x_i^{pc} \in \mathbb{R}^{N' \times 6}$  is a subset of the whole scene, where N' < N and N' represents the number of points that represent the object *i*.

Given a scene S and an object proposal  $x_i^{pc}$ , our SIG module generates a 2D synthetic image  $x_i^{img}$  represents the object i. The main idea is to place a virtual camera in front of the fed object proposal, then project its points  $x_i^{pc}$  into the 2D plane to generate the corresponding 2D image  $x_i^{img}$ . The camera's location should be set carefully to generate a decent image representation for an object i. As shown in part (A) in Figure 2, after excluding the upper and lower faces from the fed object proposal, we get the center of the four remaining faces, then calculate the distance between each face center  $O_i^l$ , and the center of the scene  $O_s$ , where l ranging from 0 to 3. The nearest face l' from the scene center  $O_s$  is the prominent one, colored with blue in Figure 2, which guarantees that we look at the object i from inside the room. The camera is located at a distance  $d^f$  from the prominent face l' and at a distance  $d^{up}$  from the room's floor; thus, the camera position is interpreted as  $Cam_p = [d_x^f, d_y^f, d^{up}]$ , as shown in part (B) in Figure 2. The orientation of the camera frame is defined as follows. The z-axis is aligned with the principal axis of the camera, and two other orthogonal directions (x, y) align with the corresponding axes of the image plane. Failure cases are shown in Figure 5 when the camera is located outside the room.

To project the points  $x_i^{pc}$ , representing object i, from the scene coordinates to the camera coordinates, a transformation matrix  $M \in \mathbb{R}^{4 \times 4}$  needs to be defined. Given the camera position  $Cam_p$  and the center of the prominent face  $O_{l'}$ , the transformation matrix M can be interpreted as,  $\begin{bmatrix} V^r & V^{up} & V^f & Cam_p \\ 0 & 0 & 0 \end{bmatrix}$ . Where the camera direction is defined by three vectors;  $V^f$ ,  $V^r$ , and  $V^{up}$ . We define our virtual camera using the Unified Camera Model (UCM), which has five parameters  $I = [\gamma_x, \gamma_y, c_x, c_y, \zeta]$ . Following the UCM, projection is defined as follows:  $\pi(x_i^{pc}, I) = \begin{bmatrix} \gamma_x \frac{x}{\zeta d+z} \\ \gamma_y \frac{y}{\zeta d+z} \end{bmatrix} + \begin{bmatrix} c_x \\ c_y \end{bmatrix}$ ,

Afterward, the projected 3D point clouds are assigned to a 2D grid map. To mitigate overfitting, we randomly extend the region of interest by  $\epsilon$  as demonstrated in part (C) in Figure 2.

Point clouds differ from 2D images, where every pixel contains spatial and texture details. Moreover, the object is represented in a view-invariant way, unlike the images that are view-dependent. To mitigate this drawback in the image representation, a multi-view setup is constructed as shown in Figure 1 where v cameras are mounted in a circle around the prominent face l'. Algorithm 1, attached in the supplemental materials, demonstrates a pseudo-code for our SIG module.

### 3.2 Refer: Visiolinguistic Transformer Architecture

We present our approach, depicted in Figure 3, for learning multi-modal representations of a 3D scene associated with language instruction. First, the proposed visual module enriches the 3D representations by utilizing the 2D synthetic images generator, namely the SIG module, described in Section 3.1. Thanks to it, we do not require access to any imagery sensor during training or testing. Then, the multi-modal module learns joint representations targeted to the final task, i.e., referring to an object in the scene based on the language instruction.

–Visual Module. Given a 3D scene  $S \in \mathbb{R}^{N \times 6}$  combined with agnostic multiple 3D object proposals  $x_i^{pc} \in \mathbb{R}^{N' \times 6}$ , we aim to classify each object proposal by predicting the semantic labels z. First, for each object i in the scene S, we generate multi-view synthetic 2D images  $x_i^{img} \in \mathbb{R}^{v \times H \times W \times 3}$  from the 3D object's point cloud  $x_i^{pc}$ , where v is the number of views for each object, H and W are the spatial dimensions for the generated images. Second, we employ PointNet++ [35] as a 3D encoder, producing 3D features  $E_i^{pc} \in \mathbb{R}^{1 \times dim_{pc}}$ . Hence, the Tiny-ConvNext [28] is adopted as a 2D encoder, that produce  $y_i^{img} \in \mathbb{R}^{v \times H' \times W' \times dim_{img}}$ . Where H' and W' represent a coarse spatial grid of spatial features, each represented by a  $dim_{img}$ . Then, the spatial dimensions are squeezed producing  $o_i^{img} \in \mathbb{R}^{v \times dim_{img}}$ . Since our 2D encoder encodes multiple views v for the same object i, a fusing mechanism is needed to fuse the views' features. Various possibilities are explored to settle down on the best fusion mechanism. We can interpret this as a fully connected layer to fully capture the views and cross-channel interactions. In contrast, to learn the views' interactions and neglect the cross-channel relations, a 1D-Conv. could be utilized to avoid involving tremendous parameters as in the fully connected case. Using the 1D-Conv. with  $k_{size} = v$  as a fusion layer produce  $E_i^{img} \in \mathbb{R}^{1 \times dim_{img}}$ , where  $k_{size}$  is the kernel size. The fused 2D features  $E_i^{img}$  and the 3D features  $E_i^{pc}$  are concatenated and fed to a visual transformer, which is composed of several stacked transformer layers. The visual transformer is utilized to capture the cross-correlation between the 2D, and the 3D features outputting refined features,  $V^{pc}$  and  $V^{img}$ , guided by three weighted auxiliary losses, i.e., alignment loss between  $V^{pc}$  and  $V^{img}$ , and two visual classification losses.

**-2D semantics.** Inspired by SAT [52], we explore different 2D semantic information types combinations. Where we formulate our 2D semantics as follows:

$$E_i^{2d} = LN(\phi(E_i^{img}, LN(W_1 x_i^{geo}), z_i')), \tag{1}$$

where,  $z'_i$  is the predicted class labels,  $W_1$  are learned projection matrices, LN is layer normalization, and  $\phi$  indicates concatenation. We encode each object individually using different semantic information types, i.e., visual semantics  $E_i^{img}$ , and geometry semantics  $x_i^{geo} \in \mathbb{R}^{1 \times 30}$ . The geometry semantics,  $x_i^{geo}$  represents the bounding box coordinates of object *i* in the scene space and encode the virtual camera parameters, i.e., intrinsic and extrinsic parameters, used while generating the 2D image  $x_i^{img}$ . Thus, it can be interpreted as a positional encoding for the vision transformer, where the interaction among objects is captured. In contrast, SAT [52] utilizes a ground-truth 2D semantics, where the  $z'_i$  denotes the manually annotated class labels, and the  $E_i^{img}$  represents the embedding generated from real 2D images captured by imagery sensor [8].

-**Multi-Modal Module.** Using a pre-trained BERT model [11] followed by a language classification head adopted from Referit3D [2], we embed words query Q. After embedding each of the visual features using the aforementioned visual module, we fuse the input modalities Q,  $V^{pc}$ ,  $V^{img}$  simultaneously by using two different transformers; 3D Multi-Modal Transformer and 2D Multi-Modal Transformer, as showen in Figure 3. In 3D Multi-Modal Transformer, we jointly encode the two input modalities  $V^{pc}$  and Q to understand better the referring expression that captures co-occurrence relationships between different objects in the scene. Meanwhile, the same words query Q are encoded with  $V^{img}$  to enhance context-aware representation. A separate 2D and 3D referring heads are adopted from Referit3D, which are auxiliary tasks. Finally, the output of the multi-modal transformers is processed by a Fusion Transformer that chooses the referred object from the fused features,  $F^{pc}$  and  $F^{img}$ .

### 3.3 Losses

Our architecture, termed LAR, consists of two visual streams, i.e., 3D and 2D, in addition to one language stream. To refer to the object correctly guided by the input utterance, we must first classify the objects accurately. Thus, two auxiliary losses are employed to optimize the visual module; 3D classification loss  $\mathcal{L}_{cls}^{3D}$  and 2D classification loss  $\mathcal{L}_{cls}^{2D}$ . In addition, We adopted Referit3D [2] auxiliary loss for language classification loss  $\mathcal{L}_{cls}^{lang}$  to cooperate in the visual grounding task by recognizing the referred object class according to the description. Hence, two auxiliary grounding losses ( $\mathcal{L}_{Eref}^{3D}$  and  $\mathcal{L}_{Eref}^{2D}$ , termed as early referring losses, are exploited before the fusion transformer. As a result of these early referring losses, the model learns the correlation between language description and the visual features separately, which enhances the performance. Additionally, we adopted object correspondence loss  $\mathcal{L}_{cor}$  from SAT to encourage the 3D model to distill the knowledge from the 2D stream. Finally, two grounding losses, i.e.,  $\mathcal{L}_{ref}^{3D}$  and  $\mathcal{L}_{ref}^{2D}$  were added after the fusion transformer to predict the scores of each proposal. We optimize the whole model in an End-to-End manner, unlike SAT which learns the 2D features  $E_i^{img}$  separately, with the following loss function:

$$\mathcal{L} = \lambda_{cls} * (\mathcal{L}_{cls}^{3D} + \mathcal{L}_{cls}^{2D}) + \lambda_{Eref} * (\mathcal{L}_{Eref}^{3D} + \mathcal{L}_{Eref}^{2D}) + \lambda_{ref} * (\mathcal{L}_{ref}^{3D} + \mathcal{L}_{ref}^{2D}) + \lambda_{cor} * \mathcal{L}_{cor} + \lambda_{lang} * \mathcal{L}_{cls}^{lang}$$
(2)

where,  $\lambda_{cls}$  is the object classification loss weight,  $\lambda_{Eref}$  is the early referring loss weight,  $\lambda_{ref}$  is the final referring loss weight,  $\lambda_{cor}$  is the object correspondence loss weight, and  $\lambda_{lang}$  is the language classification loss weight. Our implementation details are detailed in Appendix 5

# 4 Experiments

### 4.1 Datasets

We evaluate our proposed 3D visual grounding approach, LAR, on three benchmarking datasets, Nr3D [2], Sr3D [2], and ScanRefer [5]. Nr3D, 3D Natural reference dataset [2], consists of 41.5K natural, free-form utterances collected by humans using a referring game between two humans. As opposed to Sr3D [2], which consists of 83,5K synthetic utterances. Consequently, ScanRefer provides 51.5K utterances of 11K objects for 800 3D indoor scenes.

### 4.2 Evaluation Metrics

we followed the same metrics followed by the previous work [2] [52], where three evaluation metrics are mainly used, i.e., the referring accuracy, visual classification accuracy, and language classification accuracy. In the case of Nr3d and Sr3d datasets, we followed the previous work convention, assuming the proposals are generated with GT objects. Following this assumption, the 3D grounding problem is reformulated as a classification problem, where the model objective is to classify the referred object among the other objects correctly, termed referring accuracy. The referring accuracy is calculated based on whether the model picks the correct proposal from a set of X proposals. Alongside the main objective, which is the referring accuracy, two auxiliary metrics are defined to evaluate the performance of each stream individually, i.e., the visual classification accuracy and the language classification accuracy. Given agnostic GT-proposals, the visual classification accuracy is measured based on whether the model predicts the object's class correctly or not from a predefined set of possible classes. Similarly, language classification accuracy is another auxiliary metric that assesses the performance of the linguistic branch. This branch aims to correctly predict the class of the referred object based on the input utterance.

### 4.3 Implementation Details

-Input Configuration. For the 3D input, we randomly sample 1024 points per proposal from its point cloud segment. Furthermore, for the synthetic 2D input, we follow Algorithm 1, which is scrutinized in Section 3.1. During the testing phase, the camera is set 2 meters away from the prominent face l', i.e.,  $d^f = 2$ , and 1 meter away from the floor, i.e.,  $d^{up} = 1$ . In addition, the region of interest extension ratio  $\epsilon$ , depicted in Figure 2 part (C), is set to 2%. The generated image is a square with a size of 32 pixels. Five views are generated per object, where the angle  $\theta$  between each camera is  $30^\circ$ , demonstrated in Figure 1. Thus the camera is set to the following angles ( $0^\circ, 30^\circ, -30^\circ, 60^\circ, -60^\circ$ ).

Image	Multi-	Encoder	Referit	3D [2]	non-SAT [52]		
Size	Views	Lineoder	Ref. Acc.	Cls. Acc.	Ref. Acc.	Cls. Acc	
-	-	3D	35.6	57.4	37.7	59.1	
32	1		28.0	47.34	30.9	49.31	
64	1	2D	32.0	56.93	33.7	56.14	
128	1		34.4	62.15	35.5	63.32	
32	3		29.7	50.11	31.1	51.40	
64	3	2D	32.9	63.20	34.2	64.02	
128	3		35.1	64.85	36.4	65.13	
32	5		31.1	55.18	33.7	56.72	
64	5	2D	34.1	64.05	35.6	64.52	
128	5		36.0	65.19	38.2	65.40	

Table 2: Ablation Study of 2D synthetic image resolution and multi-view setup on Nr3D [2].

Table 3:	Comparison	between	different	types of 2D
semantics	s information	as in Eq.	1 on Nr3E	) [2].

_	$_{\vdash r^{geo}}$	$r_{\pm r^{cls}}$	$+x^{ROI}$	SAT	[52]	Ou	ırs
	1.00	1.0	1.00		Cls. Acc	. Ref. Acc	Cls. Ac
(a)	-	-	-	37.7	59.1	38.1	58.2
(b)	-	-	1	42.3	61.0	42.2	62.2
(c)	1	-	1	46.2	61.0	46.3	63.3
(d)	-	1	1	43.2	61.2	44.5	62.1
(e)	1	1	1	47.3	60.6	48.9	65.42

-Network and Training Configuration. A pre-trained model on the ImageNet dataset [9], Tiny-ConvNext [28], is used to extract the features of our synthetic 2D images. Our 2D backbone is shared across different views. We adopt the same 3D encoder in the previous works [1] [2] [13] [37] [18] [52], PointNet++ [35], to encode the sampled points per proposal. For the language encoder, we adopt the BERT encoder [11] with three layers. We adopted the same transformer architecture used in [52] [51] for our visual, multi-modal, and fusion transformers. All models are trained for 100 epochs from scratch, using the weight initialization strategy described in [14]. As mentioned in SAT [52], the initial learning rate is set to  $10^{-4}$  and decreases by 0.65 every ten epochs. Adam optimizer [21] and mini-batch size of 32 per GPU are used for training all our models. We set the losses weights as follows,  $\lambda_{cls} = 5$ ,  $\lambda_{Eref} = 0.5$ ,  $\lambda_{ref} = 5$ ,  $\lambda_{cor} = 10$ , and  $\lambda_{lang} = 0.5$ .

-Software and Hardware Details. We use the python augmentation framework, Albumentations [4], for image augmentation. In order to perform an online augmentation while training, we implemented our 2D Synthetic Images Generator (SIG), described in Section 3.1, in a pure Pythonic approach without using any 3D libraries, which also speedup the training. Our module is implemented in Python using the PyTorch framework and four Nvidia V100 GPUs.

### 4.4 Ablation studies

We conducted five ablation studies to assess the proposed architecture and to validate the contribution of each component to achieve good performance. These components are 1) 2D multi-views and 2D resolution. 2) Types of 2D semantic information. 3) Camera vs. image augmentation 4) SIG Module vs. 2D real clues. 5) Noisy Cameras Extrinsic and Intrinsic. More ablations are stated in Appendix 5.

-2D multi-views and 2D resolution. To assess our 2D Synthetic Images Generator (SIG), we have deliberately removed the 3D stream, colored with yellow in Figure 3; 3D encoder, 3D heads, and rely only on our generated 2D images only while tackling the referring task. Thus, our architecture is simplified to include only the 2D encoder, 2D multi-modal transformer, and 2D heads. We trained this 2D architecture variant with different image resolutions and multi-view setup combinations. As shown in Table 2, The referring accuracy increased linearly while increasing the image size or increasing the number of views for the projected images. However, our multi-view setup has the dominant effect, whereas using only 64 image resolution with five views surpassing one shot with 128 resolution. Also, we found that using the combination of five different views, each has 128 resolution, surpassing Referit3D and non-SAT variant, where both use 3D semantics only, which shows the quality of the learned representation via our novel synthetic 2D images generator (SIG).

**–Types of 2D semantic information.** Inspired by SAT [52], we dissect the role of different 2D semantic, following Eq. 1. As shown in Table 3, the first row (a) represents a 3D variant of our architecture where only the 3D encoder, 3D multi-modal transformer, and 3D heads are included. Therefore, this variant mimics the Non-SAT [52] configurations. Starting from row b to row e, our synthetic 2D semantics are incorporated alongside the 3D semantics. Also, we compare against SAT [52] to highlight the critical differences in the meaning of each semantic information. ROI in our architecture is the synthetic 2D image generated from the 3d point clouds using our SIG module. In contrast, SAT [52] uses the original ScanNet images during the training phase. Unlike SAT, which uses the ground-truth classification labels during the training and masks them during testing, we use

Table 4: Comparison between Camera augmentation and Table 5: Comparison between our SIG module and the Image augmentation on Nr3D [2]. real 2D clues utilized by SAT on Nr3D [2].

age augmentation on 105D [2].							des diffized by SI		
	Cam. Aug.	Img. Aug.	Ref. Acc.	Cls. Acc.	Ν	lethod.	Training	Inference	Ref. Acc.
	X	X	45.9	60.33		SAT	Real 2D Images	×	47.3
	×	1	48.2	62.69		SAT	Real 2D Images	Real 2D Images	47.9
	1	×	47.8	63.97		LAR	SIG	SIG	48.9
	1	1	48.9	65.42		LAR	Real 2D Images	Real 2D Images	46.8
_									

 Table 6: Showing LAR robustness against camera
 Table 7: Benchmarking results on ScanRe-Table 8: Benchmarking results

 Sector 101
 N 2D 101

nentation.				fer [5].	on Seame	$n Nr^2D$		e using the
Training	Testing	Ref. Acc.	Cls. Acc.	Method	Ref. Acc.	ground tru	L J/	U
X	×	48.2	62.69	Refit3D	46.9%	Method	Ref. Acc.	Cls. Acc.
X	1	46.7	61.32	non-SAT	48.2%	SAT-GT	50.3%	61%
	X	<b>48.9</b> 48.8	<b>65.42</b> 65.22	SAT SAT †	53.8% 52.3%	Ours	62%	64%
v	v	40.0	05.22	Ours	54.6%			

the predicted labels from the 2D classification head z'. Accordingly, we do not need to mask the 2D semantics, as we are using synthetic ones. As shown in row (e), the best accuracy is achieved when we jointly incorporate the three semantic types. We also notice a significant superiority in classification accuracy where our synthetic 2D images assist the 3D classifier in both phases; training and testing.

**-Camera vs. Image Augmentation.** We have two kinds of augmentation during training: 1) Image augmentation. 2) Camera augmentation.

For image augmentation, we followed the conventional techniques used by the major computer vision applications like horizontal and vertical flipping, blurring, color jitter, random scaling, random shifting, and random cropping. For camera augmentation, we range  $d^f$  from 1.5 to 4 meters,  $d^{up}$  from 0.5 to 2.5 meters, and  $\epsilon$  from 2% to 15%. By changing the variables mentioned above, the extrinsic camera parameters are augmented. In addition, random noise is added to the intrinsic camera parameters. Table 4 demonstrates the effect of each augmentation type alone and the effect of fusing both of them. The best accuracy is achieved by utilizing the two augmentation types.

### -SIG Module vs. 2D real clues.

To validate our SIG module, we tailored a variant of our architecture, where our SIG module is replaced by the actual 2D clues produced by Faster R-CNN [39]. As shown in Table 5, replacing our SIG module with the features produced by Faster R-CNN [39] degrades the performance by 2%. In addition, even when we compared unfairly to methods that use additional 2D information, even the variant of SAT, which utilize real images during training and testing (row #2), we still outperform it by 1%.

-Noisy Cameras Extrinsic and Intrinsic. Due to the significant improvement introduced by utilizing the camera augmentation, as shown in Table 4, a detailed analysis is conducted to explore the robustness against the camera's variations. Consequently, our 2D synthetic branch learns how to fuse information across different cameras in a data-driven way. Therefore, we can train the model to be robust to noise camera models, as shown in Table 6.

Both cameras dying and noisy parameters experiments could be thought as irrelevant as LAR utilizes virtual cameras. Thus, no camera dropout nor noise can be introduced. However, our SIG module, depicted in Section 3.1, can be utilized in a wide range of applications when these robustness characteristics against such noise are essential for these applications. For instance, in the autonomous driving world, our SIG module can be employed to convert dense lidar point clouds into synthetic images, which will be used to train an arbitrary neural network that tackles specific tasks (e.g., object segmentation in cocoon setup [31] [47]). Then, the model will be tested using real cameras instead of generating synthetic imagery input from the lidar.

Table 9: Benchmarking results on Nr3D and Sr3D datasets [2]. All reported techniques are using the ground-truth object proposals. Additional input column emphasize the extra information used besides object's point cloud, where  $S_{pc}$  and  $2D_{Img}$  indicate the over all scene point clouds and extra 2D images, respectively. The  $\dagger$  symbol indicates we retrain the model for a fair comparison.

Method	Additional		Nr3D			Sr3D					
method	Input	$Overall(\sigma)$	Easy	Hard	View-dep.	View-indep.	$Overall(\sigma)$	Easy	Hard	View-dep.	View-indep.
ReferIt3D [2]	-	35.6%	43.6%	27.9%	32.5%	37.1%	40.8%	44.7%	31.5%	39.2%	40.8%
Text-Guided-GNNs [17]	-	37.3%	44.2%	30.6%	35.8%	38.0%	45.0%	48.5%	36.9%	45.8%	45.0%
InstanceRefer [58]	$S_{pc}$	38.8%	46.0%	31.8%	34.5%	41.9%	48.0%	51.1%	40.5%	45.4%	48.1%
3DRefTransformer [1]	-	39.0%	46.4%	32.0%	34.7%	41.2%	47.0%	50.7%	38.3%	44.3%	47.1%
3DVG-Transformer [59]	-	40.8%	48.5%	34.8%	34.8%	43.7%	51.4%	54.2%	44.9%	44.6%	51.7%
FFL-3DOG [12]	-	41.7%	48.2%	35.0%	37.1%	44.7%	-	-	-	-	-
TransRefer3D [13]	-	42.1%	48.5%	36.0%	36.5%	44.9%	57.4%	60.5%	50.2%	49.9%	57.7%
LanguageRefer [37]	-	43.9%	51.0%	36.6%	41.7%	45.0%	56.0%	58.9%	49.3%	49.2%	56.3%
Non-SAT [52]	-	37.7%	44.5%	31.2%	34.1%	39.5%	43.9%	-	-	-	-
SAT [52]	$2D_{Img}$	49.2%	56.3	42.4	46.9	50.4	57.9%	61.2	50.0	49.2	58.3
SAT † [52]	$2D_{Imq}$	47.3%	55.8%	41.4%	46.9%	50.4%	56.6%	60.6%	49.7%	48.7%	57.4%
LAR (Ours)	-	<b>48.9</b> %±0.2	<b>58.4</b> %	42.3%	47.4%	52.1%	<b>59.35%</b> ±0.1	63.0%	51.2%	50.0%	59.1%

### 4.5 Comparison to State-of-the-art

Moreover, we achieve state-of-the-art results on the three well-known 3D visual grounding benchmarks, i.e., Nr3D [2], Sr3D [2], and ScanRefer [5]. By effectively utilizing our 2D synthetic images, LAR outperforms all the existing methods, which do not use any additional training dataset, by a large margin of 5.0% and 1.9% on Nr3D and Sr3D, respectively, depicted in Table 9. Where, LanguageRefer [37] achieves 43.9%, while LAR achieves 48.9% on Nr3D. For Sr3D, our model achieves 59.35%, which is a 1.9% increase over TransRefer3D [13]. In addition, for the ScanRefer [2] benchmark, we also achieve state-of-the-art results, by boosting the accuracy by 2.3% from the closest counterpart architecture; SAT [52], mentioned in Table 7.

We retrained SAT [52] for a fair comparison, as we notice difficulties reproducing and verifying SAT results <sup>1</sup>. Although we do not use an extra input during training as SAT, which uses the original ScanNet 2D images [8], we surpass SAT by 1.6%, 2.7%, and 2.3% on Nr3D, Sr3D, and ScanRefer, respectively.

### 4.6 Discussion and Analysis

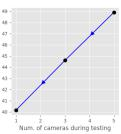
First, we will demonstrate our qualitative analysis. Then, we conducted two experiments to probe the robustness of the representations learned by our proposed approach LAR.

-Qualitative Analysis. Figure 5 depicts two corner cases in our projection module (SIG). While assigning the projected 3D points into a 2D grid, more than one point may share the exact spatial location on the grid, which means only one will be stored in the grid, and the rest of the points will be discarded. As shown in part (A) in Figure 5, on the left column, the floor overlaps the other objects due to the conflict between points during the assignation step. To overcome this behavior, a simple priority rank is given for each point based on its height. Part (B) shows another failure case, where the prominent face is falsely localized, which causes placing the camera outside the room or inside other objects. Therefore, we localize the prominent face relative to the room center to mitigate this effect. An example of an ambiguous description is shown in Figure 6 part A. The model incorrectly predicts "the chair on the right rather than the chair on the left." The model and the human annotations are occasionally confusing for referring to the objects in the view-dependent description. While successful cases can be seen in Figure 6 part B. For more qualitative visualization, please refer to Appendix 5.

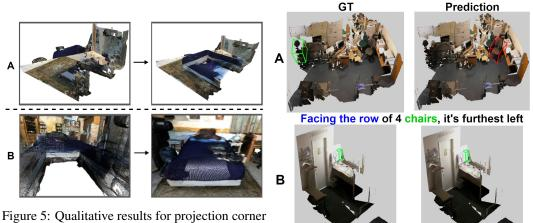
# -Evaluation with Ground-Truth Class Labels.

Table 8 shows another variant, which is tailored from our architecture to be compared against SAT-GT. Where the predicted class labels are replaced by the ground-truth ones. Our LAR architecture outperforms SAT-GT by 12%.

-Zero-shot Cameras Dying Testing. We deliberately drop the cameras during testing to verify the robustness of our learned representations



<sup>&</sup>lt;sup>1</sup>Referring to issues number 1, 3, and 2 from the official SAT implementation. Figure 4: Cameras dropout.



cases. Part A shows failure in assignation step for the projected 3D points into the 2D grid. Part B, demonstrates failure in the prominent face local-Figure 6: Our qualitative results. Case A shows a ization step.

The towel hanging closest to the mirror

failure due to view-dependent description, While case B shows a successful case.

against camera variations. As shown in Figure 4, starting from our best model, which is trained using five cameras, the referring accuracy drops to 44.6% then 40.15%, when we only use three cameras then one camera during testing, respectively. Driven by these results, camera dropout techniques can be invoked to overcome the performance drop, by deliberately drop a random camera during the training; replace its input by a duplicate view of another camera.

-Limitations. Following the standard setup of Referit3D [2], we assume access to the object proposals of each 3D scene, similar to SAT [52], LanguageRefer [37], TransRefer3D [13], and 3DVG-Trans [59]. Therefore, we use the ground-truth proposals in our experiments. Following this assumption, the 3D grounding problem is reformulated as a classification problem, where the model objective is to classify the referred object among the other distractors correctly. However, LAR is compatible with the setting that uses detected-based proposals.

#### 5 Conclusion

We propose an efficient 3D grounding architecture that leverages 2D knowledge to reinforce the learned 3D representations. To avoid requiring 2D semantics neither during training nor testing, we introduce a 2D synthetic image generator, termed SIG. Our SIG module generates high-quality 2D synthetic images. LAR, 2D Synthetic Semantics Knowledge Distillation for 3D Visual Grounding, consists of two stages, i.e., Visual and Multi-Modal modules. LAR preserves the advantages of distilling the synthetic 2D knowledge to the 3D stream without requiring any additional information. Our experiments show a significant superior performance, where LAR achieves state-of-the-art results across three different 3D grounding benchmarks by outperforming the existing approaches, which do not rely on extra training data, by a large margin, i.e., 5.0%, 1.9% and 2.3% on Nr3D, Sr3D and ScanRefer, respectively. Hence, despite the unfair comparison with SAT, which uses extra 2D images, LAR surpasses SAT by 1.6%, 2.7%, and 2.3% on Nr3D, Sr3D, and ScanRefer, respectively. Furthermore, we verify the robustness of LAR and its generalization ability via zero-shot experiments to intrinsic and extrinsic camera parameters and dying cameras. More qualitative results are attached in the supplementary materials.

# Acknowledgments and Disclosure of Funding

This work is funded by KAUST BAS/1/1685-01-0 and is also partially supported by the SDAIA-KAUST Center of Excellence in Data Science and Artificial Intelligence (SDAIA-KAUST AI).

# References

- Ahmed Abdelreheem, Ujjwal Upadhyay, Ivan Skorokhodov, Rawan Al Yahya, Jun Chen, and Mohamed Elhoseiny. 3dreftransformer: Fine-grained object identification in real-world scenes using natural language. In Proceedings of the IEEE/CVF Winter Conference on Applications of Computer Vision, pages 3941–3950, 2022.
- [2] Panos Achlioptas, Ahmed Abdelreheem, Fei Xia, Mohamed Elhoseiny, and Leonidas Guibas. Referit3d: Neural listeners for fine-grained 3d object identification in real-world scenes. In *European Conference on Computer Vision*, pages 422–440. Springer, 2020.
- [3] Stanislaw Antol, Aishwarya Agrawal, Jiasen Lu, Margaret Mitchell, Dhruv Batra, C. Lawrence Zitnick, and Devi Parikh. VQA: visual question answering. *CoRR*, abs/1505.00468, 2015.
- [4] Alexander Buslaev, Vladimir I Iglovikov, Eugene Khvedchenya, Alex Parinov, Mikhail Druzhinin, and Alexandr A Kalinin. Albumentations: fast and flexible image augmentations. *Information*, 11(2):125, 2020.
- [5] Dave Zhenyu Chen, Angel X Chang, and Matthias Nießner. Scanrefer: 3d object localization in rgb-d scans using natural language. In *European Conference on Computer Vision*, pages 202–221. Springer, 2020.
- [6] Dave Zhenyu Chen, Qirui Wu, Matthias Nießner, and Angel X. Chang. D3net: A speaker-listener architecture for semi-supervised dense captioning and visual grounding in rgb-d scans, 2021.
- [7] Zhenyu Chen, Ali Gholami, Matthias Niessner, and Angel X. Chang. Scan2cap: Context-aware dense captioning in rgb-d scans. In *Proceedings of the IEEE/CVF Conference on Computer Vision and Pattern Recognition (CVPR)*, pages 3193–3203, June 2021.
- [8] Angela Dai, Angel X Chang, Manolis Savva, Maciej Halber, Thomas Funkhouser, and Matthias Nießner. Scannet: Richly-annotated 3d reconstructions of indoor scenes. In *Proceedings of the IEEE conference on computer vision and pattern recognition*, pages 5828–5839, 2017.
- [9] Jia Deng, Wei Dong, Richard Socher, Li-Jia Li, Kai Li, and Li Fei-Fei. Imagenet: A large-scale hierarchical image database. In 2009 IEEE conference on computer vision and pattern recognition, pages 248–255. Ieee, 2009.
- [10] Jiajun Deng, Zhengyuan Yang, Tianlang Chen, Wengang Zhou, and Houqiang Li. Transvg: End-to-end visual grounding with transformers. *CoRR*, abs/2104.08541, 2021.
- [11] Jacob Devlin, Ming-Wei Chang, Kenton Lee, and Kristina Toutanova. Bert: Pre-training of deep bidirectional transformers for language understanding. arXiv preprint arXiv:1810.04805, 2018.
- [12] Mingtao Feng, Zhen Li, Qi Li, Liang Zhang, XiangDong Zhang, Guangming Zhu, Hui Zhang, Yaonan Wang, and Ajmal Mian. Free-form description guided 3d visual graph network for object grounding in point cloud. In *Proceedings of the IEEE/CVF International Conference on Computer Vision*, pages 3722–3731, 2021.
- [13] Dailan He, Yusheng Zhao, Junyu Luo, Tianrui Hui, Shaofei Huang, Aixi Zhang, and Si Liu. Transrefer3d: Entity-and-relation aware transformer for fine-grained 3d visual grounding. In *Proceedings of the 29th* ACM International Conference on Multimedia, pages 2344–2352, 2021.
- [14] Kaiming He, Xiangyu Zhang, Shaoqing Ren, and Jian Sun. Delving deep into rectifiers: Surpassing human-level performance on imagenet classification. In *Proceedings of the IEEE international conference* on computer vision, pages 1026–1034, 2015.
- [15] Ji Hou, Angela Dai, and Matthias Nießner. 3d-sis: 3d semantic instance segmentation of rgb-d scans, 2019.
- [16] Ronghang Hu, Huazhe Xu, Marcus Rohrbach, Jiashi Feng, Kate Saenko, and Trevor Darrell. Natural language object retrieval. In *Proceedings of the IEEE conference on computer vision and pattern recognition*, pages 4555–4564, 2016.
- [17] Pin-Hao Huang, Han-Hung Lee, Hwann-Tzong Chen, and Tyng-Luh Liu. Text-guided graph neural networks for referring 3d instance segmentation. In *Proceedings of the AAAI Conference on Artificial Intelligence*, volume 35, pages 1610–1618, 2021.
- [18] Ayush Jain, Nikolaos Gkanatsios, Ishita Mediratta, and Katerina Fragkiadaki. Looking outside the box to ground language in 3d scenes. *arXiv preprint arXiv:2112.08879*, 2021.
- [19] Ayush Jain, Nikolaos Gkanatsios, Ishita Mediratta, and Katerina Fragkiadaki. Looking outside the box to ground language in 3d scenes. *CoRR*, abs/2112.08879, 2021.
- [20] Sahar Kazemzadeh, Vicente Ordonez, Mark Matten, and Tamara Berg. ReferItGame: Referring to objects in photographs of natural scenes. In *Proceedings of the 2014 Conference on Empirical Methods in Natural Language Processing (EMNLP)*, pages 787–798, Doha, Qatar, Oct. 2014. Association for Computational Linguistics.
- [21] Diederik P Kingma and Jimmy Ba. Adam: A method for stochastic optimization. *arXiv preprint arXiv:1412.6980*, 2014.
- [22] Eric Kolve, Roozbeh Mottaghi, Winson Han, Eli VanderBilt, Luca Weihs, Alvaro Herrasti, Daniel Gordon, Yuke Zhu, Abhinav Gupta, and Ali Farhadi. Ai2-thor: An interactive 3d environment for visual ai. arXiv preprint arXiv:1712.05474, 2017.

- [23] Jason Ku, Melissa Mozifian, Jungwook Lee, Ali Harakeh, and Steven Waslander. Joint 3d proposal generation and object detection from view aggregation, 2018.
- [24] Jean Lahoud and Bernard Ghanem. 2d-driven 3d object detection in rgb-d images. In *Proceedings of the IEEE international conference on computer vision*, pages 4622–4630, 2017.
- [25] Alex H. Lang, Sourabh Vora, Holger Caesar, Lubing Zhou, Jiong Yang, and Oscar Beijbom. Pointpillars: Fast encoders for object detection from point clouds. 2019 IEEE/CVF Conference on Computer Vision and Pattern Recognition (CVPR), pages 12689–12697, 2019.
- [26] Kunpeng Li, Yulun Zhang, K. Li, Yuanyuan Li, and Yun Raymond Fu. Visual semantic reasoning for image-text matching. 2019 IEEE/CVF International Conference on Computer Vision (ICCV), pages 4653–4661, 2019.
- [27] Yongfei Liu, Bo Wan, Xiaodan Zhu, and Xuming He. Learning cross-modal context graph for visual grounding. *CoRR*, abs/1911.09042, 2019.
- [28] Zhuang Liu, Hanzi Mao, Chao-Yuan Wu, Christoph Feichtenhofer, Trevor Darrell, and Saining Xie. A convnet for the 2020s. *arXiv preprint arXiv:2201.03545*, 2022.
- [29] Junhua Mao, Jonathan Huang, Alexander Toshev, Oana Camburu, Alan L. Yuille, and Kevin Murphy. Generation and comprehension of unambiguous object descriptions. *CoRR*, abs/1511.02283, 2015.
- [30] Junhua Mao, Jonathan Huang, Alexander Toshev, Oana Camburu, Alan L Yuille, and Kevin Murphy. Generation and comprehension of unambiguous object descriptions. In *Proceedings of the IEEE conference* on computer vision and pattern recognition, pages 11–20, 2016.
- [31] Jonah Philion and Sanja Fidler. Lift, splat, shoot: Encoding images from arbitrary camera rigs by implicitly unprojecting to 3d. In *European Conference on Computer Vision*, pages 194–210. Springer, 2020.
- [32] Bryan A. Plummer, Liwei Wang, Chris M. Cervantes, Juan C. Caicedo, Julia Hockenmaier, and Svetlana Lazebnik. Flickr30k entities: Collecting region-to-phrase correspondences for richer image-to-sentence models. *CoRR*, abs/1505.04870, 2015.
- [33] Charles R. Qi, Xinlei Chen, Or Litany, and Leonidas J. Guibas. Invotenet: Boosting 3d object detection in point clouds with image votes, 2020.
- [34] Charles R Qi, Wei Liu, Chenxia Wu, Hao Su, and Leonidas J Guibas. Frustum pointnets for 3d object detection from rgb-d data. In *Proceedings of the IEEE conference on computer vision and pattern recognition*, pages 918–927, 2018.
- [35] Charles Ruizhongtai Qi, Li Yi, Hao Su, and Leonidas J Guibas. Pointnet++: Deep hierarchical feature learning on point sets in a metric space. Advances in neural information processing systems, 30, 2017.
- [36] Mengye Ren, Ryan Kiros, and Richard S. Zemel. Image question answering: A visual semantic embedding model and a new dataset. *CoRR*, abs/1505.02074, 2015.
- [37] Junha Roh, Karthik Desingh, Ali Farhadi, and Dieter Fox. Languagerefer: Spatial-language model for 3d visual grounding. In *Conference on Robot Learning*, pages 1046–1056. PMLR, 2022.
- [38] Arka Sadhu, Kan Chen, and Ram Nevatia. Zero-shot grounding of objects from natural language queries. *CoRR*, abs/1908.07129, 2019.
- [39] Amaia Salvador, Xavier Giró-i Nieto, Ferran Marqués, and Shin'ichi Satoh. Faster r-cnn features for instance search. In *Proceedings of the IEEE conference on computer vision and pattern recognition workshops*, pages 9–16, 2016.
- [40] Mohit Shridhar, Jesse Thomason, Daniel Gordon, Yonatan Bisk, Winson Han, Roozbeh Mottaghi, Luke Zettlemoyer, and Dieter Fox. Alfred: A benchmark for interpreting grounded instructions for everyday tasks. In *Proceedings of the IEEE/CVF conference on computer vision and pattern recognition*, pages 10740–10749, 2020.
- [41] Shuran Song and Jianxiong Xiao. Deep sliding shapes for amodal 3d object detection in rgb-d images, 2016.
- [42] Johanna Wald, Helisa Dhamo, Nassir Navab, and Federico Tombari. Learning 3d semantic scene graphs from 3d indoor reconstructions. In *Conference on Computer Vision and Pattern Recognition (CVPR)*, 2020.
- [43] Chen Wang, Danfei Xu, Yuke Zhu, Roberto Martín-Martín, Cewu Lu, Li Fei-Fei, and Silvio Savarese. Densefusion: 6d object pose estimation by iterative dense fusion, 2019.
- [44] Liwei Wang, Yin Li, Jing Huang, and Svetlana Lazebnik. Learning two-branch neural networks for imagetext matching tasks. *IEEE Transactions on Pattern Analysis and Machine Intelligence*, 41(2):394–407, 2019.
- [45] Liwei Wang, Yin Li, and Svetlana Lazebnik. Learning two-branch neural networks for image-text matching tasks. *CoRR*, abs/1704.03470, 2017.
- [46] Fanyi Xiao, Leonid Sigal, and Yong Jae Lee. Weakly-supervised visual grounding of phrases with linguistic structures. In *Proceedings of the IEEE Conference on Computer Vision and Pattern Recognition*, pages 5945–5954, 2017.
- [47] Enze Xie, Zhiding Yu, Daquan Zhou, Jonah Philion, Anima Anandkumar, Sanja Fidler, Ping Luo, and Jose M Alvarez. M<sup>2</sup> 2bev: Multi-camera joint 3d detection and segmentation with unified birds-eye view representation. arXiv preprint arXiv:2204.05088, 2022.
- [48] Danfei Xu, Dragomir Anguelov, and Ashesh Jain. Pointfusion: Deep sensor fusion for 3d bounding box estimation, 2018.

- [49] Zhengyuan Yang, Tianlang Chen, Liwei Wang, and Jiebo Luo. Improving one-stage visual grounding by recursive sub-query construction. *CoRR*, abs/2008.01059, 2020.
- [50] Zhengyuan Yang, Boqing Gong, Liwei Wang, Wenbing Huang, Dong Yu, and Jiebo Luo. A fast and accurate one-stage approach to visual grounding. *CoRR*, abs/1908.06354, 2019.
- [51] Zhengyuan Yang, Yijuan Lu, Jianfeng Wang, Xi Yin, Dinei Florencio, Lijuan Wang, Cha Zhang, Lei Zhang, and Jiebo Luo. Tap: Text-aware pre-training for text-vqa and text-caption. In *Proceedings of the IEEE/CVF Conference on Computer Vision and Pattern Recognition*, pages 8751–8761, 2021.
- [52] Zhengyuan Yang, Songyang Zhang, Liwei Wang, and Jiebo Luo. Sat: 2d semantics assisted training for 3d visual grounding. In *Proceedings of the IEEE/CVF International Conference on Computer Vision*, pages 1856–1866, 2021.
- [53] Linwei Ye, Mrigank Rochan, Zhi Liu, and Yang Wang. Cross-modal self-attention network for referring image segmentation. *CoRR*, abs/1904.04745, 2019.
- [54] Licheng Yu, Zhe Lin, Xiaohui Shen, Jimei Yang, Xin Lu, Mohit Bansal, and Tamara L. Berg. Mattnet: Modular attention network for referring expression comprehension. *CoRR*, abs/1801.08186, 2018.
- [55] Licheng Yu, Patrick Poirson, Shan Yang, Alexander C Berg, and Tamara L Berg. Modeling context in referring expressions. In *European Conference on Computer Vision*, pages 69–85. Springer, 2016.
- [56] Licheng Yu, Patrick Poirson, Shan Yang, Alexander C. Berg, and Tamara L. Berg. Modeling context in referring expressions. *CoRR*, abs/1608.00272, 2016.
- [57] Licheng Yu, Hao Tan, Mohit Bansal, and Tamara L Berg. A joint speaker-listener-reinforcer model for referring expressions. In Proceedings of the IEEE Conference on Computer Vision and Pattern Recognition, pages 7282–7290, 2017.
- [58] Zhihao Yuan, Xu Yan, Yinghong Liao, Ruimao Zhang, Sheng Wang, Zhen Li, and Shuguang Cui. Instancerefer: Cooperative holistic understanding for visual grounding on point clouds through instance multi-level contextual referring. In *Proceedings of the IEEE/CVF International Conference on Computer Vision*, pages 1791–1800, 2021.
- [59] Lichen Zhao, Daigang Cai, Lu Sheng, and Dong Xu. 3dvg-transformer: Relation modeling for visual grounding on point clouds. In *Proceedings of the IEEE/CVF International Conference on Computer Vision*, pages 2928–2937, 2021.

# Checklist

- 1. For all authors...
  - (a) Do the main claims made in the abstract and introduction accurately reflect the paper's contributions and scope? [Yes]
  - (b) Did you describe the limitations of your work? [Yes] Please refer to Section 4.6
  - (c) Did you discuss any potential negative societal impacts of your work? [N/A]
  - (d) Have you read the ethics review guidelines and ensured that your paper conforms to them? [Yes]
- 2. If you are including theoretical results...
  - (a) Did you state the full set of assumptions of all theoretical results? [N/A]
  - (b) Did you include complete proofs of all theoretical results? [N/A]
- 3. If you ran experiments...
  - (a) Did you include the code, data, and instructions needed to reproduce the main experimental results (either in the supplemental material or as a URL)? [Yes] Our codes are attached in the supplemental material combined with a detailed 'readme' file. Also, refer to Section 4.3 for the implementation details.
  - (b) Did you specify all the training details (e.g., data splits, hyperparameters, how they were chosen)? [Yes] Our codes are attached in the supplemental material combined with a detailed 'readme' file. Also, refer to Section 4.3 for the implementation details.
  - (c) Did you report error bars (e.g., with respect to the random seed after running experiments multiple times)? [Yes] Refer to Table 9.
  - (d) Did you include the total amount of compute and the type of resources used (e.g., type of GPUs, internal cluster, or cloud provider)? [Yes] Refer to Section 4.3.
- 4. If you are using existing assets (e.g., code, data, models) or curating/releasing new assets...
  - (a) If your work uses existing assets, did you cite the creators? [Yes]
    - (b) Did you mention the license of the assets? [Yes]
    - (c) Did you include any new assets either in the supplemental material or as a URL? [Yes]
  - (d) Did you discuss whether and how consent was obtained from people whose data you're using/curating? [Yes]
  - (e) Did you discuss whether the data you are using/curating contains personally identifiable information or offensive content? [N/A]

- 5. If you used crowdsourcing or conducted research with human subjects...(a) Did you include the full text of instructions given to participants and screenshots, if applicable? [N/A](b) Did you describe any potential participant risks, with links to Institutional Review
  - Board (IRB) approvals, if applicable? [N/A]
  - (c) Did you include the estimated hourly wage paid to participants and the total amount spent on participant compensation? [N/A]

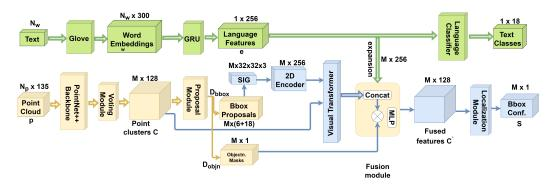


Figure 7: Detailed overview of the tailored variant, called LAR-Detection, which is adapted from ScanRefer. The proposals are generated using a 3D detector. The modules which are marked green or yellow indicate the pre-trained modules, while the blue ones are the integrated modules from our LAR architecture which is trained from scratch.

# **A** Appendix

Our Supplemental Material contains the following sections:

- Detector-Generated 3D Proposal.
- · Computational Cost.
- Demonstrate our synthetic images generator algorithm (SIG).
- Implementation Details.
- Evaluation Metrics
- More ablations.
- Qualitative results.

### A.1 Detector-Generated 3D Proposal

Following the standard setup of Referit3D [2], we assume access to the object proposals of each 3D scene, similar to SAT [52], LanguageRefer [37], TransRefer3D [13], and 3DVG-Trans [59]. Therefore, we use the ground-truth proposals in our experiments. Following this assumption, the 3D grounding problem is reformulated as a classification problem, where the model objective is to classify the referred object among the other distractors correctly. However, LAR is compatible with the setting that uses detected-based proposals. To this end, we experimented our LAR module with the detector-generated 3D proposals using VoteNet detector. As shown in Figure 7, we adapted the Scanrefer architecture as follows: 1) 2D Encoder: Integrating a 2D encoder right after the predicted box proposals, i.e., SIG module and Tiny-ConvNext in our case, and Faster R-CNN [1] in SAT case. 2) Fusion Transformer: In LAR case, we added our visual transformer only as we aim to emphasize the contribution of our SIG module only. While in SAT case, we convert their multi-modal transformer to vision transformer by excluding the language embedding from it. 3) The same 3D prediction modules and language modules are adopted from Scanrefer, i.e., P++ and Voting module, and GloVe and GRU, respectively. We train three models: 1) The best variant of Scanrefer. 2) SAT-Detection-based architecture.

We first train the Scanrefer for 50 epochs then freeze their 3D prediction modules and language modules for two epochs to train the new blocks added in SAT and LAR detection based architectures. Then, we train the whole architecture for two more epochs. For more details, please refer to the "Detector-Generated 3D Proposal" section in Appendix A in the revised paper version, where we added a figure to demonstrate the adaptations done on the ScanRefer architecture.

As shown in Table 10, the tailored LAR-Detection-based architecture outperforms both the original ScanRefer and the SAT-Detection-based architectures. Also, the results show that SAT is more vulnerable to the distortions in the detected proposals.

Table 10: 3D visual grounding accuracy on ScanRef [5] with detector-generated proposals.

Method	Acc@0.25	Acc@0.5
ScanRefer	40.92	26.08
SAT	39.2	26.25
LAR	42.14	26.96

Table 11: Comparison between our LAR architecture against SAT in terms of number of parameters and time of both training and testing phases.

Method	Ref. Acc.	Trainable Parameters	Inference Parameters	Training Time	Inference Time
SAT	47.3	237 M	<b>81 M</b>	0.317 FPS	<b>5.97 FPS</b>
LAR	<b>48.9</b>	118 M	118 M	<b>1.152 FPS</b>	4.12 FPS

### A.2 Computational Cost

We compared our complexity against SAT, during both the training and testing. As shown in Table 11, our training and inference time are 3.6 x and 0.7 x compared to SAT. All the reported results are measured on single GTX-1080 GPU.

### A.3 Synthetic Images Generator Algorithm

pseudo-code Algorithm 1, demonstrates a for our SIG module that 3D Point clouds representing an projects arbitrary object to a 2D image.

# Algorithm 1 2D Synthetic Images Generator algorithm

**Input**:  $x_i^{pc}$ : Point-cloud for an object *i* in the scene, *I*: The pinhole camera intrinsic parameters,

 $O_s$ : Scene center. **Output**:  $x_i^{img}$ : 2D synthetic image that represents the object *i*.

1: // Get the prominent face: 2:  $minDist \leftarrow Dist(O_{l_0}, O_s)$ 3: for each face do if  $Dist(O_{l_k}, O_s) <= minDist$  then 4: 5:  $l' \leftarrow l_k$  $minDist \leftarrow Dist(O_{l_k}, O_s)$ 6: end if 7: 8: **end for** 9:  $Cam_p = [d_x^f, d_y^f, d^{up}]$ 10: // Build transformation matrix  $M \in \mathbb{R}^{4 \times 4}$ 11:  $V^f \leftarrow \|Cam_p - O_{l'}\|$ 12:  $V^r \leftarrow \|V^f \otimes [0, 0, 1]\|$ 13:  $V^{up} \leftarrow \|V^r \otimes V^f\|$ 13.  $V \leftarrow \|V \otimes V^{\dagger}\|$ 14:  $M \leftarrow \begin{bmatrix} V^{r} & V^{up} & V^{f} & Cam_{p} \\ 0 & 0 & 0 & 1 \end{bmatrix}$ . 15:  $x_{i}^{cam} \leftarrow Dot(M, x_{i}^{pc})$ 16:  $x_{i}^{img} \leftarrow Dot(I, x_{i}^{cam})$ 17:  $x_{i}^{img} \leftarrow x_{i}^{cam}/x_{i}^{cam}[:, 2]$ 19.  $x_{i}^{cam} \leftarrow x_{i}^{cam}/x_{i}^{cam}[:, 2]$ 18: return  $(x_i^{img})'$ 

# A.4 Ablations Studies

# A.4.1 Different 2D semantic fusion techniques.

Driven by the aforementioned results in Table 2, we use five virtual cameras set in a cocoon setup around each object as depicted in Figure 1, and the image resolution is 128. In Table 12, we study two fusion techniques to combine the features generated from the five views. The first method is a simple addition operation, and the second one is a learnable fusion mechanism where a 1D-Conv. is used where its kernel size is set to the number of the views used, i.e., in our case set to five. As expected, the learnable fusion scheme; 1D-Conv., performs better than the none learnable scheme; addition. Our 2D variant built on top of Referit3D [2] is used in this ablation, where the 2D stream is only used.

Table 12: Comparison between different 2D se-Table 13: Comparison between different multimodal fusion techniques.

Method Re	eferring Acc.	Classification Acc.	Method	Referring Acc.	Classification Acc.
Addition 1D-Conv.	35.3 <b>36</b>	62.7 <b>64.82</b>	Addition 1D-Conv. Transformer	38.8 39.2 <b>41.9</b>	60.3 60.8 <b>62.2</b>

# A.4.2 Different multi-modal fusion techniques.

In addition, we study three fusion techniques for the 3D, and 2D multi-modal features,  $M^{pc}$  and  $M^{img}$ , respectively. In this ablation, we only utilize the ROI as the 2D semantic information, set the image resolution to 32, and set the number of multi-views to five. As shown in Table 13, using a transformer while fusing both multi-modal features achieves the best accuracy.

Optionally include extra information (complete proofs, additional experiments and plots) in the appendix. This section will often be part of the supplemental material.

# A.5 Quantitative Results

This section analyzes the qualitative results from the successful and the failure cases on the Nr3d dataset. In addition to Figure 8 that shows successful scenarios and Figure 9 that shows failure scenarios, we attach a short video to demonstrate more scenarios.

# A.5.1 Successful Scenarios

LAR achieves top-ranking results on both the Nr3D and Sr3D datasets. The results in Figure 8 demonstrate the correct instance localization on the Nr3D datasets only. The ground truth boxes are marked green and our model prediction marked in blue. Our analysis shows that LAR correctly understands the global context based on natural language description. For example, in Figure 8 (a-f), LAR understands relationships, e.g. (behind it, middle of, furthest from ...), which proves that our proposed model understands instance-to-instance and instance-to-background relations. As well as understanding colors and shapes related to language, LAR also can determine the meaning of terms such as "green," Figure 8 (e).

# A.5.2 Failure Scenarios

Figure 9 shows representative failure cases of LAR. Despise the incorrect instance localization LAR managed to allocate the instance with the same class as the target. As shown in Figure 9 (d, e), we observed that failure cases require an understanding of "against the wall", 'Facing the windows, "which is determined by camera view dependency. Despite LAR's progress in view-dependent and independent samples, view understanding remains a challenge. Besides, other state-of-the-art models suffer from the same issue. In addition, some LAR failure cases are caused by ambiguous queries. Figure 9 (a,b,c,e, f) shows a complex and compound language description to describe the target instance, which in some cases, both models and human annotators mix up similar objects.

LAR(Ours)












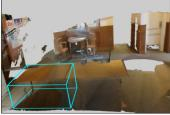
(a) The correct chair has a wall directly behind it.

(b) The correct pillow is on the bed and is in the middle of the others.





(c) The trash can furthest from a chair.









(d) Facing the exit door, the table on the right.

> (e) Green section of couch directly below frame.

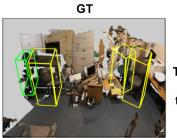
(f) The trash can below the sink on the right.

Figure 8: Qualitative results of successful cases from our LAR on Nr3d. The ground truth boxes are marked green, and the distractors boxes are displayed in yellow. Our model prediction marked as blue.

LAR (Ours)










(a) The chair to the far left hand side of the taller desk with the computer monitor on it.

(b) The desk beneath the clock on the right hand side of the two desks grouped together.





(c) The pillow second from the back of the row on the right hand side of the bed.

(d) The box against the wall.







(e) Facing the windows the desk in the bottom left of the room.

(f) Cabinet attached to the ground.

Figure 9: Qualitative results of failure cases from our LAR on Nr3d. The Ground truth boxes are shown in green, and the distractors boxes are displayed in yellow. The incorrect predictions by our model marked as red.