Paint by Example: Exemplar-based Image Editing with Diffusion Models

Binxin Yang^{1*} Shuyang Gu² Bo Zhang² Ting Zhang² Xuejin Chen¹ Xiaoyan Sun¹ Dong Chen² Fang Wen² ¹ University of Science and Technology of China ² Microsoft Research Asia



Figure 1. Paint by example. Users are able to edit a scene by painting with a conditional image. Our approach can automatically alter the reference image and merge it into the source image, and achieve a high-quality result.

Abstract

Language-guided image editing has achieved great success recently. In this paper, for the first time, we investigate exemplar-guided image editing for more precise control. We achieve this goal by leveraging self-supervised training to disentangle and re-organize the source image and the exemplar. However, the naive approach will cause obvious fusing artifacts. We carefully analyze it and propose an information bottleneck and strong augmentations to avoid the trivial solution of directly copying and pasting the exemplar image. Meanwhile, to ensure the controllability of the editing process, we design an arbitrary shape mask for the exemplar image and leverage the classifierfree guidance to increase the similarity to the exemplar image. The whole framework involves a single forward of the diffusion model without any iterative optimization. We demonstrate that our method achieves an impressive performance and enables controllable editing on in-the-wild images with high fidelity. The code and pretrained models are available at https://github.com/Fantasy-Studio/Paint-by-Example.

1. Introduction

Creative editing for photos has become a ubiquitous need due to the advances in a plethora of social media platforms. AI-based techniques [37] significantly lower the barrier of fancy image editing that traditionally requires specialized software and labor-intensive manual operations. Deep neural networks can now produce compelling results for various low-level image editing tasks, such as image inpainting [61, 68], composition [42, 67, 72], colorization [54, 71, 74] and aesthetic enhancement [8, 12], by learning from richly available paired data. A more challenging scenario, on the other hand, is semantic image editing, which intends to manipulate the high-level semantics of im-

^{*}Author did this work during his internship at Microsoft Research Asia.

age content while preserving image realism. Tremendous efforts [2, 5, 36, 50, 56, 58] have been made along this way, mostly relying on the semantic latent space of generative models, *e.g.*, GANs [16, 28, 70], yet the majority of existing works are limited to specific image genres.

Recent large-scale language-image (LLI) models, based on either auto-regressive models [13, 69] or diffusion models [19, 46, 51, 55], have shown unprecedented generative power in modeling complex images. These models enable various image manipulation tasks [3, 22, 30, 53] previously unassailable, allowing image editing for general images with the guidance of text prompt. However, even the detailed textual description inevitably introduces ambiguity and may not accurately reflect the user-desired effects; indeed, many fine-grained object appearances can hardly be specified by the plain language. Hence, it is crucial to develop a more intuitive approach to ease fine-grained image editing for novices and non-native speakers.

In this work, we propose an exemplar-based image editing approach that allows accurate semantic manipulation on the image content according to an exemplar image provided by users or retrieved from the database. As the saying goes, "a picture is worth a thousand words". We believe images better convey the user's desired image customization in a more granular manner than words. This task is completely different from image harmonization [20, 64] that mainly focuses on color and lighting correction when compositing the foreground objects, whereas we aim for a much more complex job: semantically transforming the exemplar, e.g., producing a varied pose, deformation or viewpoint, such that the edited content can be seamlessly implanted according to the image context. In fact, ours automates the traditional image editing workflow where artists perform tedious transformations upon image assets for coherent image blending.

To achieve our goal, we train a diffusion model [24, 59] conditioned on the exemplar image. Different from textguided models, the core challenge is that it is infeasible to collect enough triplet training pairs comprising source image, exemplar and corresponding editing ground truth. One workaround is to randomly crop the objects from the input image, which serves as the reference when training the inpainting model. The model trained from such a selfreference setting, however, cannot generalize to real exemplars, since the model simply learns to copy and paste the reference object into the final output. We identify several key factors that circumvent this issue. The first is to utilize a generative prior. Specifically, a pretrained text-to-image model has the ability to generate high-quality desired results, we leverage it as initialization to avoid falling into the copy-and-paste trivial solution. However, a long time of finetuning may still cause the model to deviate from the prior knowledge and ultimately degenerate again. Hence, we introduce the information bottleneck for self-reference

conditioning in which we drop the spatial tokens and only regard the global image embedding as the condition. In this way, we enforce the network to understand the high-level semantics of the exemplar image and the context from the source image, thus preventing trivial results during the selfsupervised training. Moreover, we apply aggressive augmentation on the self-reference image which can effectively reduce the training-test gap.

We further improve the editability of our approach in two aspects. One is that our training uses irregular random masks so as to mimic the casual user brush used in practical editing. We also prove that classifier-free guidance [25] is beneficial to boost both the image quality and the style resemblance to the reference.

To the best of our knowledge, we are the first to address this *semantic image composition* problem where the reference is semantically transformed and harmonized before blending into another image, as shown in Figure 1 and Figure 2. Our method shows a significant quality advantage over prior works in a similar setting. Notably, our editing just involves a single forward of the diffusion model without any image-specific optimization, which is a necessity for many real applications. To summarize, our contributions are as follows:

- We propose a new image editing scenario, which semantically alters the image content based on an exemplar image. This approach offers fine-grained control while being convenient to use.
- We solve the problem with an image-conditioned diffusion model trained in a self-supervised manner. We propose a group of techniques to tackle the degenerate challenge.
- Our approach performs favorably over prior arts for inthe-wild image editing, as measured by both quantitative metrics and subjective evaluation.

2. Related Work

Image composition. Cutting the foreground from one image and pasting it on another image into a realistic composite is a common and widely used operation in photo editing. Many methods [9–11, 27, 44, 48, 60, 63, 64] have been proposed focusing on image harmonization to make the composite look more realistic. Traditional methods [9, 27, 63] tend to extract handcrafted features to match the color distribution. Recent works [7, 21] leverage deep semantic features to improve the robustness. A more recent work DCCF [67] proposes four human comprehensible neural filters in a pyramid manner and achieves a state-of-the-art color harmonization result. However, they all assume that the foreground and the background are semantically harmonious and only adjust the composite in the low-level color





































Figure 2. More visual results. Our approach can handle a wide variety of reference images and source images.

space while keeping the structure unchanged. In this paper, we target at semantic image composition, taking the challenging semantic inharmony into consideration.

Semantic image editing. Semantic image editing, to edit the high-level semantics of an image, is of great interest in the vision and graphics community due to its potential applications. A steadily-developed line of work [2, 5, 49, 56, 58] carefully dissects the GAN's latent space, aiming to find semantic disentangled latent factors. Whereas other research efforts leverage the discriminant model like attribute classifier [15, 26] or face recognition [34, 57] model to help disentangle and manipulate images. Another popular direction of works [5, 18, 36, 65, 73, 75] utilize semantic mask to control the editing. Yet most existing methods are limited to specific image genres, such as face, car, bird, cat *etc.* In this work, we focus on introducing a model that works for general and complex images in a high-precision manner.

Text-driven image editing. Among the various kinds of semantic image editing, text-guided image editing has been attracting increasing attention recently. Early works [1, 4, 14,43,66] leverage pretrained GAN generators [29] and text encoders [45] to progressively optimize the image according to the text prompt. However, these GAN-based manipulation approaches struggle on editing images of complex scenes or various objects due to the limited modeling capability of GANs. The rapid rise and development of diffusion models [46, 47, 55] have shown powerful capability in synthesizing high-quality and diverse images. Many works [3, 22, 30, 31, 38, 40, 53] exploit diffusion models for text-driven image editing. For example, DiffusionCLIP [31], dreambooth [53], and Imagic [30] finetune the diffusion models case-specifically for different text prompts. Blended Diffusion [3] proposes a multi-step blended process to perform local manipulation using a userprovided mask. While these methods achieve remarkably impressive results, we argue that the language guidance still lacks precise control, whereas images can better express one's concrete ideas. As such in this work we are interested in exemplar-based image editing.

3. Method

We target at exemplar-based image editing that automatically merges the reference image (either retrieved from a database or provided by users) into a source image in a way that the merged image looks plausible and photo-realistic. Despite the recent remarkable success of text-based image editing, it is still difficult to use mere verbal descriptions to express complex and multiple ideas. While images, on the other hand, could be a better alternative for conveying people's intentions, as the proverb says: "a picture is worth a thousand words".

Formally, denote the source image as $\mathbf{x}_s \in \mathbb{R}^{H \times W \times 3}$, with H and W being the width and height respectively. The

edit region could be a rectangular or an irregular shape (at least connected) and is represented as a binary mask $\mathbf{m} \in \{0,1\}^{H \times W}$ where value 1 specifies the editable positions in \mathbf{x}_s . Given a reference image $\mathbf{x}_r \in \mathbb{R}^{H' \times W' \times 3}$ containing the desired object, our goal is to synthesize an image \mathbf{y} from $\{\mathbf{x}_s, \mathbf{x}_r, \mathbf{m}\}$, so that the region where $\mathbf{m} = 0$ remains as same as possible to the source image \mathbf{x}_s , while the region where $\mathbf{m} = 1$ depicts the object as similar to the reference image \mathbf{x}_r and fits harmoniously.

This task is very challenging and complex because it implicitly involves several non-trivial procedures. Firstly, the model requires understanding the object in the reference image, capturing both its shape and texture while ignoring the noise from the background. Secondly, it is critical to enable synthesizing a transformed view of the object (different pose, different size, different illumination *etc.*) that fits in the source image nicely. Thirdly, the model needs to inpaint the area around the object to generate a realistic photo, showing a smooth transition across the merging boundary. Last, the resolution of the reference image may be lower than the edit region. The model should involve super-resolution in the process.

3.1. Preliminaries

Self-supervised training. It is impossible to collect and annotate paired data, *i.e.* { $(\mathbf{x}_s, \mathbf{x}_r, \mathbf{m}), \mathbf{y}$ }, for the training of exemplar-based image editing. It may take great expense and huge labor to manually paint reasonable output. Thus, we propose to perform self-supervised training. Specifically, given an image and the bounding box of an object in the image, to simulate the training data, we use the bounding boxes of the object as the binary mask \mathbf{m} . We directly regard the image patch in the bounding box of the source image as the reference image $\mathbf{x}_r = \mathbf{m} \odot \mathbf{x}_s$. Naturally, the image editing result should be the original source image \mathbf{x}_s . As such, our training data is composed of { $(\mathbf{\bar{m}} \odot \mathbf{x}_s, \mathbf{x}_r, \mathbf{m}), \mathbf{x}_s$ }, where $\mathbf{\bar{m}} = 1 - \mathbf{m}$ stands for the complementary of the mask \mathbf{m} , and 1 represents the allones matrix.

A naive solution. Diffusion models have achieved notable progress in synthesizing unprecedented image quality and have been successfully applied to many text-based image editing works [30,31,41,53]. For our exemplar-based image editing task, a naive solution is to directly replace the text condition with the reference image condition.

Specifically, the diffusion model generates image y by gradually reversing a Markov forward process. Starting from $\mathbf{y}_0 = \mathbf{x}_s$, the forward process yields a sequence of increasing noisy images $\{\mathbf{y}_t | t \in [1, T]\}$, where $\mathbf{y}_t = \alpha_t \mathbf{y}_0 + (1 - \alpha_t)\epsilon$, ϵ is the Gaussian noise, and α_t decreases with the timestep t. For the generative process, the diffusion model progressively denoises a noisy image from the last step given the condition c by minimizing the following




Figure 3. Illustration of the copy-and-paste artifacts of the naive solution. The generated image is extremely unnatural.

loss function:

$$\mathcal{L} = \mathbb{E}_{t,\mathbf{y}_{0},\epsilon} \left\| \epsilon_{\theta}(\mathbf{y}_{t}, \bar{\mathbf{m}} \odot \mathbf{x}_{s}, \mathbf{c}, t) - \epsilon \right\|_{2}^{2}.$$
(1)

For text-guided inpainting models, the condition **c** is the given text and is usually processed by a pretrained CLIP [45] text encoder, outputting 77 tokens. Likewise, a naive solution is to directly replace it with CLIP image embeddings. We leverage the pretrained CLIP image encoder outputting 257 tokens, including 1 class tokens and 256 patch tokens, denoted as $\mathbf{c} = \text{CLIP}_{\text{all}}(\mathbf{x}_r)$.

This naive solution converges well on the training set. However, when we apply to test images, we found that the generated result is far from satisfactory. There exist obvious copy-and-paste artifacts in the edit region, making the generated image extremely unnatural, as illustrated in Figure 3. We argue that this is because, under the naive training scheme, the model learns a trivial mapping function: $\mathbf{\bar{m}} \odot \mathbf{x}_s + \mathbf{x}_r = \mathbf{x}_s$. It impedes the network to understand the content in the reference image and the connection to the source image, leading to failure generalization to test scenarios where the reference image is given arbitrarily but not the patch from the original image.

Our motivation. How to prevent the model from learning such a trivial mapping function and facilitate model understanding in a self-supervised training manner is a challenging problem. In this paper, we propose three principles. 1) We introduce the information bottleneck to force the network to understand and regenerate the content of the reference image instead of just copy. 2) We adopt strong augmentation to mitigate the train-test mismatch issue. This helps the network not only learn the transformation from the exemplar object, but also from the background. 3) Another critical feature for exemplar-based image editing is controllability. We enable control over the shape of the edit region and the similarity degree between the edit region and the reference image.

3.2. Model Designs

3.2.1 Information Bottleneck

Compressed representation. We re-analyze the difference between text condition and image condition. For text condition, the model is naturally compelled to learn semantics as text is an intrinsically semantic signal. In regards to image condition, it is very easy to remember instead of un-

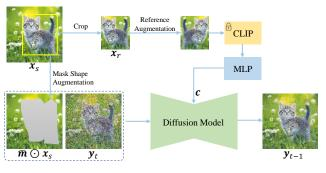


Figure 4. Our training pipeline.

derstanding the context information and copying the content, arriving at the trivial solution. To avoid this, we intend to increase the difficulty of reconstructing the mask region by compressing the information of the reference image. Specifically, we only leverage the class token of a pretrained CLIP image encoder from the exemplar image as condition. It compresses the reference image from spatial size $224 \times 224 \times 3$ to a one-dimensional vector of dimension 1024.

We find that this highly compressed representation tends to ignore the high-frequency details while maintaining the semantic information. It forces the network to understand the reference content and prevents the generator from directly copy-and-paste to reach the optimal results in training. For expressiveness consideration, we add several additional fully-connected (FC) layers to decode the feature and inject it into the diffusion process through cross attention. Image prior. To further avoid the trivial solution of directly remembering the reference image, we leverage a well-trained diffusion model for initialization as a strong image prior. Specifically, we adopt a text-to-image generation model, Stable Diffusion [52], in consideration of two main reasons. First, it has a strong capability to generate high-quality in-the-wild images, thanks to the property that given any vector lying in its latent space will lead to a plausible image. Second, a pretrained CLIP [45] model is utilized to extract the language information, which shares a similar representation to our adopted CLIP image embedding, making it a good initialization.

3.2.2 Strong Augmentation

Another potential issue of self-supervised training is the domain gap between training and testing. This train-test mismatch stems from two aspects.

Reference image augmentation. The first mismatch is that the reference image \mathbf{x}_r is derived from the source image \mathbf{x}_s during training, which is barely the case for the testing scenario. To reduce the gap, we adopt several data augmentation techniques (including flip, rotation, blur and elastic transform) on the reference image to break down the connection with the source image. We denote these data augmentation as A. Formally, the condition fed to the diffusion model is denoted as:

$$\mathbf{c} = \mathrm{MLP}(\mathrm{CLIP}(\mathcal{A}(x_r))). \tag{2}$$

Mask shape augmentation. On the other hand, the mask region m from the bounding box ensures that the reference image contains a whole object. As a result, the generator learns to fill an object as completely as possible. However, this may not hold in practical scenarios. To address this, we generate an arbitrarily shaped mask based on the bounding box and use it in training. Specifically, for each edge of the bounding box, we first construct a Bessel curve to fit it, then we sample 20 points on this curve uniformly, and randomly add 1-5 pixel offsets to their coordinates. Finally, we connect these points with straight lines sequentially to form an arbitrarily shaped mask. The random distortions \mathcal{D} on the mask m break the inductive bias, reducing the gap between training and testing. *i.e.*,

$$\bar{\mathbf{m}} = \mathbb{1} - \mathcal{D}(\mathbf{m}). \tag{3}$$

We find these two augmentations can greatly enhance the robustness when facing different reference guidance.

3.2.3 Control the mask shape

Another benefit of mask shape augmentation is that it increases the control over mask shape in the inference stage. In practical application scenarios, a rectangle mask usually can not represent the mask area precisely. e.g. the sun umbrella in Figure 1. In some cases people would like to edit a specific region while preserving the other area as much as possible, this leads to the demand for handling irregular mask shapes. By involving these irregular masks into training, our model is able to generate photo-realistic results given various shape masks.

3.2.4 Control the similarity degree

To control the similarity degree between the edited area and the reference image, we find that classifier-free sampling strategy [25] is a powerful tool. Previous work [62] found that the classifier-free guidance is actually the combination of both prior and posterior constraints.

$$\log p(\mathbf{y}_t | \mathbf{c}) + (s - 1) \log p(\mathbf{c} | \mathbf{y}_t)$$

$$\propto \log p(\mathbf{y}_t) + s(\log p(\mathbf{y}_t | \mathbf{c}) - \log p(\mathbf{y}_t)),$$
(4)

where s denotes the classifier-free guidance scale. It can also be regarded as the scale to control the similarity of the generated image to the reference image. A larger scale factor s denotes the fusion result relies more on the conditional reference input. In our experiments, we follow the settings in [62] and replace 20% reference conditions with a learnable vector \mathbf{v} during training. This term aims to model $p(\mathbf{y}_t)$ with the help of a fixed condition input $p(\mathbf{y}_t|\mathbf{v})$. In the inference stage, each denoising step uses the modified prediction:

$$\tilde{\epsilon}_{\theta}(\mathbf{y}_t, \mathbf{c}) = \epsilon_{\theta}(\mathbf{y}_t, \mathbf{v}) + s(\epsilon_{\theta}(\mathbf{y}_t, \mathbf{c}) - \epsilon_{\theta}(\mathbf{y}_t, \mathbf{v})).$$
(5)

Without causing confusion, the parameters t and $\bar{\mathbf{m}} \odot \mathbf{x}_s$ are omitted here for brevity. Above all, the overall framework of our method is illustrated in Figure 4.

4. Experiments

4.1. Implementation Details and Evaluation

Implementation details. In order to manipulate the realworld images, first we utilize a powerful text-to-image generation model, Stable Diffusion [52], as initialization to provide a strong image prior. Then we select OpenImages [32] as our training dataset. It contains a total of 16 million bounding boxes for 600 object classes on 1.9 million images. During training, we preprocess the image resolution to 512×512 , and train our model for 40 epochs, which takes about 7 days on 64 NVIDIA V100 GPUs.

Test benchmark. To the best of our knowledge, no previous works target at exemplar-based semantic image editing (or semantic image composition). So we build a test benchmark for qualitative and quantitative analysis. Specifically, we manually select 3, 500 source images (\mathbf{x}_s) from MSCOCO [35] validation set, each image contains only one bounding box (m), and the mask region is no more than half of the whole image. Then we manually retrieve a reference image patch (\mathbf{x}_r) from MSCOCO training set. The reference image usually shares a similar semantic with mask region to ensure the combination is reasonable. We named it as COCO Exemplar-based image Editing benchmark, abbreviated as COCOEE. We will publish this benchmark, hoping to attract more follow-up works in this area.

Evaluation metrics. Our goal is to merge a reference image into a source image, while the editing region should be similar to the reference, and the fusion result should be photorealistic. To measure these two aspects independently, we use the following three metrics to evaluate the generated images. 1) FID [23] score, which is widely used to evaluate generated results. We follow [33] and use CLIP model to extract the feature, calculating the FID score between 3, 500 generated images and all images from COCO testing set. 2) Quality Score(QS) [17], which aims to evaluate the authenticity of each single image. We take average of it to measure the overall quality of generated images. 3) CLIP score [45], evaluating the similarity between the edited region and the reference image. Specifically, we resize these two images to 224×224 , extract the features via CLIP image encoder



Figure 5. Qualitative comparison with other approaches. Our method can generate results that are semantically consistent with the input reference images in high perceptual quality.

and calculate their cosine similarity. Higher CLIP score indicates the edited region is more similar to reference image.

4.2. Comparisons

Considering that no previous works aim at editing images semantically and locally based on an exemplar image, we select four related approaches as baselines to our method: 1) Blended Diffusion [3], it leverages the CLIP model to provide gradients to guide the diffusion sampling process. We use a text prompt "a photo of C" to compute the CLIP loss, where C denotes the object class from exemplar image. 2) We slightly modify the Blended Diffusion by using the reference image to calculate the CLIP loss, denoted as Blended Diffusion (image). 3) Stable Diffusion [52]. We use the text prompt as condition to represent the reference image, and inpaint the mask region. 4) We also choose the state-of-the-art image harmonization method DCCF [67] as baseline. Considering it can only fuse a foreground image to background, we first use an unconditional image inpainting model LAMA [61] to inpaint the whole mask region, then extract the foreground of reference image through an additional semantic mask, and finally harmonize it into the source image.

Qualitative analysis. We provide the qualitative comparison of these methods in Figure 5. Text-guided Blended Diffusion is able to generate objects in the desired area, but they are unrealistic and incompatible with the source image. Another text-based method Stable Diffusion can generate much realistic results, but still fail to retain the characteristics of the reference image due to the limited representation of text information. Meanwhile, the image-guided Blended Diffusion also suffers from not similar to the reference image. We argue it may caused by the gradient guidance strategy that could not preserve enough content information. Finally, the generated result from image harmonization is almost the same as the exemplar image which is very incongruous with the background. The intrinsic reason is that the appearance of exemplar image can not match the source image directly in most cases. The generative model should transform the shape, size or pose automatically to fit the source image. In the last column of Figure 5, our method achieves a photo-realistic result while being similar to the reference.

Quantitative analysis. Table 1 presents the quantitative comparison results. The image-based editing method (including Blended Diffusion (image) and DCCF) reaches a high CLIP score, demonstrating that they are able to preserve the information from condition image, while the resulting image is of poor quality. The generated result from Stable Diffusion is much more plausible according to the FID and QS. However, it can hardly incorporate the conditional information of the image. Our approach achieves the best performance on all of these three metrics, verifying that it can not only generate high-quality images but also maintain the conditional information.

User study. In order to obtain the user's subjective evaluation of the generated image, we conduct a user study on 50 participants. In the study, we use 30 groups of images, each group contains two inputs and five outputs. All these results in each group are presented side-by-side and in a random order to participants. Participants are given unlimited time to rank the score from 1 to 5 (1 is the best, 5 is the worst)




Figure 6. Visual ablation studies of individual components in our approach. We gradually eliminate the boundary artifacts through these techniques and finally achieve plausible generated results.

Table 1. Quantitative comparison of different methods. We evaluate the generated image quality through FID and QS, and the semantic consistency to the reference image through the CLIP score.

Method	$\mathrm{FID}~(\downarrow)$	QS (\uparrow)	CLIP Score (†)
Blended Diffusion-Image [3]	4.60	67.14	80.65
Blended Diffusion-Text [3]	7.52	55.89	72.62
DCCF [67]	3.78	71.49	82.18
Stable Diffusion [52]	3.66	73.20	75.33
Ours	3.18	77.80	84.97



Figure 7. Effect of classifier-free guidance scale λ . A larger λ makes the generated region more similar to the reference.

on two perspectives independently: the image quality and the similarity to the reference image. We report the average ranking score in Table 2. Overall, the image harmonization method DCCF is most similar to reference image since it's directly copied from it. Nonetheless, users prefer our results more than others given the realistic quality of ours.

4.3. Ablation Study

In order to achieve high-quality exemplar-based image editing, we introduce four key techniques, namely leveraging image prior, strong augmentation, information bottleneck and the classifier-free guidance. In this section, we perform five gradually changed setting to validate them: 1) We denote the naive solution in Section 3.1 as baseline. It's directly modified from text-guided inpainting models by reTable 2. Average ranking score of image quality and semantic consistency. 1 is the best, 5 is the worst. Users rated ours as the best quality, and semantic consistency is second only to the image harmonization method which copies from the exemplar image.

Method	Quality (\downarrow)	Consistency (\downarrow)
Blended Diffusion-Image [3]	3.83	3.84
Blended Diffusion-Text [3]	3.93	3.95
DCCF [67]	3.09	1.66
Stable Diffusion [52]	2.36	3.48
Ours	1.79	2.07

Table 3. Quantitative comparison of different variants of our method. We achieve the best performance by leveraging all these techniques.

Method	FID (↓)	QS (†)	CLIP Score ([†])
Baseline	3.61	76.71	85.90
+ Prior	3.40	77.63	88.79
+ Augmentation	3.44	76.86	81.68
+ Bottleneck	3.26	76.62	81.41
+ Classfier-Free	3.18	77.80	84.97

placing the text to image as conditional signal. 2) We leverage the pretrained text-to-image generation model for initialization as an image prior. 3) To reduce the training-test gap, we adopt the strong augmentation on the reference image. 4) To further avoid falling into the trivial solution, we highly compress the image information to increase the difficulty of reconstructing the input image during training, we denote it as the information bottleneck. 5) At last, we use classifier-free guidance to further improve the performance.

We show the results in Table 3 and Figure 6. The baseline solution contains obvious boundary artifacts, and makes the generated image extremely unnatural. By leveraging the image prior, the image quality improved according to the lower FID score. However, it still suffers from the copy-and-paste issue. Adding augmentations can partially alleviate it.



Figure 8. Comparison between progressively precise textual description and image as guidance. Using image as condition can maintain more fine-grained details.




Figure 9. In-the-wild exemplar-based image editing results.

When we further leverage the information bottleneck technique to compress the information, these boundary artifacts could be completely eliminated. Meanwhile, as the mask region should be generated instead of directly copied, the quality of this region will decrease because the difficulty of the generator increased significantly. Finally, we add the classifier-free guidance to make the generated region more similar to the reference, it greatly boosts the overall image quality and achieves the best performance.

Meanwhile, we also investigate how the classifier-free scale affects our result. As shown in Figure 7, as the scale λ grows, the generated region is more and more like the reference input. In our experiment, we set $\lambda = 5$ by default.

4.4. From Language to Image Condition

In Figure 8, we provide a comparison of the controllability between language and image. From left to right, we try to inpaint the mask region with gradually detailed language description. As the language becomes more precise, the generated results indeed become more and more sim-



Figure 10. Our framework can synthesize realistic and diverse results from the same source image and exemplar image.

ilar to the reference image. But it still exists a large gap with the image-guided result. Ours could maintain the fur, expression, and even the collar on the neck.

4.5. In-the-wild Image Editing

Benefiting from the stochasticity in the diffusion process, our method can generate multiple outputs from the same input. We show the diverse generated results in Figure 10. Although the synthesized images vary, all of them keep the key identity of the reference image. *e.g.*, all the dogs have yellow fur, white chests and drooping ears. More selected exemplar-based image editing results are shown in Figure 9 and appendix.

5. Conclusion

In this paper, we introduce a novel image editing scenario: exemplar-based image editing, which aims to semantically alter the image content based on an exemplar image. We achieve this goal by leveraging self-supervised training based on the diffusion model. The naive approach causes the boundary artifacts issue, we carefully analyze it and solve it by proposing a group of techniques. Our algorithm enables the user to precisely control the editing, and achieves an impressive performance on in-the-wild images. We hope this work will serve as a solid baseline and help support future research in exemplar-based image editing area.

References

- Rameen Abdal, Peihao Zhu, John Femiani, Niloy Mitra, and Peter Wonka. Clip2stylegan: Unsupervised extraction of stylegan edit directions. In ACM SIGGRAPH 2022 Conference Proceedings, pages 1–9, 2022. 4
- [2] Yuval Alaluf, Omer Tov, Ron Mokady, Rinon Gal, and Amit Bermano. Hyperstyle: Stylegan inversion with hypernetworks for real image editing. In *Proceedings of the IEEE/CVF Conference on Computer Vision and Pattern Recognition*, pages 18511–18521, 2022. 2, 4
- [3] Omri Avrahami, Dani Lischinski, and Ohad Fried. Blended diffusion for text-driven editing of natural images. In Proceedings of the IEEE/CVF Conference on Computer Vision and Pattern Recognition, pages 18208–18218, 2022. 2, 4, 7, 8
- [4] David Bau, Alex Andonian, Audrey Cui, YeonHwan Park, Ali Jahanian, Aude Oliva, and Antonio Torralba. Paint by word. arXiv preprint arXiv:2103.10951, 2021. 4
- [5] David Bau, Hendrik Strobelt, William Peebles, Jonas Wulff, Bolei Zhou, Jun-Yan Zhu, and Antonio Torralba. Semantic photo manipulation with a generative image prior. arXiv preprint arXiv:2005.07727, 2020. 2, 4
- [6] Alexander Buslaev, Vladimir I. Iglovikov, Eugene Khvedchenya, Alex Parinov, Mikhail Druzhinin, and Alexandr A. Kalinin. Albumentations: Fast and flexible image augmentations. *Information*, 11(2), 2020. 13
- [7] Bor-Chun Chen and Andrew Kae. Toward realistic image compositing with adversarial learning. In *Proceedings of* the IEEE/CVF Conference on Computer Vision and Pattern Recognition, pages 8415–8424, 2019. 2
- [8] Yu-Sheng Chen, Yu-Ching Wang, Man-Hsin Kao, and Yung-Yu Chuang. Deep photo enhancer: Unpaired learning for image enhancement from photographs with gans. In *Proceedings of the IEEE Conference on Computer Vision and Pattern Recognition*, pages 6306–6314, 2018. 1
- [9] Daniel Cohen-Or, Olga Sorkine, Ran Gal, Tommer Leyvand, and Ying-Qing Xu. Color harmonization. In ACM SIG-GRAPH 2006 Papers, pages 624–630. 2006. 2
- [10] Wenyan Cong, Jianfu Zhang, Li Niu, Liu Liu, Zhixin Ling, Weiyuan Li, and Liqing Zhang. Dovenet: Deep image harmonization via domain verification. In Proceedings of the IEEE/CVF Conference on Computer Vision and Pattern Recognition, pages 8394–8403, 2020. 2
- [11] Xiaodong Cun and Chi-Man Pun. Improving the harmony of the composite image by spatial-separated attention module. *IEEE Transactions on Image Processing*, 29:4759– 4771, 2020. 2
- [12] Yubin Deng, Chen Change Loy, and Xiaoou Tang. Aestheticdriven image enhancement by adversarial learning. In *Proceedings of the 26th ACM international conference on Multimedia*, pages 870–878, 2018. 1
- [13] Oran Gafni, Adam Polyak, Oron Ashual, Shelly Sheynin, Devi Parikh, and Yaniv Taigman. Make-a-scene: Scenebased text-to-image generation with human priors. arXiv preprint arXiv:2203.13131, 2022. 2
- [14] Rinon Gal, Or Patashnik, Haggai Maron, Amit H Bermano, Gal Chechik, and Daniel Cohen-Or. Stylegan-nada: Clip-

guided domain adaptation of image generators. ACM Transactions on Graphics (TOG), 41(4):1–13, 2022. 4

- [15] Yue Gao, Fangyun Wei, Jianmin Bao, Shuyang Gu, Dong Chen, Fang Wen, and Zhouhui Lian. High-fidelity and arbitrary face editing. In *Proceedings of the IEEE/CVF conference on computer vision and pattern recognition*, pages 16115–16124, 2021. 4
- [16] Ian Goodfellow, Jean Pouget-Abadie, Mehdi Mirza, Bing Xu, David Warde-Farley, Sherjil Ozair, Aaron Courville, and Yoshua Bengio. Generative adversarial networks. *Communications of the ACM*, 63(11):139–144, 2020. 2
- [17] Shuyang Gu, Jianmin Bao, Dong Chen, and Fang Wen. Giqa: Generated image quality assessment. In *European confer*ence on computer vision, pages 369–385. Springer, 2020. 6
- [18] Shuyang Gu, Jianmin Bao, Hao Yang, Dong Chen, Fang Wen, and Lu Yuan. Mask-guided portrait editing with conditional gans. In *Proceedings of the IEEE/CVF conference on computer vision and pattern recognition*, pages 3436–3445, 2019. 4
- [19] Shuyang Gu, Dong Chen, Jianmin Bao, Fang Wen, Bo Zhang, Dongdong Chen, Lu Yuan, and Baining Guo. Vector quantized diffusion model for text-to-image synthesis. In Proceedings of the IEEE/CVF Conference on Computer Vision and Pattern Recognition, pages 10696–10706, 2022. 2
- [20] Zonghui Guo, Dongsheng Guo, Haiyong Zheng, Zhaorui Gu, Bing Zheng, and Junyu Dong. Image harmonization with transformer. In *Proceedings of the IEEE/CVF International Conference on Computer Vision*, pages 14870–14879, 2021. 2
- [21] Zonghui Guo, Haiyong Zheng, Yufeng Jiang, Zhaorui Gu, and Bing Zheng. Intrinsic image harmonization. In Proceedings of the IEEE/CVF Conference on Computer Vision and Pattern Recognition, pages 16367–16376, 2021. 2
- [22] Amir Hertz, Ron Mokady, Jay Tenenbaum, Kfir Aberman, Yael Pritch, and Daniel Cohen-Or. Prompt-to-prompt image editing with cross attention control. arXiv preprint arXiv:2208.01626, 2022. 2, 4
- [23] Martin Heusel, Hubert Ramsauer, Thomas Unterthiner, Bernhard Nessler, and Sepp Hochreiter. Gans trained by a two time-scale update rule converge to a local nash equilibrium. Advances in neural information processing systems, 30, 2017. 6
- [24] Jonathan Ho, Ajay Jain, and Pieter Abbeel. Denoising diffusion probabilistic models. *Advances in Neural Information Processing Systems*, 33:6840–6851, 2020. 2
- [25] Jonathan Ho and Tim Salimans. Classifier-free diffusion guidance. arXiv preprint arXiv:2207.12598, 2022. 2, 6
- [26] Xianxu Hou, Xiaokang Zhang, Hanbang Liang, Linlin Shen, Zhihui Lai, and Jun Wan. Guidedstyle: Attribute knowledge guided style manipulation for semantic face editing. *Neural Networks*, 145:209–220, 2022. 4
- [27] Jiaya Jia, Jian Sun, Chi-Keung Tang, and Heung-Yeung Shum. Drag-and-drop pasting. ACM Transactions on graphics (TOG), 25(3):631–637, 2006. 2
- [28] Tero Karras, Samuli Laine, and Timo Aila. A style-based generator architecture for generative adversarial networks. In Proceedings of the IEEE/CVF conference on computer vision and pattern recognition, pages 4401–4410, 2019. 2

- [29] Tero Karras, Samuli Laine, Miika Aittala, Janne Hellsten, Jaakko Lehtinen, and Timo Aila. Analyzing and improving the image quality of stylegan. In Proceedings of the IEEE/CVF conference on computer vision and pattern recognition, pages 8110–8119, 2020. 4
- [30] Bahjat Kawar, Shiran Zada, Oran Lang, Omer Tov, Huiwen Chang, Tali Dekel, Inbar Mosseri, and Michal Irani. Imagic: Text-based real image editing with diffusion models. *arXiv* preprint arXiv:2210.09276, 2022. 2, 4
- [31] Gwanghyun Kim, Taesung Kwon, and Jong Chul Ye. Diffusionclip: Text-guided diffusion models for robust image manipulation. In *Proceedings of the IEEE/CVF Conference* on Computer Vision and Pattern Recognition, pages 2426– 2435, 2022. 4
- [32] Alina Kuznetsova, Hassan Rom, Neil Alldrin, Jasper Uijlings, Ivan Krasin, Jordi Pont-Tuset, Shahab Kamali, Stefan Popov, Matteo Malloci, Alexander Kolesnikov, et al. The open images dataset v4. *International Journal of Computer Vision*, 128(7):1956–1981, 2020. 6
- [33] Tuomas Kynkäänniemi, Tero Karras, Miika Aittala, Timo Aila, and Jaakko Lehtinen. The role of imagenet classes in fr\'echet inception distance. arXiv preprint arXiv:2203.06026, 2022. 6
- [34] Lingzhi Li, Jianmin Bao, Hao Yang, Dong Chen, and Fang Wen. Faceshifter: Towards high fidelity and occlusion aware face swapping. *arXiv preprint arXiv:1912.13457*, 2019. 4
- [35] Tsung-Yi Lin, Michael Maire, Serge Belongie, James Hays, Pietro Perona, Deva Ramanan, Piotr Dollár, and C Lawrence Zitnick. Microsoft coco: Common objects in context. In *European conference on computer vision*, pages 740–755. Springer, 2014. 6
- [36] Huan Ling, Karsten Kreis, Daiqing Li, Seung Wook Kim, Antonio Torralba, and Sanja Fidler. Editgan: High-precision semantic image editing. Advances in Neural Information Processing Systems, 34:16331–16345, 2021. 2, 4
- [37] Ming-Yu Liu, Xun Huang, Jiahui Yu, Ting-Chun Wang, and Arun Mallya. Generative adversarial networks for image and video synthesis: Algorithms and applications. *Proceedings* of the IEEE, 109(5):839–862, 2021. 1
- [38] Xihui Liu, Dong Huk Park, Samaneh Azadi, Gong Zhang, Arman Chopikyan, Yuxiao Hu, Humphrey Shi, Anna Rohrbach, and Trevor Darrell. More control for free! image synthesis with semantic diffusion guidance. arXiv preprint arXiv:2112.05744, 2021. 4
- [39] Ilya Loshchilov and Frank Hutter. Decoupled weight decay regularization. arXiv preprint arXiv:1711.05101, 2017. 13
- [40] Alex Nichol, Prafulla Dhariwal, Aditya Ramesh, Pranav Shyam, Pamela Mishkin, Bob McGrew, Ilya Sutskever, and Mark Chen. Glide: Towards photorealistic image generation and editing with text-guided diffusion models. arXiv preprint arXiv:2112.10741, 2021. 4
- [41] Alex Nichol, Prafulla Dhariwal, Aditya Ramesh, Pranav Shyam, Pamela Mishkin, Bob McGrew, Ilya Sutskever, and Mark Chen. Glide: Towards photorealistic image generation and editing with text-guided diffusion models. *arXiv preprint arXiv:2112.10741*, 2021. 4
- [42] Li Niu, Wenyan Cong, Liu Liu, Yan Hong, Bo Zhang, Jing Liang, and Liqing Zhang. Making images real again: A

comprehensive survey on deep image composition. *arXiv* preprint arXiv:2106.14490, 2021. 1

- [43] Or Patashnik, Zongze Wu, Eli Shechtman, Daniel Cohen-Or, and Dani Lischinski. Styleclip: Text-driven manipulation of stylegan imagery. In *Proceedings of the IEEE/CVF International Conference on Computer Vision*, pages 2085–2094, 2021. 4
- [44] Patrick Pérez, Michel Gangnet, and Andrew Blake. Poisson image editing. In ACM SIGGRAPH 2003 Papers, pages 313– 318. 2003. 2
- [45] Alec Radford, Jong Wook Kim, Chris Hallacy, Aditya Ramesh, Gabriel Goh, Sandhini Agarwal, Girish Sastry, Amanda Askell, Pamela Mishkin, Jack Clark, et al. Learning transferable visual models from natural language supervision. In *International Conference on Machine Learning*, pages 8748–8763. PMLR, 2021. 4, 5, 6, 13
- [46] Aditya Ramesh, Prafulla Dhariwal, Alex Nichol, Casey Chu, and Mark Chen. Hierarchical text-conditional image generation with clip latents. arXiv preprint arXiv:2204.06125, 2022. 2, 4
- [47] Aditya Ramesh, Mikhail Pavlov, Gabriel Goh, Scott Gray, Chelsea Voss, Alec Radford, Mark Chen, and Ilya Sutskever. Zero-shot text-to-image generation. In *International Conference on Machine Learning*, pages 8821–8831. PMLR, 2021.
 4
- [48] Erik Reinhard, Michael Adhikhmin, Bruce Gooch, and Peter Shirley. Color transfer between images. *IEEE Computer* graphics and applications, 21(5):34–41, 2001. 2
- [49] Elad Richardson, Yuval Alaluf, Or Patashnik, Yotam Nitzan, Yaniv Azar, Stav Shapiro, and Daniel Cohen-Or. Encoding in style: a stylegan encoder for image-to-image translation. In Proceedings of the IEEE/CVF conference on computer vision and pattern recognition, pages 2287–2296, 2021. 4
- [50] Daniel Roich, Ron Mokady, Amit H Bermano, and Daniel Cohen-Or. Pivotal tuning for latent-based editing of real images. ACM Transactions on Graphics (TOG), 42(1):1–13, 2022. 2
- [51] Robin Rombach, Andreas Blattmann, Dominik Lorenz, Patrick Esser, and Björn Ommer. High-resolution image synthesis with latent diffusion models, 2021. 2
- [52] Robin Rombach, Andreas Blattmann, Dominik Lorenz, Patrick Esser, and Björn Ommer. High-resolution image synthesis with latent diffusion models. In Proceedings of the IEEE/CVF Conference on Computer Vision and Pattern Recognition, pages 10684–10695, 2022. 5, 6, 7, 8, 13
- [53] Nataniel Ruiz, Yuanzhen Li, Varun Jampani, Yael Pritch, Michael Rubinstein, and Kfir Aberman. Dreambooth: Fine tuning text-to-image diffusion models for subject-driven generation. arXiv preprint arXiv:2208.12242, 2022. 2, 4
- [54] Chitwan Saharia, William Chan, Huiwen Chang, Chris Lee, Jonathan Ho, Tim Salimans, David Fleet, and Mohammad Norouzi. Palette: Image-to-image diffusion models. In ACM SIGGRAPH 2022 Conference Proceedings, pages 1– 10, 2022. 1
- [55] Chitwan Saharia, William Chan, Saurabh Saxena, Lala Li, Jay Whang, Emily Denton, Seyed Kamyar Seyed Ghasemipour, Burcu Karagol Ayan, S Sara Mahdavi,

Rapha Gontijo Lopes, et al. Photorealistic text-to-image diffusion models with deep language understanding. *arXiv* preprint arXiv:2205.11487, 2022. 2, 4

- [56] Yujun Shen, Jinjin Gu, Xiaoou Tang, and Bolei Zhou. Interpreting the latent space of gans for semantic face editing. In *Proceedings of the IEEE/CVF conference on computer vision and pattern recognition*, pages 9243–9252, 2020. 2, 4
- [57] Yujun Shen, Ping Luo, Junjie Yan, Xiaogang Wang, and Xiaoou Tang. Faceid-gan: Learning a symmetry three-player gan for identity-preserving face synthesis. In *Proceedings of the IEEE conference on computer vision and pattern recognition*, pages 821–830, 2018. 4
- [58] Yujun Shen and Bolei Zhou. Closed-form factorization of latent semantics in gans. In *Proceedings of the IEEE/CVF Conference on Computer Vision and Pattern Recognition*, pages 1532–1540, 2021. 2, 4
- [59] Yang Song, Jascha Sohl-Dickstein, Diederik P Kingma, Abhishek Kumar, Stefano Ermon, and Ben Poole. Score-based generative modeling through stochastic differential equations. arXiv preprint arXiv:2011.13456, 2020. 2
- [60] Kalyan Sunkavalli, Micah K Johnson, Wojciech Matusik, and Hanspeter Pfister. Multi-scale image harmonization. ACM Transactions on Graphics (TOG), 29(4):1–10, 2010.
- [61] Roman Suvorov, Elizaveta Logacheva, Anton Mashikhin, Anastasia Remizova, Arsenii Ashukha, Aleksei Silvestrov, Naejin Kong, Harshith Goka, Kiwoong Park, and Victor Lempitsky. Resolution-robust large mask inpainting with fourier convolutions. In *Proceedings of the IEEE/CVF Winter Conference on Applications of Computer Vision*, pages 2149–2159, 2022. 1, 7
- [62] Zhicong Tang, Shuyang Gu, Jianmin Bao, Dong Chen, and Fang Wen. Improved vector quantized diffusion models. arXiv preprint arXiv:2205.16007, 2022. 6
- [63] Michael W Tao, Micah K Johnson, and Sylvain Paris. Errortolerant image compositing. In *European Conference on Computer Vision*, pages 31–44. Springer, 2010. 2
- [64] Yi-Hsuan Tsai, Xiaohui Shen, Zhe Lin, Kalyan Sunkavalli, Xin Lu, and Ming-Hsuan Yang. Deep image harmonization. In Proceedings of the IEEE Conference on Computer Vision and Pattern Recognition, pages 3789–3797, 2017. 2
- [65] Tengfei Wang, Ting Zhang, Bo Zhang, Hao Ouyang, Dong Chen, Qifeng Chen, and Fang Wen. Pretraining is all you need for image-to-image translation. arXiv preprint arXiv:2205.12952, 2022. 4
- [66] Weihao Xia, Yujiu Yang, Jing-Hao Xue, and Baoyuan Wu. Tedigan: Text-guided diverse face image generation and manipulation. In *Proceedings of the IEEE/CVF conference on computer vision and pattern recognition*, pages 2256–2265, 2021. 4
- [67] Ben Xue, Shenghui Ran, Quan Chen, Rongfei Jia, Binqiang Zhao, and Xing Tang. Dccf: Deep comprehensible color filter learning framework for high-resolution image harmonization. arXiv preprint arXiv:2207.04788, 2022. 1, 2, 7, 8
- [68] Jiahui Yu, Zhe Lin, Jimei Yang, Xiaohui Shen, Xin Lu, and Thomas S Huang. Generative image inpainting with contextual attention. In *Proceedings of the IEEE conference on*

computer vision and pattern recognition, pages 5505–5514, 2018. 1

- [69] Jiahui Yu, Yuanzhong Xu, Jing Yu Koh, Thang Luong, Gunjan Baid, Zirui Wang, Vijay Vasudevan, Alexander Ku, Yinfei Yang, Burcu Karagol Ayan, et al. Scaling autoregressive models for content-rich text-to-image generation. arXiv preprint arXiv:2206.10789, 2022. 2
- [70] Bowen Zhang, Shuyang Gu, Bo Zhang, Jianmin Bao, Dong Chen, Fang Wen, Yong Wang, and Baining Guo. Styleswin: Transformer-based gan for high-resolution image generation. In Proceedings of the IEEE/CVF Conference on Computer Vision and Pattern Recognition, pages 11304–11314, 2022. 2
- [71] Bo Zhang, Mingming He, Jing Liao, Pedro V Sander, Lu Yuan, Amine Bermak, and Dong Chen. Deep exemplarbased video colorization. In *Proceedings of the IEEE/CVF Conference on Computer Vision and Pattern Recognition*, pages 8052–8061, 2019. 1
- [72] He Zhang, Jianming Zhang, Federico Perazzi, Zhe Lin, and Vishal M Patel. Deep image compositing. In *Proceedings of* the IEEE/CVF Winter Conference on Applications of Computer Vision, pages 365–374, 2021. 1
- [73] Pan Zhang, Bo Zhang, Dong Chen, Lu Yuan, and Fang Wen. Cross-domain correspondence learning for exemplar-based image translation. In *Proceedings of the IEEE/CVF Conference on Computer Vision and Pattern Recognition*, pages 5143–5153, 2020. 4
- [74] Richard Zhang, Phillip Isola, and Alexei A Efros. Colorful image colorization. In *European conference on computer* vision, pages 649–666. Springer, 2016. 1
- [75] Xingran Zhou, Bo Zhang, Ting Zhang, Pan Zhang, Jianmin Bao, Dong Chen, Zhongfei Zhang, and Fang Wen. Cocosnet v2: Full-resolution correspondence learning for image translation. In *Proceedings of the IEEE/CVF Conference on Computer Vision and Pattern Recognition*, pages 11465–11475, 2021. 4

Appendix A. Additional results

In this section, we provide additional results of our method in different application scenarios. Fig. 11 demonstrates the ability of our method in editing any region of real images. Our method is able to understand the objects in the reference images and generate corresponding objects in the edited region. The generated objects are highly in harmony with the source images. In Fig. 12, we show results of the same object with different source images, which demonstrates the robustness of our method.



Figure 11. Our method enables the user to edit different regions in the same source images.

Appendix B. Implementation details

We adopt the Stable Diffusion [52] as our baseline model and choose their publicly released v1-4 model for text-driven image generation as initialization. First, We modify it to a text-driven image inpainting model by expanding 5 additional channels of the first convolution layer in the U-net (4 represents the encoded masked-image and 1 for the mask region). The new added weights are zero-initialized. We choose CLIP [45] pretrained model (ViT-L) as our image encoder and choose its feature from the last hidden state as condition. We utilize 15 fully-connected (FC) layers to decode the feature from pretrained encoder and inject it into the diffusion process through cross attention. We train the model using exponential moving average of weights and AdamW [39] optimizer with a constant learning rate of 1e - 5. We use the HorizontalFlip (p = 0.5), Rotate (*limit* = 20), Blur (p = 0.3) and ElasticTransform (p = 0.3) from Albumentations [6] for image augmentation. To quantitatively compare different settings, we adopt the CLIP image encoder (ViT-B) as feature extractor for FID, QS and CLIP Score. For the comparison with Stable Diffusion [52], we utilize their officially released code and pretrained text-driven inpainting model for testing (v1-5-inpainting). For Blended Diffusion (image), we utilize CLIP (ViT-B) image encoder for encoding the reference images, which corresponds to its text encoder.



Figure 12. Results of the same object with different source images. Our method is robust for different objects or different source images, even for some complicated objects, like 'Big Ben'.

Appendix C. Limitation

Because the majority of the training data is natural photos, our method does not perform well with some artificial images, such as oil paintings. Furthermore, for some rarer objects like dinosaur, our method can hardly understand them well. We present some failure cases in Fig. 13.



Source image

Source background

Reference image

Generated image

Figure 13. Some failure cases.