Conv2Former: A Simple Transformer-Style ConvNet for Visual Recognition

Qibin Hou¹ Cheng-Ze Lu^{1,2*} Ming-Ming Cheng^{1†} Jiashi Feng² ¹TMCC, School of Computer Science, Nankai University ²ByteDance, Singapore

https://github.com/HVision-NKU/Conv2Former

Abstract

This paper does not attempt to design a state-of-theart method for visual recognition but investigates a more efficient way to make use of convolutions to encode spatial features. By comparing the design principles of the recent convolutional neural networks (ConvNets) and Vision Transformers, we propose to simplify the self-attention by leveraging a convolutional modulation operation. We show that such a simple approach can better take advantage of the large kernels ($\geq 7 \times 7$) nested in convolutional layers. We build a family of hierarchical ConvNets using the proposed convolutional modulation, termed Conv2Former. Our network is simple and easy to follow. Experiments show that our Conv2Former outperforms existent popular ConvNets and vision Transformers. like Swin Transformer and ConvNeXt in all ImageNet classification, COCO object detection and ADE20k semantic segmentation.

1. Introduction

The prodigious progress in visual recognition in the 2010s was mostly dedicated to convolutional neural networks (ConvNets), typified by VGGNet [63], Inception series [65–67], and ResNet series [21, 30, 85, 98], etc. These recognition models mostly aggregate responses with large receptive fields by stacking multiple building blocks and adopting the pyramid network architecture but neglect the importance of explicitly modeling the global contextual information. SENet series [3, 35, 39, 80] break through the traditional design of CNNs and introduce attention-based mechanisms into CNNs to capture long-range dependencies, attaining surprisingly good performance.

Since 2020, Vision Transformers (ViTs) [20, 51, 73, 78, 92] further promoted the development of visual recognition models and show better results on the ImageNet classification and downstream tasks than the state-of-the-art ConvNets [68, 69]. This is because compared to convolutions

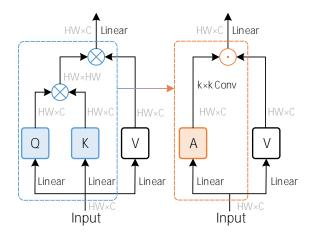


Figure 1. Comparison between the self-attention mechanism and the proposed convolutional modulation operation. Instead of generating attention matrices via a matrix multiplication between the query and key, we directly produce weights using a $k \times k$ depthwise convolution to reweigh the value via the Hadamard product (\odot : Hadamard product; \otimes : matrix multiplication).

that provide local connectivity, the self-attention mechanism in Transformers is able to model global pairwise dependencies, providing a more efficient way to encode spatial information as demonstrated in [64]. Nevertheless, the computational cost caused by the self-attention when processing high-resolution images is considerable.

Recently, an interesting work, named ConvNeXt [52], reveals that by simply modernizing the standard ResNet and using the similar design and training recipe as Transformers, ConvNets can behave even better than some popular ViTs [51,78]. RepLKNet [17] also shows the potential of leveraging large-kernel convolutions for visual recognition. These explorations encourage many researchers to rethink the design of ConvNets by leveraging either large-kernel convolutions [23,24], or high-order spatial interactions [59], or sparse convolutional kernels [49], etc. Till now, how to more efficiently take advantage of convolutions to construct powerful ConvNet architectures is still a hot research topic.

^{*}Work done as an intern at ByteDance.

[†]Corresponding author.

In this paper, we are also interested in investigating new ways to more efficiently make use of spatial convolutions. Different from the ConvNeXt work [52] that aims to adjust the training recipe or the position of spatial convolutions in building blocks, we compare the different ways ViTs and ConvNets use to encode spatial information. As shown in the left part of Fig. 1, self-attention computes the output of each pixel by a weighted summation of all other positions. This process can also be mimicked by computing the Hadamard product between the output of a large-kernel convolution and the value representations, which we call convolutional modulation as depicted in the right part of Fig. 1. The difference is that the convolutional kernels are static while the attention matrix generated by self-attention can adapt to the input. Experiments show that using convolutions to generate weight matrix yields great results as well.

Simply replacing the self-attention in ViTs with the proposed convolutional modulation operation yields the proposed network, termed Conv2Former. The meaning behind it is that we aim to use convolutions to construct a Transformer-style ConvNet, in which the convolutional features are used as weights to modulate the value representations. In contrast to the classic ViTs with self-attention, our method, like many classic ConvNets, is fully convolutional and hence its computations increase linearly rather than quadratically as in Transformers with the image resolution being higher. This makes our method more friendly to downstream tasks, like object detection and high resolution semantic segmentation. More interestingly, our Conv2Former can benefit more from convolutions with larger kernels, like 11×11 and 21×21 . This is different from the conclusions made in previous ConvNets [52, 70], which demonstrate using standard depthwise convolutions with kernel sizes larger than 9×9 brings nearly no performance gain but computational burden. We also show that our method performs better than the recent works using super large kernel convolutions [17, 49].

We evaluate Conv2Former on popular vision tasks, including ImageNet classification [15], COCO object detection/instance segmentation [48], and ADE20k semantic segmentation [97]. To validate the capability of Conv2Former on larger datasets, we also pretrain our model on the ImageNet-22k dataset and evaluate the performance on downstream tasks. Experiments show that Conv2Former performs better than popular ConvNets, like ConvNeXt [52] and EfficientNetV2 [69]. We hope our work could provide informative design choices for future visual recognition models.

2. Related Work

From ConvNets to the popular Vision Transformers, the architectures have always been keeping renovating [25,44]. In this section, we briefly describe some representative vi-

sual recognition models.

2.1. Convolutional Neural Networks

The success of early visual recognition models is mostly dedicated to the development of ConvNets, typified by AlexNet [45], VGGNet [63], and GoogLeNet [66]. These models, suffering from the gradient vanishing problem, mostly contain less than 20-layer convolutions. Later, the emerging of ResNets [30] advances the conventional ConvNets by introducing shortcut connections, which make training very deep models possible. Inceptions [65, 67] and ResNeXt [85] further enrich the design principles of ConvNets and propose to use building blocks with multiple parallel paths of specialized-filter convolutions. Instead of tuning network architectures, SENet [39] and its follow-ups [35, 80] aim to improve ConvNets with lightweight attention modules that can explicitly model the inter-dependencies among channels. EfficientNets [68, 69] and MobileNetV3 [36] take advantage of neural architecture search [100] to search for efficient network architectures. RegNet [57] presents a new network design paradigm for ConvNets by exploring network design spaces.

Very recently, some works aim to show the advantages of introducing large-kernel convolutions [17, 24, 49, 52, 59]. A typical example should be VAN [24] that utilizes a depthwise convolution and a dilated one to decompose largekernel convolutions. Our Conv2Former is different from VAN in that we do not aim to decompose large-kernel convolutions but show self-attention can be reduced to the convolutional modulation operation, which yields good recognition performance as well. There are also some works leveraging different training or optimization methods or finetuning techniques [4,41,75,83] to advance EfficientNet.

2.2. Vision Transformers

Transformers, originally designed for natural language processing tasks [16, 77], have been widely used in visual recognition. The most typical work should be Vision Transformer (ViT) [20] which shows the great potential of Transformers for processing large-scale data in image classification. DeiT [73] improves the original ViT by using strong data augmentation methods and knowledge distillation and gets rid of the dependence of ViTs on large-scale data. Motivated by the success of pyramid architecture in ConvNets, some works [19, 33, 46, 51, 78, 89] design pyramid structures using Transformers to take advantage of multi-scale features. Some works [8, 14, 22, 26–28, 76, 81, 91] propose to introduce local dependencies into ViTs, showing great performance in visual recognition. Besides, there are also some works [43, 50, 74, 92, 94, 99] exploring the scaling capability of ViTs in visual recognition. Specially, Yuan et al. [92] show that a two-stage ViT outperforms the state-ofthe-art CNNs on ImageNet for the first time.

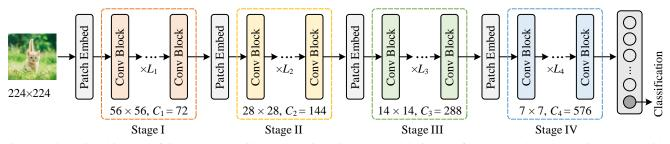


Figure 2. Overall architecture of Conv2Former. Like most previous ConvNets and Swin Transformer, we adopt a pyramid structure with four stages. In each stage, different numbers of convolutional blocks are used. This figure shows the setting of the proposed Conv2Former-T, where $\{L_1, L_2, L_3, L_4\} = \{3, 3, 12, 3\}$.

Model	$\{C_1, C_2, C_3, C_4\}$	$\{L_1, L_2, L_3, L_4\}$
★ Conv2Former-N	$\{64, 128, 256, 512\}$	$\{2, 2, 8, 2\}$
★ Conv2Former-T	$\{72, 144, 288, 576\}$	$\{3, 3, 12, 3\}$
★ Conv2Former-S	$\{72, 144, 288, 576\}$	$\{4, 4, 32, 4\}$
★ Conv2Former-B	$\{96, 192, 384, 768\}$	$\{4, 4, 34, 4\}$
★ Conv2Former-L	$\{128, 256, 512, 1024\}$	$\{4, 4, 48, 4\}$

Table 1. Brief configurations of the proposed Conv2Former. We implement 5 variants with numbers of parameters 15M, 27M, 50M, 90M, and 199M, respectively.

Model	Params.	FLOPs	Stage Conf.	Top-1 Acc.
ResNet-50 [30]	26M	4.0G	3-4-6-3	78.5%
Swin-T [51]	28M	4.5G	2-2-6-2	81.5%
ConvNeXt-T [52]	29M	4.5G	3-3-9-3	82.1%
★ Conv2Former-N	15M	2.2G	2-2-8-2	81.5%
★ Conv2Former-T	27M	4.4G	3-3-12-3	83.2%

Table 2. Stage comparison with three popular models. Slightly adjusting the number of convolutional blocks as shown in the last row improves the performance.

2.3. Other Models

Some recent works show that mixing both Transformers and convolutions [14, 64, 86] is a promising way to develop stronger visual recognition models especially for those aiming at efficient network design. A typical example should be MobileViT [55], which provides an efficient way to fuse both convolutions and Transformers. EfficientViT [5], EdgeNeXt [54], and MobileFormer [11] bring back convolutions to Transformers and show great performance in both image classification and downstream tasks. Moreover, there are also hybrid networks that introduce different attention mechanisms into ConvNet for global context encoding [7,37,38,58,79]. In addition, designing MLP-like architectures is also a popular research topic for visual recognition [10, 34, 47, 60, 71, 72, 90].

3. Model Design

In this section, we describe the architecture of our proposed Conv2Former and provide some useful suggestions in model design and layer adjustment.

3.1. Architecture

Overall architecture. The overall architecture has been shown in Fig. 2. Similarly to the ConvNeXt [52] and Swin Transformer network [51], our Conv2Former also adopts a pyramid architecture. There are four stages in total, each of which has a different feature map resolution. Between

two consecutive stages, a patch embedding block is used to reduce the resolution, which is often a 2×2 convolution with stride 2. Different stages have different numbers of convolutional blocks. We build five Conv2Former variants, namely Conv2Former-N, Conv2Former-T, Conv2Former-S, Conv2Former-B, Conv2Former-L. Details are summarized in Tab. 1.

Stage configuration. When the number of learnable parameters is fixed, how to arrange the width and depth of the network has an impact on the model performance [4, 68]. The original ResNet-50 sets the number of blocks in each stage to (3, 4, 6, 3). ConvNeXt-T changes the block numbers to (3, 3, 9, 3) following the principle used in Swin-T and uses the stage compute ratio of 1 : 1 : 9 : 1 for larger models. Differently, we slightly adjust the ratios as shown in Tab. 1. We observe that for a tiny-sized model (with less than 30M parameters) deeper networks perform better. A brief comparison among four different tiny-sized models can be found in Tab. 2.

3.2. Convolutional Modulation Block

Our convolutional block used in each stage shares a similar structure to Transformers, which mainly contains a selfattention layer for spatial encoding and an FFN [84] for channel mixing. Differently, we replace the self-attention layer with a simple convolutional modulation layer.

Self-attention. For an input token sequence \mathbf{X} of length N, self-attention first generates the key \mathbf{K} , query \mathbf{Q} , and

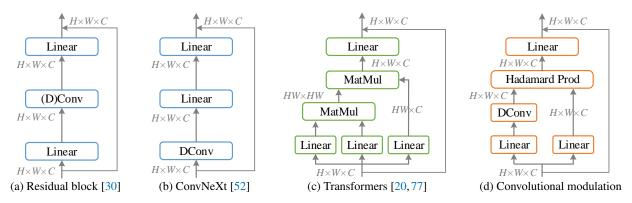


Figure 3. Spatial encoding process comparison with self-attention and typical convolutional blocks. Our method uses the convolutional features from the depthwise convolution as weights to modulate the value representations, as shown in the right linear layer in (d).

value V using linear layers, where $\mathbf{X}, \mathbf{K}, \mathbf{Q}, \mathbf{V} \in \mathbb{R}^{N \times C}$, $N = H \times W$, C is the channel number, H and W are the spatial size of the input. The output is the weighted average of the value based on a similarity score \mathbf{A} ,

$$Attention(\mathbf{X}) = \mathbf{AV},\tag{1}$$

where A measures the relationships between each pair of input tokens, which can be written as

$$\mathbf{A} = \operatorname{Softmax}(\mathbf{Q}\mathbf{K}^{\top}). \tag{2}$$

Note that we omit the scaling factor for simplicity. In spite of the high efficiency in encoding spatial information, the similarity score matrix **A** has a shape of $\mathbb{R}^{N \times N}$, making the computational complexity of self-attention grows quadratically as the sequence length N increases.

Convolutional modulation. In our convolutional modulation layer, instead of calculating the similarity score matrix **A** via Eqn. (2), we simplify self-attention by modulating the value **V** with convolutional features. Specifically, given the input tokens $\mathbf{X} \in \mathbb{R}^{H \times W \times C}$, we use a simple depthwise convolution with kernel size $k \times k$ and the Hadamard product to calculate the output **Z** as follows:

$$\mathbf{Z} = \mathbf{A} \odot \mathbf{V},\tag{3}$$

$$\mathbf{A} = \mathrm{DConv}_{k \times k}(\mathbf{W}_1 \mathbf{X}), \tag{4}$$

$$\mathbf{V} = \mathbf{W}_2 \mathbf{X},\tag{5}$$

where \odot is the Hadamard product, \mathbf{W}_1 and \mathbf{W}_2 are weight matrices of two linear layers, and $\mathrm{DConv}_{k \times k}$ denotes a depthwise convolution with kernel size $k \times k$. The above convolutional modulation operation enables each spatial location (h, w) to be correlated with all the pixels within the $k \times k$ square region centered at (h, w). The information interaction among channels can be achieved by the linear layers. The output for each spatial location is the weighted sum of all the pixels within the square region. Advantages. A diagrammatic comparison among the residual block, self-attention, and the proposed modulation block can be found in Fig. 3. Compared to self-attention, our method utilizes convolutions to build relationships, which are more memory-efficient than self-attention especially when processing high-resolution images. Compared to the classic residual blocks [30, 52], our method can also adapt to the input content due to the modulation operation.

3.3. Micro Design

Larger kernel than 7×7 . How to make use of spatial convolutions is important for ConvNet design. Since VG-GNet [63] and ResNets [30, 85], 3×3 convolutions have been a standard choice for building ConvNets. Later, the emerging of depthwise separable convolution [12] changes this situation. ConvNeXt shows that enlarging the kernel size of ConvNets from 3 to 7 can improve the classification performance. However, further increasing the kernel size nearly brings no performance gain but computational burden without re-parameterization [17, 18].

We argue that the reason making ConvNeXt benefit little from larger kernel sizes than 7×7 is the way to use spatial convolutions. For Conv2Former, we observe a consistent performance gain as the kernel size increases from 5×5 to 21×21 . This phenomenon not only happens for Conv2Former-T (82.8 \rightarrow 83.4) but also holds for Conv2Former-B with 80M+ parameters (84.1 \rightarrow 84.5). Considering the model efficiency, we set the kernel size to 11×11 by default.

Weighting strategy. As shown in Fig. 3(d), we consider the outputs of depthwise convolutions as weights to modulate the features after the linear projection. It is worth noting that we use neither activation nor normalization layers (e.g., Sigmoid or L_p normalization) before the Hadamard product. This is an essential factor to attain good performance. For example, adding a Sigmoid function as done in SENet [39] decreases the performance by more than 0.5%.

Model	#Params	FLOPs	Image Size	Top-1 Acc.
★ Conv2Former-N	15M	2.2G	224×224	81.5%
ResNet50-d [30, 31]	26M	4.3G	224×224	79.5%
SwinT-T [51]	28M	4.5G	224×224	81.5%
ConvNeXt-T [52]	29M	4.5G	224×224	82.1%
★ Conv2Former-T	27M	4.4G	224×224	83.2%
SwinT-S [51]	50M	8.7G	224×224	83.0%
ConvNeXt-S [52]	50M	8.7G	224×224	83.1%
NFNet-F0 [4]	72M	12.4G	256×256	83.6%
★ Conv2Former-S	50M	8.7G	224×224	84.1%
DeiT-B [73]	86M	17.5G	224×224	81.8%
RegNetY-16G [57]	84M	16.0G	224×224	82.9%
RepLKNet-31B [17]	79M	15.3G	224×224	83.5%
SwinT-B [51]	88M	15.4G	224×224	83.5%
ConvNeXt-B [52]	89M	15.4G	224×224	83.8%
FocalNet-B [88]	89M	15.4G	224×224	83.9%
MOAT-2 [87]	73M	17.2G	224×224	84.2%
EffNet-B7 [5]	66M	37.0G	600×600	84.3%
★ Conv2Former-B	90M	15.9G	224×224	84.4%

Table 3. Top-1 accuracy result comparison on ImageNet [15]. Compared to previous popular Transformers and ConvNets, our Conv2Former achieves a surprisingly good results for network variants with different model sizes.

We want to stress that FocalNet [88] adopts a similar weighting strategy as ours but its motivation is different. FocalNet aims to extract multi-level features via 3×3 depthwise convolutions and global average pooling for hierarchical context aggregation. Differently, we attempt to simplify the self-attention operation by leveraging simple large kernel convolutions and investigate an efficient way to make use of large kernel spatial convolutions for ConvNets. Our method is much simpler than FocalNet and experiments demonstrate the advantages of Conv2Former over FocalNet.

Normalization and activations. For normalization layers, we follow the original ViT and ConvNeXt and adopt the Layer Normalization [1] instead of the widely-used batch normalization [42]. For activation layers, we use GELU [32]. We found that the combination of Layer Normalization and GELU brings 0.1%-0.2% performance gain.

4. Experiments

4.1. Experiment Setup

Datasets. We evaluate the classification performance of the proposed Conv2Former on the widely-used ImageNet-1k dataset [15], which contains around 1.2M training images and 1,000 different categories. We report the results on the validation set that has in total 50k images. Like some other popular models [51,52], we also test the scaling ability of the proposed Conv2Former using the large-scale

Model	#Params	FLOPs	Image Size	Top-1 Acc.
ConvNeXt-S [52]	50M	8.7G	224×224	84.6%
★ Conv2Former-S	50M	8.7G	224×224	84.9%
SwinT-B [51]	88M	15.4G	224×224	85.2%
ConvNeXt-B [52]	89M	15.4G	224×224	85.8%
MOAT-2 [87]	73M	17.2G	224×224	86.0%
★ Conv2Former-B	90M	15.9G	224×224	86.2%
SwinT-B [51]	88M	47.0G	384×384	86.4%
ConvNeXt-B [52]	89M	45.1G	384×384	86.8%
★ Conv2Former-B	90M	46.7G	384×384	87.0%
EffNet-V2-XL [69]	208M	94.0G	480×480	87.3%
SwinT-L [51]	197M	34.5G	224×224	86.3%
ConvNeXt-L [52]	198M	34.4G	224×224	86.6%
MOAT-3 [87]	190M	44.9G	224×224	86.8%
★ Conv2Former-L	199M	36.0G	224×224	87.0%
SwinT-L [51]	197M	104G	384×384	87.3%
ConvNeXt-L [52]	198M	101G	384×384	87.5%
CoAtNet-3 [14]	168M	107G	384×384	87.6%
★ Conv2Former-L	199M	105.9G	384×384	87.7%

Table 4. Top-1 accuracy results on ImageNet [15] with pretraining on the ImageNet-22k dataset. We can observe consistent improvement compared to ConvNeXt. Our Conv2Former-L also performs better than EfficientNetV2-XL and CoAtNet-3.

ImageNet-22k dataset for pretraining, which has around 14M images and 21,841 classes. After pretraining, we use the ImageNet-1k dataset for finetuning and report results on the ImageNet-1k validation set as well.

Training settings. We implement our model based on PyTorch [56]. During training, we use the AdamW optimizer [53] with a linear learning rate scaling strategy $lr = LR_{base} \times batch_{size}/1024$. The initial learning rate LR_{base} is set to 0.001 and weight decay rate is set to 5×10^{-2} as suggested in previous work [52]. Throughout the experiments on ImageNet, we randomly crop the image size to 224×224 and adopt some common data augmentation methods, such as MixUp [95] and CutMix [93]. Stochastic Depth [40], Random Erasing [96], Label Smoothing [67], RandAug [13], and Layer Scale [74] of initial value 1e-6 are used as well. We train all the models for 300 epochs. For experiments on the ImageNet-22k, we first pretrain our model on this dataset for 90 epochs and then finetuning on the ImageNet-1k dataset for 30 epochs following ConvNeXt [52].

4.2. Comparison with Other Methods

We compare our Conv2Former with some popular network architectures, including Swin Transformer [51], ConvNeXt [52], NFNet [4], DeiT [73], RegNet [57], FocalNet [88], EfficientNets [68, 69], CoAtNet [14], RepLKNet [17], and MOAT [87]. Note that some of them are hybrid models of CNNs and Transformers. **ImageNet-1k.** We first train our Conv2Former on the ImageNet-1k dataset and show the results in Tab. 3. For tiny-sized models (< 30M), our Conv2Former has 1.1% and 1.7% performance gains compared to ConvNeXt-T and SwinT-T, respectively. Even our Conv2Former-N with 15M parameters and 2.2G FLOPs performs the same as SwinT-T with 28M parameters and 4.5G FLOPs. For the base models, the performance gain decreases but there are still 0.6% and 0.9% improvement over ConvNeXt-B and SwinT-B. Compared to other popular models, our Conv2Former also perform better than those with similar model sizes. Notably, our Conv2Former-B even behaves better than EfficientNet-B7 (84.4% v.s. 84.3%), whose computations are two times larger than ours (37G v.s. 15G).

ImageNet-22k. We pretrain our Conv2Former on the large ImageNet-22k dataset and then finetune on the ImageNet-1k dataset. This experiment can reflect the data scaling capability of our Conv2Former. For all experiments, we follow the settings used in [52] to train and finetune the models. The results have been listed in Tab. 4. Compared to the different variants of ConvNeXt, our Conv2Formers all perform better when the model sizes are similar. Typically, our Conv2Former-B performs better than ConvNeXt-B and the MOAT-2 network, which consumes more computations than ours. In addition, we can see that when finetuning on a larger resolution 384×384 our Conv2Former-L attains better result than hybrid models, like CoAtNet and MOAT. Our Conv2Former-L achieves the best result 87.7%.

Discussion. Employing large-kernel convolutions is a straightforward way to assist CNNs in building long-range relationships. However, directly using large-kernel convolutions (> 7×7) in existing CNN-based architectures makes the recognition models difficult to optimize [52, 70]. Recently, there are a few works aiming to develop new techniques to evoke the utilization of large-kernel convolutions in CNNs. In Tab. 5, we show the results by the recent state-of-the-art ConvNets with different kernel sizes. We can see that without any other training techniques, like re-parameterization or using sparse weights, our Conv2Former with kernel size 7×7 already performs better than other methods under the base model setting. Using a larger kernel size 11×11 yields a better performance gain. These results reflect the advantage of our convolutional modulation block.

4.3. Method Analysis

In this subsection, we provide a series of method analysis on the proposed convolution modulation operation.

Kernel size. The ConvNeXt work [52] shows that there is no performance gain when the kernel size of depthwise convolutions is more than 7×7 . Here, we investigate how would the model performance change when larger kernel

Model	Kernel size	#Params	FLOPs	Acc.
RepLKNet-31B [17]	31×31	79M	15.3G	83.5%
ConvNeXt-B [52]	7 imes 7	89M	15.4G	83.8%
SLaK-B [49]	51×51	95M	17.1G	84.0%
★ Conv2Former-B	7 imes 7	89M	15.6G	84.2%
★ Conv2Former-B	11×11	90M	15.9G	84.4%

Table 5. Comparison with the recent state-of-the-art ConvNets with different kernel sizes. We can see that without any other training techniques, like re-parameterization or using sparse weights, our Conv2Former with kernel size 11×11 achieves the best result. These experiments indicate that our convolutional modulation operation can more efficiently encode the spatial information. More results with different kernel sizes can be found in Sec. 4.3.

sizes are used. We select 6 different kernels for the depthwise convolutions, *i.e.*, $\{5 \times 5, 7 \times 7, 9 \times 9, 11 \times 11, 15 \times 15, 21 \times 21\}$ and show the results based on two model variants, Conv2Former-T and Conv2Former-B. The results can be found in Fig. 4(a). The performance gain seems to saturates until the kernel size is increased to 21×21 . This result is quite different from that made by ConvNeXt who concludes that using larger than 7×7 kernels brings no clear performance gain. This indicates that using the convolutional features as weights as formulated in Eqn. (3) can more efficiently take advantage of large kernels than traditional ways [30, 52].

Hadamard product is better than summation. As shown in Fig. 3(d), we use the convolutional features extracted by the depthwise convolutions to modulate the weights of the right linear branch via the Hadamard product operation. In our experiments, we have also attempt to leverage the element-wise summation to fuse the two branches. Fig. 4(b) shows the comparison results on our Conv2Former at different model sizes. The Hadamard product performs better than element-wise summation, indicating convolutional modulation is more efficient than summation in encoding spatial information. We can also observe that small models benefit more from Hadamard product.

Weighting strategy. Other than the aforementioned two fusion strategies, we also attempt to use other ways to fuse the feature maps, including adding a Sigmoid function after **A**, applying L_1 normalization to **A**, and linearly normalizing the values of **A** to (0, 1]. The results are summarized in Tab. 6. We can see that the Hadamard product leads to better results than all other operations. More interestingly, when adjusting the values of **A** to positive values using either the Sigmoid function or linear normalization to (0, 1], the performance drops more. This is different from the traditional attention mechanisms, like SE [39] and CA [35] that leverage the Sigmoid function before reweighing. We leave this for future research.

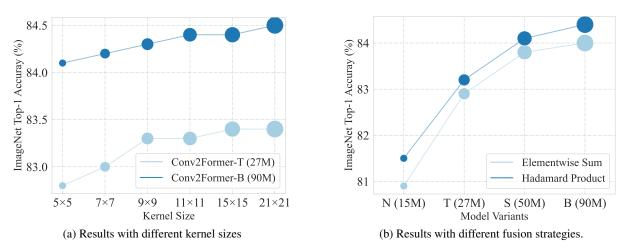


Figure 4. Ablative experiments. For both Conv2Former-T and Conv2Former-B, we can observe a consistent performance improvement when increasing the kernel size from 5×5 to 21×21 . When replacing the Hadamard product with the element-wise summation operation, the performance drops for all four variants of our Conv2Former.

Weighting Strategy	Top-1 Acc.
Element-wise sum	82.7%
Adding a Sigmoid function after A	82.3%
Adding an L_1 normalization after A	82.8%
Linearly normalizing the values of \mathbf{A} to $(0, 1]$	82.2%
★ Hadamard product	83.2%

Table 6. Performance comparison when different fusion strategies are used in our convolutional modulation block. All results are based on Conv2Former-T. We can see that using the simple Hadamard product yields the best result.

4.4. Results on Isotropic Models to ViTs

Different from the classic CNNs [30, 45, 63] that adopt hierarchical architectures, the vanilla ViT [20, 73] due to the heavy self-attention layer utilizes a plain architecture that contains a patch embedding layer and a stack of Transformers with the same sequence length. This plain architecture has been widely used in recent works on Transformers. Here, we follow ConvNeXt [52] and also attempt to investigate the performance of Conv2Former under the ViTstyle architecture settings. Similar to ConvNeXt, we set the number of blocks to 18 for both Conv2Former-IS and Conv2Former-IB and adjust the channel numbers to match the model size. We use two versions of the patch embedding module: a 16×16 convolution with stride 16 and three convolutions as done in [99].

Tab. 7 shows the results. We take the DeiT-S and DeiT-B model as baselines. For brevity, we add a letter 'I' in the model names, representing that the corresponding models use the isotropic architecture as the original ViT. We can see that for small-sized models with around 22M parameters, our Conv2Former-IS performs much better than DeiT-S and

Model	Patch Embed	#Params	FLOPs	Top-1 Acc.
DeiT-S	1 Conv	22M	4.6G	79.8%
ConvNeXt-IS	1 Conv	22M	4.3G	79.7%
★ Conv2Former-IS	1 Conv	23M	4.3G	81.2%
★ Conv2Former-IS	3 Convs	23M	4.5G	82.0%
DeiT-B	1 Conv	87M	17.6G	81.8%
ConvNeXt-IB	1 Conv	87M	16.9G	82.0%
★ Conv2Former-IB	1 Conv	86M	16.5G	82.7%
★ Conv2Former-IB	3 Convs	87M	17.3G	83.0%

Table 7. Comparisons among our isotropic Conv2Former, ConvNeXt, and ViT. '3 Convs' means that we use three convolutional layers for patch embedding at the beginning of the network as done in [14,43,99]. For both the small-sized and base-sized models, our Conv2Former achieves better results with comparable parameters and computations to other methods.

ConvNeXt-IS. The performance gain is around 1.5%. When scaling up the model size to 80M+, our Conv2Former-IB achieves a top-1 accuracy score of 82.7%, which is also 0.7% better than ConvNeXt-IB and 0.9% better than DeiT-B. In addition, using three convolutions for patch embedding can further improve the result.

4.5. Results on Downstream Tasks

In this subsection, we evaluate our method on two downstream tasks, including object detection on COCO [48] and semantic segmentation ADE20k [97].

Results on COCO. MSCOCO [48] is a large dataset for object detection, which contains 80 categories. Following previous works [51, 52], we conduct experiments using two popular object detectors, Mask R-CNN [29] and Cascade Mask R-CNN [6] and report both the object de-

Model	AP^{bb}	AP_{50}^{bb}	AP_{75}^{bb}	AP ^{mask}	AP_{50}^{mask}	AP_{75}^{mask}		
Mask R-CNN [29] 3	Mask R-CNN [29] $3 \times$ schedule							
SwinT-T	46.0	68.1	50.3	41.6	65.1	44.9		
ConvNeXt-T	46.2	67.9	50.8	41.7	65.0	44.9		
★ Conv2Former-T	48.0	69.5	52.7	43.0	66.8	46.1		
Cascade Mask R-CNN [6] 3× schedule								
SwinT-T	50.4	69.2	54.7	43.7	66.6	47.3		
ConvNeXt-T	50.4	69.1	54.8	43.7	66.5	47.3		
SLaK-T	51.3	70.0	55.7	44.3	67.2	48.1		
★ Conv2Former-T	51.4	69.8	55.9	44.5	67.4	48.3		
SwinT-S	51.9	70.7	56.3	45.0	68.2	48.8		
ConvNeXt-S	51.9	70.8	56.5	45.0	68.4	49.1		
★ Conv2Former-S	52.8	71.4	57.3	45.7	69.0	49.8		
SwinT-B	51.9	70.5	56.4	45.0	68.1	48.9		
ConvNeXt-B	52.7	71.3	57.5	45.6	69.0	49.8		
★ Conv2Former-B	52.8	71.1	57.2	45.6	68.7	49.3		

Table 8. COCO [48] object detection and instance segmentation results using Mask R-CNN [29] and Cascade Mask R-CNN [6]. We report results using the ImageNet-1k dataset pretrained models.

tection and instance segmentation results. For training, we follow the experiment settings used in ConvNeXt [52], including multi-scale training, AdamW optimizer with a $3 \times$ learning schedule, GIoU loss [61], etc. Readers can refer to [2, 52] for more detailed experimental settings. We use the MMDetection toolbox [9] to run all the object detection experiments.

The results can be found in Tab. 8. For tiny-sized models, our Conv2Former-T achieves about 2% AP improvement over SwinT-T and ConvNeXt-T when using the Mask R-CNN framework in object detection. For instance segmentation, the performance gain is also more than 1%. When using the Cascade Mask R-CNN framework, we can observe more than 1% performance gain than SwinT-T and ConvNeXt-T. When scaling up the models, the improvement is also clear.

Results on ADE20k. ADE20k [97] is a popular semantic segmentation dataset. It contains 150 classes and a variety of scenes with 1,038 image-level labels. Following [51,52], we train the models using the training set and report results on the validation set. For tiny-, small-, base-sized models, we randomly crop the input image to 512×512 , and for the large-sized model, we use a crop size of 640×640 . We use the UperNet [82] as our decoder.

Results are summarized in Tab. 9. For models at different scales, our Conv2Former can outperform both the Swin Transformer and ConvNeXt. Notably, there is a 1.3% mIoU improvement compared to ConvNeXt at the tiny scale and the improvement is 1.1% at the base scale. When we further increase the model size, our Conv2Former-L with UperNet

Model	Pretrain	Crop Size	#Params	mIoU (%)
SwinT-T	ImgNet-1k	512^{2}	60M	45.8
ConvNeXt-T	ImgNet-1k	512^{2}	60M	46.7
★ Conv2Former-T	ImgNet-1k	512^{2}	56M	48.0
SwinT-S	ImgNet-1k	512^{2}	81M	49.5
ConvNeXt-S	ImgNet-1k	512^{2}	82M	49.6
★ Conv2Former-S	ImgNet-1k	512^{2}	79M	50.3
SwinT-B	ImgNet-1k	512^{2}	121M	49.7
ConvNeXt-B	ImgNet-1k	512^{2}	122M	49.9
★ Conv2Former-B	ImgNet-1k	512^{2}	120M	51.0
SwinT-L	ImgNet-22k	640^{2}	234M	53.5
ConvNeXt-L	ImgNet-22k	640^{2}	235M	53.7
★ Conv2Former-L	ImgNet-22k	640^{2}	231M	54.3

Table 9. Comparisons with Swin-T and ConvNeXt on the ADE20k dataset [97]. For all results, we use UperNet [82] as the decoder. At all model sizes, our Conv2Former achieves the best results.

achieves an mIoU score of 54.3%, which is also clearly better than Swin-L and ConvNeXt-L.

5. Conclusions and Discussions

This paper present Conv2Former, a new convolutional network architecture for visual recognition. The core of our Conv2Former is the convolutional modulation operation that simplifies the self-attention mechanism by using only convolutions and Hadamard product. We show that our convolutional modulation operation is a more efficient way to take advantage of large-kernel convolutions. Our experiments in ImageNet classification, object detection, and semantic segmentation also show that our proposed Conv2Former performs better than previous CNNbased models and most of the Transformer-based models.

Discussion. Recent state-of-the-art visual recognition models [54, 62] heavily rely on convolutions for low-level feature encoding. We believe there is still a large room to improve CNN-based models for visual recognition. For instance, how to more efficiently take advantage of largekernel convolutions ($\geq 7 \times 7$), how to use convolutions with fixed-sized kernels to more effectively capture large receptive fields, and how to more effectively introduce lightweight attention mechanisms to CNNs all deserve further investigation.

Limitations. This paper aims at studing how to more effectively make use of large-kernel convolutions. We only pay attention to the design of CNN-based models. How to combine the proposed convolutional modulation block with Transformers warrants future study.

A. More Experimental Settings

A.1. ImageNet-1k/22k

For all experiments, we use the cosine learning rate decay schedule for training. Most of other hyper-parameters used in our Conv2Former have been described in the main paper. Compared to ConvNeXt [52], we do not use layerwise lr decay [2] and EMA as we found they do not help in our Conv2Former training. Here, we show the stochastic depth rate we use for different variants of our Conv2Former. The stochastic depth rates we use for different model variants (pre)training can be found in Tab. 10.

Model	Dataset	Stochastic Depth Rate
Conv2Former-N/T/S/B Conv2Former-S/B/L	U	0.1/0.15/0.3/0.7 0.1/0.2/0.1

Table 10. Stochastic depth rate for (pre)training on ImageNet-1k/22k.

Those for finetuning on ImageNet-1k can be found in Tab. 11.

Model	Resolution	Stochastic Depth Rate
Conv2Former-S/B/L	224×224	0.2/0.2/0.3
Conv2Former-B/L	384×384	0.2/0.3

Table 11. Stochastic depth rate for pretraining on ImageNet22k and finetuning on ImageNet-1k.

A.2. COCO Detection

When training on the COCO [48] datasets, we following the experimental settings as in [2, 52], except the stochastic depth rates which are listed in Tab. 12.

Detection model	Mask R-CNN	Cascade Mask R-CNN
Backbone	Conv2Former-T	Conv2Former-T/S/B
Stochastic Depth Rate	0.2	0.2/0.6/0.9

Table 12. Stochastic depth rate for finetuning on COCO.

A.3. ADE20k Semantic Segmentation

For semantic segmentation experiments on ADE20k [97], we following the settings used in [51] except the stochastic depth rates that are summarized in Tab. 13.

References

 Jimmy Lei Ba, Jamie Ryan Kiros, and Geoffrey E. Hinton. Layer normalization, 2016. 5

Model	Pretraining Dataset	Stochastic Depth Rate
Conv2Former-T/S/B	8	0.2/0.3/0.5
Conv2Former-L	ImageNet-22k	0.4

Table 13. Stochastic depth rate for finetuning on Ade20k.

- [2] Hangbo Bao, Li Dong, Songhao Piao, and Furu Wei. BEit: BERT pre-training of image transformers. In *Int. Conf. Learn. Represent.*, 2022. 8, 9
- [3] Irwan Bello, Barret Zoph, Ashish Vaswani, Jonathon Shlens, and Quoc V Le. Attention augmented convolutional networks. In *Int. Conf. Comput. Vis.*, pages 3286–3295, 2019. 1
- [4] Andrew Brock, Soham De, Samuel L Smith, and Karen Simonyan. High-performance large-scale image recognition without normalization. *arXiv preprint arXiv:2102.06171*, 2021. 2, 3, 5
- [5] Han Cai, Chuang Gan, and Song Han. Efficientvit: Enhanced linear attention for high-resolution low-computation visual recognition. arXiv preprint arXiv:2205.14756, 2022. 3, 5
- [6] Zhaowei Cai and Nuno Vasconcelos. Cascade r-cnn: High quality object detection and instance segmentation. *IEEE Trans. Pattern Anal. Mach. Intell.*, 2019. 7, 8
- [7] Yue Cao, Jiarui Xu, Stephen Lin, Fangyun Wei, and Han Hu. Global context networks. *IEEE Trans. Pattern Anal. Mach. Intell.*, 2020. 3
- [8] Chun-Fu Chen, Quanfu Fan, and Rameswar Panda. Crossvit: Cross-attention multi-scale vision transformer for image classification. arXiv preprint arXiv:2103.14899, 2021. 2
- [9] Kai Chen, Jiaqi Wang, Jiangmiao Pang, Yuhang Cao, Yu Xiong, Xiaoxiao Li, Shuyang Sun, Wansen Feng, Ziwei Liu, Jiarui Xu, et al. Mmdetection: Open mmlab detection toolbox and benchmark. *arXiv preprint arXiv:1906.07155*, 2019. 8
- [10] Shoufa Chen, Enze Xie, Chongjian Ge, Ding Liang, and Ping Luo. Cyclemlp: A mlp-like architecture for dense prediction. arXiv preprint arXiv:2107.10224, 2021. 3
- [11] Yinpeng Chen, Xiyang Dai, Dongdong Chen, Mengchen Liu, Xiaoyi Dong, Lu Yuan, and Zicheng Liu. Mobileformer: Bridging mobilenet and transformer. In *IEEE Conf. Comput. Vis. Pattern Recog.*, pages 5270–5279, 2022. 3
- [12] François Chollet. Xception: Deep learning with depthwise separable convolutions. In *IEEE Conf. Comput. Vis. Pattern Recog.*, pages 1251–1258, 2017. 4
- [13] Ekin D Cubuk, Barret Zoph, Jonathon Shlens, and Quoc V Le. Randaugment: Practical automated data augmentation with a reduced search space. In *IEEE Conf. Comput. Vis. Pattern Recog. Worksh.*, pages 702–703, 2020. 5
- [14] Zihang Dai, Hanxiao Liu, Quoc Le, and Mingxing Tan. Coatnet: Marrying convolution and attention for all data sizes. *Adv. Neural Inform. Process. Syst.*, 34, 2021. 2, 3, 5, 7
- [15] Jia Deng, Wei Dong, Richard Socher, Li-Jia Li, Kai Li, and Li Fei-Fei. Imagenet: A large-scale hierarchical im-

age database. In *IEEE Conf. Comput. Vis. Pattern Recog.*, pages 248–255. Ieee, 2009. 2, 5

- [16] Jacob Devlin, Ming-Wei Chang, Kenton Lee, and Kristina Toutanova. Bert: Pre-training of deep bidirectional transformers for language understanding. arXiv preprint arXiv:1810.04805, 2018. 2
- [17] Xiaohan Ding, Xiangyu Zhang, Jungong Han, and Guiguang Ding. Scaling up your kernels to 31x31: Revisiting large kernel design in cnns. In *IEEE Conf. Comput. Vis. Pattern Recog.*, pages 11963–11975, 2022. 1, 2, 4, 5, 6
- [18] Xiaohan Ding, Xiangyu Zhang, Ningning Ma, Jungong Han, Guiguang Ding, and Jian Sun. Repvgg: Making vggstyle convnets great again. In *IEEE Conf. Comput. Vis. Pattern Recog.*, pages 13733–13742, 2021. 4
- [19] Xiaoyi Dong, Jianmin Bao, Dongdong Chen, Weiming Zhang, Nenghai Yu, Lu Yuan, Dong Chen, and Baining Guo. Cswin transformer: A general vision transformer backbone with cross-shaped windows. In *IEEE Conf. Comput. Vis. Pattern Recog.*, pages 12124–12134, 2022. 2
- [20] Alexey Dosovitskiy, Lucas Beyer, Alexander Kolesnikov, Dirk Weissenborn, Xiaohua Zhai, Thomas Unterthiner, Mostafa Dehghani, Matthias Minderer, Georg Heigold, Sylvain Gelly, et al. An image is worth 16x16 words: Transformers for image recognition at scale. In *Int. Conf. Learn. Represent.*, 2020. 1, 2, 4, 7
- [21] Shang-Hua Gao, Ming-Ming Cheng, Kai Zhao, Xin-Yu Zhang, Ming-Hsuan Yang, and Philip Torr. Res2net: A new multi-scale backbone architecture. *IEEE Trans. Pattern Anal. Mach. Intell.*, 43(2):652–662, 2021. 1
- [22] Jianyuan Guo, Kai Han, Han Wu, Yehui Tang, Xinghao Chen, Yunhe Wang, and Chang Xu. Cmt: Convolutional neural networks meet vision transformers. In *IEEE Conf. Comput. Vis. Pattern Recog.*, pages 12175–12185, 2022. 2
- [23] Meng-Hao Guo, Cheng-Ze Lu, Qibin Hou, Zhengning Liu, Ming-Ming Cheng, and Shi-Min Hu. Segnext: Rethinking convolutional attention design for semantic segmentation. In Adv. Neural Inform. Process. Syst., 2022. 1
- [24] Meng-Hao Guo, Cheng-Ze Lu, Zheng-Ning Liu, Ming-Ming Cheng, and Shi-Min Hu. Visual attention network. arXiv preprint arXiv:2202.09741, 2022. 1, 2
- [25] Kai Han, Yunhe Wang, Hanting Chen, Xinghao Chen, Jianyuan Guo, Zhenhua Liu, Yehui Tang, An Xiao, Chunjing Xu, Yixing Xu, et al. A survey on vision transformer. *IEEE Trans. Pattern Anal. Mach. Intell.*, 2022. 2
- [26] Kai Han, An Xiao, Enhua Wu, Jianyuan Guo, Chunjing Xu, and Yunhe Wang. Transformer in transformer. arXiv preprint arXiv:2103.00112, 2021. 2
- [27] Qi Han, Zejia Fan, Qi Dai, Lei Sun, Ming-Ming Cheng, Jiaying Liu, and Jingdong Wang. Demystifying local vision transformer: Sparse connectivity, weight sharing, and dynamic weight. arXiv preprint arXiv:2106.04263, 2021.
- [28] Ali Hassani, Steven Walton, Jiachen Li, Shen Li, and Humphrey Shi. Neighborhood attention transformer. arXiv preprint arXiv:2204.07143, 2022. 2
- [29] Kaiming He, Georgia Gkioxari, Piotr Dollar, and Ross Girshick. Mask r-cnn. In Int. Conf. Comput. Vis., Oct 2017. 7, 8

- [30] Kaiming He, Xiangyu Zhang, Shaoqing Ren, and Jian Sun. Deep residual learning for image recognition. In *IEEE Conf. Comput. Vis. Pattern Recog.*, pages 770–778, 2016. 1, 2, 3, 4, 5, 6, 7
- [31] Tong He, Zhi Zhang, Hang Zhang, Zhongyue Zhang, Junyuan Xie, and Mu Li. Bag of tricks for image classification with convolutional neural networks. In *IEEE Conf. Comput. Vis. Pattern Recog.*, pages 558–567, 2019. 5
- [32] Dan Hendrycks and Kevin Gimpel. Gaussian error linear units (gelus). *arXiv preprint arXiv:1606.08415*, 2016. 5
- [33] Byeongho Heo, Sangdoo Yun, Dongyoon Han, Sanghyuk Chun, Junsuk Choe, and Seong Joon Oh. Rethinking spatial dimensions of vision transformers. arXiv preprint arXiv:2103.16302, 2021. 2
- [34] Qibin Hou, Zihang Jiang, Li Yuan, Ming-Ming Cheng, Shuicheng Yan, and Jiashi Feng. Vision permutator: A permutable mlp-like architecture for visual recognition. *IEEE Trans. Pattern Anal. Mach. Intell.*, 2022. 3
- [35] Qibin Hou, Daquan Zhou, and Jiashi Feng. Coordinate attention for efficient mobile network design. In *IEEE Conf. Comput. Vis. Pattern Recog.*, pages 13713–13722, 2021. 1, 2, 6
- [36] Andrew Howard, Mark Sandler, Grace Chu, Liang-Chieh Chen, Bo Chen, Mingxing Tan, Weijun Wang, Yukun Zhu, Ruoming Pang, Vijay Vasudevan, et al. Searching for mobilenetv3. In *Int. Conf. Comput. Vis.*, pages 1314–1324, 2019. 2
- [37] Han Hu, Jiayuan Gu, Zheng Zhang, Jifeng Dai, and Yichen Wei. Relation networks for object detection. In *IEEE Conf. Comput. Vis. Pattern Recog.*, pages 3588–3597, 2018. 3
- [38] Jie Hu, Li Shen, Samuel Albanie, Gang Sun, and Andrea Vedaldi. Gather-excite: Exploiting feature context in convolutional neural networks. *Adv. Neural Inform. Process. Syst.*, 31, 2018. 3
- [39] Jie Hu, Li Shen, and Gang Sun. Squeeze-and-excitation networks. In *IEEE Conf. Comput. Vis. Pattern Recog.*, pages 7132–7141, 2018. 1, 2, 4, 6
- [40] Gao Huang, Yu Sun, Zhuang Liu, Daniel Sedra, and Kilian Q Weinberger. Deep networks with stochastic depth. In *Eur. Conf. Comput. Vis.*, pages 646–661. Springer, 2016. 5
- [41] Yanping Huang, Youlong Cheng, Ankur Bapna, Orhan Firat, Dehao Chen, Mia Chen, HyoukJoong Lee, Jiquan Ngiam, Quoc V Le, Yonghui Wu, et al. Gpipe: Efficient training of giant neural networks using pipeline parallelism. Adv. Neural Inform. Process. Syst., 32:103–112, 2019. 2
- [42] Sergey Ioffe and Christian Szegedy. Batch normalization: Accelerating deep network training by reducing internal covariate shift. In *International Conference on Machine Learning (ICML)*, pages 448–456. PMLR, 2015. 5
- [43] Zi-Hang Jiang, Qibin Hou, Li Yuan, Daquan Zhou, Yujun Shi, Xiaojie Jin, Anran Wang, and Jiashi Feng. All tokens matter: Token labeling for training better vision transformers. Adv. Neural Inform. Process. Syst., 34:18590–18602, 2021. 2, 7
- [44] Salman Khan, Muzammal Naseer, Munawar Hayat, Syed Waqas Zamir, Fahad Shahbaz Khan, and Mubarak Shah. Transformers in vision: A survey. ACM Computing Surveys (CSUR), 2021. 2

- [45] Alex Krizhevsky, Ilya Sutskever, and Geoffrey E Hinton. Imagenet classification with deep convolutional neural networks. *Adv. Neural Inform. Process. Syst.*, 25:1097–1105, 2012. 2, 7
- [46] Yanghao Li, Chao-Yuan Wu, Haoqi Fan, Karttikeya Mangalam, Bo Xiong, Jitendra Malik, and Christoph Feichtenhofer. Mvitv2: Improved multiscale vision transformers for classification and detection. In *IEEE Conf. Comput. Vis. Pattern Recog.*, pages 4804–4814, 2022. 2
- [47] Dongze Lian, Zehao Yu, Xing Sun, and Shenghua Gao. Asmlp: An axial shifted mlp architecture for vision. arXiv preprint arXiv:2107.08391, 2021. 3
- [48] Tsung-Yi Lin, Michael Maire, Serge Belongie, James Hays, Pietro Perona, Deva Ramanan, Piotr Dollár, and C Lawrence Zitnick. Microsoft coco: Common objects in context. In *Eur. Conf. Comput. Vis.*, pages 740–755. Springer, 2014. 2, 7, 8, 9
- [49] Shiwei Liu, Tianlong Chen, Xiaohan Chen, Xuxi Chen, Qiao Xiao, Boqian Wu, Mykola Pechenizkiy, Decebal Mocanu, and Zhangyang Wang. More convnets in the 2020s: Scaling up kernels beyond 51x51 using sparsity. arXiv preprint arXiv:2207.03620, 2022. 1, 2, 6
- [50] Ze Liu, Han Hu, Yutong Lin, Zhuliang Yao, Zhenda Xie, Yixuan Wei, Jia Ning, Yue Cao, Zheng Zhang, Li Dong, et al. Swin transformer v2: Scaling up capacity and resolution. In *IEEE Conf. Comput. Vis. Pattern Recog.*, pages 12009–12019, 2022. 2
- [51] Ze Liu, Yutong Lin, Yue Cao, Han Hu, Yixuan Wei, Zheng Zhang, Stephen Lin, and Baining Guo. Swin transformer: Hierarchical vision transformer using shifted windows. In *Int. Conf. Comput. Vis.*, 2021. 1, 2, 3, 5, 7, 8, 9
- [52] Zhuang Liu, Hanzi Mao, Chao-Yuan Wu, Christoph Feichtenhofer, Trevor Darrell, and Saining Xie. A convnet for the 2020s. In *IEEE Conf. Comput. Vis. Pattern Recog.*, 2022. 1, 2, 3, 4, 5, 6, 7, 8, 9
- [53] Ilya Loshchilov and Frank Hutter. Decoupled weight decay regularization. arXiv preprint arXiv:1711.05101, 2017. 5
- [54] Muhammad Maaz, Abdelrahman Shaker, Hisham Cholakkal, Salman Khan, Syed Waqas Zamir, Rao Muhammad Anwer, and Fahad Shahbaz Khan. Edgenext: Efficiently amalgamated cnn-transformer architecture for mobile vision applications. arXiv preprint arXiv:2206.10589, 2022. 3, 8
- [55] Sachin Mehta and Mohammad Rastegari. Mobilevit: lightweight, general-purpose, and mobile-friendly vision transformer. arXiv preprint arXiv:2110.02178, 2021. 3
- [56] Adam Paszke, Sam Gross, Francisco Massa, Adam Lerer, James Bradbury, Gregory Chanan, Trevor Killeen, Zeming Lin, Natalia Gimelshein, Luca Antiga, et al. Pytorch: An imperative style, high-performance deep learning library. In Adv. Neural Inform. Process. Syst., pages 8026–8037, 2019.
- [57] Ilija Radosavovic, Raj Prateek Kosaraju, Ross Girshick, Kaiming He, and Piotr Dollár. Designing network design spaces. In *IEEE Conf. Comput. Vis. Pattern Recog.*, pages 10428–10436, 2020. 2, 5

- [58] Prajit Ramachandran, Niki Parmar, Ashish Vaswani, Irwan Bello, Anselm Levskaya, and Jonathon Shlens. Standalone self-attention in vision models. *arXiv preprint arXiv:1906.05909*, 2019. 3
- [59] Yongming Rao, Wenliang Zhao, Yansong Tang, Jie Zhou, Ser-Nam Lim, and Jiwen Lu. Hornet: Efficient high-order spatial interactions with recursive gated convolutions. arXiv preprint arXiv:2207.14284, 2022. 1, 2
- [60] Yongming Rao, Wenliang Zhao, Zheng Zhu, Jiwen Lu, and Jie Zhou. Global filter networks for image classification. Adv. Neural Inform. Process. Syst., 34:980–993, 2021. 3
- [61] Hamid Rezatofighi, Nathan Tsoi, JunYoung Gwak, Amir Sadeghian, Ian Reid, and Silvio Savarese. Generalized intersection over union: A metric and a loss for bounding box regression. In *IEEE Conf. Comput. Vis. Pattern Recog.*, pages 658–666, 2019. 8
- [62] Mark Sandler, Andrew Howard, Menglong Zhu, Andrey Zhmoginov, and Liang-Chieh Chen. Mobilenetv2: Inverted residuals and linear bottlenecks. In *IEEE Conf. Comput. Vis. Pattern Recog.*, pages 4510–4520, 2018. 8
- [63] Karen Simonyan and Andrew Zisserman. Very deep convolutional networks for large-scale image recognition. arXiv preprint arXiv:1409.1556, 2014. 1, 2, 4, 7
- [64] Aravind Srinivas, Tsung-Yi Lin, Niki Parmar, Jonathon Shlens, Pieter Abbeel, and Ashish Vaswani. Bottleneck transformers for visual recognition. In *IEEE Conf. Comput. Vis. Pattern Recog.*, pages 16519–16529, 2021. 1, 3
- [65] Christian Szegedy, Sergey Ioffe, Vincent Vanhoucke, and Alexander A Alemi. Inception-v4, inception-resnet and the impact of residual connections on learning. In AAAI, 2017. 1, 2
- [66] Christian Szegedy, Wei Liu, Yangqing Jia, Pierre Sermanet, Scott Reed, Dragomir Anguelov, Dumitru Erhan, Vincent Vanhoucke, and Andrew Rabinovich. Going deeper with convolutions. In *IEEE Conf. Comput. Vis. Pattern Recog.*, pages 1–9, 2015. 1, 2
- [67] Christian Szegedy, Vincent Vanhoucke, Sergey Ioffe, Jon Shlens, and Zbigniew Wojna. Rethinking the inception architecture for computer vision. In *IEEE Conf. Comput. Vis. Pattern Recog.*, pages 2818–2826, 2016. 1, 2, 5
- [68] Mingxing Tan and Quoc Le. Efficientnet: Rethinking model scaling for convolutional neural networks. In *International Conference on Machine Learning (ICML)*, pages 6105–6114. PMLR, 2019. 1, 2, 3, 5
- [69] Mingxing Tan and Quoc Le. Efficientnetv2: Smaller models and faster training. In *International Conference on Machine Learning (ICML)*, pages 10096–10106. PMLR, 2021. 1, 2, 5
- [70] Mingxing Tan and Quoc V Le. Mixconv: Mixed depthwise convolutional kernels. arXiv preprint arXiv:1907.09595, 2019. 2, 6
- [71] Ilya O Tolstikhin, Neil Houlsby, Alexander Kolesnikov, Lucas Beyer, Xiaohua Zhai, Thomas Unterthiner, Jessica Yung, Andreas Steiner, Daniel Keysers, Jakob Uszkoreit, et al. Mlp-mixer: An all-mlp architecture for vision. Adv. Neural Inform. Process. Syst., 34, 2021. 3

- [72] Hugo Touvron, Piotr Bojanowski, Mathilde Caron, Matthieu Cord, Alaaeldin El-Nouby, Edouard Grave, Gautier Izacard, Armand Joulin, Gabriel Synnaeve, Jakob Verbeek, et al. Resmlp: Feedforward networks for image classification with data-efficient training. arXiv preprint arXiv:2105.03404, 2021. 3
- [73] Hugo Touvron, Matthieu Cord, Matthijs Douze, Francisco Massa, Alexandre Sablayrolles, and Hervé Jégou. Training data-efficient image transformers & distillation through attention. *arXiv preprint arXiv:2012.12877*, 2020. 1, 2, 5, 7
- [74] Hugo Touvron, Matthieu Cord, Alexandre Sablayrolles, Gabriel Synnaeve, and Hervé Jégou. Going deeper with image transformers. In *Int. Conf. Comput. Vis.*, pages 32– 42, 2021. 2, 5
- [75] Hugo Touvron, Andrea Vedaldi, Matthijs Douze, and Hervé Jégou. Fixing the train-test resolution discrepancy. arXiv preprint arXiv:1906.06423, 2019. 2
- [76] Ashish Vaswani, Prajit Ramachandran, Aravind Srinivas, Niki Parmar, Blake Hechtman, and Jonathon Shlens. Scaling local self-attention for parameter efficient visual backbones. arXiv preprint arXiv:2103.12731, 2021. 2
- [77] Ashish Vaswani, Noam Shazeer, Niki Parmar, Jakob Uszkoreit, Llion Jones, Aidan N Gomez, Łukasz Kaiser, and Illia Polosukhin. Attention is all you need. In Adv. Neural Inform. Process. Syst., pages 5998–6008, 2017. 2, 4
- [78] Wenhai Wang, Enze Xie, Xiang Li, Deng-Ping Fan, Kaitao Song, Ding Liang, Tong Lu, Ping Luo, and Ling Shao. Pyramid vision transformer: A versatile backbone for dense prediction without convolutions. In *Int. Conf. Comput. Vis.*, 2021. 1, 2
- [79] Xiaolong Wang, Ross Girshick, Abhinav Gupta, and Kaiming He. Non-local neural networks. In *IEEE Conf. Comput. Vis. Pattern Recog.*, pages 7794–7803, 2018. 3
- [80] Sanghyun Woo, Jongchan Park, Joon-Young Lee, and In So Kweon. Cbam: Convolutional block attention module. In *Eur. Conf. Comput. Vis.*, pages 3–19, 2018. 1, 2
- [81] Haiping Wu, Bin Xiao, Noel Codella, Mengchen Liu, Xiyang Dai, Lu Yuan, and Lei Zhang. Cvt: Introducing convolutions to vision transformers. In *Int. Conf. Comput. Vis.*, pages 22–31, 2021. 2
- [82] Tete Xiao, Yingcheng Liu, Bolei Zhou, Yuning Jiang, and Jian Sun. Unified perceptual parsing for scene understanding. In *Eur. Conf. Comput. Vis.*, pages 418–434, 2018. 8
- [83] Cihang Xie, Mingxing Tan, Boqing Gong, Jiang Wang, Alan L Yuille, and Quoc V Le. Adversarial examples improve image recognition. In *IEEE Conf. Comput. Vis. Pattern Recog.*, pages 819–828, 2020. 2
- [84] Enze Xie, Wenhai Wang, Zhiding Yu, Anima Anandkumar, Jose M Alvarez, and Ping Luo. Segformer: Simple and efficient design for semantic segmentation with transformers. *Adv. Neural Inform. Process. Syst.*, 34, 2021. 3
- [85] Saining Xie, Ross Girshick, Piotr Dollár, Zhuowen Tu, and Kaiming He. Aggregated residual transformations for deep neural networks. In *IEEE Conf. Comput. Vis. Pattern Recog.*, pages 1492–1500, 2017. 1, 2, 4

- [86] Weijian Xu, Yifan Xu, Tyler Chang, and Zhuowen Tu. Coscale conv-attentional image transformers. In Int. Conf. Comput. Vis., pages 9981–9990, 2021. 3
- [87] Chenglin Yang, Siyuan Qiao, Qihang Yu, Xiaoding Yuan, Yukun Zhu, Alan Yuille, Hartwig Adam, and Liang-Chieh Chen. Moat: Alternating mobile convolution and attention brings strong vision models. arXiv preprint arXiv:2210.01820, 2022. 5
- [88] Jianwei Yang, Chunyuan Li, and Jianfeng Gao. Focal modulation networks. *arXiv preprint arXiv:2203.11926*, 2022.
 5
- [89] Jianwei Yang, Chunyuan Li, Pengchuan Zhang, Xiyang Dai, Bin Xiao, Lu Yuan, and Jianfeng Gao. Focal selfattention for local-global interactions in vision transformers, 2021. 2
- [90] Tan Yu, Xu Li, Yunfeng Cai, Mingming Sun, and Ping Li. S2-mlp: Spatial-shift mlp architecture for vision. In *Win*ter Conference on Applications of Computer Vision, pages 297–306, 2022. 3
- [91] Li Yuan, Yunpeng Chen, Tao Wang, Weihao Yu, Yujun Shi, Zi-Hang Jiang, Francis E.H. Tay, Jiashi Feng, and Shuicheng Yan. Tokens-to-token vit: Training vision transformers from scratch on imagenet. In *Int. Conf. Comput. Vis.*, pages 558–567, October 2021. 2
- [92] Li Yuan, Qibin Hou, Zihang Jiang, Jiashi Feng, and Shuicheng Yan. Volo: Vision outlooker for visual recognition. *IEEE Trans. Pattern Anal. Mach. Intell.*, 2022. 1, 2
- [93] Sangdoo Yun, Dongyoon Han, Seong Joon Oh, Sanghyuk Chun, Junsuk Choe, and Youngjoon Yoo. Cutmix: Regularization strategy to train strong classifiers with localizable features. In *Int. Conf. Comput. Vis.*, pages 6023–6032, 2019. 5
- [94] Xiaohua Zhai, Alexander Kolesnikov, Neil Houlsby, and Lucas Beyer. Scaling vision transformers. arXiv preprint arXiv:2106.04560, 2021. 2
- [95] Hongyi Zhang, Moustapha Cisse, Yann N Dauphin, and David Lopez-Paz. mixup: Beyond empirical risk minimization. arXiv preprint arXiv:1710.09412, 2017. 5
- [96] Zhun Zhong, Liang Zheng, Guoliang Kang, Shaozi Li, and Yi Yang. Random erasing data augmentation. In AAAI, pages 13001–13008, 2020. 5
- [97] Bolei Zhou, Hang Zhao, Xavier Puig, Sanja Fidler, Adela Barriuso, and Antonio Torralba. Scene parsing through ade20k dataset. In *IEEE Conf. Comput. Vis. Pattern Recog.*, pages 633–641, 2017. 2, 7, 8, 9
- [98] Daquan Zhou, Qibin Hou, Yunpeng Chen, Jiashi Feng, and Shuicheng Yan. Rethinking bottleneck structure for efficient mobile network design. In *Eur. Conf. Comput. Vis.*, pages 680–697. Springer, 2020. 1
- [99] Daquan Zhou, Bingyi Kang, Xiaojie Jin, Linjie Yang, Xiaochen Lian, Zihang Jiang, Qibin Hou, and Jiashi Feng. Deepvit: Towards deeper vision transformer. *arXiv preprint arXiv:2103.11886*, 2021. 2, 7
- [100] Barret Zoph and Quoc V Le. Neural architecture search with reinforcement learning. arXiv preprint arXiv:1611.01578, 2016. 2