Background-Mixed Augmentation for Weakly Supervised Change Detection

Rui Huang¹, Ruofei Wang¹, Qing Guo^{2,3}*, Jieda Wei¹, Yuxiang Zhang¹, Wei Fan¹, Yang Liu^{4,5}

¹ School of Computer Science and Technology, Civil Aviation University of China, China

² IHPC, Agency for Science, Technology and Research, Singapore

³ CFAR, Agency for Science, Technology and Research, Singapore

⁴ Zhejiang Sci-Tech University, China
 ⁵ Nanyang Technological University, Singapore

{rhuang, yxzhang, wfan}@cauc.edu.cn, {rf_wang, jdwei1}@yeah.net, tsingqguo@ieee.org, yangliu@ntu.edu.sg

Abstract

Change detection (CD) is to decouple object changes (i.e., object missing or appearing) from background changes (i.e., environment variations) like light and season variations in two images captured in the same scene over a long time span, presenting critical applications in disaster management, urban development, etc. In particular, the endless patterns of background changes require detectors to have a high generalization against unseen environment variations, making this task significantly challenging. Recent deep learning-based methods develop novel network architectures or optimization strategies with paired-training examples, which do not handle the generalization issue explicitly and require huge manual pixel-level annotation efforts. In this work, for the first attempt in the CD community, we study the generalization issue of CD from the perspective of data augmentation and develop a novel weakly supervised training algorithm that only needs image-level labels. Different from general augmentation techniques for classification, we propose the background-mixed augmentation that is specifically designed for change detection by augmenting examples under the guidance of a set of background changing images and letting deep CD models see diverse environment variations. Moreover, we propose the augmented & real data consistency loss that encourages the generalization increase significantly. Our method as a general framework can enhance a wide range of existing deep learning-based detectors. We conduct extensive experiments in two public datasets and enhance four state-of-the-art methods, demonstrating the advantages of our method. We release the code at https://github.com/tsingqguo/bgmix.

1 Introduction

Change detection (CD) is to segment object changes (*i.e.*, object missing or appearing) from background changes (*i.e.*, environment variations) like light and season variations in two images captured in the same scene with a long time span (See examples shown in Fig. 1), presenting critical applications in the disaster management (Sublime and Kalinicheva 2019), urban development (Lee et al. 2021), resource monitoring, and utilization (Ye et al. 2021), and visual surveillance (Goyette et al. 2012), *etc*.

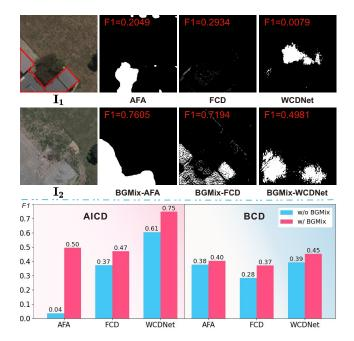


Figure 1: Comparison of three SOTA methods with/without our BGMix. Clearly, BGMix improves the three methods with significant F1 increases on both AICD dataset (Bourdis, Marraud, and Sahbi 2011) and BCD dataset (Ji, Wei, and Lu 2018), presenting more accurate segmentation results.

Change detection is still challenging and far from real-world applications due to the complex and unknown environment variations. For example, in Fig. 1, there exist various differences on the lawn (e.g., color and density differences) between two images, which should be identified as background changes and not be segmented. Nevertheless, the state-of-the-art (SOTA) method WCDNet (Andermatt and Timofte 2021) focuses on the lawn variations while missing the desired object changes (i.e., the disappearance of a building). Other environment variations like season and illumination variations cause similar issues. The endless patterns of background changes require detectors to have a high generalization against unseen environment variations.

In recent years, a series of network architectures are de-

^{*}Qing Guo is the corresponding author: tsingqguo@ieee.org. Copyright © 2023, Association for the Advancement of Artificial Intelligence (www.aaai.org). All rights reserved.

signed with convolutional (Zhang et al. 2021; Zheng et al. 2021) and transformer layers (Hao Chen and Shi 2021; Bandara and Patel 2022) to extract effective features to represent the changes. Although achieving impressive progress, they do not handle the generalization issue explicitly and usually require huge pixel-level annotation efforts. The weakly supervised strategy is an effective solution to alleviate the pixel-level annotation efforts (Andermatt and Timofte 2021; Wu, Du, and Zhang 2023; Ru et al. 2022). However, without pixel-level supervision, change detectors suffer from low detection accuracy due to complex background changes. The root reason for this dilemma is the training data does not cover diverse environment variations.

In this work, for the first attempt in the CD community, we study the generalization issue from the perspective of data augmentation and develop a novel weakly supervised algorithm that only needs image-level labels. Different from general augmentation methods for classification, we propose the background-mixed augmentation that is specifically designed for change detection by augmenting examples under the guidance of a set of background images and letting targeted deep models see diverse background changes. Moreover, we propose the augmented & real data consistency loss that encourages the high generalization significantly. Our method as a general framework can enhance a wide range of existing deep learning-based detectors. As presented in Fig. 1, with our augmentation method, the performance of three change detectors is improved with large margins. Our contributions can be summarized as follows:

- We study the generalization issue of the CD from the data augmentation perspective and propose a novel weakly supervised change detection method denoted as BGMix.
- We propose a *background-mixed augmentation* that is costumed for change detection and *augmented & real data consistency loss* to encourage the generalization.
- We conduct extensive experiments in two public datasets and enhance four state-of-the-art methods, demonstrating the advantages of our method.

2 Related Work

Change detection methods. Conventional change detection methods are based on simple algebraic methods, such as gradient (Di Stefano, Mattoccia, and Mola 2003), change vector analysis (CVA) (Malila 1980) and thresholding (Rosin 1998). A simple strategy cannot deal with background change noises. More complex models are introduced such as Markovian data fusion (Moser, Angiati, and Serpico 2011) and dictionary learning (Gong et al. 2016a). To obtain a high-quality CD, (Feng et al. 2015) and (Stent et al. 2016) also propose image alignment and lighting correction before CD. With the development of deep learning, different deep models are introduced into CD, such as restricted Boltzmann machine (RBM) (Gong et al. 2016b), CNN (Ding et al. 2016), GAN (Kousuke, Kanji, and Takuma 2017; Gong et al. 2017), RCNN (Mou, Bruzzone, and Zhu 2019), LSTM (Lyu, Lu, and Mou 2016), and Transformer (Hao Chen and Shi 2021). Compared with RBM and GAN, it is easier to design variant CNN-based network architectures for CD. A

representative network, ADCDnet (Huang et al. 2020) proposes to use absolute difference features of multiscale convolutional layers for CD. To extract more effective features, position- and channel-correlated attentions are incorporated into CD by Zhang et al. (Zhang et al. 2021). The current trend is using transformers for CDs. ChangeFormer (Bandara and Patel 2022) unifies hierarchically structured transformer encoder with Multi-Layer Perception (MLP) decoder in Siamese network architecture to render multi-scale longrange details for CD. The success of the above deep change detectors is due in large part to a huge number of pixel-level labeled images. However, the existing CD datasets cannot contain all situations of environment changes, which limits the generalization ability of the recent change detectors.

Weakly supervised detection methods. The weakly supervised method is an effective way to conquer the needs of pixel-level data. Weakly Supervised Change Detection (WSCD) aims to detect pixel-level changes by using the image-level labels (Khan et al. 2017; Krähenbühl and Koltun 2011). Sakurada et al. (Sakurada, Shibuya, and Wang 2020) divide the semantic change detection to change detection and semantic segmentation and do not need the semantic change annotations. Andermatt et al. (Andermatt and Timofte 2021) design a custom remapping block and employ a CRF-RNN to refine the change mask. Kalita et al. (Kalita, Karatsiolis, and Kamilaris 2021) combine the PCA and Kmeans algorithm to predict changes from the image difference generated by a Siamese network. With the assumption that changed image pairs can be discriminated as unchanged image pairs by masking out change regions, Wu et al. (Wu, Du, and Zhang 2023) propose a generative adversarial network (GAN) to detect changes. Similar to fully supervised CD, WSCD also suffers from the low generalization issue. The root reason for this dilemma is that the training data cannot contain various environmental changes.

Data augmentation techniques. Data augmentation is an effective solution to improve the generalization capability of deep models. Cutout (DeVries and Taylor 2017) randomly masks out square regions of images to regularize the network training. Random erasing (Zhong et al. 2020) replaces the pixels with random intensities of a randomly selected rectangle region. Cutout or random erasing might result in information loss. Then, CutMix (Yun et al. 2019) cuts patches and pastes them among the training images. Later works pay more attention to mixing, such as MixUp (Huang, Zhang, and Zhang 2020), Aug-Mix (Hendrycks* et al. 2020), SnapMix (Huang, Wang, and Tao 2021), AlignMixup (Venkataramanan et al. 2022) etc. Compared with random cropping, SuperMix (Dabouei et al. 2021) and KeepAugment (Gong et al. 2021) preserve the informative regions (i.e. salient regions). AutoAugment (Cubuk et al. 2018) automatically searches augmentation policies in a predefined search space. Deeprepair (Yu et al. 2021) employs the style transformation to use some failure examples for augmentation guidance. There are also augmentation methods for other tasks like deraining (Guo et al. 2021) and night2day transformation (Fu et al. 2021). Existing data augmentation techniques are not suitable for change detection. CD is to decouple object changes from environ-




Figure 2: Comparison of augmented examples between the AugMix and BGMix. AugMix will transform the whole image pixels randomly, while BGMix can effectively mix the background noise (*i.e.*, cars, buildings) with change regions. We use a state-of-the-art method (*i.e.*, WCDNet (Andermatt and Timofte 2021)) to study the effect of BGMix, and change regions are pointed by the red arrows.

mental changes. A good data augmentation method for CD should not only simulate the object changes but also simulate various environment changes.

3 Problem Formulation and Motivation

Given two images I_1 and I_2 that are captured in the same scene with a long time span, the change detection task is to identify object changes in the two images. For example, when an object in I_1 disappears in I_2 , a CD method is desired to output a binary map (*i.e.*, C) where the missed object region is identified as one and other positions are assigned zero. Recent deep learning-based methods formulate this task as an image2image mapping task via a convolution neural network (CNN) (Lei et al. 2020), *e.g.*,

$$\mathbf{C} = \phi_{\theta}(\mathbf{I}_1, \mathbf{I}_2) \tag{1}$$

where $\phi_{\theta}(\cdot)$ is the CNN and θ denotes its parameters. The tensor C denotes the predicted changing mask. A straightforward implementation is to train the network via paired training examples, *i.e.*, $\mathcal{T}_{\text{train}} = \{ < \mathbf{I}_1, \mathbf{I}_2, \mathbf{C}_{\text{gt}} > \}$ via loss functions like binary cross-entropy, mean squared error (MSE), or L_1 , where \mathbf{C}_{gt} denotes the ground truth of the example. However, there are two limitations preventing such a solution for real-world applications: $\mathbf{0}$ it requires laborious human efforts to label the pixel-wise ground truth, which can hardly construct large-scale datasets and the potential labeling noise might affect the model training. $\mathbf{0}$ the training strategy does not consider the generalization to unseen environment changes (*i.e.*, background variance) that have diverse patterns in different images.

An alternative learning method is the weak supervision based on the generative adversarial network (GAN) with image-level labels (Wu, Du, and Zhang 2023) that only indicates whether an image pair contains object changes or not. Specifically, we use a CD model to predict the changing mask of an image pair, and then crop the changing regions from the image pair. After that, we can feed the cropped image pair to a discriminator that estimates whether object changes remain. Intuitively, when the changes are previously

identified by the CD model and removed, the cropped image pair would not contain any object changes.

Although effective, existing weakly supervised change detection methods neglect the potential environment changes within a long time span, which might be caused by light variation, season variation, weather variation, etc. As a result, they easily generate obvious detection errors on unseen background variations. We take the recent weakly supervised change detection method as an example and use it to handle different image pairs. As shown in Fig. 2, the method can get accurate detection results when the background changes are minor (See the first case in Fig. 2) but produce obvious errors when the background changes have obvious color shifting (e.g., the second case.) Existing data augmentations (e.g., AugMix (Hendrycks* et al. 2020)) for image classification change the whole images at a time and present less effectiveness on background enrichment.

4 Methodology

4.1 Overview

To address the limitations, we propose a background-mixed augmentation (BGMix) to train a deep model (*i.e.*, $\phi_{\theta}(\cdot)$) for change detection in a weakly supervised way. Before going to the main process, we first detail the required inputs:

- Weakly supervised training set \mathcal{T}_{train} . We require a training dataset (i.e., $\mathcal{T}_{train} = \{ < \mathbf{I}_1, \mathbf{I}_2 > \}^T \}$) with T examples and image-level labels. We name it a weakly supervised training dataset since we only know whether there exist object changes between \mathbf{I}_1 and \mathbf{I}_2 and do not require the pixel-wise annotations.
- Background-guided set B. We collect N image pairs where each image pair (e.g., < B₁, B₂ >) only contains background changes without any object changes. We denote the set as background-guided set, i.e., B = {< B₁, B₂ >}^N (See Fig. 3 for three background changing images as examples). These background pairs have distinct appearances and are used to enrich the potential background changing patterns in the training examples.

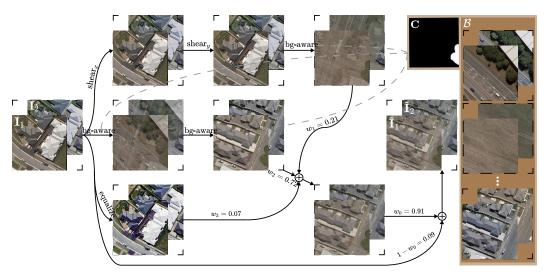


Figure 3: Pipeline of the background-mixed augmentation introduced in Sec. 4.2. 'bg-aware' denotes the background-aware augmentation operation (See Sec. 4.2) taking the background pair and the changing mask as inputs.

• Augmentation operation set \mathcal{O} . We set an operation set $\mathcal{O} = \{o_1, \dots, o_M\}$ that contains M augmentation operations. Each operation is used to transform the image pair $\langle \mathbf{I}_1, \mathbf{I}_2 \rangle$ to a novel one (i.e., $\langle \mathbf{I}_1^{o_j}, \mathbf{I}_2^{o_j} \rangle$), e.g.,

$$\mathbf{I}_1^{\mathbf{o}_j}, \mathbf{I}_2^{\mathbf{o}_j} = \mathbf{o}_i(\mathbf{I}_1, \mathbf{I}_2, \alpha_i), \tag{2}$$

where α_j denotes the operation-related parameters. For example, if we set the jth $o_j(\cdot)$ as the translation operation, α_j means the shifting distance and direction of the two images and the output images (i.e., $\mathbf{I}_1^{o_j}$ and $\mathbf{I}_2^{o_j}$) are the shifted counterparts of the input images. Beyond the simple geometry augmentations like translation, we propose a specific operation (i.e., background-aware augmentation operation) in Sec. 4.2 for the CD task, which helps the CD models see different background changes.

Intuitively, BGMix aims to utilize the background-guided set \mathcal{B} , the predicted changing mask \mathbf{C} , and the image pair with \mathbf{I}_1 and \mathbf{I}_2 to generate new image pairs with diverse background patterns. As a result, the targeted CNN can see different background interference, and then its generalization could be enhanced.

During the training process, we have a model ϕ_{θ} updated at the previous iteration and sample a training example (*e.g.*, $<\mathbf{I}_1,\mathbf{I}_2>$) from $\mathcal{T}_{\text{train}}$. Then, we can extract a changing mask by $\mathbf{C}=\phi_{\theta}(\mathbf{I}_1,\mathbf{I}_2)$. After that, we use the proposed augmentation strategy to generate an augmented image pair $<\tilde{\mathbf{I}}_1,\tilde{\mathbf{I}}_2>$ as detailed in Sec. 4.2 with the pipeline shown in Fig. 3. Finally, we propose novel loss functions (*i.e.*, augmented & real data consistency loss) in Sec. 4.3 to encourage the CNN to predict similar results across the original image pairs and background-augmented image pairs. We also detail the whole process in Sec. 4.4 with Algorithm 1.

4.2 Background-mixed Augmentation

Background-aware augmentation operation. We augment a training example (eg, $<\mathbf{I}_1,\mathbf{I}_2>$) by enriching the background changes between the image pair. Instead of the common augmentations like translation or zooming, we use the collected background-guided set (i.e., \mathcal{B}) to replace the

original background of the input image pair according to the changing mask C. Specifically, we first sample a background pair (i.e., $< B_1, B_2 >$) from the background-guided dataset (i.e., \mathcal{B}) randomly, and then we transform the input image pair with

$$\mathbf{I}_{1}^{o_{j}}, \mathbf{I}_{2}^{o_{j}} = o_{j}(\mathbf{I}_{1}, \mathbf{I}_{2}, \alpha_{j} = \{\mathbf{B}_{1}, \mathbf{B}_{2}, \mathbf{C}\}),$$
 (3)

which can be detailed as

$$\mathbf{I}_{1}^{o_{j}} = \operatorname{Rep}(\mathbf{I}_{1}, \mathbf{B}_{1}, \mathbf{C}) = \mathbf{I}_{1} \odot \mathbf{C} + \mathbf{B}_{1} \odot (1 - \mathbf{C}), \quad (4)$$

$$\mathbf{I}_{2}^{o_{j}} = \operatorname{Rep}(\mathbf{I}_{2}, \mathbf{B}_{2}, \mathbf{C}) = \mathbf{I}_{2} \odot \mathbf{C} + \mathbf{B}_{2} \odot (1 - \mathbf{C}), \quad (5)$$

where ' \odot ' is the element-wise multiplication. The function $\text{Rep}(\mathbf{I}_1, \mathbf{B}_1, \mathbf{C})$ is to replace the region in \mathbf{I}_1 indicated by $(1-\mathbf{C})$ with the corresponding region in \mathbf{B}_1 . Note that, compared to common augmentation operations, the above method changes the background region of the image pair while maintaining the object changing region, leading to new image pairs with different background changes.

Augmentation strategy (i.e., Line 1-11 in Algorithm 1). Inspired by recent augmentation methods for classification (Hendrycks* et al. 2020), we conduct multi-depth random augmentations on the image pair to guarantee the diversity of background variations. Specifically, we set K augmentation paths. For each patch, we first sample three operations for \mathcal{O} (See Line 5 in Algorithm 1) and stack them to construct new operations (See Line 6 in Algorithm 1). Then, we randomly sample one operation from the newly constructed operations, which is used to augment the input image pair $\mathbf{I}_1, \mathbf{I}_2$ with the \mathcal{B} and change mask \mathbf{C} and get a new image pair. To conduct K times augmentation, we get K new image pairs that are mixed with randomly sampled weights (See Line 3 in Algorithm 1). Finally, the mixed image pair is further blended with the original input (See Line 9 in Algorithm 1) and get the final output, i.e., $\langle \tilde{\mathbf{I}}_1, \tilde{\mathbf{I}}_2 \rangle$.

4.3 Augmented & Real Data Consistency Loss

Intuitively, the CNN for change detection is desired to predict the same results between augmented image pairs (i.e.,

Algorithm 1: Learning CD models via BGMix

Input: $\phi_{\theta}(\cdot)$, Loss function \mathcal{L}_{con} , Training dataset

```
\mathcal{T}_{\text{train}} = \{\langle \mathbf{I}_1, \mathbf{I}_2 \rangle\}, \text{Background-guided set}
                  \mathcal{B}, Operation set \mathcal{O}={background-aware
                  operation, rot, shear, trans, equalize, and
                  maximum epoch number (i.e., MaxIters).
    Output: Trained CD model \phi_{\theta}(\cdot).
 1 Function BGMix (\mathcal{B}, \mathbf{I}_1, \mathbf{I}_2, \mathbf{C}):
            Initialize two empty maps \langle \hat{\mathbf{I}}_1, \hat{\mathbf{I}}_2 \rangle;
 2
           Sample mixing weights
 3
              (w_1, w_2, \ldots, w_K) \sim \text{Dirichlet};
           for i = 1 to K do
 4
                  Sample operations (o_1, o_2, o_3) \sim \mathcal{O};
 5
                  Combine via o_{12} = o_2 o_1 and o_{123} = o_3 o_2 o_1;
 6
                  Sample o \sim \{o_1, o_{12}, o_{123}\};
 7
 8
                  \mathbf{I}_1 + = w_i \mathbf{o}(\mathbf{I}_1, \mathcal{B}, \mathbf{C}), \, \mathbf{I}_2 + = w_i \mathbf{o}(\mathbf{I}_2, \mathcal{B}, \mathbf{C});
           Sample a blending weight w_0 \sim \text{Beta};
           return \{\tilde{\mathbf{I}}_i = w_0 \mathbf{I}_i + (1 - w_0) \tilde{\mathbf{I}}_i | j \in \{1, 2\}\};
10
11 End function:
12 for t = 1 to MaxIters do
            Sample an image pair via < \mathbf{I}_1, \mathbf{I}_2 > \sim \mathcal{T}_{\text{train}};
13
            Perform \mathbf{C} = \phi_{\theta}(\mathbf{I}_1, \mathbf{I}_2);
14
            Generate an augmented image pair via
15
              <\tilde{\mathbf{I}}_{1},\tilde{\mathbf{I}}_{2}>= BGMix(\mathcal{B},\mathbf{I}_{1},\mathbf{I}_{2},\mathbf{C});
           Sample a background pair < \mathbf{B}_1, \mathbf{B}_2 > \sim \mathcal{B};
16
           Generate < \mathbf{I}'_1, \mathbf{I}'_2 >, < \tilde{\mathbf{I}}'_1, \tilde{\mathbf{I}}'_2 >, < \mathbf{B}'_1, \mathbf{B}'_2 > \&
17
              <\tilde{\bf B}_1', \tilde{\bf B}_2'> {\rm via}\ {\rm Eq.}\ (7), {\rm and}\ (8);
            Perform \tilde{\mathbf{C}} = \phi_{\theta}(\tilde{\mathbf{I}}_1, \tilde{\mathbf{I}}_2), \mathbf{C}' = \phi_{\theta}(\mathbf{B}_1, \mathbf{B}_2);
18
           Calculate loss function via Eq. (13);
19
20
           Do back-propagation and update \phi_{\theta};
```

< $\tilde{\mathbf{I}}_1, \tilde{\mathbf{I}}_2, l>$) with different backgrounds and the original image pairs (*i.e.*, < $\mathbf{I}_1, \mathbf{I}_2, l>$). We propose the augmented & real data consistency loss to encourage this property explicitly, which contains five parts.

First, we want to encourage the perception similarity between $<\mathbf{I}_1^i,\mathbf{I}_2^i>$ and $<\tilde{\mathbf{I}}_1^i,\tilde{\mathbf{I}}_2^i>$ as the first loss function, i.e.,

$$\mathcal{L}_{con1} = \Phi(\mathbf{I}_1, \mathbf{I}_2, \tilde{\mathbf{I}}_1, \tilde{\mathbf{I}}_2)$$

= 1 - Cos(\psi([\mathbf{I}_1, \mathbf{I}_2]), \psi([\mathbf{I}_1, \mathbf{I}_2])) (6)

where ' $[\cdot]$ ' is the concatenation operation, ' $\psi(\cdot)$ ' means the pre-trained VGG16 network for the perception feature extraction, and ' $Cos(\cdot)$ ' is the cosine similarity function. The hyper-parameter λ_1 is to weight the consistency loss. The intuitive idea behind this loss is that the two image pairs $\langle \mathbf{I}_1, \mathbf{I}_2 \rangle$ and $\langle \tilde{\mathbf{I}}_1, \tilde{\mathbf{I}}_2 \rangle$ should contain the same object changes if the predicted mask \mathbf{C} is accurate. For example, if \mathbf{C} mislabels the change pixels between \mathbf{I}_1 and \mathbf{I}_2 as unchanged pixels, $[\mathbf{I}_1, \mathbf{I}_2]$ and $[\tilde{\mathbf{I}}_1, \tilde{\mathbf{I}}_2]$ would present distinct appearance on the foreground change regions since the latter image pair is produced according to the \mathbf{C} (See Eq. (4)).

Second, to further allow the CNN to be robust to different background changes, we randomly sample a background

pair < $\mathbf{B}_1, \mathbf{B}_2 >$ from the set \mathcal{B} . Then, we use it to replace the backgrounds of < $\mathbf{I}_1, \mathbf{I}_2 >$ and get a new image pair by

$$\mathbf{I}_1' = \operatorname{Rep}(\mathbf{I}_1, \mathbf{B}_1, \mathbf{C}), \mathbf{I}_2' = \operatorname{Rep}(\mathbf{I}_2, \mathbf{B}_2, \mathbf{C}), \tag{7}$$

where the function $\operatorname{Rep}(\cdot)$ is the same with one defined in Eq. (4). Moreover, we can synthesize a new background pair by pasting the background regions in the $\langle \mathbf{I}_1, \mathbf{I}_2 \rangle$ to the corresponding positions in $\langle \mathbf{B}_1, \mathbf{B}_2 \rangle$. Then, we can get a new background pair like Eq. (7), *i.e.*,

$$\label{eq:B2} \mathbf{B}_1' = \text{Rep}(\mathbf{B}_1, \mathbf{I}_1, \mathbf{C}), \\ \mathbf{B}_2' = \text{Rep}(\mathbf{B}_2, \mathbf{I}_2, \mathbf{C}). \tag{8}$$
 Intuitively, if \mathbf{C} localizes object changes accurately, <

Intuitively, if C localizes object changes accurately, $< I_1, I_2 >$ and $< I'_1, I'_2 >$ should present the same perceptions, similar on $< B_1, B_2 > \& < B'_1, B'_2 >$, and we have

$$\mathcal{L}_{con2} = \Phi(\mathbf{I}_1, \mathbf{I}_2, \mathbf{I}_1', \mathbf{I}_2') + \Phi(\mathbf{B}_1, \mathbf{B}_2, \mathbf{B}_1', \mathbf{B}_2')$$
 (9) where $\Phi(\cdot)$ is the same as the function in Eq. (6).

Third, we encourage the background replacement while utilizing the low area rate prior of object changes, that is,

$$\mathcal{L}_{\text{con3}} = \sum_{i=1}^{2} (1 - \text{SSIM}(\mathbf{I}_i, \mathbf{I}_i') - L_1(\mathbf{I}_i, \mathbf{I}_i')), \quad (10)$$

where $SSIM(\cdot)$ is the structure similarity loss. Minimizing the above loss function leads to two results according to the Eq. (7): • More background contexts from the background pair are embedded and it benefits the augmentation. • The object changes in an image pair are usually small and take a low area rate in the whole image (See Fig. 2). The proposed loss function makes use of this prior to encouraging small change areas in C.

Fourth, we further employ two discriminators as adversarial losses to encourage the CNN $\phi_{\theta}(\cdot)$ to produce accurate change masks. Intuitively, if the change mask C identifies the change regions accurately, the discriminators cannot distinguish $<\mathbf{I}_1',\mathbf{I}_2'>$ from $<\mathbf{I}_1,\mathbf{I}_2>$, and $<\mathbf{B}_1',\mathbf{B}_2'>$ from $<\mathbf{B}_1,\mathbf{B}_2>$, respectively. Specifically, the loss function could be represented as

$$\begin{split} \mathcal{L}_{con4} &= log(D_1(\mathbf{I}_1, \mathbf{I}_2)) + log(1 - D_1(\mathbf{I}_1', \mathbf{I}_2')) \\ &+ log(D_2(\mathbf{B}_1, \mathbf{B}_2)) + log(1 - D_2(\mathbf{B}_1', \mathbf{B}_2')), \quad (11) \end{split}$$

where D_1 and D_2 are the two discriminators. It will be minimized when the function $\phi_{\theta}(\cdot)$ can detect the C accurately, which means the synthesized image pairs in Eq. (7) and Eq. (8) are close to realistic image pairs $<\mathbf{I}_1,\mathbf{I}_2>$ and $<\mathbf{B}_1,\mathbf{B}_2>$ that discriminators can not distinguish them.

Finally, to suppress the potential predicting errors caused by background changes, we set a loss function to encourage $\phi_{\theta}(\cdot)$ to predict an all-zero mask when we take a background pair as inputs, *i.e.*,

$$\mathcal{L}_{\text{con5}} = L_2(\phi_{\theta}(\mathbf{B_1}, \mathbf{B_2}), \mathbf{0}) \tag{12}$$

where 0 is an all zero tensor. With all the above loss functions, we get the final loss function to optimize the CNN, *i.e.*.

$$\mathcal{L} = \lambda_1 \mathcal{L}_{con1}(\mathbf{I}_1, \mathbf{I}_2, \tilde{\mathbf{I}}_1, \tilde{\mathbf{I}}_2) + \mathcal{L}_{con}(\mathbf{I}_1, \mathbf{I}_2, \mathbf{B}_1, \mathbf{B}_2),$$

+ $\mathcal{L}_{con}(\tilde{\mathbf{I}}_1, \tilde{\mathbf{I}}_2, \mathbf{B}_1, \mathbf{B}_2),$ (13)

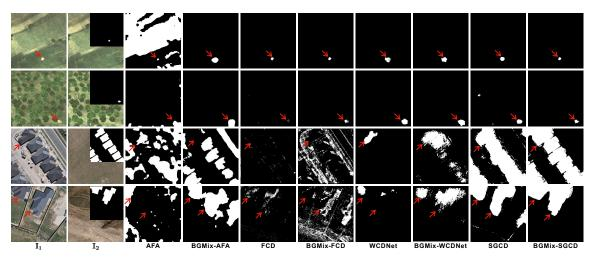


Figure 4: Visual comparison of CD results detected by different methods with and without BGMix. The change objects are marked out by the red arrows.

where $\mathcal{L}_{con}(\mathbf{I}_1, \mathbf{I}_2, \mathbf{B}_1, \mathbf{B}_2)$ is defined as, *i.e.*,

$$\mathcal{L}_{con} = \lambda_2 \mathcal{L}_{con2} + \lambda_3 \mathcal{L}_{con3} + \lambda_4 \mathcal{L}_{con4} + \lambda_5 \mathcal{L}_{con5}.$$
 (14)

and $\{\lambda_i\}$ are to balance different terms. The last term of Eq. (13) is to utilize the \mathcal{L}_{con} on $(\tilde{\mathbf{I}}_1, \tilde{\mathbf{I}}_2, \mathbf{B}_1, \mathbf{B}_2)$, that is, we can conduct the same operations and loss functions from Eq. (7) to Eq. (12) on the augmented image pair $<\tilde{\mathbf{I}}_1, \tilde{\mathbf{I}}_2>$ by producing $<\tilde{\mathbf{I}}_1', \tilde{\mathbf{I}}_2'>$, and $<\tilde{\mathbf{B}}_1', \tilde{\mathbf{B}}_2'>$ via Eq. (7), and (8), and calculating corresponding loss functions.

4.4 Learning Algorithm

Algorithm (i.e., Line 12-20 in Algorithm 1). At the t iteration during training, we sample an image pair from the training dataset $\mathcal{T}_{\text{train}}$ and perform the change detection via $\phi_{\theta}(\cdot)$ (See Line 14 in Algorithm 1). Then, we generate an augmented image pair via the BGMix function. After that, we calculate the loss functions defined in Sec. 4.3 (See Line 16-20 in Algorithm 1) and update the model parameters.

Implementation details. We set the number of augmentation paths K to 4 and the augmentation operation set \mathcal{O} with eight kinds of operations, *i.e.*, $\mathcal{O}=\{$ background-aware operation, auto contrast, equalize, posterize, rotate, solarize, shear, translate $\}$. The hyper-parameters λ_1 , λ_2 , λ_3 , λ_4 and λ_5 are set to 1, 1, 5, 1 and 0.01 for AICD, and 1, 1, 3, 1 and 0.01 for BCD, respectively. The proposed method is implemented with Pytorch (Paszke et al. 2019). All experiments in the subsequent section are conducted on a 24GB RTX3090 GPU. We use SGD to optimize the network parameters. The batch size, learning rate, and momentum are set to 4, 1e-4, and 0.5, respectively. The largest iteration number is 100k.

5 Experimental Results

Due to the space limitation, we report more analysis results in the supplementary material including visualization results, ablation study of BGMix, *etc*.

5.1 Setup

Baselines. We use BGMix to enhance four change detection methods, *i.e.*, AFA (Ru et al. 2022), FCD (Wu, Du, and Zhang 2023), WCDNet (Andermatt and Timofte 2021), and

SG (Zhao, Shang, and Lu 2021), and compare with three SOTA data augmentation methods, *i.e.*, CutMix (Yun et al. 2019), MixUp (Huang, Zhang, and Zhang 2020) and Aug-Mix (Hendrycks* et al. 2020).

FCD and WCDNet are two SOTA weakly supervised change detectors. AFA is a weakly supervised segmentation method that has excellent performance on semantic segmentation tasks. We modify the single-image input of AFA into double-image input to make it suitable for CD tasks. SG is a SOTA weakly supervised defocus blur detection method via dual adversarial discriminators. We modify the architecture of SG for change detection by changing the input and output layers. This variant is named SGCD. Details can be found in the supplementary material.

Datasets. We conduct the experiments on two widely used remote sensing CD datasets, *i.e.* AICD (Bourdis, Marraud, and Sahbi 2011) and BCD (Ji, Wei, and Lu 2018). AICD (Bourdis, Marraud, and Sahbi 2011) has 1000 aerial image pairs with the resolution of 800×600 . We randomly select 900 image pairs as the training dataset and the rest for testing. For facilitating the training and inference, all images are cropped with 256×256 by sliding window manner without overlap except at the image boundaries. Following (Chen, Li, and Shi 2021), we paste the changes cropped from changing image pair onto the background image pairs to balance the ratio of the changing and background image pairs. After pasting, we obtain 8103 and 903 training and testing image pairs, respectively.

BCD (Ji, Wei, and Lu 2018) is constructed based on a high-resolution image pair with 32507×15354 . We crop the image pairs having a resolution of 256×256 with a sliding window manner from the high-resolution image pair. We randomly select 90% from the cropped image pairs as the training dataset and the left is used as the testing set.

Note that, we follow the setups of BYOL (Grill et al. 2020) and adopt random flip and color distortion to enrich the training examples of the two training datasets (*i.e.*, AICD and BCD). After this operation, the ratio of changing image pairs to background images in each training dataset is about to 1 : 1. Finally, we obtain 24309 and 2709 training and testing image pairs for AICD, and 15570 and 1728 train-

Table 1: Quantitative comparison of the WSCD methods with different state-of-the-art data augmentation methods on AICD and BCD. The best results are marked in **bold**.

Method		AICD			BCD		
Method	F1	OA	IoU	F1	OA	IoU	
AFA (Ru	AFA (Ru et al. 2022)						
w/o Aug	0.037	0.799	0.017	0.379	0.651	0.212	
AugMix	0.327	0.960	0.195	0.315	0.527	0.168	
CutMix	0.172	0.982	0.092	0.284	0.451	0.151	
MixUp	0.375	0.951	0.229	0.262	0.349	0.136	
BGMix	0.496	0.988	0.324	0.405	0.701	0.243	
FCD (Wu	, Du, and	l Zhang	2023)				
w/o Aug	0.373	0.995	0.210	0.285	0.826	0.150	
AugMix	0.421	0.989	0.223	0.269	0.792	0.142	
CutMix	0.298	0.993	0.176	0.305	0.791	0.171	
MixUp	0.310	0.827	0.189	0.357	0.801	0.211	
BGMix	0.470	0.993	0.317	0.371	0.813	0.223	
WCDNet	(Andern	natt and	Timofte 2	2021)			
w/o Aug	0.605	0.993	0.430	0.393	0.823	0.221	
AugMix	0.247	0.994	0.141	0.031	0.810	0.014	
CutMix	0.579	0.992	0.407	0.006	0.869	0.003	
MixUp	0.050	0.995	0.021	0.160	0.529	0.054	
BGMix	0.749	0.996	0.521	0.453	0.835	0.276	
SGCD (Zhao, Shang, and Lu 2021)							
w/o Aug	0.771	0.997	0.612	0.431	0.559	0.233	
AugMix	0.712	0.995	0.546	0.297	0.796	0.136	
CutMix	0.747	0.996	0.586	0.358	0.470	0.200	
MixUp	0.576	0.996	0.440	0.259	0.174	0.171	
BGMix	0.854	0.998	0.736	0.624	0.844	0.427	

ing and testing image pairs for BCD, respectively. All compared data augmentation methods are used to further augment these training examples with their own augmentation strategies and loss functions.

Evaluation Metrics. We adopt F1-score (F1), overall accuracy (OA), and Intersection over Union (IoU) as the metrics for evaluation.

5.2 Comparison of Data Augmentations

Table 1 shows the results of different WSCD methods with the state-of-the-art data augmentation methods on AICD and BCD datasets. Based on the table, we have the following observations. • The compared data augmentation methods have different effects for different CD methods and datasets. Specifically, among the compared methods, MixUp achieves the highest F1 and IoU improvements for AFA and FCD on AICD and BCD, respectively. AugMix achieves the highest F1 and IoU improvements for FCD on AICD. 2 Not all data augmentation methods can improve the performance of the change detectors. The F1 score of FCD with CutMix is 0.298 on AICD, which is lower than the F1 score (0.373) without data augmentation. On AICD and BCD, none of the state-ofthe-art data augmentation methods improves the detection performance of WCDNet. Our BGMix achieves the highest performance improvements for all the change detectors on both datasets. On AICD, BGMix improves F1 scores of AFA, FCD, WCDNet and SGCD to 0.496, 0.470, 0.749 and

Table 2: Ablation study of augmented & real data consistency loss with SGCD on AICD and BCD. The best results are marked in **bold**.

Dataset	Method	F1	OA	IoU
	w/o \mathcal{L}_{con1}	0.635	0.992	0.449
	w/o \mathcal{L}_{con2}	0.019	0.994	0.009
AICD	w/o \mathcal{L}_{con3}	0.641	0.993	0.454
	w/o $\mathcal{L}_{\mathrm{con4}}$	0.818	0.998	0.674
	w/o \mathcal{L}_{con5}	0.849	0.998	0.724
	$\mathcal{L}_{ ext{con}}$	0.854	0.998	0.736
	w/o \mathcal{L}_{con1}	0.362	0.807	0.170
	w/o \mathcal{L}_{con2}	0.002	0.749	0.001
BCD	w/o \mathcal{L}_{con3}	0.311	0.640	0.152
	w/o \mathcal{L}_{con4}	0.347	0.809	0.166
	w/o \mathcal{L}_{con5}	0.428	0.818	0.225
	$\mathcal{L}_{ ext{con}}$	0.624	0.844	0.427

0.854, respectively. On BCD, BGMix improves F1 scores of AFA, FCD, WCDNet and SGCD to 0.405, 0.371, 0.453 and 0.624, respectively. Results of Table 1 manifest the effectiveness of our method.

As shown in Fig. 4, the changes in AICD are much smaller than the changes in BCD. Trained with BGMix, the change detectors can effectively suppress the background changes and highlight the real changes (See the results of AFA in Fig. 4). BiGMix also can increase the recall of the detected changes for FCD (See the 2nd-4th rows of Fig. 4) and WCDNet (See the 3rd and 4th rows of Fig. 4). As shown in the last two columns of Fig. 4, the details of the detected changes of SGCD trained with BGMix are clearer than the results of SGCD without data augmentation.

5.3 Ablation Study of Loss Functions

SGCD obtains better CD performances than other change detectors on both datasets. Thus, we use SGCD for the ablation study. We remove each term of the augmented & real data consistency loss and retain other losses to verify the effect of each loss proposed in Sec. 4.3. As shown in Table 2, SGCD collapses on the two datasets when removing $\mathcal{L}_{\text{con2}}$ loss, which demonstrates that the qualities of the synthesized changing and background image pairs are critically important. Removing losses of $\mathcal{L}_{\text{con1-5}}$ results in different degrees of performance degradation on the two datasets. While using the proposed loss achieves the best performances on both datasets, which manifests the usefulness of our loss.

6 Conclusion

In this paper, we study the generalization issue of change detection from data augmentation and develop a novel weakly supervised training algorithm. The proposed background-mixed augmentation is specifically designed for change detection by augmenting examples under the guidance of a set of background images and letting targeted deep models see diverse background variations. Moreover, we propose the *augmented & real data consistency loss* to encourage the generalization increase significantly. We use

the proposed method as a general framework to enhance four SOTA change detectors. Extensive experimental results demonstrate the superiority of our method over other SOTA data augmentation methods on the change detection task. In the future, we can use recent adversarial attacks (Guo et al. 2020; Tian et al. 2021; Zhai et al. 2020) to guide the augmentation and further enhance the detection accuracy.

Acknowledgment: The proposed research is supported by A*STAR Centre for Frontier AI Research. It is also supported by the National Research Foundation Singapore and DSO National Laboratories under the AI Singapore Programme (AISG Award No: AISG2-RP-2020-019), Singapore National Cybersecurity R&D Program No. NRF2018NCR-NCR005-0001, National Satellite of Excellence in Trustworthy Software System No. NRF2018NCR-NSOE003-0001, NRF Investigatorship No. NRF-NRFI06-2020-0001, and in part by the Scientific Research Project of Tianjin Educational Committee (Grant No. 2021ZD002). We gratefully acknowledge the support of NVIDIA AI Tech Center (NVAITC).

References

- Andermatt, P.; and Timofte, R. 2021. A Weakly Supervised Convolutional Network for Change Segmentation and Classification. In *Computer Vision ACCV 2020 Workshops*, 103–119.
- Bandara, W. G. C.; and Patel, V. M. 2022. A Transformer-Based Siamese Network for Change Detection. *arXiv* preprint arXiv:2201.01293.
- Bourdis, N.; Marraud, D.; and Sahbi, H. 2011. Constrained optical flow for aerial image change detection. In 2011 IEEE International Geoscience and Remote Sensing Symposium, 4176–4179.
- Chen, H.; Li, W.; and Shi, Z. 2021. Adversarial instance augmentation for building change detection in remote sensing images. *IEEE Transactions on Geoscience and Remote Sensing*, 60: 1–16.
- Cubuk, E. D.; Zoph, B.; Mane, D.; Vasudevan, V.; and Le, Q. V. 2018. Autoaugment: Learning augmentation policies from data. *arXiv preprint arXiv:1805.09501*.
- Dabouei, A.; Soleymani, S.; Taherkhani, F.; and Nasrabadi, N. M. 2021. Supermix: Supervising the mixing data augmentation. In *Proceedings of the IEEE/CVF Conference on Computer Vision and Pattern Recognition*, 13794–13803.
- DeVries, T.; and Taylor, G. W. 2017. Improved regularization of convolutional neural networks with cutout. *arXiv* preprint arXiv:1708.04552.
- Di Stefano, L.; Mattoccia, S.; and Mola, M. 2003. A change-detection algorithm based on structure and colour. In *Proceedings of the IEEE Conference on Advanced Video and Signal Based Surveillance*, 252–259.
- Ding, A.; Zhang, Q.; Zhou, X.; and Dai, B. 2016. Automatic recognition of landslide based on CNN and texture change detection. In 2016 31st Youth Academic Annual Conference of Chinese Association of Automation (YAC), 444–448. IEEE.

- Feng, W.; Tian, F.-P.; Zhang, Q.; Zhang, N.; Wan, L.; and Sun, J. 2015. Fine-grained change detection of misaligned scenes with varied illuminations. In *Proceedings of the IEEE International Conference on Computer Vision*, 1260–1268.
- Fu, L.; Yu, H.; Juefei-Xu, F.; Li, J.; Guo, Q.; and Wang, S. 2021. Let there be light: Improved traffic surveillance via detail preserving night-to-day transfer. *IEEE Transactions on Circuits and Systems for Video Technology*, 32(12): 8217–8226.
- Gong, C.; Wang, D.; Li, M.; Chandra, V.; and Liu, Q. 2021. Keepaugment: A simple information-preserving data augmentation approach. In *Proceedings of the IEEE/CVF conference on computer vision and pattern recognition*, 1055–1064.
- Gong, M.; Niu, X.; Zhang, P.; and Li, Z. 2017. Generative adversarial networks for change detection in multispectral imagery. *IEEE Geoscience and Remote Sensing Letters*, 14(12): 2310–2314.
- Gong, M.; Zhang, P.; Su, L.; and Liu, J. 2016a. Coupled dictionary learning for change detection from multisource data. *IEEE Transactions on Geoscience and Remote sensing*, 54(12): 7077–7091.
- Gong, M.; Zhao, J.; Liu, J.; Miao, Q.; and Jiao, L. 2016b. Change detection in synthetic aperture radar images based on deep neural networks. *IEEE transactions on neural networks and learning systems*, 27(1): 125–138.
- Goyette, N.; Jodoin, P.-M.; Porikli, F.; Konrad, J.; and Ishwar, P. 2012. Changedetection. net: A new change detection benchmark dataset. In *2012 IEEE computer society conference on computer vision and pattern recognition workshops*, 1–8.
- Grill, J.-B.; Strub, F.; Altché, F.; Tallec, C.; Richemond, P.; Buchatskaya, E.; Doersch, C.; Avila Pires, B.; Guo, Z.; Gheshlaghi Azar, M.; et al. 2020. Bootstrap your own latenta new approach to self-supervised learning. *Advances in neural information processing systems*, 33: 21271–21284.
- Guo, Q.; Juefei-Xu, F.; Xie, X.; Ma, L.; Wang, J.; Yu, B.; Feng, W.; and Liu, Y. 2020. Watch out! motion is blurring the vision of your deep neural networks. *Advances in Neural Information Processing Systems*, 33: 975–985.
- Guo, Q.; Sun, J.; Juefei-Xu, F.; Ma, L.; Xie, X.; Feng, W.; Liu, Y.; and Zhao, J. 2021. Efficientderain: Learning pixel-wise dilation filtering for high-efficiency single-image deraining. In *Proceedings of the AAAI Conference on Artificial Intelligence*, volume 35, 1487–1495.
- Hao Chen, Z. Q.; and Shi, Z. 2021. Remote Sensing Image Change Detection with Transformers. *IEEE Transactions on Geoscience and Remote Sensing*, 1–14.
- Hendrycks*, D.; Mu*, N.; Cubuk, E. D.; Zoph, B.; Gilmer, J.; and Lakshminarayanan, B. 2020. AugMix: A Simple Method to Improve Robustness and Uncertainty under Data Shift. In *International Conference on Learning Representations*.
- Huang, L.; Zhang, C.; and Zhang, H. 2020. Self-adaptive training: beyond empirical risk minimization. *Advances in neural information processing systems*, 33: 19365–19376.

- Huang, R.; Zhou, M.; Zhao, Q.; and Zou, Y. 2020. Change detection with absolute difference of multiscale deep features. *Neurocomputing*, 418: 102–113.
- Huang, S.; Wang, X.; and Tao, D. 2021. Snapmix: Semantically proportional mixing for augmenting fine-grained data. In *Proceedings of the AAAI Conference on Artificial Intelligence*, volume 35, 1628–1636.
- Ji, S.; Wei, S.; and Lu, M. 2018. Fully convolutional networks for multisource building extraction from an open aerial and satellite imagery data set. *IEEE Transactions on Geoscience and Remote Sensing*, 57(1): 574–586.
- Kalita, I.; Karatsiolis, S.; and Kamilaris, A. 2021. Land Use Change Detection Using Deep Siamese Neural Networks and Weakly Supervised Learning. In *International Conference on Computer Analysis of Images and Patterns*, 24–35. Springer.
- Khan, S.; He, X.; Porikli, F.; Bennamoun, M.; Sohel, F.; and Togneri, R. 2017. Learning deep structured network for weakly supervised change detection. In *Proceedings of the Twenty-Sixth International Joint Conference on Artificial Intelligence, IJCAI-17*, 2008–2015.
- Kousuke, Y.; Kanji, T.; and Takuma, S. 2017. Use of Generative Adversarial Network for Cross-Domain Change Detection. *arXiv preprint arXiv:1712.08868*.
- Krähenbühl, P.; and Koltun, V. 2011. Efficient inference in fully connected crfs with gaussian edge potentials. *Advances in neural information processing systems*, 24.
- Lee, H.; Lee, K.; Kim, J. H.; Na, Y.; Park, J.; Choi, J. P.; and Hwang, J. Y. 2021. Local Similarity Siamese Network for Urban Land Change Detection on Remote Sensing Images. *IEEE Journal of Selected Topics in Applied Earth Observations and Remote Sensing*, 14: 4139–4149.
- Lei, Y.; Peng, D.; Zhang, P.; Ke, Q.; and Li, H. 2020. Hierarchical paired channel fusion network for street scene change detection. *IEEE Transactions on Image Processing*, 30: 55–67.
- Lyu, H.; Lu, H.; and Mou, L. 2016. Learning a transferable change rule from a recurrent neural network for land cover change detection. *Remote Sensing*, 8(6): 506.
- Malila, W. A. 1980. Change vector analysis: an approach for detecting forest changes with Landsat. In *LARS symposia*, 385.
- Moser, G.; Angiati, E.; and Serpico, S. B. 2011. Multiscale unsupervised change detection on optical images by Markov random fields and wavelets. *IEEE Geoscience and Remote Sensing Letters*, 8(4): 725–729.
- Mou, L.; Bruzzone, L.; and Zhu, X. X. 2019. Learning spectral-spatial-temporal features via a recurrent convolutional neural network for change detection in multispectral imagery. *IEEE Transactions on Geoscience and Remote Sensing*, 57(2): 924–935.
- Paszke, A.; Gross, S.; Massa, F.; Lerer, A.; Bradbury, J.; Chanan, G.; Killeen, T.; Lin, Z.; Gimelshein, N.; Antiga, L.; et al. 2019. Pytorch: An imperative style, high-performance deep learning library. *Advances in neural information processing systems*, 32.

- Rosin, P. 1998. Thresholding for change detection. In *Sixth International Conference on Computer Vision (IEEE Cat. No. 98CH36271)*, 274–279.
- Ru, L.; Zhan, Y.; Yu, B.; and Du, B. 2022. Learning affinity from attention: end-to-end weakly-supervised semantic segmentation with transformers. In *Proceedings of the IEEE/CVF Conference on Computer Vision and Pattern Recognition*, 16846–16855.
- Sakurada, K.; Shibuya, M.; and Wang, W. 2020. Weakly supervised silhouette-based semantic scene change detection. In 2020 IEEE International conference on robotics and automation (ICRA), 6861–6867.
- Stent, S.; Gherardi, R.; Stenger, B.; and Cipolla, R. 2016. Precise deterministic change detection for smooth surfaces. In 2016 IEEE Winter Conference on Applications of Computer Vision, 1–9.
- Sublime, J.; and Kalinicheva, E. 2019. Automatic post-disaster damage mapping using deep-learning techniques for change detection: Case study of the Tohoku tsunami. *Remote Sensing*, 11(9): 1123.
- Tian, B.; Juefei-Xu, F.; Guo, Q.; Xie, X.; Li, X.; and Liu, Y. 2021. AVA: Adversarial Vignetting Attack against Visual Recognition. In *Proceedings of the International Joint Conference on Artificial Intelligence*, 1046–1053.
- Venkataramanan, S.; Kijak, E.; Amsaleg, L.; and Avrithis, Y. 2022. Alignmixup: Improving representations by interpolating aligned features. In *Proceedings of the IEEE/CVF Conference on Computer Vision and Pattern Recognition*, 19174–19183.
- Wu, C.; Du, B.; and Zhang, L. 2023. Fully Convolutional Change Detection Framework with Generative Adversarial Network for Unsupervised, Weakly Supervised and Regional Supervised Change Detection. *IEEE Transactions on Pattern Analysis and Machine Intelligence*, PP: 1–15.
- Ye, S.; Rogan, J.; Zhu, Z.; and Eastman, J. R. 2021. A near-real-time approach for monitoring forest disturbance using Landsat time series: Stochastic continuous change detection. *Remote Sensing of Environment*, 252: 112167.
- Yu, B.; Qi, H.; Guo, Q.; Juefei-Xu, F.; Xie, X.; Ma, L.; and Zhao, J. 2021. Deeprepair: Style-guided repairing for deep neural networks in the real-world operational environment. *IEEE Transactions on Reliability*, 71(4): 1401–1416.
- Yun, S.; Han, D.; Oh, S. J.; Chun, S.; Choe, J.; and Yoo, Y. 2019. Cutmix: Regularization strategy to train strong classifiers with localizable features. In *Proceedings of the IEEE/CVF international conference on computer vision*, 6023–6032.
- Zhai, L.; Juefei-Xu, F.; Guo, Q.; Xie, X.; Ma, L.; Feng, W.; Qin, S.; and Liu, Y. 2020. It's Raining Cats or Dogs? Adversarial Rain Attack on DNN Perception. *arXiv* preprint *arXiv*:2009.09205.
- Zhang, L.; Hu, X.; Zhang, M.; Shu, Z.; and Zhou, H. 2021. Object-level change detection with a dual correlation attention-guided detector. *ISPRS Journal of Photogrammetry and Remote Sensing*, 177: 147–160.

Zhao, W.; Shang, C.; and Lu, H. 2021. Self-generated Defocus Blur Detection via Dual Adversarial Discriminators. In *Proceedings of the IEEE/CVF Conference on Computer Vision and Pattern Recognition*, 6933–6942.

Zheng, Z.; Zhong, Y.; Wang, J.; Ma, A.; and Zhang, L. 2021. Building damage assessment for rapid disaster response with a deep object-based semantic change detection framework: From natural disasters to man-made disasters. *Remote Sensing of Environment*, 265: 112636.

Zhong, Z.; Zheng, L.; Kang, G.; Li, S.; and Yang, Y. 2020. Random erasing data augmentation. In *Proceedings of the AAAI conference on artificial intelligence*, volume 34, 13001–13008.

7 Appendix

7.1 Implementation details of SGCD

SGCD is derived from a weakly supervised defocus blur detection, *i.e.*, SG (Zhao, Shang, and Lu 2021). SG consists of a generator and two discriminators. Directly using SG for change detection cannot find changes on AICD and BCD datasets. Thus, we make a simple change of the encoder of SG to take image pairs, and then extract features \mathbf{F}_1^i and \mathbf{F}_2^i from \mathbf{I}_1 and \mathbf{I}_2 by the *i*th convolutional module, respectively. Intuitively, we need to calculate the difference features between \mathbf{F}_1 and \mathbf{F}_2 at corresponding level for locating change regions. The difference features \mathbf{D}_i can be computed by

$$\mathbf{D}_i = \Psi(|\mathbf{F}_1^i - \mathbf{F}_2^i|), i \in (1, ..., 5)$$

where $\Psi(\cdot)$ denotes convolutional operations. We use \mathbf{D}_i to replace the original feature of the ith convolutional module of SG's decoder to construct a feasible change detector, i.e., SGCD. With the simple modifications, SGCD achieves the best change detection performances on both datasets.

Although SGCD achieves the highest F1 values, 0.771 and 0.431 on AICD and BCD than other compared change detectors, respectively. Our method, *i.e.*, BGMix can further improve the F1 values of SGCD to 0.854 and 0.624 on AICD and BCD, respectively.

7.2 Ablation study of Eq. (13)

Eq. (13) has three sub-losses, i.e., $\mathcal{L}_{con1}(\mathbf{I}_1, \mathbf{I}_2, \tilde{\mathbf{I}}_1, \tilde{\mathbf{I}}_2)$, $\mathcal{L}_{con}(\mathbf{I}_1, \mathbf{I}_2, \mathbf{B}_1, \mathbf{B}_2)$ and $\mathcal{L}_{con}(\tilde{\mathbf{I}}_1, \tilde{\mathbf{I}}_2, \mathbf{B}_1, \mathbf{B}_2)$. On AICD, removing $\mathcal{L}_{con1}(\mathbf{I}_1, \mathbf{I}_2, \tilde{\mathbf{I}}_1, \tilde{\mathbf{I}}_2)$ hurts the performance of SGCD most. While on BCD, removing $\mathcal{L}_{con}(\tilde{\mathbf{I}}_1, \tilde{\mathbf{I}}_2, \mathbf{B}_1, \mathbf{B}_2)$ obtains the worst change detection performance. Combining all the losses as Eq. (13) achieves the best change detection results on both datasets.

Table 3: Ablation study of Eq. (13) with SCCD. The best results are marked in **bold**.

		AICD			BCD	
	F1	OA	IoU	F1	OA	IoU
w/o $\mathcal{L}_{con1}(\mathbf{I}_1, \mathbf{I}_2, \tilde{\mathbf{I}}_1, \tilde{\mathbf{I}}_2)$	0.635	0.992	0.449	0.362	0.807	0.170
w/o $\mathcal{L}_{con}(\mathbf{I}_1, \mathbf{I}_2, \mathbf{B}_1, \mathbf{B}_2)$	0.814	0.998	0.699	0.430	0.820	0.223
w/o $\mathcal{L}_{\text{con}}(\tilde{\mathbf{I}}_1, \tilde{\mathbf{I}}_2, \mathbf{B}_1, \mathbf{B}_2)$	0.809	0.997	0.671	0.210	0.803	0.092
ALL	0.854	0.998	0.736	0.624	0.844	0.427

In practice, we initialize $(\lambda_i, i=1,...,5$ as 1.0 and tune λ_3 and λ_5 since the corresponding loss scores are quite different from the ones of $\lambda_1, \, \lambda_2, \, \text{and} \, \lambda_4$. To address the concerns on hyper parameters selection, we conduct experiments by training SGCD detector with our method and changing $\lambda_1, \, \lambda_2, \, \lambda_4$ to 0.1, 10, λ_3 to 3, 10, and λ_5 to 0.001, 0.1 on AICD dataset. In the Table 4 and Table 2, our method is less sensitive to λ_1 and λ_3 while changing $\lambda_2, \, \lambda_4$ and λ_5 leads to an obvious performance drop.

7.3 Path number selection in BGMix

We adopt 4 paths for BGMix in our experiments. In this supplementary material, we report more results of SGCD using BGMix with different path numbers in Table 5. Note that

Table 4: Caption

λ_i	thres	F1	OA	IoU
	0.1	0.836	0.998	0.701
λ_1	1	0.854	0.998	0.736
	10	0.821	0.998	0.672
	0.1	0.704	0.997	0.578
λ_2	1	0.854	0.998	0.736
	10	0.298	0.959	0.163
	3	0.808	0.998	0.666
λ_3	5	0.854	0.998	0.736
	10	-	-	-
	0.1	0.647	0.993	0.465
λ_4	1	0.854	0.998	0.736
	10	0.640	0.993	0.457
	0.001	0.703	0.995	0.530
λ_5	0.01	0.854	0.998	0.736
	0.1	0.701	0.995	0.524

the residual path is kept for all experiments. Thus, the path number is started from 2 and ended at 6. We can find that the results of SGCD with 2 and 3 paths on both datasets are obviously worse than the results of SGCD with other path numbers. Increasing path number to 5 and 6, SGCD can not further improve the values of different metrics. It is reasonable that small path number cannot make BGMix generate promising image pairs, while large path number breaks the distribution of the real change image pairs. Moderate path number, *i.e.*, 4, is suitable for obtaining high-quality change detection results.

Table 5: The effects of the path number (#Num) in BGMix. The best scores are marked in **bold**

	AICD			BCD		
#Num	F1	OA	IoU	F1	OA	IoU
2	0.651	0.993	0.463	0.390	0.817	0.203
3	0.637	0.993	0.450	0.384	0.803	0.190
4	0.854	0.998	0.736	0.624	0.844	0.427
5	0.723	0.997	0.601	0.215	0.807	0.098
6	0.822	0.998	0.686	0.478	0.827	0.267

7.4 Ablation study of augmentation operations

We test the performance of SGCD with BGMix by removing one of the operations on AICD dataset. As shown in Table 6, removing the background-aware augmentation operation from operation set \mathcal{O} , the values of F1 and IoU drop obviously than removing other operations, which manifests the effectiveness of the proposed background-aware augmentation operation.

Table 6: Ablation study of augmentation operations BGMix. 'bg-aware' denotes the background-aware augmentation operation.

Operation set	F1	OA	IoU
w/o translate	0.819	0.998	0.688
w/o shear	0.821	0.998	0.685
w/o autocontrast	0.813	0.998	0.666
w/o equalize	0.835	0.998	0.707
w/o posterize	0.802	0.998	0.655
w/o rotate	0.846	0.998	0.721
w/o solarize	0.841	0.998	0.714
w/o bg-aware	0.712	0.995	0.546

7.5 More Visualization results

More examples of augmented image pairs of different data augmentation methods are shown in Fig. 5. Augmix and MixUp transform the whole image with different degradation operations, which may hurt the representation of the real changes. CutMix cuts the image contents from other image pairs, which might occludes the changes. On the contrary, the augmented image pairs not only introduce different background contents, but also degrades the images randomly.

We show more results of different change detectors with and without BGMix in Fig. 6. The changes of these examples are seated at the boundaries, centers, or corners of the image pairs, and have different sizes and challenge illuminations. Obviously, BGMix improves the change detectors to obtain better results.



Figure 5: Examples of augmented image pairs of different data augmentation methods. We show 3 augmented pairs generated by BGMix for each input image pair.




Figure 6: Visual comparison of CD results detected by different methods with and without BGMix. The change objects are marked by the red arrows.