

December 2022 Vol. 65 No. 12: 129704 https://doi.org/10.1007/s11433-022-2033-2

Article •

Special Topic: Peering into the Milky Way by FAST

Peering into the Milky Way by FAST: III. Magnetic fields in the Galactic halo and farther spiral arms revealed by the Faraday effect of faint pulsars

Jun Xu^{1*}, JinLin Han^{1,2*}, PengFei Wang^{1,2}, and Yi Yan^{1,2}

¹National Astronomical Observatories, Chinese Academy of Sciences, Beijing 100101, China; ²School of Astronomy, University of Chinese Academy of Sciences, Beijing 100049, China

Received July 14, 2022; accepted November 10, 2022; published online November 23, 2022

The Five-hundred-meter Aperture Spherical radio Telescope (FAST) is the most sensitive radio telescope for pulsar observations. We make polarimetric measurements of a large number of faint and distant pulsars using the FAST. We present the new measurements of Faraday rotation for 134 faint pulsars in the Galactic halo. Significant improvements are also made for some basic pulsar parameters for 15 of them. We analyse the newly determined rotation measures (RMs) for the Galactic magnetic fields by using these 134 halo pulsars, together with previously available RMs for pulsars and extragalactic radio sources and also the newly determined RMs for another 311 faint pulsars which are either newly discovered in the project of the Galactic quadrant gives roughly the same field strength of around 2 μ G for the large-scale toroidal halo magnetic fields. The scale height of the halo magnetic fields is found to be at least 2.7±0.3 kpc. The RM differentiation of a large number of pulsars in the Galactic disk in the Galactic longitude range of 26° < *l* < 90° gives evidence for the clockwise magnetic fields (viewed from the north Galactic pole) in two interarm regions and field reversals in the Perseus arm and between the Scutum and between.

Key Words: magnetic fields, interstellar medium, pulsars

PACS number(s): 95.85.Sz, 98.38.-j, 97.60.Gb

Citation: J. Xu, J. L. Han, P. F. Wang, Y. Yan, Peering into the Milky Way by FAST: III. Magnetic fields in the Galactic halo and farther spiral arms revealed by the Faraday effect of faint pulsars, Sci. China-Phys. Mech. Astron. 65, 129704 (2022), https://doi.org/10.1007/s11433-022-2033-2

1 Introduction

The Five-hundred-meter Aperture Spherical radio Telescope (FAST, Nan, 2008; Nan et al., 2011), mounted with the 19beam L-band receiver, is an extremely sensitive radio telescope to observe pulsars and spectral lines for HI gas and ionised gas. The Galactic Plane Pulsar Snapshot (GPPS) survey¹⁾ is to search for pulsars in the FAST accessible sky within $|b| \le 10^{\circ}$ (Han et al., 2021). During the GPPS survey observations, the piggyback spectral data are simultaneously recorded with 1024 K channels for the band of 1000 – 1500 MHz. This series of papers are dedicated to the investigations of the interstellar medium by FAST. The first paper of this series by Hong et al. (2022) is on the exquisite HI struc-

¹⁾ Corresponding authors (Jun Xu email: xujun@nao.cas.cn; JinLin Han email: hjl@nao.cas.cn)

¹⁾ http://zmtt.bao.ac.cn/GPPS/

tures from the high resolution and high sensitivity piggyback HI line observations of the FAST GPPS survey. The second paper of this series by Hou et al. (2022) is on the piggyback recombination line observations of the FAST GPPS survey for HII regions and interstellar ionised gas. This is the third paper on the interstellar magnetic fields revealed by measuring Faraday effect of large number of weak pulsars, for which the polarization properties are difficult to measure without FAST. The fourth paper of this series by Gao et al. (2022) is using the FAST 19-beam L-band receiver of the FAST to scan a sky area of $5^{\circ} \times 7^{\circ}$ to get the image of radio continuum emission and identify two large nearby supernova remnants G203.1+6.6 and G206.7+6.0, one of which is very close to our Sun.

Magnetic fields are ubiquitous in galaxies and play crucial roles in astrophysics and astroparticle physics. For example, the magnetic fields affect the evolution of molecular clouds and star formation (see reviews e.g. Crutcher, 2012) and are agents for transport of cosmic rays (e.g. Letessier-Selvon & Stanev, 2011; Prouza & Šmída, 2003) and propagation of axionlike particles (e.g. Xiao et al., 2021). However, many aspects of the Galactic magnetic fields are unknown because the fields have merely been measured for some components in limited regions (see a review by Han, 2017). It is very challenging to reveal the global magnetic structure of the Milky Way Galaxy since we live inside at nearly the edge of the disk.

Several tracers for interstellar magnetic fields have been largely observed, including starlight polarization (e.g. Clemens et al., 2012; Heiles, 1996), polarized thermal emission from aligned dust grains in molecular clouds (e.g. Planck Collaboration et al., 2016b), synchrotron emission from the diffuse interstellar medium (ISM) (e.g. Bennett et al., 2013; Planck Collaboration et al., 2016a), Zeeman splitting of spectral lines from clouds or clumps (e.g. Crutcher et al., 2010), and Faraday rotation of polarized radio sources (e.g. Simard-Normandin & Kronberg, 1980; Taylor et al., 2009). Generally, these tracers only give information for one component of the magnetic fields either parallel or perpendicular to the line of sight.

Faraday rotation of linearly polarized emission from pulsars and extragalactic radio sources (EGRS) is an excellent probe for magnetic fields in our Galaxy (Han, 2017). Pulsars are often highly polarized and have negligible intrinsic Faraday rotation (Wang et al., 2011). They are widely spread throughout the Galaxy at approximately known distances, allowing three-dimensional tomographic mapping of the field structure. The rotation measure (RM) of a pulsar is an integrated quantity of the product of the electron density and magnetic field strength from a pulsar to us, i.e.

$$\mathbf{RM} = 0.812 \int_0^D n_e \mathbf{B} \cdot \mathbf{dl},\tag{1}$$

where n_e is the electron density in cm⁻³, **B** is the vector magnetic field in μ G, *D* is the distance, and dl is the unit vector along the line of sight towards us in parsecs. The integrated electron density along the line of sight can be measured by the dispersion of pulses, by DM = $\int_0^D n_e dl$. The magnetic field component parallel to the line of sight can be directly obtained by

$$\langle B_{\parallel} \rangle = 1.232 \frac{\text{RM}}{\text{DM}} = \frac{\int_0^D n_e \mathbf{B} \cdot d\mathbf{l}}{\int_0^D n_e \, dl},\tag{2}$$

where B_{\parallel} is in μ G, RM and DM are in their usual units (rad m⁻² and cm⁻³ pc). When RMs of a large number of pulsars have been measured, the mean field strength between a pair of pulsars at distances D_1 and D_2 in a given direction can be obtained by

$$\langle B_{\parallel} \rangle_{D_2 - D_1} = 1.232 \frac{\text{RM}_2 - \text{RM}_1}{\text{DM}_2 - \text{DM}_1}.$$
 (3)

The reliability of such estimates due to the possible coupling of electron density with a magnetic field in the interstellar medium was questioned by Beck et al. (2003), but has been clarified by detailed simulations by Wu et al. (2015, 2009) for the diffuse ISM with different Mach numbers. On Galactic scales, $\langle B_{\parallel} \rangle = 1.232$ RM/DM provides a good estimate of the magnetic field along the line of sight (Seta & Federrath, 2021).

The large-scale Galactic magnetic fields consist of the halo and disc components. The halo fields exist obviously as demonstrated by bright synchrotron sky at low frequencies (e.g. Beuermann et al., 1985). Since we live close to the edge of the Galactic disk, the Galactic halo should be most observable in the mid-latitude regions towards the inner Galaxy. Faraday rotation of a large number of EGRS behind the Galactic halo provides a powerful tool to measure the magnetic fields in the halo. The antisymmetric RM distribution of EGRS in the inner Galaxy found by Han et al. (1997, 1999) suggests that the halo fields are probably bi-toroidal with opposite directions above and below the Galactic plane. Such antisymmetry of the RM sky has been confirmed by more and more RM data from large radio continuum surveys (e.g. Schnitzeler et al., 2019; Taylor et al., 2009) and collections of published RMs (e.g. Hutschenreuter et al., 2022; Oppermann et al., 2012, 2015; Xu & Han, 2014). Based on limited knowledge of reversed bi-toroidal fields in the Galactic halo, the global field models have been proposed and developed over the years (e.g. Jansson & Farrar, 2012; Prouza & Šmída, 2003; Pshirkov et al., 2011; Sun et al., 2008; Terral & Ferrière, 2017; Xu & Han, 2019). Analysis of pulsar RMs suggests the scale height of the Galactic halo magnetic field is at least 2.0 kpc (Sobey et al., 2019) and local halo field strength should be more than 1.6 μ G (Xu & Han, 2019). Analysis of EGRS RMs towards the outer Galaxy indicates different field strengths in the halo above and below the Galactic plane (Mao et al., 2012). There also may exist local vertical magnetic fields (e.g. Han & Qiao, 1994; Mao et al., 2010).

In the Galactic disk, RMs of pulsars and EGRS have revealed several field reversals between the spiral arms. Early studies of 38 pulsar RMs observed by Manchester (1974) show that the local regular magnetic field with a strength of around 2 μ G is directed toward $l \sim 90^{\circ}$, i.e., clockwise when viewed from the north Galactic pole. Later more RMs of pulsars and EGRs support a reversal in the inner Galaxy at or near the Carina-Sagittarius arm (e.g. Chi & Wolfendale, 1990; Lyne & Smith, 1989; Rand & Kulkarni, 1989; Simard-Normandin & Kronberg, 1980; Thomson & Nelson, 1980). Moreover, a second reversal (clockwise) in the inner Galaxy beyond the Crux-Scutum arm is proposed (Rand & Lyne, 1994), and a further reversal near the Norma arm is identified by Han et al. (2002, 1999). Evidence for field reversal(s) near or exterior to the Perseus arm towards the anticenter is also presented by Clegg et al. (1992); Han et al. (1999); Lyne & Smith (1989). Han et al. (2006) analyzed a larger sample of pulsar RMs in the tangential regions of spiral arms to give clear evidence for large-scale counterclockwise fields in the spiral arms and reversed fields in the interarm regions. These reversals are supported by independent analysis by Noutsos et al. (2008) and Nota & Katgert (2010). Han et al. (2018) demonstrated large-scale reversals of the field directions between the arms and the interarm regions more clearly by combining newly observed RMs of more pulsars and more EGRS.

Some models have been proposed to fit the RM data, such as the ring model (Rand & Lyne, 1994; Vallée, 2005), the axisymmetric spiral model (Vallee, 1991) and bisymmetric spiral model (Han et al., 1999; Han & Qiao, 1994; Indrani & Deshpande, 1999), but it is hard to fit just one model for all RM data (Men et al., 2008). The large-scale magnetic fields in the Galactic disk may have a more complex pattern as envisioned (e.g. Ma et al., 2020; Ordog et al., 2017; Shanahan et al., 2019). RMs of EGRS behind the Galactic disk show a strong swing between positive and negative, which can be fitted by the field models with only one or two reversals inside the Solar Circle (e.g. Brown et al., 2007; Jansson & Farrar, 2012; Van Eck et al., 2011, 2021), but cautions should be taken that the integrated RM values over the whole path in the disk from the Galactic outskirts to the Sun are much less sensitive to magnetic field reversals between the arms and the interarm regions along the path.

Currently, 3341 pulsars have been discovered (see Manchester et al., 2005)²⁾, and 1453 of them have published RMs. Among 1045 pulsars in the Galactic halo ($|b| > 8^\circ$), 472 of them have measured RMs. The remaining unmeasured pulsars are so faint to be measured efficiently by other radio telescopes, except for FAST. Here we present the new measurements of RMs for 134 pulsars using the L-band 19-beam receiver of FAST in two observation projects from 2020 to 2021. Moreover, Wang et al. (2022) have observed a very large sample of pulsars for polarization profiles³⁾, and determined an additional 311 new RMs for newly-discovered pulsars in the GPPS survey (Han et al., 2021) and distant weak known pulsars in the Galactic longitude range $26^{\circ} < l < 90^{\circ}$ towards the inner Galaxy. We use these new measurements, together with previously published pulsar RMs and EGRS RMs, to make tomographic analysis of large-scale magnetic field structure in the Galactic halo and disc. The YMW16 electron density model (Yao et al., 2017) is used to estimate pulsar distances from DMs, which have an uncertainty less than 20 percent for two thirds of pulsars.

The arrangement of our paper is as follows. Our FAST observations and data reduction are described in Section 2. We analyse the magnetic field strength and scale height in the Galactic halo in Section 3, and analyse the magnetic fields in the Galactic disk in Section 4. Finally, the conclusions are given in Section 5.

2 FAST polarization observations for pulsar rotation measures

We observe faint pulsars by using the FAST in the Galactic halo which previously had no measured RMs. The polarization observations were carried out in two projects [PID PT2020_0164 and PID PT2021_0051] with the L-band 19beam receiver. The first was done between October 2020 to April 2021 towards pulsars with a good position. We track each pulsar by the central beam of the L-band 19-beam receiver for 10 minutes. The second project was carried out between September 2021 to November 2021 for pulsars with large position uncertainties by using the "SnapShotDec" observation mode. This "SnapShotDec" mode is modified from the "snapshot" mode designed for the FAST GPPS survey (Han et al., 2021) but with the reference plane aligned with the Equatorial plane. One snapshot can have $4 \times 19 = 76$ adjacent beams in a hexagonal sky region of 28' wide in declina-

²⁾ http://www.atnf.csiro.au/research/pulsar/psrcat/ (version 1.68)3) see http://zmtt.bao.ac.cn/psr-fast/

| Table 1 | Fundamental | parameters of | f 15 | pulsars u | pdated b | v FAST | observations |
|---------|-------------|---------------|------|-----------|----------|--------|--------------|
|---------|-------------|---------------|------|-----------|----------|--------|--------------|

| PSR | Ref. | Period | DM | RA(J2000) | Dec(J2000) | Items | $\frac{\text{Period}(\sigma)}{\text{Period}(\sigma)}$ | $DM(\sigma)$ | RA(J2000) | Dec(J2000) |
|------------|---------|---------|-----------------------|-------------|-------------|------------------|---|----------------|-------------|-------------|
| name | | (s) | (cm ⁻³ pc) | (hh:mm:ss) | (dd:mm:ss) | updated | (s) | $(cm^{-3} pc)$ | (hh:mm:ss) | (dd:mm:ss) |
| (1) | (2) | (3) | (4) | (5) | (6) | (7) | (8) | (9) | (10) | (11) |
| J0011+08 | [1] | 2.55287 | 24.9 | 00:11:34 | +08:10 | position | 2.552860(18) | 25.6(9) | 00:11:40 | +08:05 |
| J0146+31 | [2] | 0.9381 | 25 | 01:46:15 | +31:04 | position | 0.938067(4) | 24.4(5) | 01:46:41 | +30:55 |
| J0241+16 | [3] | 1.5454 | 16 | 02:41:46 | +16:04 | position | 1.544897(10) | 19.3(8) | 02:41:22 | +16:04 |
| J0244+14 | [3] | 2.1281 | 31 | 02:44:51 | +14:27 | position | 2.127917(12) | 29.3(7) | 02:45:19 | +14:32 |
| J0711+0931 | [4],[5] | 1.21409 | 46.238 | 07:11:36.18 | +09:31:25 | period | 2.428176(8) | 46.0(8) | 07:11:36.18 | +09:31:25 |
| J0806+08 | [3] | 2.0631 | 46 | 08:06:05 | +08:17 | position | 2.063092(20) | 48.4(13) | 08:06:17 | +08:12 |
| J0811+37 | [6],[7] | 1.2483 | 16.95 | 08:11:12 | +37:28 | position | 1.248281(7) | 15.9(4) | 08:11:19 | +37:31 |
| J0827+53 | [7] | 0.0135 | 23.103 | 08:27:48 | +53:00 | position | 0.013526(0) | 23.11(2) | 08:28:26 | +53:04 |
| J0848+16 | [3] | 0.4524 | 38 | 08:48:53 | +16:43 | position, period | 0.904709(2) | 38.6(3) | 08:48:43 | +16:41 |
| J1750+07 | [1] | 1.90881 | 55.4 | 17:50:40 | +07:33 | period | 5.726256(41) | 55.6(20) | 17:50:40 | +07:33 |
| J1802+0128 | [8] | 0.55426 | 97.97 | 18:02:27.45 | +01:28:23.7 | period | 1.108528(2) | 97.8(4) | 18:02:27.45 | +01:28:23.7 |
| J1807+04 | [3] | 0.7989 | 53 | 18:07:25 | +04:05 | position | 0.798766(2) | 53.0(3) | 18:07:17 | +03:59 |
| J1809+17 | [7] | 2.0667 | 47.32 | 18:09:06 | +17:04 | position | 2.066642(12) | 46.4(7) | 18:09:07 | +17:06 |
| J1832+27 | [6] | 0.6318 | 46 | 18:32:10 | +27:58 | position | 0.631707(1) | 47.5(2) | 18:32:19 | +27:49 |
| J1937-00 | [3] | 0.2401 | 68.6 | 19:37:09 | -00:17 | position | 0.2401898(2) | 67.98(8) | 19:37:03 | -00:24 |

Note: Columns(1)–(6) are names, references, and period, DM, and position in RA(J2000) and Dec(J2000) from the references in Columns(2): [1]: Deneva et al. (2016); [2]: Tyul'bashev et al. (2016); [3]: Deneva et al. (2013); [4]: Lommen et al. (2000); [5]: Bilous et al. (2016); [6]: Tyul'bashev et al. (2017); [7]: Sanidas et al. (2019); [8]: Edwards et al. (2001), and columns (8)-(11) are parameters obtained in our FAST observations. The uncertainty of updated coordinates for columns (10) and (11) is 1' in total.

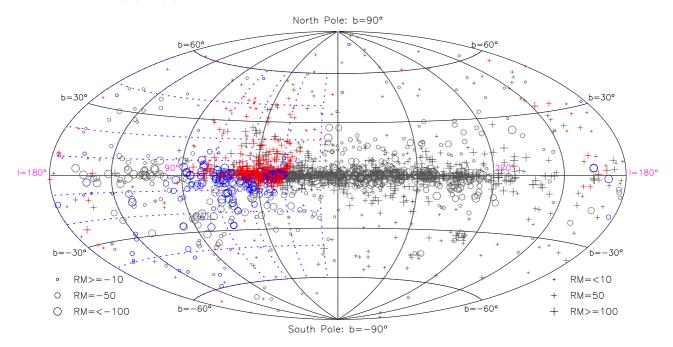


Figure 1 The Galactic distribution of RMs for 1860 pulsars. The sizes of symbols are proportional to the square root of the RM magnitudes, with limits of 10 and 100 rad m^{-2} . The circles and plus signs represent negative and positive RMs, respectively. The red and blue symbols indicate the new measurements of positive and negative RMs from this work and also from the new FAST pulsar database (Wang et al., 2022). Grids divide the sky regions for analysing the magnetic field strength in the Galactic halo in sect. 3.1.

tion. The data of all 19 beams of 4 pointing are all recorded, and the signals of known pulsars are searched from all 76 beams, so that the position of a pulsar can be determined with an uncertainty of 1' (see Han et al., 2021). The L-band 19-beam receiver is a dual-channel cryogenic system sensitive to orthogonal linear polarization with a system temperature of about 20 - 25 K for different beams (Jiang et al., 2019). The radio signals from the two polarization channels in the frequency range of 1000 to 1500 MHz are amplified, filtered, and then transferred to the digital room via optical fibers. The radio frequency signals are then sampled and channel-

ized to 1024 or 2048 channels in the pulsar digital backend and then composed to 4 polarization for each channel (Han et al., 2021). These data are stored with a sampling time of 49.152 μ s in search mode PSRFITS files (Hotan et al., 2004). For each pulsar, a 2-min observation of calibration signals of an amplitude of 10 K or 1 K switching on-off (1 second each) was made on the position, which will be used for system calibration.

Offline data analysis was performed using the PSRCHIVE software package (Hotan et al., 2004). The raw data were first de-dispersed based on the pulsar ephemeris obtained from

 Table 2
 Rotation measures for 134 halo pulsars

| PSR Oh-Dae 1 b Diet | DCD | | 1 | 1 | D' (* | Table 2 | | | es for 154 naic | 1 | 1 | 1 | D' (* | DM# | DM | |
|--|-------------|----------|--------|--------|-------|----------------------|--------|------|-----------------|----------|--------|--------|-------|----------------------|--------|------------------|
| D000-6814 2010116 0817 42.99 0 11.41453 2020112 21.84 14.02 32.8 93.01 33.8 30.21 33.8 30.23 33.8 30.23 11.41 10.23 10.11 10.13 10.24 10.24 10.20 < | PSR | ObsDate | | | | | | | PSR | ObsDate | 1 | | | | | |
| D011 D021 D023 D023 <thd023< th=""> D023 D023 <thd< td=""><td></td><td></td><td>(-)</td><td>(-)</td><td>(kpc)</td><td>(cm ^s pc)</td><td>(rad n</td><td>1~)</td><td></td><td></td><td>(*)</td><td>(-)</td><td>(kpc)</td><td>(cm ^s pc)</td><td>(rad m</td><td>(⁻)</td></thd<></thd023<> | | | (-) | (-) | (kpc) | (cm ^s pc) | (rad n | 1~) | | | (*) | (-) | (kpc) | (cm ^s pc) | (rad m | (⁻) |
| D029402 2001101 11.38 -2.83 1 14.31(m) -5.5 3.0 J/15.44 2021020 23.8 20.01 10.03 3.1 D0054403 2001101 12.44 5.00 25.0 6.05.57 11.04 3.0 25.75 10.06 3.1 25.75 10.06 3.1 25.75 10.06 3.1 25.75 10.06 3.1 25.75 10.06 3.1 25.75 10.06 3.1 25.75 10.06 3.1 25.75 10.06 3.1 25.75 10.06 3.1 25.0 3.10 3.1 10.06 3.1 25.0 3.10 11.06 20.1010 13.55 3.00 11.06 3.01 </td <td>J0006+1834</td> <td>20210110</td> <td>108.17</td> <td>-42.99</td> <td>0.9</td> <td>11.41(55)</td> <td>-19.4</td> <td>0.4</td> <td>J1745-0129</td> <td>20201129</td> <td>23.84</td> <td>14.03</td> <td>5.5</td> <td>89.3(3)</td> <td>36.3</td> <td>0.9</td> | J0006+1834 | 20210110 | 108.17 | -42.99 | 0.9 | 11.41(55) | -19.4 | 0.4 | J1745-0129 | 20201129 | 23.84 | 14.03 | 5.5 | 89.3(3) | 36.3 | 0.9 |
| D005+ D005+ <th< td=""><td></td><td>20210927</td><td>106.25</td><td>-53.45</td><td>5.5</td><td>25.6(9)</td><td>-17.4</td><td>2.7</td><td>J1745+1017</td><td>20201115</td><td>34.87</td><td>19.25</td><td>1.2</td><td>23.9711(3)</td><td>24.2</td><td>0.3</td></th<> | | 20210927 | 106.25 | -53.45 | 5.5 | 25.6(9) | -17.4 | 2.7 | J1745+1017 | 20201115 | 34.87 | 19.25 | 1.2 | 23.9711(3) | 24.2 | 0.3 |
| D005+49 2021121 12.4.2.6 4.3.0 2.5. 6.6.8.37() 1.14.2 0.5 1.0380-0125 2.0.31 1.5.8 1.0.7 4.1.4 0.1.3 D107-541 2.0.21101 1.5.9 2.0.3 2.6.8 1.0.3 2.2 1.0.80 2.201111 1.3.8 4.1.6 1.0.5 1.0.3 1.0.30 | J0023+0923 | 20201120 | 111.38 | -52.85 | 1.8 | 14.3216(6) | -5.5 | 3.0 | J1745+1252 | 20210207 | 37.38 | 20.30 | 11.2 | 66.141(5) | 70.3 | 3.1 |
| D010+32 D201000 Teals D4 D43 D3 D5 D45 D43 D44 D43 D41 D43 D43 <thd43< th=""> D43 D43 <thd4< td=""><td>J0050+03</td><td>20210117</td><td>122.49</td><td>-59.07</td><td>25.0</td><td>26.5(0)</td><td>-25.6</td><td>2.2</td><td>J1750+07</td><td>20210208</td><td>32.84</td><td>16.93</td><td>3.8</td><td>55.6(20)</td><td>54.9</td><td>2.7</td></thd4<></thd43<> | J0050+03 | 20210117 | 122.49 | -59.07 | 25.0 | 26.5(0) | -25.6 | 2.2 | J1750+07 | 20210208 | 32.84 | 16.93 | 3.8 | 55.6(20) | 54.9 | 2.7 |
| Dipol-2+14 Colum 14.8 2 Inso0.28 202117 26.4 14.6 15.7 7.8.6 18.4 18.4 1 Dipol-2+1416 Colum 15.8 3.8.17 15 1.1.2 11.0 11.00 2021101 3.4.5 15.7 8.8.802(4) 2.3.8 8.8 Dipol-4-11 Colum 15.8 3.8.4 2.1 2.5.5(5) 3.7 1.6.8 1.0.7.7 2.5.8 1.1.1 1.0.8.8 1.1.1 1.0.8.8 1.1.1 1.0.8.8 1.1.1 1.0.8.8 1.1.1 1.0.8.2 1.0.8 | J0058+4950 | 20201120 | 124.05 | -13.02 | 2.6 | 66.953(7) | -114.2 | 0.5 | J1800-0125 | 20201129 | 25.75 | 10.68 | 1.5 | 51.0(2) | 41.4 | 0.3 |
| Dip2+144 Outon Link 1.48 4.9 Hilson-1023 Dip21115 3.13 1.48 0.14 1.1 Hilson-1023 Dip21115 3.13 1.48 0.14 1.1 Dip14-313 Outon Hilson-104 Dip1110 Hilson-104 Hilson-104 Dip1110 Hilson-104 H | J0103+54 | 20210927 | 124.67 | -8.93 | 2.0 | 55.605(4) | -74.5 | 5.4 | J1800+5034 | 20201016 | 78.13 | 28.44 | 1.9 | 22.71(6) | 22.3 | 0.6 |
| D139+332 D210101 14.38 A8.74 15 L 21(1) -20.1 L 1.1 H1890-2819 D2211101 S1.64 L 3.6 B8.802(4) L 3.8 L 3.8 <thl 3.8<="" th=""> L 3.8 L 3.8 <t< td=""><td>J0107+1322</td><td>20210124</td><td>128.99</td><td>-49.31</td><td>2.3</td><td>21.671(1)</td><td>-13.9</td><td>2.2</td><td>J1802+0128</td><td>20210117</td><td>28.61</td><td>11.56</td><td>7.7</td><td>97.8(4)</td><td>18.4</td><td>1.1</td></t<></thl> | J0107+1322 | 20210124 | 128.99 | -49.31 | 2.3 | 21.671(1) | -13.9 | 2.2 | J1802+0128 | 20210117 | 28.61 | 11.56 | 7.7 | 97.8(4) | 18.4 | 1.1 |
| Dial-6+1 Dial-6+1 Dial-6+1 Dial-6+10 Dial-6+10 <thdia-6+10< th=""> <thdia-6+10< th=""> <thdia-6+< td=""><td>J0122+1416</td><td>20210110</td><td>134.03</td><td>-47.94</td><td>1.6</td><td>17.693(3)</td><td>-14.8</td><td>4.9</td><td>J1806+1023</td><td>20210115</td><td>37.31</td><td>14.56</td><td>3.0</td><td>52.03(7)</td><td>25.9</td><td>0.4</td></thdia-6+<></thdia-6+10<></thdia-6+10<> | J0122+1416 | 20210110 | 134.03 | -47.94 | 1.6 | 17.693(3) | -14.8 | 4.9 | J1806+1023 | 20210115 | 37.31 | 14.56 | 3.0 | 52.03(7) | 25.9 | 0.4 |
| JN22+0 QU20118 151.85 -56.42 Q1 93.85 -32.5 8.7 JISU7-0755 Q201011 75.44 Q1 Q1 Q1 Q1 Q1 </td <td>J0139+3336</td> <td>20210110</td> <td>134.38</td> <td>-28.17</td> <td>1.5</td> <td>21.23(1)</td> <td>-29.1</td> <td>1.1</td> <td>J1806+2819</td> <td>20210110</td> <td>54.65</td> <td>21.67</td> <td>1.3</td> <td>18.6802(4)</td> <td>28.3</td> <td>8.8</td> | J0139+3336 | 20210110 | 134.38 | -28.17 | 1.5 | 21.23(1) | -29.1 | 1.1 | J1806+2819 | 20210110 | 54.65 | 21.67 | 1.3 | 18.6802(4) | 28.3 | 8.8 |
| Dipate Ozenory 1 System Syst | J0146+31 | 20210927 | 136.69 | -30.49 | 1.8 | 24.4(5) | -32.0 | 26.6 | J1807+04 | 20211123 | 31.46 | 11.66 | 2.4 | 53.0(3) | 92.6 | 1.3 |
| D244+14 D210071 197.8 -0.9 9.3(8) -6.1 4.2 JB80-P119 D210118 2.05 1.5 7.4 7.7 0.0 0.8 JB322+164 Q201101 18.84 -0.0 2.0 1.8 -0.0 0.8 1.1 1.8.2 2.4 7.6 0.4 JJB1-0705 2012113 3.8 1.6 2.0 0.0 8.8 1.0 1.8.92236 1.0 1.8.92236 2.0 1.0 1.6 9.2 1.8.1 2.0 0.0 0.8.3 1.0 1.6 0.0 1.0 1.6 9.2 1.8.14120 2.01101 4.3 8.8744 3.0 0.1 1.8.1422 2.021007 0.4 4.05730 3.0 0.1 1.8.1422 2.021007 0.4 4.05730 3.0 0.1 1.8.14422 2.021010 0.3.3 0.4 1.8.23303 3.0 2.0 1.8.14422 2.021011 0.3.3 8.0 1.0 1.8.2 2.1.3 1.8.3 <th1.1< th=""> <th1.1.3.3< th=""> 2.0<td>J0229+20</td><td></td><td>151.58</td><td></td><td>2.1</td><td></td><td></td><td></td><td>J1807+0756</td><td>20210117</td><td></td><td></td><td>7.9</td><td>89.29(3)</td><td></td><td></td></th1.1.3.3<></th1.1<> | J0229+20 | | 151.58 | | 2.1 | | | | J1807+0756 | 20210117 | | | 7.9 | 89.29(3) | | |
| Diale Diale <th< td=""><td></td><td></td><td></td><td>-39.24</td><td>0.9</td><td></td><td></td><td>4.2</td><td>J1809-0119</td><td>20210118</td><td>26.96</td><td></td><td>11.1</td><td></td><td>21.7</td><td>0.3</td></th<> | | | | -39.24 | 0.9 | | | 4.2 | J1809-0119 | 20210118 | 26.96 | | 11.1 | | 21.7 | 0.3 |
| D302-252 Q201101 ISA.4 Jobs | | | | | | | | | | | | | | | | |
| D337+175 Q201114 168.50 31.68 2.6 40.82(16) 2.6 40.811442 Q20112 37.7 Q.10 Q.30 Q | J0302+2252 | | 158.44 | -30.82 | 1.0 | | | 0.4 | J1810+0705 | 20210213 | 34.69 | 12.25 | | | 158.3 | 0.4 |
| J0337+1715 20201121 15.74 11.02 1.6 21.31 21.31 2021101 57.84 11.00 6.0 95.86 50 01.81 11.81 | | | | | | | | | | | | | | . , | | |
| D334+0240 C2021121 153.78 -11.02 1.6 49.8886(16) 50.5 0.7 J1814+113 D2021016 19.31 4.2 65 (1) 6.4 J J0354+1555 D201008 15.11 -8.2 1.5 4.2305(1) -7.0 0.2 J1816+410 D201016 65.4 4.4 4.073(3) 5.5 4.4 J0354-1559 D201108 15.31 -1.20 5.003(3) -5.2 1.2 J1816+410 D201101 55.2 1.2 J1812+112 D201101 55.2 1.2 J1812+112 D201101 55.2 1.2 J1812+112 D201101 55.3 J182+120 D201110 55.3 J183+420 D201101 55.4 8.2 3.6 8.26(3) 1.0.2 1.0.1 J191 J201101 D20128 J102 J111 J11 | | | | | | | | | | | | | | | | |
| D349 D349 <thd349< th=""> D349 D349 <thd< td=""><td></td><td></td><td></td><td></td><td></td><td></td><td></td><td></td><td></td><td></td><td></td><td></td><td></td><td></td><td></td><td></td></thd<></thd349<> | | | | | | | | | | | | | | | | |
| D038.4155 2021008 15.11 3.6.2 1.5 4.5.25(1) 7.0 0.21 J1816.4147 2021028 2.8.3 2.4.7 4.4 0.8.74(-1) 3.5.8 0.4 J0457-152 2021010 178.3 -17.1 1.5 50,00 -5.6.8 0.7 J1822+102 201011 5.0.7 1.6.8 1.0 0.1 2.2.2.42(1) 2.4.4 1.7 J1823+27 2021013 3.0.7 1.0 | | | | | | | | | | | | | | | | |
| Di453-1539 2021010 18.13 -17.14 0.5 30.3033 -35.2 0.2 JIS21+147 2021016 39.8 1.2 4.6 4.07.333 39.9 0.4 JD518-5416 2021010 15.59 -56 1.4 4.23.305 -10 11829-4055 2010115 53.4 15.0 9.1 0.2 11829-4355 2010115 53.4 15.0 9.1 11829-4355 201115 53.4 15.0 9.1 11829-4355 201115 53.4 15.0 11839-4355 201013 53.4 15.0 11839-132 201013 40.4 8.4 2.4 1.7 7.4 7.0 2 1.0 11839-132 2010115 40.4 1.8 1.6 1.0 < | | | | | | | | | | | | | | · · · | | |
| 0457.22 2021010 17.83 -1.20 1.5 590 -568 0.7 1828/463 2021011 35.07 1.57 7.8 95.2(a) 100 -1.4 1.7 00518-5416 20210117 153.4 9.02 1.2 2040427 157.4 9.03 1.6 9.0 1.7005. -1.0 0.9 00612-57216 2021012 105.4 9.4 0.2 18.9901(2) 1.53 0.5 11838+10 2021017 45.05 8.63 4.1 78.4752(2) 6.1 1.8 00531+700 20210101 105.4 9.4 0.2 1.844+102 20210115 5.04 1.838+123 20210115 1.05.3 1.1838+123 20210115 1.05.3 1.1838+123 20210121 1.06.4 8.07 6.1 1.55.7 1.1838+123 20210121 1.06.4 8.03 8.0 1.93.4 1.02 1.1838+143 20210121 1.06.4 1.05.7 1.75.7 1.85.22 1.27.8 1.22 1.081.4 1.03.4 | | | | | | | | | | | | | | | | |
| JD518-5416 2021010 152.9 9.6 1.4 42.330(5) -21.0 10.2 JB32+4625 20210115 3.4.4 0.6 8.02 1.0 22.4331(1) 24.4 1.7 JD613-5731 20210110 175.44 9.80 1.1 39.20%(6) 3.6 1.0 JB32+476 20211012 3.6.4 4.1 7.50%(5) -6.1 JB JD613-5731 0.210111 3.6.6 8.7.8 1.3 9.5 6.2.6(3) 16.18 3.7 47.5(2) 6.0 3.0 1.0 <td></td> | | | | | | | | | | | | | | | | |
| block-systs colume block-systs colume block-systs colume block-systs colume block-systs colume block-systs colume systs liss | | | | | | | | | | | | | | | | |
| b)0613+373 2021010 75.44 9.08 1.1 9.270(a) 75.40 1.8 3.7 47.5(a) 6.1.7 1.8 00633+4730 2021010 163.62 17.7 0.2 18.84 1.00 12.011 46.4 8.61 4.8 1.0 9.8.2 0.6 0053+4730 2021011 204.02 1.03 4.04 11.02 2.0 11.834+123 2021011 4.8.4 10.2 1.0 1.1 | | | | | | | | | | | | | | | | |
| 10613+3731 2021010 17.34 9.24 0.2 18.990(12) 15.3 0.55 JJIB34+10 2021013 40.64 8.61 4. 78.79(24) 98.2 0.6 10051+4700 2021013 10.67 8.78 1.2 40.08 10.2 5.3 11834+10.2 2021015 54.4 10.2 5.0 11842+1332 2021015 54.4 10.2 5.0 11844-1332 2021015 54.4 10.2 5.0 11844-10.2 2021025 50.6 85.32 11.1 10.9 10.4 11.4 <td< td=""><td></td><td></td><td></td><td></td><td></td><td></td><td></td><td></td><td></td><td></td><td></td><td></td><td></td><td></td><td></td><td></td></td<> | | | | | | | | | | | | | | | | |
| 1063.44706 2021013 206.26 7.7 0.9 25 (1) 1.2.5 5.3 11838+1523 2021011 45.35 9.60 5.5 6.8.7 6.4 102.5(7) 10.2 10.1 10961-637 2021092 81.8.3 31.25 4.4.30 0.2 5.0 11843-203 2021015 5.4.6 8.7.5 6.4 10.2.7 15.2 10811-37 2021022 81.8.3 1.2.4 11.8.4 -0.9 1.6 11.8.4 2021014 6.1.6 11.8.0 6.8 71.8.35222 12.2 10814-320 2021028 16.3.6 3.5.7 1.4 8.6.3 1.4.5 11.916-322 2021121 6.1.6 9.4 7.9 9.4.105 7.7 9.4.105 7.6 9.4.102 0.02 0.02 0.02 0.02 0.03 9.4.105 0.02 0.02 0.02 0.02 0.02 0.02 0.02 0.02 0.02 0.02 0.02 0.02 0.02 0.02 0.02 0.02 | | | | | | | | | | | | | | | | |
| 1071140931 2021002 204.67 878 1.2 46.08 60.9 0.2 118424132 20210115 44.05 8.07 6.4 102.57 11.2 10806+08 2010025 21042 20.34 1.9 48.413 1.2 1.842+2559 20210427 56.24 1.18 6.8 75.50016(4) 60.1 1.1 10813+431 2020122 16.36 3.5 4.4 1.23738(3) 2.3 0.4 119134732 2021012 64.03 9.3 9.4105(2) 5.6 0.8 10848+16 2021022 126.53 3.7.4 1.6 2.311(2) -1.4 3.7 1191643224 2021012 64.03 9.3 9.4(10) 0.0 1.3 1.3 1.3 1.3 1.3 1.3 1.3 1.3 1.3 1.3 1.3 1.3 1.3 1.3 1.3 2.3 1.4 1.3 1.4 1.3 1.3 1.3 1.3 1.3 1.3 1.3 1.3 1.3 | | | | | | | | | | | | | | | | |
| 1986+08 2021002 214.02 20.34 1.9 48.4(3) 102 5.0 11843-2024 2021012 50.4 11.83 6.0 85.3(2) 11.9 1.2 J0811+37 2021028 80.09 27.48 2.4 52.29(5) 14.0 6.6 11900+30 201012 61.6 11.80 6.7 7.53623(41) -0.4 2.2 J0815+421 2021028 61.05 35.7 1.4 2.3 0.4 11913+372 2021012 64.0 9.43 7.6 7.24023(41) -0.4 0.2 J0848+16 2021092 26.28 3.5.5 0.498(5) 11.0 6.0 11929+423 2021010 85.9 17.7 2.5 3.5(7) 1.2 3.1 J1074-90112 2021012 24.7 84.9 5.2 6.430(12) 14.3 5.2 1.9344+431 2021121 3.5 6.798(8) 1.4 0.3 J1041+4016 2021121 34.44 5.0 7.7 7.261.63 3.4 | | | | | | | | | | | | | | | | |
| 10811+37 20210028 183.63 31.25 0.4 15.94 ¹ -0.9 1.6 JI849+259 20210023 Colored 75.0016(4) 60.1 1.1. J0815+4611 20210124 173.63 33.45 0.4 112738(3) 2.3 0.4 11916+3224 20210121 64.63 94.3 7.6 7.25232(21) 0.4 0.2 J0827+63 2021022 165.36 33.74 1.6 11223+4243 20210121 64.63 94.3 7.2 53.64(3) 0.2 J0928+06 20201022 165.36 3.7.5 2.5 2.4 36.01(2) 1.3 1.6 11923+431 20210121 64.4 7.5 2.53.4(3) 1.2 1.3 J1047+3011 2020112 1.84.4 4.38 2.7 21.1(3) 1.3 2.2 1.377.0 2021121 8.48 1.55 1.5.7 7.7 7.26(15) 7.6 7.3 1.1 J1034-0032 2021121 3.45 5.94.6 2.2 1.9194+47015< | | | | | | | | | | | | | | | | |
| 10813+42 20201028 20091 27.48 24. 25.29(5) 14.0 6.66 1900-30 2020111 61.76 11.80 63. 71.8332(22) 127.8 2.2 J0815+611 20201124 165.36 35.74 1.6 23.11(2) -14.5 3.7 11913+3732 20201126 64.63 9.43 7.9 84.105(2) -65.6 0.8 J0848+16 20210928 26.28 35.5 2.5 4.88(5) 11.0 60 11923+4234 20210101 7.4 3.6(3) 1.2 3.1 J0924+04 20210121 84.44 5.5 7.7 2.5 3.54(3) 1.2 3.1 J1073+0012 20210121 84.47 5.9 2.6340(12) 1.43 5.2 J1937-00 20211123 37.82 -10.3 3.5 6.5 7.93(1.8) 7.1 4.4 J1236-0159 20201219 95.07 6.65 7.03(1.8) 3.7 1.4 1.3 J13124-1801 20201161 | | | | | | | | | | | | | | | | |
| 10815+4611 20201024 173.63 33.45 0.4 11273(3) 2.3 0.4 J1913+372 2021028 66.16 7.4 7.6 7.3 7.6 7.3 7.6 7.3 7.6 7.3 7.6 7.3 7.6 7.3 7.6 7.3 7.6 7.3 7.3 7.4 8.6(3) 3.8.8 1.6 11923+423 20210121 61.4 7.7 2.5 3.5.4(3) 1.2 3.1 10924+410 20201121 104.4 4.9.8 2.7 2.14(3) 1.3 0.6 J1934-531 20210121 8.59 1.5.7 7.7 7.1.26(15) 7.0 3.1 11034+032 20201120 205.7 6.0.6 2.0 1.901(1) 5.2 1.7 11941+420 2020112 7.65 9.86 6.5 7.361(8) 2.7 1.4 1124-0019 2020121 314.44 6.3.2 1.901(1) 5.2 1.7 1.147 0.0 1.11974904 20201116 5.7 3.6 | | | | | | | | | | | | | | | | |
| 1982;1+33 20210928 165.36 35.74 1.6 2.11(2) -14.5 3.7. 1916-322 2021012 64.63 9.43 7.9 84.105(2) 55.6 0.8 10884:16 20210928 2021092 22.082 37.56 2.50 49.8(5) 11.0 6.0 11923+431 20210121 71.17 9.69 9.3 9.4(2) 102.6 0.6 10984+4106 20210124 180.44 49.38 2.7 2.14(13) 1.3 0.8 11933+4532 20210118 8.49 1.50 7.7 71.26(15) 7.0 3.1 11038+0032 20201212 247.15 48.47 5.9 2.6340(12) 1.43 5.2 11937-012 2021121 8.44 6.3 3.5 67.98(8) -1.54 0.8 1124-0119 20210121 31.48 3.32 1.51 1.44 0.7 1.144/14/301 2021011 5.7 7.9 8.16 1.41 0.0.5 1.46 0.3 11951-002 2021012 | | | | | | | | | | | | | | | | |
| 10848416 20210928 210.10 33.27 2.4 88.63) 38.8 1.6 11923-4317 2021012 7.7.2 1.2.4.4 7.5 2.9.99 .4.0.8 0.2 10928+06 20210928 26.82 37.6 2.5 4.9.8(5) 1.10 6.0 11933+5335 2021010 85.59 1.5 3.5 3.54(3) 1.2 3.1 11074-3011 2020112 24.15 8.4.6 5.2 2.160(2) 1.9.3 5.6 7.7 7.2.6(15) 7.0 3.1 11034-0032 2020112 267.54 5.9.4 2.2 1.9.197(1) 5.2 1.7 1.1941-4320 202112 3.8.6 5.7 7.12.6(15) 7.0 3.5 7.57 1.4 1.132-0051 20201215 31.44 3.2.5 7.5 3.0.8(5) 2.6 1.9 1.1954-1021 2021011 4.0.8 1.5(7) 1.46 0.3 1132-0051 20201216 37.32 5.3 3.0.8(5) 2.6 1.9 1.1954-1021 | | | | | | | | | | | | | | | | |
| 19028+06 20201928 226.82 37.56 25.0 49.8(5) 11.0 6.0 11929+8317 2021121 71.17 9.69 9.3 9.3(4) 12.3 1.3 10014+4010 20201124 18.0.4 49.38 2.7 2.1.41(3) 1.3 0.8 11933+5335 20201219 84.49 15.57 2.5 3.5.4(3) 1.1 0.7 11038+0032 20201219 247.15 48.47 5.9 2.6.540(12) 1.4.3 5.2 1.1934+5219 20201215 84.8 9.86 6.5 7.3.61(8) 2.3.7 1.4 1132-0051 20201215 31.48 6.3.2 1.9 1.9 1.9 2.010115 8.7.8 8.0.5 1.4.7 2.2 11312+1810 20210121 38.25 7.7.6 2.6 2.5 1.9 1.954+4357 20210115 6.0.5 3.9 61.5(3) -4.61 3.8 11518+02044 2020112 5.7.7 3.5 6.3.6(1(6) 0.9 1.9 1.1954+4437 | | | | | | | | | | | | | | | | |
| 10944+41062021124180.4449.382.72.1.41(3)1.30.81934+5315202101085.5915.772.53.5.4(3)1.23.1.11017+301120210124198.435.62725.027.50(2)19.20.811934+5215202112337.82-10.333.567.98(8)1.5.40.811142+011920201215247.1548.475.926.340(12)1.4.35.21.1937+00202112337.82-10.333.567.98(8)1.5.40.81132+0051202012531.4863.231.515.345(1)4.00.611947+0915202101847.14-8.075.28.65(5)-114.70.211312+0051202012531.4863.231.515.345(1)-101.011957+01220101847.14-8.075.28.65(7)-116.40.811514+1802020111332.557.762.62.51.91.1954+10220101174.86-10.53.98.15(7)-18.60.311514+180202011267.838.170.113.030(5)-18.60.311957+00220101663.28.82.23.3148(16)-12.20.211534+2342020121667.23.93.22.5391.31.49001110.31.11207+2146202011060.28.682.23.3148(16)-12.31.81.51.72.5864(12)-72.50.311534+ | | | | | | | | | | | | | | | | |
| 11017+3011 202010124 198,4 50.7 7.126(15) 7.0 3.1 11038+0032 20201120 247.15 48.47 5.9 26.40(12) 14.3 5.2 11934-5210 202011213 37.82 1.03 3.5 7.7 7.126(15) 7.0 3.1 11142+0119 20210427 26.54 59.4 2.2 19.19(1) 5.2 1.7 11941+4320 20210118 47.1 8.07 5.2 86.55 7.9.6(16) 2.3 1.7 11312+010 2020118 334.83 1.5 1.5 3.34(1) 1.2 1.0 11954+1021 20210116 50.71 -8.08 1.0 140.3(3) -4.61 3.8 11518+0204A 2021011 3.5.8 4.00 7.3 3.03(5) -1.0 11954+4337 2021017 4.3 8.1.5(7) -1.8.6 0.3 11538+0204A 2021012 6.18 5.49 0.5 6.61(16) -0.9 0.3 11954+4337 2021016 5.4 -3.5 8.1.7 1.1 1.0 11954+4337 2021016 5.0 1.4 | | | | | | | | | | | | | | | | |
| J1038+003220201120247.1548.475.926.340/1214.35.2J1937-00202111237.82-10.333.567.98(8)-15.40.8J1142+01192020121520201215267.5459.406.219.97(1)-5.21.711947+0915202111576.859.866.579.36(8)2.11.40.2J1312+005120201215314.8463.231.515.345(1)4.00.611955+11492021011650.71-8.081.0.51.40.03(3)-46.13.8J1514+00422020121835.5584.052.12.22584(90)-1.91.011954+10212021011749.52-9.004.88.16.7)-14.60.3J1529+402021012137.3252.391.314.909(1)10.60.2120142740.63-1.43.292344(9)-57.40.6J1528+402021012667.243.42.00.57.3281(2)1.11207+002320211060.52-8.682.23.8148(16)-12.20.2J1634+4937202112660.2443.60.57.3281(2)1.11.11207+01403202111060.52-8.682.23.8148(16)-12.20.3J1635+2322202112660.2443.60.57.568(6)2.59.681.227+2146202111163.54-9.590.33.6684(12)-7.250.3J1635+233220210266.99.7.13.043(| | | | | | | | | | | | | | | | |
| $ \begin{array}{cccccccccccccccccccccccccccccccccccc$ | | | | | | | | | | | | | | | | |
| $ \begin{array}{cccccccccccccccccccccccccccccccccccc$ | | | | | | | | | | | | | | | | |
| J1312+0051 20201215 314.84 63.23 1.5 15.345(1) 4.0 0.6 J1950+05 2021013 34.86 -10.55 3.9 61.5(3) -59.3 0.7 J1312+1810 2020118 35.58 46.80 2.1 22.2584(0) -1.9 11953+1149 2020110 49.0 48.65 0.1 24.2584(0) -1.9 J1954+102 202110 49.52 -0.0 4.3 81.5(7) -18.6 0.3 J1518+0204A 202112 66.8 4.90 0.5 6.61(16) -0.9 0.3 J1957-0002 201101 60.52 -8.6 2.2 3.8148(16) -12.2 0.2 J154+4403 2020126 67.17 3.0 2.32258(1) 10.3 1.1 J207+1060 2020110 61.54 -9.59 10.3 3.41.44937 2020126 60.25 4.3.2 1.2 1.4.1090(1 10.0 2.1 10.844493 2020110 63.64 2.5 50.69(14) -10.0 2.1 10.3436(5) 1.2 | | | | | | | | | | | | | | | | |
| J1312+1810 20210118 332.95 79.76 20.6 25.0(1) -1.2 1.0 J1953+1149 20210116 50.71 -8.08 10.5 140.03(3) -4.61 3.8 J1501-0046 20201218 356.58 48.05 2.1 22.2584(90) -1.9 1.0 J1954+1021 20210117 49.52 -9.00 4.3 81.5(7) -18.6 0.5 J1518+0204A 2021012 66.18 54.91 0.5 6.61(16) -0.9 0.3 J1954+4037 20210109 76.53 81.77 1.0 13.83443(4) -8.1 2.6 J1538+2345 2020126 69.24 43.62 0.5 7.32981(2) 1.6 0.4 J2017+0603 2020110 60.52 -8.68 2.2 3.8148(16) -12.2 0.2 J1638+4065 2020126 69.24 43.62 1.3 2.32288(1) 1.0 1.0 12017+2146 2021111 63.54 -9.59 1.0 37.0915(48) -211.1 0.8 11638+4305 2021020 63.77 4.87 2.50 53.61(1) 1.0 12042+0246 202 | J1236-0159 | | | | | | | | | | | | | | | |
| J1501-0046 20201218 356.58 48.05 2.1 22.2584(90) -1.9 1.0 J1954+1021 20210117 49.52 -9.00 4.3 81.5(7) -18.6 0.3 J1518+0204A 20210111 3.87 46.80 7.5 30.08(5) 2.6 1.9 J1954+4357 20210107 78.3 8.17 10.1 130.30(5) -140.1 0.5 J1539+4037 20201216 37.32 52.39 1.3 14.909(1) 10.6 0.2 J2016+1948 20201110 60.52 -8.68 2.2 33.8148(16) -123.2 0.2 J1544+4037 2020126 69.24 43.62 0.5 7.3228(1) 10.3 1.1 J2017+0603 2021111 60.85 4.4 23.92344(9) -57.4 0.6 J1638+4032 2020126 60.25 43.62 0.5 7.3288(1) 11.0 J2033+1734 2021111 68.6 -13.15 1.7 25.0864(12) -72.5 0.3 J1638+4005 2021001 63.79 7.1 30.4386(5) 10.9 1.7 J2048+2255 2021111 | J1312+0051 | | | | | | | | | | | | 3.9 | | | |
| $ \begin{array}{cccccccccccccccccccccccccccccccccccc$ | J1312+1810 | | | | | | | | | | | | 10.5 | 140.03(3) | | |
| $ \begin{array}{cccccccccccccccccccccccccccccccccccc$ | J1501-0046 | 20201218 | 356.58 | 48.05 | 2.1 | 22.2584(90) | -1.9 | 1.0 | J1954+1021 | 20210117 | 49.52 | -9.00 | 4.3 | 81.5(7) | -18.6 | 0.3 |
| $ \begin{array}{cccccccccccccccccccccccccccccccccccc$ | J1518+0204A | 20210111 | 3.87 | 46.80 | 7.5 | 30.08(5) | 2.6 | 1.9 | J1954+4357 | 20210109 | 78.53 | 8.17 | 10.1 | 130.30(5) | -140.1 | 0.5 |
| $ \begin{array}{cccccccccccccccccccccccccccccccccccc$ | J1529+40 | 20210122 | 66.18 | 54.91 | 0.5 | 6.61(16) | -0.9 | 0.3 | J1957-0002 | 20210427 | 40.63 | -14.72 | 1.8 | 38.443(4) | -8.1 | 2.6 |
| $ \begin{array}{cccccccccccccccccccccccccccccccccccc$ | J1538+2345 | 20201216 | 37.32 | 52.39 | 1.3 | 14.909(1) | 10.6 | 0.2 | J2016+1948 | 20201110 | 60.52 | -8.68 | 2.2 | 33.8148(16) | -123.2 | 0.2 |
| $ \begin{array}{cccccccccccccccccccccccccccccccccccc$ | J1544+4937 | 20201219 | 79.17 | 50.17 | 3.0 | 23.2258(1) | 10.3 | 1.1 | J2017+0603 | 20201108 | 48.62 | -16.03 | 1.4 | 23.92344(9) | -57.4 | 0.6 |
| $ \begin{array}{cccccccccccccccccccccccccccccccccccc$ | J1628+4406 | 20201026 | 69.24 | 43.62 | 0.5 | 7.32981(2) | 1.6 | 0.4 | J2027+2146 | 20201111 | 63.54 | -9.59 | 10.3 | 97.0915(48) | -211.1 | 0.8 |
| $ \begin{array}{cccccccccccccccccccccccccccccccccccc$ | J1630+3734 | 20201216 | 60.25 | 43.22 | 1.2 | 14.18009(7) | 1.1 | 0.2 | J2033+1734 | 20201111 | 60.86 | -13.15 | 1.7 | 25.0864(12) | -72.5 | 0.3 |
| J1641+3627A2021011559.0040.917.130.4386(5)10.91.7J2048+22552021011167.45-12.947.67.06847(22)-169.50.7J1641+3627C2021011559.0040.917.130.1320(2)5.96.2J2051+12482021011059.36-19.454.143.45(1)-68.611.5J1643+13382021020331.2634.364.635.821(1)36.01.0J2122+24262021042773.82-17.930.68.500(5)-28.80.2J1656+002021102819.2025.473.946.9(0)5.13.5J2204+27002021010883.00-22.653.234.8(11)-29.82.0J1657+33042021020355.3437.780.23.04387(3)8.231.5J2208+40562021012979.90-27.7925.14.8(11)-0.9J170+42332020102744.5232.212.225.3474(2)39.10.8J2227+302021012979.90-27.792.045.4(6)-90.10.6J170+49232020101375.9336.450.57.08493(2)6.90.8J2229+26432021012778.69-26.281.822.7282(4)-60.00.7J173+462021020471.8635.351.819.82(5)17.20.6J2234+0611202010272.9943.011.010.7670(2)5.63.1J1736+052021020629.5919.212 | J1635+2332 | 20201026 | 42.00 | 39.75 | 25.0 | 37.568(6) | 25.9 | 0.8 | J2040+1657 | 20201110 | 61.29 | -14.85 | 4.5 | 50.6919(14) | -100.9 | 0.3 |
| J1641+3627C2021011559.0040.917.130.1320(2)5.96.2J2051+12482021011059.36-19.454.143.45(1)-68.611.5J1641+3627D2021011559.0140.917.130.451(3)10.79.7J2105+072021011857.20-25.0525.052.6(0)10.60.5J1643+13382021020331.2634.364.635.821(1)36.01.0J2122+24262021042773.82-17.930.68.500(5)-28.80.2J1657+33042021020355.3437.122.423.9746(6)22.21.3J2204+27002021011892.57-12.110.811.837(9)-41.70.2J1658+36302021020359.6337.580.23.04387(3)8.231.5J2209+222021012979.90-27.7925.045.4(6)-90.10.6J1709+23132020102744.5232.212.225.3474(2)39.10.8J2229+26432021012787.69-26.281.822.7282(4)-60.00.7J1715+462021020471.8635.351.819.82(5)17.20.6J2224+044202101272.9943.011.010.7670(2)5.63.1J1738+033202101359.2732.642.223.83(6)35.11.5J2234+06112020102176.2840.441.617.8323(2)-10.40.2J1736+052021020629.5919 | J1638+4005 | 20210201 | 63.77 | 41.87 | 25.0 | 33.417(1) | 17.2 | 3.4 | J2042+0246 | 20210111 | 48.99 | -23.02 | 0.6 | 9.2694(2) | -25.6 | 2.8 |
| J1641+3627D2021011559.0140.917.130.451(3)10.79.7J2105+072021011857.20-25.0525.052.6(0)10.60.5J1643+13382021020331.2634.364.635.821(1)36.01.0J2122+24262021042773.82-17.930.68.500(5)-28.80.2J1656+002021102819.2025.473.946.9(0)5.13.5J2204+27002021010983.00-22.653.234.8(11)-29.82.0J1657+33042021020355.3437.122.423.9746(6)22.21.3J2208+40562021011892.57-12.110.811.837(9)-41.70.2J1658+36302021020359.6337.580.23.04387(3)8.231.5J2209+222021012979.90-27.7925.04.54(6)-60.72.5J170+4923202010744.5232.212.22.5.3474(2)39.10.8J2227+302021012689.66-22.821.419.961(6)-60.72.5J1719+49232021020471.8635.351.819.82(5)17.20.6J2224+26432021012777.99-43.011.010.7670(2)5.63.1J1722+4552021103059.2732.642.223.83(6)35.11.5J2234+0641202102072.99-43.011.010.7670(2)5.63.1J1736+052021020629.5919.21 <td>J1641+3627A</td> <td>20210115</td> <td>59.00</td> <td>40.91</td> <td>7.1</td> <td>30.4386(5)</td> <td>10.9</td> <td>1.7</td> <td>J2048+2255</td> <td>20210111</td> <td>67.45</td> <td>-12.94</td> <td>7.6</td> <td>70.6847(22)</td> <td>-169.5</td> <td>0.7</td> | J1641+3627A | 20210115 | 59.00 | 40.91 | 7.1 | 30.4386(5) | 10.9 | 1.7 | J2048+2255 | 20210111 | 67.45 | -12.94 | 7.6 | 70.6847(22) | -169.5 | 0.7 |
| J1643+13382021020331.2634.364.635.821(1)36.01.0J2122+24262021042773.82-17.930.68.500(5)-28.80.2J1656+002021102819.2025.473.946.9(0)5.13.5J2204+27002021010983.00-22.653.234.8(11)-29.82.0J1657+33042021020355.3437.122.423.9746(6)22.21.3J2204+27002021010983.00-22.653.234.8(11)-29.82.0J1658+36302021020359.6337.580.23.04387(3)8.231.5J2208+40562020101892.57-12.110.811.837(9)-41.70.2J1709+23132020101744.5232.212.225.3474(2)39.10.8J2227+302021012689.66-22.821.419.961(6)-60.72.5J1710+49232020101375.9336.450.57.08493(2)6.90.8J2229+26432020102787.69-26.281.822.7282(4)-60.00.7J1715+462021020471.8635.351.819.82(5)17.20.6J2224+0612020102772.9943.011.010.7670(2)5.63.1J1736+052021020629.5919.212.542(8)53.91.1J2234+09442020102176.2840.441.617.8323(2)-10.40.2J1738+042021020628.3918.21 <td>J1641+3627C</td> <td>20210115</td> <td>59.00</td> <td>40.91</td> <td>7.1</td> <td>30.1320(2)</td> <td>5.9</td> <td>6.2</td> <td>J2051+1248</td> <td>20210110</td> <td>59.36</td> <td>-19.45</td> <td>4.1</td> <td>43.45(1)</td> <td>-68.6</td> <td>11.5</td> | J1641+3627C | 20210115 | 59.00 | 40.91 | 7.1 | 30.1320(2) | 5.9 | 6.2 | J2051+1248 | 20210110 | 59.36 | -19.45 | 4.1 | 43.45(1) | -68.6 | 11.5 |
| $ \begin{array}{c ccccccccccccccccccccccccccccccccccc$ | J1641+3627D | 20210115 | 59.01 | 40.91 | 7.1 | 30.451(3) | 10.7 | 9.7 | J2105+07 | 20210118 | 57.20 | -25.05 | 25.0 | 52.6(0) | 10.6 | 0.5 |
| $ \begin{array}{c ccccccccccccccccccccccccccccccccccc$ | J1643+1338 | 20210203 | 31.26 | 34.36 | 4.6 | 35.821(1) | 36.0 | 1.0 | J2122+2426 | 20210427 | | -17.93 | 0.6 | 8.500(5) | -28.8 | |
| J1657+33042021020355.3437.122.423.9746(6)22.21.3J2208+40562020101892.57-12.110.811.837(9)-41.70.2J1658+36302021020359.6337.580.23.04387(3)8.231.5J2209+222021012979.90-27.7925.045.4(6)-90.10.6J1709+23132020102744.5232.212.225.3474(2)39.10.8J2227+302021012689.66-22.821.419.961(6)-60.72.5J1710+49232020101375.9336.450.57.08493(2)6.90.8J2229+26432020102787.69-26.281.822.7282(4)-60.00.7J1715+462021020471.8635.351.819.82(5)17.20.6J2224+0432020102772.99-43.011.010.7670(2)5.63.1J1736+052021020629.5919.212.542(8)53.91.1J2234+09442020102176.28-40.441.617.8323(2)-10.40.2J1738+0332020101327.7217.741.533.77312(4)33.20.3J2243+15182020110982.81-37.3825.039.9(2)-39.01.7J1738+042021020628.3918.211.123.1(6)26.72.8J2306+312021028108.96-12.912.444.012(2)-3.90.4J1738+06122020101330.2618.86< | J1656+00 | | | | 3.9 | 46.9(0) | | | | | | | | | | |
| J1658+36302021020359.6337.580.23.04387(3)8.231.5J2209+222021012979.90-27.7925.045.4(6)-90.10.6J1709+23132020102744.5232.212.225.3474(2)39.10.8J2227+302021012689.66-22.821.419.961(6)-60.72.5J1710+49232020101375.9336.450.57.08493(2)6.90.8J2229+26432020102787.69-26.281.822.7282(4)-60.00.7J1715+462021020471.8635.351.819.82(5)17.20.6J2223+406112020102072.99-43.011.010.7670(2)5.63.1J1732+352021102059.2732.642.223.83(6)35.11.5J2234+06112020102176.28-40.441.617.8323(2)-10.40.2J1736+052021020629.5919.212.542(8)53.91.1J2234+15182020110982.81-37.3825.039.9(2)-39.01.7J1738+03332020101327.7217.741.533.77312(4)33.20.3J2202+424220201031103.40-14.010.913.788120(0)1.71.0J1739+06122020101330.2618.8625.095.4(1)26.60.3J230+474320201028108.96-12.912.444.012(2)-3.90.4J1741+13512020101337.89 | | | | | | | | | | | | | | | | |
| J1709+23132020102744.5232.212.22.5.3474(2)39.10.8J2227+302021012689.66-22.821.419.961(6)-60.72.5J1710+49232020101375.9336.450.57.08493(2)6.90.8J2229+26432020102787.69-26.281.822.7282(4)-60.00.7J1715+462021020471.8635.351.819.82(5)17.20.6J2234+06112020102072.99-43.011.010.7670(2)5.63.1J1722+352021020629.5919.212.542(8)53.91.1J2234+09442020102176.28-0.441.617.8323(2)-10.40.2J1736+052021020629.5919.212.542(8)53.91.1J2234+15182020110982.81-37.3825.039.9(2)-39.01.7J1738+0332020101327.7217.741.533.77312(4)33.20.3J2302+444220201031103.40-14.010.913.788120(0)17.7J1738+0422020101330.2618.8625.095.4(1)26.60.3J2302+474320201028108.96-12.912.444.012(2)-3.90.4J173+1+1351202011337.8921.641.724.19871(14)63.23.6J2340+082021012594.82-50.423.322.9(1)-4.72.5 | | | | | | | | | | | | | | | | |
| J1710+49232020101375.9336.450.57.08493(2)6.90.8J2229+26432020102787.69-26.281.822.7282(4)-60.00.7J1715+462021020471.8635.351.819.82(5)17.20.6J2234+06112020102072.99-43.011.010.7670(2)5.63.1J1722+352021102059.2732.642.223.83(6)35.11.5J2234+09442020102176.28-40.441.617.8323(2)-10.40.2J1736+052021020629.5919.212.542(8)53.91.1J2243+15182020110982.81-37.3825.039.9(2)-39.01.7J1738+0332020101327.7217.741.533.77312(4)33.20.3J2302+444220201031103.40-14.010.913.788120(0)17.7J1738+04120201022020101330.2618.8625.095.4(1)26.60.3J2302+444220201028108.96-12.912.444.012(2)-3.90.4J173+0612202011337.8921.641.724.19871(14)63.23.6J2340+082021028108.96-12.912.444.012(2)-3.90.4J173+0612202011337.8921.641.724.19871(14)63.23.6J2340+082021012594.82-50.423.322.9(1)-4.72.5 | | | | | | | | | | | | | | | | |
| J1715+462021020471.8635.351.819.82(5)17.20.6J2234+06112020102072.99-43.011.010.7670(2)5.63.1J1722+352021103059.2732.642.223.83(6)35.11.5J2234+06112020102072.99-43.011.010.7670(2)5.63.1J1736+052021020629.5919.212.542(8)53.91.1J2234+15182020101982.81-37.3825.039.9(2)-39.01.7J1738+03332020101327.7217.741.533.77312(4)33.20.3J2302+444220201031103.40-14.010.913.788120(0)17.70.2J1738+042020102628.3918.211.123.1(6)26.72.8J2306+312021012697.96-26.3425.046.13(2)-79.01.1J1739+06122020101330.2618.8625.095.4(1)26.60.3J2340+082021012594.82-50.423.322.9(1)-4.72.5J1741+13512020101337.8921.641.724.19871(14)63.23.6J2340+082021012594.82-50.423.322.9(1)-4.72.5 | | | | | | | | | | | | | | | | |
| J1722+352021103059.2732.642.22.3.83(6)35.11.5J2234+09442020102176.28-40.441.617.8323(2)-10.40.2J1736+052021020629.5919.212.542(8)53.91.1J2243+15182020110982.81-37.3825.039.9(2)-39.01.7J1738+03332020101327.7217.741.533.77312(4)33.20.3J2302+444220201031103.40-14.010.913.788120(0)17.70.2J1738+042020102628.3918.211.123.1(6)26.72.8J2302+44422021012697.96-26.3425.046.13(2)-79.01.1J1739+06122020101330.2618.8625.095.4(1)26.60.3J2340+082021012594.82-50.423.322.9(1)-4.72.5J1741+13512020101337.8921.641.724.19871(14)63.23.6J2340+082021012594.82-50.423.322.9(1)-4.72.5 | | | | | | | | | | | | | | | | |
| J1736+052021020629.5919.212.542(8)53.91.1J2243+15182020110982.81-37.3825.039.9(2)-39.01.7J1738+03332020101327.7217.741.533.77312(4)33.20.3J2302+444220201031103.40-14.010.913.788120(0)17.70.2J1738+042021020628.3918.211.123.1(6)26.72.8J2302+44422021012697.96-26.3425.046.13(2)-79.01.1J1739+06122020101330.2618.8625.095.4(1)26.60.3J2302+474320201028108.96-12.912.444.012(2)-3.90.4J1741+13512020101337.8921.641.724.19871(14)63.23.6J2340+082021012594.82-50.423.322.9(1)-4.72.5 | | | | | | | | | | | | | | | | |
| J1738+03332020101327.7217.741.533.77312(4)33.20.3J2302+444220201031103.40-14.010.913.788120(0)17.70.2J1738+042021020628.3918.211.123.1(6)26.72.8J2302+44422021012697.96-26.3425.046.13(2)-79.01.1J1739+06122020101330.2618.8625.095.4(1)26.60.3J2329+474320201028108.96-12.912.444.012(2)-3.90.4J1741+13512020101337.8921.641.724.19871(14)63.23.6J2340+082021012594.82-50.423.322.9(1)-4.72.5 | | | | | | | | | | | | | | . , | | |
| J1738+04 20210206 28.39 18.21 1.1 23.1(6) 26.7 2.8 J2306+31 20210126 97.96 -26.34 25.0 46.13(2) -79.0 1.1 J1739+0612 20201013 30.26 18.86 25.0 95.4(1) 26.6 0.3 J2329+4743 20201028 108.96 -12.91 2.4 44.012(2) -3.9 0.4 J1741+1351 20201013 37.89 21.64 1.7 24.19871(14) 63.2 3.6 J2340+08 20210125 94.82 -50.42 3.3 22.9(1) -4.7 2.5 | | | | | | | | | | | | | | | | |
| J1739+0612 20201013 30.26 18.86 25.0 95.4(1) 26.6 0.3 J2329+4743 20201028 108.96 -12.91 2.4 44.012(2) -3.9 0.4 J1741+1351 20201013 37.89 21.64 1.7 24.19871(14) 63.2 3.6 J2340+08 20210125 94.82 -50.42 3.3 22.9(1) -4.7 2.5 | | | | | | | | | | | | | | · · · · | | |
| J1741+1351 20201013 37.89 21.64 1.7 24.19871(14) 63.2 3.6 J2340+08 20210125 94.82 -50.42 3.3 22.9(1) -4.7 2.5 | | | | | | | | | | | | | | | | |
| | | | | | | | | | | | | | | | | |
| $\begin{array}{cccccccccccccccccccccccccccccccccccc$ | | | | | | | | | | | | | | | | |
| | J1743-0339 | 20201114 | 21.65 | 13.40 | 0.2 | 30.26(11) | 48.2 | 2.8 | J2355+2246 | 20201101 | 106.53 | -38.32 | 2.2 | 23.1(7) | -49.1 | 1.1 |

*: The distance and DM value of these pulsars are obtained from the ATNF pulsar catalog (Manchester et al., 2005), and the distances are estimated by using YMW16 model from the DM values.

the DSPSR package (van Straten & Bailes, 2011). The ra-

dio frequency interference was examined, and corrupted frequency channels were excised using PAZ and PAZI. The pulsar data were calibrated to compensate for instrumental gain and phase variation across the frequency band according to the calibration files obtained from the two minutes calibration on-off data, and then converted to Stokes parameters. More details and reliability of polarimetric calibration for each beam of the FAST 19-beam receiver can be found in Wang et al. (2022).

Table 3 Comparison of our FAST RMs with published values

| PSR | | RM1 or RM2 | |
|-------------|----------------------------------|---|-------------|
| name | | $(rad m^{-2})$ | |
| J0006+1834 | -19.4 ± 0.4 | -20 ± 3 | [1] |
| J0023+0923 | -5.5 ± 3.0 | -5.1 ± 0.9 | [2]* |
| J0340+4130 | 50.5 ± 0.7 | | [1] |
| 0001011100 | 0000 = 000 | 53.5 ± 1.1 | [3] |
| J0453+1559 | -35.2 ± 0.2 | -35 ± 2 | [1] |
| 0010011009 | 0012 = 012 | -35.3 ± 0.3 | [2] |
| J0613+3731 | 15.3 ± 0.5 | 16 ± 2 | [1] |
| J0711+0931 | 60.9 ± 0.2 | 62.8 ± 1.1 | [1] |
| J1038+0032 | 14.3 ± 5.2 | 20 ± 5 | [2]* |
| J1142+0119 | -5.2 ± 1.7 | 0.31 ± 0.11 | [2]* |
| J1312+0119 | 4.0 ± 0.6 | 2 ± 1 | [2] |
| J1538+2345 | 10.6 ± 0.2 | 11.5 ± 1.1 | [1] |
| J1544+4937 | 10.0 ± 0.2 10.3 ± 1.1 | 9.8 ± 1.9 | [1] |
| J1641+3627A | 10.9 ± 1.1 10.9 ± 1.7 | 13 ± 3 | [1] |
| J1709+2313 | 39.1 ± 0.8 | 37 ± 2 | [2] |
| J1710+4923 | 6.9 ± 0.8 | 12 ± 2 | [1] |
| J1736+05 | 53.9 ± 1.1 | $\begin{array}{c} 12 \pm 2 \\ 44 \pm 3 \end{array}$ | [1] |
| J1738+0333 | 33.2 ± 0.3 | 33 ± 3 | [1] |
| J175010555 | 55.2 ± 0.5 | 34.7 ± 0.5 | [2] |
| J1741+1351 | 63.2 ± 3.6 | 63.5 ± 0.7 | [2]* |
| J1745+1017 | 24.2 ± 0.3 | 27.2 ± 0.3 | [2] |
| J1828+0625 | 24.4 ± 1.7 | 20 ± 4 | [2] |
| J1829+2456 | -1.0 ± 0.9 | 0.3 ± 0.6 | [2] [2]* |
| J1834+10 | 98.2 ± 0.6 | 97.0 ± 1.7 | [1] |
| J1900+30 | 127.8 ± 2.2 | 121 ± 2 | [1]* |
| J2016+1948 | -123.2 ± 0.2 | -121 ± 4 | [1] |
| J2017+0603 | -57.4 ± 0.6 | -59 ± 3 | [2] |
| J2027+2146 | -211.1 ± 0.8 | -210 ± 2 | [1] |
| J2033+1734 | -72.5 ± 0.3 | -71.5 ± 0.3 | [2] |
| J2040+1657 | -100.9 ± 0.3 | -98 ± 2 | [1] |
| J2042+0246 | -25.6 ± 2.8 | -21 ± 2 | [2]* |
| J2208+4056 | -41.7 ± 0.2 | -40 ± 3 | [1] |
| J2227+30 | -60.7 ± 2.5 | -58.3 ± 1.9 | [1]* |
| J2229+2643 | -60.0 ± 0.7 | -61.2 ± 0.3 | [2]* |
| J2234+0611 | 5.6 ± 3.1 | 4 ± 1 | [2]* |
| J2234+0944 | -10.4 ± 0.2 | -11.5 ± 0.5 | [2] |
| J2243+1518 | -39.0 ± 1.7 | -35.5 ± 0.5 | [1]* |
| J2302+4442 | 17.7 ± 0.2 | 19.1 ± 1.6 | [1] |
| | | 18.4 ± 0.4 | [3] |
| J2340+08 | -4.7 ± 2.5 | -7 ± 2 | [1]* |

References. [1]: Ng et al. (2020); [2]: Spiewak et al. (2022); [3]: Wahl et al. (2022); "*" denotes the source for the best value (not from this work).

For the pulsars with large position uncertainties, pulsar search was made first for every beam in a cover of snapshot observation following Han et al. (2021), and then the polarization data of the detection beam are analysed with the same procedures as above. We determined the positions for 12 pulsars, often very bright for FAST, by such beam pointing following the procedure described by Han et al. (2021). Signal-to-noise ratios of pulsar profiles can then be computed for several nearby beams so that the position can be determined according to the positions of beam centers and the signal-to-noise ratios of these nearby beams. The accuracy of the determined position is better than 1'. Our observations also find that the previous period of four pulsars J0711+0931, J0848+16, J1750+07 and J1802+0128 are just harmonics. Their corrected parameters are listed in Table 1.

The rotation measure from the resulting polarization profiles was determined by using RMFIT⁴⁾, following Han et al. First, an initial guess of RM was found by (2018).searching for peak linear polarization in the RM range of ± 1000 rad m⁻². The total linear polarization $L = (Q^2 + U^2)^{1/2}$ was computed by summing across all phase bins and the frequency band after correction of Faraday rotation at each trial RM. Second, the first guess value was iteratively corrected by using the RM-refinement algorithm: integrating the data separately in the two halves of the band by taking the current RM and then obtaining the correction to the RM from computing the weighted differential polarization angle. The uncertainty of RM is calculated from the weighted average uncertainty of position angles in the two halves of the band. Only pulse phase bins with linearly polarized flux which is 3-sigma above the off-pulse in both halves are included in the estimate of differential position angles. The final RM value was then derived by subtracting the ionospheric RM calculated with IonFR⁵ (Sotomayor-Beltran et al., 2013). The error in the ionospheric RM was incorporated into the final error of RM value.

We determined rotation measures for 118 pulsars in the first FAST observation project and 16 pulsars in the second, as listed in Table 2. All polarization profiles are published in Wang et al. (2022) as a part of the FAST pulsar database. Figure 1 shows the sky distributions of all halo pulsars together with disk pulsars in the Galactic coordinates. Of the total 134 pulsars, RMs of 36 pulsars were also measured recently by Ng et al. (2020), Spiewak et al. (2022) and Wahl et al. (2022), consistent with our measurements with a smaller uncertainty as listed in Table 3. Marginally significant differences (> 3σ) are only found for PSRs J0340+4130 (5.6σ), J1142+0119 (3.2σ), J1736+05 (3.1σ), and J1745+1017 (7.1σ), probably due to slightly underestimated uncertainties of some measurements or ionospheric RM corrections.

⁴⁾ http://psrchive.sourceforge.net/manuals/rmfit

⁵⁾ https://sourceforge.net/projects/ionfarrot

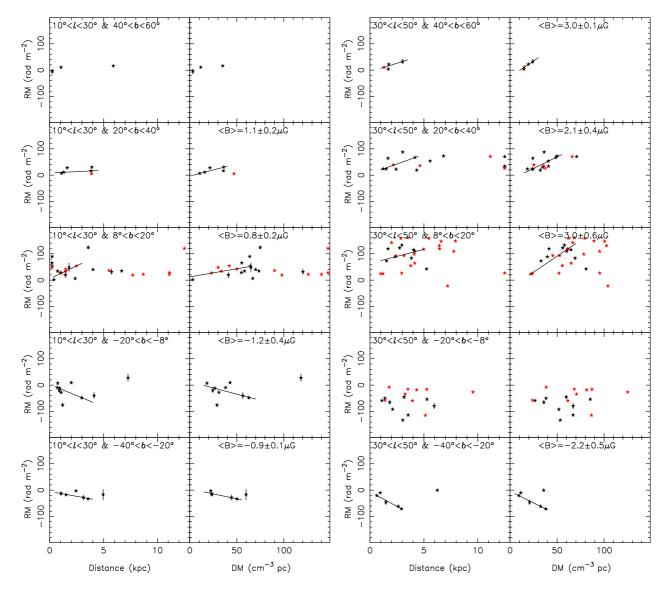


Figure 2 RMs (with error-bar) versus distance and DM for pulsars in the binned halo regions of the Galactic latitude of $8^{\circ} < |b| < 60^{\circ}$ and in the Galactic longitude ranges of $10^{\circ} < l < 30^{\circ}$ (*left*) and $30^{\circ} < l < 50^{\circ}$ (*right*). The red stars denote the newly obtained RMs for faint pulsars by FAST. The black lines represent the robust straight-line fitting (see §15.7 in Press et al., 1992) to RMs for pulsars. The mean line-of-sight magnetic field and its statistical uncertainty are given inside the panels, with positive slopes corresponding to mean fields towards us. The uncertainties of DMs are typically less than the symbol size and not plotted. The distance uncertainties for two thirds of pulsars are smaller than 20% (Yao et al., 2017).

3 Magnetic fields in the Galactic halo

data, we can investigate the nature of magnetic fields in the halo as follows.

Though the magnetic field structures in the Galactic halo have been qualitatively proposed by Han et al. (1997, 1999), and then quantitatively modelled by, e.g., Jansson & Farrar (2012); Prouza & Šmída (2003); Pshirkov et al. (2011); Sun et al. (2008); Terral & Ferrière (2017); Xu & Han (2019), many key parameters such as the scale radius, the scale height, the field strength and its variations as a function of radius and height, have not been well determined yet. There have been some efforts to analysis of pulsar RMs for the scale height of the Galactic halo fields (Sobey et al., 2019) and the field strength (Xu & Han, 2019). Based on much more pulsar

3.1 The strength of magnetic fields in the Galactic halo

Since the RM distributions of pulsars and EGRS shows coherent structures on scales of several degrees to tens of degrees on the sky, if the halo fields are coherent on the large scales, the strength of magnetic fields can be estimated from the variations of pulsar RMs against DMs in a small sky area where pulsars are located in similar directions.

Considering the number density of pulsars, we divide the middle Galactic latitude region into a number of modest-

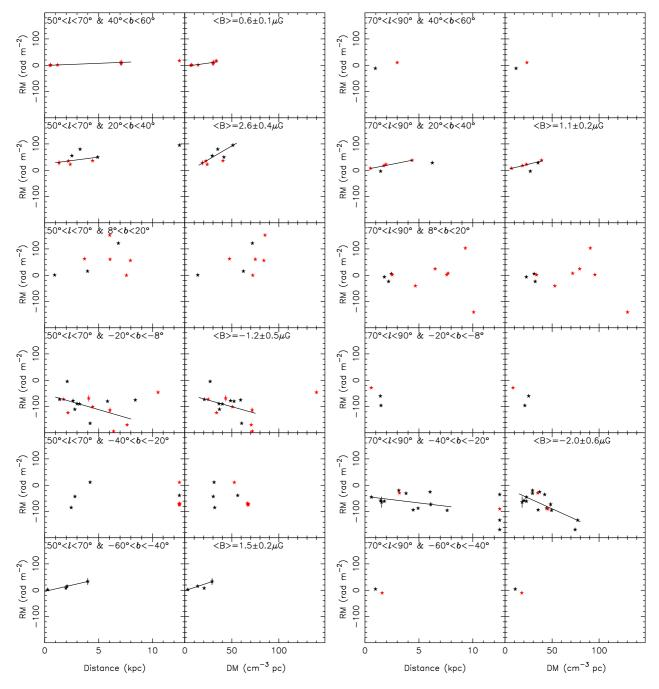


Figure 3 Same as Figure 2 but for RMs for pulsars in the binned halo regions of the Galactic longitude ranges $50^{\circ} < l < 70^{\circ}$ (*left*) and $70^{\circ} < l < 90^{\circ}$ (*right*).

sized bins to examine the RM trends over different distance intervals to pulsars. As shown in Figure 1, we make three Galactic latitude ranges for each hemisphere above and below the Galactic plane: $|b| = (8^{\circ}, 20^{\circ}), (20^{\circ}, 40^{\circ})$ and $(40^{\circ}, 60^{\circ})$. Then each Galactic latitude range is further divided into six longitude ranges, four in the first quadrant from $l = 10^{\circ}$ to $l = 90^{\circ}$ with a width of 20° and two in the second quadrant from $l = 90^{\circ}$ to $l = 180^{\circ}$ with a width of 45°. The Galactic longitude ranges $l < 10^{\circ}$ excluded because the large-scale azimuthal fields become nearly perpendicular to the lines of sight close to the meridian through the Galactic Centre, and hence not easy to measure using Faraday rotation.

Since distances of individual pulsars determined from the Galactic electron density distribution models have unpredictable uncertainties and RMs of individual pulsars are subjected to small-scale fluctuations of the magnetic fields, following Han et al. (2006, 2018), we quantify the RM trends by fitting the variations of RM against DM and distance for groups of pulsars over some distance intervals where a significant correlation between RM and DM exists. To determine the RM-DM slope, i.e., the averaged field strength along the line of sight, the Maximum Likelihood Robust Estimate routine (see §15.7 in Press et al., 1992) is used (i.e., the MEDFIT subroutine). The "robust" fitting is necessary to minimize the effects of outliers that could influence the slope of the fitted line resulting from un-modeled fluctuations of electron density and/or magnetic field along the path. A straight line is plotted in Figure 2, 3 and 4 for RMs over distance/DM ranges where the result is significant at least above 2-sigma of nonezero⁶⁾ The averaging over groups of pulsars will minimize the effects of distance uncertainties of individual pulsars. The uncertainty of the slope is taken as the mean absolute deviation of RMs from the fitted line divided by the DM range for the fitting. The scatter of data points around the fitted line reflects the random component of magnetic fields on the line of sight rather than the effects of small RM measurement uncertainties. Positive slopes of RM-DM denote magnetic fields with a direction towards us, while negative slopes denote fields pointing away from us. To improve the field estimates reliability, we have omitted the pulsar RMs with uncertainties larger than 30 rad m^{-2} .

We emphasize that the estimated magnetic fields are derived merely from the fits to RM versus DM. Figure 2 and 3 show pulsar RMs versus distance and DM in the halo areas towards the inner Galaxy, if there are more than 4 pulsars in the binned region, and Figure 4 show these relations towards the outer Galaxy. From the top sub-panels down, each shows RM relations in the regions from the northern hemisphere to the southern hemisphere. All derived values of magnetic field strength have more than or about 3-sigma significance of none-zero as listed in Table 4.

Towards the inner halo regions, as shown in Figure 2 and 3 and values for the longitude ranges $10^{\circ} < l < 90^{\circ}$ in Table 4, the estimated magnetic fields have positive values in the northern hemisphere and negative in the southern hemisphere, consistent with a bi-toroidal configuration of opposite field directions above and below the Galactic plane proposed by Han et al. (1997, 1999). The field strengths above and below the Galactic plane are roughly consistent with each other within the uncertainties, around 2 μ G at 30° < l < 70°. In most of the regions where the pulsar RM-DM data can be fitted (at least 2-sigma significance of non-zero), the far end of distance range for the fit is around 4-6 kpc. The RM data of pulsars have a larger dispersion at larger distances. The RM-DM data in some regions cannot be fitted due to either a small number of pulsars or a large scatter of RM values, but the RM tendency indicates a field as same as neighboring

regions in the same hemisphere.

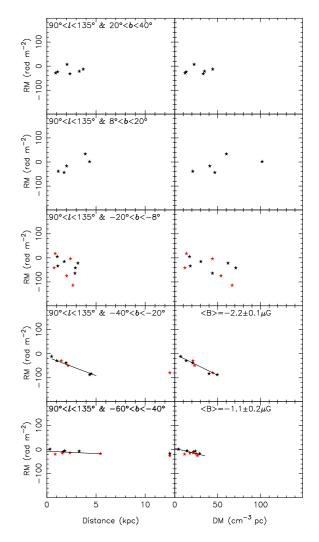


Figure 4 Same as Figure 2 but for RMs for pulsars in the binned halo regions of the Galactic longitude range $90^{\circ} < l < 135^{\circ}$.

Towards the outer Galactic halo, as shown in Figure 4, good RM-DM relations only exist in the southern hemisphere at 90° < l < 135°. The maximum strength of line-of-sight component is up to around 2.2 μ G, which indicates strong large-scale toroidal fields also exist in the south outer halo.

3.2 The scale height of the halo magnetic field

Early estimates of the scale height of the Galactic magnetic field are mainly based on RMs of EGRS. By assuming a uniform magnetic field model, Simard-Normandin & Kronberg (1980) estimate the full thickness of the magnetic disk of around 1.4 kpc by fitting the RM variance of EGRS in bins of

⁶⁾ The straight line fitting over the DM range reflects a general trend which indicates the mean magnetic field. The scatter around the fitted line is mainly caused by the random magnetic field, rather than small measurement uncertainties. Therefore, the returned uncertainty of the fit represents the random magnetic field. Therefore, the 3-sigma criterion should not be a compulsory criterion if the random magnetic field is comparable to the large-scale mean magnetic field. For example, $0.5 \pm 0.2 \mu$ G is a good fitting, not necessary over 3σ .

 10° in galactic latitude. Han & Qiao (1994) combine the uniform model of Simard-Normandin & Kronberg (1980) with variations of both field strength and electron density to estimate the scale height of about 1.2 ± 0.4 kpc. The scale height would be much larger if a smaller electron density is adopted (Gaensler et al., 2008).

| b-range | D-range | DM-range | No. | B_{\parallel} | B-field | | | | | | |
|-------------------------------|-------------------------------|----------------------|----------|-----------------|-----------|--|--|--|--|--|--|
| | (kpc) | $(cm^{-3} pc)$ | PSRs | (µG) | Direction | | | | | | |
| | $10^{\circ} < l < 30^{\circ}$ | | | | | | | | | | |
| (20°, 40°) | 0.5-4.5 | 5-40 | 5 | $+1.1\pm0.2$ | ccw | | | | | | |
| (8°, 20°) | 0.3-3.0 | 0-65 | 12 | $+0.8\pm0.2$ | ccw | | | | | | |
| $(-20^{\circ}, -8^{\circ})$ | 0.5 - 4.0 | 15-70 | 9 | -1.2 ± 0.4 | cw | | | | | | |
| $(-40^{\circ}, -20^{\circ})$ | 0.5 - 4.0 | 15-55 | 5 | -0.9±0.1 | cw | | | | | | |
| $30^{\circ} < l < 50^{\circ}$ | | | | | | | | | | | |
| (40°, 60°) | 1.0-3.5 | 10-30 | 4 | $+3.0\pm0.1$ | ccw | | | | | | |
| $(20^{\circ}, 40^{\circ})$ | 1.0-4.5 | 15-55 | 14 | $+2.1\pm0.4$ | ccw | | | | | | |
| (8°, 20°) | 1.0 - 5.0 | 20-70 | 20 | $+3.0\pm0.6$ | ccw | | | | | | |
| $(-40^{\circ}, -20^{\circ})$ | 0.5-3.0 | 5-40 | 6 | -2.2 ± 0.5 | cw | | | | | | |
| | | $50^{\circ} < l < 1$ | 70° | | | | | | | | |
| (40°, 60°) | 0.5-8 | 5-35 | 7 | $+0.6\pm0.1$ | CCW | | | | | | |
| $(20^{\circ}, 40^{\circ})$ | 1-5 | 15-55 | 8 | $+2.6\pm0.4$ | ccw | | | | | | |
| $(-20^{\circ}, -8^{\circ})$ | 1-8 | 15-75 | 16 | -1.2 ± 0.5 | cw | | | | | | |
| $(-60^{\circ}, -40^{\circ})$ | 0–4 | 0-30 | 4 | $+1.5\pm0.2$ | ccw | | | | | | |
| | | $70^{\circ} < l < 1$ | 90° | | | | | | | | |
| (20°, 40°) | 0.5-4.5 | 5-40 | 6 | $+1.1\pm0.2$ | ccw | | | | | | |
| $(-40^{\circ}, -20^{\circ})$ | 0.5 - 8 | 15-80 | 17 | -2.0 ± 0.6 | cw | | | | | | |
| | | $90^{\circ} < l < 1$ | 135° | | | | | | | | |
| (-40°, -20°) | 0.5–5 | 5-50 | 8 | -2.2±0.1 | CW | | | | | | |
| $(-60^{\circ}, -40^{\circ})$ | 0-5.5 | 0-35 | 10 | -1.1±0.2 | CW | | | | | | |
| cw means cloc | kwise and | ccw means co | unterclo | ckwise | | | | | | | |

cw means clockwise, and ccw means counterclockwise.

Direct estimation of the parallel magnetic field along the sight lines decouples the scale heights for electron density and magnetic field. In comparison with the recent LOFAR survey (Sobey et al., 2019) and CHIME survey (Ng et al., 2020), our new measurements have largely increased the number of RMs for the distant pulsars in the first and second Galactic quadrant (see Figure 1). With the Z distribution of halo pulsars in a large range, the scale height of magnetic fields in the Galactic halo can be better constrained.

Figure 5 shows the averaged parallel magnetic field $\langle B_{\parallel} \rangle$ along the line of sight derived by using Equation (2) towards halo pulsars as a function of their vertical heights from the Galactic plane. Again, pulsars with RM uncertainties larger than 30 rad m⁻² are discarded. Pulsars in Q1 indicate positive (negative) magnetic field values above (below) the Galactic plane, and most of those in Q2 have negative values. According to the data number distribution, we divide the data points into four Z-height ranges, |Z| = (0.1, 0.8), (0.8, 1.5),(1.5, 3.0) and (3.0, 5.0) kpc. Referring to Sobey et al. (2019), the envelopes of $\langle B_{\parallel} \rangle$ distribution can be characterized by the "outermost" points, identified as the largest absolute values in the ranges. Exponential envelopes are clearly seen for magnetic fields at both positive and negative heights, as expressed by

$$\langle B_{\parallel} \rangle = \langle B_{\parallel} \rangle_0 \exp(-|Z|/H), \tag{4}$$

where $\langle B_{\parallel} \rangle_0$ is the constant field value at Z = 0 and H is the scale height of magnetic fields. The magnetic scale heights derived in the areas of Q1+ and Q1- have a value of 2.7~3.0 kpc. The scale height in the Q2- area has a value of 3.7 kpc but with large uncertainty. In contrast, the Q2+ area has a much smaller scale height, only 0.8 kpc. The large scale heights in the three areas of Q1+, Q1-, and Q2- are also supported by distant pulsars with vertical height beyond 6 kpc, as seen in the figure, though distances of those distant pulsars are likely overestimated. The fits to all pulsar data for the three areas of Q1&Q2- gives a value of 2.7±0.3 kpc, slightly larger than the scale height of 2.0 kpc estimated by Sobey et al. (2019). Note that this derived value of 2.7 kpc is the

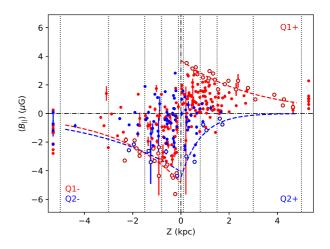


Figure 5 The parallel magnetic fields along the sight-line path as a function of vertical height above/below the Galactic plane for the halo pulsars of $|b| > 8^{\circ}$ located in the first Galactic quadrant (Q1: $10^{\circ} < l < 90^{\circ}$) and the second quadrant (Q2: $90^{\circ} < l < 180^{\circ}$). The vertical dotted lines indicate the height at |Z| = 0.1, 0.8, 1.5, 3.0 and 5.0 kpc. Pulsars with heights beyond 6 kpc are plotted at |Z| = 5.3 kpc. Red points represent pulsars in Q1, and blue points in Q2. The "outermost" points in the four areas labeled Q1+, Q1-, Q2+ and Q2- are indicated by open circles. Dashed lines outline fitting results to the "outermost" data points.

4 Magnetic fields in the first quadrant of the Galactic disk

The GPPS survey has discovered more than 500 new pulsars in the Galactic disk of $|b| < 10^\circ$, and redetected most of previously known pulsars in the survey region (Han et al., 2021). Polarization data are recorded for most of the pulsars during the survey observation. In the FAST pulsar database of

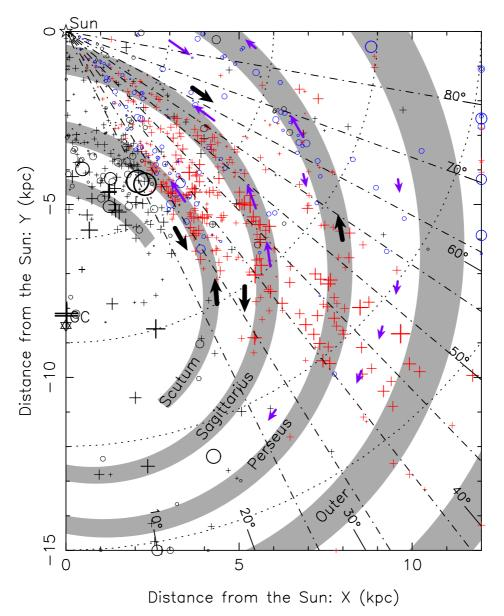


Figure 6 RM distribution of pulsars of $|b| < 8^{\circ}$ in the first Galactic quadrant. The symbols are as same as in Figure 1. New measurements are indicated by red crosses and blue circles for positive and negative values. The approximate locations of spiral arms (see Hou & Han, 2014) are indicated in shadow. The dot-dashed lines give the longitude boundaries for the RM analyses in this paper. Distances to pulsars are estimated by using the YMW16 Galactic electron density distribution model (Yao et al., 2017). Two thirds of them have an uncertainty less than 20%. Pulsars with distances too large to show in the plot ranges are plotted at the boundaries. Magnetic field directions inferred from RM-DM fits (at least 2-sigma significance of non-zero) of pulsars are plotted with thick long arrows representing new determinations and with thin arrows for previously known directions. Short arrows give a inferred direction derived from the RM comparison of EGRS and most distant pulsars.

Wang et al. (2022), we determined RMs for the newly discovered pulsars and many known pulsars (including 134 RMs of halo pulsars in this work). Among them, RMs of 311 pulsars are first time measured, and RMs of 161 pulsars are updated. This large number of RMs for weak distant pulsars in the Galactic longitude of $26^{\circ} < l < 90^{\circ}$ in the first quadrant (see Figure 6) increased by a factor of more than two compared to the previous work in the longitude ranges (Han et al., 2018). This has enabled us to explore the magnetic fields in farther arms up to 15 kpc in the first Galactic quadrant. Han et al. (2018) have shown counterclockwise magnetic fields in spiral arms from pulsars with positive RMs and reversed field directions in interarm regions inferred from distant pulsars and EGRS. However, magnetic fields beyond the tangential region of spiral arms are not well constrained yet. We make quantitative analysis of RM variation against DM and distance for pulsars in the first quadrant following Han et al. (2018). Similar to the halo pulsars, we make the robust straight-line fitting (see §15.7 in Press et al., 1992) to RMs against distance over specified distance intervals and RM

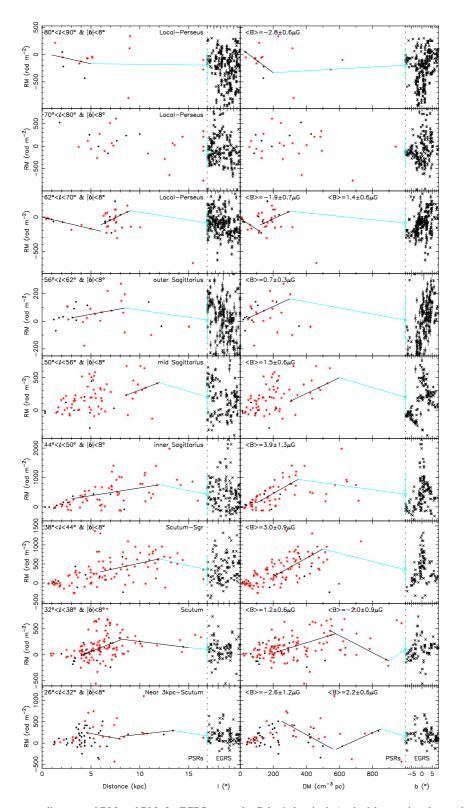


Figure 7 RMs for pulsars versus distance and DM, and RMs for EGRS versus the Galactic longitude (scale ticks are given but not labeled) and the Galactic latitude in several longitude intervals at $26^{\circ} < l < 90^{\circ}$ of the Galactic disk. The red stars denote the newly obtained RMs by the FAST, and the black dots represent previously known RMs. The black lines represent the robust straight-line fitting (see §15.7 in Press et al., 1992) to RMs for pulsars. The blue lines indicate the comparison of RMs of the most distant pulsars to the median of the EGRS RMs that are denoted by the blue squares with error bars representing the standard deviation from the median in the region. The EGRS RMs are collected from the literature (Brown et al., 2003; Clegg et al., 1992; Lazio et al., 1990; Ma et al., 2020; Schnitzeler et al., 2019; Shanahan et al., 2019; Taylor et al., 2009; Van Eck et al., 2011, 2021).

 Table 5
 Magnetic fields in the first Galactic quadrant

| Region | l-range | D-range | DM-range | No. PSRs | B_{\parallel} | B-field | Arrow 1 | Arrow D |
|------------------------|-------------------------------|----------|----------------------------------|----------|-----------------|-----------|---------|---------|
| | (°) | (kpc) | $(\mathrm{cm}^{-3} \mathrm{pc})$ | or EGRS | (µG) | Direction | (°) | (kpc) |
| Near 3-kpc–Scutum_1 | $26^\circ < l < 32^\circ$ | 4.5-8.0 | 250-560 | 21 | -2.6±1.2 | cw | 29 | 6.5 |
| Near 3-kpc–Scutum_2 | $26^\circ < l < 32^\circ$ | 8.0-13.5 | 580-850 | 6 | 2.2 ± 0.6 | ccw | 29 | 9.0 |
| Near 3-kpc-Scutum-EGRS | $26^{\circ} < l < 32^{\circ}$ | 13.5–E | 850–E | 92 | _ | cw | 29 | 12.5 |
| Scutum_1 | $32^{\circ} < l < 38^{\circ}$ | 4.0-8.0 | 200-580 | 73 | 1.2 ± 0.6 | ccw | 35 | 6.0 |
| Scutum_2 | $32^{\circ} < l < 38^{\circ}$ | 8.0-15.0 | 540-900 | 19 | -2.0 ± 0.9 | cw | 35 | 9.0 |
| Scutum-EGRS | $32^\circ < l < 38^\circ$ | 15.0-E | 900-E | 87 | _ | _ | _ | _ |
| Scutum-Sgr | $38^\circ < l < 44^\circ$ | 6.0-12.0 | 200-500 | 52 | 3.0 ± 0.9 | ccw | 41 | 9.0 |
| Scutum-Sgr-EGRS | $38^\circ < l < 44^\circ$ | 12.0-Е | 500-E | 105 | _ | cw | 41 | 13.0 |
| inner Sagittarius | $44^\circ < l < 50^\circ$ | 3.0-12.0 | 100-350 | 38 | 3.9 ± 1.3 | ccw | 47 | 7.5 |
| inner Sagittarius-EGRS | $44^\circ < l < 50^\circ$ | 12.0-Е | 350-E | 148 | _ | cw | 47 | 12.5 |
| mid Sagittarius | $50^\circ < l < 56^\circ$ | 8.5-12.0 | 300-600 | 13 | 1.5 ± 0.6 | ccw | 53 | 10.0 |
| mid Sagittarius-EGRS | $50^\circ < l < 56^\circ$ | 12.0-E | 600-E | 126 | _ | cw | 53 | 12.0 |
| outer Sagittarius | $56^\circ < l < 62^\circ$ | 3.0-8.5 | 40-300 | 22 | 0.7 ± 0.3 | ccw | 59 | 5.0 |
| outer Sagittarius–EGRS | $56^\circ < l < 62^\circ$ | 8.5–E | 300-E | 184 | _ | cw | 59 | 8.0 |
| Local-Perseus_1 | $62^{\circ} < l < 70^{\circ}$ | 0-6.0 | 0-120 | 14 | -1.9 ± 0.7 | CW | 66 | 4.0 |
| Local-Perseus_2 | $62^{\circ} < l < 70^{\circ}$ | 6.0-9.0 | 120-300 | 22 | 1.4 ± 0.6 | ccw | 66 | 7.5 |
| Local-Perseus-EGRS | $62^{\circ} < l < 70^{\circ}$ | 9.0–E | 300-E | 232 | _ | CW | 66 | 10.5 |
| Local-Perseus | $70^\circ < l < 80^\circ$ | _ | _ | _ | _ | _ | _ | _ |
| Local-Perseus-EGRS | $70^\circ < l < 80^\circ$ | _ | _ | _ | _ | _ | _ | _ |
| Local-Perseus | $80^{\circ} < l < 90^{\circ}$ | 1.0-5.0 | 20-200 | 11 | -2.8±0.6 | cw | 85 | 3.0 |
| Local-Perseus-EGRS | $80^{\circ} < l < 90^{\circ}$ | 5.0–E | 200–E | 244 | _ | ccw | 85 | 5.5 |

cw means clockwise and ccw means counterclockwise. The field direction obtained by arm to EGRS is indicative and inferred from RMs of the most distant pulsars and the median RM of EGRS.

against DM in DM ranges which match the distance range as closely as possible. The longitude intervals are divided equally with a width of 6° at 26° < l < 62° but a bit wider at l > 62° due to sparse data at larger longitudes. The specified distance intervals for each longitude range are guided by arm/interarm zones characterized by the spiral model of Hou & Han (2014). Again, pulsar RMs with uncertainties larger than 30 rad m⁻² are omitted. The regions for which we have analyzed the RMs are listed in Table 5.

We derive the magnetic field directions from the RM trends beyond the tangential regions of spiral arms that have not been detected before (see Figure 6). Although distances to individual pulsars may be subject to some unpredictable uncertainties, the RM distribution trends versus distance or DM for a group of pulsars can indicate magnetic fields in the range. The pulsar RMs as functions of distance and DM of the regions are presented in Figure 7. The derived field directions are illustrated in Figure 6. Locations of direction arrows at the mean longitude and the approximate mean distance for the relevant RM-DM fit are listed in Table 5.

Inside the Sagittarius arm, spiral arms are tightly enwinded. Previously, the magnetic fields in the Norma arm, the Crux-Scutum arm and the Carina-Sagittarius arm conform to the counterclockwise pattern both in the first and fourth quadrant (Han et al., 2006, 2018; Noutsos et al., 2008). Evidence for clockwise fields in interarm regions is demonstrated in the fourth quadrant (Han et al., 2006, 2018; Nota & Katgert, 2010). The clockwise field near or beyond the Scutum arm was suggested by Rand & Lyne (1994) based on negative pulsars RMs, and supported by variation of EGRS RMs behind the Galactic disk (e.g. Van Eck et al., 2011). The careful analysis gives only weak evidence for clockwise fields in the Scutum-Sagittarius interarm, mainly based on the RM difference between distant pulsars and EGRS (Han et al., 2018).

Figure 7 shows positive RMs decreasing with distance and DM in the Near 3kpc-Scutum interarm tangential region $(26^{\circ} < l < 32^{\circ})$ between 4.5 kpc and 8 kpc, conforming to the clockwise magnetic fields in the Crux-Norma interarm region previously determined in the fourth quadrant (Han et al., 2018). Beyond the interarm region, a positive slope of more distant pulsars (D > 8 kpc) indicates a counterclockwise field that could result from the Scutum arm. Comparison of RMs for most distant pulsars with EGRS RMs may show another reverse farther than these pulsars, though it is not possible to determine exactly where the reversal occurs. Because both the magnetic field strength and the electron density generally decline as the Galactocentric radius increases, it is reasonable to assume the reversal happens in the next arm/interarm region.

In the Scutum tangential region $(32^{\circ} < l < 38^{\circ})$ between 4 kpc and 8 kpc, the increase of RM with distance and DM provides evidence for counterclockwise fields in this region, which is already obtained by Han et al. (2018). The decreasing RM-DM relation beyond the tangential zone based on the newly determined pulsar RMs at D > 8 kpc clearly shows a reversed field in the Scutum-Sgr interarm region or beyond.

Pulsar RMs in the longitude intervals from $38^{\circ} < l < 62^{\circ}$ further show evidence for counterclockwise pattern in dif-

ferent sections of Sagittarius arm and Perseus arm (farther part beyond the tangential regions of these arms), and possible field reversals between the end of fitting regions and the edge of the Galaxy by comparing RMs of distant pulsars and EGRS RMs.

The clockwise magnetic field in the Local interarm within 3 kpc between the Sagittarius arm and Perseus arm has long been known (e.g. Manchester, 1974) based on primarily negative pulsar RMs within 30° of $l = 90^{\circ}$ and mostly positive RMs in the opposite direction. The field direction in the Local-Perseus interarm beyond 3 kpc was not known due to insufficient pulsar data nearer than 6 kpc in the direction of $60^{\circ} < l < 90^{\circ}$. The fields here also cannot be constrained by EGRS RMs behind the disk (Van Eck et al., 2011). Han et al. (2018) show clear evidence for counterclockwise fields in the Perseus arm presented by the increasing RM pattern for pulsars at D > 5 kpc in the range of $60^{\circ} < l < 80^{\circ}$. They also show weak evidence for another field reversal beyond the Perseus arm based on smaller RMs of EGRS in this direction. Based on primarily new RM data from the FAST, as shown in Figure 7, RMs decrease nearer than 6 kpc in the longitude interval $62^{\circ} < l < 70^{\circ}$ and then RM values become positive for distant pulsars beyond 6 kpc. It implies a clockwise field in the Local-Perseus interarm region and a reversal occurs in the Perseus arm. The counterclockwise field in the Perseus arm is echoed by the neighboring longitude interval $70^{\circ} < l < 80^{\circ}$ where a possible positive slope of RM-Distance relation is found for pulsars between 5 kpc and 9 kpc. Beyond the fitting region in the two longitude intervals, there seems to be another field reversal exterior to the Perseus arm indicated by smaller RMs of distant pulsars and EGRS RMs. Pulsar RMs in the longitude range $80^\circ < l < 90^\circ$ also support the clockwise field in the Local-Perseus interarm region.

5 Conclusions

Observations of Faraday rotation of a large number of pulsars inside the Milky Way give key probes to reveal the large-scale Galactic magnetic field structure. The super sensitivity of the FAST enables us to not only discover faint pulsars but also measure their polarization and hence the RMs, which were not possible before by using other radio telescopes. The obtained RMs enable us to explore the feature of the Galactic magnetic fields in much wide regions.

We have measured rotation measures for 134 weak pulsars in the Galactic halo using the FAST, most located in the first Galactic quadrant. The basic parameters for 15 pulsars including positions and period are also improved. Together with many newly determined RMs for newly-discovered pulsars and faint pulsars, and also newly measured RMs for a large number of the known pulsars, we make tomographic analysis of the magnetic field structure both in the Galactic halo and the Galactic disk.

By analyzing the pulsar RM variations against pulsar distance and DM within a number of regions in the Galactic halo, we confirm the halo toroidal fields with opposite directions above and below the Galactic plane and determine the field strength of around 2 μ G. The scale height of halo fields is estimated to be at least 2.7±0.3 kpc.

Tomographic analysis for pulsar RMs in the Galactic longitude range of $26^{\circ} < l < 90^{\circ}$ gives evidence for the clockwise magnetic fields in two interarm regions interior to the Scutum arm and between the Scutum and the Sagittarius arm, respectively. We confirm the counterclockwise field pattern in the Sagittarius arm and Perseus arm. The clockwise field direction in the Local-Perseus interarm region and field reversals in the Perseus arm and beyond are also well revealed by newly observed pulsar RMs by the FAST.

Acknowledgements. This work is supported by the National Natural Science Foundation of China (Grant Nos. 11988101, 11833009, and U2031115), the Key Research Program of the Chinese Academy of Sciences (Grant No. QYZDJSSW- SLH021), and the National SKA Program of China (Grant No. 2022SKA0120103). Pengfei Wang was supported by the National Natural Science Foundation of China (Grant No. 11873058 and 12133004), and the National SKA Program of China (Grant No. 2020SKA0120200). We thank Prof. R.T. Gangadhara for careful English corrections. The GPPS survey is one of the five key projects carried out by FAST, which is a Chinese national mega-science facility built and operated by the National Astronomical Observatories, Chinese Academy of Sciences.

References

- Beck, R., Shukurov, A., Sokoloff, D., & Wielebinski, R. 2003, AAP, 411, 99
- Bennett, C. L., Larson, D., Weiland, J. L., et al. 2013, ApJS, 208, 20
- Beuermann, K., Kanbach, G., & Berkhuijsen, E. M. 1985, AAP, 153, 17
- Bilous, A. V., Kondratiev, V. I., Kramer, M., et al. 2016, AAP, 591, A134
- Brown, J. C., Haverkorn, M., Gaensler, B. M., et al. 2007, ApJ, 663, 258
- Brown, J. C., Taylor, A. R., & Jackel, B. J. 2003, ApJS, 145, 213
- Chi, X., & Wolfendale, A. W. 1990, Journal of Physics G Nuclear Physics, 16, 1409
- Clegg, A. W., Cordes, J. M., Simonetti, J. M., & Kulkarni, S. R. 1992, ApJ, 386, 143
- Clemens, D. P., Pinnick, A. F., Pavel, M. D., & Taylor, B. W. 2012, ApJS, 200, 19
- Crutcher, R. M. 2012, ARA&A, 50, 29
- Crutcher, R. M., Wandelt, B., Heiles, C., Falgarone, E., & Troland, T. H. 2010, ApJ, 725, 466
- Deneva, J. S., Stovall, K., McLaughlin, M. A., et al. 2013, ApJ, 775, 51
- Deneva, J. S., Stovall, K., McLaughlin, M. A., et al. 2016, ApJ, 821, 10
- Edwards, R. T., Bailes, M., van Straten, W., & Britton, M. C. 2001, MNRAS, 326, 358

- Gaensler, B. M., Madsen, G. J., Chatterjee, S., & Mao, S. A. 2008, PASA, 25, 184
- Gao, X. Y., Reich, W., Sun, X. H., et al. 2022, SCPMA, 65, 129705

Han, J. L. 2017, ARA&A, 55, 111

- Han, J. L., Manchester, R. N., Berkhuijsen, E. M., & Beck, R. 1997, A&A, 322, 98
- Han, J. L., Manchester, R. N., Lyne, A. G., & Qiao, G. J. 2002, ApJ, 570, L17
- Han, J. L., Manchester, R. N., Lyne, A. G., Qiao, G. J., & van Straten, W. 2006, ApJ, 642, 868
- Han, J. L., Manchester, R. N., & Qiao, G. J. 1999, MNRAS, 306, 371
- Han, J. L., Manchester, R. N., van Straten, W., & Demorest, P. 2018, ApJS, 234, 11
- Han, J. L., & Qiao, G. J. 1994, AAP, 288, 759
- Han, J. L., Wang, C., Wang, P. F., et al. 2021, Research in Astronomy and Astrophysics, 21, 107
- Heiles, C. 1996, ApJ, 462, 316
- Hong, T., Han, J. L., Hou, L. G., et al. 2022, SCPMA, 65, 129702
- Hotan, A. W., van Straten, W., & Manchester, R. N. 2004, PASA, 21, 302
- Hou, L. G., & Han, J. L. 2014, AAP, 569, A125
- Hou, L. G., Han, J. L., Hong, T., Gao, X. Y., & Wang, C. 2022, SCPMA, 65, 129703
- Hutschenreuter, S., Anderson, C. S., Betti, S., et al. 2022, AAP, 657, A43
- Indrani, C., & Deshpande, A. A. 1999, New Ast., 4, 33
- Jansson, R., & Farrar, G. R. 2012, ApJ, 757, 14
- Jiang, P., Yue, Y., Gan, H., et al. 2019, Science China Physics, Mechanics, and Astronomy, 62, 959502
- Lazio, T. J., Spangler, S. R., & Cordes, J. M. 1990, ApJ, 363, 515
- Letessier-Selvon, A., & Stanev, T. 2011, Reviews of Modern Physics, 83, 907
- Lommen, A. N., Zepka, A., Backer, D. C., et al. 2000, ApJ, 545, 1007
- Lyne, A. G., & Smith, F. G. 1989, MNRAS, 237, 533
- Ma, Y. K., Mao, S. A., Ordog, A., & Brown, J. C. 2020, MNRAS, 497, 3097
- Manchester, R. N. 1974, ApJ, 188, 637
- Manchester, R. N., Hobbs, G. B., Teoh, A., & Hobbs, M. 2005, AJ, 129, 1993
- Mao, S. A., Gaensler, B. M., Haverkorn, M., et al. 2010, ApJ, 714, 1170
- Mao, S. A., McClure-Griffiths, N. M., Gaensler, B. M., et al. 2012, ApJ, 755, 21
- Men, H., Ferrière, K., & Han, J. L. 2008, AAP, 486, 819
- Nan, R. 2008, in Society of Photo-Optical Instrumentation Engineers (SPIE) Conference Series, Vol. 7012, Ground-based and Airborne Telescopes II, ed. L. M. Stepp & R. Gilmozzi, 70121E
- Nan, R., Li, D., Jin, C., et al. 2011, International Journal of Modern Physics D, 20, 989
- Ng, C., Pandhi, A., Naidu, A., et al. 2020, MNRAS, 496, 2836
- Nota, T., & Katgert, P. 2010, AAP, 513, A65
- Noutsos, A., Johnston, S., Kramer, M., & Karastergiou, A. 2008, MNRAS, 386, 1881
- Oppermann, N., Junklewitz, H., Robbers, G., et al. 2012, AAP, 542, A93
- Oppermann, N., Junklewitz, H., Greiner, M., et al. 2015, AAP, 575, A118

- Ordog, A., Brown, J. C., Kothes, R., & Landecker, T. L. 2017, AAP, 603, A15
- Planck Collaboration, Adam, R., Ade, P. A. R., et al. 2016a, AAP, 594, A1

Planck Collaboration, Adam, R., Ade, P. A. R., et al. 2016b, AAP, 596, A103

- Press, W. H., Teukolsky, S. A., Vetterling, W. T., & Flannery, B. P. 1992, Numerical Recipes: The Art of Scientific Computing, 2nd edition (Cambridge: Cambridge University Press)
- Prouza, M., & Šmída, R. 2003, AAP, 410, 1
- Pshirkov, M. S., Tinyakov, P. G., Kronberg, P. P., & Newton-McGee, K. J. 2011, ApJ, 738, 192
- Rand, R. J., & Kulkarni, S. R. 1989, ApJ, 343, 760
- Rand, R. J., & Lyne, A. G. 1994, MNRAS, 268, 497
- Sanidas, S., Cooper, S., Bassa, C. G., et al. 2019, AAP, 626, A104
- Schnitzeler, D. H. F. M., Carretti, E., Wieringa, M. H., et al. 2019, MNRAS, 485, 1293
- Seta, A., & Federrath, C. 2021, MNRAS, 502, 2220
- Shanahan, R., Lemmer, S. J., Stil, J. M., et al. 2019, ApJ, 887, L7
- Simard-Normandin, M., & Kronberg, P. P. 1980, ApJ, 242, 74
- Sobey, C., Bilous, A. V., Grießmeier, J.-M., et al. 2019, MNRAS, 484, 3646
- Sotomayor-Beltran, C., Sobey, C., Hessels, J. W. T., et al. 2013, ionFR: Ionospheric Faraday rotation, Astrophysics Source Code Library, record ascl:1303.022
- Spiewak, R., Bailes, M., Miles, M. T., et al. 2022, arXiv e-prints, arXiv:2204.04115
- Sun, X. H., Reich, W., Waelkens, A., & Enßlin, T. A. 2008, AAP, 477, 573
- Taylor, A. R., Stil, J. M., & Sunstrum, C. 2009, ApJ, 702, 1230
- Terral, P., & Ferrière, K. 2017, AAP, 600, A29
- Thomson, R. C., & Nelson, A. H. 1980, MNRAS, 191, 863
- Tyul'bashev, S. A., Tyul'bashev, V. S., Oreshko, V. V., & Logvinenko, S. V. 2016, Astronomy Reports, 60, 220
- Tyul'bashev, S. A., Tyul'bashev, V. S., Kitaeva, M. A., et al. 2017, Astronomy Reports, 61, 848
- Vallee, J. P. 1991, ApJ, 366, 450
- Vallée, J. P. 2005, ApJ, 619, 297
- Van Eck, C. L., Brown, J. C., Stil, J. M., et al. 2011, ApJ, 728, 97
- Van Eck, C. L., Brown, J. C., Ordog, A., et al. 2021, ApJS, 253, 48
- van Straten, W., & Bailes, M. 2011, PASA, 28, 1
- Wahl, H. M., McLaughlin, M. A., Gentile, P. A., et al. 2022, ApJ, 926, 168
- Wang, C., Han, J. L., & Lai, D. 2011, MNRAS, 417, 1183
- Wang, P. F., Han, J. L., Xu, J., et al. 2022, RAA, Submitted
- Wu, Q., Kim, J., & Ryu, D. 2015, New Ast., 34, 21
- Wu, Q., Kim, J., Ryu, D., Cho, J., & Alexander, P. 2009, ApJ, 705, L86
- Xiao, M., Perez, K. M., Giannotti, M., et al. 2021, Phys. Rev. Lett., 126, 031101
- Xu, J., & Han, J.-L. 2014, Research in Astronomy and Astrophysics, 14, 942
- Xu, J., & Han, J. L. 2019, MNRAS, 486, 4275
- Yao, J. M., Manchester, R. N., & Wang, N. 2017, ApJ, 835, 29