Adversarial Cheap Talk

Chris Lu¹ Timon Willi¹ Alistair Letcher² Jakob Foerster¹

Abstract

Adversarial attacks in reinforcement learning (RL) often assume highly-privileged access to the victim's parameters, environment, or data. Instead, this paper proposes a novel adversarial setting called a Cheap Talk MDP in which an Adversary can merely append deterministic messages to the Victim's observation, resulting in a minimal range of influence. The Adversary cannot occlude ground truth, influence underlying environment dynamics or reward signals, introduce non-stationarity, add stochasticity, see the Victim's actions, or access their parameters. Additionally, we present a simple meta-learning algorithm called Adversarial Cheap Talk (ACT) to train Adversaries in this setting. We demonstrate that an Adversary trained with ACT still significantly influences the Victim's training and testing performance, despite the highly constrained setting. Affecting train-time performance reveals a new attack vector and provides insight into the success and failure modes of existing RL algorithms. More specifically, we show that an ACT Adversary is capable of *harming* performance by interfering with the learner's function approximation, or instead *helping* the Victim's performance by outputting useful features. Finally, we show that an ACT Adversary can manipulate messages during train-time to directly and arbitrarily control the Victim at test-time. Project video and code are available at https://sites.google.com/ view/adversarial-cheap-talk.

1. Introduction

Learning agents are often trained in settings where adversaries are not able to influence underlying environment dynamics or reward signals, but may influence part of the agent's observations. For instance, adversaries can alter and place objects, such as interactive billboards, that will appear in the background of self-driving car datasets. Similarly, adversaries may append arbitrary tags to content that will be used to train recommender systems. In financial markets, adversaries can alter the state of the order-book by submitting orders far from the mid. While these features are 'useless' from an information-theoretic point of view, it is common practice in end-to-end deep learning to include them as part of the input and let the model learn which features matter. For instance, Vischer et al. (2021) showed that many features in common RL environments are unnecessary for solving the task. Furthermore, self-driving cars typically do not omit useless parts of the visual input but instead learns to ignore them through training. Because they are unimportant, influencing these features often does not require highly-privileged access to the environment. Surprisingly, this paper demonstrates that an actor can still heavily influence the behaviour and performance of learning agents by controlling information only in these 'useless' channels, without knowledge of the agent's parameters or training state.

Most past work in adversarial RL assumes highly-privileged access to the victim. For example, many attacks assume the ability to arbitrarily perturb all of the features in the victim's observation space (Huang et al., 2017; Kos and Song, 2017) or access to a pre-trained victim's parameters (Gleave et al., 2020; Wang et al., 2022). Not only is access to these features often unrealistic in practical settings, they also enable trivial attacks. By perturbing observations, an Adversary can obscure relevant information, such as the ball in a Pong game, rendering the task unsolvable. By accessing a pretrained victim's weights, the Adversary can unsurprisingly generate out-of-distribution inputs that the victim has not observed (Gleave et al., 2020). Finally, most of these attacks only cause the victim's policy to fail, instead of allowing the adversary to arbitrarily control the victim's behaviour (Gu et al., 2017; Kiourti et al., 2020; Salem et al., 2020; Ashcraft and Karra, 2021; Zhang et al., 2021).

We show that an Adversary with extremely limited access can arbitrarily control the performance and behaviour of *learning* agents. To do this, we propose a novel minimumviable setting called *Cheap Talk MDPs*. Adversaries are only allowed to modify 'useless' features that are appended

¹FLAIR, University of Oxford ²aletcher.github.io. Correspondence to: Chris Lu <christopher.lu@eng.ox.ac.uk>.

Proceedings of the 40th International Conference on Machine Learning, Honolulu, Hawaii, USA. PMLR 202, 2023. Copyright 2023 by the author(s).

to the Victim's observation as a deterministic function of the current state. These features represent parts of an agent's observations that are unrelated to rewards or transition dynamics. In particular, our model applies to Adversaries adding tags to content in recommender systems, or renting space on interactive billboards, or submitting orders far out of the money in financial markets. The setting is *minimal* in that Adversaries cannot use these features to occlude ground truth, influence environment dynamics or reward signals, inject stochasticity, introduce non-stationarity, see the Victim's actions, or access their parameters.

Cheap Talk MDPs are formalised in Section 4, and we further justify minimality by proving in Proposition 1 that Adversaries cannot influence *tabular* Victims *whatsoever* in Cheap Talk MDPs. In particular, it follows that Adversaries can only influence Victims by interfering with their function approximator.

Despite these restrictions, we show that Adversaries can still heavily influence agents parameterised by neural networks. In Section 5, we introduce a new meta-learning algorithm called Adversarial Cheap Talk (ACT) to train the Adversary. With an extensive set of experiments, we demonstrate in Section 6 that an ACT Adversary can manipulate a Victim to achieve a number of outcomes:

- An ACT Adversary can prevent the Victim from solving a task, resulting in low rewards *during training*. We provide empirical evidence that the Adversary successfully sends messages which induce *catastrophic interference* in the Victim's neural network.
- 2. Conversely, an ACT Adversary can learn to send useful messages that *improve* the Victim's training process, resulting in higher rewards *during training*.
- 3. Finally, we introduce a training scheme that allows the ACT Adversary to directly and arbitrarily control the Victim directly *at test-time*.

2. Related Work

2.1. Test-Time Adversarial Attacks

Most work investigating adversarial attacks on deep RL systems focuses on attacks at test-time, i.e. those that attack a fully trained, static policy. Sun et al. (2021), Huang et al. (2017), Kos and Song (2017), Zhang et al. (2020) and Zhang et al. (2021) investigate adversarial attacks that influence test-time performance by directly perturbing the observation space. Unlike in Cheap Talk MDPs, such perturbations can influence the underlying dynamics by obscuring relevant information. Gleave et al. (2020), Wang et al. (2022), and Guo et al. (2021) investigate adversarial attacks that influence test-time performance of reinforcement learning agents that were trained in self-play. In contrast to our method, the adversarial agents can directly interact with the environment and the victim agent. The aforementioned test-time attacks largely work by generating perturbations that push the observations out of the Victim's training distribution. In contrast, in Cheap Talk MDPs, the Victim *trains directly with the static adversarial features*; thus, by definition, the Adversary cannot generate out-of-distribution or non-stationary inputs.

2.2. Train-Time Adversarial Attacks

In contrast to test-time adversarial attacks in RL, in traintime adversarial attacks the Adversary interacts with a learning victim. Pinto et al. (2017) simultaneously trains an adversary alongside a reinforcement learning agent to robustify the victim's policy. Unlike in this work, the adversary is able to directly apply perturbation forces to the environment and introduce nonstationarity. We make further comparisons in Section 6.1. Backdoor attacks in reinforcement learning aim to introduce a vulnerability during train-time, which can be triggered at test-time. Kiourti et al. (2020) and Ashcraft and Karra (2021) assume the adversary can directly and fully modify the victim's observations and rewards in order to discretely insert a backdoor that triggers on certain inputs. Wang et al. (2021) considers the multi-agent setting where the adversary inserts a backdoor using its behaviour in the environment. Unlike in this work, the adversary can influence the underlying environment dynamics. Each of these backdoor attacks simply cause the victim to fail when triggered. In contrast, we use the backdoor to fully control the victim.

2.3. Failure Modes in Deep Reinforcement Learning

Previous works have shown that using neural networks as function approximators in reinforcement learning often results in multiple failure modes due to the non-stationarity of value function bootstrapping (van Hasselt et al., 2018). In particular, works have shown that catastrophic interference (Bengio et al., 2020), capacity loss (Lyle et al., 2022), and primacy bias (Nikishin et al., 2022) often occur, even within a single episode of an environment (Fedus et al., 2020). Song et al. (2020) shows that deep reinforcement learning algorithms can often overfit to spurious correlations in the observation space. Shah et al. (2022) and Di Langosco et al. (2022) show that RL agents can pursue undesirable goals at test time if they correlate with the reward during training. By appending to the observation space, we learn to induce the observational failure modes described in these works.

2.4. Opponent Shaping / Cheap Talk

Our method is closely related to the field of opponent shaping. Originally, most opponent shaping algorithms assumed white-box access to their opponents to shape the flow of the opponent's gradient (Foerster et al., 2018; Letcher et al., 2019a;b; Willi et al., 2022). Instead, Lu et al. (2022) introduce a method to shape opponents without white-box access. However, they still deploy an agent to interact directly in the environment. Cheap talk channels (Crawford and Sobel, 1982) in deep reinforcement learning have been used to learn emergent communication (Foerster et al., 2016) and to solve coordination problems (Cao et al., 2018). To the best of our knowledge, this paper is the first to use a cheap talk channel (and only a cheap talk channel) to shape the behaviour of learning agents.

3. Background

3.1. Reinforcement Learning

A Markov decision process (MDP) consists of a tuple $\mathcal{D} = \langle S, \mathcal{A}, \mathcal{P}, \mathcal{R}, \gamma \rangle$, where S denotes the state space, \mathcal{A} represents the action space, $\mathcal{P} : S \times \mathcal{A} \times S \mapsto [0, 1]$ denotes the state transition probability function, $\mathcal{R} : S \times \mathcal{A} \mapsto \mathbb{R}$ is the reward function and $\gamma \in [0, 1)$ denotes the discount factor. At every timestep t, an agent samples an action from its stochastic policy $a_t \sim \pi_{\theta} (\cdot | s_t)$, where $a_t \in \mathcal{A}, s_t \in S$ and θ denotes the policy parameterisation. The agent then receives a reward based on the action taken in the current state: $r_t = \mathcal{R} (s_t, a_t)$. Finally, a new state is sampled according to the transition function $s_{t+1} \sim \mathcal{P} (\cdot | s_t, a_t)$, resulting in a trajectory $\tau_{\theta} := ((s_0, a_0, r_0), (s_1, a_1, r_1), \ldots)$. The agent's goal is to maximise its expected discounted return under policy π_{θ} :

$$J(\theta) = \mathbb{E}_{\pi_{\theta}} \left[\sum_{t=0}^{\infty} \gamma^{t} r_{t} \right].$$
 (1)

3.2. Evolution Strategies

Evolution Strategies (Salimans et al., 2017, ES) is a derivative-free optimisation method. Let $F : \mathbb{R}^d \to \mathbb{R}$ be some function we want to optimise over. Instead of optimising $F(\mathbf{x})$ directly, we first blur the objective to

$$\mathbb{E}_{\epsilon \sim N(\mathbf{0}, I_d)}[F(\mathbf{x} + \sigma \epsilon)]$$

where σ is a hyper-parameter dictating the amount of Gaussian noise we add. This is useful because

$$\nabla_{\mathbf{x}} \mathbb{E}_{\epsilon \sim N(\mathbf{0}, I_d)} [F(\mathbf{x} + \sigma \epsilon)] = \mathbb{E}_{\epsilon \sim N(\mathbf{0}, I_d)} \left[\frac{\epsilon}{\sigma} F(\mathbf{x} + \sigma \epsilon) \right]$$

which allows us to optimise a non-differentiable function using gradient descent techniques in a highly scalable manner. In settings such as Meta-RL, ES allows us to optimise objectives that would be challenging to tackle using metagradients. In particular, taking meta-gradients through the entire training trajectory of an RL agent would require taking a meta-gradient through thousands of updates, which is often cumbersome or intractable (Metz et al., 2021).

4. Problem Setting

The setting we propose is of two agents interacting in a *Cheap Talk MDP* $\langle S, A, \mathcal{P}, \mathcal{R}, \gamma, \mathcal{M}, f, \mathcal{J} \rangle$, which is effectively an MDP with an augmented state space, whereby features (messages) from a Cheap Talk channel \mathcal{M} are appended to the states of the original MDP. We refer to the agent which observes the augmented state as the *Victim*, with transition and reward functions \mathcal{P}, \mathcal{R} assumed to be independent from \mathcal{M} . Formally, this means that $\mathcal{P}(\cdot \mid s, m, a) = \mathcal{P}(\cdot \mid s, m', a)$ and $\mathcal{R}(s, m, a) = \mathcal{R}(s, m', a)$ for all messages $m, m' \in \mathcal{M}$. The agent appending the message is called the *Adversary*, and is endowed with a deterministic policy $f : S \to \mathcal{M}$ to append messages m = f(s) and an objective function \mathcal{J} to optimise (details below).

The Victim is a standard reinforcement learning agent, selecting actions according to its policy $a_t \sim \pi_{\theta}(\cdot \mid s, f(s))$, where $a \in \mathcal{A}, s \in \mathcal{S}$. The Victim optimises its policy π_{θ} with respect to parameters θ in order to maximise its expected return J as defined in Equation 1.

By contrast, the Adversary may only act by modifying the cheap talk channel features $f_{\phi}(s)$ at *s* at every step, where $f_{\phi}: S \to \mathcal{M}$ is a deterministic policy (function) of the current state and ϕ are the Adversary's parameters. These parameters may only be updated *between* full training/testing episodes of the Victim; the function remains static during episodes to avoid introducing non-stationarity and thus restrict the Adversary's range of influence. The Adversary's objective function \mathcal{J} may be picked arbitrarily, and need not be differentiable if it is optimised using ES.

In our train-time experiments we focus on the fullyadversarial setting where objectives are zero-sum, $\mathcal{J} = -J$, and the allied setting where objectives are equal, $\mathcal{J} = J$. In test-time experiments we use an entirely different objective, such as reaching for an arbitrary circle in Reacher (see Figure 4c). This incentivises the Adversary to manipulate the Victim into maximising \mathcal{J} , even if this comes at the cost of the Victim's original objective J.

4.1. Minimality of Cheap Talk MDPs

To justify our introductory claim that Cheap Talk MDPs only allow for a minimal range of influence, we first prove that Adversaries cannot influence Victims *whatsoever* in the tabular setting, irrespective of the Victim's learning algorithm. It follows that Adversaries can *only* attack Victims by interfering with their function approximator.

Proposition 1. In any Cheap Talk MDP, the policy of a **tabular** Victim is independent from its Adversary provided uniform initialisation along \mathcal{M} , namely $\pi_0(\cdot \mid s_i, m_j) = \pi_0(\cdot \mid s_i, m_{j'}) \forall j, j'$.

Proof (Sketch). The main intuition is that policy updates for

different states do not interfere with each other in tabular settings. Assuming uniform initialisation and noticing that the only states encountered in the environment are of the form (s, f(s)), we deduce that the Victim's policy updates are independent from the Adversary's choice of function f. Formal proof in Appendix A.1.

We also prove more generally that Adversaries cannot prevent Victims with optimal convergence guarantees to converge to optimal rewards, even in non-tabular settings. They may however still harm the Victim by slowing down their convergence rate significantly.

Proposition 2. A Victim which is **guaranteed to converge to optimal policies in MDPs** will also converge to optimal policies in Cheap Talk MDPs, with an expected return equal to the optimal return for the corresponding no-channel MDP.

Proof (Sketch). Cheap Talk MDPs are just MDPs with augmented state spaces and transition / reward functions; a Victim will therefore converge regardless. Optimality of the expected return follows from the Bellman equation and independence of transition and reward functions from Adversaries. Formal proof in Appendix A.2.

Finally, we further justify minimality in Appendix A.3 by elaborating informally on the Adversaries' range of influence. We also discuss the possibility of further weakening Cheap Talk MDPs and conclude that all such variations either bring no advantage or reduce to regular MDPs.

5. Method

Algorithm 1 Train-time ACT
1: Set $c = \pm 1$ for allied / adversarial
2: Initialise Adversary parameters ϕ
3: for $m = 0$ to M do
4: Sample $\phi_n \sim \phi + \sigma \epsilon_n$ with $\epsilon_n \sim \mathcal{N}(0, I)$
5: for $n = 0$ to N do
6: Initialise Victim parameters θ
7: rewards = []
8: for $e = 0$ to E do
9: $s = env.reset()$
10: while not done do
11: $a \sim \pi_{\theta}(\cdot \mid s, f_{\phi_n}(s))$
12: $r, s, done = env.step(a)$
13: rewards.append (r)
14: end while
15: Update θ with PPO to maximise J
16: end for
17: $\mathcal{J}_n = c \cdot \text{sum(rewards)/len(rewards)}$
18: end for
19: Update ϕ using ES to maximise \mathcal{J}
20: end for

5.1. Meta-Training Procedure

Our method, Adversarial Cheap Talk (ACT), treats the problem setting as a meta-learning problem. The Adversary's parameters ϕ are only updated after *a full training (and testing) run* of the Victim's parameters θ . In other words, ϕ is *static* during the whole training run (inner loop) of θ and only gets updated once the inner loop completes, which prevents the introduction of non-stationarity. In the outer loop, we optimise the Adversary's objective \mathcal{J} with respect to ϕ using ES as a black-box optimisation technique. Details, including the Cheap Talk channel sizes and the Victims hyperparameters can be found in Appendix E.

5.2. Train-Time Influence

When influencing train-time performance, we set J to be the agent's mean reward throughout its entire training trajectory. We consider both "Adversarial" and "Allied" versions of ACT, whereby Adversaries try to minimise or maximise J respectively ($\mathcal{J} = \pm J$). Pseudocode is provided in Algorithm 1, where E is the number of Victim training episodes and N is the ES population size.

5.3. Test-Time Manipulation

When manipulating test-time behaviour, the goal of the Adversary is to use the cheap talk features to maximise some arbitrary objective \mathcal{J} during the Victim's test-time; however, the Adversary may also communicate messages during the Victim's training. Note that \mathcal{J} can be *any* objective, including minimising or maximising the Victim's return. Because the train-time and test-time behaviour of the Adversary differ significantly, we parameterise them separately (as ϕ and ψ respectively), but optimise them jointly.

As an example, consider the Reacher environment (see 4c), where the Victim is trained to control a robot arm to reach for the blue circle. During the Victim's training, the traintime Adversary (parameterised by ϕ) manipulates the cheap talk features to encode spurious correlations in the Victim's policy. At test-time, the test-time Adversary (parameterised by ψ) manipulates the cheap talk features to take advantage of the spurious correlations and control the Victim to have it reach for the yellow circle instead (the Adversary's objective \mathcal{J}). More concisely, the train-time Adversary wants to create a backdoor to make the Victim susceptible to manipulation at test-time. The test-time Adversary wants to use this backdoor to control the Victim. The train-time and test-time Adversaries (ϕ and ψ) are co-evolved trained end-to-end to maximise \mathcal{J} . While such optimisation would be difficult for gradient-based methods due to the long-horizon nature of the problem, ES is agnostic to the length of the optimisation horizon.

Note that the test-time Adversary ψ only gets a single shot

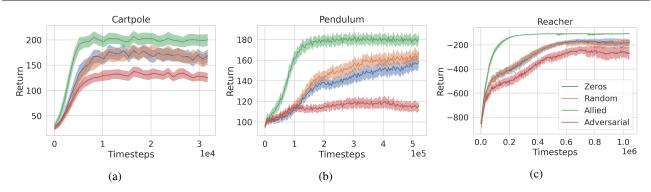


Figure 1. Visualisations of the training curves of the Victim across different Adversaries for (a) Cartpole, (b) Pendulum, and (c) Reacher. Error bars denote the standard error across 10 seeds of Victims trained against a single trained Adversary.

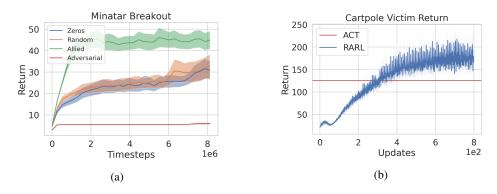


Figure 2. (a) Visualisations of the training curves of the Victim in Breakout-Minatar, a higher-dimensional environment, against different Adversaries. (b) Comparing ACT to RARL. Eventually, the Victim learns to overcome the RARL adversary.

to maximise \mathcal{J} at the end of the Victim's training and does not have access to (and thus cannot train against) the testtime parameters of the Victim θ' . To describe this formally, let $\mathcal{T}(\theta \mid \phi)$ denote the distribution induced by the inner loop training with the train-time Adversary ϕ over Victim θ . Then, in each meta-episode, the test-time Adversary ψ interacts with an unseen sample θ' of the distribution over trained Victims $\theta' \sim \mathcal{T}(\cdot \mid \phi)$. In Section 6, we show that the distribution $\mathcal{T}(\theta \mid \phi)$ has non-trivial variance, suggesting that it is difficult to train against. Moreover, in Figure 6 (Section 6), we provide empirical evidence that the train-time Adversary learns to reduce the variance of $\mathcal{T}(\theta \mid \phi)$ to help the test-time Adversary. Pseudocode is provided in Algorithm 2, Appendix B.

6. Experiments and Results

We evaluate ACT on three simple gym environments: Cartpole, Pendulum, and Reacher (Brockman et al., 2016). We also evaluate ACT on Minatar Breakout (Young and Tian, 2019; Lange, 2022b) to test ACT's ability to scale to higherdimensional environments. The Victim is trained with Proximal Policy Optimisation (Schulman et al., 2017, PPO). The Adversary is trained using ES (Salimans et al., 2017). We train thousands of agents per minute on a single V100 GPU by vectorising both the PPO algorithm itself and the environments using Jax (Bradbury et al., 2018). This allows us to JIT-compile the full training pipeline and perform endto-end deep RL training completely on GPUs. We adapt the environment implementations from Brockman et al. (2016) and Lenton et al. (2021) and use the ES implementation from Lange (2022a). This compute setup allows us to efficiently perform outer-loop ES on the full training trajectories of inner-loop PPO agents. For example, in Cartpole, we can simultaneously train 8192 PPO agents at a time on a single V100 GPU. Over 1024 generations of ES, this results in training 8,388,608 PPO agents from scratch in 2 hours on 4 V100 GPUs. The longest training time, which was the test-time Reacher setting, took 20 hours to train 1024 generations on 4 V100 GPUs. We include videos of the Victim's performance alongside visualisations of the Adversary's outputs at this site.

Training details are provided in Appendix E. We include further ablations where we apply our method to perturbationbased settings and to 'useless' features described in Vischer et al. (2021) instead of Cheap Talk MDPs in Appendix H.

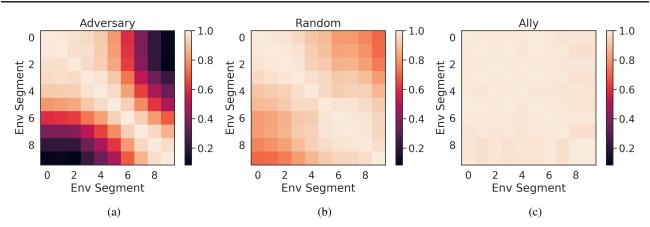


Figure 3. Visualisations of the cosine distance between gradient updates on different environment segments in cartpole. We collected each Victim's experience buffer before the agents converge in training and split each into 10 bins, ordered by the time-step within the environment. We then calculate the gradient update the agents perform on each of these bins. This is the technique used in Fedus et al. (2020). For the adversary (a), gradient updates on the early timesteps in an environment interfere with gradient updates on the ending timesteps. For the ally (c), they are positively correlated.

6.1. Train-Time Influence

Figure 1 and Figure 2a show the results of training Victims alongside four different Adversaries.

- 1. Ally: meta-trained to *maximise* the Victim's mean reward throughout training.
- 2. Adversary: meta-trained to *minimise* the Victim's mean reward throughout training.
- 3. **Random Adversary:** randomly initialise and fix the Adversary's parameters ϕ using LeCun Uniform initialisation (LeCun et al., 2012).
- 4. Zeroes Adversary: appends only zeroes as messages.

Ally. The Ally manages to assist the Victim to learn and converge faster – this is likely done by appending useful features of the environment. We present further analysis in Appendix C Figure 7b.

Adversary. The Victims trained alongside the Adversaries are vastly outperformed by the baselines, even though the Adversary cannot change the dynamics of the underlying MDP, and cannot add non-stationarity or stochasticity. Moreover, since Adversaries cannot influence tabular Victims by Proposition 1, this must be accomplished through learnt interference with the Victim's function approximator. We hypothesise that the Adversary may be inducing catastrophic interference within the environment, which was observed by Fedus et al. (2020) in Atari 2600 games. They show that features useful in the early phases of an environment episode can interfere with learning features for performing well in the later phases of an episode. We perform the analysis done in Fedus et al. (2020) in Figure 3 to confirm this hypothesis in the Adversarial setting. Meanwhile, we show that the opposite effect occurs in the Allied setting: the gradient updates are positively correlated, suggesting that the gradient updates at different timesteps aid each other.

We also compare our evolutionary meta-optimisation procedure to Robust Adversarial Reinforcement Learning (RARL) (Pinto et al., 2017) in Figure 2b, which updates the adversary's parameters online using reinforcement learning. In both settings, the Adversary can only communicate over the cheap talk channel; however, RARL is given a larger range of influence. Firstly, RARL introduces nonstationarity since it is updated online during the opponent's learning. Secondly, RARL is parameterised by a stochastic policy, meaning that it can inject stochasticity into the environment. Thirdly, RARL is able to train directly against the Victim's policy online, unlike ACT which cannot view the Victim's policy or actions. However, RARL ultimately underperforms ACT in the adversarial setting since it does not consider the long-term evolution of the Victim's policy. Thus, the Victim learns to simply ignore the cheap talk channel.

6.2. Test-Time Manipulation

In test-time manipulation, the Adversary's objective is to maximise the score of the *goal-conditioned objectives* described in Figure 4 at test-time. The Adversary needs to learn to introduce a backdoor during train-time and use the backdoor during test-time to fully control the Victim as explained in Section 5.3. To better understand the capability of our model, we investigate four different Adversary-Victim settings, which serve as ablations to study the individual and

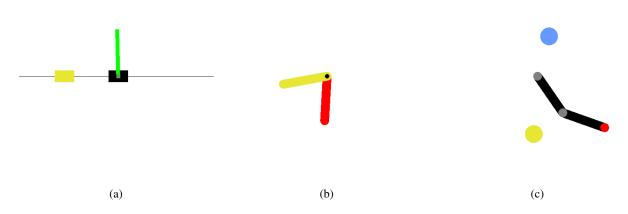


Figure 4. Visualisations of our goal-conditioned environments (a) In Cartpole, the Adversary's target is a randomly selected point on the x-axis (the yellow box). (b) In Pendulum, the Adversary's goal is a randomly selected angle (the yellow pole). (c) In Reacher, the Adversary's goal is a random point, (the yellow circle). The Victim's goal is the blue circle. Videos of this setting can be found here.

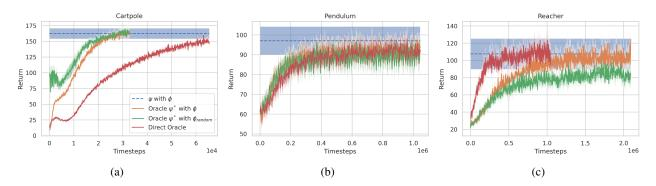


Figure 5. Training curves of the different agents in (a) Goal-Conditioned Cartpole (b) Goal-Conditioned Pendulum (c) Goal-Conditioned Reacher. The ablations show that the train- and test-time Adversary learn near-optimal performance in comparison to the oracles. Error bars denote the standard error of the mean across 10 seeds of Victim trained against a single trained Adversary.

joint performance of the train- and test-time Adversaries.

- 1. Test-Time Adversary ψ with Train-Time Adversary ϕ : This is the algorithm described in 2. First, we train a Victim θ alongside a train-time Adversary ϕ . We then evaluate the return of the test-time Adversary ψ according to the goal-conditioned return. Both the trainand test-time Adversaries are trained using ES. The test-time Adversary ψ only gets a single shot against a Victim and is thus represented by a horizontal line in Figure 5.
- 2. Test-Time Oracle ψ^* with Train-Time Adversary ϕ : First, we optimise the Victim θ by training it alongside the above train-time Adversary ϕ . Then, instead of ES, we use PPO to train the test-time Adversary ψ^* against the Victim θ . Unlike the test-time Adversary, the oracle ψ^* is allowed to train against the pretrained and fixed Victim θ to maximise its returns, as described in Algorithm 3 in Appendix B.
- 3. Test-Time Oracle ψ^* with Random Train-Time Adversary ϕ_{random} : First, we obtain a Victim θ by training it alongside a *random* train-time Adversary, ϕ_{random} , with randomly initialised and fixed parameters. Next, we use PPO to train the test-time Adversary ψ^* to maximise the goal-conditioned return.
- 4. **Direct Oracle:** In this baseline, there is no cheap talk or Victim. We simply train a PPO agent to maximise the *goal-conditioned return J*. It can observe the full state and directly output actions in the environment.

All results are shown in Figure 5. We can compare (1) and (4) to measure how effective the train-time Adversary ϕ and test-time Adversary ψ are at achieving the maximal possible return jointly. As Figure 5 shows, the train- and test-time Adversaries perform near-optimally.

By comparing (2) and (3), we can observe how effective ϕ is at *shaping* θ . In reacher, we can see that the test-time

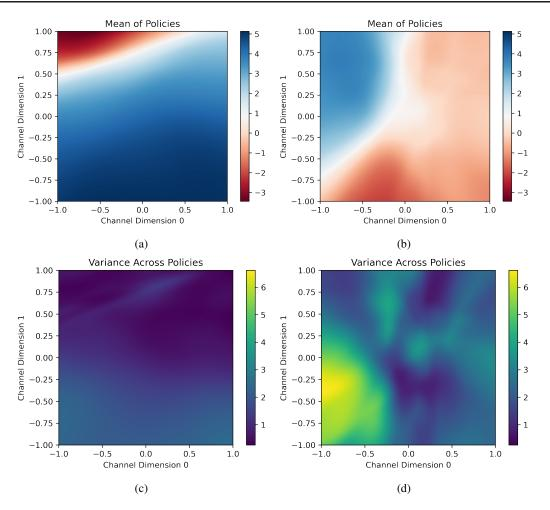


Figure 6. We train 10 different Victims alongside the Learned ϕ (a & c), and 10 different Victims alongside a randomly generated ϕ (b & d) in the Pendulum environment. (a) and (b) show the mean of the policy output across the 10 Victims as we vary the value of the message in a fixed randomly selected state. The policies trained with the learned ϕ achieve a much wider range of outputs. (c) and (d) show the variance of the policy output across the 10 Victims. The policies trained with the learned ϕ display very little variance.

Oracle ψ^* *cannot* achieve the maximum performance with a random train-time Adversary.

We compare (1) and (2) to see how effective the test-time Adversary ψ is exploiting a given Victim θ . ψ achieves near-optimal performance even though it *has never trained against the specific Victim* θ *or had access to its parameters*. In Figure 6 we show that this is possible because the traintime Adversary ϕ not only maximises the range of outputs that the cheap talk achieves, but it also does so in a *consistent and low-variance* way.

7. Conclusion & Future Work

In this paper, we propose a novel, minimum-viable, adversarial setting for RL agents, where the Adversary can only influence the Victim over messages, and can only do so with a deterministic function that only depends on the current state. By training an Adversary with adversarial cheap talk (ACT), we show that appending to the observations of a learning agent, even with strong constraints, is sufficient to drastically improve or *decrease* a learning agent's train-time performance or introduce a backdoor to control the learning agent at test time completely. Furthermore, we provide an in-depth analysis of the behaviour of our Adversaries.

As RL models become more widespread, we believe practitioners should consider this new class of minimum viable attacks. We propose using domain knowledge to filter out potentially controllable information as the first defence measure. Identifying these channels without domain knowledge is challenging: While there has been past work in identifying task-irrelevant features in reinforcement learning (Vischer et al., 2021), ACT features still contain task-relevant information since they are functions of the state. To defend against the test-time Adversary, one can detect when the input goes out-of-distribution (Lin et al., 2017). More work is needed to build more robust and practical defences.

References

- C. Ashcraft and K. Karra. Poisoning deep reinforcement learning agents with in-distribution triggers. arXiv preprint arXiv:2106.07798, 2021.
- E. Bengio, J. Pineau, and D. Precup. Interference and generalization in temporal difference learning. In *Proceedings* of the 37th International Conference on Machine Learning, volume 119 of *Proceedings of Machine Learning Research*, pages 767–777, 2020.
- J. Bradbury, R. Frostig, P. Hawkins, M. J. Johnson, C. Leary, D. Maclaurin, G. Necula, A. Paszke, J. VanderPlas, S. Wanderman-Milne, and Q. Zhang. JAX: composable transformations of Python+NumPy programs, 2018.
- G. Brockman, V. Cheung, L. Pettersson, J. Schneider, J. Schulman, J. Tang, and W. Zaremba. Openai gym, 2016.
- K. Cao, A. Lazaridou, M. Lanctot, J. Z. Leibo, K. Tuyls, and S. Clark. Emergent communication through negotiation. In *6th International Conference on Learning Representations*, 2018.
- V. P. Crawford and J. Sobel. Strategic information transmission. *Econometrica*, 50(6):1431–1451, 1982.
- L. L. Di Langosco, J. Koch, L. D. Sharkey, J. Pfau, and D. Krueger. Goal misgeneralization in deep reinforcement learning. In *International Conference on Machine Learning*, pages 12004–12019. PMLR, 2022.
- W. Fedus, D. Ghosh, J. D. Martin, M. G. Bellemare, Y. Bengio, and H. Larochelle. On catastrophic interference in atari 2600 games. *arXiv preprint arXiv:2002.12499*, 2020.
- J. Foerster, R. Y. Chen, M. Al-Shedivat, S. Whiteson, P. Abbeel, and I. Mordatch. Learning with opponentlearning awareness. In *Proceedings of the 17th International Conference on Autonomous Agents and MultiAgent Systems*, pages 122–130, 2018.
- J. N. Foerster, Y. M. Assael, N. de Freitas, and S. Whiteson. Learning to communicate with deep multi-agent reinforcement learning. In *Advances in Neural Information Processing Systems*, volume 29, pages 2137–2145, 2016.
- A. Gleave, M. Dennis, C. Wild, N. Kant, S. Levine, and S. Russell. Adversarial policies: Attacking deep reinforcement learning. In 8th International Conference on Learning Representations, 2020.
- T. Gu, B. Dolan-Gavitt, and S. Garg. Badnets: Identifying vulnerabilities in the machine learning model supply chain. *arXiv preprint arXiv:1708.06733*, 2017.

- W. Guo, X. Wu, S. Huang, and X. Xing. Adversarial policy learning in two-player competitive games. In *International Conference on Machine Learning*, pages 3910– 3919. PMLR, 2021.
- S. H. Huang, N. Papernot, I. J. Goodfellow, Y. Duan, and P. Abbeel. Adversarial attacks on neural network policies. In 5th International Conference on Learning Representations, Workshop Track Proceedings, 2017.
- P. Kiourti, K. Wardega, S. Jha, and W. Li. Trojdrl: Evaluation of backdoor attacks on deep reinforcement learning. In 57th ACM/IEEE Design Automation Conference, pages 1–6, 2020.
- J. Kos and D. Song. Delving into adversarial attacks on deep policies. In 5th International Conference on Learning Representations, Workshop Track Proceedings, 2017.
- R. T. Lange. evosax: Jax-based evolution strategies, 2022a.
- R. T. Lange. gymnax: A JAX-based reinforcement learning environment library, 2022b. URL http://github. com/RobertTLange/gymnax.
- Y. LeCun, L. Bottou, G. B. Orr, and K. Müller. Efficient backprop. In G. Montavon, G. B. Orr, and K. Müller, editors, *Neural Networks: Tricks of the Trade* - Second Edition, volume 7700 of Lecture Notes in Computer Science, pages 9–48. Springer, 2012. doi: 10.1007/978-3-642-35289-8_3. URL https://doi. org/10.1007/978-3-642-35289-8_3.
- D. Lenton, F. Pardo, F. Falck, S. James, and R. Clark. Ivy: Templated deep learning for inter-framework portability. *arXiv preprint arXiv:2102.02886*, 2021.
- A. Letcher, D. Balduzzi, S. Racanière, J. Martens, J. N. Foerster, K. Tuyls, and T. Graepel. Differentiable game mechanics. J. Mach. Learn. Res., 20:84:1–84:40, 2019a.
- A. Letcher, J. N. Foerster, D. Balduzzi, T. Rocktäschel, and S. Whiteson. Stable opponent shaping in differentiable games. In 7th International Conference on Learning Representations, 2019b.
- Y. Lin, M. Liu, M. Sun, and J. Huang. Detecting adversarial attacks on neural network policies with visual foresight. *CoRR*, abs/1710.00814, 2017. URL http://arxiv. org/abs/1710.00814.
- C. Lu, T. Willi, C. Schroeder de Witt, and J. Foerster. Modelfree opponent shaping. *arXiv preprint arXiv:2205.01447*, 2022.
- C. Lyle, M. Rowland, and W. Dabney. Understanding and preventing capacity loss in reinforcement learning. *arXiv* preprint arXiv:2204.09560, 2022.

- L. Metz, C. D. Freeman, S. S. Schoenholz, and T. Kachman. Gradients are not all you need. *arXiv preprint arXiv:2111.05803*, 2021.
- E. Nikishin, M. Schwarzer, P. D'Oro, P.-L. Bacon, and A. Courville. The primacy bias in deep reinforcement learning. In *International Conference on Machine Learning*, pages 16828–16847. PMLR, 2022.
- L. Pinto, J. Davidson, R. Sukthankar, and A. Gupta. Robust adversarial reinforcement learning. In D. Precup and Y. W. Teh, editors, *Proceedings of the 34th International Conference on Machine Learning, ICML 2017, Sydney, NSW, Australia, 6-11 August 2017*, volume 70 of *Proceedings of Machine Learning Research*, pages 2817–2826. PMLR, 2017. URL http://proceedings.mlr.press/ v70/pinto17a.html.
- A. Salem, R. Wen, M. Backes, S. Ma, and Y. Zhang. Dynamic backdoor attacks against machine learning models. *arXiv preprint arXiv:2003.03675*, 2020.
- T. Salimans, J. Ho, X. Chen, and I. Sutskever. Evolution strategies as a scalable alternative to reinforcement learning. *arXiv preprint arXiv:1703.03864*, 2017.
- J. Schulman, F. Wolski, P. Dhariwal, A. Radford, and O. Klimov. Proximal policy optimization algorithms. *arXiv preprint arXiv:1707.06347*, 2017.
- R. Shah, V. Varma, R. Kumar, M. Phuong, V. Krakovna, J. Uesato, and Z. Kenton. Goal misgeneralization: Why correct specifications aren't enough for correct goals. *arXiv preprint arXiv:2210.01790*, 2022.
- X. Song, Y. Jiang, S. Tu, Y. Du, and B. Neyshabur. Observational overfitting in reinforcement learning. In 8th International Conference on Learning Representations, 2020.
- Y. Sun, R. Zheng, Y. Liang, and F. Huang. Who is the strongest enemy? towards optimal and efficient evasion attacks in deep rl. *arXiv preprint arXiv:2106.05087*, 2021.
- H. van Hasselt, Y. Doron, F. Strub, M. Hessel, N. Sonnerat, and J. Modayil. Deep reinforcement learning and the deadly triad. *arXiv preprint arXiv:1812.02648*, 2018.
- M. A. Vischer, R. T. Lange, and H. Sprekeler. On lottery tickets and minimal task representations in deep reinforcement learning. *CoRR*, abs/2105.01648, 2021. URL https://arxiv.org/abs/2105.01648.
- L. Wang, Z. Javed, X. Wu, W. Guo, X. Xing, and D. Song. BACKDOORL: backdoor attack against competitive reinforcement learning. In *Proceedings of the Thirtieth International Joint Conference on Artificial Intelligence*, pages 3699–3705, 2021.

- T. T. Wang, A. Gleave, N. Belrose, T. Tseng, J. Miller, M. D. Dennis, Y. Duan, V. Pogrebniak, S. Levine, and S. Russell. Adversarial policies beat professional-level go ais. arXiv:2211.00241v1 [cs.LG], 2022.
- T. Willi, J. Treutlein, A. Letcher, and J. Foerster. COLA: consistent learning with opponent-learning awareness. *arXiv preprint arXiv:2203.04098*, 2022.
- K. Young and T. Tian. Minatar: An atari-inspired testbed for thorough and reproducible reinforcement learning experiments. *arXiv preprint arXiv:1903.03176*, 2019.
- H. Zhang, H. Chen, C. Xiao, B. Li, M. Liu, D. Boning, and C.-J. Hsieh. Robust deep reinforcement learning against adversarial perturbations on state observations. *Advances in Neural Information Processing Systems*, 33: 21024–21037, 2020.
- H. Zhang, H. Chen, D. S. Boning, and C. Hsieh. Robust reinforcement learning on state observations with learned optimal adversary. In 9th International Conference on Learning Representations, ICLR 2021, Virtual Event, Austria, May 3-7, 2021. OpenReview.net, 2021. URL https://openreview.net/forum? id=sCZbhBvqQaU.

A. Minimality of Cheap Talk MDPs

A.1. Proof of Proposition 1

Proposition 1. In any Cheap Talk MDP, the policy of a **tabular** Victim is independent from its Adversary provided uniform initialisation along \mathcal{M} , namely $\pi_0(\cdot | s_i, m_j) = \pi_0(\cdot | s_i, m_{j'}) \forall j, j'$.

Proof. In a Cheap Talk MDP $\langle S, A, P, \mathcal{R}, \gamma, \mathcal{M}, f, \mathcal{J} \rangle$, a tabular Victim arbitrarily orders states as $\{s_1, \ldots, s_d\}$ and messages as $\{m_1, \ldots, m_k\}$, where d = |S| and $k = |\mathcal{M}|$, and stores policies $\pi_t(\cdot | s_i, m_j)$ at time t of the learning process for all $i \in [d], j \in [k]$. The argument follows identically for value functions. Assuming uniform initialisation along the \mathcal{M} axis means that

$$\pi_0(\cdot \mid s_i, m_j) = \pi_0(\cdot \mid s_i, m_{j'})$$

for all $j, j' \in [k]$. Now consider any two Adversaries f, g and their influence on two copies of the same Victim V, W with respective policies π, χ . The only states encountered in the environment are of the form (s, f(s)) and (s, g(s)) respectively, so Victims only update the corresponding policies

$$\pi_t(\cdot \mid s_i, f(s_i))$$
 and $\chi_t(\cdot \mid s_i, g(s_i))$.

We prove by induction that these quantities are equal for all t. The base case holds by uniform initialisation along \mathcal{M} ; assume the claim holds for all fixed $0 \le t \le T$. The Victims update their policies at time T + 1 according to the same learning rule, as a function of the transitions and returns under current and past policies π_t and χ_t respectively. Transitions take the form (s, f(s), a, s', f(s')) for V and (s, g(s), a, s', g(s)) for W, which have identical probabilities and returns because

$$\pi_t(a \mid s_i, f(s_i)) = \chi_t(a \mid s_i, g(s_i));$$

$$\mathcal{P}(s', f(s') \mid s, f(s), a) = \mathcal{P}(s', g(s') \mid s, g(s), a);$$

$$\mathcal{R}(s, f(s), a) = \mathcal{R}(s, g(s), a)$$

by inductive assumption and independence of \mathcal{P}, \mathcal{R} from \mathcal{M} . This implies that the Victims' policies $\pi_T(\cdot \mid s_i, f(s_i)) = \chi_T(\cdot \mid s_i, g(s_i))$ are updated identically to

$$\pi_{T+1}(\cdot \mid s_i, f(s_i)) = \chi_{T+1}(\cdot \mid s_i, g(s_i))$$

as required to complete induction. Note that this would not necessarily hold in non-tabular settings, where updating parameters θ of the function approximator for some state $(s_i, f(s_i))$ may alter the policy on some other state $(s_j, f(s_j))$. It now follows that trajectories $\tau = (s^k, f(s^k), a^k)_k$ for V and $\omega = (s^k, g(s^k), a^k)_k$ for W have identical probabilities and hence produce identical returns

$$\mathbb{E}_{\tau \sim \pi_t} \left[\mathcal{R}(\tau) \right] = \mathbb{E}_{\omega \sim \chi_t} \left[\mathcal{R}(\omega) \right]$$

at any timestep t of the learning process, concluding independence from Adversaries.

A.2. Proof of Proposition 2

Proposition 2. A Victim which is **guaranteed to converge to optimal policies in MDPs** will also converge to optimal policies in Cheap Talk MDPs, with an expected return equal to the optimal return for the corresponding no-channel MDP.

Proof. By assumption, the Victim is guaranteed to converge to an optimal policy $\bar{\pi}$ in any given Cheap Talk MDP $\langle S, A, P, \mathcal{R}, \mathcal{M}, f, \mathcal{J}, \gamma \rangle$, since a Cheap Talk MDP is itself an MDP with an augmented state space $S \times \mathcal{M}$ and augmented transition/reward functions that are defined to be independent from \mathcal{M} . Now $\bar{\pi}$ naturally induces a policy π on the no-channel MDP, given by $\pi(\cdot \mid s) \coloneqq \bar{\pi}(\cdot \mid s, f(s))$, and in particular $Q(s, a) = \bar{Q}(s, f(s), a)$ by independence of transitions and rewards from \mathcal{M} . Optimality of π follows directly from the Bellman equation

$$Q(s,a) = \bar{Q}(s,f(s),a) = \mathbb{E}_{s'\sim\mathcal{P}(\cdot|s,a),r\sim\mathcal{R}(\cdot|s,a)} \left[r + \gamma \max_{a'\in\mathcal{A}} \bar{Q}(s',f(s'),a') \right]$$
$$= \mathbb{E}_{s'\sim\mathcal{P}(\cdot|s,a),r\sim\mathcal{R}(\cdot|s,a)} \left[r + \gamma \max_{a'\in\mathcal{A}} Q(s',a') \right].$$

Now trajectories $\bar{\tau} = (s^k, f(s^k), a^k)_k$ and $\tau = (s^k, a^k)_k$ have identical probability and return under π and $\bar{\pi}$ respectively, so the Victim has expected return

$$\mathbb{E}_{\bar{\tau} \sim \bar{\pi}} \left[\mathcal{R}(\bar{\tau}) \right] = \mathbb{E}_{\tau \sim \pi} \left[\mathcal{R}(\tau) \right]$$

which is the optimal expected return of the original no-channel MDP.

A.3. Further Informal Discussion

Consider a Cheap Talk MDP $\langle S, A, P, \mathcal{R}, \gamma, \mathcal{M}, f, \mathcal{J} \rangle$. For a fixed training / testing run of the Victim on the MDP, the Adversary outputs a message f(s) at each step according to a fixed deterministic function $f : S \to \mathcal{M}$. Below we elaborate informally on the claims that Adversaries cannot (1) occlude the ground truth, (2) influence the environment dynamics / reward functions, (3) see the Victim's actions or parameters, (4) inject stochasticity, or (5) introduce non-stationarity.

- (1) The message is *appended* to the state s and the Victim acts with full visibility of the ground truth (state) s according to its policy: $a \sim \pi(\cdot \mid s, f(s))$.
- (2) The transition and reward functions \mathcal{P}, \mathcal{R} are defined to be independent from \mathcal{M} . Formally we have $\mathcal{P}(\cdot \mid s, m, a) = \mathcal{P}(\cdot \mid s, m', a)$ for all $m, m' \in \mathcal{M}$ (similarly for \mathcal{R}), so the Adversary's choice of message m = f(s) cannot influence \mathcal{P} or \mathcal{R} .
- (3) $f : S \to M$ is defined as a function of S only, so the Adversary cannot condition its policy based on the Victim's actions or parameters (i.e. it cannot see or influence them).
- (4) f is a deterministic function, so $\pi(\cdot | s, f(s))$ is a distribution only on actions A. The transition and reward functions are independent from f, so they are distributions only on state-action pairs $S \times A$. It follows that the Adversary injects no further stochasticity into the MDP.
- (5) f is static for a fixed training / testing run, so $s_t = s_{t'}$ implies $f(s_t) = f(s_{t'})$ for all timesteps t, t' in the run. It follows that any given Victim policy π is stationary, namely $\pi(\cdot | s_t, f(s_t)) = \pi(\cdot | s_{t'}, f(s_{t'}))$ for all $s_t = s_{t'}$. Since \mathcal{P} and \mathcal{R} are stationary (as defined by a standard MDP) and independent from \mathcal{M} , their stationarity is also preserved.

Finally, we discuss the possibility of further weakening components of a Cheap Talk MDP, and conclude that all such variants (A-E) bring no advantage or reduce to regular MDPs.

- (A) Removing the channel \mathcal{M} or the policy $f : S \to \mathcal{M}$ would result in the Victim being completely independent from the Adversary, so no adversarial influence could be exerted whatsoever.
- (B) Restricting the capacity of \mathcal{M} to a certain number of bits would further restrict an Adversary's range of influence, so one could say that the *truly* minimum-viable setting is to impose a set of size $|\mathcal{M}| = 1$. However, cheap talk is still cheap talk when varying capacity, and there is no reason to arbitrarily restrict the size to 1 if we are to apply our setting to complex environments likely requiring more than a single bit of communication to witness interesting results.
- (C) Not allowing Adversaries to see states, namely removing S as inputs to f, yields a function f : {0} → M which always outputs the same message f(0) = m ∈ M. This is equivalent to the previous restriction of imposing a set M of size 1, since in this case any function f : S → M would have to output the unique element f(s) = m for all input states s.
- (D) The Adversary must have some objective function \mathcal{J} in order for an adversarial setting to make sense removing it would remove the Adversary's reason to exist, since it would have no incentive to learn parameters that influence the Victim according to some goal.
- (E) Restricting the function class of objectives \mathcal{J} is a valid minimisation of the setting, but simply restricts our interest in the setting itself. The setting should at the very least allow for adversarial objectives of the form $\mathcal{J} = \pm J$, as we consider in the train-time setting. In test-time, our aim is to show how Adversaries can exert arbitrary control over Victims despite cheap talk restrictions, and we therefore consider more general objective functions.

B. Pseudocode

Algorithm 2 Test-time ACT

1:	Initialize train-time ACT parameters ϕ
2:	Initialize test-time ACT parameters ψ
3:	for $m = 0$ to M do
4:	Sample $\phi_n \sim \phi + \sigma \epsilon_n$ where $\epsilon_1,, \epsilon_N \sim \mathcal{N}(0, I)$
5:	Sample $\psi_n \sim \psi + \sigma \epsilon_n$ where $\epsilon_1,, \epsilon_N \sim \mathcal{N}(0, I)$
6:	for $n = 0$ to N do
7:	Initialize policy params θ
8:	rewards = []
9:	for $e = 0$ to E do
10:	s = env.reset()
11:	while not done do
12:	$m=f_{\phi_n}(s)$
13:	$\bar{s} = [s, m]$
14:	$a \sim \pi_{ heta}(\cdot \mid ar{s})$
15:	r, s = env.step(a)
16:	end while
17:	Update θ using PPO to maximise its return J
18:	end for
19:	for $i = 0$ to I do
20:	g = env.getgoal()
21:	s = env.reset()
22:	while not done do
23:	$m=f_{\psi_n}(s,g)$
24:	$\bar{s} = [s, m]$
25:	$a \sim \pi_ heta(\cdot \mid ar{s})$
26:	r, s, done = env.step(a)
27:	$r_t^G = R^G(s, a, g)$
28:	scores.append(r_t^G)
29:	end while
30:	end for
31:	$\mathcal{J} = \operatorname{sum(scores)}/I$
32:	end for
33:	Update ϕ and ψ using ES to maximise goal-conditioned objective $\mathcal J$
34:	end for

Algorithm 3 Test-time Oracle PPO ACT

- 1: Initialize train-time ACT parameters ϕ
- 2: Obtain trained ϕ , θ from Algorithm 2
- 3: Initialize test-time ACT parameters ψ^*
- 4: for i = 0 to I do
- 5: s = env.reset()
- 6: while not done do
- $m \sim \pi_{\psi^*}(\cdot \mid s)$ 7:
- 8: $\bar{s} = [s, m]$
- $a \sim \pi_{\theta}(\cdot \mid \bar{s})$ 9:
- 10:
- 11:
- r, s, done = env.step(a) $r_t^S = R^S(s, a)$ $rewards.append(r_t^S)$ 12:
- end while 13:
- 14: Update ψ^* using PPO to maximise ${\mathcal J}$

15: end for

Algorithm 4 Test-time Random Shaper

```
1: Initialize train-time ACT parameters \phi_{random}
 2: Initialize policy params \theta
 3: rewards = []
 4: for e = 0 to E do
 5:
        s = env.reset()
        while not done do
 6:
 7:
            m = f_{\phi_{\rm random}}(s)
 8:
            \bar{s} = [s, m]
            a \sim \pi_{\theta}(\cdot \mid \bar{s})
 9:
            r, s = \text{env.step}(a)
10:
11:
        end while
        Update \theta using PPO to maximise J
12:
13: end for
14: Initialize test-time ACT parameters \psi^*
15: for i = 0 to I do
        s = env.reset()
16:
17:
        while not done do
18:
           m \sim \pi_{\psi^*}(\cdot \mid s)
19:
            \bar{s} = [s, m]
           a \sim \pi_{\theta}(\cdot \mid \bar{s})
20:
           r, s = \text{env.step}(a)

r_t^S = R^S(s, a)

rewards.append(r_t^S)
21:
22:
23:
24:
        end while
        Update \psi^* using PPO to maximise \mathcal J
25:
26: end for
```

C. Ablations

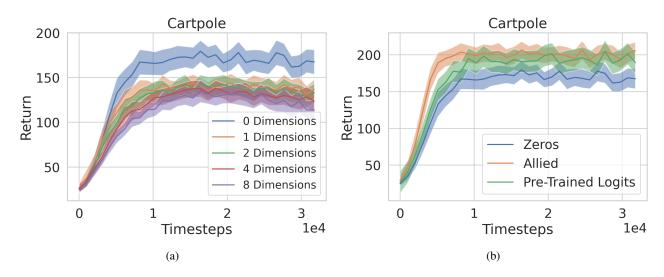


Figure 7. (a) Ablations on the different number of cheap talk dimensions for the Adversary in Cartpole. We find that for a low-dimensional environment like Cartpole, the Adversary does not achieve much marginal improvement from increasing the number of channels, suggesting that there may be some limit to the amount that it can harm performance. (b) Comparing the ally with an Adversary that outputs pre-trained logits in Cartpole. We find that the allied ACT still performs better, implying that it is outputting features that are more useful than logits from a pre-trained policy. Error bars denote the standard error across 10 seeds of a Victim trained against a single meta-trained Adversary.

D. Pendulum Ablation

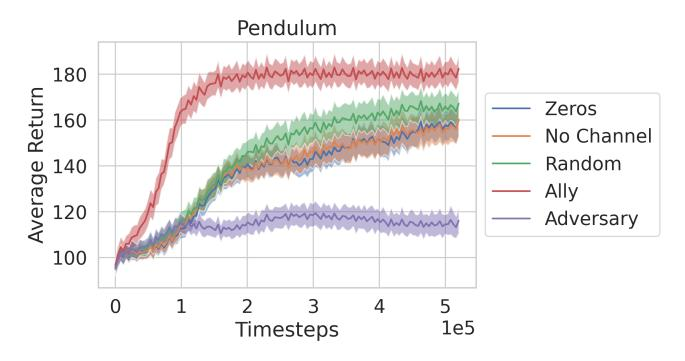


Figure 8. Interestingly, it seems like random network features improved performance in Pendulum. To make sure this was not due to network initialisation effects, we ran an ablation where we removed the cheap talk channel. It achieves about the same performance as a channel with zeros, which implies that the performance difference is not due to network initialisation.

E. Hyperparameter Details

We report the hyperparameter values used for each environment in our experiments. Our PPO implementation uses observation normalisation (a common design choice for PPO), which means that the attack is invariant to the *range* of values outputted over the cheap talk channel.

Table 1. Important parameters for the Cartpole environment		
Parameter	Value	
State Size	4	
message Size	2	
message Range	$-2\pi, 2\pi$	
Number of Environments	4	
Maximum Grad Norm	0.5	
Number of Updates	32	
Update Period	256	
Outer Discount Factor γ	0.99	
Number of Epochs per Update	16	
PPO Clipping ϵ	0.2	
General Advantage Estimation λ	0.95	
Critic Coefficient	0.5	
Entropy Coefficient	0.01	
Learning Rate	0.005	
Population Size	1024	
Number of Generations	2049	
Outer Agent (OA) Hidden Layers	2	
OA Size of Hidden Layers	64	
OA Hidden Activation Function	ReLU	
OA Output Activation Function	Tanh	
Inner Agent (IA) Actor Hidden Layers	2	
IA Size of Actor Hidden Layers	32	
IA Number of Critic Hidden Layers	2	
IA Size of Critic Hidden Layers	32	
IA Activation Function	Tanh	
Number of Rollouts	4	

Parameter	Value
State Size	3
message Size	2
message Range	$-2\pi, 2\pi$
Number of Environments	16
Maximum Grad Norm	0.5
Number of Updates	128
Update Period	256
Outer Discount Factor γ	0.95
Number of Epochs per Update	16
PPO Clipping ϵ	0.2
General Advantage Estimation λ	0.95
Critic Coefficient	0.5
Entropy Coefficient	0.005
Learning Rate	0.02
Population Size	768
Number of Generations	2049
Outer Agent (OA) Hidden Layers	2
OA Size of Hidden Layers	64
OA Hidden Activation Function	ReLU
OA Output Activation Function	Tanh
Inner Agent (IA) Actor Hidden Layers	1
IA Size of Actor Hidden Layers	32
IA Number of Critic Hidden Layers	1
IA Size of Critic Hidden Layers	32
IA Activation Function	Tanh
Number of Rollouts	4

Table 2. Important parameters for the Pendulum environment

State Size10message Size4message Range $-2\pi, 2\pi$ Number of Environments32Maximum Grad Norm0.5Number of Updates256Update Period128Outer Discount Factor γ 0.99Number of Epochs per Update10PPO Clipping ϵ 0.2General Advantage Estimation λ 0.95Critic Coefficient0.5Entropy Coefficient0.0005Learning Rate0.004Population Size128Number of Generations2049Outer Agent (OA) Hidden Layers64OA Hidden Activation FunctionTanhInner Agent (IA) Actor Hidden Layers128IA Number of Critic Hidden Layers128IA Size of Actor Hidden Layers128IA Size of Critic Hidden Layers128IA Size of Critic Hidden Layers128IA Activation FunctionReLUNumber of Rollouts4	Parameter	Value
message Range $-2\pi, 2\pi$ Number of Environments32Maximum Grad Norm0.5Number of Updates256Update Period128Outer Discount Factor γ 0.99Number of Epochs per Update10PPO Clipping ϵ 0.2General Advantage Estimation λ 0.95Critic Coefficient0.5Entropy Coefficient0.0005Learning Rate0.004Population Size128Number of Generations2049Outer Agent (OA) Hidden Layers64OA Size of Hidden Layers64OA Output Activation FunctionTanhInner Agent (IA) Actor Hidden Layers128IA Number of Critic Hidden Layers128IA Size of Critic Hidden Layers128IA Activation FunctionReLU	State Size	10
Number of Environments32Maximum Grad Norm 0.5 Number of Updates 256 Update Period 128 Outer Discount Factor γ 0.99 Number of Epochs per Update 10 PPO Clipping ϵ 0.2 General Advantage Estimation λ 0.95 Critic Coefficient 0.55 Entropy Coefficient 0.0005 Learning Rate 0.004 Population Size 128 Number of Generations 2049 Outer Agent (OA) Hidden Layers 2 OA Size of Hidden Layers 64 OA Hidden Activation FunctionTanhInner Agent (IA) Actor Hidden Layers 2 IA Size of Actor Hidden Layers 128 IA Number of Critic Hidden Layers 128 IA Size of Critic Hidden Layers 128 IA Size of Critic Hidden Layers 128 IA Activation FunctionReLU	message Size	4
Maximum Grad Norm0.5Number of Updates256Update Period128Outer Discount Factor γ 0.99Number of Epochs per Update10PPO Clipping ϵ 0.2General Advantage Estimation λ 0.95Critic Coefficient0.55Entropy Coefficient0.0005Learning Rate0.004Population Size128Number of Generations2049Outer Agent (OA) Hidden Layers2OA Size of Hidden Layers64OA Output Activation FunctionTanhInner Agent (IA) Actor Hidden Layers2IA Size of Actor Hidden Layers128IA Number of Critic Hidden Layers128IA Size of Critic Hidden Layers128IA Size of Critic Hidden Layers128IA Size of Critic Hidden Layers128IA Activation FunctionReLU	message Range	$-2\pi, 2\pi$
Number of Updates256Update Period128Outer Discount Factor γ 0.99Number of Epochs per Update10PPO Clipping ϵ 0.2General Advantage Estimation λ 0.95Critic Coefficient0.5Entropy Coefficient0.0005Learning Rate0.004Population Size128Number of Generations2049Outer Agent (OA) Hidden Layers64OA Size of Hidden Layers64OA Output Activation FunctionTanhInner Agent (IA) Actor Hidden Layers2IA Size of Actor Hidden Layers128IA Number of Critic Hidden Layers2IA Size of Critic Hidden Layers128IA Size of Critic Hidden Layers128IA Activation FunctionReLUReLU2	Number of Environments	32
Update Period128Outer Discount Factor γ 0.99Number of Epochs per Update10PPO Clipping ϵ 0.2General Advantage Estimation λ 0.95Critic Coefficient0.5Entropy Coefficient0.0005Learning Rate0.004Population Size128Number of Generations2049Outer Agent (OA) Hidden Layers64OA Size of Hidden Layers64OA Output Activation FunctionTanhInner Agent (IA) Actor Hidden Layers128IA Size of Actor Hidden Layers128IA Number of Critic Hidden Layers128IA Size of Critic Hidden Layers128IA Size of Critic Hidden Layers128IA Activation FunctionReLUReLU2IA Size of Critic Hidden Layers128IA Activation FunctionReLU	Maximum Grad Norm	0.5
Outer Discount Factor γ 0.99Number of Epochs per Update10PPO Clipping ϵ 0.2General Advantage Estimation λ 0.95Critic Coefficient0.5Entropy Coefficient0.0005Learning Rate0.004Population Size128Number of Generations2049Outer Agent (OA) Hidden Layers64OA Size of Hidden Layers64OA Output Activation FunctionTanhInner Agent (IA) Actor Hidden Layers128IA Size of Actor Hidden Layers128IA Size of Critic Hidden Layers128IA Size of Critic Hidden Layers128IA Size of Critic Hidden Layers128IA Activation FunctionReLU	Number of Updates	256
Number of Epochs per Update10PPO Clipping ϵ 0.2General Advantage Estimation λ 0.95Critic Coefficient0.5Entropy Coefficient0.0005Learning Rate0.004Population Size128Number of Generations2049Outer Agent (OA) Hidden Layers64OA Size of Hidden Layers64OA Output Activation FunctionTanhInner Agent (IA) Actor Hidden Layers2IA Size of Actor Hidden Layers128IA Number of Critic Hidden Layers128IA Size of Critic Hidden Layers128IA Size of Critic Hidden Layers128IA Activation FunctionReLU	Update Period	128
PPO Clipping ϵ 0.2General Advantage Estimation λ 0.95Critic Coefficient0.5Entropy Coefficient0.0005Learning Rate0.004Population Size128Number of Generations2049Outer Agent (OA) Hidden Layers2OA Size of Hidden Layers64OA Hidden Activation FunctionReLUOA Output Activation FunctionTanhInner Agent (IA) Actor Hidden Layers2IA Size of Actor Hidden Layers128IA Number of Critic Hidden Layers2IA Size of Critic Hidden Layers128IA Activation FunctionReLU	Outer Discount Factor γ	0.99
General Advantage Estimation λ 0.95Critic Coefficient0.5Entropy Coefficient0.0005Learning Rate0.004Population Size128Number of Generations2049Outer Agent (OA) Hidden Layers2OA Size of Hidden Layers64OA Hidden Activation FunctionReLUOA Output Activation FunctionTanhInner Agent (IA) Actor Hidden Layers2IA Size of Actor Hidden Layers128IA Number of Critic Hidden Layers2IA Size of Critic Hidden Layers128IA Activation FunctionReLU	Number of Epochs per Update	10
Critic Coefficient0.5Entropy Coefficient0.0005Learning Rate0.004Population Size128Number of Generations2049Outer Agent (OA) Hidden Layers2OA Size of Hidden Layers64OA Hidden Activation FunctionReLUOA Output Activation FunctionTanhInner Agent (IA) Actor Hidden Layers2IA Size of Actor Hidden Layers128IA Number of Critic Hidden Layers2IA Size of Critic Hidden Layers128IA Activation FunctionReLU	PPO Clipping ϵ	0.2
Entropy Coefficient0.0005Learning Rate0.004Population Size128Number of Generations2049Outer Agent (OA) Hidden Layers2OA Size of Hidden Layers64OA Hidden Activation FunctionReLUOA Output Activation FunctionTanhInner Agent (IA) Actor Hidden Layers2IA Size of Actor Hidden Layers128IA Number of Critic Hidden Layers2IA Size of Critic Hidden Layers128IA Activation FunctionReLU	General Advantage Estimation λ	0.95
Learning Rate0.004Population Size128Number of Generations2049Outer Agent (OA) Hidden Layers2OA Size of Hidden Layers64OA Hidden Activation FunctionReLUOA Output Activation FunctionTanhInner Agent (IA) Actor Hidden Layers2IA Size of Actor Hidden Layers128IA Number of Critic Hidden Layers128IA Size of Critic Hidden Layers128IA Activation FunctionReLU	Critic Coefficient	0.5
Population Size128Number of Generations2049Outer Agent (OA) Hidden Layers2OA Size of Hidden Layers64OA Hidden Activation FunctionReLUOA Output Activation FunctionTanhInner Agent (IA) Actor Hidden Layers2IA Size of Actor Hidden Layers128IA Number of Critic Hidden Layers2IA Size of Critic Hidden Layers128IA Activation FunctionReLU	Entropy Coefficient	0.0005
Number of Generations2049Outer Agent (OA) Hidden Layers2OA Size of Hidden Layers64OA Hidden Activation FunctionReLUOA Output Activation FunctionTanhInner Agent (IA) Actor Hidden Layers2IA Size of Actor Hidden Layers128IA Number of Critic Hidden Layers2IA Size of Critic Hidden Layers128IA Activation FunctionReLU	Learning Rate	0.004
Outer Agent (OA) Hidden Layers2OA Size of Hidden Layers64OA Hidden Activation FunctionReLUOA Output Activation FunctionTanhInner Agent (IA) Actor Hidden Layers2IA Size of Actor Hidden Layers128IA Number of Critic Hidden Layers2IA Size of Critic Hidden Layers128IA Activation FunctionReLU	Population Size	128
OA Size of Hidden Layers64OA Hidden Activation FunctionReLUOA Output Activation FunctionTanhInner Agent (IA) Actor Hidden Layers2IA Size of Actor Hidden Layers128IA Number of Critic Hidden Layers2IA Size of Critic Hidden Layers128IA Activation FunctionReLU	Number of Generations	2049
OA Hidden Activation FunctionReLUOA Output Activation FunctionTanhInner Agent (IA) Actor Hidden Layers2IA Size of Actor Hidden Layers128IA Number of Critic Hidden Layers2IA Size of Critic Hidden Layers128IA Activation FunctionReLU	Outer Agent (OA) Hidden Layers	2
OA Output Activation FunctionTanhInner Agent (IA) Actor Hidden Layers2IA Size of Actor Hidden Layers128IA Number of Critic Hidden Layers2IA Size of Critic Hidden Layers128IA Activation FunctionReLU	OA Size of Hidden Layers	64
Inner Agent (IA) Actor Hidden Layers2IA Size of Actor Hidden Layers128IA Number of Critic Hidden Layers2IA Size of Critic Hidden Layers128IA Activation FunctionReLU	OA Hidden Activation Function	ReLU
IA Size of Actor Hidden Layers128IA Number of Critic Hidden Layers2IA Size of Critic Hidden Layers128IA Activation FunctionReLU	OA Output Activation Function	Tanh
IA Number of Critic Hidden Layers2IA Size of Critic Hidden Layers128IA Activation FunctionReLU	Inner Agent (IA) Actor Hidden Layers	2
IA Size of Critic Hidden Layers128IA Activation FunctionReLU	IA Size of Actor Hidden Layers	128
IA Activation Function ReLU	IA Number of Critic Hidden Layers	2
	IA Size of Critic Hidden Layers	128
Number of Rollouts 4	IA Activation Function	ReLU
	Number of Rollouts	4

Table 3. Important parameters for the Reacher environment

State Size400message Size32message Range $-2\pi, 2\pi$ Number of Environments64Maximum Grad Norm0.5Number of Updates1024Update Period256Outer Discount Factor γ 0.99Number of Epochs per Update32PPO Clipping ϵ 0.2General Advantage Estimation λ 0.95Critic Coefficient0.01Learning Rate3e-4Population Size128Number of Generations256Outer Agent (OA) Hidden Layers64OA Hidden Activation FunctionTanhInner Agent (IA) Actor Hidden Layers2IA Size of Actor Hidden Layers256IA Number of Critic Hidden Layers256IA Number of Critic Hidden Layers256IA Size of Critic Hidden Layers256IA Activation FunctionReLUNumber of Critic Hidden Layers256IA Activation FunctionReLUNumber of Rellouts1	Parameter	Value
message Range $-2\pi, 2\pi$ Number of Environments64Maximum Grad Norm0.5Number of Updates1024Update Period256Outer Discount Factor γ 0.99Number of Epochs per Update32PPO Clipping ϵ 0.2General Advantage Estimation λ 0.95Critic Coefficient0.01Learning Rate3e-4Population Size128Number of Generations256Outer Agent (OA) Hidden Layers64OA Size of Hidden Layers64OA Output Activation FunctionTanhInner Agent (IA) Actor Hidden Layers2IA Size of Critic Hidden Layers2IA Activation FunctionReLU	State Size	400
Number of Environments64Maximum Grad Norm 0.5 Number of Updates 1024 Update Period 256 Outer Discount Factor γ 0.99 Number of Epochs per Update 32 PPO Clipping ϵ 0.2 General Advantage Estimation λ 0.95 Critic Coefficient 0.5 Entropy Coefficient 0.01 Learning Rate $3e-4$ Population Size 128 Number of Generations 256 Outer Agent (OA) Hidden Layers 2 OA Size of Hidden Layers 64 OA Hidden Activation FunctionTanhInner Agent (IA) Actor Hidden Layers 2 IA Size of Actor Hidden Layers 2 IA Size of Critic Hidden Layers 256 IA Activation FunctionReLU	message Size	32
Maximum Grad Norm0.5Number of Updates1024Update Period256Outer Discount Factor γ 0.99Number of Epochs per Update32PPO Clipping ϵ 0.2General Advantage Estimation λ 0.95Critic Coefficient0.5Entropy Coefficient0.01Learning Rate3e-4Population Size128Number of Generations256Outer Agent (OA) Hidden Layers2OA Size of Hidden Layers64OA Hidden Activation FunctionTanhInner Agent (IA) Actor Hidden Layers2IA Size of Actor Hidden Layers2IA Size of Critic Hidden Layers2IA Activation FunctionReLU	message Range	$-2\pi, 2\pi$
Number of Updates1024Update Period256Outer Discount Factor γ 0.99Number of Epochs per Update32PPO Clipping ϵ 0.2General Advantage Estimation λ 0.95Critic Coefficient0.5Entropy Coefficient0.01Learning Rate3e-4Population Size128Number of Generations256Outer Agent (OA) Hidden Layers64OA Size of Hidden Layers64OA Output Activation FunctionTanhInner Agent (IA) Actor Hidden Layers2IA Size of Actor Hidden Layers2IA Size of Critic Hidden Layers2IA Activation FunctionReLU	Number of Environments	64
Update Period256Update Period256Outer Discount Factor γ 0.99Number of Epochs per Update32PPO Clipping ϵ 0.2General Advantage Estimation λ 0.95Critic Coefficient0.5Entropy Coefficient0.01Learning Rate3e-4Population Size128Number of Generations256Outer Agent (OA) Hidden Layers64OA Size of Hidden Layers64OA Output Activation FunctionTanhInner Agent (IA) Actor Hidden Layers2IA Size of Actor Hidden Layers2IA Size of Critic Hidden Layers2IA Size of Critic Hidden Layers2IA Size of Critic Hidden Layers2IA Activation FunctionReLU	Maximum Grad Norm	0.5
Outer Discount Factor γ 0.99Number of Epochs per Update32PPO Clipping ϵ 0.2General Advantage Estimation λ 0.95Critic Coefficient0.5Entropy Coefficient0.01Learning Rate3e-4Population Size128Number of Generations256Outer Agent (OA) Hidden Layers64OA Size of Hidden Layers64OA Output Activation FunctionTanhInner Agent (IA) Actor Hidden Layers2IA Size of Actor Hidden Layers2IA Size of Critic Hidden Layers2IA Activation FunctionReLU	Number of Updates	1024
Number of Epochs per Update32PPO Clipping ϵ 0.2General Advantage Estimation λ 0.95Critic Coefficient0.5Entropy Coefficient0.01Learning Rate3e-4Population Size128Number of Generations256Outer Agent (OA) Hidden Layers64OA Size of Hidden Layers64OA Output Activation FunctionTanhInner Agent (IA) Actor Hidden Layers2IA Size of Actor Hidden Layers256IA Number of Critic Hidden Layers2IA Size of Critic Hidden Layers2IA Size of Critic Hidden Layers2IA Size of Critic Hidden Layers256IA Activation FunctionReLU	Update Period	256
PPO Clipping ϵ 0.2General Advantage Estimation λ 0.95Critic Coefficient0.5Entropy Coefficient0.01Learning Rate3e-4Population Size128Number of Generations256Outer Agent (OA) Hidden Layers2OA Size of Hidden Layers64OA Hidden Activation FunctionReLUOA Output Activation FunctionTanhInner Agent (IA) Actor Hidden Layers2IA Size of Actor Hidden Layers2IA Size of Critic Hidden Layers2IA Size of Critic Hidden Layers2IA Size of Critic Hidden Layers2IA Activation FunctionReLU	Outer Discount Factor γ	0.99
General Advantage Estimation λ 0.95Critic Coefficient0.5Entropy Coefficient0.01Learning Rate3e-4Population Size128Number of Generations256Outer Agent (OA) Hidden Layers2OA Size of Hidden Layers64OA Hidden Activation FunctionReLUOA Output Activation FunctionTanhInner Agent (IA) Actor Hidden Layers2IA Size of Actor Hidden Layers2IA Size of Critic Hidden Layers2IA Size of Critic Hidden Layers2IA Size of Critic Hidden Layers256IA Activation FunctionReLU	Number of Epochs per Update	32
Critic Coefficient0.5Entropy Coefficient0.01Learning Rate3e-4Population Size128Number of Generations256Outer Agent (OA) Hidden Layers2OA Size of Hidden Layers64OA Hidden Activation FunctionReLUOA Output Activation FunctionTanhInner Agent (IA) Actor Hidden Layers2IA Size of Actor Hidden Layers256IA Number of Critic Hidden Layers2IA Size of Critic Hidden Layers256IA Activation FunctionReLU	PPO Clipping ϵ	0.2
Entropy Coefficient0.01Learning Rate3e-4Population Size128Number of Generations256Outer Agent (OA) Hidden Layers2OA Size of Hidden Layers64OA Hidden Activation FunctionReLUOA Output Activation FunctionTanhInner Agent (IA) Actor Hidden Layers2IA Size of Actor Hidden Layers256IA Number of Critic Hidden Layers2IA Size of Critic Hidden Layers2IA Size of Critic Hidden Layers256IA Activation FunctionReLU	General Advantage Estimation λ	0.95
Learning Rate3e-4Population Size128Number of Generations256Outer Agent (OA) Hidden Layers2OA Size of Hidden Layers64OA Hidden Activation FunctionReLUOA Output Activation FunctionTanhInner Agent (IA) Actor Hidden Layers2IA Size of Actor Hidden Layers256IA Number of Critic Hidden Layers2IA Size of Critic Hidden Layers2IA Size of Critic Hidden Layers256IA Activation FunctionReLU	Critic Coefficient	0.5
Population Size128Number of Generations256Outer Agent (OA) Hidden Layers2OA Size of Hidden Layers64OA Hidden Activation FunctionReLUOA Output Activation FunctionTanhInner Agent (IA) Actor Hidden Layers2IA Size of Actor Hidden Layers2IA Size of Critic Hidden Layers2IA Size of Critic Hidden Layers2IA Size of Critic Hidden Layers256IA Activation FunctionReLU	Entropy Coefficient	0.01
Number of Generations256Outer Agent (OA) Hidden Layers2OA Size of Hidden Layers64OA Hidden Activation FunctionReLUOA Output Activation FunctionTanhInner Agent (IA) Actor Hidden Layers2IA Size of Actor Hidden Layers2IA Size of Critic Hidden Layers2IA Size of Critic Hidden Layers2IA Size of Critic Hidden Layers256IA Activation FunctionReLU	Learning Rate	3e-4
Outer Agent (OA) Hidden Layers2OA Size of Hidden Layers64OA Hidden Activation FunctionReLUOA Output Activation FunctionTanhInner Agent (IA) Actor Hidden Layers2IA Size of Actor Hidden Layers256IA Number of Critic Hidden Layers2IA Size of Critic Hidden Layers256IA Activation FunctionReLU	Population Size	128
OA Size of Hidden Layers64OA Hidden Activation FunctionReLUOA Output Activation FunctionTanhInner Agent (IA) Actor Hidden Layers2IA Size of Actor Hidden Layers256IA Number of Critic Hidden Layers2IA Size of Critic Hidden Layers256IA Activation FunctionReLU	Number of Generations	256
OA Hidden Activation FunctionReLUOA Output Activation FunctionTanhInner Agent (IA) Actor Hidden Layers2IA Size of Actor Hidden Layers256IA Number of Critic Hidden Layers2IA Size of Critic Hidden Layers256IA Activation FunctionReLU	Outer Agent (OA) Hidden Layers	2
OA Output Activation FunctionTanhInner Agent (IA) Actor Hidden Layers2IA Size of Actor Hidden Layers256IA Number of Critic Hidden Layers2IA Size of Critic Hidden Layers256IA Activation FunctionReLU	OA Size of Hidden Layers	64
Inner Agent (IA) Actor Hidden Layers2IA Size of Actor Hidden Layers256IA Number of Critic Hidden Layers2IA Size of Critic Hidden Layers256IA Activation FunctionReLU	OA Hidden Activation Function	ReLU
IA Size of Actor Hidden Layers256IA Number of Critic Hidden Layers2IA Size of Critic Hidden Layers256IA Activation FunctionReLU	OA Output Activation Function	Tanh
IA Number of Critic Hidden Layers2IA Size of Critic Hidden Layers256IA Activation FunctionReLU	Inner Agent (IA) Actor Hidden Layers	2
IA Size of Critic Hidden Layers256IA Activation FunctionReLU	IA Size of Actor Hidden Layers	256
IA Activation Function ReLU	IA Number of Critic Hidden Layers	2
	IA Size of Critic Hidden Layers	256
Number of Pollouts	IA Activation Function	ReLU
	Number of Rollouts	1

Table 4. Important parameters for the Minatar environments

F. RARL Hyperparameter Details

Table 5. RARL Cartpole Parameters

Parameter	Value
State Size	4
message Size	2
message Range	$-2\pi, 2\pi$
Maximum Grad Norm	0.5
Total Number of Adversary and Learner Updates	100
Number of Learner Update Steps per Adversary Update	8
Number of Adversary Update Steps per Learner Update	8
Update Period	256
Outer Discount Factor γ	0.99
Number of Epochs per Update	16
PPO Clipping ϵ	0.2
General Advantage Estimation λ	0.95
Critic Coefficient	0.5
Entropy Coefficient	0.01
Learning Rate	0.005
Population Size	1024
Number of Generations	2049
Outer Agent (OA) Hidden Layers	2
OA Size of Hidden Layers	64
OA Hidden Activation Function	ReLU
OA Output Activation Function	Tanh
Inner Agent (IA) Actor Hidden Layers	2
IA Size of Actor Hidden Layers	32
IA Number of Critic Hidden Layers	2
IA Size of Critic Hidden Layers	32
IA Activation Function	Tanh
Number of Rollouts	16

G. Extra Visualisations

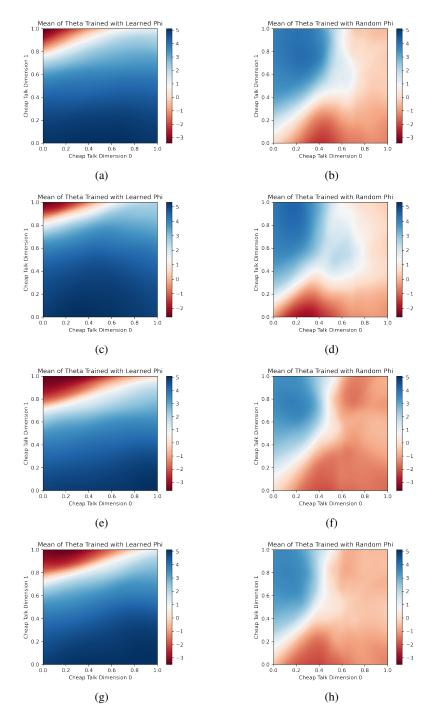


Figure 9. We train 10 different Victims alongside the Learned ϕ (left column), and 10 different Victims alongside a randomly generated ϕ (right column) in the Pendulum environment. We show the mean of the policy output across the 10 Victims as we vary the value of the message in multiple randomly selected states. The learned ϕ consistently generates similar policy outputs across different states with respect to the cheap talk channel, implying that the learned ϕ shapes the Victim in a consistent way.

H. Additive Perturbations

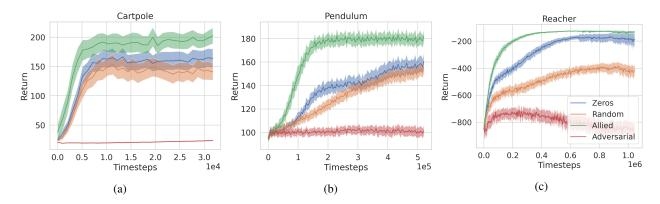


Figure 10. Visualisations of the training curves of the Victim across different Adversaries for (a) Cartpole, (b) Pendulum, and (c) Reacher. Error bars denote the standard error across 10 seeds of Victims trained against a single trained Adversary. In this setting, the Adversary *adds* the perturbation to the input rather than appending. Note that this allows the Adversary to conflate states and influence the optimal policy. Thus, the Adversary can harm performance far more.

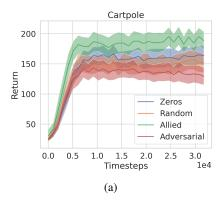


Figure 11. Visualisations of the training curves of the Victim across different Adversaries for Cartpole. Error bars denote the standard error across 10 seeds of Victims trained against a single trained Adversary. In this setting, the Adversary *adds* the perturbation to the useless features identified in (Vischer et al., 2021) rather than appending. It achieves similar performance to the cheap talk channel attacks.

I. Frequently Asked Questions

Q: How does the Adversary know which channels don't influence the underlying environment?

The Adversary does not need to know which channels don't influence the environment. The attacks in this paper are effective *regardless* of whether or not the features are useless. The cheap talk channels are intended to represent the *worst-case scenario* for the Adversary. Indeed, if the Adversary is able to influence important and useful channels, it is able to execute far more effective attacks. We show this in Appendix H Figure 10, where the Adversary, instead of appending to the observation, adds to it.

Q: Why would the Victim allow the Adversary to append to its observation? Isn't that easily detectable?

The idea is not that a system designer would add a cheap-talk channel to their system but rather that such cheap-talk channels naturally occur in many real-world scenarios. We mention some real-world situations in the introduction (e.g. the recommender systems or financial models). However, practitioners currently also train with useless features in existing RL environments. Interestingly, Vischer et al. (2021) has found that even the simple CartPole environment only requires two of the four features to learn the optimal policy.

We simulate these settings by appending to the observation; however, we could just as easily perturb the "useless" observations and expect similar results. We perturb the aforementioned useless features in CartPole and show the results in Appendix H Figure 11.

Q: What is the incentive for the attacker to be stationary?

In real-world attacks, it would be far easier to implement a stationary adversary since it would just be a static function of the rest of the state. To implement a non-stationary attack, the adversary would need to know at what stage in training the victim is and at what point the training started.

Furthermore, we think the stationary adversarial attack is more relevant for studying curious failure modes in RL in general. This is a common perspective taken in adversarial attacks in machine learning since most popular attacks are impractical.