This is an archival version of our paper. Please cite the published version https://doi.org/10.1109/MED51440.2021.9480241

Tire-road friction estimation and uncertainty assessment to improve electric aircraft braking system

F. Crocetti¹, G. Costante¹, M.L. Fravolini¹, P. Valigi Member, IEEE¹

Abstract— The accurate online estimation of the road-friction coefficient is an essential feature for any advanced brake control system. In this study, a data-driven scheme based on a MLP Neural Net is proposed to estimate the optimum friction coefficient as a function of windowed slip-friction measurements. A stochastic NN weights drop-out mechanism is used to online estimate the confidence interval of the estimated best friction coefficient thus providing a characterization of the epistemic uncertainty associated to the NN block. Open loop and closed loop simulations of the landing phase of an aircraft on an unknown surface are used to show the potentiality and efficacy of the proposed robust friction estimation approach.

I. INTRODUCTION

The primary purpose of brake controllers is to enhance the braking efficiency maximizing the tire-road friction and preventing wheels from locking (ABS). Advanced anti-skid controllers take advantage of using the ElectroMechanically Actuated (EMA) braking systems that have found wide acceptance as a valid alternative to the conventional hydraulic ones [1]. However, under the circumstances of sudden changes to the road conditions, a reliable estimation of the tire-road friction coefficient would lead to some relevant benefits in braking efficiency and passengers safety [2]. The estimation process is an extremely challenging and still open task due to the strongly nonlinear and uncertain physical phenomena. It is more evident in aeronautical operations due to the high-speed braking phase and the potential fastchanging runway.

The problem of estimating the tire-road friction coefficient has been extensively investigated. In this paper, we focus on "slip-oriented" methods, which exploit the functional dependence of friction on slip (i.e. normalized difference between longitudinal and tangent velocities) to estimate the actual tire-road conditions. The Pacejka [3] and the Burckhardt models [4, 5] are widely used to characterize the normalised friction curve $\mu(\lambda)$ as a nonlinear function of the slip. This, in turn, allows the derivation of the longitudinal tire-force F_x via the normal force F_z : $F_x := \mu(\lambda)F_z$. The Extended Kalman Filter has been used in [6] to estimate a step-wise constant friction coefficient μ , without any specific relation to the slip. Later [7], [8] and [9] proposed other simplified (λ, μ) models to estimate the actual road friction coefficient. More recently, in [10, 11], a least square and maximum likelihood approach has been proposed to estimate the parameters of a linearly parametrized approximation of the Burckhardt model, based on a sequence of (λ, μ) pairs as input, and using a Quarter Car Model (QCM) for the system dynamics. In [12] Recursive Least Square is used to online estimate the parameters of a similar linearized approximation of the Burckhardt model, and in [13] an enhanced constrained version of the same algorithm is proposed.

Recently, machine learning techniques have been proposed for the estimation problem at hand. In [14] an SVM classifier has been used to improve the performance of a Burckhardt model-based EKF estimator. In [15] a general regression neural network (GRNN) is used to map the relationship between measured slip and the maximum friction coefficient. Deep neural networks have been proposed in [16] to estimate the maximum friction value as a function of a large number of input signals, that may not be available in some brake control systems. In [17], the authors proposed an approach which, starting from a reduced number of measurements, uses a multi-layer neural network (MLP) to estimate, online, the best slip as a function of a windowed sequence of slipfriction pairs. The MLP training is based on a synthetic dataset derived from the Burckhardt model.

Although the above mentioned neural networks methods are undoubtedly effective to map the uncertain and nonlinear relation between slip and friction, they do not provide any information on the accuracy of the estimation. Precisely for this reason neural network estimators are very unlikely used within feedback control loops, especially in case of safety critical systems. To overcame this limitation, here we propose an approach, derived from [18], which gives a confidence interval for the estimate. We believe that such an online accuracy information can be exploited within advanced control schemes. As an example, it may be possible to schedule different authority controllers as function of the estimated friction coefficient and its confidence interval.

The first contribution of the study is given by a method, based on the idea in [18], providing an online estimation of

^{*}This work was funded by Clean Sky 2 Joint Undertaking (CS2JU) under the European Union's Horizon 2020 research and innovation programme, under project no. 821079, E-Brake

¹Department of Engineering, University of Perugia, Via G. Duranti, 93, Perugia, Italy. francesco.crocetti, gabriele.costante, mario.fravolini, paolo.valigi}@unipg.it

epistemic uncertainty (real-time computation of a confidence measure) of the nonlinear neural network model of the slipfriction curve. The second contribution is the introduction of an improved synthetic data-set, and a MLP based on a reduced size input set with respect to the previous approach in [17], together with a more accurate dynamic model of the aircraft braking phase.

The paper is organized as follows. Section II formulates the problem of interest and discusses the underlying dynamic model. Section III presents the proposed estimation network and uncertainty computation, with the associated learning approach. Section IV discusses the MLP performance on a number of synthetic simulated scenarios. Finally, Section V draw some conclusions.

II. PROBLEM FORMULATION AND MODELLING

In this study we extend the classical Quarter Car Model (QCM) approach, taking into account also relevant aerodynamic elements. A tricycle landing gear scheme is assumed for the wheel arrangement, such as the Piaggio P180 aircraft.

A. Aircraft and friction modelling

The system dynamics can be described by:

$$M\dot{v} = -F_{x,L} - F_{x,R} - F_D$$

$$J\dot{\omega}_L = rF_{x,L} - T_{b,L} \qquad (1)$$

$$J\dot{\omega}_R = rF_{x,R} - T_{b,R}$$

where v, ω_L and ω_R are the vehicle longitudinal speed and left and right wheel angular velocities, J and M are the mass and inertia moment, r is the wheel radius, $T_{b,L}$ and $T_{b,R}$ are the left and right braking torque, $F_{x,L}$ and $F_{x,R}$ are the forces at the tire-road contact points, and F_D is the drag force due to the wings, which is assumed proportional to the squared longitudinal velocity through a coefficient K_D .

The key elements in the model are the two forces $F_{x,L}$ and $F_{x,R}$, encoding the friction model of interest. A widely adopted lumped model for F_x assumes dependence on the vertical force F_z acting at the tire-road contact point, on the longitudinal slip λ according to the model:

$$\lambda_i := \frac{v - r\omega_i}{v}, \quad F_{x,i} = \mu_i(\lambda_i, \beta_i) F_z, \quad i = L, R,$$
(2)

where the additional parameter vector β characterizes the normalized friction function μ with respect to the actual runway surface. No dependence on slip angle is considered, since the interest is for the aircraft landing phase. The model for the the vertical force F_z is:

$$F_z = Q_g (F_g - F_P)$$

$$F_g = M g$$

$$F_P = -K_P v^2$$
(3)

where F_g is the gravitational force and F_P the lifting force, which is assumed proportional to the squared longitudinal velocity, and Q_g is the coefficient modelling the distribution of weight on each of the two major wheels of a tricycle landing gear; we assumed here $Q_q = 0.45$. As for the function μ , encoding the dependence of friction both on wheel slip and road characteristic, the static Burckhardt model [4, 5] is used:

$$\mu(\lambda,\beta) = \beta_1 \left(1 - e\beta_2 \lambda\right) - \beta_3 \lambda \,. \tag{4}$$

The Reference Road Scenarios, i.e., the main road types we consider, are Asphalt dry ($\beta_1 = 1.2801$, $\beta_2 = 23.99$, $\beta_3 = 0.52$), Asphalt wet ($\beta_1 = 0.857$, $\beta_2 = 33.822$, $\beta_3 = 0.347$), and Snow ($\beta_1 = 0.1946$, $\beta_2 = 94.129$, $\beta_3 = 0.0646$). The corresponding curves are depicted in the Figure 2.

Let denote with μ^* the *optimal friction*, i.e., the maximum of the friction curve, and with λ^* the *optimal slip*, i.e., the associated slip value. The presence of such a local maximum implies that, for each road type, there is a single slip value yielding the best braking performance. There are also other lumped models available in the literature, all of them exhibit such a single local maximum on friction.

B. Problem formulation

Based on the above model, the problem of interest in this paper is the development of data-oriented models for the estimation of the optimal slip λ^* for the current runway type, and for the evaluation of the associated estimation uncertainty. The paper objective is the design of a multi-layer neural perceptron (MLP) and the associated learning strategy aimed at estimating the best slip λ^* based on a sequence of (λ, μ) pairs. In addition, a measure of estimation uncertainty is also required, which could allow for a subsequent control decision based on the estimation quality.

III. THE FRICTION ESTIMATION NEURAL NET

The overall estimation and control scheme is illustrated in Figure 1. The measurements of the longitudinal and angular speed, and of the applied braking torque, are used to estimate the instantaneous slip and friction pair (λ, μ) based on the inversion of the dynamic model (1). More sophisticated approaches could be used (see, e.g., [19]); this is left as an extension. The scheme presented in this study is an improvement of the one presented in [17], where a simpler MLP structure and dynamic model have been considered, and the problem of prediction accuracy computation was not addressed. The MLP training is based on a large number Nof input vectors X_i , each one comprising n pairs of (λ, μ) . The idea is that a sliding window is used to collect a sequence of n pairs (λ, μ) , and then fed to the MLP for estimation, according to the scheme in Fig. 1.

Each vector X_i is associated to the corresponding true value λ_i^* of the optimal slip (see figure 1). Overall, the training set \mathcal{X} is given by the input-output data:

$$\mathcal{X} := \{ (\boldsymbol{X}_i, \lambda_i^*), \ i = 1, 2, \dots, N \}.$$
(5)

A. The training dataset

The crucial design elements of the data set \mathcal{X} are the construction procedure of each windowed sequence X_i , the windows size n, and the number N of vectors in the training dataset. The key idea is to use the Burckhardt model to generate a large number of friction curves by exploring the

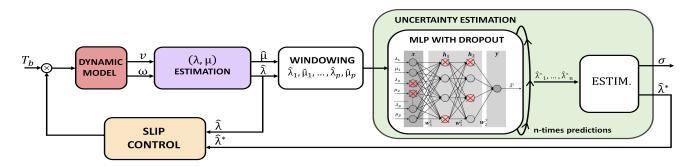


Fig. 1. The estimation and control scheme. The input vector is composed by sets of pairs $(\hat{\lambda}, \hat{\mu})$ obtained from the dynamic model, the measured ground speed v and the angular velocity ω . The uncertainty estimation block returns the MLP best slip estimate $\hat{\lambda}^*$ and the corresponding uncertainty σ . The predicted best slip value is also used as a set point for the feedback controller to regulate the requested braking torque T_b . Note that there is no differentiation between the left and right wheel for graphical representation simplicity.

friction cube according to the procedure proposed in [17]. Each curve is further corrupted by AWG noise, to improve robustness and facilitate generalization, and both the original and the noisy curves have been used. To extract the set of vectors X_i , each curve has been sampled with 10.000 linearly spaced points. In addition, since the above discussed sampling approach generates ordered tuples, each X_i is replaced by a shuffled copy. Overall, the dataset consists of N = 479320 samples. The window size has been chosen equal to n = 15, which provides the best RMSE error.

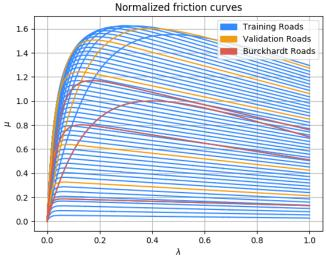


Fig. 2. The training dataset based on the Burckhardt model. The reference road conditions are shown in red color. Blue and yellow curves have been generated using different $(\beta 1, \beta 2, \beta 3)$ values.

B. The Multilayer Perceptron Architecture

As discussed in the previous sections, we rely on a multilayer perceptron model to estimate the best slip. The MLP processes the 15 (λ, μ) pairs of the input vector X_i and outputs the estimated best slip value $\hat{\lambda}_i^*$.

The best performing architecture for our task is selected with the standard cross-validation technique and using the Mean Square Error (MSE) as the metric. The resulting configuration is composed of two hidden layers with 30 neurons each and an output layer with a single neuron. Each hidden layer (except for the last one) has a Rectified Linear Unit (ReLu) activation and is followed by a Dropout layer. The latter randomly "disconnects" links between hidden layers by sampling from a Bernoulli distribution parameterized by a hyper-parameter p that encodes the probability to set to 0 the corresponding input unit. The Dropout layer has a twofold role: during the training phase it acts as a regularizer to prevent overfitting [20] while, at test time, it is used to compute the prediction uncertainty of the MLP model, as detailed in Section III-C. As for the network hyperparameters, the best value for p is selected with crossvalidation and set to 0.2. The MLP is trained for 100 epochs using the Stochastic Gradient Descent (SGD) optimizer with a learning rate and weight decay set to 0.001 and 0.0001, respectively. The architecture and the model optimization are implemented with the Pytorch framework.

C. Uncertainty estimation

Despite the outstanding representational capabilities of neural networks compared to other data-driven strategies, it is not straightforward to provide confidence intervals for their predictions. It is, indeed, uncommon to witness commercial products based on data-driven strategies that embed uncertainty estimation functionalities. However, this has been a very important research directions in the last decades [21, 22].

To model prediction uncertainties, it is necessary to formalize the probability distribution of the output given the neural network inputs and its parameters. This is typically achieved by relying on a Bayesian formulation that allows to account for the *epistemic uncertainty* (*EU*), which models the uncertainty about the model parameters [21]. More formally, to model the EU of the predicted best slip value $\hat{\lambda}_t^*$ associated to a new sample X_t containing n pairs of (λ, μ) it is necessary to compute the predictive posterior distribution $p(\hat{\lambda}_t^*|X_t)$. This is achieved by first introducing a prior distribution over the network parameters and a likelihood function. In our case, we choose to model both of them as Gaussian distributions:

$$p(\mathbf{W}) \sim \mathcal{N}(0, l^{-2}\mathbf{I}) \tag{6}$$

$$p(\hat{\lambda}_{t}^{*}|f(\boldsymbol{X}_{t}, \mathbf{W})) \sim \mathcal{N}(f(\boldsymbol{X}_{t}, \mathbf{W}), \boldsymbol{\Sigma})$$
 (7)

where W encodes the neural network parameters, l is a length-scale parameter that controls the prior belief over W,

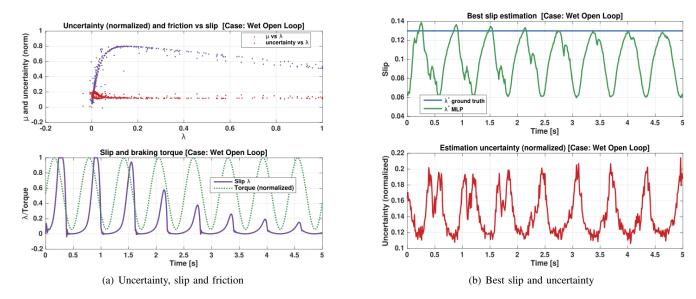


Fig. 3. Open loop experiment: a sinusoidal braking signal is applied in a wet road condition. The λ , μ values (a) are used by the MLP to perform the estimates of the best slip value $\hat{\lambda}^*$ and to compute the corresponding uncertainty σ (b).

 $f(\mathbf{X}_t, \mathbf{W})$ is the neural network output and Σ represents the observation noise. Given those distributions and a supervised training set $\mathcal{X} = \{(\mathbf{X}_0, \lambda_0^*), (\mathbf{X}_1, \lambda_1^*), \dots, (\mathbf{X}_N, \lambda_N^*)\}$, it is possible to compute the posterior distribution over the parameters \mathbf{W} and, as a consequence, the predictive distribution as follows:

$$p(\hat{\lambda}_t^* | \boldsymbol{X}_t, \boldsymbol{\mathcal{X}}) = \int p(\hat{\lambda}_t^* | \boldsymbol{X}_t^*, \mathbf{W}) p(\mathbf{W} | \boldsymbol{\mathcal{X}}) d\mathbf{W}$$
(8)

where a marginalization over the network parameters has been performed.

For neural networks, the posterior distribution $p(\mathbf{W}|\mathcal{X})$ is analytically intractable and, thus, we rely on approximate variational inference. With this strategy $p(\mathbf{W}|\mathcal{X})$ can be approximated with a tractable distribution $q(\mathbf{W})$. In this work, this approximation is obtained by using dropout variational inference [23]. In practice, it implies the minimization of the following objective function:

$$L_{EU} \propto \frac{1}{N} \sum_{i=1}^{N} \left(\frac{1}{2} (\lambda_i^* - f(\boldsymbol{X}_i, \tilde{\boldsymbol{W}}_i))^T \boldsymbol{\Sigma}^{-1} (\lambda_i^* - f(\boldsymbol{X}_i, \tilde{\boldsymbol{W}}_i)) + \frac{1}{2} \log |\boldsymbol{\Sigma}| \right) \\ + \sum_{j=1}^{L} \left(\frac{p_j l^2 \operatorname{Tr}(\boldsymbol{\Sigma})}{2N} \|\boldsymbol{M}_j\|_2^2 + \frac{l^2 \operatorname{Tr}(\boldsymbol{\Sigma})}{2N} \|\boldsymbol{m}_j\|_2^2 \right)$$
(9)

where L refers to the number of neural network layers, M_j and m_j indicate the variational parameter of the j-th layer and p_j is the droput probability at the j-th layer. During the inference phase (*i.e.*, after the optimization) the mean and the variance of the predictive distribution are computed through Monte Carlo integration by keeping active the dropout layers and performing S stochastic forwards:

$$\mathbb{E}_{EU}(\hat{\lambda}_t^*) \approx \frac{1}{S} \sum_{s=1}^{S} f(\boldsymbol{X}_t, \tilde{\boldsymbol{W}}_s)$$
(10)

ROAD SCENARIO				
Multi-Transitions			Fixed	
DW	SWD	SWS	SDS	Snow
WD	WDS	WDW	WSW	Wet
SD	DSW	DWD	DSD	Dry
_			DSD	

ROAD CONDITIONS USED TO ASSES THE UNCERTAINTIES ESTIMATES PROVIDED BY THE ALGORITHM

$$\operatorname{Var}_{EU}\left(\hat{\lambda}_{t}^{*}\right) \approx \boldsymbol{\Sigma} + \frac{1}{S} \sum_{s=1}^{M} f(\boldsymbol{X}_{t}, \tilde{\boldsymbol{W}}_{s}) f(\boldsymbol{X}_{t}, \tilde{\boldsymbol{W}}_{s})^{T} - \mathbb{E}_{EU}(\hat{\lambda}_{t}^{*}) \mathbb{E}_{EU}(\hat{\lambda}_{t}^{*})^{T}$$
(11)

In the experiments, at test time, we set S to 500.

IV. SIMULATION RESULTS

The performances of the proposed MLP-based friction estimation algorithm have been evaluated through simulation studies, performed both in open and closed loop conditions. The reference Burckhardt roads in Dry, Wet and Snow conditions have been used to generate a number of challenging scenarios, either with fixed or with abrupt surface transition (see Table I). During the on line operation, the wheel experiences different skidding conditions and the vector of (λ, μ) pairs, computed by the estimation block (see Figure 1) are used to feed the MLP estimation network. Simulations were performed assuming symmetrical operation for the left and right wheel. Without loss of generality, the following results will refer to the left wheel.

A. Open loop case

Results of a representative open-loop study are shown in Figure 3 where a feedforward sinusoidal braking torque with constant amplitude, bias, and frequency is applied, under the wet road scenario ($\lambda^* = 0.13$). Such a braking torque drives the system to explore the entire slip interval (see Figure 3(a)

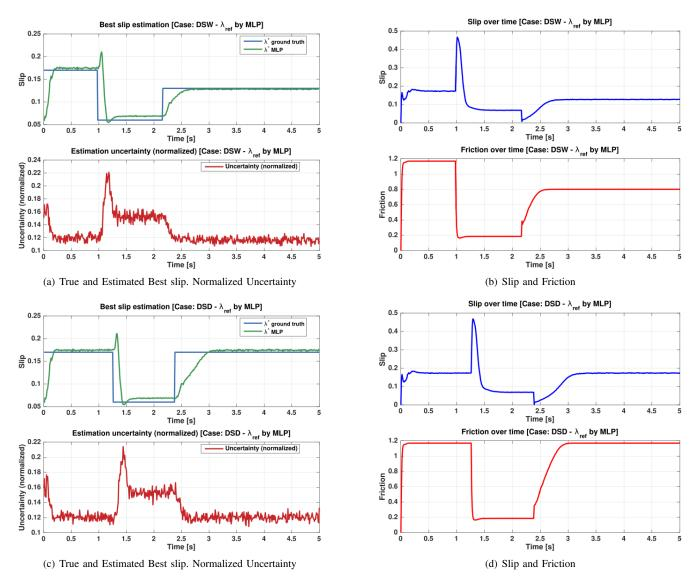


Fig. 4. Closed loop Experiments: two multi-transition road scenarios have been evaluated: $Dry \rightarrow Snow \rightarrow Wet$ ((a), (b)) and $Dry \rightarrow Snow \rightarrow Dry$ ((c), (d)). On the left side the online estimation of the MLP best slip and the normalized uncertainty estimates. On the right side, the time response of λ and μ .

(lower)), hence the whole range of friction values are experienced during the simulation. Figure 3(a) (upper) shows the collected (λ, μ) pairs and the MLP normalized uncertainty. The Figure shows that the uncertainty is larger in the lowslip region ($\lambda \in [0, 0.08]$). This enforce the idea that most of the roads in the low-slip region have similar $\mu(\lambda)$ response (see Figure 2); therefore, the MLP has inherent difficulties in discriminating the correct road condition. Viceversa, for larger slip values, differences among the curves increase, and therefore the MLP provides more accurate estimates, and the corresponding uncertainty decreases. Figure 3(b) (upper) reports the corresponding time-response estimate λ^* provided by the MPL, while Figure 3(b) (lower) shows the corresponding uncertainty, normalized with respect to λ^* . It is observed that when the MLP estimate moves away from the true optimal slip λ^* , the normalized uncertainty increases significantly (see Figure 3(b) (lower)), indicating that the actual friction prediction is less reliable. It is finally observed

that the time intervals in which the prediction is good, can be easily identified considering only the periods when the uncertainty is minimum.

B. Closed loop case

The closed loop experiments have been performed by employing the slip regulation Sliding Mode Controller proposed in [24] that modulates the braking torque required by the pilot. In this scheme the best slip $\hat{\lambda}^*_{MLP}$ estimated by the MLP is used as the set point for the controller. In figure 4 the closed loop simulation results for two Multi-transition road scenarios have been reported: Dry \rightarrow Snow \rightarrow Wet (4(a), 4(b)) and Dry \rightarrow Snow \rightarrow Dry (4(c), 4(d)). In particular, figures 4(a) and 4(c) (upper) show the temporal evolution of the MLP best slip prediction against the true values. Results indicate that the MLP tracks correctly the real best slip value and that the estimate uncertainty are influenced by the road type and the surface switching sequence. Moreover, the

uncertainty significantly increases in case of transitions from high to low friction values. This is further confirmed by the λ and μ time evolution shown in the figures 4(b) and 4(b). It can be observed that when a transition toward a lower friction surface occurs, the applied braking force induces a sudden increase of the slip (thus moving in the right region of the Burckhardt curves). The sequence of (λ, μ) pairs experienced during the transition phase, produces input vectors that differ significantly from those used for training; nevertheless, such a pattern contains enough information to quickly infer the new road type. Conversely, the transition to higher friction condition seems to be less critical due to the absence of uncertainty spikes following the transition.

V. CONCLUSIONS

In this paper a MLP has been proposed to provide an online robust estimation of the road friction coefficient of a landing aircraft on an unknown surface. A stochastic weights drop-out mechanism is proposed to online estimate the confidence interval for the estimation of the road best friction coefficient. Open loop and closed loop simulation experiments have shown that the method is effective in estimating the region of the λ - μ plane where the epistemic uncertainty produced by the NN block is large and therfore the online prediction in not fully reliable. It is expected that this information may be useful for the design of feedback controllers having different and selective control authority depending on the epistemic uncertainty level of the model.

REFERENCES

- Liang Bo and Yuren Li. Research on Simulation of Aircraft Electric Braking System. Springer, 2012, pp. 301–309.
- [2] Kanwar Bharat Singh, Mustafa Ali Arat, and Saied Taheri. "Enhancement of collision mitigation braking system performance through real-time estimation of tire-road friction coefficient by means of smart tires". In: SAE International journal of passenger cars-electronic and electrical systems 5.2012-01-2014 (2012), pp. 607–624.
- [3] Egbert Bakker, Lars Nyborg, and Hans B Pacejka."Tyre modelling for use in vehicle dynamics studies". In: *SAE Trans.* (1987), pp. 190–204.
- [4] M. Burckhardt. Fahrwerktechnik: Radschlupf-Regelsysteme. W urzburg: Vogel Verlag, 1993.
- [5] Uwe Kiencke and Lars Nielsen. *Automotive control systems: for engine, driveline, and vehicle.* Springer Science & Business Media, 2005.
- [6] Laura R Ray. "Nonlinear tire force estimation and road friction identification: Simulation and experiments". In: *Automatica* 33.10 (1997), pp. 1819–1833.
- [7] Fredrik Gustafsson. "Slip-based tire-road friction estimation". In: *Automatica* 33.6 (1997), pp. 1087–1099.
- [8] Steffen Muller, Michael Uchanski, and Karl Hedrick. "Estimation of the maximum tire-road friction coefficient". In: *Journal of dynamic systems, measurement, and control* 125.4 (2003), pp. 607–617.

- [9] Guillaume Baffet, Ali Charara, and Gerald Dherbomez. "An observer of tire-road forces and friction for active security vehicle systems". In: *IEEE/ASME Trans. on Mechatronics* 12.6 (2007), pp. 651–661.
- [10] Mara Tanelli, Luigi Piroddi, and Sergio M Savaresi. "Real-time identification of tire-road friction conditions". In: *IET control theory & applications* 3.7 (2009), pp. 891–906.
- [11] Mara Tanelli, Luigi Piroddi, and Sergio M Savaresi. "Real-time identification of tire-road friction conditions". In: 17th IEEE International Conference on Control Applications. San Antonio, Texas, USA: IEEE, Sept. 2008, pp. 25–30.
- [12] Ricardo De Castro, Rui Esteves Araújo, and Diamantino Freitas. "Optimal linear parameterization for on-line estimation of tire-road friction". In: *18th World (IFAC) Congress.* 2011.
- [13] Ricardo de Castro, Rui Esteves Araújo, and Diamantino Freitas. "Real-time estimation of tyre–road friction peak with optimal linear parameterisation". In: *IET Control Theory & Applications* 6.14 (2012), pp. 2257–2268.
- [14] Enrico Regolin and Antonella Ferrara. "SVM classification and Kalman filter based estimation of the tire-road friction curve". In: *IFAC-PapersOnLine* 50.1 (2017), pp. 3382–3387.
- [15] Xudong Zhang and Dietmar Göhlich. "A hierarchical estimator development for estimation of tire-road friction coefficient". In: *PloS one* 12.2 (2017), e0171085.
- [16] Seungmok Song et al. "Estimating the Maximum Road Friction Coefficient with Uncertainty Using Deep Learning". In: 2018 21st Intern. Conf. on Int. Transp. Sys (ITSC). IEEE. 2018, pp. 3156–3161.
- [17] F Crocetti et al. "A Data-Driven Slip Estimation Approach for Effective Braking Control under Varying Road Conditions". In: 2020 28th Mediterranean Conference on Control and Automation (MED). IEEE. 2020, pp. 496–501.
- [18] G. Costante and M. Mancini. "Uncertainty Estimation for Data-Driven Visual Odometry". In: *IEEE Trans.* on Robotics 36.6 (2020), pp. 1738–1757.
- [19] Mara Tanelli, Antonella Ferrara, and Paolo Giani. "Combined vehicle velocity and tire-road friction estimation via sliding mode observers". In: 2012 IEEE International Conference on Control Applications. IEEE. 2012, pp. 130–135.
- [20] Nitish Srivastava et al. "Dropout: a simple way to prevent neural networks from overfitting". In: *The journal of machine learning research* 15.1 (2014), pp. 1929–1958.
- [21] Yarin Gal. "Uncertainty in deep learning". In: *University of Cambridge* (2016).
- [22] Abbas Khosravi et al. "Comprehensive review of neural network-based prediction intervals and new advances". In: *IEEE Trans. on neural networks* 22.9 (2011), pp. 1341–1356.

- [23] Yarin Gal and Zoubin Ghahramani. "Dropout as a Bayesian approximation: Representing model uncertainty in deep learning". In: *international conference on machine learning*. 2016, pp. 1050–1059.
- [24] Ricardo De Castro, Rui Esteves Araújo, and Diamantino Freitas. "Wheel slip control of EVs based on sliding mode technique with conditional integrators". In: *IEEE Trans. on Industrial Electronics* 60.8 (2013), pp. 3256–3271.