DCT Perceptron Layer: A Transform Domain Approach for Convolution Layer

Hongyi Pan

Xin Zhu

Salih Atici

Ahmet Enis Cetin

Department of Electrical and Computer Engineering University of Illinois Chicago

{hpan21, xzhu61, satici2, aecyy}@uic.edu

Abstract

In this paper, we propose a novel Discrete Cosine Transform (DCT)-based neural network layer which we call DCT-perceptron to replace the 3×3 Conv2D layers in the Residual neural Network (ResNet). Convolutional filtering operations are performed in the DCT domain using element-wise multiplications by taking advantage of the Fourier and DCT Convolution theorems. A trainable softthresholding layer is used as the nonlinearity in the DCT perceptron. Compared to ResNet's Conv2D layer which is spatial-agnostic and channel-specific, the proposed layer is location-specific and channel-specific. The DCT-perceptron layer reduces the number of parameters and multiplications significantly while maintaining comparable accuracy results of regular ResNets in CIFAR-10 and ImageNet-1K. Moreover, the DCT-perceptron layer can be inserted with a batch normalization layer before the global average pooling layer in the conventional ResNets as an additional layer to improve classification accuracy.

1. Introduction

Convolutional neural networks (CNNs) have produced remarkable results in image classification [1–12], object detection [13–17] and semantic segmentation [18–22]. One of the most widely used and successful CNNs is ResNet [6], which can build very deep networks. However, the number of parameters significantly increases as the network goes deeper to obtain better performance in accuracy. However, the huge amount of parameters increases the computational load for the devices, especially for edge devices with limited computational resources.

Fourier convolution theorem states that the convolution y = x * w of two vectors x and w in the space domain can be implemented in the Discrete Fourier Transform (DFT) domain by elementwise multiplication:

$$\mathbf{Y}(k) = \mathbf{X}(k) \cdot \mathbf{W}(k), \tag{1}$$

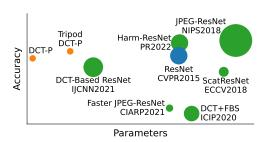


Figure 1. ImageNet-1K classification benchmark of the proposed methods (orange) versus some other transform-based methods (green). The size of a circle represents its computational cost. ResNet-50 (blue) is used as the backbone.

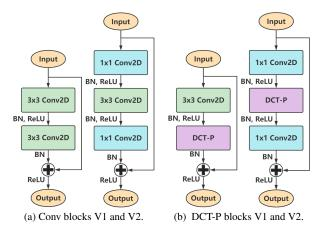


Figure 2. ResNet's convolutional residual blocks (a) versus the proposed DCT-Perceptron (DCT-P) residual blocks (b). BN stands for batch normalization. One 3×3 Conv2D layer in each block is replaced by one proposed DCT-perceptron layer. More than 21% parameters and 32% MACs are reduced for ResNet-50 with reaching comparable accuracy results on ImageNet-1K.

where $\mathbf{Y} = \mathscr{F}(\mathbf{y}), \mathbf{X} = \mathscr{F}(\mathbf{x})$, and $\mathbf{W} = \mathscr{F}(\mathbf{w})$ are the DFTs of \mathbf{y}, \mathbf{x} , and \mathbf{w} , respectively, and \mathscr{F} is the Fourier transform operator. Equation 1 holds when the size of the DFT is larger than the size of the convolution output \mathbf{y} . In this paper, we use the Fourier convolution theorem to de-

velop novel network layers. Since there is one-to-one relationship between the kernel coefficients w and the Fourier transform W, kernel weights can be learned in the Fourier transform domain using backpropagation-type algorithms.

Since the DFT is a complex-valued transform, we replace the DFT with the real-valued Discrete Cosine Transform (DCT). Our DCT-based layer replaces the 3×3 convolutional layer of ResNet, as shown in Figure 2. DCT can express a vector in terms of a sum of cosine functions oscillating at different frequencies the DCT coefficients contain frequency domain information. DCT is the main enabler of a wide range of image and video coding standards including JPEG and MPEG [23,24]. With our proposed layer, our models can reduce the number of parameters in ResNets significantly while producing comparable accuracy results as the original ResNets. This is possible because we can implement convolution-like operations in the DCT domain using only elementwise multiplications as in the Fourier transform. Both the DCT and the Inverse-DCT (IDCT) have fast $O(Nloq_2N)$ algorithms which are actually faster than FFT because of the real-valued nature of the transform. An important property of the DCT is that convolutions can be implemented in the DCT domain using a modified version of the Fourier Convolution Theorem [25].

2. Related transform domain methods

FFT-based methods The Fast Fourier transform (FFT) algorithm is the most important signal and image processing method. Convolutions in time and image domains can be performed using elementwise multiplications in the Fourier domain. However, the Discrete Fourier Transform (DFT) is a complex transform. In [26, 27], the fast Fourier Convolution (FFC) method is proposed in which the authors designed the FFC layer based on the so-called Real-valued Fast Fourier transform (RFFT). In RFFT-based methods, they concatenate the real and the imaginary parts of the FFT outputs, and they apply convolutions with ReLU in the concatenated Fourier domain. They do not take advantage of the Fourier domain convolution theorem. Concatenating the real part and the imaginary part of the complex tensors increases the number of parameters and their model requires more parameters than the original ResNets because the number of channels is doubled after concatenating. Our method takes advantage of the convolution theorem and it can reduce the number of parameters significantly while producing comparable accuracy results.

Wavelet-based methods Wavelet transform (WT) is a well-established signal and image processing method and WT-based neural networks include [28, 29]. However, convolutions cannot be implemented in the wavelet domain.

DCT-based methods Other DCT-based methods in-

clude [30-34]. Since the images are stored in the DCT domain in JPEG format, the authors use DCT coefficients of the JPEG images in [30-32] but they did not use the transform domain convolution theorem to train the network. In [33], transform domain convolutional operations are used only during the testing phase. The authors did not train the kernels of the CNN in the DCT domain. They only take advantage of the fast DCT computation and reduce parameters by changing 3×3 Conv2D layers to 2×2 . In our implementation, we train the filter parameters in the DCT domain and we use the soft-thresholding operator as the nonlinearity. It is not possible to train a network using DCT without soft-thresholding because both positive and negative amplitudes are important in the DCT domain. In [34], Harmonic convolutional networks based on DCT were proposed. Only forward DCT without inverse DCT computation is employed to obtain Harmonic blocks for feature extraction. In contrast with spatial convolution with learned kernels, this study proposes feature learning by weighted combinations of responses of predefined filters. The latter extracts harmonics from lower-level features in a region, and the latter layer applies DCT on the outputs from the previous layer which are already encoded by DCT.

Trainable soft-thresholding The soft-thresholding function is widely used in wavelet transform domain denoising [35] and as a proximal operator for the ℓ_1 norm [36]. With trainable threshold parameters, soft-thresholding and its variants can be employed as the nonlinear function in the frequency domain-based networks [37–40]. In the frequency domain, ReLU and its variants are not good choices because they remove negative valued frequency components. This may cause issues when applying the inverse transform, as the negative valued components are as equivalently important as the positive components. On the contrary, the computational cost of the soft-thresholding is similar to the ReLU, and it kepdf both positive and negative valued frequency components exceeding a learnable threshold.

3. Methodology

In this section, we first review the discrete cosine transform (DCT). Then, we introduce how we design the DCTperceptron layer. Finally, we compare the proposed DCTperceptron layer with the conventional convolutional layer.

3.1. Background: DCT Convolution Theorem

Discrete cosine transform (DCT) is widely used for frequency analysis [41,42]. The type-II one-dimensional (1D) DCT and inverse DCT (IDCT), which are most generally used, are defined as follows:

$$\mathbf{X}_{k} = \sum_{n=0}^{N-1} \mathbf{x}_{n} \cos\left[\frac{\pi}{N}\left(n+\frac{1}{2}\right)k\right],$$
 (2)

$$\mathbf{x}_{n} = \frac{1}{N}\mathbf{X}_{0} + \frac{2}{N}\sum_{k=1}^{N-1}\mathbf{X}_{k}\cos\left[\frac{\pi}{N}\left(n+\frac{1}{2}\right)k\right],\quad(3)$$

for $0 \le k \le N - 1, 0 \le n \le N - 1$, respectively.

DCT and IDCT can be implemented using butterfly operations. For an N-length vector, the complexity of each 1D transform is $O(N \log_2 N)$. The 2D DCT is obtained from 1D DCT in a separable manner and a two-dimensional (2D) DCT can be implemented in a separable manner using 1D-DCTs for computational efficiency. The complexity of 2D-DCT and 2D-IDCT on an $N \times N$ image is $O(N^2 \log_2 N)$ [43].

Compared to the Discrete Fourier transform (DFT), DCT is a real-valued transform and it also decomposes a given signal or image according to its frequency content. Therefore, DCT is more suitable for deep neural networks in terms of computational cost.

DFT convolutional theorem states that an input feature map $\mathbf{x} \in \mathbb{R}^N$ and a kernel $\mathbf{w} \in \mathbb{R}^K$ can be convolved as:

$$\mathbf{x} *_{c} \mathbf{w} = \mathscr{F}^{-1}\left(\mathscr{F}(\mathbf{x}) \cdot \mathscr{F}(\mathbf{w})\right), \qquad (4)$$

where, \mathscr{F} stands for DFT and \mathscr{F}^{-1} stands for IDFT. " $*_c$ " is the circular convolution operator and " \cdot " is the elementwise multiplication. In practice, the circular convolution " $*_c$ " can be converted to regular convolution "*" by padding zeros to input signals properly and making the size of the DFT larger than the size of the convolution. Similarly, the DCT convolution theorem is

$$\mathbf{x} *^{s} \mathbf{w} = \mathscr{D}^{-1} \left(\mathscr{D}(\mathbf{x}) \cdot \mathscr{D}(\mathbf{w}) \right), \tag{5}$$

where, \mathscr{D} stands for DCT and \mathscr{D}^{-1} stands for IDCT. "*" stands for symmetric convolution and its relationship to the linear convolution is

$$\mathbf{x} *^{s} \mathbf{w} = \mathbf{x} * \tilde{\mathbf{w}}$$
(6)

where $\tilde{\mathbf{w}}$ is the symmetrically extended kernel in \mathbb{R}^{2K-1} :

$$\tilde{\mathbf{w}}_k = \mathbf{w}_{|K-1-k|},\tag{7}$$

for k = 0, 1, ..., 2K - 2. DCT and DFT convolution theorems can be extended to two or three dimensions in a straightforward manner. In the next subsection, we will describe how we will use DCT as a deep-neural network layer. We call this new layer the DCT-Perceptron layer.

3.2. DCT-Perceptron Layer

An overview of the DCT-perceptron layer architecture is presented in Figure 3. We first compute c 2D-DCTs of the input feature map tensor along the width (W) and height (H) axes. In the DCT domain, a scaling layer performs the filtering operation by element-wise multiplication. After

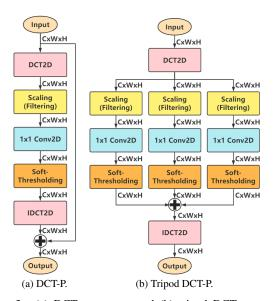


Figure 3. (a) DCT-perceptron and (b) tripod DCT-perceptron. Since the DCT2D and the IDCT2D are linear transforms, summation in the DCT domain and in the space domain are equivalent. For computational efficiency, the DCT2D and IDCT2D are implemented as two 1D transforms along the weight and the height, respectively. In our CIFAR-10 experiment the tripod structure reaches the highest accuracy among the multiple-pod structures.

this step, we have 1×1 Conv2D layer, and a trainable softthresholding layer which denoises the data and acts as the nonlinearity of the DCT-perceptron as shown in Figure 3.

The scaling layer is derived from the property that the convolution in the space domain is equivalent to the elementwise multiplication in the transform domain. In detail, given an input tensor in $\mathbb{R}^{C \times W \times H}$, we element-wise multiply it with a weight matrix in $\mathbb{R}^{W \times H}$ to perform an operation equivalent to the spatial domain convolutional filtering.

The trainable soft-thresholding layer is applied to remove small entries in the DCT domain. It is similar to image coding and transform domain denoising. It is defined as:

$$\mathbf{y} = \mathcal{S}_T(\mathbf{x}) = \operatorname{sign}(\mathbf{x})(|\mathbf{x}| - T)_+, \quad (8)$$

where, T is a non-negative trainable threshold parameter. For an input tensor in $\mathbb{R}^{C \times W \times H}$, there are $W \times H$ different threshold parameters. The threshold parameters are determined using the back-propagation algorithm. Our CIFAR-10 experiments show that the soft-thresholding is superior to the ReLU as the non-linear function in DCT analysis.

Overall, the DCT-perceptron layer is computed as:

$$\mathbf{y} = \mathscr{D}^{-1} \left(\mathscr{S}_{\mathbf{T}} \left(\mathscr{D}(\mathbf{x}) \cdot \mathbf{V} \right) \otimes \mathbf{H} \right) \right) + \mathbf{x}, \tag{9}$$

where, \mathscr{D} and \mathscr{D}^{-1} stand for 2D-DCT and 2D-IDCT, **V** is the scaling matrix, **H** are the kernels in the 1×1 Conv2D layer, **T** is the threshold parameter matrix in the softthresholding, "·" stands for the element-wise multiplication,

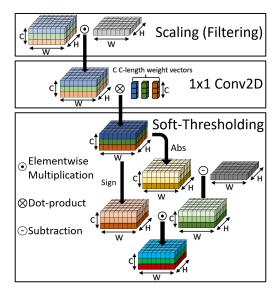


Figure 4. Processing in the DCT domain. Multiplications in the soft-thresholding block are efficiently implemented using sign-bit operations.

and \otimes represents a 1 \times 1 2D convolution over an input composed of several input planes performed using PyTorch's Conv2D API.

We further extend the DCT-perceptron layer to a tripod structure to get higher accuracy with more trainable parameters (still significantly fewer than Conv2D) as shown in Figure 3b. The process of layers for the DCT domain analysis (scaling, 1×1 Conv2D, and soft-thresholding) is depicted in Figure 4.

In this section, we compare the difference between the DCT-perceptron layer and the Conv2D layer of ResNet. To compare the computational cost and the number of parameters, we specificity stride to 1 and apply padding="SAME" on the Conv2D layers.

As Figure 5 shows, convolution has spatial-agnostic and channel-specific characteristics in ResNet's Conv2D layer. Because of the spatial-agnostic characteristics of a Conv2D layer, the network cannot adapt different visual patterns corresponding to different spatial locations. On the contrary, the DCT-perceptron layer is location-specific and channel-specific. 2D-DCT is location-specific but channel-agnostic, as the 2D-DCT is computed using the entire block as a weighted summation on the spatial feature map. The scaling layer is also location-specific but channel-agnostic, as different scaling parameters (filters) are applied on different entries, and weights are shared in different channels. That is why we also use Pytorch's 1×1 Conv2D to make the DCT-perceptron layer channel-specific.

The comparison of the number of parameters and Multiply–Accumulate (MACs) is presented in Table 1. In a Conv2D layer, we need to compute N^2K^2 multiplications for a *C*-channel feature map of size $N \times N$ with a kernel size

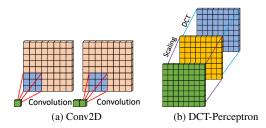


Figure 5. To compute different entries of an output slice, the Conv2D layer uses same weights while the DCT-perceptron layer uses different. Thus, the Conv2D layer is spatial-agnostic while the DCT-Perceptron layer is location-specific.

of $K \times K$. In the DCT-perceptron layer, there are N^2 multiplications from the scaling and N^2 multiplications from the 1×1 Conv2D layer. There is no multiplication in the softthresholding because the product between the sign of the input and the subtraction result can be implemented using the sign-bit operations only. There are $\frac{N^2}{2}\log_2 N + \frac{N^2}{3} - 2N + \frac{8}{3}$ multiplications with $\frac{5N^2}{2}\log_2 N + \frac{N^2}{3} - 6N + \frac{62}{3}$ additions to implement a 2D-DCT or a 2D-IDCT using the fast DCT algorithms with butterfly operations [43]. Therefore, there are totally $(5N^2 \log_2 N + \frac{5N^2}{3} - 6N + \frac{124}{3})C + N^2C^2$ MACs in a single-pod DCT-perceptron layer and $(5N^2 \log_2 N + \frac{11N^2}{3} - 6N + \frac{124}{3})C + 3N^2C^2$ MACs in a tripod DCT-perceptron layer. Compared to the ResNet's Conv2D layer with $9N^2C^2$ MACs, the DCT-perceptron layer reduces $6N^2C^2$ MACs to $(5N^2\log_2 N + \frac{11N^2}{3} 6N + \frac{124}{3})C$ MACs. In other words, it reduces $O(N^2C^2)$ to $O((N^2 \log_2 N)C)$ if we omit $3N^2C^2$ MACs. This significantly reduces the computation cost because C is much larger than N in most of the hidden layers of ResNets. A tripod DCT-perceptron layer only has $2N^2C + 2N^2C^2$ more MACs than a single-pod DCT-perceptron layer because the 2D-DCT in each pod is equivalent to each other.

3.3. Introducing DCT-Perceptron to ResNets

ResNet-20 and ResNet-18 use convolutional residual block V1 in Fig. 2, while ResNet-50 uses block V2 as shown in Fig. 2. We replace some 3×3 Conv2D layers whose input and output shapes are the same in the ResNets' convolutional residual blocks by the proposed DCT-perceptron layer. In ResNet-20 and ResNet-18, we replace the second 3×3 Conv2D layer in each convolution block. In ResNet-50, we replace 3×3 Conv2D layers in convolution blocks except for Conv2_1, Conv3_1, Conv4_1, and Conv5_1, as the downsampling is performed by them. We call those revised using the DCT-perceptron layer as DCT-ResNets and those revised using the tripod DCT-perceptron layer as Tripod-DCT-ResNets. Details of the DCT-ResNets are presented in Tables 2, 3 and 4, respectively. In our ablation study on CIFAR-10, we also replace more 3×3 Conv2D layers, but the experiments show that

Layer (Operation) Parameters		MACs		
$K \times K$ Conv2D	K^2C^2	$K^2 N^2 C^2$		
3×3 Conv2D	$9C^2$	$9N^2C^2$		
DCT2D	0	$\frac{(\frac{5N^2}{2}\log_2 N + \frac{N^2}{3} - 6N + \frac{62}{3})C}{N^2C}$		
Scaling, Soft-Thresholding	$2N^2$	11 0		
1×1 Conv2D	C^2	N^2C^2		
IDCT2D	0	$\left(\frac{5N^2}{2}\log_2 N + \frac{N^2}{3} - 6N + \frac{62}{3}\right)C$		
DCT-Perceptron	$2N^2+C^2$	$(5N^2 \log_2 N + \frac{5N^2}{3} - 6N + \frac{124}{3})C + N^2C^2$		
Tripod DCT-Perceptron	$6N^2 + 3C^2$	$(5N^2\log_2 N + \frac{11N^2}{3} - 6N + \frac{124}{3})C + 3N^2C^2$		

Table 1. Parameters and Multiply–Accumulate (MACs) for a C-channel $N \times N$ image.

replacing more layers leads to drops in accuracy as these models have fewer parameters.

Layer	Output Shape	Implementation Details			
Conv1	$16\times32\times32$	$3 \times 3, 16$			
Conv2_x	$16\times32\times32$	$\left[\begin{array}{c}3\times3,16\\\text{DCT-P},16\end{array}\right]\times3$			
Conv3_x	$32\times16\times16$	$\begin{bmatrix} 3 \times 3, 32 \\ \text{DCT-P}, 32 \end{bmatrix} \times 3$			
Conv4_x	$64 \times 8 \times 8$	$\begin{bmatrix} 3 \times 3, 32 \\ \text{DCT-P}, 64 \end{bmatrix} \times 3$			
GAP	64	Global Average Pooling			
Output	10	Linear			

Table 2. Structure of DCT-ResNet-20 for the CIFAR-10 classification task. Building blocks are shown in brackets, with the numbers of blocks stacked. Downsampling is performed by Conv3_1 and Conv4_1 with a stride of 2. We name layers following Table 1 in [6] for the comparison of structures easily.

Layer	Output Shape	Implementation Details			
Conv1	$64 \times 112 \times 112$	$7 \times 7, 64$, stride 2			
MaxPool	$64\times56\times56$	2×2 , stride 2			
Conv2_x	$64\times 56\times 56$	$\begin{bmatrix} 3 \times 3, 64 \\ \text{DCT-P}, 64 \end{bmatrix} \times 2$			
Conv3_x	$128\times28\times28$	$\begin{bmatrix} 3 \times 3, 128 \\ \text{DCT-P}, 128 \end{bmatrix} \times 2$			
Conv4_x	$256\times14\times14$	$\begin{bmatrix} 3 \times 3, 256 \\ \text{DCT-P}, 256 \end{bmatrix} \times 2$			
Conv5_x	$512\times7\times7$	$\left[\begin{array}{c} 3 \times 3,512 \\ \text{DCT-P}, 512 \end{array}\right] \times 2$			
GAP	512	Global Average Pooling			
Output	1000	Linear			

Table 3. Structure of DCT-ResNet-18 for the ImageNet-1K classification task. Building blocks are shown in brackets, with the numbers of blocks stacked. Downsampling is performed by Conv3_1, Conv4_1 and Conv5_1 with a stride of 2.

Layer	Output Shape	Implementation Details
Conv1	$64 \times 112 \times 112$	$7 \times 7, 64$, stride 2
MaxPool	$64\times56\times56$	2×2 , stride 2
Conv2_1	$256\times56\times56$	$\begin{bmatrix} 1 \times 1, 64 \\ 3 \times 3, 64, \text{stride } 2 \\ 1 \times 1, 256 \end{bmatrix}$
Conv2_x	$256\times56\times56$	$\begin{bmatrix} 1 \times 1, 64 \\ \mathbf{DCT-P}, 64 \\ 1 \times 1, 256 \end{bmatrix} \times 2$
Conv3_1	$512 \times 28 \times 28$	$\begin{bmatrix} 1 \times 1, 128 \\ 3 \times 3, 128, \text{stride } 2 \\ 1 \times 1, 512 \end{bmatrix}$
Conv3_x	$512 \times 28 \times 28$	$\begin{bmatrix} 1 \times 1, 128 \\ \mathbf{DCT-P}, 128 \\ 1 \times 1, 512 \end{bmatrix} \times 3$
Conv4_1	$1024 \times 14 \times 14$	$\begin{bmatrix} 1 \times 1, 256 \\ 3 \times 3, 256, \text{stride } 2 \\ 1 \times 1, 1024 \end{bmatrix}$
Conv4_x	$1024 \times 14 \times 14$	$\begin{bmatrix} 1 \times 1, 256 \\ \mathbf{DCT} \cdot \mathbf{P}, 256 \\ 1 \times 1, 1024 \end{bmatrix} \times 5$
Conv5_1	$2048\times7\times7$	$\begin{bmatrix} 1 \times 1,512 \\ 3 \times 3,512, \text{ stride } 2 \\ 1 \times 1,2048 \end{bmatrix}$
Conv5_x	$2048\times7\times7$	$\begin{array}{ c c c c c } 1 \times 1, 512 \\ \textbf{DCT-P}, \textbf{512} \\ 1 \times 1, 2048 \end{array} \times 2$
GAP	2048	Global Average Pooling
Output	1000	Linear

Table 4. Structure of DCT-ResNet-50 for the ImageNet-1K classification task. Building blocks are shown in brackets, with the numbers of blocks stacked.

4. Experimental Results

Our experiments are carried out on a workstation computer with an NVIDIA RTX 3090 GPU. The code is written in PyTorch in Python 3. First, we experiment on the CIFAR-10 dataset with ablation studies. Then, we compare DCT-ResNet-18 and DCT-ResNet-50 with other related works on the ImageNet-1K dataset. We also insert an additional DCTperceptron layer with batch normalization before the global average pooling layer. The additional DCT-perceptron layer improves the accuracy of the original ResNets.

4.1. Ablation Study: CIFAR-10 Classification

Training ResNet-20 and DCT-ResNet-20s follows the implementation in [6]. We use an SGD optimizer with a weight decay of 0.0001 and momentum of 0.9. These models are trained with a mini-batch size of 128. The initial learning rate is 0.1 for 200 epochs, and the learning rate is reduced by a factor of 1/10 at epochs 82, 122, and 163, respectively. Data augmentation is implemented as follows: First, we pad 4 pixels on the training images. Then, we apply random cropping to get 32 by 32 images. Finally, we randomly flip images horizontally. We normalize the images with the means of [0.4914, 0.4822, 0.4465] and the standard variations of [0.2023, 0.1994, 02010]. During the training, the best models are saved based on the accuracy of the CIFAR-10 test dataset, and their accuracy numbers are reported in Table 5.

Figure 6 shows the CIFAR-10 test error history during the training. As shown in Table 5, the single-pod DCT-perceptron layer-based ResNet (DCT-ResNet-20) has 44.39% lower parameters than regular ResNet-20, but the model only suffers an accuracy loss of 0.07%. On the other hand, the tripod DCT-perceptron layer-based ResNet (TriPod-DCT-ResNet-20) achieves 0.09% higher accuracy than the baseline ResNet-20 model. TriPod-DCT-ResNet-20 has 26.64% lower parameters than regular ResNet-20. When we add an extra DCT-perceptron layer to the regular ResNet-20 (ResNet-20+1DCT-P) we even get a higher accuracy (91.82%) as shown in Table 5.

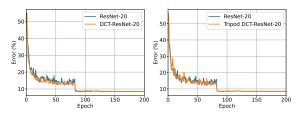


Figure 6. Training on CIFAR-10. Curves denote test error. Left: ResNet-20 vs DCT-ResNet-20. Right: ResNet-20 vs Tripod DCT-ResNet-20. More than 26% parameters are reduced using the DCT-perceptron layers, while accuracy results are comparable.

In the ablation study on the DCT-perceptron layer, first, we first remove the residual design (the shortcut connection) in the DCT-perceptron layers and get a worse accuracy (91.12%). Then, we remove scaling which is convolutional filtering in the DCT-perceptron layers. In this case, the multiplication operations in the DCT-perceptron layer are only implemented in the 1×1 Conv2D. The accuracy drops from 91.59% to 90.46%. Therefore, scaling is nec-

essary to maintain accuracy. Next, we apply ReLU instead of soft-thresholding in the DCT-perceptron layers. We first apply the same thresholds as the soft-thresholding thresholds on ReLU. In this case, the number of parameters is the same as in the proposed DCT-ResNet-20 model, but the accuracy drops to 91.30%. We then try regular ReLU with a bias term in the 1×1 Conv2D layers in the DCT-perceptron layers, and the accuracy drops further to 91.06%. These experiments show that the soft-thresholding is superior to the ReLU in the DCT analysis, as the soft-thresholding retains negative DCT components with high amplitudes, which are also used in denoising and image coding applications. Furthermore, we replace all Conv2D layers in the ResNet-20 model with the DCT-perceptron layers. We implement the downsampling (Conv2D with the stride of 2) by truncating the IDCT2D so that each dimension of the reconstructed image is one-half the length of the original. In this method, 81.31% parameters are reduced, but the accuracy drops to 85.74% due to lacking parameters.

In the ablation study on the tripod DCT-perceptron layer, we also try the bipod, the quadpod, and the quintpod structures, but their accuracy is lower than the tripod. Moreover, we also try adding the residual design in the tripod DCTperception layer, but our experiments show that the shortcut connection is redundant. This may be because there are three channels in the tripod structure replacing the shortcut. The multiple-channeled structure allows the derivatives to propagate to earlier channels better than a single channel.

4.2. ImageNet-1K Classification

We employ PyTorch's official ImageNet-1K training code [46] in this section. Since we use the PyTorch official training code with the default training setting to train the revised ResNet-18s, we use the official trained ResNet-18 model from the PyTorch Torchvision as the baseline network. We use an NVIDIA RTX3090 to train the ResNet-50 and the corresponding DCT-perceptron versions. The default training needs about 26-30 GB GPU memory, while an RTX3090 only has 24GB. Therefore, we halve the batch size and the learning rate correspondingly. We use an SGD optimizer with a weight decay of 0.0001 and momentum of 0.9. DCT-perceptron-based ResNet-18's are trained with the default setting: a mini-batch size of 256, an initial learning rate of 0.1 for 90 epochs. ResNet-50 and DCT-Perceptron-based models are trained with a mini-batch size of 128, the initial learning rate is 0.05 for 90 epochs. The learning rate is reduced by a factor of 1/10 after every 30 epochs. For data argumentation, we apply random resized crops on training images to get 224 by 224 images, then we randomly flip images horizontally. We normalize the images with the means of [0.485, 0.456, 0.406] and the standard variations of [0.229, 0.224, 0.225], respectively. We evaluate our models on the ImageNet-1K validation dataset

Method	Parameters	Accuracy	
ResNet-20 [6] (official)	0.27M	91.25%	
ResNet-20 (our trial, baseline)	272,474	91.66%	
DCT-ResNet-20	151,514 (44.39%↓)	91.59%	
DCT-ResNet-20 (without shortcut connection in DCT-Perceptron)	151,514 (44.39%↓)	91.12%	
DCT-ResNet-20 (without scaling in DCT-Perceptron)	147,482 (45.87%↓)	90.46%	
DCT-ResNet-20 (using ReLU with thresholds in DCT-Perceptron)	151,514 (44.39%↓)	91.30%	
DCT-ResNet-20 (using ReLU in DCT-Perceptron)	147,818 (45.75%↓)	91.06%	
DCT-ResNet-20 (replacing all Conv2D)	51,034 (81.31%↓)	85.74%	
Bipod-DCT-ResNet-20	175,706 (35.51%↓)	91.42%	
TriPod-DCT-ResNet-20	199,898 (26.64 %↓)	91.75%	
Tripod-DCT-ResNet-20 (with shortcut connection in tripod DCT-Perceptron)	199,898 (26.64%↓)	91.50%	
Quadpod-DCT-ResNet-20	224,090 (17.76%↓)	91.48%	
Quintpod-DCT-ResNet-20	248,282 (8.88%↓)	91.47%	
ResNet-20+1DCT-P	276,826 (1.60%↑)	91.82%	

Table 5. Ablation study: CIFAR-10 classification Results.

Method	Parameters (M)	MACs (G)	Center-Crop Top1 Acc.	Top5 Acc.	
ResNet-18 [6] (Torchvision [44], baseline)	11.69	1.822	69.76%	89.08%	
DCT-based ResNet-18 [33]	8.74	-	68.31%	88.22%	
DCT-ResNet-18	6.14 (47.5%↓)	1.374 (24.6%↓)	67.84%	87.73%	
Tripod-DCT-ResNet-18	7.56 (35.3%↓)	1.377 (24.4%↓)	69.55%	89.04%	
Tripod-DCT-ResNet-18+1DCT-P	7.82 (33.1% ↓)	1.378 (24.4% ↓)	69.88%	89.00%	
ResNet-50 [6] (official [45])	25.56	3.86	75.3%	92.2%	
ResNet-50 [6] (Torchvision [44])	25.56	4.122	76.13%	92.86%	
Order 1 + ScatResNet-50 [29]	27.8	-	74.5%	92.0%	
JPEG-ResNet-50 [30]	28.4	5.4	76.06%	93.02%	
ResNet-50+DCT+FBS (3x32) [31]	26.2	3.68	70.22%	-	
ResNet-50+DCT+FBS (3x16) [31]	25.6	3.18	67.03%	-	
Faster JPEG-ResNet-50 [32]	25.1	2.86	70.49%	-	
DCT-based ResNet-50 [33]	21.30	-	74.73%	92.30%	
Harm-ResNet-50 [34]	25.6	-	75.94%	92.88%	
FFC-ResNet-50 (+LFU, $\alpha = 0.25$) [26]	26.7	4.3	77.8%	-	
FFC-ResNet-50 ($\alpha = 1$) [26]	34.2	5.6	75.2%	-	
ResNet-50 (our trial, baseline)	25.56	4.122	76.06%	92.85%	
DCT-ResNet-50	18.28 (28.5% ↓)	2.772 (32.8%↓)	75.17%	92.47%	
Tripod-DCT-ResNet-50	20.15 (21.1% ↓)	2.780 (32.6% ↓)	75.52%	92.56%	
Tripod-DCT-ResNet-50+1DCT-P	24.35 (4.7% ↓)	2.783 (32.5% ↓)	75.82%	92.76%	

Table 6. ImageNet-1K center-crop results. We use Torchvision's official ResNet-18 model as the ResNet-18 baseline since we use PyTorch official training code with the default setting to train revised ResNet-18s. Other frequency-analysis-based methods are listed for comparison. In FFC-ResNet-50 (+LFU, $\alpha = 0.25$) [26], they use their proposed Fourier Units (FU) and local Fourier units (LFU) to process only 25% channels of each input tensor and use regular 3×3 Conv2D to process the remaining to get the accuracy of 77.8% but top 5 accuracy result was not reported. We can also use a combination of regular 3×3 Conv2D layers and DCT-perceptron layers to increase the accuracy by increasing the parameters. According to the ablation study in [26], if all channels are processed by their proposed FU, FFC-ResNet-50 ($\alpha = 1$) only gets the accuracy of 75.2%. The reported number of parameters and MACs are much higher than the baseline in [26] even though MACs from the FFT and IFFT are not counted. Our methods obtain comparable accuracy to regular ResNets with significantly reduced parameters and MACs.

and compare them with the state-of-art papers. During the training, the best models are saved based on the center-crop top-1 accuracy on the ImageNet-1K validation dataset, and

their accuracy numbers are reported in Tables 6 and 7.

Figure 7 shows the test error history on the ImageNet-1K validation dataset during the training phase. As shown

Method	Parameters (M)	MACs (G)	10-Crop Top1 Acc.	Top5 Acc.	
ResNet-18 (Torchvision [44], baseline)	11.69	1.822	71.86%	90.60%	
DCT-ResNet-18	6.14 (47.5%↓)	1.374 (24.6%↓)	70.09%	89.40%	
Tripod-DCT-ResNet-18	7.56 (35.3%↓)	1.377 (24.4%↓)	71.91%	90.55%	
Tripod-DCT-ResNet-18+1DCT-P	7.82 (33.1%↓)	1.378 (24.4%↓)	72.20%	90.51%	
ResNet-50 [6] (official [45])	25.56	3.86	77.1%	93.3%	
ResNet-50 [6] (Torchvision [44])	25.56	4.122	77.43%	93.75%	
ResNet-50 (our trial, baseline)	25.56	4.122	77.53%	93.75%	
DCT-ResNet-50	18.28 (28.5%↓)	2.772 (32.8%↓)	76.75%	93.44%	
Tripod-DCT-ResNet-50	20.15 (21.1% ↓)	2.780 (32.6%↓)	77.36%	93.62%	
Tripod-DCT-ResNet-50+1DCT-P	24.35 (4.7% ↓)	2.783 (32.5 %↓)	77.41%	93.66%	

Table 7. ImageNet-1K 10-crop results. Our models obtain comparable accuracy with significantly reduced parameters and MACs.

Method	Parameters (M)	MACs (G)	Center-Crop Top-1	Top-5	10-Crop Top-1	Top-5
ResNet-18	11.69	1.822	69.76%	89.08%	71.86%	90.60%
ResNet-18+1DCT-P	11.95	1.823	70.50%	89.29%	72.89%	90.98%
ResNet-50	25.56	4.122	76.06%	92.85%	77.53%	93.75%
ResNet-50+1DCT-P	29.76	4.124	76.09%	93.80%	77.67%	93.84%

Table 8. ImageNet-1K results of inserting an additional DCT-perceptron layer before the global average pooling layer. The additional DCT-perceptron layer improves the accuracy of ResNets without changing the main structure of the ResNets.

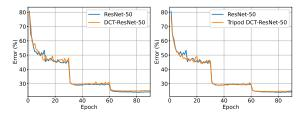


Figure 7. Training on ImageNet-1K. Curves denote the validation error of the center crops. Left: ResNet-50 vs DCT-ResNet-50. Right: ResNet-50 vs Tripod DCT-ResNet-50. More than 21% parameters and 32% MACs are reduced using the DCT-perceptron layers with comparable accuracy to regular ResNet-50.

in Table 6, we reduce 35.3% parameters and 22.4% MACs of regular ResNet-18 using the tripod DCT-perceptron layer, and the center-crop top-1 accuracy only drops from 69.76% to 69.55%. It improves the 10-Crop top-1 accuracy from 71.86% to 71.91%. The single-pod DCT-ResNet-18 achieves a relatively poor accuracy (67.84%) because the parameters are insufficient (47.5% reduced) for the ImageNet-1K Task. The DCT-ResNet-50 model contains 28.5% less parameters with 32.8% less MACs than the baseline ResNet-50 model, and its center-crop top-1 accuracy only drops from 76.06% to 75.17%. The tripod DCT-ResNet-50 model contains 21.1% less parameters with 32.6% less MACs than the baseline ResNet-50 model, while its center-crop top-1 accuracy only drops from 76.06% to 75.52%.

We can also increase the accuracy of regular ResNets

by inserting an additional DCT-perceptron layer with batch normalization after the global average pooling layer of ResNets. We call these models as ResNets+1DCT-P. This additional layer leads to a negligible increase in MACs. As shown in Table 5, this additional layer increases the accuracy of ResNet-20 on CIFAR-10 from 91.66% to 91.82% with only 1.60% extra parameters. An additional DCT-Perceptron layer increases the center-crop top-1 accuracy on ResNet-18 from 69.76% to 70.50% only with 2.3% extra parameters with 0.05% higher MACs, and it increases ResNet-50's center-crop top-5 accuracy from 92.85% to 93.80% with 16.4% extra parameters with 0.05% higher MACs. The additional layer can also be applied to the Tripod-DCT-ResNets to further improve the accuracy.

5. Conclusion

In this paper, we proposed a novel layer based on DCT to replace 3×3 Conv2D layers in convolutional neural networks. The proposed layer is derived from the DCT convolution theorem. Processing in the DCT domain consists of a scaling layer, which is equivalent to convolutional filtering, a 1×1 Conv2D layer, and a trainable soft-thresholding function. In our CIFAR-10 experiments, we replaced the 3×3 Conv2D layers of ResNet-20 using the proposed DCT-perceptron layer. We reduced 44.39% parameters by obtaining a comparable result (accuracy -0.07%), or 26.64% parameters by obtaining even a slightly better result (accuracy + 0.09%), compared to the baseline ResNet-20 model. In our ImageNet-1K experiments, we also obtain comparable

results (accuracy drops less than 0.8%) compared to regular ResNet-50 while reducing the number of parameters by more than 21% and MACs by more than 32%. Furthermore, we improve the results of regular ResNets with an additional layer of DCT-perceptron. We insert the proposed DCT-perceptron layer into regular ResNets with batch normalization before the global average pooling layer to improve the accuracy with a slight increase of MACs.

References

- Alex Krizhevsky, Ilya Sutskever, and Geoffrey E Hinton. Imagenet classification with deep convolutional neural networks. *Advances in neural information processing systems*, 25:1097–1105, 2012.
- [2] Karen Simonyan and Andrew Zisserman. Very deep convolutional networks for large-scale image recognition. arXiv preprint arXiv:1409.1556, 2014. 1
- [3] Christian Szegedy, Wei Liu, Yangqing Jia, Pierre Sermanet, Scott Reed, Dragomir Anguelov, Dumitru Erhan, Vincent Vanhoucke, and Andrew Rabinovich. Going deeper with convolutions. In *Proceedings of the IEEE conference on computer vision and pattern recognition*, pages 1–9, 2015.
- [4] Kaiming He, Xiangyu Zhang, Shaoqing Ren, and Jian Sun. Identity mappings in deep residual networks. In *European conference on computer vision*, pages 630–645. Springer, 2016. 1
- [5] Fei Wang, Mengqing Jiang, Chen Qian, Shuo Yang, Cheng Li, Honggang Zhang, Xiaogang Wang, and Xiaoou Tang. Residual attention network for image classification. In *Proceedings of the IEEE conference on computer vision and pattern recognition*, pages 3156–3164, 2017. 1
- [6] Kaiming He, Xiangyu Zhang, Shaoqing Ren, and Jian Sun. Deep residual learning for image recognition. In *Proceed-ings of the IEEE conference on computer vision and pattern recognition*, pages 770–778, 2016. 1, 5, 6, 7, 8
- [7] Diaa Badawi, Hongyi Pan, Sinan Cem Cetin, and A Enis Cetin. Computationally efficient spatio-temporal dynamic texture recognition for volatile organic compound (voc) leakage detection in industrial plants. *IEEE Journal of Selected Topics in Signal Processing*, 14(4):676–687, 2020. 1
- [8] Hongyi Pan, Diaa Badawi, and Ahmet Enis Cetin. Computationally efficient wildfire detection method using a deep convolutional network pruned via fourier analysis. *Sensors*, 20(10):2891, 2020.
- [9] Chirag Agarwal, Shahin Khobahi, Dan Schonfeld, and Mojtaba Soltanalian. Coronet: a deep network architecture for enhanced identification of covid-19 from chest x-ray images. In *Medical Imaging 2021: Computer-Aided Diagnosis*, volume 11597, page 1159722. International Society for Optics and Photonics, 2021. 1
- [10] Harris Partaourides, Kostantinos Papadamou, Nicolas Kourtellis, Ilias Leontiades, and Sotirios Chatzis. A selfattentive emotion recognition network. In *ICASSP 2020-2020 IEEE International Conference on Acoustics, Speech*

and Signal Processing (ICASSP), pages 7199–7203. IEEE, 2020. 1

- [11] Dimitrios Stamoulis, Ting-Wu Chin, Anand Krishnan Prakash, Haocheng Fang, Sribhuvan Sajja, Mitchell Bognar, and Diana Marculescu. Designing adaptive neural networks for energy-constrained image classification. In *Proceedings* of the International Conference on Computer-Aided Design, pages 1–8, 2018. 1
- [12] Zhuang Liu, Hanzi Mao, Chao-Yuan Wu, Christoph Feichtenhofer, Trevor Darrell, and Saining Xie. A convnet for the 2020s. In Proceedings of the IEEE/CVF Conference on Computer Vision and Pattern Recognition, pages 11976–11986, 2022. 1
- [13] Joseph Redmon, Santosh Divvala, Ross Girshick, and Ali Farhadi. You only look once: Unified, real-time object detection. In *Proceedings of the IEEE conference on computer vision and pattern recognition*, pages 779–788, 2016. 1
- [14] Süleyman Aslan, Uğur Güdükbay, B Uğur Töreyin, and A Enis Çetin. Deep convolutional generative adversarial networks for flame detection in video. In *International Conference on Computational Collective Intelligence*, pages 807– 815. Springer, 2020. 1
- [15] Guglielmo Menchetti, Zhanli Chen, Diana J Wilkie, Rashid Ansari, Yasemin Yardimci, and A Enis Çetin. Pain detection from facial videos using two-stage deep learning. In 2019 IEEE Global Conference on Signal and Information Processing (GlobalSIP), pages 1–5. IEEE, 2019. 1
- [16] Süleyman Aslan, Uğur Güdükbay, B Uğur Töreyin, and A Enis Çetin. Early wildfire smoke detection based on motion-based geometric image transformation and deep convolutional generative adversarial networks. In *ICASSP 2019-2019 IEEE International Conference on Acoustics, Speech and Signal Processing (ICASSP)*, pages 8315–8319. IEEE, 2019. 1
- [17] Xianpeng Liu, Nan Xue, and Tianfu Wu. Learning auxiliary monocular contexts helps monocular 3d object detection. In *Proceedings of the AAAI Conference on Artificial Intelligence*, volume 36, pages 1810–1818, 2022. 1
- [18] Changqian Yu, Jingbo Wang, Chao Peng, Changxin Gao, Gang Yu, and Nong Sang. Bisenet: Bilateral segmentation network for real-time semantic segmentation. In *Proceedings of the European conference on computer vision (ECCV)*, pages 325–341, 2018. 1
- [19] Zilong Huang, Xinggang Wang, Lichao Huang, Chang Huang, Yunchao Wei, and Wenyu Liu. Ccnet: Criss-cross attention for semantic segmentation. In *Proceedings of the IEEE/CVF International Conference on Computer Vision*, pages 603–612, 2019. 1
- [20] Jonathan Long, Evan Shelhamer, and Trevor Darrell. Fully convolutional networks for semantic segmentation. In *Proceedings of the IEEE conference on computer vision and pattern recognition*, pages 3431–3440, 2015. 1
- [21] Rudra PK Poudel, Stephan Liwicki, and Roberto Cipolla. Fast-scnn: fast semantic segmentation network. arXiv preprint arXiv:1902.04502, 2019. 1

- [22] Yinli Jin, Wenbang Hao, Ping Wang, and Jun Wang. Fast detection of traffic congestion from ultra-low frame rate image based on semantic segmentation. In 2019 14th IEEE Conference on Industrial Electronics and Applications (ICIEA), pages 528–532. IEEE, 2019. 1
- [23] Gregory K Wallace. The jpeg still picture compression standard. *Communications of the ACM*, 34(4):30–44, 1991. 2
- [24] Didier Le Gall. Mpeg: A video compression standard for multimedia applications. *Communications of the ACM*, 34(4):46–58, 1991. 2
- [25] Bo Shen, Ishwar K Sethi, and Vasudev Bhaskaran. Dct convolution and its application in compressed domain. *IEEE* transactions on circuits and systems for video technology, 8(8):947–952, 1998. 2
- [26] Lu Chi, Borui Jiang, and Yadong Mu. Fast fourier convolution. Advances in Neural Information Processing Systems, 33:4479–4488, 2020. 2, 7
- [27] Umar Farooq Mohammad and Mohamed Almekkawy. A substitution of convolutional layers by fft layers-a low computational cost version. In 2021 IEEE International Ultrasonics Symposium (IUS), pages 1–3. IEEE, 2021. 2
- [28] Pengju Liu, Hongzhi Zhang, Wei Lian, and Wangmeng Zuo. Multi-level wavelet convolutional neural networks. *IEEE Access*, 7:74973–74985, 2019. 2
- [29] Edouard Oyallon, Eugene Belilovsky, Sergey Zagoruyko, and Michal Valko. Compressing the input for cnns with the first-order scattering transform. In *Proceedings of the European Conference on Computer Vision (ECCV)*, pages 301– 316, 2018. 2, 7
- [30] Lionel Gueguen, Alex Sergeev, Ben Kadlec, Rosanne Liu, and Jason Yosinski. Faster neural networks straight from jpeg. Advances in Neural Information Processing Systems, 31, 2018. 2, 7
- [31] Samuel Felipe dos Santos, Nicu Sebe, and Jurandy Almeida. The good, the bad, and the ugly: Neural networks straight from jpeg. In 2020 IEEE International Conference on Image Processing (ICIP), pages 1896–1900. IEEE, 2020. 2, 7
- [32] Samuel Felipe dos Santos and Jurandy Almeida. Less is more: Accelerating faster neural networks straight from jpeg. In *Iberoamerican Congress on Pattern Recognition*, pages 237–247. Springer, 2021. 2, 7
- [33] Yuhao Xu and Hideki Nakayama. Dct-based fast spectral convolution for deep convolutional neural networks. In 2021 International Joint Conference on Neural Networks (IJCNN), pages 1–8. IEEE, 2021. 2, 7
- [34] Matej Ulicny, Vladimir A Krylov, and Rozenn Dahyot. Harmonic convolutional networks based on discrete cosine transform. *Pattern Recognition*, 129:108707, 2022. 2, 7
- [35] David L Donoho. De-noising by soft-thresholding. IEEE transactions on information theory, 41(3):613–627, 1995. 2
- [36] Oktay Karakuş, Igor Rizaev, and Alin Achim. A simulation study to evaluate the performance of the cauchy proximal operator in despeckling sar images of the sea surface. In IGARSS 2020-2020 IEEE International Geoscience and Remote Sensing Symposium, pages 1568–1571. IEEE, 2020. 2

- [37] Diaa Badawi, Agamyrat Agambayev, Sule Ozev, and A Enis Cetin. Discrete cosine transform based causal convolutional neural network for drift compensation in chemical sensors. In ICASSP 2021-2021 IEEE International Conference on Acoustics, Speech and Signal Processing (ICASSP), pages 8012–8016. IEEE, 2021. 2
- [38] Hongyi Pan, Diaa Badawi, and Ahmet Enis Cetin. Fast walsh-hadamard transform and smooth-thresholding based binary layers in deep neural networks. In *Proceedings of* the IEEE/CVF Conference on Computer Vision and Pattern Recognition, pages 4650–4659, 2021. 2
- [39] Hongyi Pan, Diaa Badawi, and Ahmet Enis Cetin. Block walsh-hadamard transform based binary layers in deep neural networks. ACM Transactions on Embedded Computing Systems (TECS), 2022. 2
- [40] Hongyi Pan, Diaa Badawi, Chang Chen, Adam Watts, Erdem Koyuncu, and Ahmet Enis Cetin. Deep neural network with walsh-hadamard transform layer for ember detection during a wildfire. In Proceedings of the IEEE/CVF Conference on Computer Vision and Pattern Recognition, pages 257–266, 2022. 2
- [41] Nasir Ahmed, T₋ Natarajan, and Kamisetty R Rao. Discrete cosine transform. *IEEE transactions on Computers*, 100(1):90–93, 1974. 2
- [42] Gilbert Strang. The discrete cosine transform. SIAM review, 41(1):135–147, 1999. 2
- [43] Martin Vetterli. Fast 2-d discrete cosine transform. In ICASSP'85. IEEE International Conference on Acoustics, Speech, and Signal Processing, volume 10, pages 1538– 1541. IEEE, 1985. 3, 4
- [44] Models and pre-trained weights. https://pytorch. org/vision/stable/models.html, 2022. Accessed: 2022-09-27. 7, 8
- [45] Deep residual networks official code. https://github. com / KaimingHe / deep - residual - networks, 2015. Accessed: 2022-09-29. 7, 8
- [46] Imagenet training in pytorch. https://github.com/ pytorch/examples/tree/main/imagenet, 2022. Accessed: 2022-09-27. 6