Sagar Gubbi Venkatesh Google Research India gubbi@google.com Partha Talukdar Google Research India partha@google.com Srini Narayanan Google Research Switzerland srinin@google.com

Abstract

New smartphone users have difficulty engaging with it and often use only a limited set of features like calling and messaging. These users are hesitant to explore using the smartphone and rely on experienced users to teach them how to use the phone. However, experienced users are not always around to guide them. To help new users learn how to use the phone on their own, we propose a natural language based instruction following agent that operates over the UI and shows the user how to perform various tasks. Common howto questions, such as "How to block calls from unknown numbers?", are documented on support sites with a sequence of steps in natural language describing what the user should do. We parse these steps using Large Language Models (LLMs) and generate macros that can be executed on-device when the user asks a query. To evaluate this agent, we introduce UGIF-DataSet¹, a multi-lingual, multi-modal UI grounded dataset for step-by-step task completion on the smartphone. It contains 523 natural language instructions with paired sequences of multilingual UI screens and actions that show how to execute the task in eight languages. We compare the performance of different large language models including PaLM, GPT3, etc. and find that the end-to-end task completion success rate is 48% for English UI but the performance drops to 32% for non-English languages. We analyze the common failure modes of existing models on this task and point out areas for improvement.

1 Introduction

First time users of smartphones have difficulty with its user interface. This problem is particularly acute in developing countries due to varying literacy levels, high cost of phone ownership, etc. They are hesitant to explore the phone interface and often use only basic features like calling and messaging.

How-To Index Query Retrieval 08012345678 अनजान नंबरों से काल करें? (How to block c from unknown "umbers?) कॉल को कैसे ब्लॉक HTML Segment to steps Steps to execute 1. Open Phone app 2. Tap on More 3. Tap Settings and then Blocked numbers.
 Turn on Unkr Parsing tap('phone');
tap('more'); ... UI State **UI** Action **UI Grounding UI** Agent

Figure 1: Our model parses the how-to steps and generates macros such as tap(), toggle(), home(), etc. that can be executed on-device by grounding them in the UI (Section 1).

Thus they are unable to fully take advantage of the value that the smartphone and Internet offer (Ranjan, 2022). One of the tools to ease new users into the digital world is voice interaction. Although voice commands offer a way to easily get started interacting with the phone, users do not always want to use voice commands due to privacy and social reasons. So, we suggest that voice interaction be viewed not only as an alternative to GUIs but also as an onboarding device to teach users about the GUI by showing them how to navigate the UI in response to voice queries.

Many of the frequently asked questions (FAQs) by new users have to do with the smartphone itself. These queries are about how to change device settings like Wi-Fi or bluetooth state, battery saver, to block phone numbers, or to change

¹pronounced with a soft-g: U-JIF

privacy settings in the browser. Such FAQs are documented on support websites such as https: //support.google.com. The support documents for how-to queries contain step-by-step instructions in natural language that inform the user of the sequence of actions that has to be taken to complete the task. We explore making these howto documents executable on the UI of the phone so that the user can see how a virtual agent performs the task and develop confidence in using the UI by observing the demonstrations. Although our goal is to help new users engage with the phone, this assistive technology can also help other users during situational impairment such as when the user is cooking or driving and cannot touch the screen of the phone (Sarsenbayeva, 2018).

Our approach splits the task into two components: **a parsing step and a grounding step**. The support site is crawled and the how-to instruction steps found are parsed by finetuning a large language model (Chowdhery et al., 2022) to generate macros such as tap(), toggle(), home(), etc. When a matching query is uttered by the user, the corresponding macro sequence is executed by grounding each macro in the UI. For this, we use a multi-lingual sentence embedding model (Feng et al., 2020) to find the closest matching UI element.

We collect a new multi-lingual, multi-modal UI grounded dataset called UGIF-DataSet to evaluate how well we can execute how-to instructions on the Android UI. It consists of 523 how-to queries and for each query, instruction steps in English and a sequence of UI screenshots and actions to complete the how-to. Each how-to query and UI sequence is available in 8 languages. An outline of the structure of this dataset is shown in Fig. 2.

The contributions of this work are as follows:

- We release UGIF-DataSet, a new multilingual, multi-modal dataset of how-to queries and sequences of UI screens and actions performed by human annotators. This is the first such multi-modal dataset of its kind.
- We evaluate parsing of step-by-step how-to instructions with large language models and UI grounding with multi-lingual BERT sentence embedding (LaBSE).
- Our results indicate that there is considerable room to improve performance, especially in non-English languages. Furthermore, we find

that UI mismatches due to version changes as the app design evolves over time is a significant source of errors and presents both research and engineering challenges.

2 Related Work

Natural Language Instruction Following for UI navigation: There have been several previous efforts at natural language conditioned UI navigation for desktop operating systems (Branavan et al., 2009, 2010; Xu et al., 2021) and image editing applications such as Adobe Photoshop (Manuvinakurike et al., 2018). More recently, there has been work on grounding natural language instructions to mobile user interfaces for automatically generating videos of help articles (Zhong et al., 2021). Our work is an enhanced and updated successor to the PixelHelp dataset released in Li et al. (2020a) with voice and text queries in eight languages, instruction steps in English, and UI screens in eight system languages.

Imitation learning and Reinforcement learning for UI navigation: One can think of broadly two approaches to building a UI navigation agent: (a) scaling horizontally by building an agent that can handle a few simple tasks like searching for something, deleting an item, etc. that are useful across many different apps, and (b) scaling vertically by exposing a greater depth of functionality but only for a few applications. Li (2021) takes the former approach and uses behavior cloning and reinforcement learning to train agents for two specific skills: to install the specified app from the Play Store and another agent to search for what the user wants in any application by first finding the search box. To enable reinforcement learning research on Android UIs, Toyama et al. (2021) introduces AndroidEnv, an open source platform for training RL agents. Similar to that, WorldOfBits is an open platform for training web navigation agents (Shi et al., 2017; Liu et al., 2018). In our work, we take the latter approach of exposing deeper functionality of a few popular apps by relying on help articles in the Android support site. We chose this because new users often ask goal oriented questions that require greater knowledge about how to navigate a particular app. Moreover, app developers often provide FAQs with common tasks in mind, so we can exploit the support pages to create UI grounded tutorials for new users.

Pre-training for UI tasks: In the past few years, there has been a paradigm shift in deep learning towards pre-training and fine tuning. Foundation models are pre-trained with a self-supervised learning objective on broad unlabelled datasets. Fine tuning such pre-trained models has yielded dramatic benefits compared to only supervised learning on small datasets. Bai et al. (2021); He et al. (2021) take this approach to UIs and pre-train a transformer model on a large number of screenshots obtained by crawling apps in smartphones in a manner similar to web crawling. These pretrained UIBert and ActionBERT models are relevant to our work for the UI grounding task. Since our focus is on multilingual UI screens, we chose to use the pre-trained LaBSE (Feng et al., 2020) for UI grounding, but utilizing broad UI data will be critical for future improvements.

Large language models: Large language models (LLMs) pre-trained on large corpora of text scraped from the web have shown remarkable fewshot generalization capability (Chowdhery et al., 2022; Brown et al., 2020). We employ LLMs for parsing help articles. However, we do not employ LLMs for UI grounding since we prefer to perform UI grounding on-device for privacy reasons and to be robust to poor network conditions.

Language grounding in human-robot interaction: Language guided robot actions for humanrobot interaction (Lynch and Sermanet, 2020; Venkatesh et al., 2021) is broadly related to the problem of natural language driven UI navigation. However, UIs are structurally discrete both in what is observed on screen and the actions that can be taken, whereas both robot observations and actions are continuous. With a robot, the scene graph has to inferred from the camera feed using vision models, but with the user interface, the view hierarchy of the screen is often directly available, so it is not necessary to process raw pixels. Likewise, taking actions on real robots is much more complex with uncertain outcomes, whereas precise actions can be performed on the UI with near certainty. As a result, the difficulty with UI grounded interactions is less about sensing and actuation and more about understanding user intent and navigating the app by understanding its structure using external resources such as support pages.

Icon and widget captioning: Although the Android UI system allows developers to provide con-

PixelHelp++ dataset structure

```
Г
  £
    "query": "How to block calls from unknown numbers?",
    "query_i18n": {
      "hi": ["...", "..."],
      . . .
    },
     "query_i18n_speech": {
      "hi": ["...<wav_file>..."],
    "instruction_txt": "1. Open the Phone app...",
    "instruction_mark": "1. Open the 'Phone' app...",
    "macros": "tap('Phone');..."
    "url": "https://support.google.com/accessibility/...",
    "url content": "<!DOCTYPE html>..."
    "ui_screens": [
      {
        "ui_xml": "<?xml ...",
        "ui_screenshot": "...<png_file>...",
        "ui_elements": [
           ſ
             "ui str": "Phone".
             "ui_str_i18n": {
               "kn": "ದೂರವಾಣಿ",
              "hi": "फ़ोन",
               . . .
             },
             "ui_bbox": [0, 0, 10, 20],
             "ui_type": 0, // button, switch, etc.
           },
           . . .
        ],
         "ui_action": 0 // index into "ui_elements"
      3.
    1
  },
1
```

Figure 2: An outline of the UGIF-DataSet dataset, which consists of 523 pairs of how-to instructions and sequences of UI screens and actions (Section 3).

tent description for images, not all app developers do so. To support a wide range of apps, it becomes necessary to recognize icons and widgets (Li et al., 2020b; Baechler and Sunkara, 2021). In our work, all the apps provide the necessary description, so icon captioning is not necessary.

3 UGIF-DataSet: A New Multilingual Multimodal UI-grounded Instruction Following Dataset

Our goal is to build a UI navigation agent that can teach novice users how to perform tasks on the Android UI. To build such an agent and evaluate its performance, we collect a new multilingual, multi-modal UI grounded dataset called UGIF-DataSet². It is a corpus of how-to queries

²https://github.com/google-research/ google-research/tree/master/ugif

Macro	Function	
tap(e)	Taps on the UI element speci-	
	fied in the argument (e)	
toggle(e ,	Finds the UI element in the ar-	
val=True)	gument (e) and then searches	
	for the nearest Switch element	
	and taps on that	
home()	Presses the home button in An-	
	droid	
back()	Presses the back button	
prompt(a)	Requests the user to take some	
	action (a) and waits until an ac-	
	tion is performed	

Table 1: List of all macros that can be generated from instruction steps (Section 3).

in text and speech in multiple languages, instruction steps for each how-to paired with sequences of UI screens and actions as the how-to is completed by human annotators on Android devices with different UI language settings (Fig. 2).

The Pixel Help support pages provide step-bystep instructions for performing common tasks on Android. This is an example task: "How to block unknown numbers?" for which the instruction text is "1. Open your Phone app 2. Tap More. 3. Tap Settings and then Blocked numbers. 4. Turn on Unknown". We crawl the Android support site and extract the how-to steps using simple rules that look for ordered lists under a header. The how-to steps are parsed by annotators to a sequence of macros in Table 1.

For each how-to task, annotators are asked to operate a virtual Android device to carry out the steps in the how-to while the screen of the device and the annotator's actions are recorded. Just before each action taken by the annotator is forwarded to the virtual device and executed using UIAutomator (Android, 2022), we record a screenshot of the device, the view hierarchy in XML, and the action taken by the annotator at that step. We restrict the possible actions that the annotator can take at each step to: (a) tapping on a UI element, (b) pressing the home button, (c) pressing the back button, (c) prompting the end-user for an input, (d) toggling a switch / checkbox, (e) scrolling up / down, (f) noting the completion of the task, (g) noting an error in the how-to instruction text and ending the recording before completion.

The manual annotation process for collecting UI

screens from the Android emulator scales linearly with the number of UI languages. To mitigate this, we collect UI screens from annotators only in English and search for each UI string in the resources directory of the app's APK and replace it with the translation provided by the developer in the APK wherever it is available. If a translation is unavailable, we default to English. A typical UI screen has a mixture of strings in English and other languages, but this is distinct from code mixing where two languages are used in a single sentence.

The UGIF-DataSet dataset has 152 (train) / 106 (dev) / 265 (test) samples. It includes tasks in the following apps: Settings, Google One, Gmail, Play Store, Contacts, Messages, Chrome, Maps, Camera, Google Photos, Google Earth, and Files. UGIF-DataSet differs from the PixelHelp dataset (Li et al., 2020a) in the following ways:

- It contains UI elements in seven non-English languages: Hindi, Kannada, Marathi, Gujarati, Bengali, Swahili, Spanish.
- It includes how-to instructions that need user input such as "Select the email you want to move to trash".
- It is a multi-modal dataset that includes not only the view hierarchy of the screens but also a screenshot at each step of the execution.
- It does not assume that the UI element is visible on the screen. The annotator is allowed to scroll and find the UI element referred in the instruction text.
- It includes samples where the instruction text is outdated and does not correspond to the current version of the UI. In such cases, annotators can either adapt the instructions to the current UI or declare an error if they are unable to complete the task.

4 Model

UGIF has three components: Retrieval, Parsing, and Grounding. Based on text or speech input, the most relevant how-to instruction in English is retrieved and then parsed to generate macros. These macros are executed on the Android device by grounding them in the UI (Alg. 1).

Retrieval We use Google Cloud Speech³ as an off-the-shelf speech recognizer to convert speech

³https://cloud.google.com/speech-to-text

Algorithm 1 UGIF end-to-end description

```
steps ← retrieve_howto(user_query)
macros ← parse(steps)
i ← 0
while i < len(macros) do
    macro ← macros[i]
    action ← ground(macro, screen)
    if action ≠ SCROLL then
        i ← i + 1
    end if
end while</pre>
```

Instruction text	Macro sequence		
Open the Phone	<pre>tap("Phone");</pre>		
app. Tap Recents.	<pre>tap("Recents");</pre>		
Open the Settings	<pre>tap("Settings");</pre>		
app. Tap Network	tap("Network		
& Internet. Turn off	& Internet");		
wi-fi.	toggle("wi-fi",		
	False);		

Table 2: Sample instructions and corresponding macrosequences (Section 4).

to text. A multilingual sentence embedding model (Feng et al., 2020) is used to obtain a vector corresponding to the query, which is then used to retrieve the most similar how-to by cosine similarity in the UGIF-DataSet corpus.

Parsing The parsing model takes how-to instructions and generates a sequence of macros (Table 2). We tried various language models such as PaLM (Chowdhery et al., 2022), GPT-3 (Brown et al., 2020), T5 (Raffel et al., 2020), and UL2 (Tay et al., 2022)) to generate the macro given the instruction text.

Grounding The grounding model takes a macro, potentially with arguments, as input along with the current UI screen and performs a series of actions on the UI to complete the task specified by the macro. The macros in our setup are described in Table 1.

For both tap() and toggle(), it is necessary to locate the UI element being referred to in the argument of these macros. i.e., we are given a macro with its argument referring to a UI element and a list of UI elements currently visible on the screen, and we must decide which element to pick (or to not pick at all and scroll for a better match). For finding the closest matching UI element, we experiment with jaccard similarity, UiBERT (Bai et al., 2021), and multi-lingual BERT sentence embedding (LaBSE) (Feng et al., 2020). The jaccard similarity between a UI element and the referring expression is measured by splitting the words in the UI string and the referring expression and finding the jaccard similarity between these two sets. The LaBSE model generates embeddings for entire sentences, which we utilize to compute embeddings for each UI element and also for the input referring expression in the macro. The dot product of the embedding for the referring expression and the UI element is used as a scalar measure of the similarity between the arugment to the macro and the UI element. We use a scrolling threshold T to decide whether to scroll or to accept a UI element currently on the screen. If the similarity metric is less than T, we choose to scroll down looking for a better match, whereas if the similarity metric is above T, the best matching UI element is chosen for interaction (either tapping or toggling). The appropriate value for T is determined through experimentation on the development set. Likewise, we also use UiBERT to generate embeddings for all the UI elements on the screen along with the input referring expression, but with UiBERT we introduce an additional "Not found" UI element that the model is trained to choose if the scroll action is taken.

For the tapping macro, it is sufficient to look for the UI element most similar to the argument in the macro. However, for the toggle macro, when using LaBSE embeddings we first find the UI element referred to by the argument to the toggle()macro, and then look for an Android Switch element nearby in the view hierarchy (Fig. 3). This works as long as the app is using the standard Android Switch element and a straightforward XML layout of the mobile UI where the text field is close to the Switch element. Never the less, such heuristics are brittle and could be resolved by multimodal models which we leave for future work.

5 Experiments

The UGIF-DataSet dataset contains manually annotated oracle parses (macro sequences) for each how-to instruction text. We measure parsing accuracy by looking for an exact match between the generated parses and the oracle parses.

The dataset also contains manually annotated screen-action sequences for the entire how-to, but

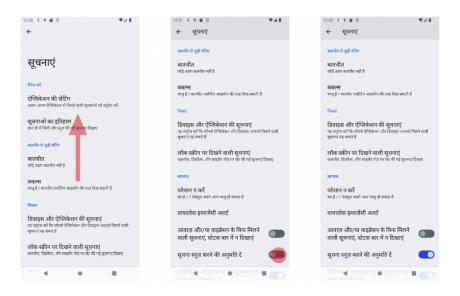


Figure 3: A sample sequence of UI screens and actions resulting from the execution of the macro: toggle("Allow notification snoozing", True). The UI grounding model recognizes that none of the UI elements is a sufficiently close match to the string in the argument of the macro, scrolls down, finds a match, and taps on the nearest switch to turn it on (Section 4).

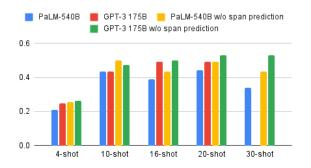


Figure 4: Parsing accuracy on the development set of UGIF-DataSet (Section 5.2).

it does not have such sequences for each macro. So, to evaluate the grounding model, we consider the end-to-end task completion success rate. Although it is possible to complete each task in more than one way, we want to follow the how-to instruction text exactly, so we consider a task to be completed successfully only if the entire sequence of actions predicted by the model exactly matches the sequence of actions taken by the annotator.

5.1 How well does retrieval work across languages?

The multilingual sentence embedding model (Feng et al., 2020) is excellent at matching how-to queries in non-EN languages to how-to queries in English (Table 5.1). Examination of the failures with non-EN text queries revealed noise in the dataset where a small percentage of queries are repetitions

Model	Parsing
configuration	accuracy
PaLM 540B 20-shot ICL	46%
GPT-3 175B 20-shot ICL	50.9%
PaLM 8B soft prompt tune	49.1%
PaLM 62B soft prompt tune	64.9%
PaLM 540B soft prompt tune	66.8%
UL2 20B full finetune	66.8%
T5 11B full finetune	66.8%
PaLM 8B full finetune	64.5%
PaLM 62B full finetune	67.5%
PaLM 540B full finetune	70.1%

Table 3: Parsing accuracy of pre-trained models (without the span prediction intermediate step) on the UGIF-DataSet test set. In-context learning (ICL) is with 20 randomly selected training samples. Finetuning is performed with all 158 training samples. Soft prompt tuning is with a 50-token soft prompt prefix and is also performed with all the training samples (Section 5.2).

with minor variations such as punctuation. When Google Cloud Speech API is used as an off-theshelf automated speech recognizer (ASR) to convert speech input to text, there is a measurable drop in performance across all languages, but the reduction is large for Swahili. We also noticed that ASR failures were due to poor voice clarity, background noise, and more common with technical terms such as "cache".

Model configuration	UI Language							
	en	kn	mr	gu	hi	bn	es	SW
Oracle parse, Jaccard ground	55.4							
Oracle parse, UiBERT ground	31.7							
Oracle parse, LaBSE ground	52.8	36.6	39.2	41.5	43.7	40.7	49.8	35.4
PaLM 540B parse, LaBSE ground	48.6	33.6	36.6	38.5	40	37.7	46.4	32.1

Table 4: End-to-end task completion success rate of different model configurations on the UGIF-DataSet test set (Section 5.3.1).

Query	Oracle text	ASR text
Language	P@1	P@1
en	100	94.4
kn	97.9	88.6
mr	98.1	91.7
gu	97.3	89.6
hi	94.6	91.3
bn	97.3	91.2
SW	93.0	76.4
es	96.5	94.8

Table 5: Comparison of performance for retrieving the closest matching how-to in English from queries in different languages (Section 5.1).

5.2 How does parsing performance scale with dataset and model size?

There is a steep increase in parsing performance from 4-shot prompting to 10-shot prompting (Fig. 4). At 30 examples, the number of tokens in the input exceeds the maximum that the hardware can handle and performance deteriorates. Marking salient spans in the instruction text as an intermediate step for chain of thought prompting (Wei et al., 2022) degrades parsing performance. When all the available training samples are used with full finetuning or soft prompt tuning (Lester et al., 2021), the resulting performance is significantly better than few-shot prompting (Table 3). The parsing accuracy increases only modestly with model size when full finetuning is used. However, with soft prompt tuning, there is more benefit to using larger models.

5.3 What are the common failure modes of large language models for parsing?

We examined the test samples where the model's predictions were incorrect (Fig. 5) and found the PaLM 540B finetuned model (a) generated incorrect macros, (b) made minor errors in predicting the span of the argument such as including the full

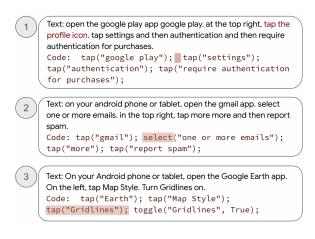


Figure 5: Incorrect sequences of macros generated by the 20-shot prompted PaLM 540B model. In the first example, the macrotap("profile icon") is ommitted in the output. In the second example, the model hallucinates the non-existent select() macro. In the last example, it has generated an un-necessary tap: tap("Gridlines") (Section 5.3).

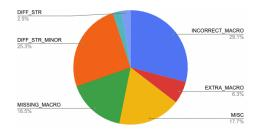


Figure 6: The types of parsing errors made by the PaLM 540B finetuned model (Section 5.3).

stop, (c) missed salient parts of the input instruction resulting in skipped macros, and (d) hallucinated non-existent macros (Fig 6).

5.3.1 How well do existing models work for UI grounding?

We find that even simple string matching models can offer good performance when the language in the how-to matches the UI language (Table. 4). To our surprise, UiBERT underperformed this baseline. When the instruction text and the UI language

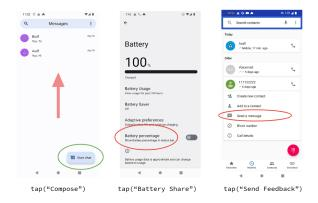


Figure 7: The UI grounding model chooses incorrect actions given the UI state and the macro. In the first example, the model should have tapped on "Start chat" as the matching element for "Compose" but instead tries scrolling down and throws an error that a matching UI element is not found. In the second example, the model should have scrolled down to find "Battery share" but instead erroneously selects the partially matching "Battery percentage". In the last example, the model should have recognized that the "Send feedback" button is missing in the UI and thrown an error, but instead erroneously selects the partially matching "Send a message" button (Section 5).

are different, we have to use LaBSE which is a multilingual model, but we find that performance with English is still better than other languages. An examination of the incorrectly predicted samples (Fig. 7) using LaBSE revealed these modes of failure (Fig. 8): (a) Inexact string matching fails and the model keeps scrolling in the hope of a better match which it never finds (84.5%), (b) the model overtriggers and chooses an inexact match instead of scrolling and looking for a better match (5.2%), (c) the model lacks knowledge of common UI patterns and app names, so it gets confused between "Play Store" and "Google One" when trying find the closest match for "Google Play" (5.2%).

The cases where the grounding model overtriggers and chooses a partially matching UI element and fails to either scroll down or recognize that the how-to is outdated results in incorrectly executed steps on the UI. These are of the most serious concern since they lead to a poor user experience. Moreover, help articles frequently become out-ofdate as evidenced by the fact that 29% of the samples in UGIF-DataSet are marked by annotators as having instruction text not matching the UI in Android 12.

We also evaluated our best performing model on the PixelHelp dataset (Li et al., 2020a). Table 6

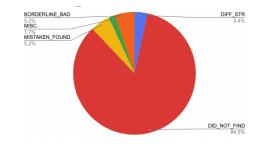


Figure 8: Categories of UI grounding errors using LaBSE (Section 5.3.1).

Model, Dataset	Success	
	rate	
Li et al. (2020a), PixelHelp (en)	70.5%	
Ours, PixelHelp (en)	71.1%	
Ours, UGIF-DataSet (en)	48.6%	
Ours, UGIF-DataSet (sw)	32.1%	

Table 6: Comparison of our best performing model (PaLM 540B for parsing and LaBSE for grounding) on different datasets. There is a wide gap between the model performance on the PixelHelp (en) dataset and UGIF-DataSet (sw) which suggests considerable headroom for improvement (Section 5).

shows that UGIF-DataSet is a harder dataset with significantly greater headroom for improvement especially in non-EN languages.

6 Conclusion

New smartphone users face difficulties exploring features on their phone. We suggest helping them become more comfortable using the phone by showing them how to perform tasks on the UI based on voice queries. We have evaluated existing language and sentence similarity models for the task of retrieving and executing how-to instructions on the UI where the UI language potentially differs from the language used in the instruction text. The models we build for this task must be capable of adapting to minor variations in the UI as the newer versions of the app are frequently released and instructions become outdated. Multilingual UIs pose the challenge of having to simultaneously work with multiple languages in a single UI screen since app developers may not have provided translations for all UI elements. This bolsters the case for multilingual models rather than language specific models. Finally, our evaluation of current pre-trained models suggests that there is significant room for improvement and that a multimodal language-UI foundation model could lead to substantial gains.

References

- Android. 2022. Write automated tests with ui automator. *Android Documentation*.
- Gilles Baechler and Srinivas Sunkara. 2021. Improving mobile app accessibility with icon detection. *Google AI Blog.*
- Chongyang Bai, Xiaoxue Zang, Ying Xu, Srinivas Sunkara, Abhinav Rastogi, Jindong Chen, et al. 2021. Uibert: Learning generic multimodal representations for ui understanding. *arXiv preprint arXiv:2107.13731*.
- Satchuthananthavale RK Branavan, Harr Chen, Luke Zettlemoyer, and Regina Barzilay. 2009. Reinforcement learning for mapping instructions to actions. In Proceedings of the Joint Conference of the 47th Annual Meeting of the ACL and the 4th International Joint Conference on Natural Language Processing of the AFNLP, pages 82–90.
- SRK Branavan, Luke Zettlemoyer, and Regina Barzilay. 2010. Reading between the lines: Learning to map high-level instructions to commands. In *Proceedings of the 48th annual meeting of the association for computational linguistics*, pages 1268– 1277.
- Tom Brown, Benjamin Mann, Nick Ryder, Melanie Subbiah, Jared D Kaplan, Prafulla Dhariwal, Arvind Neelakantan, Pranav Shyam, Girish Sastry, Amanda Askell, et al. 2020. Language models are few-shot learners. *Advances in neural information processing systems*, 33:1877–1901.
- Aakanksha Chowdhery, Sharan Narang, Jacob Devlin, Maarten Bosma, Gaurav Mishra, Adam Roberts, Paul Barham, Hyung Won Chung, Charles Sutton, Sebastian Gehrmann, et al. 2022. Palm: Scaling language modeling with pathways. *arXiv preprint arXiv:2204.02311*.
- Fangxiaoyu Feng, Yinfei Yang, Daniel Cer, Naveen Arivazhagan, and Wei Wang. 2020. Language-agnostic bert sentence embedding. *arXiv preprint arXiv:2007.01852*.
- Zecheng He, Srinivas Sunkara, Xiaoxue Zang, Ying Xu, Lijuan Liu, Nevan Wichers, Gabriel Schubiner, Ruby Lee, and Jindong Chen. 2021. Actionbert: Leveraging user actions for semantic understanding of user interfaces. In *Proceedings of the AAAI Conference on Artificial Intelligence*, volume 35, pages 5931–5938.
- Brian Lester, Rami Al-Rfou, and Noah Constant. 2021. The power of scale for parameter-efficient prompt tuning. *arXiv preprint arXiv:2104.08691*.
- Wei Li. 2021. Learning ui navigation through demonstrations composed of macro actions. *arXiv preprint arXiv:2110.08653*.

- Yang Li, Jiacong He, Xin Zhou, Yuan Zhang, and Jason Baldridge. 2020a. Mapping natural language instructions to mobile ui action sequences. arXiv preprint arXiv:2005.03776.
- Yang Li, Gang Li, Luheng He, Jingjie Zheng, Hong Li, and Zhiwei Guan. 2020b. Widget captioning: Generating natural language description for mobile user interface elements. *arXiv preprint arXiv:2010.04295*.
- Evan Zheran Liu, Kelvin Guu, Panupong Pasupat, Tianlin Shi, and Percy Liang. 2018. Reinforcement learning on web interfaces using workflow-guided exploration. *arXiv preprint arXiv:1802.08802*.
- Corey Lynch and Pierre Sermanet. 2020. Language conditioned imitation learning over unstructured data. *arXiv preprint arXiv:2005.07648*.
- Ramesh Manuvinakurike, Jacqueline Brixey, Trung Bui, Walter Chang, Doo Soon Kim, Ron Artstein, and Kallirroi Georgila. 2018. Edit me: A corpus and a framework for understanding natural language image editing. In *Proceedings of the Eleventh International Conference on Language Resources and Evaluation (LREC 2018).*
- Colin Raffel, Noam Shazeer, Adam Roberts, Katherine Lee, Sharan Narang, Michael Matena, Yanqi Zhou, Wei Li, Peter J Liu, et al. 2020. Exploring the limits of transfer learning with a unified text-to-text transformer. J. Mach. Learn. Res., 21(140):1–67.
- Peeyush Ranjan. 2022. An anthology of insights, for a more inclusive internet. *Google Blog*.
- Zhanna Sarsenbayeva. 2018. Situational impairments during mobile interaction. In *Proceedings of the* 2018 ACM International Joint Conference and 2018 International Symposium on Pervasive and Ubiquitous Computing and Wearable Computers, pages 498–503.
- Tianlin Shi, Andrej Karpathy, Linxi Fan, Jonathan Hernandez, and Percy Liang. 2017. World of bits: An open-domain platform for web-based agents. In *International Conference on Machine Learning*, pages 3135–3144. PMLR.
- Yi Tay, Mostafa Dehghani, Vinh Q Tran, Xavier Garcia, Dara Bahri, Tal Schuster, Huaixiu Steven Zheng, Neil Houlsby, and Donald Metzler. 2022. Unifying language learning paradigms. *arXiv preprint arXiv:2205.05131*.
- Daniel Toyama, Philippe Hamel, Anita Gergely, Gheorghe Comanici, Amelia Glaese, Zafarali Ahmed, Tyler Jackson, Shibl Mourad, and Doina Precup. 2021. Androidenv: A reinforcement learning platform for android. arXiv preprint arXiv:2105.13231.
- Sagar Gubbi Venkatesh, Anirban Biswas, Raviteja Upadrashta, Vikram Srinivasan, Partha Talukdar, and Bharadwaj Amrutur. 2021. Spatial reasoning

from natural language instructions for robot manipulation. In 2021 IEEE International Conference on Robotics and Automation (ICRA), pages 11196– 11202. IEEE.

- Jason Wei, Xuezhi Wang, Dale Schuurmans, Maarten Bosma, Ed Chi, Quoc Le, and Denny Zhou. 2022. Chain of thought prompting elicits reasoning in large language models. arXiv preprint arXiv:2201.11903.
- Nancy Xu, Sam Masling, Michael Du, Giovanni Campagna, Larry Heck, James Landay, and Monica S Lam. 2021. Grounding open-domain instructions to automate web support tasks. *arXiv preprint arXiv:2103.16057*.
- Mingyuan Zhong, Gang Li, Peggy Chi, and Yang Li. 2021. Helpviz: Automatic generation of contextual visual mobile tutorials from text-based instructions. In *The 34th Annual ACM Symposium on User Interface Software and Technology*, pages 1144–1153.