Discharge Summary Hospital Course Summarisation of In Patient Electronic Health Record Text with Clinical Concept Guided Deep Pre-Trained Transformer Models

Thomas Searle¹, Zina Ibrahim¹, James Teo², Richard JB Dobson^{1,3}
¹Department of Biostatistics and Health Informatics, Institute of Psychiatry, Psychology and Neuroscience, King's College London, London, U.K.

²King's College Hospital NHS Foundation Trust, London, UK

³Institute of Health Informatics, University College London, London, London, U.K.

Abstract

Brief Hospital Course (BHC) summaries are succinct summaries of an entire hospital encounter, embedded within discharge summaries, written by senior clinicians responsible for the overall care of a patient. Methods to automatically produce summaries from inpatient documentation would be invaluable in reducing clinician manual burden of summarising documents under high time-pressure to admit and discharge patients. Automatically producing these summaries from the inpatient course, is a complex, multi-document summarisation task, as source notes are written from various perspectives (e.g. nursing, doctor, radiology), during the course of the hospitalisation. We demonstrate a range of methods for BHC summarisation demonstrating the performance of deep learning summarisation models across extractive and abstractive summarisation scenarios. We also test a novel ensemble extractive and abstractive summarisation model that incorporates a medical concept ontology (SNOMED) as a clinical guidance signal and shows superior performance in 2 real-world clinical data sets.

1 Introduction

A patient's clinical journey is documented in rich free-text narratives stored in time-ordered linked documents in Electronic Health Records (EHRs). Narratives include commentary from multiple care teams, specialisms and perspectives with varying scope, detail, structure and time-span covered. Content broadly presents the patient experience, symptoms, findings and diagnosis alongside resulting procedures and interventions. Clinical and social histories and future prognoses are often referenced to provide further context and any potentially follow up actions to occur in some defined time period. Single notes also often mention or refer to previous notes. An encounter such as a simple routine outpatient procedure could generate only a few sentences, whereas a complex admission may result

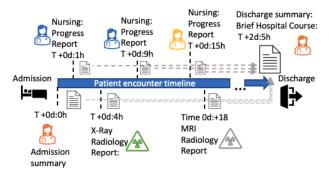


Figure 1: An example patient admission timeline where a patient is admitted with an admission summary note, nursing progress notes, radiology reports and a discharge summary note. Each is written by potentially different authors (colour coding), as the admission progresses. Each note potentially informs the BHC section within the discharge summary.

in hundreds of distinct documents. When a patient is discharged from an inpatient encounter, the discharging clinician summarises the entirety of the visit often within a section of the Discharge Summary note known as the Brief Hospital Course (BHC) section. For short, i.e. day case admissions BHC sections are likely to be short and potentially not clearly defined. For longer, multi-day, complex admissions where a patient is being discharged to a primary, community or even tertiary care service this section is more likely to be present as its vital for continuity of care(Silver et al., 2022). However, with most free-text clinical narrative, there can be large variability with how this data is presented(Sorita et al., 2021). Overall, it is generally accepted that an effective discharge summary should document the clinical events of an admission(Ming et al., 2019).

Manually generating this summary is laborious, time-consuming and potentially error prone(O'Donnell et al., 2009). Fig. 1 shows a fictitious, multi-day inpatient encounter. This single admission produces 6 distinct documents from a range of perspectives (Nursing, Doctors, Radi-

ology) in the first 18 hours. The first 2 *Nursing - Progress Notes* are by the same author, the differing radiology scans (X-ray vs. MRI) have different authors and the discharge summary is the same author that wrote the initial admission. Discharge occurs ~2 days after admission with more notes taken than those shown. Each document can inform the BHC section. However, not all notes are treated equally, notes are categorised into care provider categories, and further by admission, progress, discharge amongst other types. Due to the volume of text and the time-constraints for doctors to produce these summaries, it is improbable that a clinician author reads the entirety of the record and certainly not thoroughly.

In computational linguistics, this problem can be framed as a challenging multi-document summarisation task, with the model required to adapt to varying numbers of documents (simple vs complex cases), large time variances between notes, differences between note types, varying source document authors aims and focus areas.

A recent detailed analysis of BHC sections (Adams et al., 2021), found BHC summaries to: 1) be information dense, 2) switch quickly between extractive and abstractive summarisation styles, beginning with top-level extractive summaries of an admission followed by *problem orientated* abstractive summary of the admission, 3) be only a *silverstandard* and can lack important information.

To the authors' knowledge, this is the first work to offer a range of summarisation models for BHC summarisation trained and tested on multiple realworld sources of clinical text. The contributions of this work are:

- A baseline evaluation of existing pre-trained Transformer models for abstractive summarisation fine-tuned on the BHC summarisation task.
- An evaluation of extractive top-k sentence extractive summarisation models. Using unsupervised and supervised methods to analyse the *extractive-ness* of the opening BHC sentences.
- An adapted abstractive summarisation model (BART)(Lewis et al., 2020) to include a clinical ontology aware guidance signal of relevant terms to produce *problem-list* orientated abstractive summaries.
- An evaluation of an ensemble model for extractive and abstractive summarisation combining the extractive and abstractive models.

2 Background

2.1 Automatic Summarisation

Automatic summarisation of text aims to provide a concise, fluent representation of the source material, retaining 'important' information whilst ignoring redundant or irrelevant information. Formally, with single document summarisation, a set of documents $T=\{t_1,t_2,\ldots t_n\}$ we aim to find some function f(T)=T' where $T'=\{t_1',t_2',\ldots t_n'\}$ the set of texts that maximise some parameters of an effective summary. These parameters can include: maximum length that could vary according to use case, correctness if the generated summaries are factually inline with source texts, completeness, if the generated summary captures all important information from source texts, and *fluency*, a often subjective measure of the writing quality of the generated summary(Laban et al., 2020). In multidocument summarisation we have multiple texts for each sample $T = \{t_{1_{1...i}}, t_{2_{1...j}}, ... t_{n_{1...k}}\}$. With BHC summarisation each t_i has one or more documents.

2.2 Extractive & Abstractive Summarisation

Research interest in automatic summarisation has a long history with empirical data-driven methods divisible into two main groups(Orăsan, 2019).

1. Extractive summarisation is the selection and combination of important words, phrases, or sentences i.e. some syntactic unit, of source texts to form the summary text. Consider some document text t of syntactic units $S = \{s_1, s_2, \dots s_3\}$, f(t) = t' where t' = S' and $S' \subset S$.

Some extractive summarisation methods can be considered Information Extraction (IE)(White et al., 2001) methods that identify important information and simply use s_j where the information is found, or possibly surrounding syntactic units s_{j-1} and s_{j+1} . Information is extracted until desired summary length is reached or there is no more information to extract. Further extractive approaches search / rank a document's S according to some *importance* metric and select the topn many sentences for the desired summary length(Zhong et al., 2019).

2. Abstractive summarisation methods do not enforce generated summaries to be directly

drawn from source texts. Instead, abstractive methods allow f to generate any syntactic unit, i.e. $S' \not\subset S_i$. This means a 'generation' step is used once a latent *importance* model of source texts T is found. Models are often equipped with a suitable vocabulary V and are tasked with generating fluent, informative summary text, whist being guided by the latent *importance* model.

Prior work has combined extractive and abstractive approaches, allowing f to balance abstractive and extractive summarisation, most notably the pointer-generator model (See et al., 2017).

Recently, large pre-trained Transformer(Vaswani et al., 2017) models have been shown to perform well across a range of tasks such as machine translation, question answering and abstractive summarisation(Raffel et al., 2020). The Transformer architecture supports learning of deep latent representations of input data by layering *encoder* and *decoder* blocks, the model learns deep contextual representations of input, and how to decode these representations for a range of sequence-to-sequence tasks.

2.3 Clinical Text Summarisation

Clinical narratives are estimated to comprise 80% of EHR data(Murdoch and Detsky, 2013). However, the development and application of text summarisation methods is progressing slowly(Mishra et al., 2014) when compared with areas such as disease prediction(Wynants et al., 2020), mortality prediction(Johnson et al., 2017), and clinical information extraction(Kreimeyer et al., 2017). Contributing factors include: 1) the difficulty in collecting reference summaries(Adams et al., 2021), Gold standard reference summary collection is difficult as the language is complex and highly specialised, 2) produced summaries present a high stakes AI scenario that has potential to cause negative downstream effects(Sambasivan et al., 2021) if the model makes errors, 3) assessing summarisation model performance using automated metrics such as ROUGE(Lin, 2004) is difficult, as high scoring models can still perform poorly when assessed by human evaluators(Sai et al., 2020).

Prior work has initially focused on extractive approaches (Moen et al., 2016). Approaches focused on modelling semantic similarity, and methods to optimally pick representative sentences, i.e. s_i units, from latent topics discovered during model fitting. Recent work, has focused on single docu-

ment summarisation of radiology reports(Zhang et al., 2018; Kondadadi et al., 2021; Dai et al., 2021). Radiology reports generally consist of three sections, the *background* of patient, the *findings* the visible phenomena within the scan and finally the *impression* - an often abstractive summary of the background and findings used during the clinical followup. The *impression* sections are treated as the target reference summaries for model development. Radiology report summarisation is similar to a single document open-domain task, where modelling sentence salience and sentence compression are the primary aims.

2.4 Consistency of Discharge Summary Content

There is currently no standard for discharge summary format or content although a majority of surveyed clinicians agree there should be a standard(Sorita et al., 2021). There is ongoing work to improve the consistency of education and training in effective discharge summary writing(Ming et al., 2019; Stopford et al., 2015) and in some fields such as surgical pathology, synoptic reporting is an agreed upon standard form for reporting clinical events(Renshaw et al., 2018). Unfortunately, there is no cross specialty, consistent method of writing a BHC, or even a consistent section header to define the BHC section of a discharge summary. We presume this is due to the variability in clinical encounters that are documented, where it would be very difficult to define rigid structure to cover all eventualities without being overly onerous.

2.5 BHC Section Analysis

Prior work(Adams et al., 2021) has shown BHC sections are: 1) dense with clinical terms, 2) can vary widely in complexity and quality, 3) quickly switch between extractive and abstractive styles. These make the BHC summarisation task a difficult task. In this work we attempt to find an effective method that can be consistently used across these varied datasets and that takes advantage of the density of clinical terms. It is outside the scope of this work to address the issue of the variability in discharge summary and BHC sections themselves.

3 Datasets & Methods

3.1 Datasets

We extensively pre-process and clean the admission's discharge summaries to extract only the BHC

section. We discard the rest of the discharge summary so as to not bias the source texts.

Our datasets are:

- MIMIC-III: (Johnson et al., 2016) A large, US based ICU dataset collected between 2001-2012 containing 47,591 unique patient admissions. We extract BHC sections from discharge summaries with regular expressions and clean all other notes of headers / footers resulting in 1,441,109 unique documents.
- KCH: clinical records for inpatients diagnosed with cerebral infarction (ICD10 code:I63.*) from the King's College Hospital (KCH) NHS Foundation Trust, London, UK, EHR. We extract data via the Trust deployed CogStack(Jackson et al., 2018) system, an Elasticsearch based ingestion and harmonization pipeline for EHR data. We extract BHC sections with regular expressions and clean source notes of common headers / footers resulting in 34,179 unique documents.

Table 1 shows that the average case includes many documents, over a multi-day stay. The MIMIC-III dataset of USA based ICU admissions, are skewed towards complex multi-day stays generating many small EHR notes. The KCH dataset are UK-derived clinical records containing only patients diagnosed with cerebral infarction requiring inpatient rehabilitation for associated disability and therefore covers substantially longer time periods.

Concatenating entire patient episode free-text narratives can create very long sequences of text. For encounters that are over 1000 sentences we pick the top and bottom 500 sentences, based on the intuition that patient notes often begin with an important admission note describing the patient history, initial diagnosis and finish with the most recent summary of the patient state. Our source-code for cleaning and preparing the data, and the following model code is made available to the research community¹.

3.2 Assessing Model Performance

We assess performance of our models using ROUGE(Lin, 2004). The ROUGE authors describe ROUGE-recall to measure the generated summaries 'coverage' of the reference summary or how much of the reference summary is included

| Dataset | # Adm | Adm Length | # Docs | | BHC Seq |
|---------|--------|---------------|--------|-----|------------|
| M-III | 47,591 | 7 | 26 | _00 | 731 |
| KCH | 1,586 | 49 | 21 | | 274 |

Table 1: Descriptive statistics for our MIMIC-III (M-III) and KCH clinical text data. From left to right, the number of admissions, the average admission length in days, the average number of notes per admission, the average sequence length of a document excl. the discharge summary, and the average sequence length of the BHC section within the the discharge summary.

with the generated summary. ROUGE-precision measures relevancy, or how much of the generated summary is relevant to reference summary. An ideal summary will balance both coverage and relevancy, which can be expressed as the ROUGE-F1 score. A higher ROUGE score correlates with higher human levels of satisfaction with a generated summary but there are still notable issues with the score interpretation(Schluter, 2017). For context, in open-domain summarisation tasks ROUGE often still used and reported. Current state-of-the-art performance is 37-41 points (Lewis et al., 2020).

3.3 Extractive Baseline BHC Approaches

Our initial experiments test a recent finding that BHC sections are often extractive summaries initially before moving to more abstractive summaries as the BHC section progressesAdams et al. (2021). We compare a range of unsupervised and supervised extractive summarisation models to predict the initial sentences of the BHC sections.

All methods first concatenate each document text in chronological order, split into sentences via Spacy², then embed sentences by averaging GloVe(Pennington et al., 2014) or directly using S-BERT(Reimers and Gurevych, 2019) embeddings, finally feeding these to a ranking model, an unsupervised TextRank(Mihalcea and Tarau, 2004) or supervised Bi-LSTM(Hochreiter and Schmidhuber, 1997) model. We train multiple models to select top 1 to 15 ranked sentences. Our final baseline model, the Oracle model, uses the reference summary to rank source sentences via Gestalt Pattern matching (Black, 2004) computing the ratio of matching 'tokens' (i.e. white-space separated words), for each reference summary sentence and source sentence pair. The top k ranked source sentences are used

¹https://github.com/tomolopolis/BHC-Summarisation

²https://spacy.io/

in the oracle. The Oracle model provides an estimate of the performance ceiling of sentence based extractive summarisation for both datasets.

3.4 Pre-Trained Transformer Based Models

We consider end-to-end abstractive summarisation models as further baselines. Large pretrained Transformer(Vaswani et al., 2017) models have been successful across a variety of tasks including textual summarisation. Models such as BERT(Devlin et al., 2019), T5(Raffel et al., 2020) and BART(Lewis et al., 2020) have demonstrated state-of-the-art performance across classification, summarisation, translation, language comprehension and question answering with for the most part a single model architecture. Transformer models for sequence-to-sequence (seq2seq) tasks such as machine translation and summarisation consist of layers of Transformer blocks configured either as encoders or decoders. Models such as T5 and BART are end-to-end trained for a range of tasks, whereas BERT in its original configuration consisted of encoder only Transformer blocks. Further work has showed BERT models can be repurposed in encoder-decoder configurations for summarisation(Rothe et al., 2020).

Once trained on large, open-domain datasets these models can be re-used on further specialised domains, transferring base knowledge to a narrower domain and problem(Rogers et al., 2020). Transfer learning has recently been shown to be effective for biomedical use cases(Peng et al., 2019). However, to our knowledge BHC summarisation has not been considered to date, and our baseline experiments initially establish if large pre-trained models can be fine-tuned to produce high quality BHC sections from source notes directly.

All abstractive models have been pre-trained on large corpora of open-domain text prior to fine-tuning with clinical text. We use existing pre-trained model parameter and configurations from the publicly available huggingface model hub³. Then, Fine-tuning is performed using 3 Nvidia Titan X GPUs (M-III experiments) and 8 Nvidia DGX V100 GPUs (KCH experiments). We use different compute for each dataset due to the difference in availability of access, the Nvidia DGX machine is shared, and restricted infrastructure colocated on the KCH site whereas the other hardware is openly accessible on the university network.

We split datasets 80/10/10 for training, validation and test. We fine-tune for 20 epochs assessing validation set performance after each epoch. Initial experiments determined learning rate schedule and optimiser parameters and a suitable number of epochs for convergence. We report our results in Section 4 on the test set only.

As discussed in Section 3.1 clinical notes and BHC sections are highly variable in length and complexity. One limitation of recent models are the limited source and target text sequence lengths that can be produced due to the self-attention mechanism requiring all input representations to attend to all others. For example, BERT scales quadratically limiting the max input sequence length to 512. BHC summarisation is difficult as both input source notes are (far) greater than this maximum, as shown in Table 1. Recent models such as the Reformer(Kitaev et al., 2020), and Long-Former(Beltagy et al., 2020) use various optimisations for the attention calculations to enable longer sequences to be encoded / decoded.

Abstractive summarisation models use source text saliency to focus the summary on only the important parts of the source text. Models must also learn how to faithfully produce source texts alongside ensuring the correct content. Prior work has shown models can be prone to *hallucinations*, producing text that is not representative of the source text(Zhao et al., 2020). This is problematic for high risk settings such as healthcare but to our knowledge this problem has only been studied for radiology report summarisation(Zhang et al., 2020b).

3.5 Clinical Concept Guided Summarisation

Guiding summarisation models using a variety of guidance stimulus forcing the model to focus on specific inputs has recently been shown to be beneficial for open-domain summarisation(Dou et al., 2021).

We guide our abstractive summariser to focus on summarising the clinical problems and associated interventions of each admission, as is often the method used by clinicians when writing the BHC section(Adams et al., 2021). We perform named entity recognition (NER) and entity linking to extract and link SNOMED-CT(Stearns et al., 2001) terms, a standardised clinical terminology via a pre-trained MedCAT(Kraljevic et al., 2021) model that has been unsupervised trained on both MIMIC-III and KCH datasets for SNOMED-CT

³https://huggingface.co/models

problems i.e. clinical findings, disease, disorders, and *interventions* i.e. procedures and drugs. Specific top level SNOMED-CT terms provided in Appendix Tables 6 and 7. We use *MetaCAT* models configured within MedCAT to contextualise extracted terms. Therefore, all extracted terms are patient-relevant (i.e. not familial history mentions), positive (i.e. not negated), and are classified as a diagnosis (i.e. not mentions of department name or clinical specialisms e.g. "patient attended the stroke clinic" would not annotate stroke as a diagnosis).

Appendix Table 8 provides full descriptive statistics of extracted terms across source and BHC notes. An interesting measure 'term density' the average number of all word tokens per each extracted concept. This follows analysis in prior work that showed differences in the density of clinically relevant information between note types(Adams et al., 2021). For example, if a sentence were to contain 20 words describing a patient diagnosis, of which our MedCAT model extracts 5 clinical terms, this would provide a term density of 4, as there are 4 word tokens for each clinical term. If of the 5 clinical terms there are only 2 unique clinical terms this provides a unique term density of 10. We observe that for MIMIC-III and KCH datasets the Notes and BHC sections have similar SNOMED-CT term density (56 vs 52) and word token densities (26 vs 29), but when considering unique terms the BHC sections have almost double the density of unique clinical terms (63 Notes vs 118 BHC) for M-III whereas for the KCH notes it is circa equivalent (at 32 Notes vs 35 BHC), indicating in the M-III dataset BHC sections quickly change from one clinical topic to another when compared to source notes. Redundancy within these datasets have been described in prior work(Searle et al., 2021).

We use the huggingface⁴ BART(Lewis et al., 2020) architecture pretrained on open-domain texts and additionally pretrained on a summarisation corpus PubMed(Gupta et al., 2021). We choose this architecture as it is specifically tuned for natural language generation (NLG) including summarisation. We follow the architecture modifications outlined in recent work(Dou et al., 2021). This includes using dual Transformer based encoders, one for the raw text input and another for the MedCAT extracted guidance input. Importantly, the guidance input is aligned to the text input by padding guid-

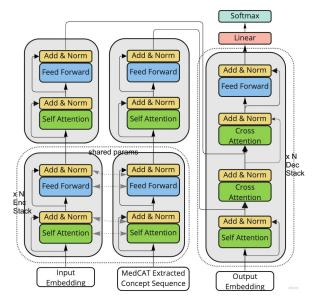


Figure 2: The Encoder-Decoder Architecture using Clinical relevant guidance signal during the encoding, decoding process.

ance input, so the dual encoders receive the text and and MedCAT extracted concept term at the same sequence step. The model fails to converge without this alignment. These pre-trained parameters are shared for the first 3 encoder Transformer blocks reducing number of model parameters. The rest of the encoder Transformer blocks only see either the original text input or the associated guidance signal. The decoder Transformer blocks is implemented to use an extra cross-attention layer that uses the encoded guidance aware signal to the regular cross-attention layer from the text input encoder representation. Figure 2 shows our clinical concept guided abstractive summarisation architecture that uses MedCAT-extracted concept sequences to guide the text summariser. We use teacher-forcing for the MedCAT-extracted concept encoder input, and the decoder output embedding signal. Code is made available for the adapted BART model and the input preparation⁵.

We configure the guidance signals to include only *problem* (disease, disorder, finding), and *problem & intervention* (*drug, procedure*) extracted concepts. This aims to explore the effect of varying the guidance signal across datasets. The original work indicates the guidance signal choice can affect the resulting summary performance(Dou et al., 2021).

⁴https://huggingface.co/

⁵https://github.com/tomolopolis/BHC-Summarisation/blob/master/guidance_models/

3.6 Extractive and Abstractive Ensemble Model

Our final experiments ensemble the above clinically guided abstractive model with our extractive top-level summary models, therefore utilising both the extractive and abstractive models simultaneously. We predict the initial n lines of the BHC section using the extractive model then use the abstractive model with the guidance signal to predict the following sentences. Importantly, the ensemble predictions are fed into the abstractive model - to replicate the scenario of the summarisation model having already produced these sentences.

4 Results

Our results can be interpreted as the balance of generated summary relevancy, i.e. including only content found in the reference summary, and coverage, i.e. content available in the reference summary is in the generated summary. Prior work has shown a positive correlation between the higher the ROUGE scores the high performing summary when manually judged by a human(Lin, 2004).

4.1 Extractive Models

Our extractive models rank all sentences within the source text to find the top-k salient sentences that comprise the summary. Table 2 show our results across varying initial BHC section sentence limits for the various model embedding and ranking model configurations. Prior work found BHC sections are initially extractive then quickly move to abstractive problem focused narratives(Adams et al., 2021). The Oracle model that has access to the target BHC section to rank candidate sentences against, shows the performance ceiling on both datasets is between 5 and 10 of the initial BHC sentences. This is more clearly shown in the KCH dataset with only a very small improvement between 5 and 15 sentences.

Our best performing ranker models use the semantic contextual sentence embeddings from S-BERT and the LSTM ranker across the majority of the sentence limits for both datasets. It is noteworthy that the improvements of using sentence specific embeddings S-BERT vs average word vectors are minor in comparison to performance improvements from the unsupervised TextRank ranker to the supervised LSTM model. This suggests that relying on relative importance of words and sentences within the documents is an ineffective model,

and domain knowledge is needed to build BHCs.

4.2 Abstractive Models

Table 3 shows our pre-trained Transformer based models fine-tuned on our datasets. We observe that the performance of these deep pre-trained models is not comparable with open-domain summarisation, even when these models are further pre-trained on biomedical corpora such as PubMed or even MIMIC-III itself. Prior work reports ROUGE-L F1 scores between 37-41 points for BART, BERT, T5 with the open domain summarisation datasets, namely the CNN/Daily Mail(Nallapati et al., 2016) and XSum(Narayan et al., 2018) datasets, whereas our results show a range between 7-32 points. The ROUGE-2 performance gap is even larger with open-domain summarisation for these models varying between 19-22 and our results showing a range 1-11 points on our clinical datasets. The BART model pre-trained on PubMed is our best performing model by a substantial margin for both MIMIC-III and KCH BHC summarisation.

4.3 Clinically Guided Abstractive Summarisation

Table 4 shows our guidance aware abstractive summarisation results. We use 2 different guidance signals extracted by our pretrained MedCAT model. The first signal *Prb* includes only the *problem* extracted concepts. The second *Prb* + *Inv* includes MedCAT extracted problems and interventions.

The M-III BART shows a small drop in performance, 1 and 3 points with both guidance signals, whereas the KCH model improves by 6 and 4 points for ROUGE-LSum and ROUGE-2 respectively. For BART(PubMed) we observe improved ROUGE-LSum performance with both guidance signal types Prb and Prb + Inv. We observe a small gain with ROUGE-2 in MIMIC-III but more noticeable in KCH(4 points). BART(PubMed) experiments show both guidance signals are comparable, with Prb offering a marginal improvements when compared to the Prb + Inv signal, despite there being less guidance offered.

4.4 Ensemble Extractive / Abstractive Summarisation

Table 5 shows ablation results for our baseline and ensemble models. Abs is the abstractive only model BART with PubMed pre-training. Ext + Abs is the extractive and abstractive model - S-BERT into Bi-LSTM sentence ranker and BART with PubMed

| | MIMIC-III TextRank Bi-LSTM | | | KCH TextRank Bi-LSTM | | | | | | |
|-----------------------|-------------------------------|------|------|-------------------------|--------|------|------|------|-------|--------|
| Sentence Limit | WV | SB | WV | SB | Oracle | WV | SB | WV | SB | Oracle |
| 1 | 0.0 | 0.0 | 18.3 | 21.8 | 30.2 | 4.09 | 3.6 | 4.3 | 14.7 | 23.3 |
| 2 | 5.6 | 5.0 | 17.2 | 18.8 | 31.1 | 5.56 | 5.2 | 8.3 | 10.1 | 29.1 |
| 3 | 7.6 | 5.1 | 16.6 | 17.5 | 31.8 | 6.63 | 6.4 | 10.8 | 9.9 | 31.7 |
| 5 | 18.8 | 11.3 | 22.1 | 23.5 | 32.8 | 7.61 | 7.5 | 16.1 | 12.4 | 34.2 |
| 10 | 17.9 | 17.7 | 27.5 | 28.7 | 34.3 | 9.12 | 9.2 | 13.4 | 20.59 | 35.6 |
| 15 | 24.1 | 28.3 | 30.1 | 31.1 | 35.3 | 13.0 | 12.9 | 15.8 | 16.0 | 35.3 |

Table 2: ROUGE-LSum F1 scores for the extractive summarisation via sentence ranking for varying sentence limits. WV is the Word vector embedding method, and SB the sent-BERT embedding method used as input to our modelling approaches TextRank or Bi-LSTM. Bold indicates the best score across each sentence limit experiment. The Oracle model results are the performance ceiling for each configuration.

| Model | M-III | KCH |
|----------------------|--------------------|------------|
| T5-base | 7.3 / 1.3 | 11.0 / 6.3 |
| T5-small | 14.4 / 5.6 | 10.8 / 4.1 |
| BERT-2-BERT | 22.4 / 4.6 | 7.4 / 2.1 |
| BERT-2-BERT (PubMed) | 23.8 / 4.2 | 6.2 / 1.6 |
| BERT-2-BERT (M-III) | - | 8.6 / 2.2 |
| BART | 26.9 / 11.1 | 17.1 / 8.0 |
| BART (PubMed) | 32.7 / 11.1 | 22.1 / 8.6 |

Table 3: ROUGE-LSum and ROUGE-2 F1 scores for pre-trained transformer models fine-tuned on the entirety of the BHC Summarisation task.

| Model | M-III | КСН |
|--------------------|--------------------|-------------|
| BART | 26.9 / 11.1 | 17.1 / 8.0 |
| BART + Prb | 26.0 / 9.1 | 23.4 / 12.0 |
| BART + (Prb & Inv) | 26.2 / 8.5 | 23.4 / 12.2 |
| BART(PubMed) | 32.7 / 11.1 | 22.1 / 8.6 |
| BART(PubMed) + Prb | 34.7 / 10.6 | 26.6 / 13.7 |
| BART(PubMed) | | |
| + (Prb & Inv) | 33.6 / 11.5 | 24.0 / 12.8 |

Table 4: ROUGE-LSum / ROUGE-2 F1 scores for our clinically guided abstractive summarisation models. BART is pre-trained on the open-domain XSUM(Narayan et al., 2018) datasets, and BART (PubMed) is pre-trained on PubMed(Gupta et al., 2021). **Bold** indicates the best performance for the metric and dataset

| Model | M-III | KCH | |
|-----------------|--------------------|-------------------|--|
| Abs | 32.7 / 11.1 | 22.1 / 8.6 | |
| Ext + Abs | 34.9 / 10.6 | 23.6 / 7.5 | |
| Ext + Abs + Prb | 34.9 / 10.6 | 22.4 / 6.7 | |

Table 5: ROUGE-LSum and ROUGE-2 F1 score results for our baseline abstractive and ensemble summariser configurations. *Bold* indicates the best performance for the respective metric / dataset pair.

fine-tuning. Ext + Abs + Prb is our final model that is extractive and abstractive with *Problem* extracted clinical term guidance.

We only observe small improved performance through either ensembling with or without guidance. Only the KCH ROUGE-2 score is worse with the ensemble model.

4.5 Summarisation Extracted Concept Analysis

Alongside ROUGE scores, we analyse the clinical terms output by our summarisation models. As our guidance signal should push the model to generate more clinically relevant information. We run our pre-trained NER+L model (MedCAT), the same model used to produce the guidance signals, over the generated summaries from the models in Table 5 comparing the proportion of terms in the generated vs reference summary.

Appendix Table 9 provides full results. There are small improvement with both datasets using the guidance model, with summaries having 0-4% more clinical terms in the guidance models compared to the baseline abstractive models, indicating the guidance signal is assisting the model produce

more clinically relevant terms. The guidance assists the generation of problems more so than interventions unsurprisingly as this guidance only includes problem extracted terms. Overall, there is still a majority of concepts (>50%) that are missed entirely by all generated summaries, suggesting there is plenty of room for improvement.

4.6 Qualitative Analysis

We manually review 40 random summaries from the set of model configurations presented in Table 5 with two clinicians. We compare the generated BHC, the reference summary and the original source notes for only the MIMIC-III dataset due to the sensitivity of the KCH data. Examples of these comparisons can be found in Appendix C. We use a Likert scale 1-5, to measure: 1) coherence - the overall quality of all sentences of the BHC, 2) fluency - the quality of each individual sentence, 3) consistency - the correct facts are in the BHC compared to source notes, 4) relevance the BHC only contains the relevant facts from the source notes and is not overly verbose. These measures have been used and defined in prior work for large scale qualitative assessment of summarisation texts(Fabbri et al., 2021). Our reviewers - review BHCs blind as to not bias the ratings towards either the reference or generated summaries. We record an average Cohen's Kappa of 0.65 across the 4 metrics. We take the mid point score if there are disagreements. From all ratings there are no disagreements larger than 2 points.

Now we discuss the % of samples with scores \geq 2.5 for each metric. For *coherence* we observe that all our models achieve 70% (28/40) vs 75% (30/40) for the reference summary. For *fluency* our models achieve 60% (24/40) vs 70%(28/40) for reference summaries. For *consistency* we see a small difference in favour of our guidance model 58% (23/40) vs abstractive baseline 55% (27/40). Reference summary consistency was at 90% (36/40). Finally, *relevance* showed another small improvement with the guidance models 73%(29/40) vs 70%(28/40) with the reference summary at 80%(32/40).

We find that the majority of the same summaries are rated ≥ 2.5 over the 4 metrics. Indicating the variability in difficulty the models encountered with the task. Overall, from this small scale manual analysis it is positive to see that the models, including the baseline abstractive model, performing well across all metrics. However, there is still much

room for improvements, with between 30% - 40% of produced summaries without acceptable outputs. This poor performing text resulted in common abstractive summarisation issues such as repeated phrases or words within and across sentences, and most worryingly are the occurrences of inconsistencies between source and generated summary facts. For example, 'No documented hypoxia at this hospital' is correctly within the reference but is generated in the BHC summaries: 'Hypoxia: The patient was initially hypoxic on admission to the ICU.'. This inconsistent fact is between multiple consistent facts in the generated summaries. A high performing summary must be near perfect in its consistency to be usable in a real scenario.

A promising result here is that these bad performing summaries were often easy to pick out, and could potentially be systematically excluded if the model were to be included within a real production system. For example the system could decline to 'auto-complete' a summary given a set of admission notes, if the produced summary excessively repeated a phrase or sentence.

We notice that our ensembling strategy to first sample extractive sentences then from the abstractive model do not read as coherently as the abstractive only models. This indicates that summaries move between extractive and abstractive generation at the sub-sentence level, and require a more sophisticated model to balance extractive selection of representative words or phrases alongside abstractive generation, e.g. the Pointer Generator model(See et al., 2017).

5 Discussion and Future Work

We first discuss our initial baseline methods - our extractive models and our pre-trained fine-tuned abstractive models. We then discuss our guidance signal enhanced model and final ensemble approach. We then discuss a range of issues of our approaches and the problem more broadly. This includes common problems with abstractive models, reference summary quality and the difficulties around realworld clinical text, summarisation metrics and possible future directions for real-world usage of such systems.

Our sentence ranking extractive summarisation experiments suggest the amount of 'extractiveness' for a BHC section depends largely on the dataset. Prior work showed that BHC sections often rely on extractive summarisation initially, i.e. direct copy

and paste from source notes into the BHC for the first few sentences, but then quickly switch to abstractive summarisation in later sentences(Adams et al., 2021). Our work supports the finding that both extractive and abstractive techniques are used. The M-III dataset shows the opening sentences of the BHCs are more consistently 'extractive' than KCH, as seen by the differences in Oracle model performance as the sentence limit increases. Our best performing model uses a pre-trained contextual sentence embedding model (S-BERT) alongside a Bi-LSTM. Future work could consider further ranking models i.e. a Transformer model to rank sentences, or an appropriate embedding boundary to build sub-sentence, or phrase level embeddings extractive summaries from these. Moreover, we would expect to see different results in sub-sentence level extractions over the whole sentence extractions that we report.

Our fine-tuning of pre-trained abstractive summarisation systems suggest BART, the only model specifically trained for NLG tasks such as summarisation, offers the best performance across datasets and metrics for BHC summarisation. Models such as T5, a general seq-to-seq Transformer model and the BERT-2-BERT models perform substantially worse than BART. For BART we find that further pre-training on a relevant corpus i.e. PubMed(Gupta et al., 2021) compared to only opendomain pre-training, offers improvements inline with prior research(Rogers et al., 2020).

We find that guidance signals for BHC abstractive summarisation offers improvements compared to our best model without guidance. We observe best performance once an existing pre-trained model has already been fine-tuned with biomedical data. We observe that guidance signal improvements are dataset dependent. All experiments use the equivalent hyperparameters, e.g. learning rate, learning rate scheduler, epoch number etc. as the baseline abstractive models. It is likely that further performance gains are possible with further hyperparameter tuning. The guidance models share the parameters for the initial 3 encoder layers. Further work could explore the effect of increasing or decreasing the number of shared parameters.

5.1 Guidance Signal

The guidance signal uses a pre-trained Med-CAT(Kraljevic et al., 2021) model. This model has not been validated across the entirety of clinical

terms that could be extracted. It has been configured to favour precision over recall, and so likely misses clinical terms that otherwise should be identified and included within the guidance signal. Further work could fine-tune and improve the model performance to improve the guidance signal offered to the summarisation model using the MedCAT annotation tool and workflow(Searle et al., 2019).

This guidance signal used in our experiments is produced using the MedCAT(Kraljevic et al., 2021) NER+L approach that is trained unsupervised on the same MIMIC-III and KCH text data. This approach could be replaced with a rules-based, ML or otherwise approach to extract clinical terms. The effectiveness of the clinical term extraction and subsequent usage as a guidance signal will impact the effectiveness of the adapted model. If the NER+L sufficiently under performs and relevant terms are missed, it is very likely the guidance assisted model will perform the same or worse than the standard abstractive model as the decoder stack needs to learn to ignore cross-attention from the encoder.

Moreover, it must be highlighted that our NER+L model has seen the MIMIC-III / KCH data during unsupervised training although it has has not received supervised training on any of this data. MedCAT models are based upon a concept dictionary lookup, alongside a concept vector disambiguation algorithm that adapts concept vectors according to the context in which they are found. We have configured the model to highly favour high confidence predictions (i.e. high precision) predictions so it is likely that the majority of predictions are simply dictionary matches. However, the impact of pre-training this guidance model has on our results is unclear and should be considered alongside our results. The guidance signal could be biased and higher performing than signal output by a model that has not seen the input summarisation data. Overall, As reported in prior work(Dou et al., 2021), further work on guidance signal generation is needed.

For successful model fine-tuning the guidance signal must be aligned with the raw text input. We align the signal by padding the signal with the white space token, but further experiments could investigate aligning the signal with syntactic hints such as punctuation, i.e. full stops, commas, new lines, colons etc. Further work could also experiment with replacing identified guidance terms directly with clinical concept embeddings. During our ex-

periments we attempted to replace the raw text with the standardised terminology name but this lead to model failures and only keeping the original source text allowed for model convergence.

5.2 Ensemble Models

We use a very simple ensembling strategy, sampling the extractive model and feeding into the abstractive summariser. Prior work suggests that BHC sections are initially extractive then become abstractive(Adams et al., 2021). We find this to be partly true - we reach an Oracle performance limit for both datasets between 10 and 15 sentences - but it is probably at the sub-sentence / phrase level rather than full sentences where summaries are extractive. Further work could explore a PG(See et al., 2017) network architecture, with a mechanism to favour extractiveness initially then abstractive generation afterwards.

5.3 Problems with Abstractive Summarisation Models

Repetition is a known problem with Abstractive summarisation models(Nair et al., 2021). Prior work have studied numerous methods to reduce repetition and therefore improve summarisation quality. These include a specific training regime that improves the models ability to sample previously unselected n-grams(Welleck et al., 2020), and a coverage model that adjusts the loss to include words and phrases that sufficiently cover the source text(See et al., 2017). Repetition is highly unlikely to occur in human generated summaries. Utilising the above techniques would likely improve performance, as observed in open-domain settings(Nair et al., 2021), although we argue this would still not guide the model to 'focus' on the problem-list during summary generation as our method allows.

Factual correctness is an important problem in summarisation and especially important applying these models to clinical scenarios, a high stakes use case that lead to large downstream impacts for model errors. An incorrect statement within a generated BHC summary could miss a diagnosis, follow-up or report a result incorrectly. Our own manual analysis identified various examples especially within long BHCs, of occurrences of inconsistent facts, detecting these and ensuring the model is consistent with the source text is arguably the most important metric in BHC generation. A real deployment of a BHC summarisation system would likely require a 'human-in-the-loop' to monitor,

similar to most medical AI(Jotterand and Bosco, 2020). The human user would correct, further edit and sign-off on any produced summaries. Even if a system were only able to provide a basic BHC summary, this would still beneficially reduce the administrative burden of completing the BHC section from scratch.

5.4 Reference Summary Quality

The reference summary BHC sections in both datasets were collected as part of routine care. They have not been reviewed and validated so represent a silver-standard BHCs. Real-world clinical data often does not undergo secondary validation, and even MIMIC-III a heavily studied clinical dataset has data quality concerns(Searle et al., 2020; Afshar et al., 2021). It is likely that there are mistakes and omissions in this dataset but given the complexity of clinical text, developing a gold-standard double annotated corpora would be prohibitively expensive. If for example we used two clinicians and each took on average 30 minutes per admission, one to generate a new summary of each admission, and another to compare both the existing reference and newly written summary this would still take circa. 7.4 years of manual work for both clinicians, of 8 hour work days, 5 days a week and 40 weeks a year. This is clearly not going to be possible, across multiple datasets.

However, we argue in line with prior analysis that BHC writing is context and author specific so it is likely another domain expert clinician with different training, geography etc. would result in a different summary(Adams et al., 2021). Future work could seek to better understand the variability between BHC sections, or even validate BHC sections creating a gold-standard.

5.5 Summarisation Metrics

The ROUGE score shows our guidance assisted and ensemble models offer some but limited improvement. However, in context current top performing ROUGE-LSum scores in open-domain summarisation are at 37-41 points(Lewis et al., 2020) and improvements needed for achieving a few points above the current state-of-the-art is difficult. Analysis using MedCAT extracted concepts and from manual review indicates the addition of guidance helps to produce longer more 'clinically complete' summaries despite the similarity in ROUGE score.

ROUGE has been criticised in the literature as summarisation quality can score highly whilst perform poorly during manual evaluation(Schluter, 2017). Alternative metrics such as BERTScore(Zhang et al., 2020a) or the recently introduced question answering metrics(Eyal et al., 2019; Wang et al., 2020) rely on manually generating questions for reference/generated summary pairs or a pre-trained answer conditional question generation model. Assessing our experimental scenarios with these metrics is left to future work, but would likely assist in higher quality, more factually correct summaries. Factual accuracy is critical in BHC generation, as this section is both a legal record and likely to be used by followup care upon discharge.

5.6 Downstream Summary Use

Automatic generation of BHC sections from source notes is still a long way off. Embedding an automatic summarisation model in *high stakes scenarios* such as healthcare would involve engineering a solution well beyond a research project. Aside from initial validation, ML operations tasks such as detecting model drift or bias would be essential.

In any real-use scenario - a generated summary would likely only be used with explicit clinician supervision and ultimate responsibility for the produced summary, ensuring factual correctness and coherence. (Pivovarov and Elhadad, 2015) provides a further categorization of generated summaries and how the output is integrated into a workflow. They explain that *indicative* summaries highlight significant or important parts of source texts, whereas *informative* summaries are intended to replace the original text and used in place of it.

6 Conclusions

Our work has demonstrated a range of possible models using both extractive, abstractive summarisation approaches, pre-trained and fine-tuned to specific data and a pre-trained guidance signal generation model (MedCAT) to push the summarisation models to focus on clinically relevant terms. We train a state-of-the-art abstractive model guided by clinically relevant *problem* terms outperforming all baselines across 2 real-world clinical dataset.

Overall, we have shown BHC automated summarisation to be a challenging task supporting prior work(Adams et al., 2021) suggesting that BHCs are both extractive and abstractive. We hope this work motivates further work in this area that could one day improve the overall healthcare experience for

patient and clinician alike through the minimisation of *screen time*. A well documented contributing factor for clinician burn-out(McPeek-Hinz et al., 2021; O'Donnell et al., 2009).

Acknowledgements

RD's work is supported by 1. National Institute for Health Research (NIHR) Biomedical Research Centre at South London and Maudsley NHS Foundation Trust and King's College London. 2. Health Data Research UK, which is funded by the UK Medical Research Council, Engineering and Physical Sciences Research Council, Economic and Social Research Council, Department of Health and Social Care (England), Chief Scientist Office of the Scottish Government Health and Social Care Directorates, Health and Social Care Research and Development Division (Welsh Government), Public Health Agency (Northern Ireland), British Heart Foundation and Wellcome Trust. 3. The National Institute for Health Research University College London Hospitals Biomedical Research Centre. This paper represents independent research part funded by the National Institute for Health Research (NIHR) Biomedical Research Centre at South London and Maudsley NHS Foundation Trust and King's College London. The views expressed are those of the author(s) and not necessarily those of the NHS, MRC, NIHR or the Department of Health and Social Care.

References

Griffin Adams, Emily Alsentzer, Mert Ketenci, Jason Zucker, and Noémie Elhadad. 2021. What's in a summary? laying the groundwork for advances in Hospital-Course summarization. In *Proceedings of the 2021 Conference of the North American Chapter of the Association for Computational Linguistics: Human Language Technologies*, pages 4794–4811, Online. Association for Computational Linguistics.

Ali S Afshar, Yijun Li, Zixu Chen, Yuxuan Chen, Jae Hun Lee, Darius Irani, Aidan Crank, Digvijay Singh, Michael Kanter, Nauder Faraday, and Hadi Kharrazi. 2021. An exploratory data quality analysis of time series physiologic signals using a large-scale intensive care unit database. *JAMIA Open*, 4(3):00ab057.

Iz Beltagy, Matthew E Peters, and Arman Cohan. 2020. Longformer: The Long-Document transformer. *arXiv:2004.05150*.

Paul E Black. 2004. Ratcliff/Obershelp pattern recognition. *Dictionary of algorithms and data structures*, 17.

- Songtai Dai, Quan Wang, Yajuan Lyu, and Yong Zhu. 2021. BDKG at MEDIQA 2021: System report for the radiology report summarization task. In *Proceedings of the 20th Workshop on Biomedical Language Processing*, pages 103–111, Online. Association for Computational Linguistics.
- Jacob Devlin, Ming-Wei Chang, Kenton Lee, and Kristina Toutanova. 2019. BERT: Pre-training of deep bidirectional transformers for language understanding. In Proceedings of the 2019 Conference of the North American Chapter of the Association for Computational Linguistics: Human Language Technologies, Volume 1 (Long and Short Papers), pages 4171–4186, Minneapolis, Minnesota. Association for Computational Linguistics.
- Zi-Yi Dou, Pengfei Liu, Hiroaki Hayashi, Zhengbao Jiang, and Graham Neubig. 2021. GSum: A general framework for guided neural abstractive summarization. In *Proceedings of the 2021 Conference of the North American Chapter of the Association for Computational Linguistics: Human Language Technologies*, pages 4830–4842, Online. Association for Computational Linguistics.
- Matan Eyal, Tal Baumel, and Michael Elhadad. 2019. Question answering as an automatic evaluation metric for news article summarization. In *Proceedings of the 2019 Conference of the North American Chapter of the Association for Computational Linguistics: Human Language Technologies, Volume 1 (Long and Short Papers)*, pages 3938–3948, Minneapolis, Minnesota. Association for Computational Linguistics.
- Alexander R Fabbri, Wojciech Kryściński, Bryan McCann, Caiming Xiong, Richard Socher, and Dragomir Radev. 2021. SummEval: Re-evaluating summarization evaluation. *Trans. Assoc. Comput. Linguist.*, 9:391–409.
- Vivek Gupta, Prerna Bharti, Pegah Nokhiz, and Harish Karnick. 2021. SumPubMed: Summarization dataset of PubMed scientific articles. In Proceedings of the 59th Annual Meeting of the Association for Computational Linguistics and the 11th International Joint Conference on Natural Language Processing: Student Research Workshop, Stroudsburg, PA, USA. Association for Computational Linguistics.
- S Hochreiter and J Schmidhuber. 1997. Long short-term memory. *Neural Comput.*, 9(8):1735–1780.
- Richard Jackson, Ismail Kartoglu, Clive Stringer, Genevieve Gorrell, Angus Roberts, Xingyi Song, Honghan Wu, Asha Agrawal, Kenneth Lui, Tudor Groza, Damian Lewsley, Doug Northwood, Amos Folarin, Robert Stewart, and Richard Dobson. 2018. CogStack experiences of deploying integrated information retrieval and extraction services in a large national health service foundation trust hospital. *BMC Med. Inform. Decis. Mak.*, 18(1):47.

- Alistair E W Johnson, Tom J Pollard, and Roger G Mark. 2017. Reproducibility in critical care: a mortality prediction case study. In *Proceedings of the 2nd Machine Learning for Healthcare Conference*, volume 68 of *Proceedings of Machine Learning Research*, pages 361–376, Boston, Massachusetts. PMLR.
- Alistair E W Johnson, Tom J Pollard, Lu Shen, Li-Wei H Lehman, Mengling Feng, Mohammad Ghassemi, Benjamin Moody, Peter Szolovits, Leo Anthony Celi, and Roger G Mark. 2016. MIMIC-III, a freely accessible critical care database. *Sci Data*, 3:160035.
- Fabrice Jotterand and Clara Bosco. 2020. Keeping the "human in the loop" in the age of artificial intelligence: Accompanying commentary for "correcting the brain?" by rainey and erden. *Sci. Eng. Ethics*, 26(5):2455–2460.
- Nikita Kitaev, Lukasz Kaiser, and Anselm Levskaya. 2020. Reformer: The efficient transformer. In *International Conference on Learning Representations*.
- Ravi Kondadadi, Sahil Manchanda, Jason Ngo, and Ronan McCormack. 2021. Optum at MEDIQA 2021: Abstractive summarization of radiology reports using simple BART finetuning. In *Proceedings of the 20th Workshop on Biomedical Language Processing*, pages 280–284, Online. Association for Computational Linguistics.
- Zeljko Kraljevic, Thomas Searle, Anthony Shek, Lukasz Roguski, Kawsar Noor, Daniel Bean, Aurelie Mascio, Leilei Zhu, Amos A Folarin, Angus Roberts, Rebecca Bendayan, Mark P Richardson, Robert Stewart, Anoop D Shah, Wai Keong Wong, Zina Ibrahim, James T Teo, and Richard J B Dobson. 2021. Multi-domain clinical natural language processing with MedCAT: The medical concept annotation toolkit. *Artif. Intell. Med.*, 117:102083.
- Kory Kreimeyer, Matthew Foster, Abhishek Pandey, Nina Arya, Gwendolyn Halford, Sandra F Jones, Richard Forshee, Mark Walderhaug, and Taxiarchis Botsis. 2017. Natural language processing systems for capturing and standardizing unstructured clinical information: A systematic review. *J. Biomed. Inform.*, 73:14–29.
- Philippe Laban, Andrew Hsi, John Canny, and Marti A Hearst. 2020. The summary loop: Learning to write abstractive summaries without examples. In *Proceedings of the 58th Annual Meeting of the Association for Computational Linguistics*, volume 1.
- Mike Lewis, Yinhan Liu, Naman Goyal, Marjan Ghazvininejad, Abdelrahman Mohamed, Omer Levy, Veselin Stoyanov, and Luke Zettlemoyer. 2020. BART: Denoising Sequence-to-Sequence pretraining for natural language generation, translation, and comprehension. In *Proceedings of the 58th Annual Meeting of the Association for Computational Linguistics*, pages 7871–7880, Online. Association for Computational Linguistics.

- Chin-Yew Lin. 2004. Rouge: A package for automatic evaluation of summaries. In *Text summarization branches out*, pages 74–81.
- Eugenia McPeek-Hinz, Mina Boazak, J Bryan Sexton, Kathryn C Adair, Vivian West, Benjamin A Goldstein, Robert S Alphin, Sherif Idris, W Ed Hammond, Shelley E Hwang, and Jonathan Bae. 2021. Clinician burnout associated with sex, clinician type, work culture, and use of electronic health records. *JAMA Netw Open*, 4(4):e215686.
- Rada Mihalcea and Paul Tarau. 2004. TextRank: Bringing order into text. In *Proceedings of the 2004 Conference on Empirical Methods in Natural Language Processing*, pages 404–411.
- David Ming, Kahli Zietlow, Yao Song, Hui-Jie Lee, and Alison Clay. 2019. Discharge summary training curriculum: a novel approach to training medical students how to write effective discharge summaries. *Clin. Teach.*, 16(5):507–512.
- Rashmi Mishra, Jiantao Bian, Marcelo Fiszman, Charlene R Weir, Siddhartha Jonnalagadda, Javed Mostafa, and Guilherme Del Fiol. 2014. Text summarization in the biomedical domain: a systematic review of recent research. *J. Biomed. Inform.*, 52:457–467.
- Hans Moen, Laura-Maria Peltonen, Juho Heimonen, Antti Airola, Tapio Pahikkala, Tapio Salakoski, and Sanna Salanterä. 2016. Comparison of automatic summarisation methods for clinical free text notes. *Artif. Intell. Med.*, 67:25–37.
- Travis B Murdoch and Allan S Detsky. 2013. The inevitable application of big data to health care. *JAMA*, 309(13):1351–1352.
- Pranav Ajit Nair, Indian Institute of Technology (BHU), Varanasi, India, Anil Kumar Singh, and Indian Institute of Technology (BHU), Varanasi, India. 2021. On reducing repetition in abstractive summarization. In *Proceedings of the Student Research Workshop Associated with RANLP 2021*. INCOMA Ltd. Shoumen, BULGARIA.
- Ramesh Nallapati, Bowen Zhou, Cicero dos Santos, Çağlar Gulcehre, and Bing Xiang. 2016. Abstractive text summarization using sequence-to-sequence RNNs and beyond. In *Proceedings of The 20th SIGNLL Conference on Computational Natural Language Learning*, pages 280–290, Berlin, Germany. Association for Computational Linguistics.
- Shashi Narayan, Shay B Cohen, and Mirella Lapata. 2018. Don't give me the details, just the summary! Topic-Aware convolutional neural networks for extreme summarization. In *Proceedings of the 2018 Conference on Empirical Methods in Natural Language Processing*, pages 1797–1807, Brussels, Belgium. Association for Computational Linguistics.

- Heather C O'Donnell, Rainu Kaushal, Yolanda Barrón, Mark A Callahan, Ronald D Adelman, and Eugenia L Siegler. 2009. Physicians' attitudes towards copy and pasting in electronic note writing. *J. Gen. Intern. Med.*, 24(1):63–68.
- Constantin Orăsan. 2019. Automatic summarisation: 25 years on. *Natural Language Engineering*, 25(6):735–751.
- Yifan Peng, Shankai Yan, and Zhiyong Lu. 2019. Transfer learning in biomedical natural language processing: An evaluation of BERT and ELMo on ten benchmarking datasets. In *Proceedings of the 18th BioNLP Workshop and Shared Task*, pages 58–65, Florence, Italy. Association for Computational Linguistics.
- Jeffrey Pennington, Richard Socher, and Christopher D Manning. 2014. Glove: Global vectors for word representation. In *Proceedings of the 2014 conference on empirical methods in natural language processing (EMNLP)*, pages 1532–1543.
- Rimma Pivovarov and Noémie Elhadad. 2015. Automated methods for the summarization of electronic health records. *J. Am. Med. Inform. Assoc.*, 22(5):938–947.
- Colin Raffel, Noam Shazeer, Adam Roberts, Katherine Lee, Sharan Narang, Michael Matena, Yanqi Zhou, Wei Li, and Peter J Liu. 2020. Exploring the limits of transfer learning with a unified Text-to-Text transformer. *J. Mach. Learn. Res.*, 21(140):1–67.
- Nils Reimers and Iryna Gurevych. 2019. Sentence-BERT: Sentence embeddings using Siamese BERT-Networks. In *Proceedings of the 2019 Conference on Empirical Methods in Natural Language Processing and the 9th International Joint Conference on Natural Language Processing (EMNLP-IJCNLP)*, pages 3982–3992, Hong Kong, China. Association for Computational Linguistics.
- Andrew A Renshaw, Mercy Mena-Allauca, Edwin W Gould, and S Joseph Sirintrapun. 2018. Synoptic reporting: Evidence-Based review and future directions. *JCO Clin Cancer Inform*, 2:1–9.
- Anna Rogers, Olga Kovaleva, and Anna Rumshisky. 2020. A primer in BERTology: What we know about how BERT works. *Trans. Assoc. Comput. Linguist.*, 8:842–866.
- Sascha Rothe, Shashi Narayan, and Aliaksei Severyn. 2020. Leveraging pre-trained checkpoints for sequence generation tasks. *Trans. Assoc. Comput. Linguist.*, 8:264–280.
- Ananya B Sai, Akash Kumar Mohankumar, and Mitesh M Khapra. 2020. A survey of evaluation metrics used for NLG systems. *arXiv* [cs.CL].
- Nithya Sambasivan, Shivani Kapania, Hannah Highfill, Diana Akrong, Praveen Paritosh, and Lora M Aroyo. 2021. "everyone wants to do the model work, not

- the data work": Data cascades in High-Stakes AI. In *Proceedings of the 2021 CHI Conference on Human Factors in Computing Systems*, pages 1–15. Association for Computing Machinery, New York, NY, USA.
- Natalie Schluter. 2017. The limits of automatic summarisation according to ROUGE. In *Proceedings of the 15th Conference of the European Chapter of the Association for Computational Linguistics: Volume 2, Short Papers*, Stroudsburg, PA, USA. Association for Computational Linguistics.
- Thomas Searle, Zina Ibrahim, and Richard Dobson. 2020. Experimental evaluation and development of a Silver-Standard for the MIMIC-III clinical coding dataset. In *Proceedings of the 19th SIG-BioMed Workshop on Biomedical Language Processing*, pages 76–85, Online. Association for Computational Linguistics.
- Thomas Searle, Zina Ibrahim, James Teo, and Richard Dobson. 2021. Estimating redundancy in clinical text. *J. Biomed. Inform.*, 124:103938.
- Thomas Searle, Zeljko Kraljevic, Rebecca Bendayan, Daniel Bean, and Richard Dobson. 2019. MedCAT-Trainer: A biomedical free text annotation interface with active learning and research use case specific customisation. In Proceedings of the 2019 Conference on Empirical Methods in Natural Language Processing and the 9th International Joint Conference on Natural Language Processing (EMNLP-IJCNLP): System Demonstrations, pages 139–144, Stroudsburg, PA, USA. Association for Computational Linguistics.
- Abigail See, Peter J Liu, and Christopher D Manning. 2017. Get to the point: Summarization with Pointer-Generator networks. In *Proceedings of the 55th Annual Meeting of the Association for Computational Linguistics (Volume 1: Long Papers)*, pages 1073–1083, Vancouver, Canada. Association for Computational Linguistics.
- Aaron M Silver, Leigh Anne Goodman, Romil Chadha, Jason Higdon, Michael Burton, Venkataraman Palabindala, Nageshwar Jonnalagadda, Abey Thomas, and Christopher O'Donnell. 2022. Optimizing discharge summaries: A multispecialty, multicenter survey of primary care clinicians. *J. Patient Saf.*, 18(1):58–63.
- Atsushi Sorita, Paul M Robelia, Sharma B Kattel, Christopher P McCoy, Allan Scott Keller, Jehad Almasri, Mohammad Hassan Murad, James S Newman, and Deanne T Kashiwagi. 2021. The ideal hospital discharge summary: A survey of U.S. physicians. *J. Patient Saf.*, 17(7):e637–e644.
- M Q Stearns, C Price, K A Spackman, and A Y Wang. 2001. SNOMED clinical terms: overview of the development process and project status. *Proc. AMIA Symp.*, pages 662–666.

- Elizabeth Stopford, Sean Ninan, and Nick Spencer. 2015. How to write a discharge summary. *BMJ*, 351.
- Ashish Vaswani, Noam Shazeer, Niki Parmar, Jakob Uszkoreit, Llion Jones, Aidan N Gomez, Ł Ukasz Kaiser, and Illia Polosukhin. 2017. Attention is all you need. In I Guyon, U V Luxburg, S Bengio, H Wallach, R Fergus, S Vishwanathan, and R Garnett, editors, *Advances in Neural Information Processing Systems 30*, pages 5998–6008. Curran Associates, Inc.
- Alex Wang, Kyunghyun Cho, and Mike Lewis. 2020. Asking and answering questions to evaluate the factual consistency of summaries. In *Proceedings of the 58th Annual Meeting of the Association for Computational Linguistics*, pages 5008–5020, Online. Association for Computational Linguistics.
- Sean Welleck, Ilia Kulikov, Stephen Roller, Emily Dinan, Kyunghyun Cho, and Jason Weston. 2020. Neural text generation with unlikelihood training. In Eighth International Conference on Learning Representations.
- Michael White, Tanya Korelsky, Claire Cardie, Vincent Ng, David Pierce, and Kiri Wagstaff. 2001. Multidocument summarization via information extraction. In *Proceedings of the first international conference on Human language technology research HLT '01*, Morristown, NJ, USA. Association for Computational Linguistics.
- Laure Wynants, Ben Van Calster, Marc M J Bonten, Gary S Collins, Thomas P A Debray, Maarten De Vos, Maria C Haller, Georg Heinze, Karel G M Moons, Richard D Riley, Ewoud Schuit, Luc J M Smits, Kym I E Snell, Ewout W Steyerberg, Christine Wallisch, and Maarten van Smeden. 2020. Prediction models for diagnosis and prognosis of covid-19 infection: systematic review and critical appraisal. *BMJ*, 369:m1328.
- Tianyi Zhang, Varsha Kishore, Felix Wu, Kilian Q Weinberger, and Yoav Artzi. 2020a. BERTScore: Evaluating text generation with BERT. In Eighth International Conference on Learning Representations.
- Yuhao Zhang, Daisy Yi Ding, Tianpei Qian, Christopher D Manning, and Curtis P Langlotz. 2018. Learning to summarize radiology findings. In *Proceedings of the Ninth International Workshop on Health Text Mining and Information Analysis*, pages 204–213, Brussels, Belgium. Association for Computational Linguistics.
- Yuhao Zhang, Derek Merck, Emily Tsai, Christopher D Manning, and Curtis Langlotz. 2020b. Optimizing the factual correctness of a summary: A study of summarizing radiology reports. In *Proceedings of the 58th Annual Meeting of the Association for Computational Linguistics*, pages 5108–5120, Online. Association for Computational Linguistics.

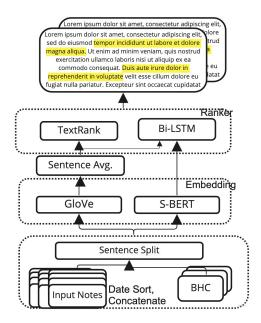


Figure 3: Baseline Top-N sentence extractive model architectures

Zheng Zhao, Shay B Cohen, and Bonnie Webber. 2020. Reducing quantity hallucinations in abstractive summarization. In *Findings of the Association for Computational Linguistics: EMNLP 2020*, pages 2237–2249, Online. Association for Computational Linguistics.

Ming Zhong, Pengfei Liu, Danqing Wang, Xipeng Qiu, and Xuanjing Huang. 2019. Searching for effective neural extractive summarization: What works and what's next. In *Proceedings of the 57th Annual Meeting of the Association for Computational Linguistics*, pages 1049–1058, Florence, Italy. Association for Computational Linguistics.

A MedCAT Extracted Terms

We configure MedCAT(Kraljevic et al., 2021) to extract 'problem' and intervention terms. Table 6 and 7 are provided.

Table 8 shows descriptive statistics of the extracted terms of both datasets MIMIC-III and KCH.

B Extractive Baseline Architectures

Fig. 3, shows our baseline extractive model architectures.

C Extractive Summarisation Plots Precision, Recall, F1 Plots Appendix

Extractive Summarisation Methods for Top-N-Line BHC Summarisation

D Measures of Clinically Relevant Information Across Summarisation Models

Table 9 shows the proportion of concepts that we successfully generate in the predicted summaries vs the reference summaries.

| Type ID | SCTID Root Term | Description | # Concepts Available |
|---------|-----------------|-------------------------|----------------------|
| T-11 | 64572001 | Disorder | 77,284 |
| T-18 | 404684003 | Clinical Finding | 44,201 |
| T-29 | 49755003 | Morphologic Abnormality | 4,897 |
| T-35 | 410607006 | Organism | 34,778 |
| T-38 | 260787004 | Physical Object | 198,890 |

Table 6: The set of 'Problem' semantic tags from SNOMED-CT configured within MedCAT, and extracted from source texts and BHC summaries

| Type ID | SCTID Root Term | Description | # Concepts Available |
|---------|-----------------|------------------------|----------------------|
| T-9 | 373873005 | Clinical Drug | 6,247 |
| T-26 | 373873005 | Medicinal Product | 7,715 |
| T-27 | 373873005 | Medicinal Product Form | 6,203 |
| T-39 | 71388002 | Procedure | 6,4291 |
| T-40 | 373873005 | Product | 17,3894 |
| T-55 | 105590001 | Substance | 27,626 |

Table 7: The set of 'Intervention' semantic tags from SNOMED-CT configured within MedCAT. All SNOMED-CT terms with these semantic terms are extracted from source texts and BHC summaries and treated as 'Intervention' terms.

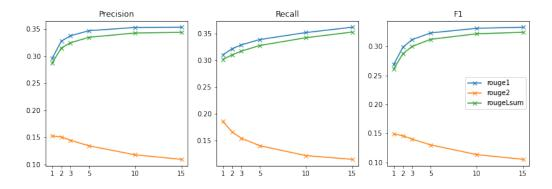


Figure 4: Extractive score max

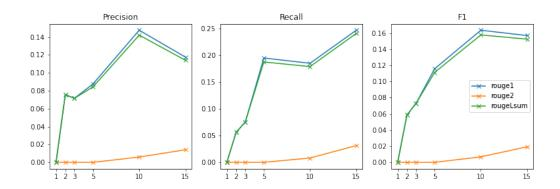


Figure 5: GloVe Embeddings: TextRank

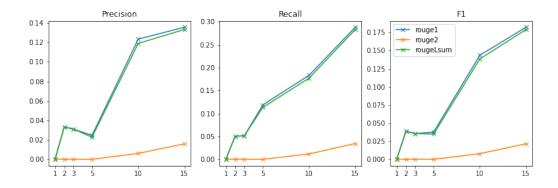


Figure 6: S-BERT embeddings: TextRank

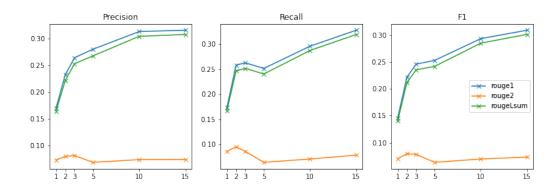


Figure 7: S-BERT embeddings: Bi-LSTM

| | | Dataset M-III KCH | |
|-------|---|----------------------|---------------|
| | # Terms Term Density | 156 55 | 110 26 |
| Notes | # Uniq Terms Uniq Term Density | 56 118 | 43 32 |
| внс | # Terms | 19 | 10 |
| | Term Density # Uniq Terms Uniq Term Density | 52 15 63 | 29 8 35 |

Table 8: Extracted and linked average: term counts, unique term counts, and their respective densities with regards to the number tokens per clinical term.

| Dataset | Model | % Prob | % Inv | % Total |
|---------|-----------------|--------|-------|---------|
| | Abs | 31 | 32 | 34 |
| M-III | Ext + Abs | 33 | 33 | 34 |
| | Ext + Abs + Prb | 35 | 35 | 34 |
| | Abs | 40 | 30 | 38 |
| КСН | Ext + Abs | 41 | 34 | 41 |
| | Ext + Abs + Prb | 43 | 34 | 42 |

Table 9: MedCAT Extracted Term comparisons vs reference summary. Average % of problem only, intervention only and both problem & intervention terms in the generated vs the reference summary. **Bold** indicates model with highest proportion of clinical terms generated compared with reference summary.