PriMask: Cascadable and Collusion-Resilient Data Masking for Mobile Cloud Inference

Linshan Jiang, Qun Song, Rui Tan, Mo Li Nanyang Technological University, Singapore

ABSTRACT

Mobile cloud offloading is indispensable for inference tasks based on large-scale deep models. However, transmitting privacy-rich inference data to the cloud incurs concerns. This paper presents the design of a system called PriMask, in which the mobile device uses a secret small-scale neural network called MaskNet to mask the data before transmission. PriMask significantly weakens the cloud's capability to recover the data or extract certain private attributes. The MaskNet is cascadable in that the mobile can opt in to or out of its use seamlessly without any modifications to the cloud's inference service. Moreover, the mobiles use different MaskNets, such that the collusion between the cloud and some mobiles does not weaken the protection for other mobiles. We devise a split adversarial learning method to train a neural network that generates a new MaskNet quickly (within two seconds) at run time. We apply PriMask to three mobile sensing applications with diverse modalities and complexities, i.e., human activity recognition, urban environment crowdsensing, and driver behavior recognition. Results show PriMask's effectiveness in all the three applications.

CCS CONCEPTS

• Security and privacy \to Privacy protections; • Networks \to Cloud computing; • Computing methodologies \to Mobile agents.

KEYWORDS

Privacy-preserving techniques, Cloud inference, Dynamic neural networks.

ACM Reference Format:

Linshan Jiang, Qun Song, Rui Tan, Mo Li. 2022. PriMask: Cascadable and Collusion-Resilient Data Masking for Mobile Cloud Inference. In *The 20th ACM Conference on Embedded Networked Sensor Systems (SenSys '22), November 6–9, 2022, Boston, MA, USA*. ACM, New York, NY, USA, 15 pages. https://doi.org/10.1145/3560905.3568531

1 INTRODUCTION

Recent years have witnessed the forming fabric of machine learning and mobile computing. While running neural networks on resource-constrained mobile devices has received extensive research [36, 75], large-scale neural networks may still incur lengthy execution

Permission to make digital or hard copies of all or part of this work for personal or classroom use is granted without fee provided that copies are not made or distributed for profit or commercial advantage and that copies bear this notice and the full citation on the first page. Copyrights for components of this work owned by others than ACM must be honored. Abstracting with credit is permitted. To copy otherwise, or republish, to post on servers or to redistribute to lists, requires prior specific permission and/or a fee. Request permissions from permissions@acm.org.

https://doi.org/10.1145/3560905.3568531

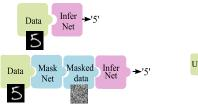
publish, to post on servers or to redistribute to lists, requires prior's and/or a fee. Request permissions from permissions@acm.org. SenSys '22, November 6–9, 2022, Boston, MA, USA © 2022 Association for Computing Machinery. ACM ISBN 978-1-4503-9886-2/22/11...\$15.00

times that impede user experiences and drain excessive battery energy. For instance, on Huawei P20 Pro, recognizing a face using Inc-ResNet-V1 with hardware acceleration requires 26 seconds [30]. Such neural networks and those beyond the mobiles' capabilities should run in the cloud. Besides technical constraints, neural networks may have high values and design costs (e.g., 1.3 million US\$ cost for training a natural language processing model [63]). Thus, many inference services are proprietary and remain in the owners' clouds. As such, *cloud inference* is indispensable.

To use cloud inference, the mobile sends the inference sample to the Inference Service Provider (ISP) and receives the result. As mobiles are often used in private spaces and times, the samples may contain privacy. For instance, the voice samples for using a virtual assistant contain rich information about the user, e.g., gender, age, mood, and voiceprint. Although the network transmissions can be protected by cryptography against external eavesdroppers, protecting the user's privacy against an honest-but-curious ISP while maintaining the accuracy of the cloud inference is a challenging problem. While the ISP honestly executes inference, it may purposely or accidentally extract the users' privacy.

To achieve privacy-preserving inference, homomorphic encryption and neural network masking approaches have been proposed. In the homomorphic encryption approaches [18, 20, 55, 76], the data owner sends the homomorphically encrypted sample to the ISP for performing inference in the encryption domain. However, for resource-constrained mobiles, homomorphic encryption incurs high computation overhead. For instance, it takes more than ten minutes for a 900 MHz quad-core processor to encrypt a 28×28 grayscale image [32]. Differently, neural network masking views several neural network layers as a data masking operation. Thus, the data owner runs these layers and sends the output to the ISP that runs the inference neural network (InferNet) on the masked data. However, the existing masking approaches [14, 37, 38, 40, 50, 67] only counteract the privacy threat from the external eavesdroppers who do not have the details of the masking. An eavesdropping attack occurs when an attacker intercepts, deletes, or modifies data that is transmitted between two devices [31, 53, 74]. In above approaches, since the ISP knows the layers used for masking, it can launch the model inversion attack [26, 27] to reconstruct the origi-

Running a small-scale neural network has become feasible on mobiles and even lower-profile wearables. Thus, from the perspective of engineering an workable privacy-respecting cloud inference system for mobiles, neural network masking is a promising basis. In this paper, we design such a system called *PriMask* with the following four objectives. **First**, different from the existing studies [14, 37, 38, 40, 50, 67] that address external eavesdroppers, Pri-Mask considers the privacy threat from the honest-but-curious ISP. **Second**, PriMask is resilient to the collusion between any mobile





(a) Cascadability ensures no modifications required for the inference neural network (InferNet) running in cloud

(b) Heterogeneity (illustrated by distinct background patterns) provides resilience against the potential collusion.

Figure 1: Properties of heterogeneous MaskNets.

and ISP, in that the collusion does not weaken the privacy protection for non-colluding mobiles. This collusion-resilient property is important because otherwise the system is susceptible to any compromised individual among many mobiles. Third, PriMask does not require any changes to the ISP's InferNet that was designed without privacy preservation considerations. This frees the ISP from the costly redesign and/or retraining of the InferNet. Thus, both the new and legacy mobiles with and without neural network masking, respectively, can coexist in using the cloud inference service. Depending on the remaining battery energy, a mobile can also opt in to or out of PriMask seamlessly without needing to inform the ISP. We say this kind of privacy preservation mechanism *cascadable*. Fourth, PriMask scales well with the number of mobiles using the inference service.

We now describe a basic design [72] to meet the first three objectives except scalability. To implement the cascadable feature, the mobile applies a small-scale mask neural network (MaskNet) on the inference sample and then transmits the output to the ISP. The MaskNet can be obtained by training the concatenation of MaskNet and InferNet. During the training, the InferNet's parameters are fixed and only the training loss is backpropagated from the InferNet to the MaskNet. Fig. 1(a) illustrates the cascadable feature achieved by MaskNet. To counteract the privacy threat from the curious ISP, the training is performed by a Privacy Service Provider (PSP) that is trusted by both the mobiles and the ISP. To keep the confidentiality of the ISP's proprietary InferNet, split learning [66] is applied such that the MaskNet and InferNet are not revealed to ISP and PSP, respectively. To be collusion-resilient, independent split learning processes can be performed with distinct initialization seeds to yield heterogeneous MaskNets for mobiles. The heterogeneity is essential to collusion resilience, because otherwise the model inversion attack [26, 27] launched by the ISP using a colluding mobile's MaskNet is effective to all mobiles using the same MaskNet. Fig. 1(b) illustrates the heterogeneity that provides the resilience against the potential collusion.

The above basic design requires a separate split training process for each mobile, rendering it non-scalable. For scalability, we advance the design with inspiration from *HyperNet* [22], which is a generative neural network supervising the parameter updates of

another neural network. Given random seeds, a HyperNet generates neural networks with identical architecture but distinct parameters for the same inference task. This is consistent with the heterogeneity requirement for collusion resilience. Thus, if we can replace the process of training a MaskNet in the basic design with inferencing a HyperNet that is much faster, PriMask becomes more scalable in terms of the generation speed of MaskNets. However, we need to address two issues. First, different from the original concept of HyperNet that generates neural networks for a certain inference task, we need a new design of HyperNet to generate MaskNets subject to the ISP's existing InferNet. Second, as HyperNetgenerated MaskNets are correlated, the model inversion attack constructed against a specific MaskNet may be transferable to other MaskNets. To address these two issues, we design a split adversarial learning (SAL) method to train the HyperNet. Specifically, the PSP iteratively trains the HyperNet as defender and an attack neural network (AttackNet) as attacker that implements model inversion or private attribute extraction. During SAL, the HyperNet and InferNet are not revealed to the ISP and PSP, respectively. On the completion of SAL, it is difficult for any adversary who obtains any HyperNet-generated MaskNet to construct an effective AttackNet.

This paper's contributions are summarized as follows:

- Different from the existing neural network masking methods [14, 37, 38, 40, 50, 67] addressing external eavesdroppers, PriMask counteracts curious ISP, mobile-ISP collusion, and requires no changes to the ISP's inference service.
- We design HyperNet and its SAL training method to improve PriMask's scalability. Inferencing the HyperNet to generate a MaskNet takes only milliseconds up to two seconds on a workstation-class PSP.
- We apply PriMask to three mobile sensing applications with diverse modalities and complexities, i.e., human activity recognition with inertial time series data, urban environment crowdsensing with one-shot tabular data, and driver behavior recognition with image. ¹ Evaluation shows PriMask's privacy protection performance and scalability to support up to 100,000 mobiles.

For simplicity of exposition, this paper assumes that the PSP is trusted by the mobiles. Understood in a different way, PriMask escalates the trustworthiness of the ISP to the level of the PSP. The trustworthiness escalation is useful in practice. For instance, a major cloud computing service provider (e.g., Google) can act as the PSP to escalate the trustworthiness of its small-business tenants who provide inference services. Indeed, Google has provided verification service for small business corporation [2]. Therefore, the potential partners can trust the small business company with verification from Google. Similarly, in our scenario, the mobile users can trust the inference services at the level that they trust the major cloud computing service provider. As an analogy in the problem of Internet identity verification, the certificate authorities escalate the trustworthiness of the content providers.

Paper organization: §2 reviews related work. §3 states the problem. §4 presents the design of PriMask. §5, §6, and §7 present the three mobile sensing applications and evaluation. §8 discusses related issues. §9 concludes this paper.

 $^{^{1}} Our implementations are released on the github. \ https://github.com/jls2007/Primask. \\$

2 RELATED WORK

This section reviews recent studies on privacy-preserving machine learning and inference.

Privacy-preserving machine learning is often based on a system model consisting of data owners that contribute training data and a model trainer that performs or coordinates the model training process. In the distributed machine learning (DML) schemes including federated learning [15, 25, 45, 47, 60, 77], the data owners maintain and update local models and exchange the model parameters through the trainer or peer-to-peer communications. As no raw training data are exchanged, DML is considered friendly to privacy-sensitive data owners. To improve DML's privacy preservation, mechanisms including secure aggregation [9] and additive perturbation for differential privacy [70] have been integrated. To prevent malicious programs from eavesdropping on data in the local training process, the work [47] applies federated learning in the Trusted Execution Environment (TEE). For mobile devices as data owners, DML imposes high computation overhead due to local model training and also high communication overhead due to its iterative nature. Split learning has also been proposed to protect user data privacy [7, 61, 66]. Specifically, it splits a deep neural network into two parts, one at the data owner and the other at the server. Therefore, the server has no direct access to the raw data. However, a recent study [51] finds a privacy vulnerability leakage during split learning. Specifically, it applies adversarial learning to develop a feature-space hijacking attack that shifts the feature domain. Thus, the curious server can reconstruct the training samples or infer their private attributes. A recent study [57] applies generative adversarial network (GAN) to address the problem of how a data owner publishes labeled training data with certain private attributes preserved while maintaining the utility of the published data for machine learning. However, as training GAN is highly compute-intensive, this approach is suitable for resourcerich data owners. In addition, the inference model on the published data is jointly trained with the GAN. Thus, the approach is not cascadable.

Privacy-preserving inference is based on a similar system model consisting of data owners and an ISP. PriMask belongs to this category. In CryptoNets [18], homomorphically encrypted inference sample is transmitted to the ISP for performing inference in the encryption domain. However, the high computation overhead of homomorphic encryption renders CryptoNets unpractical for resource-constrained devices. As mentioned in §1, neural network masking approaches [14, 37, 38, 40, 50, 67] have been proposed for privacy-preserving inference. To enhance preservation strength, the work [50] uses dimension reduction and Siamese finetuning; the work [67] adopts nullification and additive perturbation for differential privacy. The studies [37, 38, 40] apply adversarial learning to train the neural network encoder, aiming at negating the adversary's capability of reconstructing the original data or extracting private attributes. However, as discussed in §1, these existing approaches [14, 37, 38, 40, 50, 67] only counteract external eavesdroppers and do not consider the threat from the curious ISP. Because they jointly design the neural network partitions for masking and inference, they are not cascadable. In addition, as they do not impose maskers' heterogeneity, they are susceptible to the

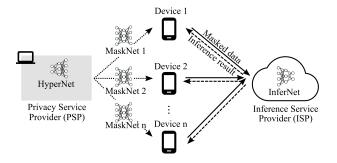


Figure 2: System model.

collusion between the external eavesdropper and any single data owner. We will show this in §3.2. Besides, they also do not consider fast generation of maskers. Therefore, PriMask differs from these existing approaches [14, 37, 38, 40, 50, 67] in all four design objectives stated in §1. The studies [23, 44] apply autoencoder to publish inertial measurement traces, where the encoder preserves a private attribute and the decoder's output tries to maintain the waveform of the original trace. However, the waveform of many sensing modalities (e.g., image and voice) are privacy-rich, where data publishing is ill-suited.

3 PROBLEM STATEMENT

3.1 System Overview and Threat Model

As illustrated in Fig. 2, we consider a system consisting of a cloudbased Inference Service Provider (ISP), many mobile devices that desire to use the ISP's service, and a Privacy Service Provider (PSP) that aims at enabling the mobiles to use the ISP's service with certain privacy preserved. The privacy notion will be defined in §3.2. We assume that the ISP uses a pre-trained deep neural network called InferNet to provide the inference service based on raw input data. InferNet can be large-scale and/or proprietary. Before PSP can serve the mobiles, it works with the ISP by following a protocol to train a neural network called HyperNet. The details of the training approach and the protocol are in §4. The mobiles that do not desire privacy preservation can send the raw data to ISP for inferencing InferNet. For each mobile that desires privacy preservation, the PSP inferences the HyperNet with a random seed to generate a small-scale neural network called MaskNet and releases it to the mobile. The MaskNet has identical input and output dimensions. The MaskNets used by the mobiles are identical in architecture but heterogeneous in parameters. When a mobile desires privacy preservation, it feeds the raw data to its MaskNet and sends the output (i.e., masked data) to the ISP. Then, the ISP feeds the masked data to InferNet and returns the result to the mobile. Each mobile should keep its MaskNet confidential.

PriMask's threat model has three aspects:

■ Honest-but-curious ISP: The honest-but-curious (also called semi-honest) adversary is a legitimate participant in a scheme who does not deviate from its function in the defined scheme but attempts to learn extra information from legitimately received messages [43, 48]. In this paper, we consider the honest-but-curious ISP. Specifically, the ISP honestly executes the InferNet and does

not tamper with the received data and the inference results. The ISP also honestly follows the protocol with the PSP to train the HyperNet. However, the ISP is curious about the private information contained in the data received from mobiles and aims at launching privacy attack.

- Potential collusion between mobiles and ISP: Collusion has been widely studied in the network economics, especially in the auction design [54, 71]. In 2016, a number of water tank suppliers were fined over £2.6 million for breaking competition law by collusion of fixing the price of certain tanks [1]. In cloud computing and cloud storage, user-server collusion is regarded as a main privacy concern against cloud service providers for searchable symmetric encryption (SSE) [24, 52, 69]. In this paper, we consider that some mobiles may collude with the ISP to find out other mobiles' privacy. Such colluding mobiles surrender their MaskNets to the ISP, which tries to launch privacy attack on non-colluding mobiles. In practice, the ISP may recruit such colluding mobiles by offering monetary benefits. The privacy preservation for such compromised mobiles becomes void. The case in which the ISP pretends mobiles to request MaskNets from the PSP is equivalent to colluding with mobiles.
- PSP trusted by mobiles and ISP: The trusted third party (TTP) performs important roles in cryptography [73, 78]. In this paper, we regard the PSP as the TTP. Specifically, the PSP honestly performs its role, aiming at ensuring the ISP's quality of service while protecting the privacy of the mobiles and ISP. Thus, the PSP is trusted by the mobiles. Note that, in spite of the trust, PSP shall not request the mobiles' inference data and the ISP's InferNet, which are their role-defining properties in the considered system. As a service provider, the PSP may gain monetary benefits from the ISP, since privacy-preserving mechanism motivates more users to use the cloud inference service.

3.2 Privacy Notation and Attacks

PriMask aims at preserving the non-colluding mobiles' privacy from the privacy attacks launched by the ISP solely or in collaboration with the colluding mobiles during the inference phase.

Adversary goal: After receiving the masked inference samples from the non-colluding mobiles, the ISP aims at either reconstructing the original inference samples, or extracting a certain private attribute from each masked sample. These two adversary goals are referred to as inversion attack and private attribute extraction. Data form confidentiality is an immediate and basic privacy requirement in many applications; private attributes are crucial for mobiles. Note that other privacy attacks (e.g., membership inference attack [49, 58], model extraction attacks [35, 58]) are possible but not the focus of this paper. The level of privacy protection can be measured by the average dissimilarity between the original and reconstructed samples and the accuracy of the extracted private attributes, respectively. In this paper, we adopt both mean squared error (MSE) and structural similarity index measure (SSIM) as the dissimilarity/similarity metric. Note that recent studies also consider the same privacy notions defined by inversion attack [11, 13, 26, 27, 38, 40] and private attribute extraction [23, 38, 40, 57, 62].




Figure 3: Inversion attack on MNIST dataset.

Now, we discuss the implementations of the privacy attacks after the ISP obtains the MaskNet. The discussions also explain Pri-Mask's system model presented in §3.1.

- *Inversion attack*: The study [26] presented an inversion attack approach using maximum likelihood estimation. Here we describe a training-based approach. Specifically, the ISP feeds many samples to the MaskNet and obtains the outputs to form a training dataset. Then, the ISP trains a neural network called InvNet that estimates the MaskNet's input from its output. The InvNet can use a mirrored architecture of the MaskNet. Now, we show the effectiveness of the inversion attack using the MNIST handwritten digit dataset [4]. The MaskNet is generated using our approach described in §4. It is a two-layer multilayer perceptron (MLP). The InvNet with a mirrored architecture is trained with MSE of the inversion as the loss function. Fig. 3 shows the original, masked, and reconstructed samples for two digits. The MaskNet can effectively mask the data. However, once the ISP obtains the used MaskNet, it can train the InvNet and reconstruct the original data to certain extents.
- Private attribute extraction: Once the ISP obtains the MaskNet, it can also train a neural network called ExtNet to extract a certain private attribute from the masked data. Specifically, the ISP can feed many samples with private attribute labels to the MaskNet. The MaskNet's outputs labeled with the corresponding private attributes form a training dataset that can be used to train ExtNet. As shown in our human activity recognition application (§5), once the ISP obtains the MaskNet, it can train the ExtNet to re-identify the user among 30 users with 63% accuracy.

The above privacy attack results give the following implications. First, the generation and release of MaskNets should be performed by the PSP. An authority or a certified organization can be the PSP. Moreover, as discussed in §1, a major cloud computing service provider can be the PSP to pass the same trustworthiness on to its small-business tenants that provide inference services. Second, the mobiles' MaskNets should not be identical. Otherwise, the ISP can launch effective privacy attacks on all mobiles once any one of them colludes with ISP. Third, the MaskNets and proprietary InferNet should be kept confidential to the ISP and PSP, respectively.

3.3 Other Threats

This section discusses other threats that are not addressed by Pri-Mask or irrelevant to PriMask. First, PriMask does not regard ISP's inference result as private information. CryptoNets [18] protects confidentiality of inference result since ISP can only obtain the homomorphically encrypted result. However, the homomorphic encryption of CryptoNets is still not practical for resource-constrained devices. CryptoNets is also not cascadable and requires a redesign

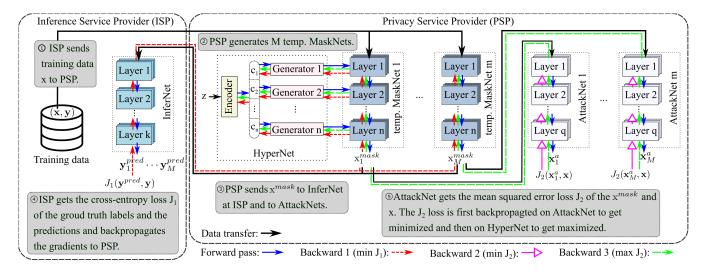


Figure 4: Proposed split adversarial learning (SAL) framework for training the HyperNet used to generate MaskNets. In SAL, the PSP needs unlabeled training data x, which can be from an open dataset or the ISP as illustrated in the figure.

of the InferNet. Second, PriMask does not consider the issue of preserving the privacy contained in the training data used by the ISP to pre-train the InferNet, because it is a separate problem and has been studied in literature (e.g., [32, 39, 47, 51, 59, 70]). Third, the private attribute extraction attack studied in [43] that requires the mobile to execute a maliciously designed deep neural network is irrelevant to PriMask. Specifically, the study [43] proposes an approach to train a privacy-leaking neural network that encodes a private attribute into the neural network's output. The mobile's privacy is compromised if the mobile executes the malicious neural network and transmits the output to a curious party. Differently, in PriMask, the mobile does not execute any maliciously designed neural network. Once the data is masked, the concerned private attribute is preserved. Thus, the attack method in [43] is irrelevant to this paper.

4 PRIMASK DESIGN & IMPLEMENTATION

This section is organized as follows. §4.1 presents the preliminary on HyperNet. §4.2 presents the split adversarial learning (SAL) framework for the HyperNet used to generate MaskNets. §4.3 presents the SAL protocol between the PSP and ISP. §4.4 discusses the generalizability and implementations of PriMask. §4.5 presents the results on MNIST as a simple case study.

4.1 Preliminary on HyperNet

HyperNet [22] is a neural network generating the parameters of the target neural network. In this paper, we use HyperNet to generate MaskNets. As illustrated in Fig. 4, the HyperNet consists of an *encoder* network and *n weight generator* networks, where the HyperNet's parameters $\phi = \{\phi_E, \phi_G\}$, ϕ_E denotes the encoder's parameters, ϕ_G denotes all generators' parameters. The encoder takes as input a random vector z sampled from a normal distribution $\mathcal{N}(0, \mathbf{I})$. The encoder maps z to n latent codes denoted by

 $\{c_i|i=1,2,\ldots,n\}$, which are then fed to n weight generators, respectively. Each weight generator outputs the parameters of a layer of the target neural network. The above process of inferencing the HyperNet, which is represented by $h(z;\phi)$, can complete in a short time. By repeating the process with different inputs z, many distinct neural networks can be generated. Such HyperNet-generated neural networks have been applied to detect out-of-distribution inputs [28] and adversarial examples [56], and assess the uncertainty on an inference sample [64, 68]. The training of HyperNet is addressed in the following subsections.

4.2 Split Adversarial Learning Framework

Fig. 4 illustrates the proposed SAL framework for training Hyper-Net to generate MaskNets. It integrates the principles of split learning [66] and adversarial learning [29]. It consists of four modules: InferNet at ISP, HyperNet and M AttackNets at PSP, and M temporary MaskNets generated by HyperNet. The M is a training hyperparameter that can be dynamically adjusted during training to accelerate convergence. For simplicity, we initially set M equal to the batch size. The AttackNets trained by the PSP form the adversary of the adversarial learning [29], which assists the PSP to train the HyperNet that can generate MaskNets more robust against the privacy attack launched by the ISP. Depending on the privacy protection goal (inversion attack or private attribute extraction), the AttackNet can be either InvNet or ExtNet. The core of SAL is the definitions of the training loss functions.

The notation used in this subsection is defined as follows. Denote by $\mathbf{x} = \{x_1, x_2, \dots, x_N\}$ the set of training samples, by $\mathbf{y} = \{y_1, y_2, \dots, y_N\}$ the corresponding class labels, and by $\mathbf{a} = \{a_1, a_2, \dots, a_N\}$ the corresponding private attribute labels, where N is the cardinality of the training dataset. Denote by $f_{\mathrm{Mask}}(\cdot; \theta_m)$ the m^{th} temporary MaskNet, where θ_m represents the parameters generated by the HyperNet, i.e., $\theta_m = h(\mathbf{z}_m; \phi)$. Denote by $f_{\mathrm{Inf}}(\cdot; \psi)$ the pretrained proprietary InferNet, where ψ represents the parameters

that are constant during SAL. Denote by $f_{\text{Att}}(\cdot; \xi_m)$ the m^{th} AttackNet, where ξ_m represents the parameters. During adversarial learning, the mth AttackNet is used as the adversary against the m^{th} temporary MaskNet. Denote by $J(y^{\text{pred}}, y)$ the cross-entropy loss function, where y and y^{pred} are the ground-truth and predicted labels. The cross-entropy loss function also admits privacy labels, i.e., $J(a^{pred}, a)$. Denote by $E(x^a, x)$ the MSE loss, where x and x^a are the original samples and those reconstructed by InvNet.

Now, we define the loss functions. When a batch of M HyperNetgenerated MaskNets are used, the ISP's quality of service is characterized by the following cross-entropy loss:

$$J_{1} = \frac{1}{M} \sum_{m=1}^{M} J\left(f_{\text{Inf}}\left(f_{\text{Mask}}\left(\mathbf{x}; h\left(\mathbf{z}_{m}; \boldsymbol{\phi}\right)\right); \boldsymbol{\psi}\right), \mathbf{y}\right). \tag{1}$$

Depending on the privacy protection goal, the effectiveness of PSP's *m*th AttackNet is characterized by the following loss:

$$J_{2,m}(\boldsymbol{\xi}_{m}) = \begin{cases} E\left(f_{\mathrm{Att}}\left(f_{\mathrm{Mask}}\left(\mathbf{x}; h\left(\mathbf{z}_{m}; \boldsymbol{\phi}\right)\right); \boldsymbol{\xi}_{m}\right), \mathbf{x}\right), \text{ for InvNet;} \\ J\left(f_{\mathrm{Att}}\left(f_{\mathrm{Mask}}\left(\mathbf{x}; h\left(\mathbf{z}_{m}; \boldsymbol{\phi}\right)\right); \boldsymbol{\xi}_{m}\right), \mathbf{a}\right), \text{ for ExtNet.} \end{cases}$$

The SAL workflow is as follows. First, HyperNet is trained to minimize J_1 , i.e., $\phi^* = \arg\min_{\phi} \mathbb{E}_{\mathbf{z}_m \sim \mathcal{N}(0, \mathbf{I}), \forall m \in [1, M]} [J_1]$. Then, each AttackNet is trained to minimize $J_{2,m}$ against the corresponding temporary HyperNet-generated MaskNet: $\boldsymbol{\xi}_m^* = \arg\min_{\boldsymbol{\xi}_m} J_{2,m}(\boldsymbol{\xi}_m)$ by step \boldsymbol{g} in Fig. 4. For the same mini-match, the PSP repeats the $\forall m \in [1, M]$. Lastly, the HyperNet is refined to achieve a multiobjective goal of minimizing J_1 and maximizing each $J_{2,m}(\xi_m^*)$, where the latter aims at defeating the privacy attack. We represent the multi-objective goal using a single composite loss function to direct the refinement of the HyperNet:

$$\phi^{**} = \arg\min_{\phi} \mathbb{E}_{z_{m} \sim \mathcal{N}(0, \mathbf{I})} \left[J_{1} - \frac{\lambda}{M} \sum_{m=1}^{M} J_{2, m}(\xi_{m}^{*}) \right], \quad (2)$$

where the adversarial learning factor λ balances the objectives of maintaining the ISP's quality of service and defeating the privacy attack. The λ can be used to tune the trade-off between the inference service quality and the privacy protection level. In §4.3, we will discuss how to set λ .

The existing studies [28, 65] also apply adversarial learning to train HyperNets, for approximating predictive distributions [28] or capturing complex policy distributions [65]. In these studies, a single distribution discriminator is used as the adversary of the adversarial learning. Differently, in PriMask's SAL, each temporary MaskNet has a separate AttackNet, which is consistent with the fact that the ISP can craft custom AttackNet for any obtained MaskNet.

Split Adversarial Learning Protocol

This section presents the protocol between ISP and PSP to implement SAL. To drive SAL, the PSP needs to feed unlabeled data samples X from the training dataset (X, Y) to the HyperNet-generated MaskNets. If the training dataset is not publicly available, the ISP transmits X (excluding Y) to the PSP, as illustrated by step 10 in Fig. 4. Then, ISP and PSP start training. In each loop of a training epoch, the SAL protocol has the following three phases.

(1) Updating HyperNet: The PSP samples a mini-batch x from X. On x, the PSP draws M random vectors $z_1, z_2, ..., z_M$ from $\mathcal{N}(0, I)$ and generates M MaskNets using the current HyperNet, as illustrated by step @ in Fig. 4. The masked mini-batch by the m^{th} MaskNet is denoted by $\mathbf{x}_m^{\mathrm{mask}}$. To compute the gradient of Eq. (1), the PSP sends $\{\mathbf{x}_1^{\mathrm{mask}}, \mathbf{x}_2^{\mathrm{mask}}, \dots, \mathbf{x}_m^{\mathrm{mask}}\}$ to the ISP, as illustrated by step 3 in Fig. 4. The ISP feeds the received masked data to the InferNet to obtain the predictions $\{y_1^{pred}, y_2^{pred}, \dots, y_M^{pred}\}$. Then, the ISP computes the cross-entropy loss J_1 for the mini-batch using the ground truth labels y and sends the backward gradients of $\{\mathbf{x}_1^{\mathrm{mask}}, \mathbf{x}_2^{\mathrm{mask}}, \ldots, \mathbf{x}_m^{\mathrm{mask}}\}$ to the PSP, as illustrated by step @ in Fig. 4. The InferNet's parameters remain unchanged during SAL; they are solely used to compute the backward gradients. Upon receiving the backward gradients, the PSP backpropagates them through the MaskNets without updating their parameters and then through the HyperNet to update its parameters ϕ for minimizing the cross-entropy loss J_1 .

- (2) Updating AttackNets: After updating ϕ on x, PSP enters the adversarial learning phase to update the M AttackNets. Specifically, the PSP regenerates M MaskNets using newly sampled random vectors $\{z_1, z_2, \dots, z_M\}$ and the latest ϕ . The masked minibatch x_m^{mask} produced by the m^{th} updated MaskNet is fed into the corresponding AttackNet, as illustrated by step 3 in Fig. 4. The MSE/cross-entropy loss is backpropagated to update the Attack-Nets' parameters $\{\xi_1, \xi_2, \dots, \xi_M\}$ to minimize $J_{2,m}$, as illustrated above process for multiple times to gain better AttackNets.
- (3) Refining HyperNet: The last phase on the current minibatch x is to refine the HyperNet according to the composite loss function in Eq. (2). Similar to Phase (1), the PSP sends the latest masked data samples $\{\mathbf{x}_1^{\mathrm{mask}}, \mathbf{x}_2^{\mathrm{mask}}, \dots, \mathbf{x}_m^{\mathrm{mask}}\}$ to the ISP and receives the backward gradients corresponding to the loss J_1 . The PSP also computes the backward gradients of the AttackNets corresponding to the losses $\{J_{2,1}, J_{2,2}, \dots, J_{2,M}\}$. PSP updates Hyper-Net's parameters ϕ according to Eq. (2).

The PSP repeats the above three phases on multiple mini-batches in the current training epoch. Once all the training samples are utilized in the current epoch, the PSP proceeds to the next epoch. Upon the completion of the training, the PSP is ready to serve the mobiles. Specifically, to respond to a mobile's service request, the PSP feeds a random vector z sampled from $\mathcal{N}(0, I)$ to the HyperNet to generate a MaskNet and releases it to the mobile.

Now, we discuss the setting of the adversarial learning factor λ . The setting of this factor λ is task-specific and may not transfer across inference tasks. The PSP may perform SAL for multiple rounds with different λ settings to train multiple HyperNets. For each SAL process, the PSP may measure the average test accuracy and the metric characterizing the effectiveness of the privacy attack (e.g., the average MSE of the inversion attack on noncolluding mobiles). Based on the validation on average test accuracy and estimation of the privacy attack, the PSP can publish a table of suitable λ settings and the associated test accuracy and privacy attack effectiveness metric. Each mobile may inform the PSP with its preferred λ setting and obtain a MaskNet generated by the PSP using the corresponding HyperNet. We generate the table of λ settings and corresponding metrics on MNIST in §4.5.

Table 1: PriMask applications and benchmark results including model sizes, training time (unit: minute), bandwidth usage (unit: Mb/s), communication volumes per sub-epoch and compute times (unit: millisecond).

Application	MNIST	HAR	UEC	DBR
Sensor	camera	IMU	multiple*	camera
Data type	28x28	time	one-shot	240x240
	image	series	tabular	image
Sample size	784	1,152	5	57,600
Private attribute	n/a	identity	location	identity
InferNet size (MB)	0.08	8.35	0.06	226.37
HyperNet size (MB)	12.64	113.01	0.20	3310
MaskNet size (MB)	0.20	1.76	0.003	54
HyperNet training [†]	70	95	10	~7200
Comm. vol. (MB)	7.58	11.13	0.04	556.89
Bandwidth Usage	3.375	0.69	0.04	0.875
MaskNet generation [†]	1.5	2.3	1.6	2130
MaskNet execution [‡]	0.011	1.33	0.03	42.02
MaskNet execution★	0.078	1.14	0.05	21.24

^{*}Light, microphone, air pressure, temperature.

4.4 Generalizability and Implementations

As SAL is agnostic to InferNet, PriMask can be applied to different inference tasks. In §4.5, we apply PriMask to a simple handwritten digit recognition task as a starting case study. In §5, §6, and §7, we apply PriMask to three mobile sensing tasks of human activity recognition (HAR), urban environment crowdsensing (UEC), and driver behavior recognition (DBR). As summarized in Table 1, the three applications have diverse sensing modalities, data types, and InferNet complexities. All these four applications use similar MaskNet and HyperNet architectures. Therefore, PriMask has good generalizability.

We use PyTorch [5] to implement the InferNets and HyperNets on workstation computers. We use PyTorch and PyTorch Mobile [6] to implement the on-device MaskNet-based data masking on Jetson Nano [3] running Ubuntu OS and Google Pixel4 smartphone running Android OS, respectively. Table 1 shows the sizes of the models used by PriMask and the compute overhead measurements for all the four applications. If no privacy protection is implemented, the mobile transmits raw inference data to the ISP. Thus, the computation overhead in Table 1 fully attributes to PriMask. The HyperNet training time is the average value over 10 rounds; the MaskNet generation and execution times are average values over 1,000 executions. For each application, the size of HyperNet is larger than the size of InferNet. As HyperNets are executed on PSP's serverclass computers, their large sizes are not a concern. The time for executing HyperNet to generate a MaskNet is at most 2.13 seconds. Executing MaskNet to mask a sample on Jetson Nano and Pixel4 just takes tens of milliseconds at most, representing low overheads. Note that the training of HyperNet involves communications between PSP and ISP. The maximum bandwidth usage of

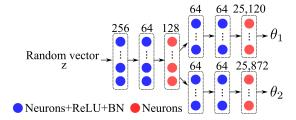


Figure 5: HyperNet architecture.

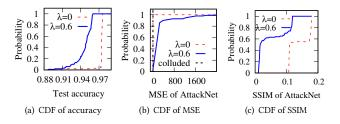


Figure 6: Impact of PriMask on MNIST test accuracy and privacy protection. λ is adversarial learning factor ($\lambda = 0$ means that adversarial learning is not enabled).

3.375 Mb/s is not a high overhead, especially in today's Wi-Fi/5G environments.

4.5 A Simple Case Study on MNIST

As the MNIST dataset facilitates visualization, we use it as a starting and simple case study. MNIST consists of 60,000 training samples and 10,000 testing samples. Each sample is a 28×28 image showing a handwritten digit. The pixel value is normalized to [0,1]. We design a convolutional neural network (CNN) as the InferNet. The CNN consists of two convolutional layers with max pooling, three dense layers with Rectified Linear Unit (ReLU) activation, and a softmax function to generate the classification result. The test accuracy of the InferNet on raw testing samples is 98.7%. The MaskNet adopts an MLP architecture with a single hidden layer consisting of 32 neurons. There are 25,120 trainable parameters between the input and hidden layers, and 25,872 trainable parameters between the hidden and output layers. Thus, HyperNet's output consists of two parts corresponding to the above two groups of parameters. Fig. 5 shows the HyperNet's architecture.

The training samples including labels are used by ISP to build InferNet. The training samples excluding labels are used by PSP to build HyperNet in collaboration with ISP according to the SAL protocol. To evaluate a MaskNet generated by HyperNet, we feed all test samples to the MaskNet-InferNet pipeline and measure the test accuracy. Since our focus is to understand the impact of MaskNet on the inference, there is no need to simulate the system by assigning disjoint portions of the test dataset to all mobiles. We follow this evaluation methodology throughout this paper.

Impact of PriMask on InferNet accuracy: We use the HyperNet to generate MaskNets for 100 mobiles. First, we evaluate the InferNet's test accuracies when the 100 MaskNets are used. Fig. 6(a)

[†]On two computers with i7-6850K CPUs and Quadro RTX 6000 GPUs.

[‡]On Jetson Nano's quad-core Cortex-A57 processor.

^{*}On Google Pixels 4's octa-core Qualcomm Snapdragon 855 processor.











(a) Original

(b) Masked (c) Inverted

(d) Masked

(e) Inverted

Figure 7: Original, masked, reconstructed samples. (b) and (d) show the masked sample while (c) and (e) show ISP's reconstructions with the smallest MSEs when adversarial learning factor λ is 0 and 0.6, respectively.

shows the cumulative distribution functions (CDFs) of test accuracies when the adversarial learning factor $\lambda = 0$ and $\lambda = 0.6$. When $\lambda = 0$, the adversarial learning of SAL is not enabled. In this case, the InferNet's test accuracies corresponding to the 100 MaskNets are mostly within (95.5%, 97.6%), with an average value of 97.2%. When $\lambda = 0.6$, the test accuracies are mostly within (91.5%, 95.9%), with an average value of 94.5%. Compared with the original test accuracy of 98.7%, PriMask results in average test accuracy losses of 1.5% and 4.2%, when the adversarial learning is disabled and enabled, respectively. We will show shortly that the adversarial learning enhances the privacy protection. Therefore, there is a trade-off between maintaining test accuracy and preserving privacy.

Resilience against mobile-ISP collusion: For this MNIST example, we only consider the privacy threat of inversion attack. Suppose one of the 100 mobiles colludes with ISP. We measure the MSEs and SSIMs of the inversion attack on the non-colluding mobiles. MSE and SSIM are complementary in characterizing the privacy loss caused by the inversion attack. MSE measures the average pixel-wise difference between the original and reconstructed samples. However, MSE falls short of characterizing their correlation. SSIM, which is a perceptual metric quantifying quality degradation of reconstructed image, captures the correlation. Fig. 6(b) shows the CDFs of the MSEs when $\lambda = 0$ and $\lambda = 0.6$. The vertical line in Fig. 6(b) shows the inversion MSE for the colluding mobile when $\lambda = 0$, which is 0.71. The inversion MSEs for the noncolluding mobiles are distributed from 0.76 to 1.25, larger than that for the colluding mobile. When adversarial learning is not adopted (i.e., $\lambda = 0$), the inversion MSEs for all the non-colluding mobiles are higher than that of the colluding mobile. When adversarial learning is adopted with $\lambda = 0.6$, the inversion MSEs of the noncolluding mobiles are dispersed in a much wider range of 1.77 to 2,630, larger than the MSEs when $\lambda = 0$. Fig. 6(c) shows the CDFs of SSIMs when $\lambda = 0$ and $\lambda = 0.6$. Note that the maximum value of SSIM is 1, indicating the highest structural similarity. From Fig. 6(c), the SSIMs when $\lambda = 0.6$ are smaller than those when $\lambda = 0$, suggesting that adversarial learning reduces the structural similarity. Fig. 7 shows the original and masked samples and the ISP's inversion results with the smallest MSE for a non-colluding mobile when $\lambda = 0$ and $\lambda = 0.6$. These samples show that adversarial learning is effective in counteracting the collusion-based inversion attack.

Comparison with PAN [40]: As discussed in §2, the existing neural network masking approaches [14, 37, 38, 40, 50, 67] have two basic differences from PriMask. First, they only address external eavesdroppers and do not consider curious ISP. Second, they are

Table 2: Comparison between PAN [40] and PriMask.

	Test accuracy percentiles (10%,90%)	Mean test accuracy	Median MSE of AttackNet
PAN	(0.92,0.99)	0.96	0.50
PriMask	(0.92,0.98)	0.95	1.77

Table 3: Setting of λ .

λ	Mean test accuracy	Median MSE of AttackNet
0.2	0.96	1.62
0.4	0.95	1.67
0.6	0.95	1.77
0.8	0.94	1.89

not cascadable since they apply custom designs for the InferNets. In this paper, we compare PriMask with Privacy Adversarial Network (PAN) [40] when the ISP is curious and colludes with a mobile. To enable the comparison, we set PAN's encoder's output dimension equal to the dimension of the MNIST samples. Table 2 shows the the statistics of test accuracy and median MSE achieved by the inversion attack under PAN and PriMask over 10 tests. The median MSEs achieved by the attack are 0.50 and 1.77 under PAN and PriMask, respectively. This suggests that, under PAN, the curious ISP can better reconstruct the inference samples. The test accuracy ranges under PAN and PriMask are similar. These results show that PAN provides weaker privacy protection. In §5.2.4, we further compare PAN and PriMask under the private attribution extraction attack.

Setting of λ : As discussed in §4.3, the PSP can perform SAL with different λ settings and validate them using a small validation dataset. Table 3 shows the λ setting versus test accuracy and MSE of the inversion attack. We only show the results when $\lambda = 0.2, 0.4, 0.6, 0.8$ since the training of adversarial learning is sensitive to the combination weights λ of multiple losses [21]. With the increase of λ , the mean test accuracy drops moderately while the mean MSE of AttackNet increases slightly. Note that with different λ settings, the converge speeds are different. The results shows that the PSP can perform SAL for different λ settings for heterogeneous users with different privacy budgets.

5 HUMAN ACTIVITY RECOGNITION

Human activity recognition (HAR) with the data from the inertial measurement units (IMUs) of a user's mobile is a basic building block of mobile sensing applications. However, IMU data may contain private information related to identity, gender, and age [17, 41]. In this section, we apply PriMask to an HAR system to counteract both the inversion attack and private attribute extraction.

5.1 HAR Dataset, InferNet, and HyperNet

We use a public dataset [8] collected from 30 human volunteers performing six types of daily activities (walking, walking upstairs, walking downstairs, sitting, standing, and laying). Each volunteer

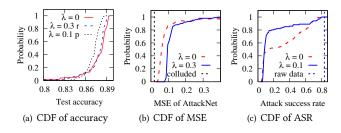


Figure 8: Impact of PriMask on HAR test accuracy and privacy protection. Legends denoted by 'r' and 'p' are for Hyper-Nets adversarially trained with inversion attack and private attribute extraction, respectively.

carried a waist-mounted smartphone for recording the accelerometer and gyroscope data. The recorded data include 3-axial linear acceleration with/without gravity and 3-axial angular velocity sampled at 50 sps. Thus, each record has nine components. The record traces are pre-processed by noise filters and then arranged in sliding windows of 2.56 seconds with 50% overlap. The trace within a window is referred to as a $data\ sample$. Thus, each data sample is a tensor sized $9\times1\times128$. Each data sample has an activity label. The dataset contains 10,299 data samples that are partitioned into the training and testing subsets by 7:3. Each data sample also has a volunteer identity label to indicate which volunteer that the sample was collected from. We regard the identity as the private attribute.

We design a CNN InferNet, consisting of two convolutional layers with max pooling, three dense layers with ReLU activation, and softmax function. The first convolutional layer admits a 1,152-dimensional vector flattened from the data sample tensor and applies 32 1×9 convolution filters. The second convolutional layer applies 64 1×9 filters. The three dense layers have 1,000, 500, and 6 neurons. To avoid overfitting, we adopt dropout on dense layers. The test accuracy of the trained InferNet on raw data is 92.5%.

The MaskNet adopts a two-layer MLP architecture. For both the input and output layers, the number of neurons is 1,152. The middle layer has 200 neurons. There are 230,600 trainable parameters between the input and middle layers, and 231,552 between the middle and output layers. The HyperNet adopts a similar architecture as shown in Fig. 5, with modifications on the number of neurons.

5.2 Evaluation Results for HAR

We train three HyperNets. For the first HyperNet, adversarial learning is disabled (i.e., $\lambda=0$). Therefore, this HyperNet is agnostic to the type of privacy attack. The other two HyperNets are adversarially trained to counteract the inversion attack (with $\lambda=0.3$) and private attribute extraction (with $\lambda=0.1$), respectively. By default, we use each HyperNet to generate 100 MaskNets for evaluation. We also generate 100,000 MaskNets to evaluate scalability of PriMask. Note that the scalability in this paper is in terms of the number of the generated MaskNets. The computational scalability of the ISP depends on the hardware specification of the ISP server and the concurrency of the service requests. The ISP can invest sufficient computational capacity to meet the demand.

Table 4: Statistics of InferNet's test accuracies across 100,000 MaskNets ($\lambda = 0.1$; AttackNet = ExtNet).

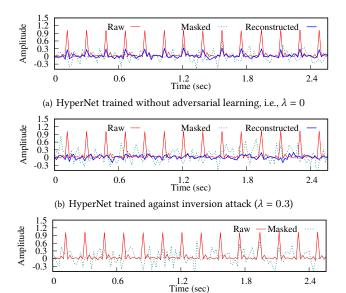
Post-generation validation	test accuracy range	mean
Not applied	(0.52, 0.90)	0.87
Applied	(0.80, 0.90)	0.88

5.2.1 Impact of PriMask on InferNet accuracy. Fig. 8(a) shows the CDF of the InferNet's test accuracy corresponding to the three HyperNets. The test accuracies are distributed within (80%, 90%). The average test accuracies for the three CDFs are 87.6%, 87.0%, 87.5%. Thus, on average, there are accuracy drops of 5% to 5.5%.

We further evaluate PriMask's scalability in terms of InferNet accuracy. We generate 100,000 MaskNets using the HyperNet adversarially trained against private attribute extraction with λ = 0.1. The first row of Table 4 summarizes InferNet's test accuracies across all MaskNets. The mean value of the test accuracies (i.e., 87%) remains at the same level as in Fig. 8(a). This result is supportive of PriMask's scalability in terms of InferNet accuracy. However, a few MaskNets lead to low InferNet accuracy of down to 52%. Less than 2% of all the MaskNets lead to InferNet accuracy lower than 80%. This suggests a long-tail distribution of InferNet's accuracies across the MaskNets. To avoid outlier MaskNets, we apply a post-generation validation process. Specifically, for each generated MaskNet, the PSP uses a small validation dataset and works with the ISP to measure the InferNet's test accuracy. The PSP regenerates the MaskNet until the InferNet's test accuracy exceeds a passing threshold. Only the validated MaskNets are released. The second row of Table 4 summarizes the results if the validation is applied, where PSP's validation dataset includes 100 samples and passing threshold is 80%. The average test accuracy increases to 88%.

5.2.2 Resilience against a single colluding mobile. We consider a system of 100 mobiles and one of them colludes with ISP. Fig. 8(b) shows the CDFs of MSEs achieved by InvNet for non-colluding mobiles when the HyperNet is trained without or with adversarial learning. The vertical line represents the inversion MSE (i.e., 0.02) for the colluding mobile when $\lambda = 0$. The MSEs for non-colluding mobiles are higher than that for the colluding mobile. In addition, when adversarial learning is applied, MSEs are larger.

Fig. 8(c) shows the CDF of the attack success rate (ASR), i.e., the accuracy of the extracted private attribute, achieved by ExtNet on raw IMU data and masked data from non-colluding mobiles. The two CDFs are results for the HyperNets with and without adversarial learning against ExtNet. The vertical line represents ASR on raw IMU data (i.e., 84%). Note that since the data samples are collected from 30 volunteers [8], the random guessing strategy yields an ASR of 1/30 = 3.3%. The 84% ASR suggests that the IMU data contains abundant information regarding user identity. When adversarial learning is applied, the CDF is higher than that without adversarial learning. This shows that adversarial learning is effective in reducing ASR. The average ASRs with and without adversarial learning are 28.3% and 17%, respectively. Although MaskNets under the setting of $\lambda = 0.1$ cannot reduce ASR to the random guessing level, they have already achieved significant reductions



(c) HyperNet trained against private attribute extraction ($\lambda = 0.1$)

Figure 9: Traces of raw and ISP's reconstructed data for the first axis of linear acceleration, as well as the first dimension of masked data for a certain non-colluding mobile. The ground truth human activity is standing.

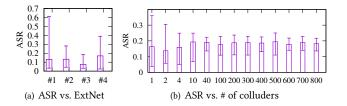


Figure 10: Impact of ISP's ExtNet architecture and number of colluding mobiles on ASR. In (a), ExtNet#1 is also the architecture used by PSP in SAL. Whiskers of an error bar represent maximum and minimum.

in ASR compared with the case without private attribute protection. By setting larger λ , the ASRs for non-colluding mobiles will further decrease. But InferNet's accuracy will decrease too.

The three subfigures of Fig. 9 show the traces of the raw and ISP's reconstructed data for the first axis of linear acceleration, and the first dimension of the masked data, for a certain non-colluding mobile adopting the three HyperNets, respectively. For linear acceleration, the peaks are salient features. From Fig. 9, the masked traces do not have salient peaks. In Fig. 9(a), without adversarial learning, the reconstructed trace still pronounces peaks at the same times of the original peaks. In Fig. 9(b), with adversarial learning, the reconstructed trace no longer pronounces peaks at the same times of the original peaks, suggesting better protection against inversion attack.

Next, we investigate the impact of the ExtNet architecture used by ISP on ASR of private attribute extraction. We consider a system

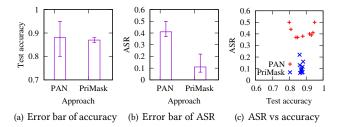


Figure 11: Comparison between PAN [40] and PriMask.

of 1,000 mobiles and one of them colludes with ISP. The HyperNet adversarially trained against ExtNet with $\lambda=0.1$ is used to generate MaskNets. We design four ExtNet architectures used by ISP, which are illustrated as:

- $\bullet \textit{ ExtNet#1: } C_{32}\text{-}C_{64}\text{-}D_{1664}\text{-}D_{1000}\text{-}D_{500}\text{-}D_{30}\text{-softmax}$
- *ExtNet#2*: C₃₂-C₆₄-C₁₂₈-D₁₁₅₂-D₅₀₀-D₃₀-softmax
- \bullet ExtNet#3: D₁₁₅₂-D₁₀₀-D₅₀-D₃₀-softmax
- \bullet ExtNet#4: D₁₁₅₂-D₅₀₀-D₁₀₀-D₃₀-softmax

where C_n represents a convolutional layer with n filters followed by max pooling, D_n represents a dense layer of n neurons with ReLU activation. The ExtNet#1 architecture is identical to that used by the PSP's adversarial learning. In Fig. 10(a), each error bar shows the average, maximum, minimum of the ASRs across the 999 non-colluding mobiles when ISP adopts a certain ExtNet architecture. No ExtNet architecture shows clear advantage for ISP in terms of average ASR. This suggests that the resilience against collusion is insensitive to the ExtNet architecture used by the ISP.

5.2.3 Resilience against multiple colluding mobiles. We consider a system of 1,000 mobiles and vary the number of mobiles colluding with ISP. For a certain set of colluding mobiles, to build the training dataset for constructing ExtNet, ISP feeds each original training sample to all colluding mobiles' MaskNets to obtain multiple samples for training ExtNet. Thus, the ISP's trained ExtNet is expected to address all colluding mobiles' MaskNets. Fig. 10(b) shows the error bars of non-colluding mobiles' ASRs versus the number of colluding mobiles. While the average ASR exhibits an increasing trend when the number of colluding mobiles is lower than 10, it becomes flat at around 20% when the number of colluding mobiles is up to 800. Recall that, without PriMask's protection, ASR is up to 84% (cf. §5.2.2). The above results suggest that PriMask is resilient to increase of colluding mobiles. Note that the range of ASR shows a decreasing trend with the number of colluding mobiles. This is partly due to decreasing number of non-colluding mobiles for generating the ASR statistics (i.e., minimum/maximum).

5.2.4 Comparison with PAN. In this experiment, we compare the resilience of PAN and PriMask against the private attribute extraction attack. Similar to §4.5, to enable the comparison, we adjust the encoder structure of PAN [40] such that the size of the encoded features equals the dimension of the raw data sample. Specifically, we design an encoder with two convolutional layers and the output size of 1152. We adopt a two-layer MLP for inference. ExtNet in PAN also adopts a similar two-layer MLP architecture. Fig. 11

shows the error bars of InferNet accuracy and ASR, as well as InferNet accuracy versus ASR under PAN and PriMask (privacy-utility trade-off points). For PAN, each data point corresponds to a setting of the Lagrangian multiplier λ_p , which affects the privacy protection level of PAN [40]. For PriMask, the trade-off data points correspond to the HyperNet-generated MaskNets. The trade-off points show that with the enhancement of privacy protection, the test accuracy under both PAN and PriMask drops gradually. However, from the results, PriMask achieves better privacy protection than PAN, subject to similar InferNet test accuracy.

6 URBAN ENVIRONMENT CROWDSENSING

We study the data [10] collected in a city-wide experiment that involves over 10,000 school students in our city to understand urban environment in a crowdsensing manner. In the experiment, each participant carries a wearable device on a neck lanyard which integrates several sensors to record the surrounding environment conditions of the participant. The sensor measurements are transmitted opportunistically to a central cloud portal through over 18,000 Wi-Fi hotspots deployed across our city. On this crowdsensing platform, we develop an urban environment crowdsensing (UEC) application that classifies the ambient conditions of participants and identifies those which may result in discomfort for human beings. We investigate the potential of location leakage and apply PriMask to protect participants' location privacy in such a circumstance.

6.1 Dataset, InferNet, ExtNet, and PriMask

The dataset consists of 640,000 samples. Each sample includes five sensor readings of light intensity, noise level, atmospheric pressure, ambient temperature, and body-reflected temperature. Each sample is geotagged using location information inferred from the wearable device's nearby Wi-Fi hotspots. To build the UEC application, we only use the five sensor readings. To investigate location privacy leakage, we study the correlation between the sensor readings and the geotags. The city-wide experiment collected geotags for ground truth only. After the privacy-preserving UEC application is developed and deployed, geotags are no longer needed.

The wearable device used in the experiment does not support the participants to key in their real-time comfort feelings. In fact, requesting the participants to continuously or frequently provide feedback is impractical. Thus, we follow several first principles to generate the ground truth information regarding the discomfort level of the environment condition. The procedure is as follows. First, we normalize each sensor reading to [0, 1]. Then, we apply the following three scoring functions on the normalized sensor readings to generate discomfort scores: $d_1(x) = x$, $d_2(x) = 1 - x$, and $d_3(x) = 4 \cdot (x - 0.5)^2$. As human discomfort in general increases with noise level, we apply $d_1(x)$ to score noise level. In the climate zone of our city, as low atmospheric pressure is in general positively correlated with human discomfort, we apply $d_2(x)$ to score atmospheric pressure. As the light intensity, ambient temperature, and body-reflected temperature should be in their respective proper ranges, we apply the quadratic function $d_3(x)$ with the minimum (i.e., the least discomfort) at x = 0.5 on them. Lastly, we sum up the five scores to obtain a final score to characterize the

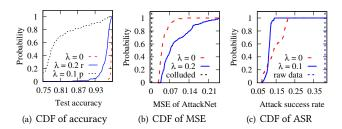


Figure 12: Impact of PriMask on UEC test accuracy and privacy protection. Legends denoted by 'r' and 'p' are for Hyper-Nets adversarially trained with inversion attack and privacy extraction.

overall human discomfort. The users with high discomfort scores may need attention and preventative actions.

We generate the private attribute labels as follows. First, we apply the k-means algorithm with k=10 to cluster the data's geotags into ten zones. We view the zone ID as the private attribute. However, the numbers of samples in the clusters are imbalanced. To simplify the presentation of the evaluation results, we re-sample the data to ensure class balance. The re-sampling generates a training dataset of 60,000 samples (i.e., 6,000 samples in each zone) and a testing dataset of 4,481 samples (i.e., about 448 samples in each zone)

Transmitting the participants' data to the cloud portal is preferred, because it supports various posterior data analytics including UEC. If raw data is transmitted, the scoring functions can be applied directly. However, to admit masked data, a regression InferNet is needed to approximate the sum of the scoring functions. We design an MLP with three hidden layers as the InferNet, which have 10, 20, and 10 neurons with ReLU activation. The output layer is a single neuron giving the predicted discomfort score. We still use the test accuracy to characterize the performance of the InferNet. Specifically, if the difference between the predicted score and the ground truth is less than 0.5 (i.e., 10% of the maximum discomfort score), we regard the prediction correct. The trained InferNet achieves a test accuracy of 99.2% on the raw test data.

Then, we train an ExtNet using the training data and the associated zone IDs. The ExtNet has two hidden layers, with 200 and 50 neurons using ReLU activation, respectively. It has an output layer with 10 neurons corresponding to the 10 zones. On the raw testing data, the ExtNet's ASR is 42%. As the strategy of randomly guessing the zone has 10% ASR only, the ExtNet's 42% ASR suggests that the sensor readings leak information regarding the participants' locations

The MaskNet is an MLP with a single hidden layer. The input, hidden, and output layers have five neurons each. The MaskNet has 60 trainable parameters. The HyperNet adopts a similar architecture as shown in Fig. 5, with minor modifications on the number of neurons for MaskNet compatibility.

6.2 Evaluation Results for UEC

We train three HyperNets with the following settings: 1) $\lambda=0$; 2) $\lambda=0.2$ against inversion attack; 3) $\lambda=0.1$ against private attribute extraction. Fig. 12(a) shows the CDFs of the test accuracies when the three HyperNets are used. The average test accuracy for

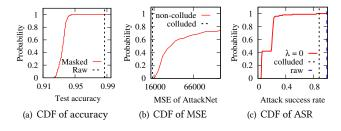


Figure 13: Impact of PriMask on DBR accuracy & privacy.

the first two HyperNets are 98.3% and 96.2%, respectively. Thus, compared with the test accuracy obtained on raw test data (i.e., 99.2%), there are 0.9% and 3% accuracy drops. When the third HyperNet is used, the average test accuracy drops to 80.1%. This is because $\lambda=0.1$ is an aggressive setting against private attribute extraction. We will explain this issue along with the achieved privacy protection strength shortly.

Suppose a mobile colludes with ISP. Fig. 12(b) shows the CDFs of inversion MSEs when the first and the second HyperNets are used. The adversarial learning improves resilience against inversion attack in the presence of collusion. Fig. 12(c) shows the CDFs of ASRs when the first and the third HyperNets are used. When no adversarial learning (i.e., $\lambda=0$) is applied, PriMask reduces ASR from the original 42% to 14.2% on average. As the 14.2% ASR is close to its lower bound of 10%, intuitively, more data utility will be sacrificed to further reduce ASR. Thus, when $\lambda=0.1$ that produces an average ASR of 11%, we observe significant test accuracy drops in Fig. 12(a). Smaller λ settings can restore the test accuracy, while the resulting average ASRs will be within (11%, 14.2%), which are satisfactory.

7 DRIVER BEHAVIOR RECOGNITION

In U.S., one in five car accidents is caused by a distracted driver [12]. Thus, using smartphone to detect driver's engagement in distracted behaviors is useful. To incentivize drivers' participation, the car insurance companies may provide premium discounts according to the monitoring results. To facilitate the design of driver behavior recognition (DBR), an insurance company initiated a competition [33] by providing a dataset of images captured in cars regarding drivers' behaviors. In this section, we train a CNN based on the dataset. From our implementation, the CNN is heavy (226 MB) and inappropriate for local execution on phones. If we run it in the cloud, transmitting the raw images to the cloud inevitably incurs privacy concerns. Thus, in this section, we apply PriMask to design privacy-preserving cloud-based DBR.

7.1 DBR Dataset and System Design

The dataset consists of 22,424 grayscale images, each sized 240×240 . Each sample has a driver behavior label (in 10 classes) and driver identity as a private attribute label (in 26 classes). Examples of the driver behavior include safe driving, drinking, etc. We partition the dataset into training samples and testing samples by 8:2.

DBR is a complex task. We implement a 32-layer CNN architecture described in [42]. Specifically, the CNN consists of 6 groups of




Figure 14: Original, masked, reconstructed samples. The inversion MSE for (d) is the smallest among all non-colluding mobiles, i.e., this example is the worst case for non-colluding mobiles. Only a priori global information of the dataset (e.g., rough contours of car window and driver) can be seen from reconstructed samples, which are not specific to a certain driver and thus not private. In fact, ISP can generate an image similar to (d) by averaging all training samples.

convolutional, ReLU, and batch normalization, max pooling, and dropout layers, followed by 3 dense layers with ReLU, batch normalization, and dropout. The CNN's test accuracy on raw testing samples is 98.46%. It consists of more than 59 million parameters and requires 226 MB memory space. Thus, this CNN is heavy for smartphones. Continuously running it on smartphone drains battery quickly. Thus, running it in the cloud is preferred. The overhead for the phone to transmit the images to the cloud is low. Assuming the phone records an image every five seconds and no image compression is applied, the phone only needs a bandwidth of 92 kbps to sustain the transmission, which is little for today's broadband cellular connectivity.

The MaskNet uses a two-layer MLP architecture. For both the input and output layers, the number of neurons is 57,600. The middle layer has 120 neurons. The MaskNet has 13.9 million parameters and requires 53.61 MB memory space. Thus, it is 7x smaller than InferNet in terms of memory usage. Moreover, MaskNet's dense layers require much less compute time than InferNet's convolutional layers. HyperNet architecture is similar to Fig. 5, with minor changes on neuron numbers for MaskNet compatibility.

7.2 Evaluation Results for DBR

We train a HyperNet with $\lambda=0$. As this HyperNet achieves good privacy preservation as shown shortly and adversarial learning often requires more training epochs, we omit adversarial learning. Fig. 13(a) shows CDF of the test accuracies corresponding to all MaskNets. The average accuracy is 93.4%. Compared with that on the raw data (i.e., 98.46%), there is a drop of 5.1% on average.

Suppose a mobile colludes with ISP. As shown in Fig. 13(b), the ISP achieves an inversion MSE of 14,069. This MSE is much larger than those seen for the MNIST example in $\S4.5$, because the MNIST and DBR samples have different pixel value ranges (i.e., [0,1] vs. [0,255]). Fig. 13(b) also shows the CDF of the inversion MSEs for the non-colluding mobiles. Such MSEs are distributed in a wide range from 16,429 to 556,000, with mean and median of 75,484 and 31,304, respectively. Fig. 14 shows an original sample in subfigure

(a), a non-colluding mobile's masked data in (b), and ISP's inversion results for two non-colluding mobiles in (c) and (d). The inversion MSEs of Fig. 14(c) and (d) are 28,886 and 16,429, which are smaller than the average MSE and the smallest MSE among the non-colluding mobiles, respectively. Thus, Fig. 14(d) is the worst case for the non-colluding mobiles. However, we cannot observe useful information specific to the original sample in Fig. 14(a). We can only observe *a priori* information that is applicable to the whole dataset, e.g., rough contours of a car window and a driver. Such *a priori* global information of the DBR application should not be viewed as a particular driver's privacy. In fact, the ISP can generate an image similar to Fig. 14(d) by averaging all training samples. The example shown in Fig. 14 suggests that the HyperNet achieves good privacy preservation against the inversion attack.

We also evaluate PriMask's resilience against private attribute extraction in the presence of collusion. ExtNet adopts the same architecture as InferNet, except that the last layer has 26 neurons corresponding to the volunteers. On raw data, ExtNet achieves 99.2% ASR. Fig. 13(c) shows the ASRs based on raw data and the colluding mobile's masked data (i.e., 84.4%), as well as CDF of ASRs for non-colluding mobiles. The mean ASR for non-colluding mobiles is 14.8%. Thus, PriMask significantly reduces the attack effectiveness.

8 DISCUSSIONS

Model and privacy leakage during SAL: Although this paper assumes that the PSP is trustworthy, we discuss whether model leakage can occur between PSP and ISP. First, we consider whether the static model extraction attacks [19, 34, 46] can be used by the PSP to exfoliate the ISP's InferNet. These attacks share a method of training a similar model without the private training data samples. However, the method requires that the attacker (i.e., the PSP in the current context) can query the static victim model (i.e., InferNet in the current context) and obtain the predicted labels. As the ISP in SAL does not release the predicted labels and only renders the gradients of masked training samples to the PSP, the attack method is not directly applicable. Second, we consider whether the inverted model extraction attack against split learning studied in [16] can be used by ISP to extract the PSP's HyperNet. The study [16] shows the possibility for the server to extract the client's model part using a coordinate gradient descent approach under the split learning scheme. For PriMask, since the temporary MaskNets as the clients' model parts are heterogeneous and dynamically generated by the PSP, whether the attack described in [16] can exfoliate the HyperNet remains an open problem. From the above discussions, the issue of model leakage between the ISP and PSP requires further research for better understanding. There is also a recent study [51] showing the training data leakage vulnerability during split learning, as we have discussed in §2. The threat model in [51] in the context of this paper is as follows: the ISP refrains from transmitting training data to the PSP and the PSP is curious about the privacy contained in ISP's training data. Differently, as highlighted in §3.1, this paper considers a PSP trusted by the ISP and thus does not consider protecting the privacy contained in ISP's training data against a curious PSP. Advancing PriMask to address a PSP that is not trusted by ISP is an interesting topic for future work.

Composite privacy threats: In this paper, we separately handle the inversion attack and private attribute extraction. The SAL method can be extended to jointly address multiple privacy attacks. Specifically, the composite loss function in Eq. (2) can incorporate multiple attack losses (i.e., inversion MSE and ASRs regarding multiple private attributes). During the adversarial learning phase, an InvNet and multiple ExtNets can be trained against a temporary MaskNet.

Validated privacy protection: In §5.2.1, we presented a post-generation validation process to check the quality of a generated MaskNet in terms of InferNet accuracy. Similarly, we can also check in terms of privacy protection against potential mobile-ISP collusion. Now, we use the private attribution extraction as an example to discuss this. We say two MaskNets are conflicting if the collusion between any of them and the ISP leads to ASR against the other MaskNet higher than a passing threshold. The ASR can be measured using a validation dataset and the two MaskNets' respective ExtNets trained by the PSP. When generating the $(n + 1)^{th}$ MaskNet, the PSP regenerates the candidate until it does not conflict with any of the previously released *n* MaskNets. Now, we analyze the computation complexity of the above validation process. Assume that the probability that any two freshly generated MaskNets are conflicting is p and the conflict statuses of any two MaskNet pairs are independent. Then, the expected number of generation processes needed for the (n + 1)th MaskNet is $\frac{1}{(1-p)^n}$. Although the validation process is not scalable in general due to the exponential complexity, it can support a large enough system depending on the needed level of privacy protection. For instance, for the HAR application, the ASR on the raw IMU data is 84%. By setting the ASR passing threshold to 58%, the validation process enables the system with PriMask to provide privacy protection that is validated and better than the system without PriMask. From our measurements, the corresponding conflict probability is about 0.01. As the time for generating an HAR MaskNet is 2.3 ms, if the tolerable validation time is one minute, the validation can support 1,011 mobiles.

Privacy guarantee: The neural network masking approach belongs to a broader category of instance encoding. The formal analysis in a recent study [11] has given the theoretical limits of instance encoding in protecting privacy under the notation defined by distinguishing attack. However, the privacy guarantee of instance encoding under the notations of inversion attack and private attribute extraction is still an open problem. Despite this uncertainty, instance encoding has been increasingly used in recent approaches for resource-constrained devices [14, 23, 38, 40, 44, 50, 67]. This can be due to the practical limitations of other two families of approaches despite their theoretical guarantees [11]: cryptographic techniques (including multiparty computation and homomorphic encryption) incurs high computation and communication overheads; differential privacy is typically achieved with high utility losses. Nevertheless, the theoretic limits of neural network masking against inversion attack and private attribute extraction deserve future research.

Distribution shift: The distribution shift between training dataset and testing dataset often generates impact on the test accuracy in machine learning. For the privacy-preserving propose, the distribution shift can also affect the attack success rate of ExtNet. Thus,

the privacy-utility trade-off points may change with the distribution shift. However, the detailed analysis on the impact is slightly out of the scope of this paper. We leave it as an open problem for exploring this issue.

9 CONCLUSION

This paper presented PriMask, a cascadable and collusion-resilient data masking approach for mobile devices to use the cloud inference services. In PriMask, the mobile only needs to execute a small-scale neural network called MaskNet to mask the inference data and then sends the result to the cloud. This helps preserve certain private information contained in the inference data. We design a split adversarial learning method to train a neural network used to generate MaskNet for many mobiles. The heterogeneity of MaskNets provides desirable resilience to the potential collusion between any mobile and the cloud. We apply PriMask to three mobile sensing tasks of human activity recognition, urban environment crowdsensing, and driver behavior recognition. The results show PriMask's good generalizability and effectiveness in preserving privacy while maintaining the cloud inference accuracy.

REFERENCES

- collusions. https://competitionandmarkets.blog.gov.uk/2018/10/08/. Accessed: 2022-09-30.
- [2] How to verify your business on google. https://support.google.com/business. Accessed: 2022-10-3.
- [3] Jetson nano. https://developer.nvidia.com/embedded.
- [4] Mnist. http://yann.lecun.com/exdb/mnist/.
- [5] Pytorch. https://pytorch.org/.
- [6] Pytorch mobile. https://pytorch.org/mobile/home/.
- [7] Sharif Abuadbba, Kyuyeon Kim, Minki Kim, Chandra Thapa, Seyit A. Camtepe, Yansong Gao, Hyoungshick Kim, and Surya Nepal. Can we use split learning on 1d cnn models for privacy preserving training? In Proceedings of the 15th ACM Asia Conference on Computer and Communications Security, ASIA CCS '20, page 305–318, New York, NY, USA, 2020. Association for Computing Machinery.
- [8] Davide Anguita, Alessandro Ghio, Luca Oneto, Xavier Parra, and Jorge Luis Reyes-Ortiz. A public domain dataset for human activity recognition using smartphones. In European Symposium on Artificial Neural Networks (ESANN), 2013.
- [9] Keith Bonawitz, Vladimir Ivanov, Ben Kreuter, Antonio Marcedone, H Brendan McMahan, Sarvar Patel, Daniel Ramage, Aaron Segal, and Karn Seth. Practical secure aggregation for privacy-preserving machine learning. In ACM SIGSAC Conference on Computer and Communications Security (CCS), pages 1175–1191. ACM, 2017.
- [10] Chu Cao, Zhidan Liu, Mo Li, Wenqiang Wang, and Zheng Qin. Walkway discovery from large scale crowdsensing. In 2018 17th ACM/IEEE International Conference on Information Processing in Sensor Networks (IPSN), pages 13–24. IEEE, 2018.
- [11] Nicholas Carlini, Samuel Deng, Sanjam Garg, Somesh Jha, Saeed Mahloujifar, Mohammad Mahmoody, Abhradeep Thakurta, and Florian Tramèr. Is private learning possible with instance encoding? In IEEE Symposium on Security and Privacy (Oakland), pages 410–427. IEEE, 2021.
- [12] CDC. Distracted driving. https://www.cdc.gov/motorvehiclesafety/distracted_driving.
- [13] Si Chen, Ruoxi Jia, and Guo-Jun Qi. Improved techniques for model inversion attacks, 2020.
- [14] Jianfeng Chi, Emmanuel Owusu, Xuwang Yin, Tong Yu, William Chan, Patrick Tague, and Yuan Tian. Privacy partitioning: Protecting user data during the deep learning inference phase. arXiv preprint arXiv:1812.02863, 2018.
- [15] Jeffrey Dean, Greg Corrado, Rajat Monga, Kai Chen, Matthieu Devin, Mark Mao, Andrew Senior, Paul Tucker, Ke Yang, Quoc V Le, and Marc'Aurelio Ranzato. Large scale distributed deep networks. In Advances in Neural Information Processing Systems (NIPS), pages 1223–1231, 2012.
- [16] Ege Erdogan, Alptekin Kupcu, and A Ercument Cicek. Unsplit: Data-oblivious model inversion, model stealing, and label inference attacks against split learning. arXiv preprint arXiv:2108.09033, 2021.
- [17] Giuseppe Garofalo, Enrique Argones Rúa, Davy Preuveneers, Wouter Joosen, et al. A systematic comparison of age and gender prediction on imu sensorbased gait traces. Sensors, 19(13):2945, 2019.

- [18] Ran Gilad-Bachrach, Nathan Dowlin, Kim Laine, Kristin Lauter, Michael Naehrig, and John Wernsing. Cryptonets: Applying neural networks to encrypted data with high throughput and accuracy. In *International Conference* on Machine Learning (ICML), pages 201–210, 2016.
- [19] Xueluan Gong, Yanjiao Chen, Wenbin Yang, Guanghao Mei, and Qian Wang. Inversenet: Augmenting model extraction attacks with training data inversion.
- [20] Thore Graepel, Kristin Lauter, and Michael Naehrig. Ml confidential: Machine learning on encrypted data. In *International Conference on Information Security* and Cryptology (ICISC), pages 1–21. Springer, 2012.
- [21] Rick Groenendijk, Sezer Karaoglu, Theo Gevers, and Thomas Mensink. Multiloss weighting with coefficient of variations. In Proceedings of the IEEE/CVF winter conference on applications of computer vision, pages 1469–1478, 2021.
- [22] David Ha, Andrew Dai, and Quoc V Le. Hypernetworks. arXiv preprint arXiv:1609.09106, 2016.
- [23] Omid Hajihassnai, Omid Ardakanian, and Hamzeh Khazaei. Obscurenet: Learning attribute-invariant latent representation for anonymizing sensor data. In International Conference on Internet-of-Things Design and Implementation (IoTDI), 2001.
- [24] Ariel Hamlin, Abhi Shelat, Mor Weiss, and Daniel Wichs. Multi-key searchable encryption, revisited. In IACR international workshop on public key cryptography, pages 95–124. Springer, 2018.
- [25] Jihun Hamm, Adam C Champion, Guoxing Chen, Mikhail Belkin, and Dong Xuan. Crowd-ml: A privacy-preserving learning framework for a crowd of smart devices. In *International Conference on Distributed Computing Systems (ICDCS)*, pages 11–20. IEEE, 2015.
- [26] Zecheng He, Tianwei Zhang, and Ruby B Lee. Model inversion attacks against collaborative inference. In Annual Computer Security Applications Conference (ACSAC), pages 148–162, 2019.
- [27] Zecheng He, Tianwei Zhang, and Ruby B Lee. Attacking and protecting data privacy in edge-cloud collaborative inference systems. IEEE Internet of Things Journal, 8(12):9706-9716, 2020.
- [28] Christian Henning, Johannes von Oswald, João Sacramento, Simone Carlo Surace, Jean-Pascal Pfister, and Benjamin F Grewe. Approximating the predictive distribution via adversarially-trained hypernetworks. 2018.
- [29] Ling Huang, Anthony D Joseph, Blaine Nelson, Benjamin IP Rubinstein, and J Doug Tygar. Adversarial machine learning. In The 4th ACM workshop on Security and artificial intelligence (AISec), pages 43-58, 2011.
- [30] Andrey Ignatov, Radu Timofte, William Chou, Ke Wang, Max Wu, Tim Hartley, and Luc Van Gool. Ai benchmark: Running deep neural networks on android smartphones. In The European Conference on Computer Vision (ECCV) Workshops.
- [31] Doaa Kareem Jasim and Sattar B Sadkhan. The eavesdropping attack on security tradeoff for cognitive radio networks. In 2021 4th International Iraqi Conference on Engineering Technology and Their Applications (IICETA), pages 223–229. IEEE, 2021.
- [32] Linshan Jiang, Rui Tan, Xin Lou, and Guosheng Lin. On lightweight privacypreserving collaborative learning for internet-of-things objects. In International Conference on Internet of Things Design and Implementation (IoTDI), pages 70–81, 2019
- [33] Kaggle. https://www.kaggle.com/c/state-farm-distracted-driver-detection.
- [34] Sanjay Kariyappa, Atul Prakash, and Moinuddin K Qureshi. Maze: Data-free model stealing attack using zeroth-order gradient estimation. In Proceedings of the IEEE/CVF Conference on Computer Vision and Pattern Recognition, pages 13814–13823, 2021.
- [35] Kalpesh Krishna, Gaurav Singh Tomar, Ankur P Parikh, Nicolas Papernot, and Mohit Iyyer. Thieves on sesame street! model extraction of bert-based apis. arXiv preprint arXiv:1910.12366, 2019.
- [36] Nicholas D Lane and Petko Georgiev. Can deep learning revolutionize mobile sensing? In The 16th International Workshop on Mobile Computing Systems and Applications (HotMobile), pages 117–122, 2015.
- [37] Ang Li, Yixiao Duan, Huanrui Yang, Yiran Chen, and Jianlei Yang. Tiprdc: task-independent privacy-respecting data crowdsourcing framework for deep learning with anonymized intermediate representations. In Proceedings of the 26th ACM SIGKDD International Conference on Knowledge Discovery & Data Mining, pages 824–832, 2020.
- [38] Ang Li, Jiayi Guo, Huanrui Yang, Flora D Salim, and Yiran Chen. Deepobfuscator: Obfuscating intermediate representations with privacy-preserving adversarial learning on smartphones. In International Conference on Internet-of-Things Design and Implementation (IoTDI), pages 28–39, 2021.
- [39] Bin Liu, Yurong Jiang, Fei Sha, and Ramesh Govindan. Cloud-enabled privacypreserving collaborative learning for mobile sensing. In ACM Conference on Embedded Networked Sensor Systems (SenSys), 2012.
- [40] Sicong Liu, Junzhao Du, Anshumali Shrivastava, and Lin Zhong. Privacy adversarial network: representation learning for mobile data privacy. Proceedings of the ACM on Interactive, Mobile, Wearable and Ubiquitous Technologies, 3(4):1–18, 2019.
- [41] Jiwen Lu, Gang Wang, and Pierre Moulin. Human identity and gender recognition from gait sequences with arbitrary walking directions. IEEE Transactions on information Forensics and Security, 9(1):51–61, 2013.

- [42] Mohammad Maheer. Python notebook using data from state farm distracted driver detection. https://www.kaggle.com/maheer/driver-distraction/notebook.
- [43] Mohammad Malekzadeh, Anastasia Borovykh, and Deniz Gündüz. Honest-butcurious nets: Sensitive attributes of private inputs can be secretly coded into the classifiers' outputs. In Proceedings of the 2021 ACM SIGSAC Conference on Computer and Communications Security, pages 825–844, 2021.
- [44] Mohammad Malekzadeh, Richard G Clegg, Andrea Cavallaro, and Hamed Haddadi. Mobile sensor data anonymization. In International conference on internet of things design and implementation (IoTDI), pages 49–58, 2019.
- [45] Brendan McMahan, Eider Moore, Daniel Ramage, Seth Hampson, and Blaise Aguera y Arcas. Communication-efficient learning of deep networks from decentralized data. In *International Conference on Artificial intelligence and sta*tistics (AISTATS), pages 1273–1282. PMLR, 2017.
- [46] Takayuki Miura, Satoshi Hasegawa, and Toshiki Shibahara. Megex: Data-free model extraction attack against gradient-based explainable ai. arXiv preprint arXiv:2107.08909, 2021.
- [47] Fan Mo, Hamed Haddadi, Kleomenis Katevas, Eduard Marin, Diego Perino, and Nicolas Kourtellis. Ppfl: privacy-preserving federated learning with trusted execution environments. In The 19th Annual International Conference on Mobile Systems, Applications, and Services (MobiSys), 2021.
- [48] Arup Mondal, Yash More, Prashanthi Ramachandran, Priyam Panda, Harpreet Virk, and Debayan Gupta. Scotch: an efficient secure computation framework for secure aggregation. arXiv preprint arXiv:2201.07730, 2022.
- [49] Milad Nasr, Reza Shokri, and Amir Houmansadr. Comprehensive privacy analysis of deep learning: Passive and active white-box inference attacks against centralized and federated learning. In 2019 IEEE symposium on security and privacy (SP), pages 739–753. IEEE, 2019.
- [50] Seyed Ali Osia, Ali Shahin Shamsabadi, Ali Taheri, Kleomenis Katevas, Sina Sajadmanesh, Hamid R Rabiee, Nicholas D Lane, and Hamed Haddadi. A hybrid deep learning architecture for privacy-preserving mobile analytics. IEEE Internet of Things Journal, May 2020.
- [51] Dario Pasquini, Giuseppe Ateniese, and Massimo Bernaschi. Unleashing the tiger: Inference attacks on split learning. In Proceedings of the 2021 ACM SIGSAC Conference on Computer and Communications Security, pages 2113–2129, 2021.
- [52] Sarvar Patel, Giuseppe Persiano, and Kevin Yeo. Symmetric searchable encryption with sharing and unsharing. In European Symposium on Research in Computer Security, pages 207–227. Springer, 2018.
- [53] TOMM Peake. Eavesdropping in communication. Animal communication networks, pages 13–37, 2005.
- [54] Martin Pesendorfer. A study of collusion in first-price auctions. The Review of Economic Studies. 67(3):381–411, 2000.
- [55] Yinian Qi and Mikhail J Atallah. Efficient privacy-preserving k-nearest neighbor search. In International Conference on Distributed Computing Systems (ICDCS), pages 311–319. IEEE, 2008.
- [56] Neale Ratzlaff and Li Fuxin. Hypergan: A generative model for diverse, performant neural networks. In *International Conference on Machine Learning (ICML)*, pages 5361–5369. PMLR, 2019.
- [57] Aria Rezaei, Chaowei Xiao, Jie Gao, Bo Li, and Sirajum Munir. Application-driven privacy-preserving data publishing with correlated attributes. In International Conference on Embedded Wireless Systems and Networks (EWSN), pages 91–102, 2021.
- [58] Maria Rigaki and Sebastian Garcia. A survey of privacy attacks in machine learning. arXiv preprint arXiv:2007.07646, 2020.
- [59] Yiran Shen, Chengwen Luo, Dan Yin, Hongkai Wen, Rus Daniela, and Wen Hu. Privacy-preserving sparse representation classification in cloud-enabled mobile applications. *Computer Networks*, 133:59–72, 2018.
- [60] Reza Shokri and Vitaly Shmatikov. Privacy-preserving deep learning. In ACM Conference on Computer and Communications Security (CCS), pages 1310–1321.

- ACM, 2015.
- [61] Abhishek Singh, Ayush Chopra, Ethan Garza, Emily Zhang, Praneeth Vepakomma, Vivek Sharma, and Ramesh Raskar. Disco: Dynamic and invariant sensitive channel obfuscation for deep neural networks. In Proceedings of the IEEE/CVF Conference on Computer Vision and Pattern Recognition, pages 12125– 12135, 2021.
- [62] Congzheng Song and Vitaly Shmatikov. Overlearning reveals sensitive attributes. arXiv preprint arXiv:1905.11742, 2019.
- [63] Emma Strubell, Ananya Ganesh, and Andrew McCallum. Energy and policy considerations for deep learning in nlp. arXiv preprint arXiv:1906.02243, 2019.
- [64] Shaolin Su, Qingsen Yan, Yu Zhu, Cheng Zhang, Xin Ge, Jinqiu Sun, and Yanning Zhang. Blindly assess image quality in the wild guided by a self-adaptive hyper network. In IEEE/CVF Conference on Computer Vision and Pattern Recognition (CVPR), pages 3667–3676, 2020.
- [65] Shi Yuan Tang, Athirai A Irissappane, Frans A Oliehoek, and Jie Zhang. Learning complex policy distribution with cem guided adversarial hypernetwork. In Proceedings of the 20th International Conference on Autonomous Agents and MultiAgent Systems, pages 1308–1316, 2021.
- [66] Praneeth Vepakomma, Otkrist Gupta, Tristan Swedish, and Ramesh Raskar. Split learning for health: Distributed deep learning without sharing raw patient data. arXiv preprint arXiv:1812.00564, 2018.
- [67] Ji Wang, Jianguo Zhang, Weidong Bao, Xiaomin Zhu, Bokai Cao, and Philip S Yu. Not just privacy: Improving performance of private deep learning in mobile cloud. In ACM SIGKDD Conference on Knowledge Discovery and Data Mining (KDD), pages 2407–2416. ACM, 2018.
- [68] Kuan-Chieh Wang, Paul Vicol, James Lucas, Li Gu, Roger Grosse, and Richard Zemel. Adversarial distillation of bayesian neural network posteriors. In *International Conference on Machine Learning (ICML)*, pages 5190–5199. PMLR, 2018.
- [69] Yun Wang and Dimitrios Papadopoulos. Multi-user collusion-resistant searchable encryption with optimal search time. In Proceedings of the 2021 ACM Asia Conference on Computer and Communications Security, pages 252–264, 2021.
- [70] Kang Wei, Jun Li, Ming Ding, Chuan Ma, Howard H Yang, Farhad Farokhi, Shi Jin, Tony QS Quek, and H Vincent Poor. Federated learning with differential privacy: Algorithms and performance analysis. IEEE Transactions on Information Forensics and Security, 15:3454–3469, 2020.
- [71] Shuangke Wu, Yanjiao Chen, Qian Wang, Minghui Li, Cong Wang, and Xiangyang Luo. Cream: A smart contract enabled collusion-resistant e-auction. IEEE Transactions on Information Forensics and Security, 14(7):1687–1701, 2018.
- [72] Dixing Xu, Mengyao Zheng, Linshan Jiang, Chaojie Gu, Rui Tan, and Peng Cheng. Lightweight and unobtrusive data obfuscation at iot edge for remote inference. *IEEE Internet of Things Journal*, 7(10):9540–9551, 2020.
- [73] Runhua Xu and James Joshi. Trustworthy and transparent third-party authority. ACM Transactions on Internet Technology (TOIT), 20(4):1–23, 2020.
- [74] Xiaoyu Xu, Hao Hu, Yuling Liu, Jinglei Tan, Hongqi Zhang, and Haotian Song. Moving target defense of routing randomization with deep reinforcement learning against eavesdropping attack. Digital Communications and Networks, 2022.
- [75] Shuochao Yao, Yiran Zhao, Huajie Shao, ShengZhong Liu, Dongxin Liu, Lu Su, and Tarek Abdelzaher. Fastdeepiot: Towards understanding and optimizing neural network execution time on mobile and embedded devices. In ACM Conference on Embedded Networked Sensor Systems (SenSys), 2018.
- [76] Justin Zhijun Zhan, LiWu Chang, and Stan Matwin. Privacy preserving knearest neighbor classification. *International Journal of Network Security*, 1(1), 2005.
- [77] Martin Zinkevich, Markus Weimer, Lihong Li, and Alex J Smola. Parallelized stochastic gradient descent. In Advances in Neural Information Processing Systems (NIPS), pages 2595–2603, 2010.
- [78] Dimitrios Zissis, Dimitrios Lekkas, and Panayiotis Koutsabasis. Cryptographic dysfunctionality-a survey on user perceptions of digital certificates. In Global Security, Safety and Sustainability & e-Democracy, pages 80–87. Springer, 2011.