# VieCap4H - VLSP 2021: ObjectAoA - Enhancing performance of Object Relation Transformer with Attention on Attention for Vietnamese image captioning

Nghia Hieu Nguyen<sup>1,2</sup>, Duong T.D. Vo<sup>1,2</sup>, Minh-Quan Ha<sup>1,2</sup>

<sup>1</sup>University of Information Technology, Ho Chi Minh City, Vietnam <sup>2</sup>Vietnam National University, Ho Chi Minh City, Vietnam

## Abstract

Image captioning is currently a challenging task that requires the ability to both understand visual information and use human language to describe this visual information in the image. In this paper, we propose an efficient way to improve the image understanding ability of transformer-based method by extending Object Relation Transformer architecture with Attention on Attention mechanism. Experiments on the VieCap4H dataset show that our proposed method significantly outperforms its original structure on both the public test and private test of the Image Captioning shared task held by VLSP.

Keywords: Vietnamese image captioning, Transformer

#### 1. Introduction

Image captioning is first introduced with the release of Flickr8k dataset [1]. This task has many practical applications: it can be used as a feature for automatically generating alternative text for images in social media applications; or can be used as a function in support devices for visually impaired people. Moreover, results from image captioning researches can be inherited to propose novel methods for visual question answering tasks. Regardless of its helpful application, image captioning is still challenging as it requires the model to understand visual features provided by the images and exploit the linguistic features of human language to describe the content of images.

Some early approaches tackled this task by using the combination of Convolutional Neural Network (CNN) to learn visual features from images and Recurrent Neural Network (RNN) to learn linguistic features from captions. With the advance of attention mechanisms, deep learning models can generate more accurate captions for images by adding attention features in their RNN structure [2, 3] or using Transformer structure [4] instead of RNN structure [5, 6, 7, 8].

Although the improvement in linguistic aspect of captions generated from recently

<sup>\*</sup> Corresponding author. Email.: 19520178@gm.uit.edu.vn

novel state-of-the-art models, these captions still have some drawbacks. Their meanings are somewhat general, in which a class of similar images can be given exactly the same caption. Moreover, considering more about captions, most of them describe the overall context in images, not go deeper into the details. These drawbacks draw a large challenge for image captioning models, requiring them to focus their attention on main objects in images and exploit more the human linguistic aspect to make better captions. To this end, Bottom-up Attention mechanism [9] is proposed to make deep learning model focus better on meaningful objects in the images, leaving the research community the opportunity to explore and propose the structure which can effectively use these attention-worthy visual features to learn how to make better captions.

Based on the work of [9], many attention architectures were proposed to enhance the deep learning model to generate more meaningful captions [7, 6, 8]. These respectively methods novel achieved state-of-the-art (SOTA) results on the MS COCO dataset [10]. Although there are many mechanisms proposed in encoder layers of transformer-based methods to enhance image understanding ability, there is no work exploring how we can use these mechanisms together effectively. Hence in this work, we introduce a novel architecture which effectively uses together the two SOTA approaches proposed by [7] and [5].

# 2. Related works

Vinyals et al. proposed the early approach, Show and Tell [3], for image captioning

task by using CNN for learning features from images, then using RNN to learn how to make captions from learned visual features. Xu et al. improved the Show and Tell model [2] by expanding its RNN structure with attention mechanisms [11, 12]. After analysing visual aspect of captioning models, [9] proposed another attention stage at visual extraction module of image caption models, called Bottom-up attention instead of using grid features. Recently, Vaswani et al. [4] proposed Transformer architecture which have become the new research trend for the natural language processing (NLP) To take into account the community. advantage of Transformer architecture for linguistic aspect of captioning models, he et al. [6] proposed replacing RNN structure and its attention with transformer-based architecture. Huang et al. [7] discovered that the information returned from attention layer of transformer lack correlation with the information from the input, so they proposed another attention stage for Transformer architecture, called Attention on Attention (AoA). Herdade et al. [5] enhanced the attention module in transformer structure by proposing geometric attention mechanisms to make better understanding of visual features, so introduce a novel method called Object Relation Transformer. All the three transformer-based approaches, Image Transformer, AoA, and Object Relation Transformer, respectively achieved SOTA results on MS COCO dataset [10].

For image captioning tasks in Vietnamese, there are quite limited works and experiments on Vietnamese. Recently, the first qualified image captioning dataset for Vietnamese

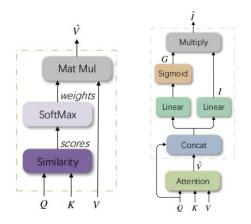


Fig. 1. cross-attention (left) and AoA (right)

UIT-ViIC [13] has been introduced to the research community. At the same time, [14] published the first experiment for image captioning task in Vietnamese, but their approach was too trivial. They used machine translating models to translate caption from MS COCO dataset into Vietnamese then evaluated image captioning models on these captions, which have many drawbacks as analysed by [13].

#### 3. Transformer-based methods

In this section, we briefly review the two SOTA transformer-based methods: Attention on Attention Network and Object Relation Transformer. Relied on the ideas of these methods, we then propose the novel approach (section 4) and analyse our proposed methods compared with its original architecture on both the UIT-ViIC dataset [13] and the vieCap4H dataset [15] (section 5).

#### 3.1. Attention on Attention (AoA)

Original cross-attention mechanism in transformer [4] (figure 1) forms the attention

weight matrix as:

$$\Omega_A = \frac{QK^T}{\sqrt{d_k}}$$

then the output of the attention layer is

$$f_{att}(Q, K, V) = Softmax(\Omega_A)V$$

where  $Q \in \mathbb{R}^{seq \times d_q}, K \in \mathbb{R}^{seq \times d_k}, V \in \mathbb{R}^{seq \times d_v}$  are the three input vectors of attention layer. Huang et al. [7] observed that the output weights can have low correlation with the input vectors as not all parts from captions have its correspondences in images. Therefore, we do not need to pay any attention at visual features for such these parts. To this end, they proposed to use additional linear layers as extended attention stage to ensure strong relation between the output of attention layer and the input vectors, reformulated the output of the attention layer as:

$$AoA(Q, K, V) = \sigma(G(Q, K, V)) \odot I(Q, K, V)$$

where

$$G(Q, K, V) = W_q^g Q + W_v^g f_{att}(Q, K, V) + b^g$$
$$I(Q, K, V) = W_a^i Q + W_v^i f_{att}(Q, K, V) + b^i$$

# 3.2. Object Relation Transformer (ORT)

Inherited the advantage of Bottom-up attention [9], [5] proposed to use additionally box coordinates achieved from RPN layer of FasterRCNN [16] to enhance the visual information from images. Given  $Q \in \mathbb{R}^{seq \times d_q}, K \in \mathbb{R}^{seq \times d_k}, V \in \mathbb{R}^{seq \times d_v}$  the three input vectors of attention layer, the attention weights are calculated as:

$$\Omega_A = \frac{QK^T}{\sqrt{d_k}}$$

The relative position of object *m* to object *n* in an image is represented as a 4-dimension vector:

$$\lambda = \lambda(m, n) = (log(t_x), log(t_y), t_w, t_h)$$

.

where:

$$t_{x} = \frac{|x_{m} - x_{n}|}{w_{m}}$$
$$t_{y} = \frac{|y_{m} - y_{n}|}{h_{m}}$$
$$t_{w} = \log\left(\frac{w_{m}}{w_{n}}\right)$$
$$t_{h} = \log\left(\frac{h_{m}}{h_{n}}\right)$$

Then the attention weight for the pair of object *m*, *n* is given as:

$$w_{m,n} = ReLU(Emb(\lambda)W_G)$$

The final attention weight is calculated as:

$$\Omega = \Omega_A \circ exp(\Omega_W)$$

where  $\Omega_W$  is the matrix formed by  $w_{m,n}$ .

#### 4. Our proposal

Huang et al. [7] analysed the correlation between input information and attended information of self-attention module in But they equipped LSTM transformer. structure for their decoder layer which limited the ability to catch and understand linguistic features, potentially leading to lower performance. Herdade et al. [5] proposed to use geometric features of detected objects but they used the coordinates instead of area of bounding boxes. Moreover, the decoder of their model uses cross-attention mechanism to capture the human language rules, which can achieve better performance compared to the above methods.

To this end, we propose to extend the utilization of geometric features with the idea of AoA to combine the advantages of these SOTA methods together. Specifically, from the attention weights  $\Omega$  of geometric attention layer in Object Relation Transformer, the output of attention layer in our proposal is reformulated as:

$$\hat{V} = \sigma(G(Q, K, V)) \odot I(Q, K, V)$$

where

$$G(Q, K, V) = W_q^g Q + W_v^g f_{att}(Q, K, V) + b^g$$
$$I(Q, K, V) = W_q^i Q + W_v^i f_{att}(Q, K, V) + b^i$$
$$f_{att}(Q, K, V) = \text{softmax}(\Omega)V$$

described above, our attention As formulation is now equipped with an extra attention stage. We assume that the geometric attention exploits the geometric relationships between objects in images beside the internal relationships learned from visual feature vectors of these objects. However, not all the contexts in images contain the geometric relationship. Therefore, additional information about the locations of objects in images may somewhat cause confusion to the model when it learns how to use attention weights from the encoder layers in order to generate appropriate captions. This is when the Attention on Attention mechanisms come in handy. As analysed by [7], Attention on Attention can increase the correlation between input information and output vectors from attention layers to create relevantly attended

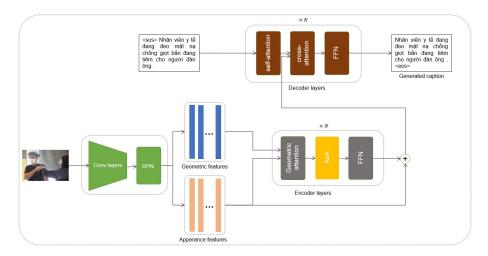


Fig. 2. ObjectAoA Architecture (the yellow AoA module is the addition to the original ORT architecture)

information. By applying Attention on Attention together with geometric attention, we can avoid uncorrelated output vectors of attention layers from the query vectors, making the model clearer when learning how to combine the information from visual and linguistic features, leading the model to generate better captions as a result. Moreover, to make the model better exploiting linguistic features, we use transformer as its decoder. For visual features, we inherit the advantage of region-based features yielded from Bottom-up Attention mechanisms [9] to let the model have the ability to focus on which objects it needs to describe. Finally, we named this method ObjectAoA<sup>1</sup> (figure 2).

# 5. Experiments

# 5.1. Datasets

In our experiments, we have evaluated the ORT method and our proposed method ObjectAoA on the UIT-ViIC dataset. Consequently, relying on the improvement on this dataset, we continue using the previous methods to train and evaluate on the VieCap4H dataset [15] which was published in Image Captioning Shared Task by VLSP Challenge 2021.<sup>2</sup>

# 5.2. Metrics

The popular metrics used for evaluating image captioning methods are BLEU [17], METEOR [18], ROUGE [19], CIDEr [20]. In our experiments, these four metrics are utilized to evaluate the two transformer-based models on the UIT-ViIC. For the VieCap4H datasets [15], we use the average of the

<sup>&</sup>lt;sup>1</sup>The implementation of ObjectAoA can be found in this repository https://github.com/hieunghia-pat/UIT-ObjectAoA

<sup>&</sup>lt;sup>2</sup>Our results on the VieCap4H dataset can be found in the competition leaderboard at https://aihub.vn/competitions/68#results

four BLEU scores to evaluate ORT and our proposal.

### 5.3. Training scheme

We follow the work from Rennie et al. [21] where the training scheme is divided into two stages: in the first stage the model is trained using cross-entropy loss and in the second stage the model is refined using self-critical sequential training [21]. The self-critical sequential training scheme is a reinforcement learning strategy that consider the model as the "agent" and features from images and training captions are "signals" from the "environment". The rewards are calculated based on the CIDEr score in which the model will receive higher rewards if it can generate captions closer to the training captions.

# 5.4. Configuration

For first training training stage on the UIT-ViIC dataset, we trained the methods on the training set, used dev set to select the best models then evaluated them on the test set. All methods were trained on the GPU NVIDIA P100, using Adam [22] optimizer with the learning rate adjusted follow the learning rate scheduler from Vaswani et al. [4]. The best models on dev set were chosen based on the CIDEr metric. We set the batch size to 32 and trained the models until the CIDEr score decreases.

For first training training stage on the VieCap4H dataset, we randomly split the provided training set into new training set having 7025 images and dev set having 1000 images. The best models were chosen based on average of the four BLEU metrics (BLEU-1, BLEU-2, BLEU-3 and BLEU-4).

All methods were trained on the GPU NVIDIA P100, using Adam [22] optimizer with the learning rate adjusted follow the learning rate scheduler from Vaswani et al. [4]. The best models on dev set were chosen based on the CIDEr metric. We also set the batch size to 32 and trained the models until the CIDEr score decreases.

For the self-critical training stage on both VieCap4H dataset and UIT-ViIC dataset, we fixed the learning rate to  $5 \cdot 10^{-6}$  and trained the two models until the CIDEr score decreases.

#### 5.5. Experimental results

We first use the UIT-VIIC dataset [13] to analyse the performance of our proposed method and ORT method. Results are showed in Table 1.

Results in Table 1 indicate that ObjectAoA designed based on the Object Relation Transformer has better performance to its original architecture on all of the seven metrics.

In our experiments on the UIT-ViIC dataset, we showed that our proposal yielded better results on the BLEU metric to other methods, therefore we used ObjectAoA as the main method to compete in the VLSP image captioning shared task. We concurrently conducted experiments for Object Relation Transformer on the VieCap4H dataset [15] to compare with our proposal.

As Table 2 indicates, the ObjectAoA Transformer outperforms the Object Relation Transformer in both dev set and test set. Relied on these results, we used ObjectAoA as our best method to submit to the private test phase.

The example captions generated by ORT and ObjectAoA are shown in figures A.3,

Methods	<b>BLEU-1</b>	<b>BLEU-2</b>	<b>BLEU-3</b>	<b>BLEU-4</b>	Meteor	Rouge	CIDEr
ORT	0.744	0.634	0.544	0.47	0.364	0.638	1.362
ObjectAoA	0.769	0.66	0.569	0.497	0.373	0.648	1.488

Table 1. Results of the transformer-based methods on the UIT-ViIC dataset.

Model	dev	public test	private test
Object Relation Transformer	0.3229	0.2645	0.2741
ObjectAoA Transformer	0.3278	0.295912	0.285222

Table 2. Results of Object Relation Transformer and ObjectAoA Transformer on the VieCap4H dataset.

A.4, A.5, A.6 and A.7. For each example image, there is a comparison between two corresponding captions given by two models. From the examples, it is clear that with the usage of AoA, the model can focus more precisely and describe the object correctly with better interpretation.

#### 5.6. Ablation study

As depicted in figure 2, our proposed method ObjectAoA and the original ORT method are mostly the same, except for the AoA module in encoder layers. Therefore, the results on the UIT-ViIC dataset (table 1) and on the VieCap4H dataset (table 2) are the ablation study results for the effectiveness of the additional AoA module equipped at the encoder layers.

#### 5.7. Results analysis

As depicted in Appendix A, most of the wrong cases of ORT method is catching wrong objects in the images (Fig.A.4 #4, Fig.A.5 #6, Fig.A.12). Moreover, the ORT model failed to understand the context round objects in the images, which is a significant drawback causing ORT struggle to describe objects in images more specifically (Fig.A.3 #1 and #2,

Fig.A.4 #3, Fig.A.5 #5, Fig.A.8, Fig.A.9, Fig.A.10). We can realise this conclusion through the examples from the UIT-ViIC dataset, where captions generated from ORT model have general meaning compared to captions generated from ObjectAoA model which can describe both action and intention of objects in images. With the additional AoA module, the attention layer of ORT model is improved to enhance the correlation of the output features with the input features, which makes the ObjectAoA model can understand images better.

#### 6. Conclusion and future work

In this paper, we have analysed and proposed a novel transformer architecture based on the two recent SOTA methods AoA [7] and ORT [6] for image captioning task. In the future, we will conduct more experiments and perform more deeper analysis on linguistic aspect of the ObjectAoA Transformer as well as extend other recent SOTA transformer-based models such as Meshed-Memory Transformer [8] with Attention on Attention mechanism to find out the better method for image captioning in Vietnamese. Moreover, we will develop the UIT-ViIC dataset to different domains and continue investigating image captioning architectures to finally conduct a cross-domain method for Vietnamese image captioning task.

#### References

- [1] M. Hodosh, P. Young, J. Hockenmaier, Framing image description as a ranking task: Data, models and evaluation metrics, Journal of Artificial Intelligence Research 47 (2013) 853-899.
- [2] K. Xu, J. Ba, R. Kiros, K. Cho, A. Courville, R. Salakhudinov, R. Zemel, Y. Bengio, Show, attend and tell: Neural image caption generation with visual attention, in: International conference on machine learning, PMLR, 2015, pp. 2048-2057.
- [3] O. Vinyals, A. Toshev, S. Bengio, D. Erhan, Show and tell: A neural image caption generator, in: Proceedings of the IEEE conference on computer vision and pattern recognition, 2015, pp. 3156-3164.
- [4] A. Vaswani, N. Shazeer, N. Parmar, J. Uszkoreit, L. Jones, A. N. Gomez, L. Kaiser, I. Polosukhin, Attention is all you need, arXiv preprint arXiv:1706.03762.
- [5] S. Herdade, A. Kappeler, K. Boakye, J. Soares, Image captioning: Transforming objects into words, arXiv preprint arXiv:1906.05963.
- [6] S. He, W. Liao, H. R. Tavakoli, M. Yang, B. Rosenhahn, N. Pugeault, Image captioning through image transformer, in: Proceedings of the Asian Conference on Computer Vision, 2020.
- [7] L. Huang, W. Wang, J. Chen, X.-Y. Wei, Attention on attention for image captioning, in: Proceedings of the IEEE/CVF International Conference on Computer Vision, 2019, pp. 4634-4643.
- [8] M. Cornia, M. Stefanini, L. Baraldi, R. Cucchiara, Meshed-memory transformer for image captioning, in: Proceedings of the IEEE/CVF Conference on Computer Vision and Pattern Recognition, 2020, pp. 10578-10587.
- [9] P. Anderson, X. He, C. Buehler, D. Teney, M. Johnson, S. Gould, L. Zhang, Bottom-up

and top-down attention for image captioning and visual question answering, in: Proceedings of the IEEE conference on computer vision and pattern recognition, 2018, pp. 6077-6086.

- [10] T.-Y. Lin, M. Maire, S. Belongie, J. Hays, P. Perona, D. Ramanan, P. Dollár, C. L. Zitnick, Microsoft coco: Common objects in context, in: European conference on computer vision, Springer, 2014, pp. 740–755.
- [11] D. Bahdanau, K. Cho, Y. Bengio, Neural machine translation by jointly learning to align and translate, arXiv preprint arXiv:1409.0473.
- [12] M.-T. Luong, H. Pham, C. D. Manning, Effective approaches to attention-based neural machine translation, arXiv preprint arXiv:1508.04025.
- [13] Q. H. Lam, Q. D. Le, V. K. Nguyen, N. L.-T. Nguyen, Uit-viic: A dataset for the first evaluation on vietnamese image captioning, in: International Conference on Computational Collective Intelligence, Springer, 2020, pp. 730-742.
- [14] H. N. Tien, T.-H. Do, V.-A. Nguyen, Image captioning in vietnamese language based on deep learning network, in: M. Hernes, K. Wojtkiewicz, E. Szczerbicki (Eds.), Advances in Computational Collective Intelligence, Springer International Publishing, Cham, 2020, pp. 789-800.
- [15] L. T. Minh, D. L. Hoang, N. Thanh-Son, N. T. M. Huyen, V. Xuan-Son, Vlsp 2021 - viecap4h challenge: Automatic image caption generation for healthcare domain in vietnamese, VNU Journal of Science: Computer Science and Communication Engineering 38 (1).
- [16] S. Ren, K. He, R. Girshick, J. Sun, Faster r-cnn: Towards real-time object detection with region proposal networks, Advances in neural information processing systems 28 (2015) 91-99.
- [17] K. Papineni, S. Roukos, T. Ward, W.-J. Zhu, Bleu: a method for automatic evaluation of machine translation, in: Proceedings of the 40th Annual Meeting of the Association for Computational Linguistics, Association for Computational Linguistics, Philadelphia, Pennsylvania, USA, 2002, pp. 311-318. doi:10.3115/1073083.1073135. URL https://aclanthology.org/

P02-1040

- [18] S. Banerjee, A. Lavie, METEOR: An automatic metric for MT evaluation with improved correlation with human judgments, in: Proceedings of the ACL Workshop on Intrinsic and Extrinsic Evaluation Measures for Machine Translation and/or Summarization, Association for Computational Linguistics, Ann Arbor, Michigan, 2005, pp. 65–72.
   URL https://aclanthology.org/W05-0909
- [19] C.-Y. Lin, ROUGE: A package for automatic evaluation of summaries, in: Text Summarization Branches Out, Association for Computational Linguistics, Barcelona, Spain, 2004, pp. 74–81. URL https://aclanthology.org/ W04-1013
- [20] R. Vedantam, C. Lawrence Zitnick, D. Parikh, Cider: Consensus-based image description evaluation, in: Proceedings of the IEEE conference on computer vision and pattern

recognition, 2015, pp. 4566-4575.

- [21] S. J. Rennie, E. Marcheret, Y. Mroueh, J. Ross, V. Goel, Self-critical sequence training for image captioning, in: Proceedings of the IEEE conference on computer vision and pattern recognition, 2017, pp. 7008–7024.
- [22] D. P. Kingma, J. Ba, Adam: A method for stochastic optimization, arXiv preprint arXiv:1412.6980.

# Appendix A. Example captions by ORT and ObjectAoA

We note that as the captions of public test set and private test set of VieCap4H dataset [15] are keep privately, we can only present the captions generated from ORT and ObjectAoA to compare the qualification of their results on this dataset.



**ORT**: khẩu trang y tế được đặt trên tấm gỗ (medicals masks are placed on the wooden panel)

**ObjectAoA**: có nhiều khẩu trang được đặt trên bàn gỗ (there are lots of medical maskes placed on the wooden table)

ORT: một tấm biển thông báo đang được đặt trên một tấm biển (a sign is placed on another sign) ObjectAOA: một tấm biển thông báo được đặt trên cửa ra vào (a sign is placed near a door)

#### Fig. A.3. Example captions by ORT and ObjectAoA on the VieCap4H dataset #1 and #2



ORT: hai người mặc đồ bảo hộ màu trắng đang đứng cạnh xe (two people wearing white protected gear are standing nearby the car)
 ObjectAoA: hai nhân viên y tế mặc đồ bảo hộ màu trắng đang đứng cạnh chiếc xe cứu thương (two medical staffs wearing white protected gear are

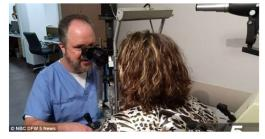
standing nearby the ambulance)



ORT: một người mặc trang phục bảo hộ màu trắng và đeo kính chắn giọt bắn (a man wearing a white protected gear and protected glasses)

**ObjectAoA**: một nhân viên y tế mặc đồ bảo hộ màu trắng và mũ trùm (a medical staff wearing a white protected gear and a hood)

#### Fig. A.4. Example captions by ORT and ObjectAoA on the VieCap4H dataset #3 and #4



ORT: một người đàn ông đang ngồi cạnh một người đàn ông đang ngồi trên ghế (a man sitting nearby another man)
 ObjectAoA: bác sĩ đang khám mắt cho một người đàn ông (the doctor is taking care of the eyes of a man)



ORT: một người mặc đồ bảo hộ màu xanh đang làm việc (a person wearing a blue protecterd gear is working) ObjectAoA: một nhân viên y tế mặc đồ bảo hộ màu trắng đang cầm một ống nghiệm (a medical staff wearing the white protected gear is holding a test tube)

#### Fig. A.5. Example captions by ORT and ObjectAoA on the VieCap4H dataset #5 and #6



ORT: hai người phụ nữ đeo khẩu trang đang bế một đứa bé sơ sinh (two women wearing masks are holding a baby) ObjectAoA: một người phụ nữ đeo khẩu trang màu xanh dương đang nhìn về phía trước (a woman wearing a blue mask is looking towards)



ORT: một người đàn ông đeo khẩu trang trắng đang cười (a man wearning a white mask is laughing) ObjectAoA: một người đàn ông mặc áo vest đang đeo khẩu trang màu đen (a man with a vest is wearing a dark mask)

Fig. A.6. Example captions by ORT and ObjectAoA on the VieCap4H dataset #7 and #8



**ORT**: một người đàn ông đeo khẩu trang đang ngồi trên xe đẩy (a man wearing a medical mask is sitting on the wheel chair)

**ObjectAoA**: một người đàn ông đeo khẩu trang đứng trước cửa ra vào một tòa nhà (a man wearing a medical mask is standing at the door)



 ORT: một người mặc đồ bảo hộ màu xanh da trời (a man wearing a blue protected gear)
 ObjectAoA: một nhân viên y tế mặc quần áo bảo hộ đeo

khẩu trang và kính (a medical staff is wearing protected gear with the medical mask glasses)

#### Fig. A.7. Example captions by ORT and ObjectAoA on the VieCap4H dataset #9 and #10

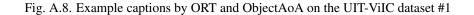


GT1: vận động viên tennis nam đang cầm vợt đứng ngoài biên đánh bóng (the tennis athlete is holding the racket standing outside of the border)
 GT2: một nam vận động viên tennis đang chuẩn bị

- đánh quả bóng tennis (a male tennis athlete is tending to hit the tennis ball) GT3: vận động viên tennis nam đang cầm vợt đỡ
- bóng (the tennis athlete holding the racket is tending to catch the ball)
- **GT4**: vận động viên tennis đang cầm vợt thi đấu trên sân (the tennis athlete holding the racket is competing on the ground)

GT5: người đàn ông áo vàng đang chơi tennis trên sân (the man wearing the yellow shirt is playing tennis on the ground)

**ORT**: vận động viên tennis nam đang cầm vợt thi đấu trên sân (the tennis athlete holding the tennis racket is competing on the ground) **ObjectAoA**: một nam vận động viên tennis đang chuẩn bị đánh quả bóng tennis (a male tennis athlete is tending to hit the tennis ball)





**ORT**: vận động viên tennis nam đang cầm vợt thi đấu trên sân (the tennis athlete holding the tennis racket is competing on the ground) **ObjectAoA**: một người đàn ông đang dùng vợt để đánh quả bóng tennis (a man is using the racket to hit the ball)

GT1: vận động viên tennis đang cầm vợt thi đấu trên sân (the tennis athletet is holding the racket and competing on the ground)

GT2: vận động viên tennis đứng trên sân vung vợt đánh bóng (the tennis athlete standing on the ground is tending to hit the ball)

GT3: vận động viên tennis nam đang cầm vợt đỡ bóng thấp (the male tennis athlete is holding the racket to hit the ball at the low height)

GT4: người đàn ông mặc áo xanh lá đang chơi tennis trên sân (the man wearing the green shirt is playing tennis on the ground)

GT5: vận động viên tennis nam đang cầm vợt đứng ngoài biên đỡ bóng (the male tennis athlete standing outside of the border is holding the racket to catch the ball)

#### Fig. A.9. Example captions by ORT and ObjectAoA on the UIT-ViIC dataset #2



**ORT**: một người đang cầm vợt tennis đánh tennis (a person is holding the tennis racket to hit the tennis ball) **ObjectAoA**: người phụ nữ đang vung vợt tennis đánh trả bóng (the woman is swinging the racket to hit the ball back) GT1: một người phụ nữ đang chuẩn bị dùng vợt để đánh quả bóng tennis (a woman is tending to use the racket to hit the tennis ball back)

GT2: một người phụ nữ đang chuẩn bị khuỵu gói để đỡ quả bóng tennis (a woman is about to kneel to catch a tennis ball)

GT3: một người phụ nữ đang chuẩn bị dùng vợt để đỡ quả bóng tennis (a woman is about to use a racket to catch a tennis ball)

GT4: một người phụ nữ đang chuẩn bị khuyu gối để đánh quả bóng tennis (a woman is about to get down on her knees to hit a tennis ball)

GT5: một người phụ nữ đang bước tới trước để đánh quả bóng tennis (a woman stepping forward to hit a tennis ball)

Fig. A.10. Example captions by ORT and ObjectAoA on the UIT-ViIC dataset #3

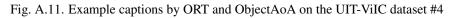


**ORT**: người phụ nữ đang cầm vợt đánh tennis trên sân (the woman is holding the tennis racket on the ground) **ObjectAoA**: một người phụ nữ đang chuẩn bị đánh quả bóng tennis (a woman is tending to hit the tennis ball) GT1: người phụ nữ áo tím đang đứng ở trước người phụ nữ áo xám ở trên sân (the woman in purple shirt is standing in front of the woman in grey shirt on the ground) GT2: họi người nhụ pữ đang chơi tạnhịc ở trạng

GT2: hai người phụ nữ đang chơi tennis ở trong nhà (two women are playing tennis in the house) GT3: người phụ nữ áo xám đang tung quả bóng lên cao để phát bóng ở trên sân tennis (the woman in grey shirt is tossing the ball high to serve on the tennis court)

GT4: người phụ nữ áo xám đang chuẩn bị phát bóng ở trên sân tennis (the woman in gray shirt is preparing to tee off on tennis court)
GT5: người phụ nữ áo xám đang chuẩn bị phát bóng trong khi người phụ nữ áo tím đang đứng ở trên sân tennis (the woman in gray shirt is preparing to to compare to teo cất while the woman in gray shirt is

preparing to tee off while the woman in purple shirt is standing on the tennis court)





**ORT**: người đàn ông đang cầm vợt tennis đứng trên sân tennis (the man holding a tennis racket is standing on the tennis court) **ObjectAoA**: đứa trẻ đang cầm vợt tennis đánh tennis trên sân (the child holding a tennis racket is playing tennis on the ground)

**GT1**: đứa trẻ đang cầm vợt đánh tennis trên sân (the child holding a racket is playing tennis on the yard)

**GT2**: đứa trẻ áo xanh lá đang chơi tennis trên sân (a green-shirt child is playing tennis on the ground)

GT3: đứa trẻ đang đứng gần lưới cầm vợt tennis đỡ bóng (child standing near the net holding a tennis racket to catch the ball)

GT4: đứa trẻ đang vung vợt tennis đánh trả bóng (kid swinging a tennis racket hitting the ball back) GT5: đứa trẻ đang cầm vợt tennis đứng gần lưới sẵn sàng đánh trả bóng (kid holding a tennis racket standing near the net ready to hit the ball back)

