## ZEBRA: Deeply Integrating System-Level Provenance Search and Tracking for Efficient Attack Investigation

Xinyu Yang<sup>1\*</sup>, Haoyuan Liu<sup>2\*</sup>, Ziyu Wang<sup>3</sup>, Peng Gao<sup>1</sup>

\*Equal Contribution

<sup>1</sup>Virginia Tech <sup>2</sup>University of California, Berkeley <sup>3</sup>Huazhong University of Science and Technology {xinyuyang, penggao}@vt.edu, hy.liu@berkeley.edu, ziyuwang@hust.edu.cn

### ABSTRACT

System auditing has emerged as a key approach for monitoring system call events and investigating sophisticated attacks. Based on the collected audit logs, research has proposed to search for attack patterns or track the causal dependencies of system events to reveal the attack sequence. However, existing approaches either cannot reveal long-range attack sequences or suffer from the dependency explosion problem due to a lack of focus on attack-relevant parts, and thus are insufficient for investigating complex attacks.

To bridge the gap, we propose ZEBRA, a system that synergistically integrates attack pattern search and causal dependency tracking for efficient attack investigation. With ZEBRA, security analysts can alternate between search and tracking to reveal the entire attack sequence in a *progressive*, *user-guided* manner, while mitigating the dependency explosion problem by prioritizing the attack-relevant parts. To enable this, ZEBRA provides (1) an expressive and concise domain-specific language, TSTL, for performing various types of search and tracking analyses, and (2) an optimized language execution engine for efficient execution over a big amount of auditing data. Evaluations on a broad set of attack cases demonstrate the effectiveness of ZEBRA in facilitating a timely attack investigation.

### **1 INTRODUCTION**

Sophisticated cyber attacks, such as Advanced Persistent Threats, have plagued many well-protected businesses [19]. These attacks exploit multiple types of vulnerabilities to infiltrate into the target system in multiple stages, posing challenges for effective countermeasures. To counter these attacks, ubiquitous system auditing has emerged as an important approach for monitoring system activities. System auditing collects system-level auditing events about system calls from OS kernel as system audit logs. The collected audit logs provide the system-level provenance of all interactions between different system entities (e.g., processes, files, network sockets), which further enable approaches to investigate the attacks.

The goal of attack investigation is to reveal the sequence of steps involved in an attack (i.e., attack sequence). It is performed after the attacker compromised the system and is a considerably time-sensitive task. A timely and thorough investigation helps pinpoint the vulnerable components of the system and protect the system from future attacks of the same type. By leveraging the system-level provenance, research has proposed to search for attack patterns [42, 60] or track the causal dependencies of system events [45, 48, 52, 54] to reveal the attack sequence.

However, existing approaches have significant limitations for a timely and thorough investigation. Search-based approaches [42, 60] leverage domain-specific query languages (DSLs) to search for subgraph patterns of system events that may indicate malicious behaviors. However, a key limitation is that their DSLs can only search for events that are located within a close subgraph neighborhood. Thus, these approaches cannot efficiently reveal faraway events on a long-range attack sequence, which is observed in many of the attacks these days due to their sophisticated, multi-stage nature [55]. Tracking-based approaches assume causal dependencies between system entities that are involved in the same system event (e.g., a process reading a file) [45, 48, 52, 54]. Based on this assumption, these approaches track the dependencies from a Point of Interest (POI) event (e.g., an alert event like the creation of a suspicious file) and construct a system dependency graph, in which nodes represent system entities and edges represent system events. By inspecting the dependency graph, security analysts can reveal the attack sequence by reconstructing the chain of events that lead to the POI event. However, due to the dependency explosion problem [65], the dependency graph could be gigantic (containing >100K edges) and many of the edges are not relevant to the attack (e.g., events that perform irrelevant system activities like loading system libraries). As a result, it is difficult for security analysts to efficiently reason the graph and identify attack-relevant parts.

Key Insights and Challenges. In this work, we aim to design and build a system that enables efficient investigation of long-range attack sequences. Our idea is to synergistically integrate attack pattern search and causal dependency tracking to leverage the best of both worlds. Specifically, we have two key insights: (1) User-guided investigation: Inspired by the query-based search, we can enable security analysts to leverage their domain knowledge via a DSL to actively guide the tracking process. This way, we can mitigate the dependency explosion problem by prioritizing the attack-relevant parts and filtering out attack-irrelevant parts. On the other hand, causal dependency tracking helps reveal the long-range attack sequence, which complements the attack pattern search. (2) Progressive investigation: Attack investigation, in practice, is an iterative process that involves multiple rounds of exploration. Security analysts can alternate between search and tracking to progressively refine the intermediate investigation results and reveal the attack sequence. For example, security analysts can first search for some malicious event patterns, and then track the dependencies from the searched events to expand the investigation scope, and then search for specific attack-relevant events to further refine the tracking results.

Synergistically integrating search and tracking is *non-trivial and quite challenging* due to their disparate nature. First, tracking-based approaches do not have a DSL for user control, and the DSLs of search-based approaches do not have tracking capability. To seam-lessly integrate search and tracking, we need a new flexible and expressive DSL that provides specialized constructs for various

types of fine-grained control of tracking and search (e.g., prioritizing tracking certain events). The DSL also needs to provide a unified syntax and is concise and easy to use. Second, to enable progressive, iterative investigation, the DSL needs to allow users to easily inspect and manipulate intermediate investigation results, and pass the results to subsequent search/tracking analyses. Third, system auditing produces a huge amount of daily logs (0.5GB ~ 1GB for 1 enterprise host [65]), and hence attack investigation is a procedure of "finding a needle in a haystack". Such big data poses further challenges for the solution to store and query the data efficiently to meet the requirement of a timely investigation

**Contributions.** We propose ZEBRA (~15K lines of code), a system that synergistically integrates attack pattern search and causal dependency tracking for efficient attack investigation. ZEBRA was built upon mature system auditing frameworks [10, 18, 20] for system audit logging data collection and databases [12, 13] for data storage. This enables ZEBRA to leverage the services provided by these mature infrastructures, such as data management, indexing mechanism, and recovery. In particular, to facilitate a timely userguided, progressive investigation, ZEBRA has two key designs:

(1) *Expressive and Concise Domain-Specific Language:* To facilitate user-guided investigation, ZEBRA provides a novel, expressive, and concise DSL, *Threat Search and Tracking Language (TSTL)*. TSTL treats system entities and system events as first-class citizens to effectively model the domain of system audit logging data, and provides language constructs for specifying different entity types, event types, and entity and event attributes. Upon these, TSTL uniquely integrates a collection of language constructs for expressing various types of fine-grained control of search and tracking processes in its search queries and tracking queries. For example, TSTL supports tracking with depth and attribute constraints on the tracking paths to effectively constrain the scope of tracking and prioritizing certain system entities and system events.

In addition, to further facilitate progressive investigation, TSTL supports binding intermediate search and tracking results (i.e., subgraphs of system events) to graph variables. Security analysts can inspect the results through these variables, manipulate these variables to refine the results, and pass these variables to subsequent search/tracking queries to continue the investigation.

TSTL is expressive, concise, efficient, and intuitive to use. Compared to the DSLs proposed in existing search-based approaches [40, 42, 60] that can only search for subgraph patterns, TSTL provides a novel syntax for fine-grained causal dependency tracking and seamless integration of tracking and search for progressive investigation. These features distinguish TSTL from prior DSLs. Compared to general-purpose query languages (e.g., SQL [16], Cypher [7]) that are low-level and verbose, TSTL is specially designed for investigating system audit logging data and its syntax is high-level and much more intuitive. Though it is possible to use SQL or Cypher to specify search or tracking queries, as we show in the comparison experiments in Section 5.2, queries specified in TSTL are much more efficient and concise. Moreover, it is hard to use SQL or Cypher to pass intermediate results between queries to progressively refine the investigation results. All of these make TSTL a better tool for efficient attack investigation than general-purpose query languages. tion techniques to merge excessive system events while preserving adequate information. To execute a TSTL query efficiently over the database, ZEBRA employs a *component-based scheduling algorithm*. Specifically, ZEBRA decomposes the TSTL query into components, compiles each component into a semantically equivalent database query, and schedules the execution of these database queries based on their semantics and dependencies. This scheduling algorithm handles the execution of both search queries and tracking queries over the database. Compared to the naive execution plan that compiles the TSTL query into a single large SQL or Cypher query to execute, our scheduling algorithm avoids the weaving of many joins and constraints together (which leads to slow performance) and leverages query semantics to speed up the execution. Executing queries from the database often serve as an initial step of investigation. To facilitate the follow-up progressive investigation, ZEBRA also supports executing a TSTL query directly from the previous query execution results. Specifically for the interme-

(2) Efficient Language Execution Engine: To query the big data ef-

ficiently, ZEBRA employs specialized optimizations for data storage and TSTL execution engine. Specifically, ZEBRA employs log reduc-

or investigation. To facilitate the follow-up progressive investigation, ZEBRA also supports executing a TSTL query directly from the previous query execution results. Specifically, for the intermediate results that have been bound to variables in TSTL, ZEBRA maintains the results as in-memory graphs of system events. These in-memory graphs can be combined and manipulated via the bound variables, and passed to subsequent queries as their data source for further refinement. Queries executing in this mode do not need to communicate with the database, and hence the execution time is much faster, facilitating efficient investigation.

**Evaluation.** We deployed ZEBRA on a physical testbed and performed a broad set of attacks to evaluate it. Our evaluation benchmark consists of 28 attack cases leveraging various vulnerabilities and exploits, and we collected 245 million system events in total for evaluation. The evaluation results demonstrate that: (1) ZEBRA is able to effectively reveal the attack sequences in all attacks. Compared to baseline causal dependency tracking, ZEBRA can significantly reduce the dependency graphs (16.56x in #nodes, 18.46x in #edges) thanks to its TSTL. (2) TSTL is much more suitable for a timely, progressive investigation compared to general-purpose query languages. Specifically, compared to SQL and Cypher, TSTL queries are much more efficient (for search: 11.54x over SQL, 1.06x over Cypher; for tracking: 27.72x over SQL, 281.38x over Cypher; for tracking: 21.54x over SQL, 9.10x over Cypher).

To the best of our knowledge, ZEBRA is the first system that provides a DSL for synergistically integrating attack pattern search and causal dependency tracking capabilities for progressive and efficient attack investigation. A system demo video is available at [8].

### 2 MOTIVATING EXAMPLE

Figure 1 shows an example multi-stage data leakage attack across three hosts (one attacker host, two victim hosts Host 1 and 2). We constructed this attack based on Cyber Kill Chain framework [5] and CVE [4]. The attacker (20.69.152.188) identifies a victim Host 1 (13.66.254.172) in an enterprise network that is vulnerable to the lightpd Shellshock [22] exploit. To steal valuable assets from the victim Host 1, the attacker launches a series of attack steps that are divided into four stages:

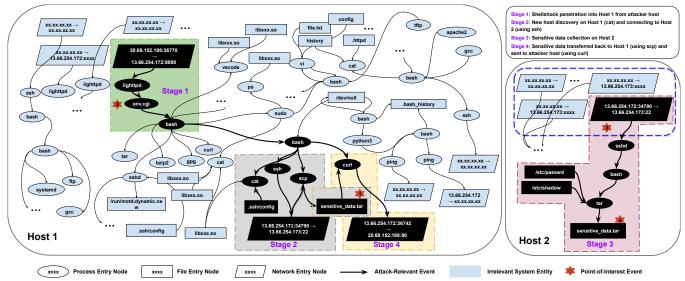


Figure 1: Partial system dependency graphs of an example multi-stage multi-host data leakage attack case. The complete system dependency graphs for the two victim hosts (Host 1, Host 2) contain 100, 524 nodes and 154, 353 edges in total. The attack-relevant nodes and edges identified by ZEBRA are colored in dark black (20 nodes, 20 edges).

- Stage 1: The attacker leverages Shellshock vulnerability in the lightpd web server on Host 1 to penetrate into Host 1 from the attacker host.
- Stage 2: The attacker discovers all the reachable hosts of Host 1 and connects to the discovered host, Host 2, using ssh.
- Stage 3: The attacker uses tar to pack the sensitive files (e.g., /etc/passwd, /etc/shadow) of Host 2 as sensitive\_data.tar.
- Stage 4: The attacker uses scp on Host 1 to fetch the sensitive data sensitive\_data.tar from Host 2. The attacker then uses curl on Host 1 to send the sensitive data to the attacker host.

**Investigation Procedure Using TSTL.** From Figure 1, we can observe that attack investigation is a process of "finding a needle in a haystack": a small number of attack-relevant edges (20) are buried in an overwhelmingly large number (154K) of irrelevant edges. The same imbalance observation holds for attack-relevant nodes (20 vs. 101K). ZEBRA tackles this challenging problem via progressively revealing the attack sequence using its DSL, TSTL. Figure 3 shows a series of TSTL queries for progressively investigating the attack on Host 1. Next, we describe the investigation procedure in detail.

- Query **1**: Security analyst receives an intrusion alert and uses a TSTL search query to verify the corresponding malicious pattern on Host 1: a sensitive tar file is transferred to an unknown IP.
- Query **2**: Security analyst tracks the backward dependencies of the tar file and finds its creation process scp. The tracking results are bound to an in-memory graph variable g2, which will be passed to the subsequent query for further investigation.
- Query **③**: Security analyst searches the related events of scp in the local in-memory graph g2 and finds that scp reads from the socket on Host 2, which verifies the origin of the tar file.
- Query **4**: To further investigate the attack's entry point on Host 1, security analyst tracks the backward dependencies of the malicious **cur1** process and binds the tracking results to **g3**.

- Query **③**: Considering that the attacker is likely on a remote server and using the same IP (i.e., 20.69.152.188 revealed in **①**), security analyst searches this IP and relevant processes in g3, and reveals the lighttpd process. This indicates that the attack's entry point is the vulnerability in the lighttpd web server.
- Query ③: Security analyst finally tracks the forward dependencies from the identified entry point, binds the final investigation results to g5, and displays the results through g5.

The final resulting graph **g5** after a series of 6 TSTL queries is shown in dark black color in Figure 1. As we can see, by using TSTL to progressively refine the results, most irrelevant nodes and edges are filtered out in **g5** and the entire attack sequence is clearly revealed. This example demonstrates the effectiveness of user-guided, progressive investigation in revealing the attack sequence from massive system audit logging data and how TSTL enables this.

### **3 SYSTEM OVERVIEW**

Figure 2 shows the architecture of ZEBRA. ZEBRA leverages monitoring agents (built upon mature system auditing frameworks [10, 18, 20]) deployed across hosts to collect system audit logs (Section 4.1). ZEBRA then parses the collected audit logs into a sequence of system events among system entities (e.g., files, processes, network sockets), and sends the parsed data to the central database for storage (Section 4.2). Before inserting the data into the database, ZEBRA employs state-of-the-art log reduction techniques [65] to merge excessive system events so that data can be stored and queried more efficiently with the critical causal dependency still preserved.

On top of the database, ZEBRA provides a DSL, TSTL, for investigating attack behaviors from the collected data. TSTL uniquely integrates a collection of constructs for various types of attack pattern search and causal dependency tracking analyses, as well as the synergistic integration of the analyses to progressively refine the investigation results (Section 4.4). For an input TSTL query, the

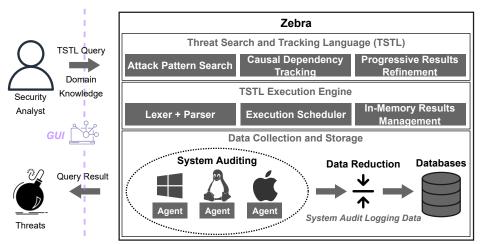


Figure 2: The architecture of ZEBRA

language parser performs syntactic and semantic of it. The execution scheduler then generates an optimized execution plan based on our scheduling algorithm and schedules the query execution. In addition, execution results that are bound to variables in the query specification are managed in memory and passed to subsequent queries for progressive refinement (Section 4.5). A web GUI is provided to facilitate query construction and results inspection.

Threat Model. Our threat model follows the threat model of prior works on system auditing [41-43, 45, 48, 52, 54, 60]. We assume an outside attacker attacks the system from outside: the attacker either utilizes the vulnerabilities in the system or convinces the user to download a file with malicious payload. We also assume that OS kernels and kernel-layer auditing framework are part of our trusted computing base, and that the system audit logging data collected from kernel space is not tampered. Any kernel-level attacks that deliberately compromise security auditing systems are beyond the scope of this work. Existing software and kernel hardening techniques [30, 34] can be used to further secure log storage. We also do not consider the attacks performed using implicit flows (e.g., side channels) or inter-procedural communications that do not go through kernel-layer auditing and thus cannot be captured by the underlying system auditing frameworks. Finer-grained auditing tools that capture memory traces or program analysis techniques can further be used to address these types of attacks.

### 4 DESIGN OF ZEBRA

In this section, we present the design details of ZEBRA. Specifically, Section 4.1 describes how ZEBRA collects system audit logs. Section 4.2 describes how ZEBRA stores the collected data. Section 4.3 describes the underlying mechanism of ZEBRA's dependency tracking capability. Section 4.4 describes the syntax of ZEBRA's DSL, TSTL. Section 4.5 describes how ZEBRA executes a TSTL query.

### 4.1 Data Model and Data Collection

System audit logging data records the interactions among system entities as system events. As shown in prior studies on system auditing [41–43, 45, 48, 52, 54, 60], on mainstream operating systems,

Event Category	Relevant System Call
ProcessToFile	read, readv, write, writev, execve, rename
ProcessToProcess	execve, fork, clone
ProcessToNetwork	read, readv, recvfrom, recvmsg, sendto, write, writev

### Table 1: Representative system calls processed

Entity	Attributes						
File Process Network Socket	Name, Path, User, Group PID, Executable Name, User, Group, Command Line Args SRC/DST IP, SRC/DST Port, Protocol						
Table 2: R	Table 2: Representative attributes of system entities						
TypeOperation Type (e.g., Read/Write/Execute/Start/End/Rename)TimeStart Time, End Time, DurationMisc.Subject ID, Object ID, Data Amount							

### Table 3: Representative attributes of system events

system entities in most cases are files, processes, and network sockets, and the monitored system calls are mapped to three major types of system events: file access, processes creation and destruction, and network access. Hence, in ZEBRA, we consider system entities as *files, processes*, and *network sockets*. We consider a system event as the interaction between two entities represented as (subject\_entity, operation\_type, object\_entity), which consists of the initiator of the interaction, the type of the interaction, and the target of the interaction. Subjects are processes originating from software applications (e.g., firefox) and objects can be files, processes, and network sockets. We categorize system events into three types according to the types of their object entities: *file events, process events*, and *network events*.

ZEBRA leverages mature system auditing frameworks [10, 18, 20] in its monitoring agents to collect system audit logs of system calls. ZEBRA then parses the collected audit logs into a sequence of system events among system entities, and extracts a set of attributes that are crucial for security analysis. Table 1 shows representative system calls (in Linux) processed by ZEBRA. Failed system calls are filtered out as processing them will cause false dependencies among events. Tables 2 and 3 show representative attributes of system entities and system events extracted by ZEBRA. Following the existing works [42, 52, 54], to uniquely identify system entities, for a process entity, ZEBRA uses the process executable name and PID as its unique identifier. For a file entity, ZEBRA uses the absolute path as its unique identifier. For a network socket entity, ZEBRA uses the 5-tuple (srcip, srcport, dstip, dstport, protocol) as its unique identifier. Failing to distinguish different system entities will cause problems in relating system events to system entities and tracking dependencies among system events.

### 4.2 Data Storage

ZEBRA stores the parsed system entities and system events in the database, so that the collected system audit logging data can be persisted. Prior works have modeled system audit logging data as either relational tables [42] or provenance graphs [52]. Inspired by such designs, ZEBRA supports both types of database models for its storage component: relational model and graph model. At the moment, ZEBRA adopts PostgreSQL [13] as its relational storage and Neo4j [12] as its graph storage. For PostgreSQL, ZEBRA stores the parsed system entities and system events in separate tables (i.e., three entity tables and three event tables), and stores their attributes in table columns. For Neo4j, ZEBRA stores system entities as nodes and system events as edges. Every entity and every event has an ID attribute in both databases, and entities can be related to events via matching the entity ID with the subject/object ID attributes of events. Indexes are created on key attributes (e.g., file name, process executable name, source/destination IP) for both databases to speed up the query execution.

Generally speaking, relational databases come with mature indexing mechanisms and are suitable for queries that involve many joins and constraints. Graph databases represent data as nodes and edges, which are suitable for queries that involve graph traversal. Hence, relational databases are good for TSTL search queries that specify a subgraph pattern for search, in which multiple entities and events are joined together and multiple constraints are used to specify the subgraph attributes and structure. On the other hand, graph databases are good for TSTL tracking queries that need to iteratively expand the connected events of an entity to build the dependency graph. As we will discuss in Section 4.5, both PostgreSQL and Neo4j database backends are fully supported in the TSTL execution engine at the moment, which can execute the full set of features of both TSTL search queries and TSTL tracking queries. Users (e.g., security analysts) of ZEBRA can consider the tradeoff and have the flexibility to configure which database backend to use.

**Data Reduction.** ZEBRA further reduces the data size before storing it in the database, so that the search can be done more efficiently while the critical information about attack behaviors is still preserved. System audit logging data often has many excessive events between the same entity pair [65]. The reason is that OS typically finishes a read/write task (e.g., file read/write) by distributing the data proportionally to multiple system calls and each system call processes only a portion of data. Inspired by the prior work on Causality Preserved Reduction [65], ZEBRA merges the events between two entities using the following criteria: (1) two events  $e_1(u_1, v_1)$  and  $e_2(u_2, v_2)$  ( $u_1, u_2$  are subjects and  $v_1, v_2$  are objects; suppose  $e_1$  occurs before  $e_2$ ) can be merged if:  $u_1 = u_2 \&\& v_1 = v_2 \&\& e_1.operationType = e_2.operationType \&\& 0 \le e_2.startTime - e_1.endTime \le threshold \&\&$  all other attributes except dataAmount

of  $e_1$  and  $e_2$  are the same; (2) the attributes of the merged event  $e_m$  are:  $e_m.startTime = e_1.startTime$ ,  $e_m.endTime = e_2.endTime$ ,  $e_m.dataAmount = e_1.dataAmount + e_2.dataAmount$ . The merge process is done iteratively on all events between the paired entities until none can be further merged. We experimented with different merge time thresholds and chose 1 second, as it has reasonable reduction performance in merging system events for file manipulations, file transfers, and network communications, with no false events generated, which is consistent with [65].

### 4.3 Causal Dependency Tracking

Causal dependency tracking analyzes system events to infer their dependencies and present the dependencies as a directed system dependency graph. In the dependency graph G(V, E), a node  $v \in$ V denotes a system entity (e.g., process, file, or network socket). An edge  $e(u, v) \in E$  denotes a system event that involves two entities u and v (e.g., process creation, file read or write, and network access). The direction of the edge (from the source node u to the sink node v) indicates the direction of the information flow (i.e., control flow and data flow). For example, for a read system call between a process and a file, the file is the source and the process is the sink. On the other hand, for a write system call between the process and the file, the process is the source and the file is the sink. For more details on how ZEBRA infers the edge direction for other system calls, we refer the readers to the original backward tracking paper [48]. Each edge (event) e(u, v) is associated with a time window, [ts(e), te(e)], where ts(e) and te(e) denote the start time and the end time of the event e respectively. Our definition of causal dependency between two events follows the prior works [48, 52]. Formally, in the dependency graph, for two events  $e_1(u_1, v_1)$ and  $e_2(u_2, v_2)$  (suppose  $e_1$  occurs earlier than  $e_2$ ), there exists causal dependency between  $e_1$  and  $e_2$  if  $v_1 = u_2$  and  $ts(e_1) < te(e_2)$ .

Causal dependency tracking enables two important security analyses that are crucial for attack investigation: (1) *backward tracking* that identifies entry points of an attack, and (2) *forward tracking* that investigates ramifications of an attack [48]. Given a POI event  $e_{poi}(u, v)$ , a backward tracking traces back from the source node uto find all events that have causal dependencies on u, and a forward tracking traces forward from the sink node v to find all events on which v has causal dependencies. The output of backward/forward tracking is a backward/forward system dependency graph.

At the moment, ZEBRA fully supports both backward tracking and forward tracking capabilities as part of the TSTL execution engine for executing TSTL tracking queries. Taking backward tracking for an example. Starting from an empty queue Q and an empty dependency graph G, ZEBRA first adds the POI event  $e_{poi}(u, v)$  to Q and G. ZEBRA then iteratively removes an event from Q, finds other events that have causal dependencies on u, and adds these events to Q and G. ZEBRA repeats this process and stops until Qbecomes empty, and the final graph G will be output.

# 4.4 Threat Search and Tracking Language (TSTL)

ZEBRA provides a DSL, *Threat Search and Tracking Language (TSTL)*, that uniquely integrates a collection of specialized language constructs for various types of fine-grained control and integration



Grammar 1: BNF grammar of TSTL

of attack pattern search and causal dependency tracking. Figure 3 shows a series of TSTL search and tracking queries for progressively investigating the data leakage attack depicted in Figure 1. Grammar 1 shows the BNF grammar of TSTL. We describe some of the key language features in detail next.

4.4.1 Attack Pattern Search in TSTL. For the TSTL search query, TSTL provides an intuitive syntax to specify attribute constraints of entities and events, as well as relationship constraints among events. Rule (*search\_stmt*) gives the overall rule of the search query syntax. With this syntax, security analysts can easily specify multi-event attack subgraph patterns with certain event dependencies.

Let's take Query **1** in Figure 3 as an example to illustrate the syntax. First, we specify a database (e.g., db (host1)) as the data source of the search (i.e., Rule (*data\_source*)). Note that to facilitate progressive manipulation and refinement of intermediate results, a graph variable that has been bound to the in-memory results of the previous query execution can also be specified as the data source

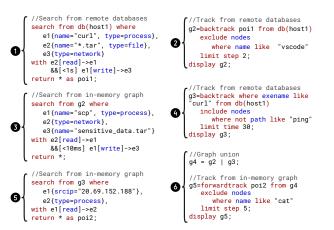


Figure 3: A series of TSTL queries for investigating the data leakage attack in Figure 1

(e.g., g2 in Query 3). Then, we specify three system entities with constraints on their types and attributes (e.g., e1{name="curl", type=process}) according to Rule (*search\_node*). Then, we specify two system events using the three entities (e.g., e2[read]->e1; the arrow indicates the direction of information flow) according to Rule (search rel expr). In addition to the structural relationship that two events are connected by the same entity e1, we further specify their temporal relationship: the two events should occur together within one second (e.g., ss[<1s]). These three entities and two events altogether specify a subgraph pattern, which depicts the attack behavior that "the attacker uses curl to transfer a sensitive tar file to an IP" (the "transfer" action is achieved by first reading data from the file and then writing the data to the socket). After specifying the subgraph pattern, we can specify how we want to process the query execution results. In Query **0**, we assign the results to a graph variable (e.g., poil) and maintain the results in memory, which can be used by subsequent queries (e.g., Query 2). We can also directly return the results (e.g., return \* in Query ③), which will be displayed on the console/GUI.

4.4.2 *Causal Dependency Tracking in TSTL.* For the TSTL tracking query, TSTL provides a novel syntax that provides various types of fine-grained control of the tracking process, including the flexible customization of tracking direction, POI, data source, tracking depth, and constraint expressions on entities and events for prioritizing or excluding certain entities and events. Rule  $\langle track\_stmt \rangle$  gives the overall rule of the tracking query syntax. With this syntax, security analysts can easily control the tracking process and mitigate the dependency explosion problem by prioritizing attack-relevant parts and excluding attack-irrelevant parts.

Let's take Query **2** in Figure 3 as an example. A backward tracking query (i.e., Rule  $\langle track\_direction \rangle$ ) is specified with the database (e.g., db (host1)) as the data source (i.e., Rule  $\langle data\_source \rangle$ ). Same as the search query, a graph variable bound to in-memory execution results can also be specified as the data source (e.g., g4 in Query **3**). Besides, the tracking starts from the execution results of the previous query: poil is specified as the start entities of the tracking (i.e., Rule  $\langle track\_poi \rangle$ ), which is declared and assigned in the previous search query Query **3** as its execution results. In addition to the graph variable, constraint expression on entities can also be specified as start entities (e.g., **cur1** processes in Query **④**). To constrain the tracking process, entities with names as **vscode** are excluded (i.e., Rule  $\langle track_filter \rangle$ ) as they are most likely benign. Since a full tracking won't stop until all eligible events are found, it can take a long time to execute. To facilitate quick result inspection at the current stage, a tracking depth limit (i.e., Rule  $\langle track_limit \rangle$ ) is specified (e.g., **limit step 2**) to constrain the tracking scope. The execution results of the tracking query **④** are a backward dependency graph, which is bound to the graph variable **g2** for display and passed to subsequent queries for further investigation.

4.4.3 Integrating Search and Tracking for Progressive Investigation. As described previously, both TSTL search queries and TSTL tracking queries return a subgraph of system events as the execution results (dependency graph returned by tracking is a special type of subgraph). To integrate search and tracking for progressive investigation, ZEBRA supports managing query results in memory and binding the results to explicit graph variables for further access. Security analysts can then manipulate the intermediate results through operators between these variables, and pass these results to subsequent queries via specifying the variable as the data source.

More specifically, in Query 2, variable g2 is declared and bound to the dependency graph produced by the tracking. Then, in Query 3, g2 is specified as the data source of this subsequent search, meaning that the search directly operates over the same dependency graph maintained in memory. This way, subgraphs generated by the previous query can be progressively refined by subsequent queries.

To further empower security analysts to progressively analyze and manipulate the results, TSTL supports combining the subgraphs generated by different queries through graph operators between the bound variables and binding the resulting subgraph to a new variable (i.e., Rule  $\langle graph\_op\_stmt \rangle$ ). For example, in Query **G**, a union operation is taken between g2 and g3 (to combine the previously identified parts of attack sequence) and the resulting new subgraph is bound to g4. Prior work [37] has pointed out that taking the graph intersection/difference between the dependency graphs generated by backward and forward tracking from different POIs helps reveal the attack sequence. Thus, TSTL also supports the intersection and difference operations. To facilitate the result inspection, TSTL supports displaying the subgraph on the console/GUI (i.e., Rule  $\langle display\_stmt \rangle$ ) or exporting it to a file (i.e., Rule  $\langle export\_stmt \rangle$ ).

The design of TSTL facilitates progressively finding damaging needles in a very large haystack. To ease the query construction and the result inspection, we built a web GUI that follows a Jupyter Notebook style with code cells. Users can specify search queries, tracking queries, and query results operation statements in a code cell, and execute the cell to display the resulting subgraph. Users can also keep the query statements in the executed cells and the query results in the GUI to keep track of the investigation process. The expressive support for search and tracking and the capabilities in synergistically integrating queries for progressive investigation *distinguish* TSTL significantly from existing DSLs [42, 60] and general-purpose query languages like SQL [16] or Cypher [7].

### 4.5 **TSTL Execution Engine**

As described previously, depending on the data source specified in a TSTL search or tracking query, the query can be executed over either the database or the in-memory subgraph resulting from the previous query execution. Thus, the TSTL execution engine employs specialized domain-specific optimizations for these two scenarios.

4.5.1 Optimizing TSTL Queries Over the Database. To execute a TSTL query over the database, a *straightforward but naive* execution plan would be: compiling the TSTL query into a semantically equivalent SQL query or Cypher query, and then executing the compiled query over the corresponding database backend (i.e., PostgreSQL for SQL query, Neo4j for Cypher query) to leverage the execution plan and optimizations provided by the DBMS. For example, a TSTL search query can be compiled into a SQL or Cypher query with joins and constraints, and a TSTL tracking query can be compiled into a SQL query using the recursive WITH clause or a Cypher query using the path matching clause.

However, as we will show in Section 5.2, this execution plan is very *inefficient*. The primary reason is that these general-purpose query languages are designed for general data querying. Thus, these languages lack visibility into our particular system audit logging data domain and their optimizations are not tailored to our particular analyses. For example, for the search analysis, as the attack pattern typically consists of multiple connected steps, the compiled SQL query and Cypher query could be giant with many joins and constraints weaved together, which often leads to slow performance. For the tracking analysis, the compiled recursive SQL query also requires costly full table scans and many joins, and the compiled Cypher query requires matching all available paths first (the path length is determined by the tracking scope) and then does the filtering, which is very inefficient.

**Component-Based Scheduling Algorithm.** To efficiently execute a TSTL query, our key idea is as follows: instead of compiling its entirety into a giant SQL query or Cypher query, we can *decompose the TSTL query into components*, compiles each component into a semantically equivalent database query (SQL or Cypher), and then schedules the execution of these database queries leveraging domain-specific optimizations. This way, we can avoid weaving joins and constraints together in giant queries, while still benefiting from the indexing mechanisms and optimizations provided by the underlying DBMS when executing each database query.

We now describe our *component-based scheduling algorithm*, which schedules the execution of database queries based on their estimated pruning power and semantic dependencies.

For a TSTL search query, for each event pattern specified (e.g., e2[read]->e1, e1[write]->e3 in Figure 3 are two event patterns), ZEBRA compiles it into a SQL or Cypher database query. The SQL query joins two entity tables and one event table with filters in the WHERE clause. The Cypher query matches two entity nodes and one event edge with filters in the WHERE clause. Then, for each event pattern, ZEBRA computes a *pruning score* by counting the number of constraints declared; more constraints lead to a higher score. Then, when scheduling the execution of database queries for all event patterns, ZEBRA considers both the pruning scores and the event pattern dependencies: if two event patterns have dependencies (e.g., connected by the same entity), ZEBRA will first execute the database query whose associated event pattern has a higher pruning score, and then use the execution results to prune the search space of the other database query (by adding additional filters in the WHERE clause). This way, complex TSTL search queries with multiple event patterns can be efficiently executed.

For a TSTL tracking query, we can follow the dependency tracking procedure and naturally decomposes the query into individual dependency retrieval steps: for each event popped from the queue, we retrieve all events that are causally dependent on the event (see Section 4.3). Thus, for each dependency retrieval step, ZEBRA compiles the causal dependency conditions into a small (non-recursive) SQL query or Cypher query (without multi-hop paths). In addition to the typical dependency conditions like the information flow and time stamps described in Section 4.3, constraints on entities and events specified in the Rule  $\langle track_filter \rangle$  in Grammar 1 are also compiled into filters in the SQL/Cypher WHERE clause. ZEBRA can then follow the events popped from the queue to execute the corresponding database queries. This way, ZEBRA can perform constrained dependency tracking with filters on the fly, as opposed to fetching all paths first and then applying filters.

4.5.2 Optimizing TSTL Queries Over the In-Memory Graph. As described in Section 4.4, users of TSTL can bind query execution results to a graph variable, and then use the variable as the data source for the subsequent query execution. Users can also make operations between multiple graph variables to manipulate the execution results. The underlying mechanism supporting all these language features is the in-memory buffering and management of query execution results. For queries of which the results are bound to variables, ZEBRA manages the retrieved subgraph in memory. Then, when a variable is used as the data source, the same graph instance will be accessed, which will provide a restricted set of events and entities for the subsequent search or tracking. The presence of such in-memory execution mode helps avoid the large communication cost of re-executing similar queries over the database. For example, if the security analyst wants to apply extra constraints to a query that was previously executed to further prune unnecessary information, the new query can be directly applied to the maintained in-memory results of the previous query to prune the subgraph, which significantly facilitates progressive investigation.

### **5 EVALUATION**

We built ZEBRA (~15K lines of code) upon several tools: Sysdig [18] for Linux system auditing, ProcMon [14] for Windows system auditing, PostgreSQL [13] and Neo4j [12] databases for system audit logging data storage, ANTLR 4 [1] for the TSTL language parser, React for the GUI, and Java for the whole system.

We deployed ZEBRA on a physical testbed to collect real system audit logs and evaluated ZEBRA comprehensively on a broad set of attack cases. In total, the system audit logs used in our evaluations contain 6, 808, 436 system entities and 244, 749, 762 system events. Our evaluations aim to answer the following research questions:

- **RQ1:** How effective is ZEBRA in revealing the attack sequence and reducing the size of the system dependency graph?
- **RQ2:** How efficient is ZEBRA in executing TSTL search queries over the big system audit logging data?

- **RQ3:** How efficient is ZEBRA in executing TSTL tracking queries over the big system audit logging data?
- **RQ4:** How concise is TSTL in specifying search and tracking analyses compared to general-purpose query languages?

RQ1 aims to evaluate the overall effectiveness of ZEBRA in mitigating the dependency explosion and revealing the attack sequence. RQ2 and RQ3 aim to evaluate the efficiency of ZEBRA in TSTL query execution, and measure the performance speedup achieved by the TSTL query scheduler. RQ4 aims to evaluate the conciseness of TSTL in expressing complex attack patterns and tracking conditions.

### 5.1 Evaluation Setup

The deployed server has an AMD(R) EPYC(R) 7352 (2.30 GHz) CPU and 32GB of RAM running 64-bit Ubuntu 20.04 OS. To evaluate ZEBRA, we constructed an evaluation benchmark of 28 attack cases from four sources: 8 multi-host multi-step intrusive attacks based on the Cyber Kill Chain framework [5] and CVE [4] (for Linux and Windows hosts), 10 attacks based on commonly used exploits in prior studies [42, 43, 52] (for Linux hosts), 5 malware samples selected from VirusSign (for Windows hosts), and 5 cases from the DARPA TC dataset [36]. Except for the DARPA TC cases, we performed the rest 23 cases on our own hosts (1 Windows host and 8 Linux hosts) to collect system audit logs. The deployed server and hosts are frequently used by more than ten active users to perform various daily tasks, including file manipulation, text editing, and software development. When we perform the attacks and conduct the evaluations, the server and hosts continue to serve other users. This setup ensures that enough noise of benign background traffic is collected in together with malicious activities, representing the realworld deployment. The total monitoring length is 10 days for the 5 DARPA TC cases and 12 days for our 23 attack cases. Table 4 shows the list of all attack cases, which cover various OSs, vulnerabilities (e.g., Firefox backdoor, shellshock), and exploits (e.g., Drakon APT).

*5.1.1 Attacks Based on Commonly Used Exploits.* We constructed 10 attacks based on commonly used exploits [42, 43, 52]:

(1) Wget Executable (Case malicious wget): The attacker uses wget to download an executable script and executes it. (2) Illegal Storage (Case malicious\_illegal\_store): A server administrator uses wget to download suspicious files to other user's home directory. (3) Hide File (Case malicious\_hide\_file): The attacker downloads a malicious file and hides it by changing its file name and location. (4) Backdoor Download (Case malicious\_backdoor\_dl): A malicious insider uses wget to download the backdoor malware from a compromised server and hides it among normal files. (5) Annoying Server User (Case malicious\_server\_usr): The annoying user logs into other user's home directories on a vulnerable server and downloads a script to write some garbage data. (6) Password-Free Theft (Case malicious\_ssh\_theft): The attacker logs into other user's server via ssh and appends her public key to the ~/.ssh/authorized\_keys file to leave a persistent backdoor. (7) Wget-GCC-Crash (Case malicious\_gcc\_crash): The attacker logs into other's server via ssh, uses wget to download a C source code file, and uses GCC to compile it. The attacker then executes this malicious executable file to exhaust the memory and crash the system. (8) Scan and Login (Case malicious\_scan\_login): The attacker uses Nmap to explore the accessible servers whose port 22 is open for SSH connection. The attacker

Case ID	Case Name	os
multistep_cmd_injection	Command-line injection	Linux
multistep_data_leakage	Data leakage after penetration	Linux
multistep_netcat_backdor	Leaving a netcat backdoor after penetration	Windows
multistep_password_crack	Password crack after penetration	Linux
multistep_penetration	Shellshock penetration	Linux
multistep_phishing_email	Phishing email	Windows
multistep_supply_chain	Supply chain attack	Linux
multistep_wannacry	WannaCry	Windows
malicious_wget	Using wget to download and execute script	Linux
malicious_illegal_store	Storing in another user's home directory	Linux
malicious_hide_file	Downloading and hiding malicious file	Linux
malicious_backdoor_dl	Downloading backdoor malware with noise	Linux
malicious server usr	Server user performing malicious actions	Linux
malicious_ssh_theft	Adding public key to another user's profile	Linux
malicious_gcc_crash	Using gcc to compile and run code that crashes	Linux
-0 -	the system.	
malicious_scan_login	Nmap scan and login for ssh	Linux
malicious_pwd_reuse	Password decode with John the Ripper password	Linux
	cracker	
malicious_student	Student changing midterm score on server	Linux
malware_autorun	Trojan.Autorun	Windows
malware_danger	Trojan.Danger	Windows
malware_hijack	Virus.Hijack	Windows
malware_infector	Virus.Infector	Windows
malware_sysbot	Virus.Sysbot	Windows
tc_fivedirections_1	05092019 1326 - FiveDirections 2 - Firefox Drakon	Linux
	APT Elevate Copykatz Sysinfo	
tc_fivedirections_2	05172019 1226 - FiveDirections 3 - Firefox DNS	Linux
	Drakon APT FileFilter-Elevate	
tc_theia	05152019 1448 - THEIA 1 - Firefox Drakon APT	Linux
	BinFmt-Elevate Inject	
tc_trace	05142019 1008 - TRACE 2 - Firefox Drakon APT	Linux
	Elevate Inject	
tc_marple	05092019 1357 - MARPLE 1 - Firefox Drakon APT	Linux
T 11 4 00 11	le anna in ann analmatian han ale	1

 Table 4: 28 attack cases in our evaluation benchmark

then uses a script to automatically test if there exists a passwordless login with SSH keys to the discovered servers. (9) Password Reuse (Case malicious\_pwd\_reuse): An administrator decodes the /etc/shadow file with the John the Ripper password cracker [11], and uses the cracked password to login as another user. (10) Cheating Student (Case malicious\_student): A cheating student hacks into her school's Apache server and downloads midterm scores.

5.1.2 Multi-Host Multi-Step Intrusive Attacks. We constructed 8 multi-host multi-step intrusive attacks based on the Cyber Kill Chain [5] framework and CVE [4]. In these attackers, the attacker used an external host (Command & Control (C2) server) to perform initial penetration, distribute malware, and exfiltrate data. The first host compromised by the attacker is named as Host 1, which is a starting point to perform lateral movement and other malicious actions to compromise more hosts inside the network.

(11) Shellshock Penetration (Case multistep\_penetration): The attacker exploits the Shellshock vulnerability [22] to execute arbitrary code from environment variables on Host 1.

(12) Password Crack (Case multistep\_password\_crack): After the initial penetration on Host 1 in the previous attack, the attacker connects to Dropbox and downloads an image where C2 server's IP address is encoded in the image. This behavior is a common practice shared by APT attacks [29, 38] to evade the detection. Based on the IP, the attacker downloads a malware from the C2 server to Host 1. When the malware is executed, it scans the SSH configuration file to locate other reachable hosts in the network. After this discovery phase, the malware downloads another script from the C2 server and sends it to these discovered hosts to steal password from them.

(13) Data Leakage (Case multistep\_data\_leakage): After compromising the discovered hosts in the previous attack, the attacker steals sensitive data files, by scanning the file system, putting files into a compressed file, and transferring it back to the C2 server.

(14) Command-Line Injection (Case multistep\_cmd\_injection): The victim host runs Kodi Mediaplayer, which exports remote control API as a web service. One of its input sanitizations has an error that fails to filter invalid input from the outside, which in turn allows the attacker to inject arbitrary command blended in one of its requests. This attack is inspired by the Jeep-Cherokee attack case [23] where the attacker gains control over the vehicle from remote.

(15) Supply Chain Attack (Case multistep\_supply\_chain): The attacker discovers that the GNU Wget version that runs on a victim server is vulnerable to writing arbitrary files by deceptively redirecting requests from HTTP to a compromised FTP server (CVE-2016-4971 [24]). The attacker then embeds a common remote access trojan (RAT) into a Ubuntu package and compromises one of the Ubuntu repositories. In this way, when the victim server uses wget to download Ubuntu packages, the requests are redirected to the attacker's FTP server, and the downloaded package contains the RAT. When the victim installs the downloaded packages on the victim server, the RAT is triggered, establishing a C2 channel.

(16) Phishing Email (Case multistep\_phishing\_email): A malicious Trojan is downloaded as an Email attachment and the enclosed macro is triggered by Microsoft Word. This allows the attacker to run arbitrary code in the context of the current user (CVE-2017-11882 [26]). After the initial penetration via the phishing email, the attacker steals sensitive data files from the compromised host.

(17) Netcat Backdoor (Case multistep\_netcat\_backdor): A malicious Trojan is downloaded by a victim user from a compromised HTTP server via a deceptive URL (CVE-2018-14574 [28]). The attacker penetrates into the victim host through the Trojan backdoor, and uses the netcat utility to maintain a persistent Netcat backdoor.

(18) WannaCry (Case multistep\_wannacry): An attacker exploits the EternalBlue vulnerability (CVE-2017-0146 [25]) in network to gain access to the machines, and then encrypts data.

5.1.3 Real-World Malware Cases. We obtained a dataset of free Windows malware samples from VirusSign [27]. We focused on 5 largest categories (i.e., Trojan.Autorun, Trojan.Danger, Virus.Hijack, Virus.Infector, Virus.Sysbot), and we randomly selected 1 malware sample for each category (*Cases malware\_autorun, malware\_danger, malware\_hijack, malware\_infector, and malware\_sysbot*).

5.1.4 DARPA TC Attack Cases. We selected 5 attack cases from the DARPA Transparent Computing (TC) Engagement #5 data release [21]. Specifically, the dataset consists of the captured system audit logs of six performer systems (i.e., ClearScope, FiveDirections, THEIA, TRACE, CADETS, and MARPLE) under the attack of the red team using different attack strategies. The audit logs include both benign system activities and attack activities. The dataset also includes a ground-truth report with attack descriptions and setups for the cases. We first retrieved the logs for the five performers with desktop OS's (excluding ClearScope that runs Android). After examining the logs, we found that the logs for CADETS lack key attributes (e.g., file name), making us unable to confirm the attack ground truth to conduct evaluations. Thus, we do not consider CADETS cases. Nevertheless, similar attacks were already performed for other performer systems and their logs are covered. For the other four performer systems, the attack cases for the same

	Ts	TL	Naive Tracking			
Case	# Nodes	# Edges	# Nodes	# Edges		
multistep_cmd_injection	197	349	260	1136		
multistep_data_leakage	89	144	279	600		
multistep_netcat_backdor	360	4587	845	10963		
multistep_password_crack	311	628	898	1880		
multistep_penetration	440	817	689	1357		
multistep_phishing_email	35	222	664	36875		
multistep_wannacry	322	7205	424	7940		
malicious_wget	45	86	46	95		
malicious_illegal_store	15	24	25	44		
malicious_hide_file	67	42	237	404		
malicious_backdoor_dl	25	36	36	58		
malicious_server_usr	118	226	218	426		
malicious_pwd_reuse	29	48	145	2716		
malicious_student	60	97	64	162		
malware_danger	2046	5769	4197	82600		
malware_hijack	706	4185	12852	83687		
malware_infector	498	3966	2067	28643		
malware_sysbot	1833	7819	2015	29092		
tc_fivedirections_1	12171	606184	74221	9373745		
tc_fivedirections_2	13478	444112	85779	12187753		
tc_theia	8946	491515	200057	4979615		
tc_trace	9332	62530	459639	3463162		
Total	51056	1640549	845420	30292549		

Table 5: Sizes of output system dependency graphs from TSTL tracking queries and baseline dependency tracking. Only cases that use constraint expressions are included.

performer system are largely similar, and thus we selected at least one attack case from each system to include in our evaluation benchmark. To use the logs for evaluation, we developed a tool to parse the released logs and loaded the parsed system entities and system events into ZEBRA's databases. Our 5 cases are: *tc\_fivedirections\_1*, *tc\_fivedirections\_2*, *tc\_marple*, *tc\_theia*, and *tc\_trace* 

### 5.2 Evaluation Results

5.2.1 RQ1: Effectiveness of ZEBRA. Effectiveness in Reveal the Attack Sequence. To evaluate the effectiveness of ZEBRA in revealing the attack sequence, for each attack case, we construct a series of TSTL search and tracking queries for progressively investigating the case. Specifically, we set the key system events as starting events according to the ground truth, and construct TSTL queries to reveal the entire attack sequence. In practice, such information can easily be obtained as detection alerts from intrusion detection systems [59]. For example, in the tc theia case, the ground truth gives "sshdlog" as a file written by the attacker to the disk, so we construct a search query with the file writing event as the POI event. Then, we construct a TSTL tracking query to track the dependencies of the POI event. Once we have the first query, we execute it, and then inspect the execution results to construct the next query. When constructing the queries, we assume no knowledge of the ground truth except for the starting events.

Our evaluation results are as follows: for all 28 attack cases, we are able to successfully identify all key attack-relevant entities and events and reveal the entire attack sequences, using  $\leq 5$  TSTL search and tracking queries. The investigation results have been verified against the ground truth after the investigation is done.

Effectiveness in Mitigating the Dependency Explosion. We further evaluate the effectiveness of ZEBRA in mitigating the dependency explosion problem, by measuring how much the system dependency graphs can be reduced with fine-grained control of the dependency tracking process provided by TSTL. As we have already verified that the attack sequences are preserved in the final graphs, an approach that has higher reduction rate is more powerful in filtering out attack-irrelevant parts. For the comparison baseline, we select the original dependency tracking algorithm proposed in [48]. There also exist approaches that extend over [48] and attempt to refine causal dependencies. However, these approaches either rely on intrusive system changes [45, 54] such as binary instrumentation and kernel customization, or execution profiles [52] that are costly to obtain, making their practical adoption still questionable. It is important to note that the goal of ZEBRA is orthogonal to these approaches. Rather than trying to refine the causal dependencies, ZEBRA aims to enable fine-grained control of the tracking and search processes by incorporating user knowledge with a DSL. Nevertheless, ZEBRA can seamlessly integrate with these approaches, by changing the dependency tracking algorithm described in Section 4.3. Thus, we do not compare with these approaches.

Specifically, for each case, we measure the number of entities and events in the dependency graphs produced by TSTL tracking queries and the baseline dependency tracking counterparts. We only include the TSTL tracking queries with constraints specified, as for the unconstrained tracking, our approach is equivalent to the baseline approach. Table 5 shows the results. We observe *a* 16.56*x reduction in the number of entities and a* 18.46*x reduction in the number of events* across all tracking queries for all cases. These results demonstrate the effectiveness of human-in-the-loop control in mitigating the dependency explosion.

5.2.2 RQ2: Efficiency of TSTL Search Query Execution. We measure the runtime performance of ZEBRA in executing TSTL search queries, particularly the performance speedup provided by the TSTL query scheduler (i.e., component-based scheduling described in Section 4.5) over the execution plans provided by the relational DBMS PostgreSQL and the graph DBMS Neo4j. For baseline comparisons, for each TSTL search query, we construct a semantically equivalent SQL query (using CROSS JOIN) and Cypher query, which specify the same subgraph pattern with the same set of constraints. To perform the measurement, for each TSTL search query, we execute it over both the PostgreSQL backend and the Neo4j backend. The difference lies in which database query will be compiled into once the TSTL execution engine decomposes the original TSTL query into components, as described in Section 4.5. Then, we execute the baseline SQL queries on the PostgreSQL backend and the baseline Cypher queries on the Neo4j backend. Note that having the same storage backend enables us to compare the performance differences between the scheduling plans provided by ZEBRA and by the DBMS.

The left part of Table 6 shows the execution time of the search queries aggregated over 20 rounds. The standard deviation is several magnitudes smaller than the mean value, which means that the mean values are reliable. The large size (more than 220K nodes and 23 million edges) of the DARPA TC attack cases exposes the inefficiency of importing data into Neo4j. This is because when we import the data into Neo4j, a complete graph needs to be built,

	Search							Tracking								
Case	# Queries		Run				# Wor		# Queries		Runtime			# Words		
	" Queries	TSTL (P)	SQL	Tstl (N)	Cypher	TSTL	SQL	Cypher	" Queries	TSTL (P)	SQL	Tstl (N)	Cypher	TSTL	SQL	Cypher
multistep_cmd_injection	4	183	256	1559	1607	60	736	88	5	192	3479	3948	1037600	49	1048	449
multistep_data_leakage	5	778	3026	2080	2675	95	1002	143	3	101	4475	2027	1305610	30	646	2193
multistep_netcat_backdor	4	281	543	1569	Timeout	73	864	122	4	298	3768	5690	Timeout	48	843	374
multistep_password_crack	4	385	1576	1851	2119	74	814	113	4	223	4543	6282	490839	38	853	366
multistep_penetration	3	440	3954	1754	Timeout	55	564	78	3	288	5051	15005	Timeout	18	618	264
multistep_phishing_email	3	234	2274	1594	Timeout	65	688	108	3	60	3355	1274	Timeout	57	648	297
multistep_supply_chain	2	28	410	1584	1624	33	426	57	2	52	2072	665	9330	10	406	176
multistep_wannacry	2	137	212	1447	Timeout	34	504	82	2	163	1068	4394	Timeout	38	437	198
malicious_wget	2	125	21880	1481	1541	38	438	65	3	78	4176	1409	31954	24	628	267
malicious_illegal_store	1	123	143	1319	1323	14	184	22	1	22	1135	678	20374	11	208	94
malicious_hide_file	2	121	260	1310	1377	29	372	48	2	31	2550	747	16165	13	415	176
malicious_backdoor_dl	3	232	372	1416	1528	42	552	66	1	23	1483	80	53644	11	213	94
malicious_server_usr	2	622	2576	2202	2328	32	434	61	2	295	2480	1510	1655745	16	411	182
malicious_ssh_theft	1	121	140	1554	1560	15	184	22	1	13	1060	625	4922	5	203	88
malicious_gcc_crash	1	122	139	1556	1593	15	184	22	1	16	1061	767	9556	5	203	88
malicious_scan_login	1	76	83	1426	1438	15	184	22	0	0	0	0	0	0	0	0
malicious_pwd_reuse	2	65	295	1488	1567	38	376	52	2	49	1271	693	550916	26	425	186
malicious_student	2	51	68	1310	1337	30	368	44	2	70	983	1319	2717	16	416	182
malware_autorun	1	45	61	1369	Timeout	15	184	22	1	584	1679	12848	Timeout	12	213	91
malware_danger	1	249	7161	2462	Timeout	24	254	43	1	924	1278	25606	Timeout	11	213	91
malware_hijack	1	519	9984	2016	Timeout	24	254	43	1	1068	1387	13986	Timeout	8	212	88
malware_infector	1	111	561	1515	Timeout	21	250	39	1	351	1326	7330	Timeout	8	212	88
malware_sysbot	1	496	1150	1633	Timeout	21	250	39	1	861	1330	19284	Timeout	8	212	88
tc_fivedirections_1	3	47174	73302	-	-	55	680	-	3	55511	241136	-	-	34	635	-
tc_fivedirections_2	3	81075	Timeout	-	-	64	692	-	3	22370	Timeout	-	-	24	631	-
tc_marple	1	697944	Timeout	-	-	19	188	-	1	30981	Timeout	-	-	8	212	-
tc_theia	3	23620	27293	-	-	55	622	-	3	26960	130832	-	-	21	622	-
tc_trace	1	26096	26345	-	-	19	188	-	1	7178	68678	-	-	8	212	-

Table 6: The table separates the results for search and tracking. Each part lists the number of queries, the execution time (in milliseconds) of queries, and query length (in words). TSTL with PostgreSQL backend (TSTL (P)), SQL, TSTL with Neo4j backend (TSTL (N)), and Cypher are evaluated. Each query was executed for 20 rounds. Time out threshold is 30 minutes.

	Local (P)	Remote (P)	Local (N)	Remote (N)			
Ratio	17/60	43/60	12/49	20/49			
Runtime (ms)	<1.0	3939.7	<1.0	1580.9			
Raw Runtime (ms)	495.6	6867.1	168.2	1578.3			

### Table 7: The ratios and execution times of TSTL local and remote search queries over PostgreSQL (P) and Neo4j (N) backends and corresponding raw SQL and Cypher queries.

which takes a lot of time. Such a time-consuming data importing process is very costly (~20 days each case), so we omit the evaluation of DARPA cases on the Neo4j database (marked with "-").

To further evaluate the performance of different optimization mechanisms, we analyze the execution time of local (i.e., over the inmemory graph) and remote (i.e., over the database) search queries separately. To be fair, we make sure that the results of local and remote searches are the same. Table 7 shows the results. Note that we only evaluated the cases that didn't raise timeout errors.

From Tables 6 and 7, we have the following observations: (1) For TSTL search queries, TSTL query scheduler is more efficient than the execution plans provided by PostgreSQL and Neo4j. For nontimeout cases, our scheduler is 11.54x faster than PostgreSQL but only 1.06x faster than Neo4j on average, other queries are either timeout or out-of-memory (both marked with "Timeout"). That is because our optimization mechanisms on search execution work better on reducing workloads for SQL CROSS JOIN clause. Cypher is designed to search for relationships within small steps, so the execution times of TSTL (N) and Cypher on non-timeout cases are similar; (2) TSTL search queries executed over the PostgreSQL backend are more efficient than the ones over the Neo4j backend. That is because Neo4j has to load the whole graph into memory before it can execute queries [51], which is inefficient. (3) Both the local in-memory buffering and remote execution scheduling optimization mechanisms contribute to the high efficiency of TSTL's search execution on the PostgreSQL backend, while only local buffering optimization contributes to the Neo4j backend. The reason is analyzed in (1).

5.2.3 RQ3: Efficiency of TSTL Tracking Query Execution. We measure the runtime performance of ZEBRA in executing TSTL tracking queries. For each TSTL tracking query, we construct a semantically equivalent standalone recursive query in SQL using the recursive WITH clause. Similarly, we construct a semantically equivalent Cypher query using the path matching clause. For example, MATCH

(start: {id:123})-[\*1..5]-> (end) matches all the paths (i.e., a series of relationships) ranging from 1 hop to 5 hops that start from the *start* node. Unfortunately, these clauses lack fine-grained constraints on each hop. So we have to match all the paths first, then filter out paths that do not satisfy the causal dependencies and our specified constraints (see Section 4.4).

The right part of Table 6 shows the average execution time of the tracking queries aggregated over 20 rounds (with small standard deviation). Similar to RQ2, we omit the evaluation of DARPA cases on the Neo4j database (marked with "-"). In addition, even if the path matching supports unlimited hops theoretically, the unlimited hop matching hardly stops and often incurs OutofMemory exceptions even on a small graph (~1K edges). Taking into account the resulting coverage (compared to unbounded query results) and the number of valid cases (i.e., neither timeout nor out-of-memory), we bound the maximum hops of path matching in Cypher queries to 3.

From Table 6, we have the following observations: (1) For TSTL tracking queries, TSTL query scheduler is more efficient than the execution plans provided by PostgreSQL and Neo4j. For non-timeout cases, our scheduler is 27.72x faster than PostgreSQL and 281.38x faster than Neo4j on average, while other queries are either timeout

or out-of-memory; (2) As the size of the input grows, TSTL executes much more efficiently than SQL and Cypher queries. For instance, in the *tc\_fivedirections\_1* case with 225, 416 nodes and 23, 051, 514 edges, the SQL query times out after 30 minutes. (3) TSTL tracking queries executed over the PostgreSQL backend are more efficient than the ones over the Neo4j backend.

5.2.4 RQ4: Conciseness of TSTL. We further compare the conciseness of TSTL queries with the SQL and Cypher queries mentioned in RQ2 and RQ3, by measuring the number of words excluding comments. Table 6 shows the results. We observe that TSTL is more concise than SQL and Cypher for all cases. Specifically, TSTL is 11.58x and 21.54x more concise than SQL for search and tracking queries, and TSTL is 1.63x and 9.10x more concise than Cypher for search and tracking queries (excluding DARPA TC cases). This is because compared to SQL and Cypher, TSTL directly models the high-level, domain-specific concepts (system entities and events) instead of the low-level database concept details.

### 6 DISCUSSION

Limitations. ZEBRA relies on the system audit logs captured by system auditing frameworks and parses and stores the collected system audit logging data in databases. As mentioned in Section 3, attacks on OS kernels, system auditing frameworks, databases, and attacks that are not captured by system auditing are not considered by ZEBRA. Besides, the currently data model of ZEBRA considers files, processes, network sockets, and their interaction events. Certain system entities, like registry locations for Windows, cannot be natively expressed by the underlying model of ZEBRA. When parsing the logs from the DARPA TC cases, we treat registry locations as file entity nodes and edits as file-write event edges. In addition, the query optimizations employed by ZEBRA are restrained to a per-query basis. This means that locally available information of system dependency graphs assigned to variables aren't considered when querying from remote databases unless the local graph query is explicitly stated (as shown in the rule (source\_expr)). However, by performing semantic analysis across the queries, it is possible to leverage the design of TSTL to avoid redoing part of queries. In future work, we plan to add support for additional entities like registries to the language syntax and add cross-query optimizations. We also plan to improve the level of automation of query construction by exploring approaches like query synthesis [64].

**Forensics of Real-World Attacks.** Advanced Persistent Threats (APT) and other real-world attacks are sophisticated (multi-step attacks exploiting various vulnerabilities) and stealthy (staying dormant for long period). Due to the advances of log compression techniques [62, 65] and continuing decreases of storage costs, storing system audit logs for months even years becomes affordable. Furthermore, recent distributed database solutions [2, 3] show promising results to improve the analysis performance of the logs. By operating together with these solutions, ZEBRA can be efficiently applied to long-period log data for investigation.

### 7 RELATED WORK

**Data Provenance.** Data provenance is originally proposed to trace the historical records and origins of data in database system [32, 63].

This information can help determine the validity and confidence of data. Data provenance has been widely used in various scenarios, such as fault injection [57], reproducibility [56], and so on [39, 44, 61, 66]. This paper mainly focuses on the provenance information of system-level entities and events.

Forensic Analysis via System Audit Logs. Causal dependency tracking based on system auditing data plays a critical role for forensic analysis. King et al. [48, 49] proposed a backward causality tracking technique by automatically reconstructing a series of events that are dependent on a user-specified POI event. Recent efforts have been made to mitigate the dependency explosion problem by performing fine-grained dependency tracking [45, 46, 50, 54], prioritizing dependencies [43, 52], customizing kernel [30], and optimizing storage [62, 65]. However, these techniques suffer from adoption limitations as they mainly rely on heuristic rules that cause loss of information [48], intrusive system changes such as binary instrumentation [50, 54], or execution profiles that have limited generalizations [43, 52]. Besides causality tracking, research has been proposed to search system audit logs for attack investigation, anomaly detection, and threat hunting [40-42, 58]. The scope of ZEBRA is different from all these works, as none of these works proposed to integrate the search and tracking operations via a domain-specific language to facilitate progressive investigation.

Database Query Languages. Relational databases based on SQL [16] provide language constructs for joins, facilitating the specification of subgraph patterns for search. However, these languages lack explicit constructs for easily chaining constraints between relations (i.e., tables) for tracking dependencies between high-level system events. Graph databases [12] provide semantic query languages (e.g., Cypher) for chaining constraints among nodes in graphs. For instance, the path matching clause of Cypher could match variablelength paths. But it can only specify the same constraints (e.g., operation type is "write") for all relations rather than fine-grained constraints (e.g., causality dependencies) between relations, which makes it hard to implement various tracking constraints concisely (discussed in Section 5.2.2). Similarly, NoSQL tools [33] also lack efficient supports for tracking. Unlike TSTL which models the highlevel, domain-specific computer system concepts, these generalpurpose query languages model low-level database concepts like tables or nodes. This leads to verbose queries that are hard to write and revise, hindering the iterative attack investigation process.

**Security-Related Languages.** There exist domain-specific languages in a variety of security fields that have a well-established corpus of low level algorithms, such as threat descriptions [6, 17], secure overlay networks [47, 53], and network intrusions [31, 35]. These languages are explicitly designed to solve domain-specific problems, providing specialized constructs for their particular problem domain and eschewing irrelevant features. In contrast to these languages, TSTL focuses on facilitating integration of search and tracking for efficient attack investigation. The language features provided by TSTL center around specifying various types of queries with constraints and manipulating resulting graphs generated from TSTL queries. Splunk [15] and Elasticsearch [9] are distributed search and analytic engine for application logs, which provide search languages based on keywords and shell-like piping. These languages are too simple to support complex analytics like subgraph search or causality tracking, as compared to TSTL.

#### CONCLUSION 8

We have presented ZEBRA, a system that enables efficient attack investigation via synergistically integrating search and tracking over system audit logs through a domain-specific language, TSTL.

### REFERENCES

- [1] [n.d.]. ANTLR. http://www.antlr.org/.
- [2] [n.d.]. Apache Cassandra. https://cassandra.apache.org/.
- [3] [n.d.]. Apache HBase. http://hbase.apache.org/.
- [n.d.]. Common Vulnerabilities and Exposures. https://cve.mitre.org/. [4] [5] [n.d.]. Cyber Kill Chain. https://www.lockheedmartin.com/en-us/capabilities/ cyber/cyber-kill-chain.html.
- [6] [n.d.]. Cyber Observable eXpression. https://cyboxproject.github.io/.
- [n.d.]. Cypher Query Language. http://neo4j.com/developer/cypher/.
- [8] [n.d.]. Demo Video of Zebra. https://youtu.be/ahSmUk3YeCE.
- [9] [n.d.]. Elasticsearch. https://www.elastic.co/.
- [10] [n.d.]. Event Tracing for Windows. https://docs.microsoft.com/en-us/windows/
- win32/etw/event-tracing-portal. [11] [n.d.]. John the Ripper password cracker. https://www.openwall.com/john/.
- [12] [n.d.]. Neo4j. http://neo4j.com/.
- [13] [n.d.]. PostgreSQL. http://www.postgresql.org/.
- [14] [n.d.]. ProcMon. https://docs.microsoft.com/en-us/sysinternals/downloads/ procmon.
- [15] [n.d.]. Splunk. http://www.splunk.com/.
- [16] [n.d.]. SQL: Structured Query Language. http://www.iso.org/iso/catalogue\_ detail.htm?csnumber=45498.
- [17] [n.d.]. Structured Threat Information eXpression. http://stixproject.github.io/.
- [18] [n.d.]. Sysdig. http://www.sysdig.org/ [19] [n.d.]. The 15 biggest data breaches of the 21st century. https://www.csoonline.
- com/article/2130877/the-biggest-data-breaches-of-the-21st-century.html [20] [n.d.]. The Linux Audit Framework. https://github.com/linux-audit/
- [n.d.]. Transparent Computing Engagement 5 Data Release. https://github.com/ [21]
- darpa-i2o/Transparent-Computing/blob/master/README.md. [22] 2014. CVE-2014-6271. https://cve.mitre.org/cgi-bin/cvename.cgi?name=CVE-
- 2014-6271.
- 2015. Jeep-Cherokee Attack. https://www.kaspersky.com/blog/remote-car-[23] hack/9395/
- [24] 2016. CVE-2016-4971. https://cve.mitre.org/cgi-bin/cvename.cgi?name=CVE-2016-4971
- 2017. CVE-2017-01464. https://cve.mitre.org/cgi-bin/cvename.cgi?name=cve-[25] 2017-0146
- [26] 2017. CVE-2017-11882. https://cve.mitre.org/cgi-bin/cvename.cgi?name=CVE-2017-11882
- 2017. VirusSign Malware Research & Data Center. http://www.virussign.com/.
- [28] 2018. CVE-2018-14574. https://cve.mitre.org/cgi-bin/cvename.cgi?name=CVE-2018-14574.
- [29] 2 [n.d.]. VPNFilter: New Router Malware with Destructive Capabilities. https://symantec-enterprise-blogs.security.com/blogs/threat-intelligence/ vpnfilter-iot-malware.
- [30] Adam M. Bates, Dave Tian, Kevin R. B. Butler, and Thomas Moyer. 2015. Trustworthy Whole-System Provenance for the Linux Kernel. In Proceedings of USENIX Security Symposium (USENIX Security).
- [31] Kevin Borders, Jonathan Springer, and Matthew Burnside. 2012. Chimera: A Declarative Language for Streaming Network Traffic Analysis. In Proceedings of USENIX Security Symposium (USENIX Security).
- [32] Peter Buneman, Sanjeev Khanna, and Tan Wang-Chiew. 2001. Why and where: A characterization of data provenance. In International conference on database theory, Springer, 316-330.
- [33] Kristina Chodorow. 2013. MongoDB: the definitive guide: powerful and scalable data storage. " O'Reilly Media, Inc."
- Scott A. Crosby and Dan S. Wallach. 2009. Efficient Data Structures for Tamper-[34] Evident Logging. In USENIX Security Symposium. 317-334.
- [35] Frédéric Cuppens and Rodolphe Ortalo. 2000. LAMBDA: A Language to Model a Database for Detection of Attacks. In Recent Advances in Intrusion Detection (RAID), 197-216.
- [36] DARPA. 2014. Transparent Computing, Defense Advanced Research Projects Agency. http://www.darpa.mil/program/transparent-computing.
- [37] Pengcheng Fang, Peng Gao, Changlin Liu, Erman Ayday, Kangkook Jee, and Ting Wang. 2022. Back-Propagating System Dependency Impact for Attack Investigation. In 31st USENIX Security Symposium (USENIX Security). 18. [38] FireEye Inc. 2015. HammerToss: Stealthy Tactics Define a Russian Cyber Threat
- Group. Technical Report. FireEye Inc.

- [39] Juliana Freire, David Koop, Emanuele Santos, and Cláudio T Silva. 2008. Provenance for computational tasks: A survey. Computing in Science & Engineering 10, 3 (2008), 11-21.
- [40] Peng Gao, Fei Shao, Xiaoyuan Liu, Xusheng Xiao, Zheng Qin, Fengyuan Xu, Prateek Mittal, Sanjeev R Kulkarni, and Dawn Song. 2021. Enabling efficient cyber threat hunting with cyber threat intelligence. In 2021 IEEE 37th International Conference on Data Engineering (ICDE). 193-204.
- Peng Gao, Xusheng Xiao, Ding Li, Zhichun Li, Kangkook Jee, Zhenyu Wu, [41] Chung Hwan Kim, Sanjeev R. Kulkarni, and Prateek Mittal. 2018. SAQL: A Stream-based Query System for Real-Time Abnormal System Behavior Detection. In Proceedings of the 27th USENIX Conference on Security Symposium (USENIX Security), 639–656.
- [42] Peng Gao, Xusheng Xiao, Zhichun Li, Fengyuan Xu, Sanjeev R. Kulkarni, and Prateek Mittal. 2018. AIQL: Enabling Efficient Attack Investigation from System Monitoring Data. In Proceedings of the 2018 USENIX Annual Technical Conference (USENIX ATC). 113-125.
- Wajih Ul Hassan, Shengjian Guo, Ding Li, Zhengzhang Chen, Kangkook Jee, [43] Zhichun Li, and Adam Bates. 2019. NODOZE: Combatting Threat Alert Fatigue with Automated Provenance Triage. In Proceedings of the Network and Distributed System Security Symposium (NDSS).
- [44] Melanie Herschel, Ralf Diestelkämper, and Houssem Ben Lahmar. 2017. A survey on provenance: What for? What form? What from? The VLDB Journal 26, 6 (2017), 881-906
- Yang Ji, Sangho Lee, Evan Downing, Weiren Wang, Mattia Fazzini, Taesoo Kim, [45] Alessandro Orso, and Wenke Lee. 2017. Rain: Refinable attack investigation with on-demand inter-process information flow tracking. In Proceedings of the 2017 ACM SIGSAC Conference on Computer and Communications Security (CCS). ACM, 377-390
- [46] Yang Ji, Sangho Lee, Mattia Fazzini, Joey Allen, Evan Downing, Taesoo Kim, Alessandro Orso, and Wenke Lee. 2018. Enabling refinable cross-host attack investigation with efficient data flow tagging and tracking. In 27th {USENIX} Security Symposium (USENIX Security). 1705-1722.
- Charles Edwin Killian, James W. Anderson, Ryan Braud, Ranjit Jhala, and Amin M. [47] Vahdat. 2007. Mace: Language Support for Building Distributed Systems. In Programming Language Design and Implementation (PLDI). 179-188.
- Samuel T. King and Peter M. Chen. 2003. Backtracking intrusions. In Proceedings [48] of the Nineteenth ACM Symposium on Operating Systems Principles (SOSP). 223-236
- [49] Samuel T. King, Zhuoqing Morley Mao, Dominic G. Lucchetti, and Peter M. Chen. 2005. Enriching Intrusion Alerts Through Multi-Host Causality. In Proceedings of the 12th Network and Distributed System Security Symposium (NDSS).
- [50] Yonghwi Kwon, Fei Wang, Weihang Wang, Kyu Hyung Lee, Wen-Chuan Lee, Shiqing Ma, Xiangyu Zhang, Dongyan Xu, Somesh Jha, Gabriela F Ciocarlie, et al. 2018. MCI: Modeling-based Causality Inference in Audit Logging for Attack Investigation.. In Proceedings of the Annual Network and Distributed System Security Symposium (NDSS).
- [51] Zhenyuan Li, Qi Alfred Chen, Runqing Yang, Yan Chen, and Wei Ruan. 2021. Threat detection and investigation with system-level provenance graphs: A survey. Computers & Security 106 (2021), 102282. https://doi.org/10.1016/j. cose.2021.102282
- [52] Yushan Liu, Mu Zhang, Ding Li, Kangkook Jee, Zhichun Li, Zhenyu Wu, Junghwan Rhee, and Prateek Mittal. 2018. Towards a Timely Causality Analysis for Enterprise Security. In Proceedings of the Network and Distributed System Security Symposium (NDSS)
- [53] Boon Thau Loo, Tyson Condie, Minos Garofalakis, David E. Gay, Joseph M. Hellerstein, Petros Maniatis, Raghu Ramakrishnan, Timothy Roscoe, and Ion Stoica. 2006. Declarative Networking: Language, Execution and Optimization. In Proceedings of the 2006 ACM SIGMOD International Conference on Management of Data (SIGMOD). 97-108.
- [54] Shiqing Ma, Xiangyu Zhang, and Dongyan Xu. 2016. ProTracer: towards practical provenance tracing by alternating between logging and tainting. In Proceedings of the Network and Distributed System Security Symposium (NDSS)
- Sadegh M Milajerdi, Rigel Gjomemo, Birhanu Eshete, R Sekar, and VN Venkatakr-[55] ishnan. 2019. HOLMES: Real-Time APT Detection through Correlation of Suspicious Information Flows. (2019), 1137-1152.
- Simon Miles, Paul Groth, Miguel Branco, and Luc Moreau. 2007. The requirements [56] of using provenance in e-science experiments. Journal of Grid Computing 5, 1 (2007), 1-25.
- Thomas Naughton, Wesley Bland, Geoffroy Vallee, Christian Engelmann, and [57] Stephen L Scott. 2009. Fault injection framework for system resilience evaluation: fake faults for finding future failures. In Proceedings of the 2009 workshop on Resiliency in high performance. 23-28.
- [58] Thomas Pasquier, Xueyuan Han, Thomas Moyer, Adam Bates, Olivier Hermant, David Eyers, Jean Bacon, and Margo Seltzer. 2018. Runtime Analysis of Wholesystem Provenance. In Proceedings of the 2018 ACM SIGSAC Conference on Computer and Communications Security (CCS).
- [59] Vern Paxson. 1999. Bro: a system for detecting network intruders in real-time. Computer networks 31, 23-24 (1999), 2435-2463.

- [60] Xiaokui Shu, Frederico Araujo, Douglas L Schales, Marc Ph Stoecklin, Jiyong Jang, Heqing Huang, and Josyula R Rao. 2018. Threat intelligence computing. In Proceedings of ACM SIGSAC Conference on Computer and Communications Security (CCS).
- [61] Yogesh L Simmhan, Beth Plale, and Dennis Gannon. 2005. A survey of data provenance in e-science. ACM Sigmod Record 34, 3 (2005), 31–36.
- [62] Yutao Tang, Ding Li, Zhichun Li, Mu Zhang, Kangkook Jee, Xusheng Xiao, Zhenyu Wu, Junghwan Rhee, Fengyuan Xu, and Qun Li. 2018. NodeMerge: Template Based Efficient Data Reduction For Big-Data Causality Analysis. In Proceedings of the 2018 ACM SIGSAC Conference on Computer and Communications Security (CCS). 1324–1337.
- [63] Allison Woodruff and Michael Stonebraker. 1997. Supporting fine-grained data lineage in a database visualization environment. In *Proceedings 13th International*

Conference on Data Engineering (ICDE). IEEE, 91–102.

- [64] Xiaojun Xu, Chang Liu, and Dawn Song. 2017. Sqlnet: Generating structured queries from natural language without reinforcement learning. arXiv preprint arXiv:1711.04436 (2017).
- [65] Zhang Xu, Zhenyu Wu, Zhichun Li, Kangkook Jee, Junghwan Rhee, Xusheng Xiao, Fengyuan Xu, Haining Wang, and Guofei Jiang. 2016. High Fidelity Data Reduction for Big Data Security Dependency Analyses. In Proceedings of the 2016 ACM SIGSAC Conference on Computer and Communications Security (CCS).
- [66] Faheem Zafar, Abid Khan, Saba Suhail, Idrees Ahmed, Khizar Hameed, Hayat Mohammad Khan, Farhana Jabeen, and Adeel Anjum. 2017. Trustworthy data: A survey, taxonomy and future trends of secure provenance schemes. *Journal of network and computer applications* 94 (2017), 50–68.