## $L^{\infty}$ - and $L^2$ -sensitivity analysis for causal inference with unmeasured confounding

Yao Zhang<sup>1</sup> and Qingyuan Zhao<sup>2</sup>

<sup>1</sup>Stanford University <sup>2</sup>University of Cambridge

February 27, 2024

#### Abstract

Sensitivity analysis for the unconfoundedness assumption is crucial in observational studies. For this purpose, the marginal sensitivity model (MSM) gained popularity recently due to its good interpretability and mathematical properties. However, as a quantification of confounding strength, the  $L^{\infty}$ -bound it puts on the logit difference between the observed and full data propensity scores may render the analysis conservative. In this article, we propose a new sensitivity model that restricts the  $L^2$ -norm of the propensity score ratio, requiring only the average strength of unmeasured confounding to be bounded. By characterizing sensitivity analysis as an optimization problem, we derive closed-form sharp bounds of the average potential outcomes under our model. We propose efficient one-step estimators for these bounds based on the corresponding efficient influence functions. Additionally, we apply multiplier bootstrap to construct simultaneous confidence bands to cover the sensitivity curve that consists of bounds at different sensitivity parameters. Through a real-data study, we illustrate how the new  $L^2$ -sensitivity analysis can improve calibration using observed confounders and provide tighter bounds when the unmeasured confounder is additionally assumed to be independent of the measured confounders and only have an additive effect on the potential outcomes.

## 1 Introduction

A critical assumption for causal inference from observational studies is unconfoundedness, also known as strong ignorability [Rosenbaum and Rubin, 1983b, 1984]. The assumption is satisfied if a study has measured a sufficiently rich set of covariates (X) such that the control and treated outcomes, Y(0) and Y(1), are independent of the treatment assignment (Z) conditioning on X.

Assumption 1 (Unconfoundedness).  $Y(1), Y(0) \perp Z \mid X$ .

Assumption 1 has been central to the development of causal inference based on observational data. It enables researchers to estimate treatment effects through modelling the outcome distribution, the treatment assignment mechanism, or both. However, unconfoundedness is untestable using observational data.

Sensitivity analysis provides a device to assess how robust the conclusions of an observational study are against violations of unconfoundedness. In this work, we focus on sensitivity analysis methods based on the marginal sensitivity model (MSM), which is introduced below. Some other related sensitivity models are reviewed in Section 2.

#### 1.1 Marginal sensitivity models

In observational studies, propensity scores play a central role in treatment effect estimation. The observed data and full data propensity scores are defined as, with an abuse of notation,

$$e(x) = \mathbb{P}\{Z = 1 \mid X = x\}$$
 and  $e(x, y) = \mathbb{P}\{Z = 1 \mid X = x, Y(1) = y\}.$ 

Based on these two propensity scores, the well-known inverse probability weighting (IPW) [Horvitz and Thompson, 1952] identification formula can be written as

$$\mathbb{E}\left[Y(1) \mid X\right] = \mathbb{E}\left[\frac{ZY(1)}{e(X,Y(1))} \mid X\right] = \mathbb{E}\left[\frac{ZY}{e(X)} \mid X\right].$$
(1)

The first equality is attained by  $\mathbb{E}[ZY(1) \mid X, Y(1)] = Y(1)e(X, Y(1))$ . The second equality is based on Assumption 1, which implies that the two propensity scores above are equal for any value (x, y) in the data support  $\mathcal{X} \times \mathcal{Y}$ .

 $L^{\infty}$ -model. When Assumption 1 is relaxed in a sensitivity analysis, the second equality in (1) does not hold. However, it can still provide bounds for the expectation of Y(1) if one assumes e(X) and e(X, Y(1)) are not too different. Tan [2006] proposed a sensitivity model that bounds the difference between the propensity scores by

$$\Gamma^{-1} \le \frac{e(x)/[1-e(x)]}{e(x,y)/[1-e(x,y)]} \le \Gamma, \ \forall (x,y) \in \mathcal{X} \times \mathcal{Y},$$
(2)

where  $\Gamma \geq 1$  is a constant. We will refer to this as the  $L^{\infty}$ -marginal sensitivity model, because it bounds the  $L^{\infty}$ -norm of the logit difference between the two propensity

scores. This is related to another popular sensitivity model proposed by Rosenbaum [1987] that bounds the  $L^{\infty}$ -norm of the logit difference between the full data propensity scores evaluated at different values of the unmeasured confounder.

Note that the observed and full data propensity scores satisfy an additional "marginalization constraint": their ratio h(X, Y(1)) = e(X)/e(X, Y(1)) must satisfy

$$\mathbb{E}[h(X,Y) \mid X = x, Z = 1] = 1, \tag{3}$$

where we assume that Y = Y(1) whenever Z = 1. The constraint can be obtained by Bayes' rule; the proof is omitted here. Rewriting (2) as a constraint on h, we can define the  $L^{\infty}$ -marginal sensitivity models (MSM) as the following function class,

$$\mathcal{H}_{\infty}(\Gamma) = \{h : h(X, Y(1)) \text{ satisfies (2) and (3) almost surely}\}.$$
(4)

In what follows, we treat the observed data distribution, such as e(X) used in  $\mathcal{H}_{\infty}(\Gamma)$ , as given rather than estimated. For a fixed  $\Gamma \geq 1$ , Dorn and Guo [2023] derived sharp bounds for  $\mathbb{E}[Y(1)]$  by solving the optimization problem

$$\inf_{h} (\text{or sup}) \quad \mathbb{E}[h(X, Y)Y \mid Z = 1] \quad \text{subject to} \quad h \in \mathcal{H}_{\infty}(\Gamma).$$
(5)

The objective is a reformulation of  $\mathbb{E}[Y(1)]$  from the second step of (1). If we drop the equality (3) from  $\mathcal{H}_{\infty}(\Gamma)$ , (5) can be solved by linear-fractional programming [Aronow and Lee, 2013; Zhao et al., 2019]. However, the solution gives conservative bounds for  $\mathbb{E}[Y(1)]$ ; see Section 2.1 of Dorn and Guo [2023]. For the same  $\Gamma$ , subtracting the upper bound for  $\mathbb{E}[Y(0)]^1$  from the lower bound for  $\mathbb{E}[Y(1)]$ , we get a lower bound for the average treatment effect (ATE), ATE =  $\mathbb{E}[Y(1)] - \mathbb{E}[Y(0)]$ .

The  $L^{\infty}$ -MSM can be restrictive in practice because the constraint (2) must hold for all values of X. The  $L^{\infty}$ -norm is often a poor characterization of confounding strength because it is only determined by the worst-case that may not occur very often. As a result, the analysis may become overly pessimistic; we will see an example later.

 $L^2$ -model. Next, we introduce a new sensitivity model that restricts the average-case difference between the full and observed data propensity scores. First, observe that if we let  $\Gamma \to \infty$ , (2) reduces to a one-sided constraint,

$$h(x,y) \ge e(x), \ \forall (x,y) \in \mathcal{X} \times \mathcal{Y}.$$
 (6)

The lower bound in (6) must hold by the definition of h and the fact that  $e \in [0, 1]$ . After dropping (2), we need to find another approach to measure and restrict the strength of unmeasured confounding, i.e., the violation from Assumption 1. Observe that the first half of the assumption,  $Y(1) \perp Z \mid X$ , holds if and only if h(X, Y(1)) = 1,

<sup>&</sup>lt;sup>1</sup>The bound is obtained by maximizing  $\mathbb{E}[Y(0)]$  under an MSM between e(X, Y(0)) and 1 - e(X).

i.e., h(X, Y(1)) equals its mean whenever Z = 1. Then, we can restrict the violation by its second moment (i.e., its variance minus 1):

$$\Sigma_0 := \mathbb{E}[h^2(X, Y) \mid Z = 1] \le \Sigma, \tag{7}$$

where  $\Sigma$  is a sensitivity parameter like  $\Gamma$  in the  $L^{\infty}$ -MSM. Putting these constraints together, the  $L^2$ -sensitivity model is defined as

$$\mathcal{H}_2(\Sigma) = \{h : h(X, Y(1)) \text{ satisfies } (3), (6) \text{ and } (7) \text{ almost surely} \}.$$

For a fixed  $\Sigma$ , we will derive sharp bounds of  $\mathbb{E}[Y(1)]$  by solving

$$\inf_{h}(\sup) \quad \mathbb{E}[h(X,Y)Y \mid Z=1] \quad \text{subject to} \quad h \in \mathcal{H}_{2}(\Sigma).$$
(8)

While only restricting the average confounding strength, the  $L^2$ -model can still yield more optimistic bounds. This is because (2) needs to hold for all values of X, i.e.,  $\Gamma$ can be large as long as the confounding strength is strong given some value of X. In contrast, as long as the average strength over X is small, (7) can hold for a small  $\Sigma$ .

#### 1.2 Example: model comparison

On a distribution that satisfies both (2) and (7), we can compare the  $L^{\infty}$ - and  $L^2$ models for sensitivity analysis. Suppose that our dataset has one binary observed confounder  $X \sim \text{Bern}(p)$ , an unobserved confounder  $U \sim \mathcal{N}(0, 1)$  and

$$Z \sim \operatorname{Bern}\left\{b\left(\frac{\exp(2[1-X]U)}{1+\exp(2[1-X]U)}\right)\right\},\,$$

where  $b(\cdot) = \min(\max(\cdot, 0.025), 0.975)$ . Notice that Z is a fair coin when X = 1. There is only unmeasured confounding when X = 0. We simulated the outcomes

$$Y(1) = X - p + \sigma_p(U + U^3), \ Y(0) = Y(1) - 5 \text{ and } Y = ZY(1) + (1 - Z)Y(0).$$

By definition,  $\mathbb{E}[Y(1)] = 0$ . Let  $p = \mathbb{P}\{X = 0\}$  be the only parameter, and we search for a constant confounding strength  $\sigma_p$  such that  $\mathbb{E}[Y \mid Z = 1] = 1$  is satisfied. In other words, the IPW estimator of  $\mathbb{E}[Y(1)]$  equals 1, and the confouding bias due to not observing U is always 1. We can compute the most extreme odds ratio  $\Gamma_0$  and the true second moment  $\Sigma_0$  in this dataset by Monte Carlo simulation. The grey curves in Figure 1 illustrate the values of  $\Gamma_0$  and  $\Sigma_0$  under simulations with increasing p, where p is exactly the probability that the unmeasured confounding is effective. As a  $L^{\infty}$ -bound,  $\Gamma_0$  remains large at around 100 for all values of p. More naturally, our new measure of confounding  $\Sigma_0$  increases as p increases. This is because, by the law of total variance and the mean 1 constraint in (3), we have

$$\Sigma_0 + 1 = \mathbb{E}\Big[\mathbb{V}\big[h(X,Y) \mid X, Z = 1\big] \mid Z = 1\Big] \propto p \times \mathbb{V}\big[h(X,Y) \mid X = 0, Z = 1\big].$$

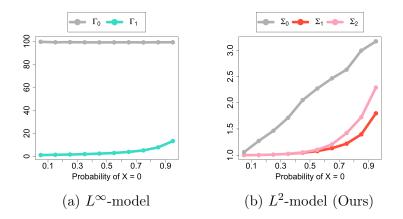


Figure 1: Measure of confounding strength in the  $L^{\infty}$ - and  $L^2$ -models. As the unmeasured confounding becomes effective with a large probability ( $\mathbb{P}\{X=0\}$  in our simulation), the measure of confounding strength in the  $L^2$ -model increases, while the measure in the  $L^{\infty}$ -model shows only small variation.

In sensitivity analysis, the lower bound of  $\mathbb{E}[Y(1)]$  decreases as  $\Gamma$  or  $\Sigma$  increases, relaxing the constraint in  $\mathcal{H}_{\infty}(\Gamma)$  or  $\mathcal{H}_{2}(M)$ . Joining all the lower bounds together gives a *sensitivity curve* for  $\mathbb{E}[Y(1)]$ . This curve intersects 0 at some point  $\Gamma_{1}$  or  $\Sigma_{1}$ , which we term as *sensitivity value*. This is related to the concept of design sensitivity; we refer the readers to [Rosenbaum, 2010; Huang et al., 2023] for more details.

As shown in Figure 1a, the analysis under the  $L^{\infty}$ -model always concludes that  $\mathbb{E}[Y(1)]$ can be 0 if  $\mathcal{H}_{\infty}(\Gamma_1)$  holds for  $\Gamma_1 \approx 15$ , while the true expectation  $\mathbb{E}[Y(1)] = 0$  even for  $\Gamma_0 \approx 100$ . The gap  $\Gamma_0 - \Gamma_1$  highlights the pessimism of MSM. In Figure 1b, our new sensitivity value  $\Sigma_1$  increases as p increases, which keeps the gap  $\Sigma_0 - \Sigma_1$  small. In the same figure, the value  $\Sigma_2$  is obtained under a more restricted  $L^2$ -model, which assumes that  $U \perp X$  in the generating process of Y(1); more details of this model will be provided in Section 3.2. This simulation example confirms that our  $L^2$ -model can lead to a more optimistic analysis than MSM.

#### **1.3 Our contributions**

In addition to providing a new average-case measure of confounding strength, our technical contributions extend to addressing the optimization and estimation challenges in IPW-based sensitivity analysis. In Section 3, we propose two reformulations of the marginal  $L^2$ -optimization problem in (8) and derive their analytic solutions. We show that our solutions lead to sharp bounds for the average potential outcomes. We establish a connection between the solutions and bounds under the  $L^{\infty}$ - and  $L^2$ -models, unifying the optimization problems within the framework of MSMs.

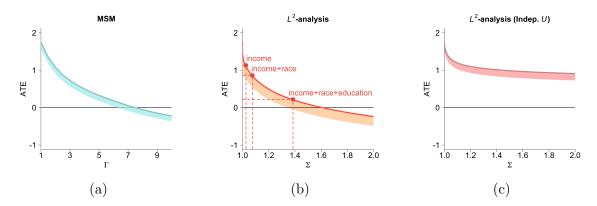


Figure 2: Sensitivity curves of the ATE of fish consumption on blood mercury in the real-data study in Section 6. The shaded regions are 90% lower confidence bands from multiplier bootstrap. Our  $L^2$ -analysis can verify if the ATE is robust against unmeasured confounding that is independent of observed confounders X and has an additive effect on the potential outcomes Y(0) and Y(1).

In Section 4, we study semiparametric inference of the bounds and sensitivity values from both models. We derive their efficient influence functions (EIFs) to construct efficient estimators. This involves handling challenging nuisance parameters such as conditional quantiles or distribution functions. Fortunately, these nuisance parameters are well-studied in the literature and already have existing implementations. Dorn et al. [2021] proposed a "doubly-valid/doubly-sharp" (DVDS) estimator of their sharp bound under a distributional shift formulation of MSM. Assuming a weighted linear outcome quantile regression model, Tan [2022] also proposed relaxed population bounds under MSM and their doubly robust estimators. Under the original formulation of MSM, the EIFs we derive are based on slightly different nuisance parameters. Our theoretical result takes a different proof, which may be of independent interest. We also extend the multiplier bootstrap procedure [Belloni et al., 2018; Kennedy, 2019] to our analysis framework, which can construct simultaneously valid confidence bands for our sensitivity curves, i.e., bounds under different levels of unmeasured confounding.

In Section 5, we conduct a simulation study to assess the finite-sample performance of our estimators and confidence bands. The effectiveness of our analysis is further demonstrated in Section 6 through the real-data study; a preview of the main result is given in Figure 2. Our  $L^2$ -analysis provides lower bounds of the ATE when the unmeasured confounding is as strong as some of the measured confounders, such as race and education in Figure 2b. It is further shown in Figure 2c that the  $L^2$ -analysis obtains much tighter bounds for the ATE when we additionally assume that the unmeasured confounder  $U \perp X$  and the effect of U on Y(0) and Y(1) is additive. These results show that besides the weaker assumption,  $L^2$ -analysis improves MSM by providing more insights into unmeasured confounding.

#### 1.4 Preliminary: assumption & notation

Consider an observational study of n units. Assume that m = n/K is a positive integer for some  $K \ge 2$ . For every  $i \in [n] := \{1, \ldots, n\}$ , unit i has two potential outcomes,  $Y_i(0)$  under control and  $Y_i(1)$  under treatment, and an observed triple  $O_i = (X_i, Z_i, Y_i)$ including a set of confounders  $X_i$ , a treatment variable  $Z_i$  and an outcome variable  $Y_i$ .

Assumption 2. The following are our assumptions on the data distributions:

- (i) The observations  $O_{[n]} := (O_1, \ldots, O_n)$  are i.i.d. random copies of  $O = (X, Z, Y) \sim \mathbb{P}$  on  $\mathcal{O} := \mathcal{X} \times \mathcal{Z} \times \mathcal{Y}$ , where  $\mathcal{X}$  is a compact subset of  $\mathbb{R}^d$ ,  $\mathcal{Z} = \{0, 1\}$  and  $\mathcal{Y} = \mathbb{R}$ . The outcome variable  $Y \mid X, Z$  is square-integrable and continuous with a positive probability density function on  $\mathcal{Y}$ .
- (ii) Overlap assumption:  $b \le e(X) \le 1 b$  for some constant  $b \in (0, 1/2)$ .
- (iii) Stable unit treatment value assumption: Y = Y(Z) = Y(z) if  $Z = z \in \{0, 1\}$ .

For z = 0, 1, we denote the density  $p_{Y|X,z}(\cdot) \equiv p_{Y|X,Z}(\cdot \mid X, z)$ . Similarly, we denote the expectations  $\mathbb{E}_{Y|X,z}[\cdot] \equiv \mathbb{E}[\cdot \mid X, Z = z]$  and  $\mathbb{P}_{Y|X,z}\{\cdot\} \equiv \mathbb{P}\{\cdot \mid X, Z = z\}$ . To ease the notation, most of the introduction in this article is based on Y(1). We let  $a \leq b$  denote  $a \leq Cb$  for some constant C > 0,  $a \wedge b := \min(a, b)$  and  $a \vee b := \max(a, b)$ . We denote two RMSEs,  $\|\hat{\eta} - \eta\| := (\mathbb{E}\{[\hat{\eta}(O) - \eta(O)]^2 \mid \hat{\eta}\})^{1/2}$  and  $\|\hat{\eta} - \eta\|_{\infty} := \sup_{o \in \mathcal{O}} |\hat{\eta}(o) - \eta(o)|$ .

## 2 Related works

Modern sensitivity analysis methods for observational studies can be traced back to Cornfield et al. [1959], who studied how strong an unmeasured confounder needs to be associated with smoking to fully explain the association between smoking and lung cancer. One common approach is to augment the statistical model with one or more sensitivity parameters in relation to an unmeasured variable U, e.g., Rosenbaum and Rubin [1983a]; Imbens [2003]; VanderWeele and Arah [2011]; VanderWeele and Ding [2017]. These parameters, if not carefully specified, may be identifiable from the observed data and cannot be varied freely in a sensitivity analysis [Scharfstein et al., 1999; Gustafson and McCandless, 2018; Zhang and Tchetgen Tchetgen, 2019].

Without explicitly specifying a confounder U, authors have sought to relax the unconfoundedness assumption by specifying the contrast, parameterized by  $\delta$ , between the counterfactual distribution of Y(z) given X, Z = 1 - z and the factual distribution of Y(z) given X, Z = z [Robins et al., 2000; Birmingham et al., 2003; Vansteelandt et al., 2006; Scharfstein et al., 2021], or between the distributions of Z given X, Y(z)

and the distribution of Z given X [Scharfstein et al., 1999; Gilbert et al., 2003, 2013; Franks et al., 2019; Masten et al., 2024]. Unconfoundedness is usually characterized by the assumption that  $\delta = 0$ , but the causal effect can be identified given any value of  $\delta$  and the factual distribution. In the pair-matched setting, the sensitivity analysis method developed by Rosenbaum [1987, 2002] can consider a range of differences simultaneously and return a worst-case p-value or confidence interval for inference. In an extension of Rosenbaum's sensitivity model to the i.i.d. setup, Yadlowsky et al. [2022] introduced a method based on empirical loss minimization to estimate bounds for the (conditional) average treatment effect.

Some recent articles attempted to relax the boundedness assumptions in Rosenbaum's sensitivity model [Hasegawa and Small, 2017; Fogarty and Hasegawa, 2019] and marginal sensitivity model [Tan, 2006; Zhao et al., 2019]. Bonvini and Kennedy [2021] proposed an alternative sensitivity model which fixes the proportion of unconfounded units in a study and assumed that  $Y \in [y_{\min}, y_{\max}]$  for upper bounding the effect size on those units. Both Jin et al. [2022] and Bertsimas et al. [2022] proposed a generalization of MSM through the lens of distributionally robust optimization. Huang and Pimentel [2022] derived an upper bound for the bias in estimating the average treatment effect on the treated (ATT) under a variance-based sensitivity model:

$$\frac{\mathbb{V}[W \mid Z = 0]}{\mathbb{V}[W' \mid Z = 0]} := \frac{\mathbb{V}\{e(X)/[1 - e(X)] \mid Z = 0\}}{\mathbb{V}\{e(X, U)/[1 - e(X, U)] \mid Z = 0\}} \in \left[1, 1/(1 - R^2)\right],$$

They obtained a closed-form expression of the maximum bias, assuming that  $Corr(W - W^*, Y \mid W, Z = 1) = 1$ . Given that this assumption may be incompatible with the model constraint, the expression is an upper bound of the bias.

The sensitivity models discussed above restrict the confounding strength with the same constraint for all values of X, and/or can only provide non-sharp (i.e., conservative) bounds due to omitting constraints. Our work measures the average strength of confounding using the second moment (i.e., variance) of the propensity score ratio. The mean 1 constraint in (3) plays a crucial role in our motivation. The variance of 0 is equivalent to the unconfoundedness assumption. In our method, we directly solve the optimization problem with all the necessary constraints in place.

## 3 $L^2$ -analysis

#### 3.1 Lagrangian formulation

The optimization problem in (8) is challenging to solve because the second moment constraint is marginalized over X, while the other constraints need to hold for all values of X. To address this challenge, we first approach its Lagrangian formulation, where the marginal constraint becomes part of the objective function. This enables us to decompose the optimization problem and solve it after conditioning on X. Combining the solutions for all values of X can still lead to the same sensitivity curve (Proposition 2). The proof is straightforward and can be found in Appendix B.

Consider  $\mathbb{E}_{Y|X,1}[h(X,Y)Y]$  and  $\mathbb{E}_{Y|X,1}[h^2(X,Y)]$  as two competing objectives. Emulating the Markowitz portfolio optimization problem in finance [Markowitz, 1952], we define the conditional optimization problem through a trade-off parameter  $\lambda > 0$ :

$$\inf_{h} \quad \frac{1}{2} \mathbb{E}_{Y|X,1} \left[ h^{2}(X,Y) \right] + \lambda \mathbb{E}_{Y|X,1} \left[ h(X,Y)Y \right]$$
subject to
$$\mathbb{E}_{Y|X,1} \left[ h(X,Y) \right] = 1,$$

$$h(X,Y) \ge e(X).$$
(9)

To clarify, we are solving (9) given Z = 1 and any value of X. The last constraint needs to hold for all values of  $Y \mid Z = 1$ . The solution is provided as follows.

**Proposition 1.** Under Assumption 2, the program (9) with  $\lambda > 0$  is solved by

$$h_*(X,Y) = e(X) + \lambda g(X,Y) \tag{10}$$

where  $g(X, Y) = (\xi_X - Y) \mathbb{1}_{\{Y \leq \xi_X\}}$  and  $\xi_X$  is the unique root of the following function that is strictly increasing:

$$f_{\lambda,X}(\xi) := \mathbb{E}_{Y|X,1}\left[ (\xi - Y) \mathbb{1}_{\{Y \le \xi\}} \right] - \left[ 1 - e(X) \right] / \lambda.$$

$$(11)$$

For the solution  $h_*$  in (10), we define the sensitivity value and the lower bound:

$$\psi_1(\lambda) := \mathbb{E}_{X,Y|Z=1} \left[ h_*^2(X,Y) \right] \text{ and } \psi_2(\lambda) := \mathbb{E}_{X,Y|Z=1} \left[ h_*(X,Y)Y \right],$$
 (12)

The sensitivity curve for  $\mathbb{E}[Y(1)]$  is given by joining the points  $(\psi_1(\lambda), \psi_2(\lambda))$  for a range of  $\lambda$ . The proposition below confirms that this curve is the same as the one we would obtain by connecting the optimal values of (8) for a range of  $\Sigma$ .

**Proposition 2.** For any  $\lambda > 0$ , the optimal value of the program (8) with  $\Sigma = \psi_1(\lambda)$  is given by  $\psi_2(\lambda)$ .

#### 3.2 Sensitivity value formulation

We now introduce the second formulation of our  $L^2$ -analysis, which induces tighter bounds under an additional assumption. We call it the sensitivity value formulation, because it involves finding the minimum strength of unmeasured confounding needed for  $\mathbb{E}[Y(1)] \leq c$  for some chosen constant c, e.g., c = 0. Assume that  $U \perp X$  and Y(1) can be written as two measurable functions such that  $Y(1) = f_1(X) + f_2(U)$ . The effect of U on Y(1) is additive. Then, we have

$$\mathbb{E}[Y(1) \mid X] = f_1(X) + \mathbb{E}[f_2(U)]$$
 and  $\mathbb{E}[Y \mid X, Z = 1] = f_1(X) + \mathbb{E}[f_2(U) \mid Z = 1]$ 

Contrasting the two equations shows that  $\mathbb{E}[Y(1) \mid X] = \mathbb{E}[Y \mid X, Z = 1] - \theta$  for some  $\theta$  that does not depend on X. We can reformulate our L<sup>2</sup>-analysis as finding the minimum conditional second moment of h(X, Y) subject to the following constraints:

$$\inf_{h} \quad \frac{1}{2} \mathbb{E}_{Y|X,1} \left[ h^{2}(X,Y) \right]$$
subject to
$$\mathbb{E}_{Y|X,1} \left[ h(X,Y)Y \right] \leq \mathbb{E}_{Y|X,1} \left[ Y \right] - \theta, \qquad (13)$$

$$\mathbb{E}_{Y|X,1} \left[ h(X,Y) \right] = 1, \\
h(X,Y) \geq e(X).$$

**Proposition 3.** Under Assumption 2, the program (13) with  $\theta > 0$  is solved by

$$h_*(X,Y) = e(X) + \lambda_X g(X,Y) \tag{14}$$

where  $g(X,Y) = (\xi_X - Y)\mathbb{1}_{\{Y \leq \xi_X\}}, \lambda_X = [1 - e(X)]/\mathbb{E}_{Y|X,1}[g(X,Y)]$  and  $\xi_X$  is the unique root of the following function that is strictly increasing:

$$f_{\theta,X}(\xi) := \frac{\mathbb{E}_{Y|X,1} \left[ (\xi - Y) \mathbb{1}_{\{Y \le \xi\}} Y \right]}{\mathbb{E}_{Y|X,1} \left[ (\xi - Y) \mathbb{1}_{\{Y \le \xi\}} \right]} - \mathbb{E}_{Y|X,1} [Y] + \frac{\theta}{1 - e(X)}.$$
 (15)

For  $\theta \leq 0$ ,  $h_*(X, Y) = 1$  is the solution because it achieves the lowest second moment 1 for a mean 1 r.v.. In the proof, we show that  $f_{\theta,X}(\xi)$  must be negative if  $\xi < \mathbb{E}_{Y|X,1}[Y] - \theta/[1 - e(X)]$ . We will discuss how to search and estimate the root  $\xi_X$ in the next section. For the solution  $h_*$  in (14), we define the sensitivity value

$$\psi_3(\theta) := \mathbb{E}_{X,Y|Z=1}[h_*^2(X,Y)], \tag{16}$$

which is the minimum marginal second moment provided that the constraints of (13) hold for all values of X. In the proof, we show that the solution  $h_*(X, Y)$  in (14) achieves the first constraint in (13) with equality. For  $\theta = \mathbb{E}_{X,Y|Z=1}[Y]$ , marginalizing out X in the first constraint given Z = 1, we have

$$\mathbb{E}_{X,Y|Z=1} \left[ h_*(X,Y)Y \right] = \mathbb{E}_{X,Y|Z=1} \left[ Y \right] - \mathbb{E}_{X,Y|Z=1} \left[ Y \right] = 0.$$

This concludes that under the assumption of independent and additive confounding,  $\mathbb{E}[Y(1)] \geq 0$  if the true second moment  $\mathbb{E}_{X,Y|Z=1}[h^2(X,Y)] \leq \psi_3(\mathbb{E}_{X,Y|Z=1}[Y])$ . In other words, the sensitivity value formulation can generate the same sensitivity curve as the program (8) by joining  $(\psi_3(\theta), \mathbb{E}_{Y|X,1}[Y] - \theta)$  for a range of  $\theta$ .

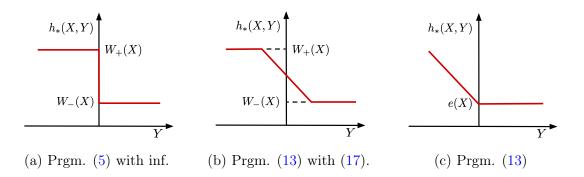


Figure 3: Illustration of program solutions.

**Proposition 4.** When U is independent of X and only has an additive effect on Y(1), the optimal value of the program (8) with  $\Sigma = \psi_3(\theta)$  is  $\mathbb{E}_{Y|X,1}[Y] - \theta$  for any  $\theta > 0$ .

In practice, users can report the results under both formulations of our  $L^2$ -analysis. When a study has measured a rich set of confounders, an independent confounder can have a limited impact on the result. In other words, as we tighten the first constraint in (13) by increasing  $\theta$ , the second moment will become harder to minimize than in the Lagrangian formulation. This is illustrated by Figure 1b, which is based on the simulation example in Section 1.2 in the Introduction. The curve of  $\Sigma_1$  is the sensitivity value in the Lagrangian formulation and is obtained by plotting  $\psi_1(\lambda)$  in (12) for the value of  $\lambda$  that satisfies  $\psi_2(\lambda) = 0$  against  $\mathbb{P}\{X = 0\}$  (the strength of unmeasured confounding). In the same figure, the curve of  $\Sigma_2$  in Figure 1b corresponds to the value of  $\psi_3(\mathbb{E}_{X,Y|Z=1}[Y])$ . It is evident that the sensitivity value formulation provides tighter bounds by leveraging the additional assumption.

## **3.3** Comparison: $L^{\infty}$ -analysis vs. $L^2$ -analysis

**Solutions.** We first compare the solutions of the optimization problems under the  $L^{\infty}$ - and  $L^2$ -model. When Z = 1, we can rewrite the  $\Gamma$ -constraint in (2) as

$$W_{-}(X) \le h(X,Y) \le W_{+}(X)$$
 (17)

where  $W_{-}(X) := (1 - 1/\Gamma)e(x) + 1/\Gamma$  and  $W_{+}(X) := (1 - \Gamma)e(X) + \Gamma$ . With this parametrization, it is not difficult to see that the optimization problem (5) is a linear program. In fact, Dorn and Guo [2023] obtains a closed-form solution of (5) using the Neyman-Pearson lemma for hypothesis testing [Neyman and Pearson, 1933]. To see the connection, let us normalize h(X,Y) as  $\bar{h}(X,Y) = [h(X,Y) - W_{-}(X)] / [W_{+}(x) - W_{-}(X)] \in [0,1]$ . The optimization problem can then be viewed as finding the most powerful testing function  $\bar{h}(X,Y)$  subject to a constraint on the size of the test. The solution can also be derived through the KKT conditions [Kuhn, 1951; Kuhn and Tucker, 2014]; see Appendix D for a proof. Below we restate this result in Dorn and Guo [2023].

**Proposition 5.** The maximization problem in (5) is solved by

$$h_*(X,Y) = \begin{cases} W_-(X), & \text{if } Y < Q(X), \\ W_+(X), & \text{if } Y > Q(X), \end{cases}$$
(18)

where  $Q(\cdot) = Q(\cdot; \Gamma) := \inf \{ y \in \mathcal{Y} : F_{Y|X,Z}(y|\cdot, 1) \ge \alpha_* := \Gamma/(1+\Gamma) \}$ . The solution for the minimization problem takes the same form as (18) but with the positions of  $W_-$  and  $W_+$  swapped and  $\alpha_* = 1/(1+\Gamma)$  in Q.

Figure 3a illustrates the solution of (5) with minimization. Figure 3b is the solution of (13) (with  $\theta > 0$ ) further subject to the  $\Gamma$ -constraint in (17). As  $\Gamma \to \infty$ , it reduces to the solution (14) in Figure 3c. We prove all the solutions together in Appendix C. The transition from the  $L^{\infty}$ -model to the new  $L^2$ -model is akin to the move from Neyman-Pearson to robust statistics. The solutions under the  $L^2$ -model is a reminiscence of the winsorizing technique [Dixon, 1960] and the derivative of Huber's loss [Huber, 1964, 2011]; the key difference here is that the slope and threshold of our solutions depend on the propensity score e(X).

**Sharpness.** In the literature, many sensitivity methods drop or relax some constraints in the model, leading to non-sharp bounds [e.g. Zhao et al., 2019; Jin et al., 2021; Yadlowsky et al., 2022; Huang and Pimentel, 2022]. For any non-sharp bound  $\psi'$ , e.g., the one obtained by solving (5) without the mean 1 constraint, there exists some value  $\psi'' < \psi'$  such that  $\mathbb{E}[Y(1)] = \psi''$  is unattainable for any distribution. Since our bounds are based on closed-form solutions, it is relatively easy to verify their sharpness, following the idea in Proposition 5 of Dorn and Guo [2023] and Chapter 5 of Manski [2003]. Proposition 6 below implies that solving (9) in the Lagrangian formulation provides sharp bounds for  $\mathbb{E}[Y(1)]$  and  $\mathbb{E}[Y(0)]$ , given that any point within our bounds can be achieved under a valid full data distribution. We provide a similar result for the sensitivity value formulation together in Appendix E.

**Proposition 6.** Under Assumption 2, suppose that the true propensity score ratio h(X, Y(1)) = e(X)/e(X, Y(1)) satisfies the constraints in the program (9) when Z = 1, and the same holds for  $h'(X, Y(0)) = [1 - e(X)]/\mathbb{P}\{Z = 0 \mid X, Y(0)\}$  when Z = 0. There exists a full-data distribution  $\tilde{\mathbb{P}}$  of (X, Z, Y(0), Y(1)) satisfying that

- (1) Its distribution of the observed data O = (X, Z, Y) is the same as  $\mathbb{P}$ .
- (2) Its propensity score ratios also satisfy the constraints in the program (9).
- (3) Its expectation  $\tilde{\mathbb{E}}[Y(z)] = \mathbb{E}_{X,Y|Z=z} \{ [Zh(X,Y) + (1-Z)h'(X,Y)]Y \}.$

Dorn and Guo [2023] show that the sharp bounds for the outcomes under the  $L^{\infty}$ model is also sharp for the ATE  $\mathbb{E}[Y(1) - Y(0)]$ . Proposition 6 only verifies that the bounds under the  $L^2$ -model are sharp for the mean potential outcomes individually. However, it does not guarantee the existence of an unobserved confounder U that simultaneously achieves both bounds. Despite this, we have included all essential constraints in optimization, and there seems to be no simple improvements of our bounds without additional assumptions. In the proof, we show that the lower bound of  $\mathbb{E}[Y(1)]$  is obtained by lower bounding the true counterfactual outcome by the truncated factual outcome as follows:

$$\mathbb{E}[Y(1) \mid X, Z = 0] \ge \mathbb{E}_{Y|X,1}[g(X, Y)Y],$$

for the function g defined in (10). Similarly, we also obtain bounds for the counterfactual outcome  $\mathbb{E}[Y(0) \mid X, Z = 1]$  by truncating the factual control outcome. Under the  $L^{\infty}$ -model, the sharp bound of  $\mathbb{E}[Y(1)]$  is also obtained similarly:

$$\mathbb{E}[Y(1) \mid X, Z=0] \ge \mathbb{E}_{Y|X,1}\left[\Gamma^{\operatorname{sign}\{Q(X)-Y\}}Y\right]$$

The weighting function under the  $L^{\infty}$ -model only takes extreme values, either  $\Gamma$  or  $1/\Gamma$ , which are the upper and lower bounds in the model constraint. In contrast, the function g from the  $L^2$ -model depends on the value of Y continuously.

## 4 Semiparametric inference

After solving the optimization problems, the remaining challenge in sensitivity analysis is to conduct statistical inference for the bounds and the sensitivity values. We will first introduce the idea of one-step estimation and cross-fitting, using the  $L^{\infty}$ -model as an example. Then, we will provide similar results for the  $L^2$ -model and discuss how to combine our results with multiplier bootstrap to obtain simultaneous confidence bands of sensitivity curves.

### 4.1 One-step estimation: $L^{\infty}$ -model

The sharp upper bound for  $\mathbb{E}[Y(1)]$  based on the solution  $h_*(X, Y)$  in Proposition 5 can be written as  $\psi = \psi_+ + \psi_-$  with

$$\psi_{+} := \mathbb{E}[W_{+}(X)\mu_{+}(X)] \text{ and } \psi_{-} := \mathbb{E}[W_{-}(X)\mu_{-}(X)],$$
 (19)

where  $\mu_+(X) = \mathbb{E}_{Y|X,1}[Y\mathbb{1}_{\{Y>Q(X)\}}]$  and  $\mu_-(X) = \mathbb{E}_{Y|X,1}[Y\mathbb{1}_{\{Y<Q(X)\}}]$  are called expected shortfalls in the field of financial risk measurement. To estimate  $\psi$ , we need to estimate the propensity score e, the quantile Q and the truncated expectations above and below Q respectively. We denote the nuisance parameter by  $\eta = (e, Q, \mu_+, \mu_-)$ .

Suppose that we construct the estimator  $\hat{\eta} = (\hat{e}, \hat{Q}, \hat{\mu}_+, \hat{\mu}_-)$  using the first K - 1 folds of the observations. Using  $\hat{e}$ , we can estimate the weight functions  $W_+$  and  $W_-$  in  $\psi$ . Evaluated them at the K-th fold empirical measure  $\mathbb{P}_n^{(K)} = m^{-1} \sum_{i=n-m+1}^n \delta_{O_i}$  gives the direct plug-in estimator of  $\psi$ , defined as

$$\hat{\psi}_{\text{direct}} = \mathbb{P}_n^{(K)} \{ \hat{W}_+ \hat{\hat{\mu}}_+ + \hat{W}_- \hat{\hat{\mu}}_- \}.$$
(20)

Suppose that the nuisance estimator  $\hat{\eta}$  is nonparametric, then it follows from the classical theory of nonparametric regression [Wasserman, 2006] that  $\hat{\eta}$  will converge to  $\eta$  at a rate slower than  $n^{-1/2}$ , regardless of the dimension of the problem. The consequence of this is that the direct estimator can not be used for asymptotic inference because its bias also goes to 0 slower than  $n^{-1/2}$ . Fortunately, it is well known from semiparametric theory [Bickel et al., 1993] that we can often obtain estimators that converge in faster rates by using the *efficient influence functions* (EIFs) of the target parameter, e.g.,  $\psi$ . The idea is a nonparametric analogue of the one-step Newton-Raphson method for solving the MLE problem for parametric models; see Section 4.5.3 in Shao [2003] for an introduction. However, the transition from parametric models to nonparametric models is nontrivial since it is not straightforward to define the score function and tangent space for the infinite-dimensional nuisance parameter  $\eta$ . In our case, deriving EIFs for stochastic programs with nuisance parameters is a new challenge. Using the EIF of  $\psi$  as an example, we briefly explain how EIF leads to bias correction. More background can be found in Kennedy [2022] and Appendix F. In what follows, all the EIFs have a mean of 0. In other words, the uncentered EIF of  $\psi$ ,  $EIF\{\psi\} + \psi$ , has its mean at the target parameter  $\psi$ .

**Theorem 1.** The uncentered EIF of  $\psi$  is given by  $\phi(O) = \phi_+(O) + \phi_-(O)$  with

$$\begin{split} \phi_{+}(O) &= \frac{ZW_{+}(X)}{e(X)} \left[ \left( 1 - \alpha_{*} - \mathbb{1}_{\{Y > Q(X)\}} \right) Q(X) + Y \mathbb{1}_{\{Y > Q(X)\}} - \mu_{+}(X) \right] \\ &+ \left[ (1 - \Gamma)Z + \Gamma \right] \mu_{+}(X) \quad and \\ \phi_{-}(O) &= \frac{ZW_{-}(X)}{e(X)} \left[ \left( \alpha_{*} - \mathbb{1}_{\{Y < Q(X)\}} \right) Q(X) + Y \mathbb{1}_{\{Y < Q(X)\}} - \mu_{-}(X) \right] \\ &+ \left[ (1 - \Gamma^{-1})Z + \Gamma^{-1} \right] \mu_{-}(X). \end{split}$$

Notice that the nuisance parameter in the uncentered EIFs above is the same as the one in the definition of  $\psi$ . This is because the EIF is the first-order functional derivative of  $\psi$  in the von Mises expansion [von Mises, 1947], which is the statistical functional version of Taylor's expansion. Making the dependence of  $\psi$  and  $\phi$  on  $\mathbb{P}$  explicit, the first-order expansion<sup>2</sup> can be written as

$$\psi(\mathbb{P}) = \psi(\hat{\mathbb{P}}) + \int \left[\phi_{\hat{\mathbb{P}}} - \psi(\hat{\mathbb{P}})\right] d(\mathbb{P} - \hat{\mathbb{P}}) + R(\mathbb{P}, \hat{\mathbb{P}}) = \mathbb{P}\phi_{\hat{\mathbb{P}}} + R(\mathbb{P}, \hat{\mathbb{P}}),$$

where  $\mathbb{P}\{\cdot\} = \mathbb{E}_{O \sim \mathbb{P}}[\cdot]$  and  $R(\mathbb{P}, \hat{\mathbb{P}})$  is the second and higher-order bias of  $\psi(\hat{\mathbb{P}})$ . The second equality is attained by the zero-mean property of the EIF, i.e.,  $\hat{\mathbb{P}}\phi_{\hat{\mathbb{P}}} = \psi(\hat{\mathbb{P}})$ . We can correct the first-order bias  $\mathbb{P}\phi_{\hat{\mathbb{P}}} - \psi(\hat{\mathbb{P}})$  via the following one-step estimator,

$$\hat{\psi} = \hat{\psi}_{\text{direct}} + \mathbb{P}_n^{(K)} \hat{\phi} - \hat{\psi}_{\text{direct}} = \mathbb{P}_n^{(K)} \hat{\phi}.$$

where  $\mathbb{P}_n^{(K)}$  is the K-th fold empirical measure defined above (20). Proposition 7 below shows that under some standard regularity assumptions, the bias of  $\hat{\psi}$  enjoys a fast convergence as long as  $\hat{\eta}$  is estimated at a rate faster than  $n^{-1/4}$ . It also indicates that in finite samples,  $\hat{\psi}$  can potentially outperform  $\hat{\psi}_{\text{direct}}$  in estimating  $\psi$ , especially when (part of) the nuisance parameter is estimated accurately.

Assumption 3. With probability 1,  $(Q, \mu_+, \mu_-, \hat{Q}, \hat{\hat{\mu}}_+, \hat{\hat{\mu}}_-)$  are bounded and  $\hat{e} \in (0, 1)$ .

**Proposition 7.** Under Assumptions 2 and 3,

Bias
$$(\hat{\phi} \mid \hat{\eta}) = o_{\mathbb{P}}(n^{-1/2})$$
 if  $\|\hat{\eta} - \eta\| = o_{\mathbb{P}}(n^{-1/4}).$ 

**Cross-fitting.** By sample splitting, we ensure that the estimator  $\hat{\phi}(\cdot) = \phi(\cdot; \hat{\eta})$  based the first K - 1 folds of our sample is independent of the empirical measure  $\mathbb{P}_n^{(K)}$  used for inference. Then the central limit theorem can hold without additional regularity assumptions on the nuisance. To remedy the asymptotic efficiency loss, we can use the popular K-fold cross-fitting strategy in Schick [1986]; Chernozhukov et al. [2018]. The cross-fitted estimator of  $\psi$  is obtained by averaging K cross-fitted one-step estimators:

$$\hat{\psi}_{\mathrm{cf}} := \frac{1}{K} \sum_{k=1}^{K} \hat{\psi}^{(k)} \equiv \frac{1}{K} \sum_{k=1}^{K} \mathbb{P}_{n}^{(k)} \hat{\phi}^{(k)} \equiv \mathbb{P}_{n} \hat{\phi}_{\mathrm{cf}},$$

where  $\mathbb{P}_n^{(k)}$  is the k-th fold empirical measure and the function  $\hat{\phi}^{(k)}(O) = \hat{\phi}(O; \hat{\eta}_{-k})$ is based on the nuisance estimator  $\hat{\eta}_{-k}$  fitted to the other folds. After obtaining K different nuisance estimators  $\hat{\eta}_{-1}, \ldots, \hat{\eta}_{-K}$ , the cross-fitted estimator above can be simply written as an average of  $\hat{\phi}(O_1; \hat{\eta}_{-k_1}), \ldots, \hat{\phi}(O_n; \hat{\eta}_{-k_n})$ , where  $k_i$  is the fold that contains *i*-th observation  $O_i$ , i.e., the fold that is not used by the estimator  $\hat{\eta}_{-k_i}$ . This adaptive average is denoted by  $\mathbb{P}_n \hat{\phi}_{cf}$  in the equation above.

Cross-fitting allows us to make use of every single observation in computing the empirical average and estimating the nuisance parameter but not simultaneously. The

<sup>&</sup>lt;sup>2</sup>See Fisher and Kennedy [2021, equ. (2) and (8)] for a simple derivation.

bias of the cross-fitted estimator converges as fast as the one-step estimator. Our sample-splitting and cross-fitting overlap in the K-th fold. Then,  $\hat{\psi}^{(K)} = \hat{\psi}, \hat{\phi}^{(K)} = \hat{\phi}$  and  $\hat{\eta}_{-K} = \hat{\eta}$ . Then by Proposition 7, we have

$$\hat{\psi}_{\mathrm{cf}} - \psi = (\mathbb{P}_n - \mathbb{P})\,\hat{\phi}_{\mathrm{cf}} + \mathrm{Bias}(\hat{\phi}_{\mathrm{cf}} \mid \hat{\eta}_{\mathrm{cf}}) = (\mathbb{P}_n - \mathbb{P})\,\phi + o_{\mathbb{P}}(n^{-1/2}),$$

as long as  $\operatorname{Bias}(\hat{\phi}^{(k)} \mid \hat{\eta}) = o_{\mathbb{P}}(n^{-1/2})$  for all  $k \in [K]$ . This result implies that  $\hat{\psi}_{cf}$  is a root-*n* consistent and asymptotically normal (CAN) estimator of  $\psi$ , i.e.,

$$\sqrt{n} (\hat{\psi}_{cf} - \psi) \xrightarrow{d} \mathcal{N} (0, \sigma^2 := \operatorname{Var} [\phi(O)]).$$

It is worth noting that the uncentered EIF  $\phi(O)$  achieves the lowest variance in the central limit theorem (CLT) above, which implies that  $\hat{\psi}_{cf}$  is an efficient estimator of  $\psi$  [Bickel et al., 1993; Tsiatis, 2006]. The  $(1 - \alpha)$ -confidence interval of  $\psi$  is given by  $[\hat{\psi}_{cf} \pm z_{\frac{\alpha}{2}}\hat{\sigma}_{cf}/\sqrt{n}]$ , where  $z_{\frac{\alpha}{2}}$  is the upper  $\alpha/2$ -quantile of the standard normal and  $\hat{\sigma}_{cf}^2$  is the cross-fitted estimator of the variance  $\sigma^2$  in the CLT above.

## 4.2 One-step estimation: L<sup>2</sup>-model

The following are the EIFs of the bounds and sensitivity values under the  $L^2$ -model.

**Theorem 2.** The uncentered EIFs of  $\psi_1$  and  $\psi_2$  in (12) are given by

$$\begin{split} \phi_1(O) &= \frac{Z}{e(X)} \left\{ 2[1 - e(X)] \Pi_h(X, Y) + h_*^2(X, Y) - \mathbb{E}_{Y|X, 1} \left[ h_*^2(X, Y) \right] \right\} \\ &+ 2[1 - e(X)] [Z - e(X) + \Pi_e(X, Y)] + \mathbb{E}_{Y|X, 1} [h_*^2(X, Y)] \quad and \\ \phi_2(O) &= \frac{Z}{e(X)} \left\{ \Pi_h(X, Y) \mathbb{E}_{Y|X, 1} \left[ Y \mathbb{1}_{\{Y \le \xi_X\}} \right] + h_*(X, Y) Y - \mathbb{E}_{Y|X, 1} \left[ h_*(X, Y) Y \right] \right\} \\ &+ \Pi_e(X, Y) \mathbb{E}_{Y|X, 1} \left[ Y \mathbb{1}_{\{Y \le \xi_X\}} \right] + [Z - e(X)] \mathbb{E}_{Y|X, 1} [Y] + \mathbb{E}_{Y|X, 1} \left[ h_*(X, Y) Y \right], \end{split}$$

where  $\Pi_e(X,Y)$  and  $\Pi_h(X,Y)$  are two mean-zero random variables defined as

$$\Pi_e(X,Y) = \frac{e(X) - Z}{\mathbb{E}_{Y|X,1} \left[ \mathbb{1}_{\{Y \le \xi_X\}} \right]} \quad and \quad \Pi_h(X,Y) = \frac{1 - h_*(X,Y)}{\mathbb{E}_{Y|X,1} \left[ \mathbb{1}_{\{Y \le \xi_X\}} \right]}.$$

**Theorem 3.** The uncentered EIF of  $\psi_3$  in (16) is given by

$$\phi_{3}(O) = -\frac{Z}{e(X)} \Big\{ 2\lambda_{X} [1 - e(X)] \left( Y - \mathbb{E}_{Y|X,1}[Y] \right) + \lambda_{X}^{2} \left( g^{2}(X,Y) + \mathbb{E}_{Y|X,1}[g^{2}(X,Y)] \right) \Big\} \\ + 2\lambda_{X} [Z - e(X)] \mathbb{E}_{Y|X,1} \left[ (Y - \xi_{X}) \mathbb{1}_{\{Y > \xi_{X}\}} \right] + \mathbb{E}_{Y|X,1} [h_{*}^{2}(X,Y)].$$

Like in Section 4.1, the one-step estimator  $\hat{\psi}_j = \mathbb{P}_n^{(K)} \hat{\phi}_j$  for  $\psi_j$  is constructed by an empirical average of the uncentered EIF over the K-th fold while using the other folds to fit the nuisance estimator. In the EIF formulas above, we need to estimate

$$\mathbb{E}_{Y|X,1}[Y], \ \mathbb{E}_{Y|X,1}[\mathbb{1}_{\{Y \le \xi_X\}}], \ \mathbb{E}_{Y|X,1}[Y\mathbb{1}_{\{Y \le \xi_X\}}] \text{ and } \mathbb{E}_{Y|X,1}[Y^2\mathbb{1}_{\{Y \le \xi_X\}}].$$
(21)

We can estimate all the nuisance parameters through a conditional density estimator  $\hat{\mathbb{E}}_{Y|X,1}[\cdot] = \int \cdot \hat{p}_{Y|X,1}(y) dy$ . For example, we estimate the second moment in (21) by  $\int y^2 \mathbb{1}_{\{y \leq \hat{\xi}_X\}} \hat{p}_{Y|X,1}(y) dy$ . In the literature, there are advanced methods [Chernozhukov et al., 2013; Belloni et al., 2019; Gao and Hastie, 2021] and models [Meinshausen and Ridgeway, 2006; Friedman, 2020] to do so. As an illustrative example, we can use the Nadaraya-Waston (NW) kernel estimator [Nadaraya, 1964; Watson, 1964],

$$\hat{p}_{Y|X,1}(y) = \frac{\sum_{i=1}^{n-m} Z_i K_1(X - X_i) K_2(y - Y_i)}{\sum_{j=1}^{n-m} Z_j K_1(X - X_j)},$$
(22)

where  $K_1 : \mathbb{R}^d \to [0, \infty]$  and  $K_2 : \mathbb{R} \to [0, \infty]$  are two continuous and nonnegative kernel functions. Alternatively, we can use an additive regression model: given  $Z_i = 1$ ,

$$Y_i = f(X_i) + \epsilon_i \sigma^2(X_i),$$

where  $\epsilon_i \sim \mathcal{N}(0, 1)$ . We can first fit a regression model  $\hat{f}$  to estimate f. Given a mean estimate  $\hat{f}$  and a variance estimate using the residuals, the (truncated) first and second moments of the Gaussian outcome Y given X, Z = 1 can be estimated with closed-form expressions. We can also combine both approaches by modelling the density of the residual  $Y_i - \hat{f}(X_i)$  using NW; see Section 4 of Hansen [2004] and Section 3 of Fan and Yao [1998] for this two-step modelling approach.

To estimate the root  $\xi_X$ , we first estimate the function  $f_{\lambda,X}(\xi)$  in (11) or  $f_{\theta,X}(\xi)$  in (15) using  $\hat{e}$  and the moments estimated by  $\hat{p}_{Y|X,1}$ . The estimator is an increasing function of  $\xi$  when  $\hat{p}_{Y|X,1} > 0$ . We can find  $\hat{\xi}_X$  via the bisection method; the root-finding error decays exponentially fast in the number of iterations. The results below show that one-step correction can improve the accuracy of the direct plug-in estimator.

Assumption 4. With probability 1,  $\hat{e} \in (0, 1)$  and  $\hat{p}_{Y|X,1} : \mathcal{X} \times \mathcal{Y} \to (0, \infty)$  is a bounded and continuous function. The nuisance estimator  $\hat{\eta} = (\hat{e}, \hat{p}_{Y|X,1})$  satisfies that

$$\|\hat{e} - e\|_{\infty} = o_{\mathbb{P}}(n^{-1/4}) \text{ and } \|\hat{p}_{Y|X,1} - p_{Y|X,1}\|_{\infty} = o_{\mathbb{P}}(n^{-1/4}).$$

**Proposition 8.** Under Assumptions 2 and 4,  $\operatorname{Bias}(\hat{\phi}_j \mid \hat{\eta}) = o_{\mathbb{P}}(n^{-1/2})$  for j = 1, 2, 3.

#### 4.3 Simultaneous confidence bands

In practice, it is often desirable to report multiple bounds under different levels of unmeasured confounding. Belloni et al. [2018] proposed an inference procedure based

on multiplier bootstrap (MB) [Giné and Zinn, 1984; Vaart and Wellner, 1996] to construct simultaneous confidence bands for a range of parameters. MB has been applied in causal inference by Kennedy [2019]; Bonvini and Kennedy [2021]. Here we apply MB to construct confidence bands for the sensitivity curves,

$$\Psi(\mathcal{D}) := \{ (\Gamma, \psi(\Gamma)) : \Gamma \in \mathcal{D} \subset [1, \infty) \}, \Psi_{12}(\mathcal{D}_{12}) := \{ (\psi_1(\lambda), \psi_2(\lambda)) : \lambda \in \mathcal{D}_1 \subset [0, \infty) \}, \Psi_3(\mathcal{D}_3) := \{ (\psi_3(\theta), \mathbb{E}_{Y|X, 1}[Y] - \theta) : \theta \in \mathcal{D}_3 \subset [0, \infty) \},$$
(23)

for some pre-specified ranges  $\mathcal{D}$ 's. Kennedy [2019] proved the validity of MB for influence function-based estimators under some standard regularity conditions; see Theorem 3 and 4 in his paper. We next restate his results in our context.

Suppose that we want to construct a confidence band for the sensitivity curve  $\psi_0(\beta)$  defined using a sensitivity parameter  $\beta \in \mathcal{D}_0$ . Following the notation in our last section, we denote the uncentered EIF of  $\psi_0$  by  $\phi_0$  and its variance  $\sigma_0^2(\beta)$ . In one-step estimation, we estimate the EIF by  $\hat{\phi}_0(\cdot) = \hat{\phi}(\cdot; \hat{\eta})$  using the nuisance estimator  $\hat{\eta} = (\hat{e}, \hat{p}_{Y|X,1})$ ; we can also estimate the quantile functions and their truncated expectations using  $\hat{\eta}$ . We implement cross-fitting and denote the estimators similarly. We state the regularity conditions on  $\hat{\phi}_0(\cdot)$  instead of every  $\hat{\phi}^{(k)}(\cdot) = \hat{\phi}(\cdot; \hat{\eta}_{-k})$  for all  $k \in [K]$  in cross-fitting. The following results apply to three formulations of sensitivity analysis problems ( $L^{\infty}$ -MSM,  $L^2$ -MSM with the Lagrangian formulation, and  $L^2$ -MSM with the sensitivity value formulation) and their corresponding efficient influence function-based estimators considered in this article.

**Theorem 4.** Under Assumption 2, 4 and the conditions

- (i)  $\sup_{\beta \in \mathcal{D}_0} |\hat{\sigma}_{0,cf}^2(\beta) / \sigma_0^2(\beta) 1| = o_{\mathbb{P}}(1),$
- (*ii*)  $\mathbb{E}\left\{\left[\sup_{\beta\in\mathcal{D}_{0}}\left|\hat{\phi}_{0}(O;\beta)-\phi_{0}(O;\beta)\right|\right]^{2}\mid\hat{\eta}\right\}=o_{\mathbb{P}}(1),$
- (*iii*)  $\sup_{\beta \in \mathcal{D}_0} \operatorname{Bias}(\hat{\phi}_0 \mid \hat{\eta}) = o_{\mathbb{P}}(n^{-1/2}),$
- (iv)  $\hat{\phi}(o;\beta)$  is a Lipschitz continuous function of  $\beta$  for any  $o \in \mathcal{O}$ ,

it holds that  $\sqrt{n} \left[ \hat{\psi}_{0,cf}(\cdot) - \psi_0(\cdot) \right] / \hat{\sigma}_{0,cf}^2(\cdot) \xrightarrow{d} \mathbb{G}_0(\cdot) = \left[ \phi_0(O; \cdot) - \psi_0(\cdot) \right] / \sigma_0(\cdot)$ , which is a mean 0 Gaussian process defined in the space of bounded functions on  $\mathcal{D}_0$ .

The conditions (i) and (ii) require our variance and influence function estimators to be consistent uniformly. The condition (iii) is a stronger version of our Propositions 7 and 8. On top of our assumptions in the propositions, it requires the  $\beta$ -dependent nuisance parameters to be estimated with errors  $o_{\mathbb{P}}(n^{-1/4})$ , e.g.,  $\sup_{\Gamma \in \mathcal{D}} \|\hat{Q}(X) - Q(X)\| =$   $o_{\mathbb{P}}(n^{-1/4})$  and  $\sup_{\lambda \in \mathcal{D}_{12}} \|\hat{\xi}_X - \xi_X\| = o_{\mathbb{P}}(n^{-1/4})$ . These conditions can be derived from bias bounds in Appendix H.1, (45) and (47) in Appendix J. In Appendix K, we will verify that all our EIFs are Lipschitz. Then condition (iv) holds if Assumption 2 holds and the estimator of  $\beta$ -dependent nuisance parameters are Lipschitz. For example, we need  $\hat{p}_{Y|X,1}$  to be continuous so that  $\hat{\xi}_X$  behaves smoothly w.r.t.  $\lambda \in \mathcal{D}_{12}$ .

Taking a union of the point-wise CIs  $\left[\hat{\psi}_{0,cf}(\beta) \pm z_{\frac{\alpha}{2}}\hat{\sigma}_{0,cf}(\beta)/\sqrt{n}\right]$  for all  $\beta \in \mathcal{D}_0$  does not yield a valid confidence band for the entire sensitivity curve. To address this problem, MB approximates the distribution of the supremum of

$$|\mathbb{G}_{j}(\beta)| = |\phi_{j}(O;\beta) - \psi_{j}(\beta)| / \sigma_{j}(\beta)$$

over  $\beta \in \mathcal{D}_0$ . Then it adjusts the critical value  $\hat{q}_{0,\alpha}$  of the CIs to upper bound the supremum with probability  $1 - \alpha$ , which gives the following uniform validity. Empirically, we discretize the continuous domain  $\mathcal{D}_0$  into many points and then compute the critical value that upper bounds the supremum over these points.

**Theorem 5.** In the setup of Theorem 4, let  $\hat{q}_{0,\alpha}$  denote the critical value of the supremum of the multiplier bootstrap process such that

$$\mathbb{P}\left\{\sup_{\beta\in\mathcal{D}_{0}}\left|\sqrt{n}\mathbb{P}_{n}\left[A\left(\hat{\phi}_{0,cf}(O;\beta)-\hat{\psi}_{0,cf}(\beta)\right)/\hat{\sigma}_{0,cf}(\beta)\right]\right|\geq\hat{q}_{0,\alpha}\mid O_{[n]}\right\}=\alpha,$$

where  $A_{[n]}$  are *i.i.d* Rademacher variables drawn independently of  $O_{[n]}$ . Then,

$$\mathbb{P}\Big\{\psi_0(\beta) \not\in \hat{C}_{0,\alpha}(\beta) := \Big[\hat{\psi}_{0,cf}(\beta) \pm \hat{q}_{0,\alpha}\hat{\sigma}_{0,cf}(\beta)/\sqrt{n}\Big], \forall \beta \in \mathcal{D}_0\Big\} = \alpha + o(1).$$

## 5 Simulation study

In this section, we examine the finite-sample performance of our proposed estimators and confidence bands on i.i.d. data (n = 100, 200, 300) simulated as follows:

$$\begin{aligned} X_i &\sim \mathcal{N}_{[-1,1]}(0,1), \ U_i &\sim \mathcal{N}(0,1), \\ e(X_i) &= 1/[1 + \exp(-X_i - X_i^2)], \ Z_i &\sim \operatorname{Bern}(e(X_i)), \\ Y_i(0) &= X_i + U_i + \mathbb{1}_{\{X_i > 0\}} U_i, \ Y_i(1) &= Y_i(0) + 0.5, \ Y_i = Z_i Y_i(1) + (1 - Z_i) Y_i(0). \end{aligned}$$

where  $\mathcal{N}_{[-1,1]}(0,1)$  is the standard normal distribution truncated to [-1,1].

The true propensity score has a quadratic term and the outcomes are simulated with heteroscedastic noise. We estimate the propensity score using a logistic regression model without the quadratic term. We estimate the other nuisance parameter Q,  $\mu_+, \mu_-$  and  $p_{Y|X,1}$  using an additive regression model with Gaussian error, as described

Methods	Direct	One-step				
Nuisance	$\hat{e}, \hat{p}_{Y X,1}$	$\hat{e}, \hat{p}_{Y X,1}$	$\hat{e}, p_{Y X,1}$	$e, p_{Y X,1}$		
n	$\Gamma = 5, \ \psi(\Gamma) = 1.224$					
100	0.560	0.295	0.259	0.252		
200	0.561	0.256	0.188	0.186		
300	0.544	0.223	0.141	0.143		
n	$\lambda = 1, \ \psi_1(\lambda) = 1.509$					
100	0.414	0.248	0.186	0.186		
200	0.409	0.181	0.124	0.124		
300	0.408	0.167	0.098	0.101		
n	$\lambda = 1, \ \psi_2(\lambda) = -0.334$					
100	0.830	0.468	0.261	0.267		
200	0.821	0.414	0.183	0.191		
300	0.798	0.384	0.142	0.150		
n	$\theta = 0.5, \ \psi_3(\theta) = 1.179$					
100	0.128	0.109	0.070	0.059		
200	0.131	0.106	0.051	0.044		
300	0.131	0.106	0.042	0.036		

Table 1: RMSEs of direct and one-step estimators over 500 simulations.

below (22). These estimators are misspecified slightly, which allows us to investigate the advantages of our proposed one-step estimators compared to the direct plug-in estimators. We use 10-fold cross-fitting in both cases. We consider estimating all the parameters  $\psi$  and  $\psi_j$  for  $j \in [3]$ . We also include the one-step estimators using (part of) the true nuisance parameters, which serve as "oracle" estimators with better efficiency. We assess the estimators by their root-mean-squared errors over 500 runs, e.g., the RMSE of the estimator  $\hat{\psi}_{1,cf}(\lambda)$  is given by

RMSE
$$\{\hat{\psi}_{1,cf}(\lambda)\} = \left\{\frac{1}{500} \sum_{j=1}^{500} \left(\hat{\psi}_{1,cf}^{(j)}(\lambda) - \psi_1(\lambda)\right)\right\}^{1/2}.$$

All the results are reported in Table 1 below. Comparing the second and third columns, we can see that one-step estimation converges faster than direct estimation. In the other columns, the RMSEs generally drop as we plug in the true nuisance parameter. These results show that the influence function we derive can improve efficiency, confirming our theoretical results in Propositions 7 and 8.

Next, we demonstrate the uniform validity of our confidence bands in comparison to point-wise confidence intervals. We remove the quadratic term and the heteroscedastic noise in the simulation. Then our models are specified correctly. We consider covering

Table 2: Simultaneous coverage rates with and without multiplier bootstrap (MB), where  $\hat{q}_{\alpha}, \hat{q}_{1,\alpha}, \hat{q}_{2,\alpha}$  and  $\hat{q}_{3,\alpha}$  are the critical values chosen by MB with 2500 bootstrap samples. The results are averaged over 500 simulations.

Domain	$\{\psi(\Gamma):\Gamma\in\mathcal{D}\}$			$\{\psi_1(\lambda):\lambda\in\mathcal{D}_{12}\}$		
MB	X	✓		X	✓	
n	Coverage	$\hat{q}_{\alpha}$	Coverage	Coverage	$\hat{q}_{1,\alpha}$	Coverage
100	0.872	2.405	0.940	0.910	2.350	0.958
200	0.886	2.466	0.968	0.950	2.413	0.978
300	0.904	2.494	0.966	0.930	2.434	0.974
Domain	$\{\psi_2($	$\overline{\lambda}$ : $\lambda \in$	$\mathcal{D}_{12}$ }	$\{\psi(\theta): \theta \in \mathcal{D}_3\}$		
MB	X	✓		X	1	
n	Coverage	$\hat{q}_{2,\alpha}$	Coverage	Coverage	$\hat{q}_{3,lpha}$	Coverage
100	0.886	2.377	0.944	0.844	2.315	0.912
200	0.876	2.438	0.952	0.858	2.432	0.938
300	0.898	2.462	0.958	0.850	2.468	0.946

the sensitivity curves  $\Psi(\mathcal{D}), \Psi_{12}(\mathcal{D}_{12})$  and  $\Psi_3(\mathcal{D}_3)$  in (23) for the parameter ranges

 $\mathcal{D} = \{2, 3, \dots, 10, 11\}, \ \mathcal{D}_{12}\{0.2, 0.4, \dots, 1.8, 2.0\} \text{ and } \mathcal{D}_3 = \{0.03, 1.0, \dots, 0.27, 0.3\}.$ 

Table 2 shows that as the sample size increases, the confidence bands using MB achieve 95% coverage for all the parameters, while the point-wise CIs fail to do so.

## 6 Real data study

We next compare the analysis methods on a publicly available observational study [Zhao et al., 2018] for estimating the ATE of fish consumption on the blood mercury level. The outcome variable "blood mercury" is obtained from the individuals who answered questionnaires about seafood consumption in the National Health and Nutrition Examination Survey (NHANES) 2013-2014. The binary "treamtent" variable indicates if an individual has consumed more than 12 servings of fish or shellfish in the previous month. The study has 234 treated individuals (high consumption) and 873 controls (low consumption), and 8 covariates: gender, age, income, whether income is missing, race, education, ever smoked, and the number of cigarettes smoked last month.

We use the same nuisance estimators as in the last section. We one-step estimate all the sensitivity curves with 9-fold cross-fitting. Fixing the sensitivity parameter at the same value, we obtain the upper bound of  $\mathbb{E}[Y(0)]$  as follows. We change Z = 1 to Z = 0 and Y to -Y in the dataset, then apply our proposed estimator for  $\mathbb{E}[Y(1)]$  and multiply it by -1 at the end. We average the treated and control sensitivity values weighted by  $\sum_{i=1}^{n} Z_i/n$  and  $1 - \sum_{i=1}^{n} Z_i/n$ , which measures the total deviation from Assumption 2. Connecting all the ATE bounds gives the sensitivity curve of the ATE. We construct lower confidence bands for all the sensitivity curves, using MB on the EIFs of the ATE lower bounds (the difference between the EIFs of treated and control). For  $L^2$ -analysis, it follows from Theorem 5 that joining the points  $(\hat{\psi}_{1,cf}(\lambda) - \hat{q}_{1,\alpha}\hat{\sigma}_{1,cf}(\lambda)/\sqrt{n}, \hat{\psi}_{2,cf}(\lambda) - \hat{q}_{2,\alpha}\hat{\sigma}_{2,cf}(\lambda)/\sqrt{n})$  for all  $\lambda$  gives a valid confidence band for  $\Psi_{12}(\mathcal{D}_{12})$ . We can compute the band for  $\Psi_3(\mathcal{D}_3)$  similarly.

Figure 2 illustrates the sensitivity curves obtained under MSM (the  $L^{\infty}$ -model) and our new  $L^2$ -model. The curve of MSM concludes that the ATE is positive if the model  $\mathcal{H}_{\infty}(\Gamma)$  in (4) holds for  $\Gamma \leq 7.5$ . To calibrate the sensitivity value  $\Gamma = 7.5$ , we can compare it with the corresponding odd ratio for some observed covariates(s) in our dataset by pretending that they are not measured. Following the approach suggested by Imbens [2003]; Hsu and Small [2013], we compare the strength of U given X with the strength of  $X_j$  given  $X_{-j}$ . A more formal approach outlined by Cinelli and Hazlett [2020] entails comparing U given  $X_{-j}$  with  $X_j$  given  $X_{-j}$ . We will leave this as a future extension of the present article.

We leave out the *j*-th feature  $X_j$  and then re-estimate the propensity score model. By checking the most extreme odd ratio between  $\hat{e}(X_{i,-j})$  and  $\hat{e}'(X_i)$  for all  $i \in [n]$ , we find that race and education exceed  $\Gamma = 7.5$ . Thus, the pessimism of  $L^{\infty}$ -MSM illustrated in Section 1.2 is inherited in the calibration of sensitivity analysis. In contrast, Figure 2b shows the sensitivity curve under the  $L^2$ -model obtained using the Lagrangian formulation in Section 3.1. To calibrate this curve, we compute the second moment of the propensity score ratio using 9-fold cross-fitting. Figure 2b shows that even when three features—"income", "race" and "education"—are left out, the second moment of the propensity score ratio is smaller than the sensitivity value  $\Sigma = 1.6$ . Figure 2c further shows the sensitivity curve obtained using the sensitivity value formulation in Section 3.2, which is more optimistic due to the assumption of independent and additive confounding. To sum things up, these results show that the conclusion "fish consumption causally increases the blood mercury level" is more robust in the  $L^2$ -sensitivity model than in the  $L^{\infty}$ -sensitivity model.

## 7 Conclusion & Discussion

In this article, we extend sensitivity analysis based on the previously proposed  $L^{\infty}$ marginal sensitivity model (MSM) to a more flexible  $L^2$ -sensitivity model, which only assumes the averaged strength of unmeasured confounding is bounded. We provide analytic solutions to the optimization problems under the  $L^2$ -model and establish the connections between the solutions and sharp bounds obtained under the  $L^{\infty}$ - and  $L^2$ -model. Our new analysis framework is further complemented by methodology for constructing efficient estimators and simultaneously valid confidence bands.

Under the unconfoundedness assumption, the IPW estimator and its variants have been applied in a variety of observational studies. Recently, MSM has extended to deal with sequential unconfounding [Bonvini et al., 2022; Tan, 2023]. Similarly, it would be interesting to extend the  $L^2$ -model to studies over time and space [Brumback et al., 2004; Lee and Ogburn, 2021] or with imperfect proxies of confounding mechanisms [Tchetgen et al., 2020]. The instability issue of IPW estimators and the associated sensitivity analysis are often addressed by trimming the propensity scores, which changes the estimand. It would be also useful to consider relaxations of the optimization problems considered here and develop simpler surrogates. Such relaxations may allow us to include more constraints based on domain knowledge of the unmeasured confounders in the sensitivity model, leading to tighter bounds for partial identification.

The term "sensitivity value" was first introduced in Zhao [2018] within the framework of Rosenbaum [2002]'s sensitivity model for pair-matched observational studies. However, the sensitivity values proposed in this article are applicable to a broader range of study designs and statistical problems. For example, they can be used in constructing confidence intervals [Owen, 2001; Duchi et al., 2021] and evaluating stability [Gupta and Rothenhäusler, 2021]. Given their connection to sensitivity values and partial identification through constrained optimization, our results in semiparametric inference may have applications beyond causal inference.

## 8 Acknowledgement

The authors would like to thank Peter Bickel for his helpful remarks that initialized this research project. Y. Zhang also thanks Jacob Dorn for his discussion on an early version of this work.

## References

- Peter M Aronow and Donald KK Lee. Interval estimation of population means under unknown but bounded probabilities of sample selection. *Biometrika*, 100(1):235–240, 2013.
- Alexandre Belloni, Victor Chernozhukov, Denis Chetverikov, and Ying Wei. Uniformly valid post-regularization confidence regions for many functional parameters in z-estimation framework. *Annals of statistics*, 46(6B):3643, 2018.

- Alexandre Belloni, Victor Chernozhukov, Denis Chetverikov, and Iván Fernández-Val. Conditional quantile processes based on series or many regressors. *Journal of Econometrics*, 213(1):4–29, 2019.
- Dimitris Bertsimas, Kosuke Imai, and Michael Lingzhi Li. Distributionally robust causal inference with observational data. arXiv preprint arXiv:2210.08326, 2022.
- Peter J Bickel, Chris AJ Klaassen, Peter J Bickel, Ya'acov Ritov, J Klaassen, Jon A Wellner, and YA'Acov Ritov. *Efficient and adaptive estimation for semiparametric* models, volume 4. Springer, 1993.
- Jolene Birmingham, Andrea Rotnitzky, and Garrett M Fitzmaurice. Pattern-mixture and selection models for analysing longitudinal data with monotone missing patterns. *Journal of the Royal Statistical Society: Series B (Statistical Methodology)*, 65(1): 275–297, 2003.
- Matteo Bonvini and Edward H Kennedy. Sensitivity analysis via the proportion of unmeasured confounding. *Journal of the American Statistical Association*, pages 1–11, 2021.
- Matteo Bonvini, Edward Kennedy, Valerie Ventura, and Larry Wasserman. Sensitivity analysis for marginal structural models. *arXiv preprint arXiv:2210.04681*, 2022.
- Babette A Brumback, Miguel A Hernán, Sebastien JPA Haneuse, and James M Robins. Sensitivity analyses for unmeasured confounding assuming a marginal structural model for repeated measures. *Statistics in medicine*, 23(5):749–767, 2004.
- Victor Chernozhukov, Iván Fernández-Val, and Blaise Melly. Inference on counterfactual distributions. *Econometrica*, 81(6):2205–2268, 2013.
- Victor Chernozhukov, Denis Chetverikov, Mert Demirer, Esther Duflo, Christian Hansen, Whitney Newey, and James Robins. Double/debiased machine learning for treatment and structural parameters, 2018.
- Carlos Cinelli and Chad Hazlett. Making sense of sensitivity: Extending omitted variable bias. Journal of the Royal Statistical Society Series B: Statistical Methodology, 82(1):39–67, 2020.
- Jerome Cornfield, William Haenszel, E Cuyler Hammond, Abraham M Lilienfeld, Michael B Shimkin, and Ernst L Wynder. Smoking and lung cancer: recent evidence and a discussion of some questions. *Journal of the National Cancer institute*, 22(1): 173–203, 1959.
- Wilfrid J Dixon. Simplified estimation from censored normal samples. The Annals of Mathematical Statistics, pages 385–391, 1960.

- Jacob Dorn and Kevin Guo. Sharp sensitivity analysis for inverse propensity weighting via quantile balancing. Journal of the American Statistical Association, 118(544): 2645–2657, 2023.
- Jacob Dorn, Kevin Guo, and Nathan Kallus. Doubly-valid/doubly-sharp sensitivity analysis for causal inference with unmeasured confounding. arXiv preprint arXiv:2112.11449, 2021.
- John C Duchi, Peter W Glynn, and Hongseok Namkoong. Statistics of robust optimization: A generalized empirical likelihood approach. *Mathematics of Operations Research*, 46(3):946–969, 2021.
- Jianqing Fan and Qiwei Yao. Efficient estimation of conditional variance functions in stochastic regression. *Biometrika*, 85(3):645–660, 1998.
- Aaron Fisher and Edward H Kennedy. Visually communicating and teaching intuition for influence functions. The American Statistician, 75(2):162–172, 2021.
- Colin B Fogarty and Raiden B Hasegawa. Extended sensitivity analysis for heterogeneous unmeasured confounding with an application to sibling studies of returns to education. *The Annals of Applied Statistics*, 13(2):767–796, 2019.
- Alexander M Franks, Alexander D'Amour, and Avi Feller. Flexible sensitivity analysis for observational studies without observable implications. *Journal of the American Statistical Association*, 2019.
- Jerome H Friedman. Contrast trees and distribution boosting. Proceedings of the National Academy of Sciences, 117(35):21175–21184, 2020.
- Zijun Gao and Trevor Hastie. Lincde: Conditional density estimation via lindsey's method. arXiv preprint arXiv:2107.12713, 2021.
- Peter B Gilbert, Ronald J Bosch, and Michael G Hudgens. Sensitivity analysis for the assessment of causal vaccine effects on viral load in hiv vaccine trials. *Biometrics*, 59(3):531–541, 2003.
- Peter B Gilbert, Bryan E Shepherd, and Michael G Hudgens. Sensitivity analysis of per-protocol time-to-event treatment efficacy in randomized clinical trials. *Journal* of the American Statistical Association, 108(503):789–800, 2013.
- Evarist Giné and Joel Zinn. Some limit theorems for empirical processes. *The Annals of Probability*, pages 929–989, 1984.
- Suyash Gupta and Dominik Rothenhäusler. The *s*-value: evaluating stability with respect to distributional shifts. *arXiv preprint arXiv:2105.03067*, 2021.

- Paul Gustafson and Lawrence C McCandless. When is a sensitivity parameter exactly that? *Statistical Science*, 33(1):86–95, 2018.
- Bruce E Hansen. Nonparametric conditional density estimation. Unpublished manuscript, 695, 2004.
- Raiden Hasegawa and Dylan Small. Sensitivity analysis for matched pair analysis of binary data: From worst case to average case analysis. *Biometrics*, 73(4):1424–1432, 2017.
- Daniel G Horvitz and Donovan J Thompson. A generalization of sampling without replacement from a finite universe. *Journal of the American statistical Association*, 47(260):663–685, 1952.
- Jesse Y Hsu and Dylan S Small. Calibrating sensitivity analyses to observed covariates in observational studies. *Biometrics*, 69(4):803–811, 2013.
- Melody Huang and Samuel D Pimentel. Variance-based sensitivity analysis for weighting estimators result in more informative bounds. arXiv preprint arXiv:2208.01691, 2022.
- Melody Huang, Dan Soriano, and Samuel D Pimentel. Design sensitivity and its implications for weighted observational studies. *arXiv preprint arXiv:2307.00093*, 2023.
- Peter J. Huber. Robust Estimation of a Location Parameter. The Annals of Mathematical Statistics, 35(1):73 – 101, 1964.
- Peter J Huber. Robust statistics. In *International encyclopedia of statistical science*, pages 1248–1251. Springer, 2011.
- Guido W Imbens. Sensitivity to exogeneity assumptions in program evaluation. American Economic Review, 93(2):126–132, 2003.
- Ying Jin, Zhimei Ren, and Emmanuel J Candès. Sensitivity analysis of individual treatment effects: A robust conformal inference approach. arXiv preprint arXiv:2111.12161, 2021.
- Ying Jin, Zhimei Ren, and Zhengyuan Zhou. Sensitivity analysis under the *f*-sensitivity models: Definition, estimation and inference. arXiv preprint arXiv:2203.04373, 2022.
- Edward H Kennedy. Semiparametric theory and empirical processes in causal inference. In *Statistical causal inferences and their applications in public health research*, pages 141–167. Springer, 2016.

- Edward H Kennedy. Nonparametric causal effects based on incremental propensity score interventions. *Journal of the American Statistical Association*, 114(526): 645–656, 2019.
- Edward H Kennedy. Semiparametric doubly robust targeted double machine learning: a review. arXiv preprint arXiv:2203.06469, 2022.
- Harold W Kuhn and Albert W Tucker. Nonlinear programming. In Traces and emergence of nonlinear programming, pages 247–258. Springer, 2014.
- HW Kuhn. A, w. tucker, nonlinear programming. In 2nd Berkeley Symposium, pages 481–492, 1951.
- Youjin Lee and Elizabeth L Ogburn. Network dependence can lead to spurious associations and invalid inference. Journal of the American Statistical Association, 116(535):1060–1074, 2021.
- Jonathan Levy. Tutorial: Deriving the efficient influence curve for large models. arXiv preprint arXiv:1903.01706, 2019.
- Charles F Manski. *Partial identification of probability distributions*, volume 5. Springer, 2003.
- Harry M Markowitz. Portfolio selection. Journal of Finance, 7:7791, 1952.
- Matthew A Masten, Alexandre Poirier, and Linqi Zhang. Assessing sensitivity to unconfoundedness: Estimation and inference. Journal of Business & Economic Statistics, 42(1):1–13, 2024.
- Nicolai Meinshausen and Greg Ridgeway. Quantile regression forests. Journal of machine learning research, 7(6), 2006.
- Elizbar A Nadaraya. On estimating regression. Theory of Probability & Its Applications, 9(1):141–142, 1964.
- Jerzy Neyman and Egon Sharpe Pearson. Ix. on the problem of the most efficient tests of statistical hypotheses. *Philosophical Transactions of the Royal Society of* London. Series A, Containing Papers of a Mathematical or Physical Character, 231 (694-706):289–337, 1933.
- Art B Owen. *Empirical likelihood*. CRC press, 2001.
- James M Robins, Andrea Rotnitzky, and Daniel O Scharfstein. Sensitivity analysis for selection bias and unmeasured confounding in missing data and causal inference models. In *Statistical models in epidemiology, the environment, and clinical trials*, pages 1–94. Springer, 2000.

- Paul R Rosenbaum. Sensitivity analysis for certain permutation inferences in matched observational studies. *Biometrika*, 74(1):13–26, 1987.
- Paul R Rosenbaum. Observational studies. In Springer Series in Statistics, pages 0172–7397. Springer New York, 2002.
- Paul R Rosenbaum. Design sensitivity and efficiency in observational studies. Journal of the American Statistical Association, 105(490):692–702, 2010.
- Paul R Rosenbaum and Donald B Rubin. Assessing sensitivity to an unobserved binary covariate in an observational study with binary outcome. Journal of the Royal Statistical Society: Series B (Methodological), 45(2):212–218, 1983a.
- Paul R Rosenbaum and Donald B Rubin. The central role of the propensity score in observational studies for causal effects. *Biometrika*, 70(1):41–55, 1983b.
- Paul R Rosenbaum and Donald B Rubin. Reducing bias in observational studies using subclassification on the propensity score. Journal of the American statistical Association, 79(387):516–524, 1984.
- Daniel O Scharfstein, Andrea Rotnitzky, and James M Robins. Adjusting for nonignorable drop-out using semiparametric nonresponse models. *Journal of the American Statistical Association*, 94(448):1096–1120, 1999.
- Daniel O Scharfstein, Razieh Nabi, Edward H Kennedy, Ming-Yueh Huang, Matteo Bonvini, and Marcela Smid. Semiparametric sensitivity analysis: Unmeasured confounding in observational studies. arXiv preprint arXiv:2104.08300, 2021.
- Anton Schick. On asymptotically efficient estimation in semiparametric models. *The* Annals of Statistics, pages 1139–1151, 1986.
- Jun Shao. *Mathematical statistics*. Springer Science & Business Media, 2003.
- Zhiqiang Tan. A distributional approach for causal inference using propensity scores. Journal of the American Statistical Association, 2006.
- Zhiqiang Tan. Model-assisted sensitivity analysis for treatment effects under unmeasured confounding via regularized calibrated estimation. *arXiv preprint arXiv:2209.11383*, 2022.
- Zhiqiang Tan. Sensitivity models and bounds under sequential unmeasured confounding in longitudinal studies. arXiv preprint arXiv:2308.15725, 2023.
- Eric J Tchetgen Tchetgen, Andrew Ying, Yifan Cui, Xu Shi, and Wang Miao. An introduction to proximal causal learning. arXiv preprint arXiv:2009.10982, 2020.

Anastasios A Tsiatis. Semiparametric theory and missing data. Springer, 2006.

- Aad W Vaart and Jon A Wellner. Weak convergence. In Weak convergence and empirical processes, pages 16–28. Springer, 1996.
- A van der Vaart and P Bernard. Lectures on probability theory and statistics. Lecture Notes in Math, 1781:331–457, 2002.
- Tyler J VanderWeele and Onyebuchi A Arah. Bias formulas for sensitivity analysis of unmeasured confounding for general outcomes, treatments, and confounders. *Epidemiology*, pages 42–52, 2011.
- Tyler J VanderWeele and Peng Ding. Sensitivity analysis in observational research: introducing the e-value. Annals of internal medicine, 167(4):268–274, 2017.
- Stijn Vansteelandt, Els Goetghebeur, Michael G Kenward, and Geert Molenberghs. Ignorance and uncertainty regions as inferential tools in a sensitivity analysis. *Statistica Sinica*, pages 953–979, 2006.
- R von Mises. On the asymptotic distribution of differentiable statistical functions. The annals of mathematical statistics, 18(3):309–348, 1947.
- Larry Wasserman. All of nonparametric statistics. Springer Science & Business Media, 2006.
- Geoffrey S Watson. Smooth regression analysis. Sankhyā: The Indian Journal of Statistics, Series A, pages 359–372, 1964.
- Steve Yadlowsky, Hongseok Namkoong, Sanjay Basu, John Duchi, and Lu Tian. Bounds on the conditional and average treatment effect with unobserved confounding factors. *The Annals of Statistics*, 50(5):2587–2615, 2022.
- Bo Zhang and Eric Tchetgen Tchetgen. A semiparametric approach to model-based sensitivity analysis in observational studies. arXiv preprint arXiv:1910.14130, 2019.
- Qingyuan Zhao. On sensitivity value of pair-matched observational studies. *Journal* of the American Statistical Association, 2018.
- Qingyuan Zhao, Dylan S Small, and Paul R Rosenbaum. Cross-screening in observational studies that test many hypotheses. Journal of the American Statistical Association, 113(523):1070–1084, 2018.
- Qingyuan Zhao, Dylan S. Small, and Bhaswar B. Bhattacharya. Sensitivity analysis for inverse probability weighting estimators via the percentile bootstrap. Journal of the Royal Statistical Society: Series B (Statistical Methodology), 81(4):735–761, 2019.

# Appendices

## A Proof of Proposition 1

*Proof.* The Lagrangian function of (9) is given by

$$\mathcal{L} = \mathbb{E}_{Y|X,1} \left[ h^2(X,Y)/2 + \lambda h(X,Y)Y \right] + \lambda_{X,2} \left[ 1 - \mathbb{E}_{Y|X,1} \left\{ h(X,Y) \right\} \right] \\ - \mathbb{E}_{Y|X,1} \left\{ \lambda_{Y,3} [h(X,Y) - e(X)] \right\}.$$

Setting the functional derivative of  $\mathcal{L}$  w.r.t. h to 0, we obtain the Euler-Lagrangian equation (i.e. the stationarity condition in the KKT conditions),

$$h(X,Y) + \lambda Y - \lambda_{X,2} - \lambda_{Y,3} = 0.$$

By complementary slackness,  $\lambda_{Y,3}[h(X,Y) - e(X)] = 0$ . By dual feasibility,  $\lambda_{Y,3} \ge 0$ . If  $\lambda_{Y,3} = 0$ ,

$$h(X,Y) = \lambda_{X,2} - \lambda Y = e(X) + \lambda(\xi_X - Y),$$

where  $\xi_X := [\lambda_{X,2} - e(X)]/\lambda$ . By primal feasibility and  $\lambda > 0$ ,  $h(X,Y) \ge e(X) \Leftrightarrow Y \le \xi_X$ . If  $\lambda_{Y,3} > 0$ , h(X,Y) = e(X). By the stationarity condition and  $\lambda > 0$ , that is when  $Y > \xi_X$ . Now we have proven the solution in (10). Finally, the function  $f_{\lambda,X}(\xi)$  in (11) is attained by substituting (10) into the first constraint in (9). Under Assumption 2,  $\mathbb{E}_{Y|X,1}[(\xi - Y)\mathbb{1}_{\{Y \le \xi\}}]$  is a strictly increasing and positive function of  $\xi$ . Then,  $f_{\lambda,X}(\xi)$  has a unique root  $\xi_X$  for any  $\lambda > 0$ .

## **B** Proof of Proposition 2

*Proof.* Suppose that we change the objective in (9) to be marginal over X, i.e.,

$$\inf_{h} D(h) := \mathbb{E}_{X,Y|Z=1} \left[ h^{2}(X,Y) \right] / 2 + \lambda \mathbb{E}_{X,Y|Z=1} \left[ h(X,Y)Y \right]$$
(24)

subject to the same constraints for all values of X and Y. Since all the constraints are conditional, it makes no difference to solve the problem conditionally, i.e., its solution is still  $h_*(X, Y)$  in (10) and the optimal value of (24) is  $D(h_*) = \psi_1(\lambda)/2 + \lambda \psi_2(\lambda)$ . It is easy to see that  $h_*$  is a feasible point of (8). Substituting it into the objective function of (8), we have  $\mathbb{E}_{X,Y|Z=1}[h_*(X,Y)Y] = \psi_2(\lambda)$ .

If there is another solution  $h_{**}$  of (8), it must satisfy the inequalities

$$\mathbb{E}_{X,Y|Z=1} \left[ h_{**}^2(X,Y) \right] \le \psi_1(\lambda) \text{ and } \mathbb{E}_{X,Y|Z=1} \left[ h_{**}(X,Y)Y \right] \le \psi_2(\lambda),$$

which implies that  $D(h_{**}) \leq D(h_*)$ . Since  $h_{**}$  is also a feasible point of (24), it holds that  $D(h_{**}) \geq D(h_*)$ . Given that  $D(h_{**}) = D(h_*)$ , equivalently,

$$\mathbb{E}_{X,Y|Z=1}\left[h_{**}^{2}(X,Y)\right]/2 + \lambda \mathbb{E}_{X,Y|Z=1}\left[h_{**}(X,Y)Y\right] = \psi_{1}(\lambda)/2 + \lambda \psi_{2}(\lambda),$$

the penultimate equation can only hold with equalities.

## C Proof of Proposition 3

For  $\theta > 0$ , the solution of (13) subject to  $h \in \mathcal{H}_{\infty}(\Gamma)$  is give by

$$h_*(X,Y) = \begin{cases} W_+(X), & \text{if } Y < \xi_X - W_+(X)/\lambda_X, \\ \lambda_X(\xi_X - Y), & \text{if } \xi_X - W_+(X)/\lambda_X \le Y \le \xi_X - W_-(X)/\lambda_X, \\ W_-(X), & \text{if } Y > \xi_X - W_-(X)/\lambda_X, \end{cases}$$
(25)

where  $\xi_X = \lambda_{X,2}/\lambda_X$  is defined in (26) below. When  $\Gamma = \infty$ ,  $W_-(X) = e(X)$  and  $W_+(X) = \infty$ . By re-defining  $\xi_X$  as  $\xi_X = \lambda_{X,2}/\lambda_X - e(X)/\lambda_X$ , (25) reduces to the solution (14) in the main manuscript.

*Proof.* The Lagrangian function of (13) further subject to  $h \in \mathcal{H}_{\infty}(\Gamma)$  is given by

$$\mathcal{L} = \frac{1}{2} \mathbb{E}_{Y|X,1} [h^2(X,Y)] + \lambda_X [\mathbb{E}_{Y|X,1} \{h(X,Y)Y\} - \mathbb{E}_{Y|X,1} \{Y\} + \theta] + \mathbb{E}_{Y|X,1} \{\lambda_{Y,3} [W_-(X) - h(X,Y)] + \lambda_{Y,4} [h(X,Y) - W_+(X)] \} + \lambda_{X,2} [1 - \mathbb{E}_{Y|X,1} \{h(X,Y)\}]$$

Setting the functional derivative of  $\mathcal{L}$  w.r.t. h to 0, we obtain the Euler-Lagrangian equation (i.e. the stationarity condition in the KKT conditions),

$$h(X,Y) + \lambda_X Y - \lambda_{X,2} - \lambda_{Y,3} + \lambda_{Y,4} = 0.$$

By complementary slackness, we have  $\lambda_X \left[ \mathbb{E}_{Y|X,1} \left\{ h(X,Y)Y \right\} - \mathbb{E}_{Y|X,1} \left\{ Y \right\} + \theta \right] = 0$ ,

$$\lambda_{Y,3}[W_{-}(X) - h(X,Y)] = 0$$
 and  $\lambda_{Y,4}[h(X,Y) - W_{+}(X)] = 0.$ 

By dual feasibility,  $\lambda_X, \lambda_{Y,3}, \lambda_{Y,4} \ge 0$ . Since  $W_+(X) > W_-(X)$ , it is impossible that  $\lambda_{Y,3}, \lambda_{Y,4} > 0$ . When  $\lambda_{Y,3} > 0$  and  $\lambda_{Y,4} = 0$ ,  $h(X, Y) = W_-(X)$ . Further if  $\lambda_X = 0$ , by the stationarity condition,

$$\lambda_{X,2} = W_{-}(X) - \lambda_{Y,3} + \lambda_{Y,4} < W_{-}(X).$$

When  $\lambda_{Y,4} > 0$  and  $\lambda_{Y,3} = 0$ ,  $h(X,Y) = W_+(X)$ . Further if  $\lambda_X = 0$ ,

$$\lambda_{X,2} = W_{+}(X) - \lambda_{Y,3} + \lambda_{Y,4} > W_{+}(X)$$

Because  $W_+(X) > W_-(X)$ ,  $\lambda_{X,2} < W_-(X)$  contradicts with  $\lambda_{X,2} > W_+(X)$  in the last two equations, so we cannot have  $h(X,Y) = W_-(X)$  and  $W_+(X)$  for two different values of Y if  $\lambda_X = 0$ . If  $\lambda_{Y,3}$  or  $\lambda_{Y,4}$  is always positive, i.e., h(X,Y) is always equal to  $W_-(X)$  or  $W_+(X)$ , h(X,Y) does not satisfy the equality constraint  $\mathbb{E}_{Y|X,1}[h(X,Y)] = 1$ . So we know that  $\lambda_X \neq 0$  unless  $\lambda_{Y,3} = \lambda_{Y,4} = 0$ .

If  $\lambda_X = \lambda_{Y,3} = \lambda_{Y,4} = 0$ ,  $h(X,Y) = \lambda_{X,2}$  by the stationarity condition. By primal feasibility,  $\mathbb{E}_{Y|X,1}[h(X,Y)] = \lambda_{X,2} = 1 \Rightarrow h(X,Y) = 1$ , then  $\mathbb{E}_{Y|X,1}[Y] \leq \mathbb{E}_{Y|X,1}[Y] - \theta \Rightarrow \theta \leq 0$  and  $W_-(X) \leq 1 \leq W_+(X)$ . This completes the proof for  $h_*(X,Y) = 1$  if  $\theta \leq 0$ .

We now the case that  $\lambda_X > 0$ . When  $\lambda_{Y,3} = \lambda_{Y,4} = 0$ , it follows from the stationarity condition that

$$h(X,Y) = \lambda_{X,2} - \lambda_X Y = \lambda_X (\xi_X - Y) \text{ with } \xi_X := \lambda_{X,2} / \lambda_X, \tag{26}$$

By primal feasibility, we have

$$W_{-}(X) \leq \lambda_{X}(\xi_{X} - Y) \leq W_{+}(X) \iff \xi_{X} - W_{+}(X)/\lambda_{X} \leq Y \leq \xi_{X} - W_{-}(X)/\lambda_{X},$$

If  $\lambda_X, \lambda_{Y,3} > 0$  and  $\lambda_{Y,4} = 0$ ,  $h(X,Y) = W_-(X)$ . It follows from the stationarity condition that

$$W_{-}(X) + \lambda_X Y - \lambda_{X,2} > 0 \iff Y > [\lambda_{X,2} - W_{-}(X)]/\lambda_X = \xi_X - W_{-}(X)/\lambda_X,$$

If  $\lambda_X, \lambda_{Y,4} > 0$  and  $\lambda_{Y,3} = 0$ ,  $h(X, Y) = W_+(X)$ , then

$$W_{+}(X) + \lambda_{X}Y - \lambda_{X,2} < 0 \iff Y < [\lambda_{X,2} - W_{+}(X)]/\lambda_{X} = \xi_{X} - W_{+}(X)/\lambda_{X}$$

The last three equations complete the proof for (25).

We now verify the uniqueness of  $\xi_X$  in the solution (14) when  $\theta > 0$ . In this case, we have proved that  $\lambda_X > 0$ . Then by complementary slackness,  $\mathbb{E}_{Y|X,1}[h_*(X,Y)Y] = \mathbb{E}_{Y|X,1}[Y] - \theta$ . Dividing it by  $\lambda_X \mathbb{E}_{Y|X,1}[g(X,Y)] = 1 - e(X)$  removes  $\lambda_X$ , then we can find  $\xi_X$  by solving the equation

$$\mathbb{E}\left[(\xi_X - Y)Y\mathbb{1}_{\{Y \le \xi_X\}}\right] / \mathbb{E}\left[(\xi_X - Y)\mathbb{1}_{\{Y \le \xi_X\}}\right] = \mathbb{E}_{Y|X,1}[Y] - \theta / [1 - e(X)].$$

This leads to the definition of  $f_{\theta,X}(\xi)$  in (15). We first show that  $f_{\theta,X}(\xi)$  has a positive derivative  $df_{\theta,X}(\xi)/d\xi$ :

$$\frac{\mathbb{E}_{Y|X,1}\left[Y\mathbb{1}_{\{Y\leq\xi\}}\right]\times\mathbb{E}_{Y|X,1,Y\leq\xi}\left[\xi-Y\right]-\mathbb{P}_{X,1}\{Y\leq\xi\}\times\mathbb{E}_{Y|X,1,Y\leq\xi}\left[(\xi-Y)Y\right]}{\mathbb{E}_{Y|X,1,Y\leq\xi}^{2}\left[\xi-Y\right]\mathbb{P}_{X,1}\{Y\leq\xi\}}$$

$$= \frac{\xi \mathbb{E}_{Y|X,1,Y \le \xi} [Y] - \mathbb{E}_{Y|X,1,Y \le \xi}^{2} [Y] - \xi \mathbb{E}_{Y|X,1,Y \le \xi} [Y] + \mathbb{E}_{Y|X,1,Y \le \xi} [Y^{2}]}{\mathbb{E}_{Y|X,1,Y \le \xi}^{2} [\xi - Y]}$$

$$= \operatorname{Var}_{Y|X,1,Y \le \xi} [Y] / \mathbb{E}_{Y|X,1,Y \le \xi}^{2} [\xi - Y] > 0.$$
The function  $f_{\theta,X}(\xi)$  can be written as
$$f_{\theta,X}(\xi) = \mathbb{E}_{Y|X,1} \left[ (\xi - Y)(Y - \mathbb{E}_{Y|X,1}[Y] + \theta / [1 - e(X)]) \mathbb{1}_{\{Y \le \xi\}} \right] / \mathbb{E}_{Y|X,1} \left[ (\xi - Y) \mathbb{1}_{\{Y \le \xi\}} \right].$$
If  $\xi < \mathbb{E}_{Y|X,1} [Y] - \theta / [1 - e(X)],$ 

$$(\xi - Y)(Y - \mathbb{E}_{Y|X,1}[Y] + \theta / [1 - e(X)]) \mathbb{1}_{\{Y \le \xi\}}$$

$$= \left\{ -(\xi - Y)^{2} + (\xi - Y)(\xi - \mathbb{E}_{Y|X,1}[Y] + \theta / [1 - e(X)]) \right\} \mathbb{1}_{\{Y \le \xi\}} < 0.$$
Since  $\mathbb{E}_{Y|Y,Y} \left[ (\xi - Y) \mathbb{1}_{Y|Y|Y} \right] \ge 0$ , for  $y(\xi) < 0$  if  $\xi < \mathbb{E}_{Y|Y,Y} [Y] - \theta / [1 - e(Y)]$ . Together

Since  $\mathbb{E}_{Y|X,1}[(\xi - Y)\mathbb{1}_{\{Y \leq \xi\}}] > 0$ ,  $f_{\theta,X}(\xi) < 0$  if  $\xi < \mathbb{E}_{Y|X,1}[Y] - \theta/[1 - e(X)]$ . Together with the positive derivative above, we know that  $f_{\theta,X}(\xi)$  has a unique root  $\xi_X$ . Finally, the expression of  $\lambda_X$  is derived from the equality constraint  $\mathbb{E}_{Y|X,1}[h_*(X,Y)] = 1$ .  $\Box$ 

## D Proof of Proposition 5

*Proof.* The Lagrangian function of (5) is

$$\mathcal{L} = \mathbb{E}_{Y|X,1} \Big\{ -h(X,Y)Y + \lambda_{Y,1} \left[ W_{-}(X) - h(X,Y) \right] + \lambda_{Y,2} \left[ h(X,Y) - W_{+}(X) \right] \Big\} \\ + \lambda_{X,3} \Big\{ 1 - \mathbb{E}_{Y|X,1} \left[ h(X,Y) \right] \Big\}.$$

Setting the functional derivative of  $\mathcal{L}$  w.r.t. h to 0, we obtain the Euler-Lagrangian equation (i.e. the stationarity condition in the KKT conditions),

$$-Y - \lambda_{Y,1} + \lambda_{Y,2} - \lambda_{X,3} = 0 \quad \Leftrightarrow \quad \lambda_{Y,1} - \lambda_{Y,2} = -\lambda_{X,3} - Y.$$

By complementary slackness,

$$\lambda_{Y,1}[W_{-}(X) - h(X,Y)] = 0$$
 and  $\lambda_{Y,2}[h(X,Y) - W_{+}(X)] = 0.$   
Combined this with the dual feasibility  $(\lambda_{Y,1}, \lambda_{Y,2} \ge 0)$ , we have

$$[\lambda_{Y,1}, \lambda_{Y,2}, h(X, Y)] = \begin{cases} [-\lambda_{X,3} - Y, 0, W_{-}(X)], & \text{if } Y < -\lambda_{X,3}, \\ [0, \lambda_{X,3} + Y, W_{+}(X)], & \text{if } Y > -\lambda_{X,3}. \end{cases}$$
(27)

Let  $\alpha_* := \mathbb{P}\{Y < -\lambda_{X,3} \mid X = x, Z = 1\}$ . By the primal feasibility,

$$\mathbb{E}_{Y|X,1} \{ h(X,Y) \} = \alpha_* W_-(X) + (1 - \alpha_*) W_+(X) = 1,$$

which implies that

$$\alpha_* = \frac{1 - W_+(X)}{W_-(X) - W_+(X)} = \frac{1 - (1 - \Gamma)e(X) - \Gamma}{(1 - \Gamma^{-1})e(X) + \Gamma^{-1} - (1 - \Gamma)e(X) - \Gamma} = \frac{\Gamma}{1 + \Gamma},$$

then  $-\lambda_{X,3}$  is the  $\Gamma/(1+\Gamma)$ -quantile Q(X). The solution of (5) with minimization can be derived in the same way after changing -h(X,Y)Y to h(X,Y)Y in the definition of  $\mathcal{L}$ .

# E Proof of Proposition 6 and a similar result for the sensitivity value formulation

#### E.1 Proof of Proposition 6

We first set up the notation of our proof. The upper and lower bounds of  $\mathbb{E}[Y(1)]$  and  $\mathbb{E}[Y(0)]$  are derived using the following four optimizers:

$$h_{1}^{-}(x,y) = e_{1}(x) + \lambda(\xi_{x,1}^{-} - y)\mathbb{1}_{\{y \le \xi_{x,1}^{-}\}} \equiv e_{1}(x) + \lambda g_{1}^{-}(x,y),$$

$$h_{1}^{+}(x,y) = e_{1}(x) + \lambda(y - \xi_{x,1}^{+})\mathbb{1}_{\{y \ge \xi_{x,1}^{+}\}} \equiv e_{1}(x) + \lambda g_{1}^{+}(x,y),$$

$$h_{0}^{-}(x,y) = e_{0}(x) + \lambda(\xi_{x,0}^{-} - y)\mathbb{1}_{\{y \le \xi_{x,0}^{-}\}} \equiv e_{0}(x) + \lambda g_{0}^{-}(x,y),$$

$$h_{0}^{+}(x,y) = e_{0}(x) + \lambda(y - \xi_{x,0}^{+})\mathbb{1}_{\{y \ge \xi_{x,0}^{+}\}} \equiv e_{0}(x) + \lambda g_{0}^{+}(x,y).$$
(28)

where  $e_1(x) \equiv e(x)$  and  $e_0(x) \equiv 1 - e(x)$ . The function  $h_1^-(x, y)$  is exactly the solution  $h_*(x, y)$  in Proposition 1. It is the lower bound of  $\mathbb{E}[Y(1) \mid X]$ . To upper bound  $\mathbb{E}[Y(1) \mid X]$ , we derive  $h_1^+(x, y)$  by solving the program (9) with Y changed to -Y. We find the root of the function

$$\mathbb{E}_{Y|X=x,1}[(Y-[-\xi])\mathbb{1}_{\{Y\geq -\xi\}}] - [1-e(x)]/\lambda.$$

If we define  $\xi_{x,1}^+$  as the root multiplied by -1, we have the definition of  $h_1^+(x, y)$  above. Similarly,  $h_0^-(x, y)$  and  $h_0^+(x, y)$  are the minimizer and maximizer of  $\mathbb{E}[Y(0) \mid X = x]$  respectively. The identification regions of  $\mathbb{E}[Y(1)]$  and  $\mathbb{E}[Y(0)]$  are denoted by

$$\mathcal{B}_1 = [b_1^-, b_1^+]$$
 and  $\mathcal{B}_0 = [b_0^-, b_0^+],$ 

respectively, where  $b_1^- = \mathbb{E}_{X,Y|Z=1}[h_1^-(X,Y)Y]$  and other b's are defined similarly following the notation in (28). To achieve the third condition in the proposition we need to find a distribution  $\tilde{\mathbb{P}}$  satisfying that

$$\mathbb{E}[Y(1)] = b_1$$
 and  $\mathbb{E}[Y(0)] = b_0, \forall (b_1, b_0) \in \mathcal{B}_1 \times \mathcal{B}_0.$ 

*Proof.* We first find a distribution to achieve each extreme point of  $\mathcal{B}_1 \times \mathcal{B}_0$ , and then we define a mixture of these extremal distributions to attain any point  $(b_1, b_0) \in \mathcal{B}_1 \times \mathcal{B}_0$ . We define the four extreme points as  $(b_1^{w_1}, b_0^{w_0})$  for  $w_1, w_0 \in \{-, +\}$ . We let  $\tilde{\mathbb{P}}^{w_1, w_0}$  denote the extremal distribution to obtain  $(b_1^{w_1}, b_0^{w_0})$ . We let the notation "~" indicate all the quantities defined under  $\tilde{\mathbb{P}}$  and  $\tilde{\mathbb{P}}^{w_1, w_0}$ .

First, we let the potential outcomes satisfy Assumption 2 (SUTVA) under  $\tilde{\mathbb{P}}^{w_1,w_0}$ , i.e.,

$$\tilde{p}_{Y(z)|X}^{w_1,w_0}(y \mid x) = \tilde{p}_{Y(z)|X,Z}^{w_1,w_0}(y \mid x,z) = \tilde{p}_{Y|X,Z}^{w_1,w_0}(y \mid x,z) := p_{Y|X,Z}(y \mid x,z).$$
(29)

The last equality is required in the first condition. Besides the factual outcome distribution, We also keep the other observed distributions the same:

$$\tilde{p}_X^{w_1,w_0}(x) := p_X(x)$$
 and  $\tilde{e}_z^{w_1,w_0}(x) := e_z(x)$  for  $z = 0, 1$ .

We now turn to the second condition. Define the counterfactual outcome distribution

$$\tilde{p}_{Y(z)|X,Z}^{w_1,w_0}(y \mid x, 1-z) := \frac{g_z^{w_z}(x, y) p_{Y|X,Z}(y \mid x, z)}{\int g_z^{w_z}(x, y') p_{Y|X,Z}(y' \mid x, z) dy'} = \frac{\lambda g_z^{w_z}(x, y)}{e_{1-z}(x)} p_{Y|X,Z}(y \mid x, z),$$

by the definition of  $g_z^{w_z}(x,y)$  and the root  $\xi_{x,z}^{w_z}$ . The last equation and (29) imply that

$$\frac{p_{Y(z)|X,Z}^{w_1,w_0}(y \mid x, 1-z)}{p_{Y(z)|X,Z}^{w_1,w_0}(y \mid x, z)} = \frac{\lambda g_z^{w_z}(x,y)}{e_{1-z}(x)}$$

Using Bayes' rule, we can rewrite  $\tilde{e}_z^{w_1,w_0}(x,y)$  as

$$\tilde{e}_{z}^{w_{1},w_{0}}(x,y) = \tilde{\mathbb{P}}_{Z\mid X,Y(z)}^{w_{1},w_{0}}(z\mid x,y) = \frac{e_{z}(x)}{e_{z}(x) + \lambda g_{z}^{w_{z}}(x,y)} = \frac{e_{z}(x)}{h_{z}^{w_{z}}(x,y)}$$

For  $\tilde{h}_{z}^{w_{1},w_{0}}(x,y) := \tilde{e}_{z}^{w_{1},w_{0}}(x)/\tilde{e}_{z}^{w_{1},w_{0}}(x,y)$ , this implies that

$$\hat{h}_{z}^{w_{1},w_{0}}(x,y) = h_{z}^{w_{z}}(x,y).$$
(30)

As an optimizer,  $h_z^{w_z}(x, y)$  satisfies the constraint of (9). By (30), the same holds for  $\tilde{h}_z^{w_1,w_0}(x, y)$ . This is the requirement in second condition. By definition,

$$b_z^{w_z} = \mathbb{E}_{X,Y|Z=z}[h_z^{w_z}(X,Y)Y] = \tilde{\mathbb{E}}_{X,Y|Z=z}^{w_1,w_0} \left[\frac{\tilde{e}_z^{w_1,w_0}(X)Y}{\tilde{e}_z^{w_1,w_0}(X,Y)}\right] = \tilde{\mathbb{E}}^{w_1,w_0}[Y(z)]$$

The second equality is achieved by the same observed distribution in the first condition and (30). The third equality is attained by the IPW formula in (1). Given any point  $(b_1, b_0) \in \mathcal{B}_1 \times \mathcal{B}_0$ , we can write it as a convex combination of the extremal points,

$$b_{z} = \sum_{w_{1},w_{0} \in \{+,-\}} \tilde{\nu}^{w_{1},w_{0}} b_{z}^{w_{z}} = \sum_{w_{1},w_{0} \in \{+,-\}} \tilde{\nu}^{w_{1},w_{0}} \tilde{\mathbb{E}}^{w_{1},w_{0}} [Y(z)] = \tilde{\mathbb{E}}[Y(z)],$$

by defining the mixture  $\tilde{\mathbb{P}} = \sum_{w_1, w_0 \in \{+, -\}} \tilde{\nu}^{w_1, w_0} \tilde{\mathbb{P}}^{w_1, w_0}$ . The equation proves all the conditions hold for  $\tilde{\mathbb{P}}$  because they hold for the four extremal distributions.

#### E.2 Proof for the sensitivity value formulation

**Proposition 9.** Under Assumption 2, suppose that the true propensity score ratios h(X, Y(1)) = e(X)/e(X, Y(1)) is a feasible point of (13), and the same folds for  $h'(X, Y(0)) = [1 - e(X)]/\mathbb{P}\{Z = 0 \mid X, Y(0)\}$ . Then, there exists a distribution  $\tilde{\mathbb{P}}$  of the full data (X, Z, Y(0), Y(1)) satisfying the following two properties:

- (i) Its distribution of the observed data O = (X, Z, Y) is the same as  $\mathbb{P}$ .
- (ii) Its propensity scores solve (13) for treated and control respectively.

*Proof.* The proof is similar to the one for Proposition 6 above. In the program (13) for treated and control, we minimize the second moments to obtain two sensitivity values. We denote the two optimizers by

$$h_1^*(X,Y) = e(X) + \lambda_{X,1}(\xi_{X,1} - Y) \mathbb{1}_{\{Y \le \xi_{X,1}\}}$$
  
$$h_0^*(X,Y) = 1 - e(X) + \lambda_{X,0}(Y - \xi_{X,1}) \mathbb{1}_{\{Y \ge \xi_{X,0}\}},$$

where  $h_1^*(X, Y)$  is exactly the solution  $h_*(X, Y)$  in (14). We denote the two solutions above as  $h_z^*(X, Y) = e_z(X) + \lambda_{X,z}g_z(X, Y)$  for z = 0, 1. The sensitivity values are the lower bound of the second moment, denoted by

$$\mathcal{B}_1 = [b_1^*, \infty]$$
 and  $\mathcal{B}_0 = [b_0^*, \infty],$ 

where  $b_z^* = \mathbb{E}_{Y|X,z}\{[h_z^*(X,Y)]^2\}$  for z = 0, 1. The region  $\mathcal{B}_1 \times \mathcal{B}_0$  only has one extreme point  $(b_1^*, b_0^*)$ . We want to construct an extremal distribution  $\tilde{\mathbb{P}}$  for  $(b_1^*, b_0^*)$ . We first define the potential outcomes to satisfy SUTVA under  $\tilde{\mathbb{P}}$ :

$$\tilde{p}_{Y(z)|X}(y \mid x) = \tilde{p}_{Y(z)|X,Z}(y \mid x, z) = \tilde{p}_{Y|X,Z}(y \mid x, z) := p_{Y|X,Z}(y \mid x, z).$$

Similarly, we also let  $\tilde{p}_X(x) := p_X(x)$  and  $\tilde{e}_z(x) := e_z(x)$  for z = 0, 1.

Define the counterfactual outcome distribution

$$\tilde{p}_{Y(z)|X,Z}(y \mid x, 1-z) := \frac{g_z(x, y) p_{Y|X,Z}(y \mid x, z)}{\mathbb{E}_{Y|X,1}[g_z(X, Y)]} = \frac{\lambda_{x,z} g_z(x, y)}{e_{1-z}(x)} p_{Y|X,Z}(y \mid x, z)$$

by the definition of  $\lambda_{x,z}$  in Proposition 3. Then,

$$\tilde{e}_z(x,y) == \frac{e_z(x)}{e_z(x) + \lambda_x g_z^{w_z}(x,y)} = \frac{e_z(X)}{h_z^*(x,y)},$$

which implies that  $\tilde{h}_z(x,y) := \tilde{e}_z(x)/\tilde{e}_z(x,y) = h_z^*(x,y)$ . Taken together with SUTVA,

$$\begin{split} \tilde{\mathbb{E}}_{Y|X,1} \big[ \tilde{h}_1(X,Y)Y \big] &= \mathbb{E}_{Y|X,1} \big[ h_1^*(X,Y)Y \big] = \mathbb{E}_{Y|X,1} \big[ Y \big] - \theta, \\ \tilde{\mathbb{E}}_{Y|X,0} \big[ \tilde{h}_0(X,Y)Y \big] &= \mathbb{E}_{Y|X,1} \big[ h_0^*(X,Y)Y \big] = \mathbb{E}_{Y|X,0} [Y] + \theta, \\ \tilde{\mathbb{E}}_{Y|X,z} \big[ \tilde{h}_z^2(X,Y) \big] &= \mathbb{E}_{Y|X,z} \big\{ [h_z^*(X,Y)]^2 \big\} = b_z^*. \end{split}$$

The second equality holds because the first constraint in (13) is met with equality.  $\Box$ 

### F Background: influence functions

The theory of influence functions [van der Vaart and Bernard, 2002] is crucial to removing the first-order bias in semiparametric estimation. It starts by treating a one-dimensional parameter  $\tau$  as a mapping  $\tau(\mathbb{P})$  from  $\mathcal{P}$  to  $\mathbb{R}$  where  $\mathcal{P}$  is the set of all possible observed data distributions. For any  $\mathbb{P} \in \mathcal{P}$ , we define a path through  $\mathbb{P}$ as a one-dimensional submodel that passes through  $\mathbb{P}$  at  $\epsilon = 0$  in the direction of a zero-mean function s satisfying that  $||s||_2 \leq C'$  and  $\epsilon \leq 1/C'$  for some constant C' > 0. The submodel  $\mathbb{P}_{\epsilon}$  takes a density  $p_{O,\epsilon}(o) := p_O(o)[1 + \epsilon s(o)]$  for  $o \in \mathcal{O}$ .

The tangent space S is defined as the set of zero-mean functions s for any paths through  $\mathbb{P}$ ; and S is known to be the Hilbert space of zero-mean functions when we use a nonparametric model. Suppose that the mapping  $\tau(\mathbb{P})$  is differentiable at  $\mathbb{P}$ relative to S, meaning that there is a linear mapping  $\dot{\tau}(\cdot;\mathbb{P}): S \to \mathbb{R}$  such that for any  $s \in S$  and submodel  $\mathbb{P}_{\epsilon}$ , we have

$$\dot{\tau}(s;\mathbb{P}) = \frac{d\psi_{\epsilon}}{d\epsilon}\Big|_{\epsilon=0} = \mathbb{E}\big[EIF(\tau)(O)s(O)\big],\tag{31}$$

where  $\tau_{\epsilon} := \tau(\mathbb{P}_{\epsilon})$  and  $s(o) := \frac{d}{d\epsilon} \log p_{O,\epsilon}(o) \big|_{\epsilon=0}$ . In this article, we let the subscript " $\epsilon$ " denote the distribution shift from  $\mathbb{P}$  to  $\mathbb{P}_{\epsilon}$  and "s" denote the score function for a random variable. The second equality above is established by the Riesz representation theorem for the Hilbert space S that expresses  $\dot{\tau}(\cdot; \mathbb{P})$  as an inner product with the unique *efficient influence function*  $EIF(\tau) : \mathcal{O} \to \mathbb{R}$  that lies in the closed linear span of S. The efficiency of  $EIF(\tau)$  implies that it has lower variance than any other influence functions, i.e., any measurable function  $IF(\tau) : \mathcal{O} \to \mathbb{R}$  whose projection onto the closed linear span of S is  $EIF(\tau)$ . Some basic EIFs of expectation, conditional expectation and truncated expectations are given below, and we will use them below.

**Lemma 1.** Given one random variable A,  $EIF(\mathbb{E}[A]) = A - \mathbb{E}[A]$ .

*Proof.* By the zero-mean property of influence functions, it is straightforward to verify the EIF definition in (31), i.e.,  $\frac{d}{d\epsilon} \mathbb{E}_{\epsilon}[A]|_{\epsilon=0} = \mathbb{E}\left[(A - \mathbb{E}[A])S(A)\right].$ 

**Lemma 2.** Given two random variables A and B,

$$EIF\left\{\mathbb{E}[A \mid B=b]\right\} = \frac{\mathbb{1}_{\{B=b\}}}{p_B(b)} \left(A - \mathbb{E}[A \mid B=b]\right).$$

*Proof.* We can directly verify the EIF definition in (31):

 $\frac{d}{d\epsilon} \mathbb{E}_{\epsilon}[A \mid B = b] \big|_{\epsilon = 0}$ 

$$= \int a \frac{d}{d\epsilon} \Big[ \log p_{A,B,\epsilon}(a,b) - \log p_{B,\epsilon}(b) \Big] \Big|_{\epsilon=0} p_{A|B}(a|b) da$$

$$= \int as(a,b) p_{A|B}(a|b) da - \int a p_{A|B}(a|b) da \times \frac{d}{d\epsilon} \log p_{B,\epsilon}(b) \Big|_{\epsilon=0}$$

$$= \int \int \frac{\mathbb{1}_{\{b'=b\}}}{p_B(b')} as(a,b') p_{A,B}(a,b') dadb' - \mathbb{E}[A \mid B = b] \int \frac{\mathbb{1}_{\{b'=b\}}}{p_B(b')} \left( \frac{d}{d\epsilon} \log p_{B,\epsilon}(b') \Big|_{\epsilon=0} + \underbrace{\int \frac{d}{d\epsilon} \log p_{A|B,\epsilon}(a\mid b') \Big|_{\epsilon=0} p_{A|B}(a\mid b') da}_{=0} \right) p_B(b') db'$$

$$= \int \int \frac{\mathbb{1}_{\{b'=b\}}}{p_B(b')} as(a,b') p_{A,B}(a,b') dadb' - \mathbb{E}[A \mid B = b] \int \int \frac{\mathbb{1}_{\{b'=b\}}}{p_B(b')} s(a,b') p_{A,B}(a,b') dadb'$$

$$= \int \int \frac{\mathbb{1}_{\{b'=b\}}}{p_B(b')} (a - \mathbb{E}[A \mid B = b']) s(a,b') p_{A,B}(a,b') dadb'$$

$$= \mathbb{E}[EIF \{\mathbb{E}[A \mid B = b]\} S(A,B)],$$
as required.

as required.

**Lemma 3.** For  $\psi$  defined in (19), the EIF of  $\mathbb{E}_{Y|X=x,Z=1}[Y\mathbb{1}_{\{Y \leq Q(X)\}}]$  is given by

$$\frac{\mathbb{1}_{\{X=x,Z=1\}}}{p_{X,Z}(x,1)} \Big\{ \left( \alpha_* - \mathbb{1}_{\{Y \le Q(X)\}} \right) Q(X) + Y \mathbb{1}_{\{Y \le Q(X)\}} - \mathbb{E}_{Y|X=x,Z=1} [Y \mathbb{1}_{\{Y \le Q(X)\}}] \Big\}.$$

*Proof.* By the definition of the quantile function,

$$\begin{aligned} \alpha_* &= \int^{Q_{\epsilon}(x)} p_{Y|X,Z,\epsilon}(y|x,1) dy \\ 0 &= p_{Y|X,Z}(Q(x) \mid x,1) \frac{d}{d\epsilon} Q_{\epsilon}(x) \Big|_{\epsilon=0} + \frac{d}{d\epsilon} \int \mathbb{1}_{\{y \le Q(x)\}} p_{Y|X,Z,\epsilon}(y|x,1) dy \Big|_{\epsilon=0} \\ \Leftrightarrow \ p_{Y|X,Z}(Q(x) \mid x,1) \frac{d}{d\epsilon} Q_{\epsilon}(x) \Big|_{\epsilon=0} &= -\frac{d}{d\epsilon} \int \mathbb{1}_{\{y \le Q(x)\}} p_{Y|X,Z,\epsilon}(y|x,1) dy \Big|_{\epsilon=0}. \end{aligned}$$

Using the Leibniz integral rule and the equation above,

$$\begin{aligned} & \left. \frac{d}{d\epsilon} \mathbb{E}_{Y|X=x,Z=1,\epsilon} [Y \mathbb{1}_{\{Y \le Q_{\epsilon}(X)\}}] \right|_{\epsilon=0} \\ &= \left. \frac{d}{d\epsilon} \int^{Q_{\epsilon}(x)} y p_{Y|X,Z,\epsilon}(y|x,1) dy \right|_{\epsilon=0} \\ &= Q(x) p_{Y|X,Z}(Q(x) \mid x,1) \frac{d}{d\epsilon} Q_{\epsilon}(x) \Big|_{\epsilon=0} + \frac{d}{d\epsilon} \int y \mathbb{1}_{\{y \le Q(x)\}} p_{Y|X,Z,\epsilon}(y|x,1) dy \Big|_{\epsilon=0} \\ &= \left. \frac{d}{d\epsilon} \int \left[ -\mathbb{1}_{\{y \le Q(x)\}} Q(x) + y \mathbb{1}_{\{y \le Q(x)\}} \right] p_{Y|X,Z,\epsilon}(y|x,1) dy \Big|_{\epsilon=0} \end{aligned}$$

$$= \int \int \int \frac{\mathbb{1}_{\{x'=x,z'=1\}}}{p_{X,Z}(x',z')} \Big[ -\mathbb{1}_{\{y \le Q(x')\}}Q(x') + y\mathbb{1}_{\{y \le Q(x')\}} - \big( -\alpha_*Q(x') \\ + \mathbb{E}_{Y|X=x',Z=1}\big[Y\mathbb{1}_{\{Y \le Q(X)\}}\big] \Big] s(y,z',x')p_{y,z'x'}(y,z',x')dydz'dx' \\ = \mathbb{E}\Big[EIF \Big\{ \mathbb{E}_{Y|X=x,Z=1}[Y\mathbb{1}_{\{Y \le Q(X)\}}] \Big\} S(Y,Z,X) \Big],$$

where the penultimate equality is obtained by the proof of Lemma 2 above.

## G Proof of Theorem 1

*Proof.* Following the EIF definition in (31), we can derive the  $EIF(\psi_+) = \phi_+(O) - \psi_+$  by taking the derivative of  $\psi_+(\mathbb{P}_{\epsilon})$  w.r.t.  $\epsilon$  and rewriting it as the inner product with s(o) [Levy, 2019]. More conveniently, we can first derive the expression of EIF via the calculus of IFs (e.g. chain rule and product rule) [Kennedy, 2022, Section 3.4.3], and then verify that the expression satisfies (31).

$$\begin{split} IF \left\{ \psi_{+} \right\} &= IF \left\{ \sum_{x \in \mathcal{X}} p_{X}(x) W_{+}(x) \mu_{+}(x) \right\} \\ &= \sum_{x \in \mathcal{X}} IF \left\{ p_{X}(x) \right\} W_{+}(x) \mu_{+}(x) + \sum_{x \in \mathcal{X}} p_{X}(x) IF \left\{ W_{+}(x) \right\} \mu_{+}(x) \\ &+ \sum_{x \in \mathcal{X}} p_{X}(x) W_{+}(x) IF \left\{ \mu_{+}(x) \right\} \\ &= \sum_{x \in \mathcal{X}} \left[ \mathbbm{1}_{\{X = x\}} - p_{X}(x) \right] W_{+}(x) \mu_{+}(x) + \sum_{x \in \mathcal{X}} p_{X}(x) \left( 1 - \Gamma \right) IF \left\{ e(x) \right\} \mu_{+}(x) \\ &+ \sum_{x \in \mathcal{X}} p_{X}(x) W_{+}(x) \left( IF \left\{ \mathbb{E}_{Y|X,1} \left[ Y \right] \right\} - IF \left\{ \mathbb{E}_{Y|X,1} \left[ Y \mathbbm{1}_{\{Y \leq Q(X)\}} \right] \right\} \right) \\ &= W_{+}(X) \mu_{+}(X) - \psi_{+} + (1 - \Gamma) \sum_{x \in \mathcal{X}} p_{X}(x) \mu_{+}(x) \frac{\mathbbm{1}_{\{X = x\}}}{p_{X}(x)} \left[ Z - e(X) \right] \\ &+ \sum_{x \in \mathcal{X}} p_{X}(x) W_{+}(x) \frac{\mathbbm{1}_{\{X = x, Z = 1\}}}{p_{X,Z}(x, z)} \left[ Y - \mathbbm{1}_{\{Y \leq Q(X)\}} \left[ Z - e(X) \right] \\ &+ \mathbbm{1}_{\{Y \geq Q(X)\}} - \mu_{+}(X) - \psi_{+} + \frac{W_{+}(X)Z}{e(X)} \left[ \left( 1 - \alpha_{*} - \mathbbm{1}_{\{Y > Q(X)\}} \right) Q(X) \\ &+ Y \mathbbm{1}_{\{Y > Q(X)\}} - \mu_{+}(X) \right]. \end{split}$$

The first term in the third equality is attained by Lemma 1. In the fourth equality, the second term is obtained by Lemma 2, and the third term is obtained by Lemmas 2

and 3. Next, we define

$$f_{+}(X,Y) = \left(1 - \alpha_{*} - \mathbb{1}_{\{Y > Q(X)\}}\right) Q(X) + Y \mathbb{1}_{\{Y > Q(X)\}}.$$
(32)

Denote  $\sum_{z=0}^{1}$  by  $\int dz$ . We next verify the expression of  $EIF(\psi_{+})$ :

$$\begin{split} &\mathbb{E}\left[EIF(\psi_{+})(O)s(O)\right]\\ &= \int \int \int EIF(\psi_{+})(y,z,x) \frac{d}{d\epsilon} \log p_{Y,Z,X,\epsilon}(y,z,x) \big|_{\epsilon=0} p_{Y,Z,X}(y,z,x) dy dz dx\\ &= \int \int \int EIF(\psi_{+})(y,z,x) \frac{d}{d\epsilon} p_{Y|X,Z,\epsilon}(y \mid x,z) \big|_{\epsilon=0} p_{Z|X}(z \mid x) p_X(x) dy dz dx\\ &+ \int \int \int EIF(\psi_{+})(y,z,x) \frac{d}{d\epsilon} p_{Z|X,\epsilon}(z \mid x) \big|_{\epsilon=0} p_{Y|X,Z}(y \mid x,z) p_X(x) dy dz dx\\ &+ \int \int \int EIF(\psi_{+})(y,z,x) \frac{d}{d\epsilon} p_{X,\epsilon}(x) \big|_{\epsilon=0} p_{Y|X,Z}(y \mid x,z) p_{Z|X}(z \mid x) dy dz dx\\ &= \int \int [W_{+}(x)[f_{+}(x,y) - \mu_{+}(x)] + e(x)\mu_{+}(x)] \frac{d}{d\epsilon} p_{Y|X,Z,\epsilon}(y \mid x,1) \big|_{\epsilon=0} p_X(x) dy dx\\ &+ \int \int \Gamma \mu_{+}(x) \frac{d}{d\epsilon} p_{Y|X,Z,\epsilon}(y \mid x,0) \big|_{\epsilon=0} [1 - e(x)] p_X(x) dy dx\\ &+ \int \int \Gamma \mu_{+}(x) \frac{d}{d\epsilon} e_{\epsilon}(x) \big|_{\epsilon=0} p_X(x) dx + \int \Gamma \mu_{+}(x) \frac{d}{d\epsilon} [1 - e_{\epsilon}(x)] \big|_{\epsilon=0} p_X(x) dx\\ &+ \int \frac{\mu_{+}(x) \frac{d}{d\epsilon} e_{p_{X,\epsilon}}(x) \big|_{\epsilon=0} dx + \int \Gamma \mu_{+}(x) [1 - e(x)] \frac{d}{d\epsilon} p_{X,\epsilon}(x) \big|_{\epsilon=0} dx\\ &= \int W_{+}(x) \frac{d}{d\epsilon} \mu_{+,\epsilon}(x) \big|_{\epsilon=0} p_X(x) dx + \underbrace{\frac{d}{d\epsilon} \int W_{+}(x) \mu_{+}(x) p_X(x) dx \big|_{\epsilon=0}}_{=0} dx\\ &+ \underbrace{\int \mu_{+}(x) \frac{d}{d\epsilon} W_{+,\epsilon}(x) \big|_{\epsilon=0} p_X(x) dx}_{(*)} + \underbrace{\int W_{+}(x) \mu_{+}(x) \frac{d}{d\epsilon} p_{X,\epsilon}(x) \big|_{\epsilon=0} dx}_{(**)} dx\\ &= \frac{d\psi_{+,\epsilon}}{d\epsilon} \big|_{\epsilon=0}, \end{split}$$

as required by (31). The first term in the penultimate equality attained by

$$\int \left[ f_{+}(x,y) - \mu_{+}(x) \right] \frac{d}{d\epsilon} p_{Y|X,Z,\epsilon}(y \mid x,1) \Big|_{\epsilon=0} dy$$

$$= \int \int \int \underbrace{\frac{1}{\{x'=x,z=1\}}}_{P_{X,Z}(x',z)} \left[ f_{+}(x',y) - \mu_{+}(x') \right] \log p_{Y|X,Z,\epsilon}(y \mid x',z) \Big|_{\epsilon=0} p_{Y,Z,X}(y,z,x') dy dz dx'$$

$$= EIF \{\mu_{+}(x)\} \text{ by Lemma 2}$$

$$= \int \int \int EIF \{\mu_{+}(x)\} \underbrace{\frac{d}{d\epsilon} \log p_{Y,Z,X,\epsilon}(y,z,x')\big|_{\epsilon=0}}_{=s(y,z,x')} p_{Y,Z,X}(y,z,x')dydzdx'$$

$$- \int \int \underbrace{\int EIF \{\mu_{+}(x)\} p_{Y|X,Z}(y \mid x',z)dy}_{=0} \frac{d}{d\epsilon} \log p_{X,Z,\epsilon}(x,z)\big|_{\epsilon=0} p_{X,Z}(x',z)dzdx'$$

$$= \int \int \int \int EIF \{\mu_{+}(x)\} s(y,z,x') p_{Y,Z,X}(y,z,x')dydzdx' = \frac{d}{d\epsilon} \mu_{+,\epsilon}(x)\big|_{\epsilon=0}.$$

The proof for  $EIF(\psi_{-}) = \phi_{-}(O) - \psi_{-}$  follows the same steps so omitted here. The differences are replacing  $\Gamma$  by  $\Gamma^{-1}$  and truncating Y below the quantile rather than above.

## H Proof of Proposition 7

#### H.1 Proof sketch

Define the expected outcomes above and below the *estimated* quantile,

$$\hat{\mu}_{+}(X) = \mathbb{E}_{Y|X,1} \big[ Y \mathbb{1}_{\{Y > \hat{Q}(X)\}} \big] \text{ and } \hat{\mu}_{-}(X) = \mathbb{E}_{Y|X,1} \big[ Y \mathbb{1}_{\{Y < \hat{Q}(X)\}} \big].$$

In the subsection below, we will prove that  $\operatorname{Bias}(\hat{\phi} \mid \hat{\eta}) = \operatorname{Bias}_1(\hat{\phi} \mid \hat{\eta}) + \operatorname{Bias}_2(\hat{\phi} \mid \hat{\eta})$ , where  $\operatorname{Bias}_1(\hat{\phi} \mid \hat{\eta})$  is given by

$$\Gamma \mathbb{E} \left\{ \frac{\hat{e}(X) - e(X)}{\hat{e}(X)} \left[ \left( \mathbb{P}_{Y|X,1} \{ Y > \hat{Q}(X) \} - [1 - \alpha_*] \right) \hat{Q}(X) + \hat{\mu}_+(X) - \hat{\mu}_+(X) \right] \mid \hat{\eta} \right\} \\ + \Gamma^{-1} \mathbb{E} \left\{ \frac{\hat{e}(X) - \hat{e}(X)}{\hat{e}(X)} \left[ \left( \mathbb{P}_{Y|X,1} \{ Y < \hat{Q}(X) \} - \alpha_* \right) \hat{Q}(X) + \hat{\mu}_-(X) - \hat{\mu}_-(X) \right] \mid \hat{\eta} \right\},$$

and

$$Bias_{2}(\hat{\phi} \mid \hat{\eta}) = \mathbb{E} \left\{ \left( W_{+}(X) - W_{-}(X) \right) \left( \left[ \hat{Q}(X) - Q(X) \right] \left[ \mathbb{P}_{Y \mid X, 1} \{ Y < \hat{Q}(X) \} - \alpha_{*} \right] \right. \\ \left. - \mathbb{E}_{Y \mid X, 1} \left[ |Y - Q(X)| \mathbb{1}_{\{Q(X) \land \hat{Q}(X) < Y < Q(X) \lor \hat{Q}(X)\}} \right] \right) \mid \hat{\eta} \right\} \\ \lesssim \mathbb{E} \left\{ \left[ \hat{Q}(X) - Q(X) \right]^{2} \mid \hat{\eta} \right\} = o_{\mathbb{P}}(n^{-1/2}),$$

using the facts that

$$W_{+}(X) - W_{-}(X) < \Gamma - \Gamma^{-1}, \ \mathbb{P}_{Y|X,1}\{Y < \hat{Q}(X)\} - \alpha^{*} = O_{\mathbb{P}}(|\hat{Q}(X) - Q(X)|),$$

and  $|Y - Q(X)| \le |\hat{Q}(X) - Q(X)|$  under the event  $Q(X) \land \hat{Q}(X) < Y < Q(X) \lor \hat{Q}(X)$ . The probability of the event also decays as fast as  $|\hat{Q}(X) - Q(X)|$ .

In  $\operatorname{Bias}_1(\hat{\phi} \mid \hat{\eta})$ , we can rewrite the expected difference

$$\hat{\hat{\mu}}_{+}(X) - \hat{\mu}_{+}(X) = \hat{\hat{\mu}}_{+}(X) - \mu_{+}(X) + \mu_{+}(X) - \hat{\mu}_{+}(X).$$

By definition,  $\hat{\mu}_+$  converges to  $\mu_+$  as fast as  $\hat{Q}$  converges to Q, i.e.,

$$\hat{\mu}_{+}(X) - \mu_{+}(X) \lesssim \mathbb{E}_{Y|X,1} \big[ Y \mathbb{1}_{\{Q(X) \land \hat{Q}(X) < Y < Q(X) \lor \hat{Q}(X)\}} \big] \lesssim |\hat{Q}(X) - Q(X)|.$$

The same argument applies to  $\mu_{-}(X) - \hat{\mu}_{-}(X)$ . Using Cauchy-Schwarz and Assumption 3, we have  $\operatorname{Bias}_{1}(\hat{\phi} \mid \hat{\eta}) = o_{\mathbb{P}}(n^{-1/2})$ .

#### H.2 Bias expressions

*Proof.* By definition,  $\phi(O; \hat{\eta}) = \phi_+(O; \hat{\eta}) + \phi_-(O; \hat{\eta})$ . Following (32), we define

$$\hat{f}_{+}(X,Y) = \left(1 - \alpha_{*} - \mathbb{1}_{\{Y > \hat{Q}(X)\}}\right) \hat{Q}(X) + Y \mathbb{1}_{\{Y > \hat{Q}(X)\}},$$

We rewrite the uncentered EIF  $\phi_+(O;\hat{\eta})$  as

$$\begin{split} \phi_{+}(O; \hat{e}, \hat{Q}, \hat{\hat{\mu}}_{+}) &:= \frac{Z\hat{W}_{+}(X)}{\hat{e}(X)} \left[ \hat{f}_{+}(X, Y) - \hat{\hat{\mu}}_{+}(X) \right] + \left[ (1 - \Gamma)Z + \Gamma \right] \hat{\hat{\mu}}_{+}(X) \\ &= \frac{Z\hat{W}_{+}(X)}{\hat{e}(X)} \left[ \hat{f}_{+}(X, Y) - \hat{\hat{\mu}}_{+}(X) \right] + \left[ (1 - \Gamma)Z + \Gamma \right] \left[ \hat{\hat{\mu}}_{+}(X) - \hat{f}_{+}(X, Y) \right] \\ &+ \left[ (1 - \Gamma)Z + \Gamma \right] \hat{f}_{+}(X, Y). \end{split}$$

The difference  $\phi_+(O; \hat{e}, \hat{Q}, \hat{\hat{\mu}}_+) - \phi_+(O; e, Q, \mu_+)$  can be written as

$$\underbrace{ \begin{array}{c} \underbrace{\phi_{+}(O;\hat{e},\hat{Q},\hat{\hat{\mu}}_{+}) - \phi_{+}(O;e,\hat{Q},\hat{\hat{\mu}}_{+})}_{(\mathrm{a})}_{(\mathrm{b})} + \underbrace{\phi_{+}(O;e,\hat{Q},\hat{\hat{\mu}}_{+}) - \phi_{+}(O;e,Q,\mu_{+})}_{(\mathrm{b})}_{(\mathrm{b})} \\ = \underbrace{\Gamma Z \left[ 1/\hat{e}(X) - 1/e(X) \right] \left[ \hat{f}_{+}(X,Y) - \hat{\hat{\mu}}_{+}(X) \right]}_{(\mathrm{a}) \text{ by the first expression of } \phi_{+} \text{ above}} + \underbrace{\left[ (1 - \Gamma)Z + \Gamma \right] \left[ \hat{f}_{+}(X,Y) - f_{+}(X,Y) \right]}_{(\mathrm{b}-1)}_{(\mathrm{b}-1)} \\ + \underbrace{\Gamma \left[ Z/e(X) - 1 \right] \left[ \hat{f}_{+}(X,Y) - \hat{\hat{\mu}}_{+}(X) - f_{+}(X,Y) + \mu_{+}(X) \right]}_{(\mathrm{b}-2)}.$$

Using  $\mathbb{E}\{Z/e(X) - 1 \mid X\} = 0$ , we have

$$\operatorname{Bias}(\hat{\phi}_{+} \mid \hat{\eta}) = \mathbb{E}\left\{\phi_{+}(O; \hat{e}, \hat{Q}, \hat{\hat{\mu}}_{+}) - \phi_{+}(O; e, \hat{Q}, \hat{\hat{\mu}}_{+}) + \phi_{+}(O; e, \hat{Q}, \hat{\hat{\mu}}_{+}) - \phi_{+}(O; e, Q, \mu_{+}) \mid \hat{\eta}\right\}$$

$$= \Gamma \mathbb{E} \left\{ \frac{\hat{e}(X) - e(X)}{\hat{e}(X)} \left[ \hat{\hat{\mu}}_{+}(X) - \mathbb{E}_{Y|X,1}[\hat{f}_{+}(X,Y)] \right] \mid \hat{\eta} \right\} \\ + \mathbb{E} \left\{ \frac{ZW_{+}(X)}{e(X)} [\hat{f}_{+}(X,Y) - f_{+}(X,Y)] \mid \hat{\eta} \right\}.$$

Next, we define the functions

$$f_{-}(X,Y) = (\alpha_{*} - \mathbb{1}_{\{Y < Q(X)\}})Q(X) + Y\mathbb{1}_{\{Y < Q(X)\}},$$
$$\hat{f}_{-}(X,Y) = (\alpha_{*} - \mathbb{1}_{\{Y < \hat{Q}(X)\}})\hat{Q}(X) + Y\mathbb{1}_{\{Y < \hat{Q}(X)\}}.$$

We can rewrite  $\phi_{-}(O;\hat{\eta})$  as

$$\phi_{-}(O;\hat{e},\hat{Q},\hat{\hat{\mu}}_{-}) = \frac{Z\hat{W}_{-}(X)}{\hat{e}(X)} \left[\hat{f}_{-}(X,Y) - \hat{\hat{\mu}}_{-}(X)\right] + \left[(1-\Gamma^{-1})Z + \Gamma^{-1}\right]\hat{\hat{\mu}}_{-}(X)$$

and show that

$$\operatorname{Bias}(\hat{\phi}_{-} \mid \hat{\eta}) = \Gamma^{-1} \mathbb{E} \left\{ \frac{\hat{e}(X) - e(X)}{\hat{e}(X)} \left[ \hat{\mu}_{-}(X) - \mathbb{E}_{Y\mid X, 1}[\hat{f}_{-}(X, Y)] \right] \mid \hat{\eta} \right\} \\ + \mathbb{E} \left\{ \frac{ZW_{-}(X)}{e(X)} \left[ \hat{f}_{-}(X, Y) - f_{-}(X, Y) \right] \mid \hat{\eta} \right\}.$$

Summing up the first terms in  $\text{Bias}(\hat{\phi}_+ \mid \hat{\eta})$  and  $\text{Bias}(\hat{\phi}_- \mid \hat{\eta})$  gives the expression of  $\text{Bias}_1(\hat{\phi} \mid \hat{\eta})$  in Appendix H.1. The expression of  $\text{Bias}_2(\hat{\phi} \mid \hat{\eta})$  in Appendix H.1 can be derived from the second terms,

$$\mathbb{E}\left\{W_{+}(X)\left[\hat{f}_{+}(X,Y) - f_{+}(X,Y)\right] + W_{-}(X)\left[\hat{f}_{-}(X,Y) - f_{-}(X,Y)\right] \mid Z = 1, \hat{\eta}\right\}.$$
(33)

In this expectation, we first consider the terms of trimmed outcomes,

$$\begin{split} & W_+(X) \left[ Y \mathbbm{1}_{\{Y > \hat{Q}(X)\}} - Y \mathbbm{1}_{\{Y > Q(X)\}} \right] + W_-(X) \left[ Y \mathbbm{1}_{\{Y < \hat{Q}(X)\}} - Y \mathbbm{1}_{\{Y < Q(X)\}} \right] \\ & = \begin{cases} 0, & \text{if } Y > \hat{Q}(X), Y > Q(X); \\ W_-(X)Y - W_+(X)Y, & \text{if } Y < \hat{Q}(X), Y > Q(X); \\ W_+(X)Y - W_-(X)Y, & \text{if } Y > \hat{Q}(X), Y < Q(X); \\ 0, & \text{if } Y < \hat{Q}(X), Y < Q(X). \end{cases} \end{split}$$

Then, we consider the other terms,

$$\underbrace{W_{+}(X) \Big[ 1 - \alpha_{*} - \mathbb{1}_{\{Y > \hat{Q}(X)\}} \Big] \hat{Q}(X) + W_{-}(X) \Big[ \alpha_{*} - \mathbb{1}_{\{Y < \hat{Q}(X)\}} \Big] \hat{Q}(X)}_{(a)}}_{-W_{+}(X) \Big[ 1 - \alpha_{*} - \mathbb{1}_{\{Y > \hat{Q}(X)\}} \Big] Q(X) - W_{-}(X) \Big[ \alpha_{*} - \mathbb{1}_{\{Y < \hat{Q}(X)\}} \Big] Q(X)}_{-(b)}$$

$$\begin{split} \underbrace{ \begin{array}{l} \underbrace{ W_{+}(X) \left[ 1 - \alpha_{*} - \mathbbm{1}_{\{Y > \hat{Q}(X)\}} \right] Q(X) + W_{-}(X) \left[ \alpha_{*} - \mathbbm{1}_{\{Y < \hat{Q}(X)\}} \right] Q(X)}_{+(b)} \\ = \underbrace{ W_{+}(X) \left[ 1 - \alpha_{*} - \mathbbm{1}_{\{Y > Q(X)\}} \right] Q(X) - W_{-}(X) \left[ \alpha_{*} - \mathbbm{1}_{\{Y < Q(X)\}} \right] Q(X)}_{(c)} \\ = \underbrace{ W_{+}(X) \left[ 1 - \alpha_{*} - \mathbbm{1}_{\{Y > \hat{Q}(X)\}} \right] \left[ \hat{Q}(X) - Q(X) \right] + W_{-}(X) \left[ \alpha_{*} - \mathbbm{1}_{\{Y < \hat{Q}(X)\}} \right] \left[ \hat{Q}(X) - Q(X) \right] }_{(a) - (b)} \\ + \underbrace{ W_{+}(X) \left[ - \mathbbm{1}_{\{Y > \hat{Q}(X)\}} + \mathbbm{1}_{\{Y > Q(X)\}} \right] Q(X) + W_{-}(X) \left[ - \mathbbm{1}_{\{Y < \hat{Q}(X)\}} + \mathbbm{1}_{\{Y < Q(X)\}} \right] Q(X) }_{(b) - (c)} \\ = \underbrace{ [W_{+}(X) - W_{-}(X)] \left[ \mathbbm{1}_{\{Y < \hat{Q}(X)\}} - \alpha_{*} \right] \left[ \hat{Q}(X) - Q(X) \right] + W_{+}(X) \mathbbm{1}_{\{Y = \hat{Q}(X)\}} \left[ \hat{Q}(X) - Q(X) \right] }_{(b) - (c)} \\ = \begin{bmatrix} W_{+}(X) - W_{-}(X) \right] \left[ \mathbbm{1}_{\{Y < \hat{Q}(X)\}} - \alpha_{*} \right] \left[ \hat{Q}(X) - Q(X) \right] + W_{+}(X) \mathbbm{1}_{\{Y = \hat{Q}(X)\}} \left[ \hat{Q}(X) - Q(X) \right] \\ + \begin{cases} 0, & \text{if } Y > \hat{Q}(X), Y > Q(X); \\ W_{+}(X)Q(X) - W_{-}(X)Q(X), & \text{if } Y < \hat{Q}(X), Y > Q(X); \\ W_{-}(X)Q(X) - W_{+}(X)Q(X), & \text{if } Y > \hat{Q}(X), Y < Q(X); \\ 0, & \text{if } Y < \hat{Q}(X), Y < Q(X). \end{cases} \\ \end{split}$$

Summing up the end of the last two equations shows that (33) can be written as the expectation of the product of  $W_+(X) - W_-(X)$  and

$$\begin{split} \big[ \hat{Q}(X) - Q(X) \big] \big[ \mathbbm{1}_{\{Y < \hat{Q}(X)\}} - \alpha_* \big] + \begin{cases} 0, & \text{if } Y > \hat{Q}(X), Y > Q(X); \\ Q(X) - Y, & \text{if } Y < \hat{Q}(X), Y > Q(X); \\ Y - Q(X), & \text{if } Y > \hat{Q}(X), Y < Q(X); \\ 0, & \text{if } Y < \hat{Q}(X), Y < Q(X), \end{cases} \end{split}$$

conditioning on Z = 1 and  $\hat{\eta}$ . Further conditioning on X gives the expression of  $\text{Bias}_2(\hat{\phi} \mid \hat{\eta})$  in Appendix H.1.

## I Proof of Theorems 2 and 3

#### I.1 Two derivatives

We start by deriving two derivatives. To simplify the exposition, we denote

$$g(X,Y) = (\xi_X - Y) \mathbb{1}_{\{Y \le \xi_X\}} \text{ and } \bar{g}(X) = \mathbb{E}_{Y|X,1} \left[ (\xi_X - Y) \mathbb{1}_{\{Y \le \xi_X\}} \right],$$
  
$$b(X,Y) = (\xi_X - Y) Y \mathbb{1}_{\{Y \le \xi_X\}} \text{ and } \bar{b}(X) = \mathbb{E}_{Y|X,1} \left[ (\xi_X - Y) Y \mathbb{1}_{\{Y \le \xi_X\}} \right].$$

It holds that b(X, Y) = g(X, Y)Y. First,

$$\frac{d\bar{g}_{\epsilon}(X)}{d\epsilon}\Big|_{\epsilon=0} = \frac{d}{d\epsilon} \left\{ \int^{\xi_{X,\epsilon}} (\xi_{X,\epsilon} - y)p_{Y|X,1,\epsilon}(y)dy \right\} \Big|_{\epsilon=0} \\
= 0 \times \frac{d\xi_{X,\epsilon}}{d\epsilon}\Big|_{\epsilon=0} + \frac{d\xi_{X,\epsilon}}{d\epsilon}\Big|_{\epsilon=0} \mathbb{E}_{Y|X,1} \left[\mathbb{1}_{\{Y \le \xi_X\}}\right] \\
+ \frac{d}{d\epsilon} \left\{ \int (\xi_X - y)\mathbb{1}_{\{Y \le \xi_X\}}p_{Y|X,1,\epsilon}(y)dy \right\} \Big|_{\epsilon=0} \\
= \frac{d\xi_{X,\epsilon}}{d\epsilon}\Big|_{\epsilon=0} \mathbb{E}_{Y|X,1} \left[Y\mathbb{1}_{\{Y \le \xi_X\}}\right] + \frac{d}{d\epsilon} \mathbb{E}_{Y|X,1,\epsilon} \left[g(X,Y)\right] \Big|_{\epsilon=0} \\
= \frac{d\xi_{X,\epsilon}}{d\epsilon}\Big|_{\epsilon=0} \mathbb{E}_{Y|X,1} \left[\mathbb{1}_{\{Y \le \xi_X\}}\right] + \mathbb{E} \left[\frac{Z}{e(X)} \left[g(X,Y) - \bar{g}(X)\right]S(O) \mid X\right], \tag{34}$$

The last line uses the proof of Lemma 2, which implies that

$$\frac{d}{d\epsilon} \mathbb{E}_{Y|X=x,Z=1,\epsilon} \left[ g(X,Y) \right]|_{\epsilon=0} = \mathbb{E} \left[ \frac{Z}{e(X)} \left[ g(X,Y) - \bar{g}(X) \right] S(O) \right| X = x \right].$$

Similarly, we can show that

$$\frac{d\bar{b}_{\epsilon}(X)}{d\epsilon}\Big|_{\epsilon=0} = \frac{d}{d\epsilon} \left\{ \int^{\xi_{X,\epsilon}} (\xi_{X,\epsilon} - y)yp_{Y|X,1,\epsilon}(y)dy \right\} \Big|_{\epsilon=0} \\
= \frac{d\xi_{X,\epsilon}}{d\epsilon}\Big|_{\epsilon=0} \mathbb{E}_{Y|X,1} \left[ Y\mathbb{1}_{\{Y \le \xi_X\}} \right] + \mathbb{E} \left[ \frac{Z}{e(X)} \left[ b(X,Y) - \bar{b}(X) \right] S(O) \mid X \right]. \tag{35}$$

### I.2 Proof of Theorem 2

*Proof.* We first prove the EIF of  $\psi_2$ . We will use the notation in Appendix I.1. First,

$$\lambda g(X,Y) - \lambda \bar{g}(X) = h_*(X,Y) - e(X) - [1 - e(X)] = h_*(X,Y) - 1$$
(36)

Differentiating both sides of  $\lambda \bar{g}(X) = 1 - e(X)$  and plugging in, (34), we have

$$\lambda \frac{d\xi_{X,\epsilon}}{d\epsilon}\Big|_{\epsilon=0} = \mathbb{E}\left\{ \left[ \Pi_e(X,Y) + \frac{Z}{e(X)} \Pi_h(X,Y) \right] S(O) \mid X \right\}.$$
 (37)

The term  $\Pi_h(X, Y)$  is attained using (36). Then,

$$\frac{d}{d\epsilon} \mathbb{E}_{Y|X,1,\epsilon} \left[ h_{*,\epsilon}(X,Y)Y \right] \Big|_{\epsilon=0}$$
  
=  $\mathbb{E} \left[ \frac{Z}{e(X)} \left( h_{*}(X,Y)Y - \mathbb{E}_{Y|X,1}[h_{*}(X,Y)Y] \right) S(O) \mid X \right]$ 

$$+ \frac{d}{d\epsilon} \left\{ e_{\epsilon}(X) \mathbb{E}_{Y|X,1} \left[ Y \right] + \lambda \xi_{X,\epsilon} \mathbb{E}_{Y|X,1} \left[ Y \mathbb{1}_{\{Y \leq \xi_X\}} \right] \right\} \Big|_{\epsilon=0}$$

$$= \mathbb{E} \left[ \left( \frac{Z}{e(X)} \left[ \Pi_h(X,Y) \mathbb{E}_{Y|X,1} \left[ Y \mathbb{1}_{\{Y \leq \xi_X\}} \right] + h_*(X,Y)Y - \mathbb{E}_{Y|X,1} [h_*(X,Y)Y] \right] \right]$$

$$+ \Pi_e(X,Y) \mathbb{E}_{Y|X,1} \left[ Y \mathbb{1}_{\{Y \leq \xi_X\}} \right] + [Z - e(X)] \mathbb{E}_{Y|X,1} \left[ Y \right] S(O) \left| X \right].$$

Using Lemma 1 for  $\psi_2 = \mathbb{E}_{X,Y|Z=1} \left[ h_*(X,Y)Y \right] = \mathbb{E}_{X|Z=1} \left[ \mathbb{E}_{Y|X,1} \left[ h_*(X,Y)Y \right] \right]$ ,

$$\begin{aligned} \frac{d\psi_{2,\epsilon}}{d\epsilon}\Big|_{\epsilon=0} &= \mathbb{E}_{X|Z=1} \left[ \frac{d}{d\epsilon} \mathbb{E}_{Y|X,1,\epsilon} [h_{*,\epsilon}(X,Y)Y] \Big|_{\epsilon=0} \right] + \frac{d}{d\epsilon} \mathbb{E}_{X|Z=1,\epsilon} \left[ \mathbb{E}_{Y|X,1} [h_{*}(X,Y)Y] \right] \Big|_{\epsilon=0} \\ &= \mathbb{E} \left[ \left( \frac{Z}{e(X)} \Big[ \Pi_{h}(X,Y) \mathbb{E}_{Y|X,1} \left[ Y \mathbb{1}_{\{Y \leq \xi_{X}\}} \right] + h_{*}(X,Y)Y - \mathbb{E}_{Y|X,1} [h_{*}(X,Y)Y] \right] \right] \\ &\Pi_{e}(X,Y) \mathbb{E}_{Y|X,1} \left[ Y \mathbb{1}_{\{Y \leq \xi_{X}\}} \right] + [Z - e(X)] \mathbb{E}_{Y|X,1} [Y] + \mathbb{E}_{Y|X,1} [h_{*}(X,Y)Y] - \psi_{2} \right) S(O) \right], \end{aligned}$$

which shows that  $EIF(\psi_2) = \phi_1(O) - \psi_2$  satisfies the definition in (31). We now consider the EIF of  $\psi_1$ . First, by the definition of  $h_*(X, Y)$  in Proposition 1,

$$\mathbb{E}_{Y|X,1}\left[h_*^2(X,Y)\right] = e(X)[2 - e(X)] + \lambda^2 \mathbb{E}_{Y|X,1}\left[g^2(X,Y)\right].$$

Using  $\lambda \bar{g}(X) = 1 - e(X)$ , we rewrite the derivative

$$\lambda^{2} \frac{d}{d\epsilon} \mathbb{E}_{Y|X,1,\epsilon} \left[ g_{\epsilon}^{2}(X,Y) \right] \Big|_{\epsilon=0}$$

$$= 2\lambda [1-e(X)] \frac{d\xi_{X,\epsilon}}{d\epsilon} \Big|_{\epsilon=0} + \lambda^{2} \mathbb{E} \left[ \frac{Z}{e(X)} \left( g^{2}(X,Y) - \mathbb{E}_{Y|X,1} \left[ g^{2}(X,Y) \right] \right) S(O) \mid X \right]$$

$$= \mathbb{E} \left\{ \left[ \frac{Z}{e(X)} \left( 2[1-e(X)] \Pi_{h}(X,Y) + \lambda^{2} g^{2}(X,Y) - \lambda^{2} \mathbb{E}_{Y|X,1} \left[ g^{2}(X,Y) \right] \right) + 2[1-e(X)] \Pi_{e}(X,Y) \right] S(O) \mid X \right\}$$

Applying Lemma 1 to  $\psi_1 = \mathbb{E}_{X,Y|Z=1} \left[h_*^2(X,Y)\right] = \mathbb{E}_{X|Z=1} \left[\mathbb{E}_{Y|X,1}[h_*^2(X,Y)]\right]$ , we have  $d\psi_1 = \begin{bmatrix} d & 0 \\ 0 & 0 \end{bmatrix} = \begin{bmatrix} d & 0 \\ 0 & 0 \end{bmatrix} = \begin{bmatrix} d & 0 \\ 0 & 0 \end{bmatrix}$ 

$$\begin{aligned} \frac{d\psi_{1,\epsilon}}{d\epsilon} \Big|_{\epsilon=0} &= \mathbb{E}_{X|Z=1} \left[ \frac{d}{d\epsilon} \mathbb{E}_{Y|X,1,\epsilon} [h_{*,\epsilon}^2(X,Y)] \Big|_{\epsilon=0} \right] + \frac{d}{d\epsilon} \mathbb{E}_{X|Z=1,\epsilon} \left[ \mathbb{E}_{Y|X,1} [h_*^2(X,Y)] \right] \Big|_{\epsilon=0} \\ &= \mathbb{E} \left[ \left( \frac{Z}{e(X)} \Big[ 2[1-e(X)] \Pi_h(X,Y) + \lambda^2 g^2(X,Y) - \lambda^2 \mathbb{E}_{Y|X,1} \left[ g^2(X,Y) \right] \right] \right] \\ &+ 2[1-e(X)] [Z-e(X) + \Pi_e(X,Y)] + \mathbb{E}_{Y|X,1} [h_*^2(X,Y)] - \psi_1 \right) S(O) \end{aligned}$$

which shows that  $EIF(\psi_1) = \phi_1(O) - \psi_1$  satisfies the definition in (31).

#### I.3 Proof of Theorem 3

*Proof.* By the definition of  $\xi_X$  in (15),  $\bar{b}(X) = \Delta_X \bar{g}(X)$  for

$$\Delta_X := \mathbb{E}_{Y|X,1}[Y] - \theta/[1 - e(X)].$$

Applying this equality to connect the derivative of  $\bar{b}(X)$  and  $\bar{g}(X)$  in Appendix I.1:

$$\frac{db_{\epsilon}(X)}{d\epsilon} = \frac{d\Delta_{X,\epsilon}}{d\epsilon}\Big|_{\epsilon=0}\bar{g}(X) + \Delta_X \frac{d\bar{g}_{\epsilon}(X)}{d\epsilon}\Big|_{\epsilon=0}.$$

Plugging in the expressions, we arrive at

$$\frac{d\xi_{X,\epsilon}}{d\epsilon}\Big|_{\epsilon=0} \mathbb{E}_{Y|X,1} \left[Y\mathbb{1}_{\{Y \le \xi_X\}}\right] + \mathbb{E}\left[\frac{Z}{e(X)} \left[b(X,Y) - \bar{b}(X)\right]S(O) \mid X\right] - \frac{d\Delta_{X,\epsilon}}{d\epsilon}\Big|_{\epsilon=0}\bar{g}(X) + \Delta_X \left\{\frac{d\xi_{X,\epsilon}}{d\epsilon}\Big|_{\epsilon=0} \mathbb{E}_{Y|X,1} \left[\mathbb{1}_{\{Y \le \xi_X\}}\right] + \mathbb{E}\left[\frac{Z}{e(X)} \left[g(X,Y) - \bar{g}(X)\right]S(O) \mid X\right]\right\}.$$

Rearranging the terms and applying  $\bar{b}(X) = \Delta_X \bar{g}(X)$ , we have

$$\mathbb{E}_{Y|X,1} \left[ (Y - \Delta_X) \mathbb{1}_{\{Y \le \xi_X\}} \right] \frac{d\xi_{X,\epsilon}}{d\epsilon} \Big|_{\epsilon=0} + \bar{g}(X) \frac{d\Delta_{X,\epsilon}}{d\epsilon} \Big|_{\epsilon=0}$$

$$= 2\bar{g}(X) \frac{d\Delta_{X,\epsilon}}{d\epsilon} \Big|_{\epsilon=0} + \mathbb{E} \left[ \frac{Z}{e(X)} \left( \Delta_X - Y \right) g(X,Y) S(O) \mid X \right]$$

$$= \mathbb{E} \left\{ \left( \frac{Z}{e(X)} \left[ 2\bar{g}(X) \left( Y - \mathbb{E}_{Y|X,1}[Y] \right) + \left( \Delta_X - Y \right) g(X,Y) \right] - 2\theta \bar{g}(X) [Z - e(X)] / [1 - e(X)]^2 \right\} S(O) \mid X \right\}$$
(38)

Observe that  $\mathbb{E}_{Y|X,1}\left[(Y - \Delta_X)(\xi_X - Y)\mathbb{1}_{\{Y \le \xi_X\}}\right] = \bar{b}(X) - \Delta_X \bar{g}(X) = 0.$  Then,

$$(\xi_X - \Delta_X)\bar{g}(X) = \mathbb{E}_{Y|X,1}\left[g^2(X,Y)\right],\tag{39}$$

$$\mathbb{E}_{Y|X,1}\left[h_*^2(X,Y)\right] = e^2(X) + 2e(X)\lambda_X\bar{g}(X) + \lambda_X^2\mathbb{E}_{Y|X,1}\left[g^2(X,Y)\right] = 2e(X) - e^2(X) + [1 - e(X)]^2(\xi_X - \Delta_X)/\bar{g}(X).$$
(40)

Using (34), (38) and (39), we rewrite the derivative

$$[1 - e(X)]^{2} \frac{d}{d\epsilon} \left[ (\xi_{X,\epsilon} - \Delta_{X,\epsilon}) / \bar{g}_{\epsilon}(X) \right] \Big|_{\epsilon=0}$$
  
=  $\lambda_{X}^{2} \left\{ \left( \frac{d\xi_{X,\epsilon}}{d\epsilon} \Big|_{\epsilon=0} - \frac{d\Delta_{X,\epsilon}}{d\epsilon} \Big|_{\epsilon=0} \right) \bar{g}(X) - (\xi_{X} - \Delta_{X}) \frac{d\bar{g}_{\epsilon}(X)}{d\epsilon} \Big|_{\epsilon=0} \right\}$   
=  $-\lambda_{X}^{2} \left\{ \mathbb{E}_{Y|X,1} \left[ (Y - \Delta_{X}) \mathbb{1}_{\{Y \le \xi_{X}\}} \right] \frac{d\xi_{X,\epsilon}}{d\epsilon} \Big|_{\epsilon=0} + \bar{g}(X) \frac{d\Delta_{X,\epsilon}}{d\epsilon} \Big|_{\epsilon=0} \right\}$ 

$$+ (\xi_X - \Delta_X) \mathbb{E} \left[ \frac{Z}{e(X)} \left[ g(X, Y) - \bar{g}(X) \right] S(O) \mid X \right] \right\}$$
$$= \mathbb{E} \left\{ \left[ \frac{Z}{e(X)} \left( -2\lambda_X [1 - e(X)] \left( Y - \mathbb{E}_{Y|X,1}[Y] \right) - \lambda_X^2 g^2(X, Y) \right. \right. \\\left. + \lambda_X^2 \mathbb{E}_{Y|X,1} \left[ g^2(X, Y) \right] \right) + 2\theta [Z - e(X)] / \bar{g}(X) \right] S(O) \mid X \right\}.$$

We can rewrite the remaining derivative of (40) as

$$\frac{d}{d\epsilon} \left[ 2e_{\epsilon}(X) - e_{\epsilon}^{2}(X) \right] \Big|_{\epsilon=0} + \frac{d}{d\epsilon} \left[ 1 - e_{\epsilon}(X) \right]^{2} \Big|_{\epsilon=0} (\xi_{X} - \Delta_{X}) / \bar{g}(X)$$
$$= \mathbb{E} \left\{ 2[Z - e(X)][1 - e(X) - \lambda_{X}(\xi_{X} - \Delta_{X})]S(O) \mid X \right\}$$

Combing the derivatives and applying Lemma 1 to

$$\psi_3 = \mathbb{E}_{X,Y|Z=1} \left[ h_*^2(X,Y) \right] = \mathbb{E}_{X|Z=1} \left[ \mathbb{E}_{Y|X,1} [h_*^2(X,Y)] \right]$$

We can write the derivative  $\left( d\psi_{0,\epsilon}/d\epsilon \right) \Big|_{\epsilon=0}$  as

$$\mathbb{E}_{X} \left[ \frac{d}{d\epsilon} \mathbb{E}_{Y|X,1,\epsilon} [h_{*,\epsilon}^{2}(X,Y)] \Big|_{\epsilon=0} \right] + \frac{d}{d\epsilon} \mathbb{E}_{X|Z=1,\epsilon} \left[ \mathbb{E}_{Y|X,1} [h_{*}^{2}(X,Y)] \right] \Big|_{\epsilon=0} \\ = \mathbb{E} \left\{ \left[ \frac{Z}{e(X)} \left( -2\lambda_{X} [1-e(X)] \left(Y - \mathbb{E}_{Y|X,1} [Y] \right) - \lambda_{X}^{2} g^{2}(X,Y) + \lambda_{X}^{2} \mathbb{E}_{Y|X,1} \left[ g^{2}(X,Y) \right] \right) \right. \\ \left. + 2\lambda_{X} [Z-e(X)] \mathbb{E}_{Y|X,1} \left[ (Y-\xi_{X}) \mathbb{1}_{\{Y>\xi_{X}\}} \right] + \mathbb{E}_{Y|X,1} [h_{*}^{2}(X,Y)] - \psi_{3} \right] S(O) \right\},$$

which shows that  $EIF(\psi_3) = \phi_3(O) - \psi_3$  satisfies the definition in (31).

## J Proof of Proposition 8

# **J.1** Proof for $\hat{\phi}_1$

*Proof.* Evaluated at  $\xi_X$  and  $\hat{\xi}_X$ ,  $\hat{f}_{\lambda,X}(\hat{\xi}_X) = f_{\lambda,X}(\xi_X)$ . Under Assumption 4,

$$\hat{\mathbb{E}}_{Y|X,1}\left[(\hat{\xi}_{X} - Y)\mathbb{1}_{\{Y \leq \hat{\xi}_{X}\}}\right] - \mathbb{E}_{Y|X,1}\left[(\xi_{X} - Y)\mathbb{1}_{\{Y \leq \xi_{X}\}}\right] = \frac{e(X) - \hat{e}(X)}{\lambda}$$
$$(\hat{\xi}_{X} - \xi_{X})\mathbb{E}_{Y|X,1}\left[\mathbb{1}_{\{Y \leq \hat{\xi}_{X}\}} \mid \hat{\eta}\right] - \mathbb{E}_{Y|X,1}\left[(\xi_{X} - Y)(\mathbb{1}_{\{Y \leq \xi_{X}\}} - \mathbb{1}_{\{Y \leq \hat{\xi}_{X}\}}) \mid \hat{\eta}\right] = o_{\mathbb{P}}(n^{-1/4})$$
$$O_{\mathbb{P}}(\xi_{X} - \hat{\xi}_{X}) + O_{\mathbb{P}}\left(\mathbb{P}_{Y|X,1}\left\{\xi_{X} \wedge \hat{\xi}_{X} \leq Y \leq \xi_{X} \lor \hat{\xi}_{X} \mid \hat{\eta}\right\}\right) = o_{\mathbb{P}}(n^{-1/4})$$
$$(41)$$

which shows  $\hat{\xi}_X - \xi_X = o_{\mathbb{P}}(n^{-1/4})$ . By the definition of  $h_*(X, Y)$  in Proposition 1,

$$\mathbb{E}_{Y|X,1}[h_*^2(X,Y)] = e(X)[2 - e(X)] + \lambda^2 \mathbb{E}_{Y|X,1}[g^2(X,Y)],$$
  

$$\hat{\mathbb{E}}_{Y|X,1}[\hat{h}_*^2(X,Y)] = \hat{e}(X)[2 - \hat{e}(X)] + \lambda^2 \hat{\mathbb{E}}_{Y|X,1}[\hat{g}^2(X,Y)].$$
(42)

The bias  $\operatorname{Bias}_{Y,Z|X}(\hat{\phi}_1 \mid \hat{\eta}) = \mathbb{E}_{Y,Z|X}\left[\hat{\phi}_1(X,Y,Z) - h_*^2(X,Y) \mid \hat{\eta}\right]$  can be written as

$$\left\{ \frac{e(X)}{\hat{e}(X)} - 1 \right\} \left\{ 2 \left[ 1 - \hat{e}(X) \right] \mathbb{E}_{Y|X,1} \left[ \hat{\Pi}_h(X,Y) \right] + \lambda^2 \mathbb{E}_{Y|X,1} \left[ \hat{g}^2(X,Y) \mid \hat{\eta} \right] - \lambda^2 \hat{\mathbb{E}}_{Y|X,1} \left[ \hat{g}^2(X,Y) \right] \right\} \\
+ \mathbb{E}_{Y,Z|X} \left\{ 2 \left[ 1 - \hat{e}(X) \right] \left[ Z - \hat{e}(X) \right] + \lambda^2 \hat{g}^2(X,Y) - \lambda^2 \hat{\mathbb{E}}_{Y|X,1} \left[ \hat{g}^2(X,Y) \right] \\
+ \hat{\mathbb{E}}_{Y|X,1} \left[ \hat{h}_*^2(X,Y) \right] - h_*^2(X,Y) \mid \hat{\eta} \right\} \\
+ 2 \left[ 1 - \hat{e}(X) \right] \mathbb{E}_{Y,Z|X} \left\{ \hat{\Pi}_h(X,Y) + \hat{\Pi}_e(X,Y) \mid \hat{\eta} \right\} \tag{43}$$

By  $\mathbb{E}_{Y|X,1}[\Pi_h(X,Y)] = 0$  and Assumption 4, the first line of (43) is  $o_{\mathbb{P}}(n^{-1/2})$ . Using (42), we rewrite the second line of (43) as

$$2e(X)[1-\hat{e}(X)]^2 - 2[1-e(X)]\hat{e}(X)[1-\hat{e}(X)] + \lambda^2 \mathbb{E}_{Y|X,1}[\hat{g}^2(X,Y) \mid \hat{\eta}] + \hat{e}(X)[2-\hat{e}(X)] - e(X)[2-e(X)] - \lambda^2 \mathbb{E}_{Y|X,1}[g^2(X,Y)] = [\hat{e}(X) - e(X)]^2 + \lambda^2 \mathbb{E}_{Y|X,1}[\hat{g}^2(X,Y) - g^2(X,Y) \mid \hat{\eta}] = \lambda^2 \mathbb{E}_{Y|X,1}[\hat{g}^2(X,Y) - g^2(X,Y) \mid \hat{\eta}] + o_{\mathbb{P}}(n^{-1/2}).$$

By the definition of  $h_*(X,Y)$  and  $\hat{h}_*(X,Y)$ , we rewrite the last line of (43) as

$$\frac{2\lambda \hat{\mathbb{E}}_{Y|X,1} \left[ \hat{g}(X,Y) \right]}{\hat{\mathbb{E}}_{Y|X,1} \left[ \mathbb{1}_{\{Y \leq \hat{\xi}_X\}} \right]} \left\{ \mathbb{E}_{Y|X,1} \left[ h_*(X,Y) - \hat{h}_*(X,Y) \mid \hat{\eta} \right] + e(X) [\hat{e}(X) - 1] + [1 - e(X)] \hat{e}(X) \right\} \\
= 2\lambda^2 \hat{\mathbb{E}}_{Y|X,1,Y \leq \hat{\xi}_X} \left[ \hat{g}(X,Y) \right] \mathbb{E}_{Y|X,1} [g(X,Y) - \hat{g}(X,Y) \mid \hat{\eta} \right] \tag{44}$$

Combine the remaining terms in the last two equations,

$$\begin{split} \lambda^{2} \mathbb{E}_{Y|X,1} [\hat{g}^{2}(X,Y) - g^{2}(X,Y) \mid \hat{\eta}] + 2\lambda^{2} \hat{\mathbb{E}}_{Y|X,1,Y \leq \hat{\xi}_{X}} [\hat{g}(X,Y)] \mathbb{E}_{Y|X,1} [g(X,Y) - \hat{g}(X,Y) \mid \hat{\eta}] \\ &= \lambda^{2} \mathbb{E}_{Y|X,1} \bigg\{ \left[ \hat{g}(X,Y) + g(X,Y) - 2 \hat{\mathbb{E}}_{Y|X,1,Y \leq \hat{\xi}_{X}} [\hat{g}(X,Y)] \right] \left[ \hat{g}(X,Y) - g(X,Y) \right] \mid \hat{\eta} \bigg\} \\ &\leq \lambda^{2} \mathbb{E}_{Y|X,1} \bigg\{ \left[ \hat{g}(X,Y) + g(X,Y) - 2 \hat{\mathbb{E}}_{Y|X,1,Y \leq \hat{\xi}_{X}} [\hat{g}(X,Y)] \right] \times 0 \times \mathbb{1}_{\{Y > \xi_{X} \lor \hat{\xi}_{X}\}} \mid \hat{\eta} \bigg\} \\ &+ \lambda^{2} \mathbb{E}_{Y|X,1} \bigg\{ \left[ \hat{\xi}_{X} - Y + \xi_{X} - Y - 2 \hat{\xi}_{X} + 2 \hat{\mathbb{E}}_{Y|X,1,Y \leq \hat{\xi}_{X}} [Y] \right] \times [\hat{\xi}_{X} - \xi_{X}] \times \mathbb{1}_{\{Y \leq \xi_{X} \land \hat{\xi}_{X}\}} \mid \hat{\eta} \bigg\} \end{split}$$

$$+ \lambda^{2} \mathbb{E}_{Y|X,1} \left\{ \left[ \hat{g}(X,Y) + g(X,Y) - 2 \hat{\mathbb{E}}_{Y|X,1,Y \leq \hat{\xi}_{X}} \left[ \hat{g}(X,Y) \right] \right] \times \left| \hat{\xi}_{X} - \xi_{X} \right| \\ \times \mathbb{1}_{\left\{ \xi_{X} \wedge \hat{\xi}_{X} < Y \leq \xi_{X} \lor \hat{\xi}_{X} \right\}} \left| \hat{\eta} \right\} \\ \leq 2\lambda^{2} \left\{ \hat{\xi}_{X} - \xi_{X} \right\} \left\{ \hat{\mathbb{E}}_{Y|X,1,Y \leq \hat{\xi}_{X}} \left[ Y \right] - \mathbb{E}_{Y|X,1,Y \leq \xi_{X} \land \hat{\xi}_{X}} \left[ Y \mid \hat{\eta} \right] \right\} + O_{\mathbb{P}} \left( \left[ \hat{\xi}_{X} - \xi_{X} \right]^{2} \right) \\ = o_{\mathbb{P}}(n^{-1/2}).$$

The last inequality is attained by  $\mathbb{P}_{Y|X,1}\{\xi_X \wedge \hat{\xi}_X < Y \leq \xi_X \vee \hat{\xi}_X \mid \hat{\eta}\} = O_{\mathbb{P}}(|\hat{\xi}_X - \xi_X|).$ The last equality is obtained by (41) and Assumption 4; we prove it formally in (48).

Based on (43) and the equations above, we have an upper bound for the bias of  $\hat{\phi}_1$ : Bias $(\hat{\phi}_1 \mid \hat{\eta}) \lesssim (\|\hat{e} - e\| + \|\hat{\xi}_X - \xi_X\|) \|\hat{p}_{Y|X,1} - p_{Y|X,1}\| + \|\hat{e} - e\|^2 + \|\hat{\xi}_X - \xi_X\|^2$ . (45)

### **J.2** Proof for $\hat{\phi}_2$

Proof. We write 
$$\operatorname{Bias}_{Y,Z|X}(\hat{\phi}_{2} \mid \hat{\eta}) = \mathbb{E}_{Y,Z|X}\left\{\hat{\phi}_{2}(X,Y,Z) - h_{*}(X,Y)Y \mid \hat{\eta}\right\}$$
 as  

$$\left\{\frac{e(X)}{\hat{e}(X)} - 1\right\}\left\{\hat{\Pi}_{h}(X,Y)\hat{\mathbb{E}}\left[Y\mathbb{1}_{\{Y \leq \hat{\xi}_{X}\}}\right] + \mathbb{E}_{Y|X,1}\left[\hat{h}_{*}(X,Y)Y \mid \hat{\eta}\right] - \hat{\mathbb{E}}_{Y|X,1}\left[\hat{h}_{*}(X,Y)Y\right]\right\}$$

$$+ \mathbb{E}_{Y,Z|X}\left\{[Z - \hat{e}(X)]\hat{\mathbb{E}}_{Y|X,1}[Y] + \hat{h}_{*}(X,Y)Y - h_{*}(X,Y)Y \mid \hat{\eta}\right\}$$

$$+ \mathbb{E}_{Y,Z|X}\left\{\hat{\Pi}_{h}(X,Y) + \hat{\Pi}_{e}(X,Y) \mid \hat{\eta}\right\}\hat{\mathbb{E}}\left[Y\mathbb{1}_{\{Y \leq \hat{\xi}_{X}\}}\right]$$
(46)

The first line of (46) is  $o_{\mathbb{P}}(n^{-1/2})$ . The second line of (46) can be written as

$$\{ \hat{e}(X) - e(X) \} \{ \mathbb{E}_{Y|X,1}[Y] - \hat{\mathbb{E}}_{Y|X,1}[Y] \} + \lambda \mathbb{E}_{Y|X,1} [\hat{g}(X,Y)Y - g(X,Y)Y \mid \hat{\eta} ]$$
  
=  $\lambda \mathbb{E}_{Y|X,1} \{ [\hat{g}(X,Y) - g(X,Y)]Y \mid \hat{\eta} \} + o_{\mathbb{P}}(n^{-1/2})$ 

We can rewrite the third line of (46) as

$$\lambda \mathbb{E}_{Y|X,1}[g(X,Y) - \hat{g}(X,Y) \mid \hat{\eta}] \hat{\mathbb{E}}_{Y|X,1,Y \leq \hat{\xi}_X}[Y].$$

Combine the remaining terms in the last two equations,

$$\lambda \mathbb{E}_{Y|X,1} \left\{ \left[ \hat{g}(X,Y) - g(X,Y) \right] \left[ Y - \hat{\mathbb{E}}_{Y|X,1,Y \le \hat{\xi}_X} \left[ Y \right] \right] \mid \hat{\eta} \right\}$$
$$\leq \lambda \mathbb{E}_{Y|X,1} \left\{ 0 \times \left[ Y - \hat{\mathbb{E}}_{Y|X,1,Y \le \hat{\xi}_X} \left[ Y \right] \right] \times \mathbb{1}_{\left\{ Y > \xi_X \lor \hat{\xi}_X \right\}} \mid \hat{\eta} \right\}$$

$$+ \lambda \mathbb{E}_{Y|X,1} \left\{ \left[ \hat{\xi}_X - \xi_X \right] \times \left[ Y - \hat{\mathbb{E}}_{Y|X,1,Y \le \hat{\xi}_X} \left[ Y \right] \right] \times \mathbb{1}_{\left\{ Y \le \xi_X \land \hat{\xi}_X \right\}} \mid \hat{\eta} \right\}$$

$$+ \lambda \mathbb{E}_{Y|X,1} \left\{ \left| \hat{\xi}_X - \xi_X \right| \times \left| Y - \hat{\mathbb{E}}_{Y|X,1,Y \le \hat{\xi}_X} \left[ Y \right] \right| \times \mathbb{1}_{\left\{ \xi_X \land \hat{\xi}_X < Y \le \xi_X \lor \hat{\xi}_X \right\}} \mid \hat{\eta} \right\}$$

$$\leq \lambda \left| \hat{\xi}_X - \xi_X \right| \times \left| \mathbb{E}_{Y|X,1,Y \le \xi_X \land \hat{\xi}_X} \left[ Y \mid \hat{\eta} \right] - \hat{\mathbb{E}}_{Y|X,1,Y \le \hat{\xi}_X} \left[ Y \right] \right| + O_{\mathbb{P}} \left( \left[ \hat{\xi}_X - \xi_X \right]^2 \right) = o_{\mathbb{P}} \left( n^{-1/2} \right)$$

The last line follows the same argument above (45). Based on (46) and the equations above, we arrive at an upper bound for the bias of  $\hat{\phi}_2$ :

$$\operatorname{Bias}(\hat{\phi}_2 \mid \hat{\eta}) \lesssim \left( \|\hat{e} - e\| + \|\hat{\xi}_X - \xi_X\| \right) \|\hat{p}_{Y|X,1} - p_{Y|X,1}\| + \|\hat{\xi}_X - \xi_X\|^2.$$
(47)

We now prove the remaining claim

$$\left|\mathbb{E}_{Y\mid X, 1, Y \leq \xi_X \land \hat{\xi}_X} \left[Y \mid \hat{\eta}\right] - \hat{\mathbb{E}}_{Y\mid X, 1, Y \leq \hat{\xi}_X} \left[Y\right]\right| = o_{\mathbb{P}}(n^{-1/4}) \tag{48}$$

We will show that the left-hand side of (48) is upper bounded by

$$\mathbb{E}_{Y|X,1,Y \leq \xi_X} [Y] - \hat{\mathbb{E}}_{Y|X,1,Y \leq \hat{\xi}_X} [Y] | + |\mathbb{E}_{Y|X,1,Y \leq \hat{\xi}_X} [Y | \hat{\eta}] - \hat{\mathbb{E}}_{Y|X,1,Y \leq \hat{\xi}_X} [Y] |$$
  
$$\leq O_{\mathbb{P}} (|\hat{\xi}_X - \xi_X|) + O_{\mathbb{P}} (\int |\hat{p}_{Y|X,1}(y) - p_{Y|X}(y)| dy) \equiv E_{X,1} + E_{X,2}.$$

We rewrite the first term,

$$\begin{split} & \mathbb{E}_{Y|X,1,Y \leq \xi_{X}} \left[ Y \right] - \hat{\mathbb{E}}_{Y|X,1,Y \leq \hat{\xi}_{X}} \left[ Y \right] \\ &= \frac{\hat{\mathbb{E}}_{Y|X,1} \left[ \mathbbm{1}_{\{Y \leq \hat{\xi}_{X}\}} \right] \mathbb{E}_{Y|X,1} \left[ Y \mathbbm{1}_{\{Y \leq \xi_{X}\}} \right] - \mathbb{E}_{Y|X,1} \left[ \mathbbm{1}_{\{Y \leq \xi_{X}\}} \right] \hat{\mathbb{E}}_{Y|X,1} \left[ \mathbbm{1}_{\{Y \leq \hat{\xi}_{X}\}} \right] \\ &= \frac{\mathbb{E}_{Y|X,1} \left[ \mathbbm{1}_{\{Y \leq \hat{\xi}_{X}\}} \right] \mathbb{E}_{Y|X,1} \left[ Y \mathbbm{1}_{\{Y \leq \xi_{X}\}} \right] - \mathbb{E}_{Y|X,1} \left[ \mathbbm{1}_{\{Y \leq \xi_{X}\}} \right] \mathbb{E}_{Y|X,1} \left[ Y \mathbbm{1}_{\{Y \leq \hat{\xi}_{X}\}} \right] + E_{X,2}}{\mathbb{E}_{Y|X,1} \left[ \mathbbm{1}_{\{Y \leq \xi_{X}\}} \right] \hat{\mathbb{E}}_{Y|X,1} \left[ \mathbbm{1}_{\{Y \leq \xi_{X}\}} \right] \\ &= O_{\mathbb{P}} \left( \mathbb{E}_{Y|X,1} \left[ \mathbbm{1}_{\{Y \leq \hat{\xi}_{X}\}} - \mathbbm{1}_{\{Y \leq \xi_{X}\}} \right] \right) + O_{\mathbb{P}} \left( \mathbb{E}_{Y|X,1} \left[ Y \mathbbm{1}_{\{Y \leq \xi_{X}\}} - Y \mathbbm{1}_{\{Y \leq \hat{\xi}_{X}\}} \right] \right) + E_{X,2} \\ &= E_{X,1} + E_{X,2}. \end{split}$$

Similarly, we can show that  $\mathbb{E}_{Y|X,1,Y\leq\hat{\xi}_X}[Y \mid \hat{\eta}] - \hat{\mathbb{E}}_{Y|X,1,Y\leq\hat{\xi}_X}[Y] = E_{X,1} + E_{X,2}$ . Finally, under Assumption 4,  $E_{X,1} + E_{X,2} = o_{\mathbb{P}}(n^{-1/4})$ , which completes the proof.  $\Box$ 

### **J.3** Proof for $\hat{\phi}_3$

*Proof.* We start by showing that  $|\hat{\xi}_X - \xi_X| = o_{\mathbb{P}}(n^{-1/4})$ . First, we have

$$\mathbb{E}_{Y|X,1} \left[ \hat{g}(X,Y)Y - g(X,Y)Y \mid \hat{\eta} \right]$$
  
=  $\mathbb{E}_{Y|X,1} \left[ (\hat{\xi}_X - Y)Y \mathbb{1}_{\{Y \le \hat{\xi}_X\}} - (\xi_X - Y)Y \mathbb{1}_{\{Y \le \xi_X\}} \mid \hat{\eta} \right]$ 

$$= \mathbb{E}_{Y|X,1} \Big[ (\hat{\xi}_X - Y) Y \mathbb{1}_{\{Y \le \hat{\xi}_X\}} - (\xi_X - Y) Y \mathbb{1}_{\{Y \le \hat{\xi}_X\}} + (\xi_X - Y) Y \mathbb{1}_{\{Y \le \hat{\xi}_X\}} \\ - (\xi_X - Y) Y \mathbb{1}_{\{Y \le \xi_X\}} \mid \hat{\eta} \Big] \\ = O_{\mathbb{P}}(\hat{\xi}_X - \xi_X) + O_{\mathbb{P}}(\mathbb{P}_{Y|X,1}\{\xi_X \land \hat{\xi}_X \le Y \le \xi_X \lor \hat{\xi}_X \mid \hat{\eta}\}) = O_{\mathbb{P}}(|\hat{\xi}_X - \xi_X|)$$

Similarly, we can show that  $\mathbb{E}_{Y|X,1}[\hat{g}(X,Y) - g(X,Y) \mid \hat{\eta}] = O_{\mathbb{P}}(|\hat{\xi}_X - \xi_X|)$ . Evaluated at the roots  $\xi_X$  and  $\hat{\xi}_X$ ,  $\hat{f}_{\theta,X}(\hat{\xi}_X) = f_{\theta,X}(\xi_X)$ . Under Assumption 4, this implies that

$$\mathbb{E}_{Y|X,1} [g(X,Y)] \,\hat{\mathbb{E}}_{Y|X,1} [\hat{g}(X,Y)Y] - \hat{\mathbb{E}}_{Y|X,1} [\hat{g}(X,Y)] \mathbb{E}_{Y|X,1} [g(X,Y)Y] = o_{\mathbb{P}}(n^{-1/4})$$
  
$$\mathbb{E}_{Y|X,1} [g(X,Y)] \,\mathbb{E}_{Y|X,1} [\hat{g}(X,Y)Y \mid \hat{\eta}] - \mathbb{E}_{Y|X,1} [\hat{g}(X,Y) \mid \hat{\eta}] \mathbb{E}_{Y|X,1} [g(X,Y)Y] = o_{\mathbb{P}}(n^{-1/4})$$
  
$$\mathbb{E}_{Y|X,1} [g(X,Y)] \,\mathbb{E}_{Y|X,1} [\hat{g}(X,Y)Y - g(X,Y)Y \mid \hat{\eta}]$$
  
$$+ \mathbb{E}_{Y|X,1} [g(X,Y) - \hat{g}(X,Y) \mid \hat{\eta}] \mathbb{E}_{Y|X,1} [g(X,Y)Y] = o_{\mathbb{P}}(n^{-1/4}).$$

It follows from the last two equations that

$$\hat{\lambda}_{X} - \lambda_{X} = [1 - \hat{e}(X)] / \hat{\mathbb{E}}_{Y|X,1} [(\hat{\xi}_{X} - Y) \mathbb{1}_{\{Y \le \hat{\xi}_{X}\}}] - [1 - e(X)] / \mathbb{E}_{Y|X,1} [(\xi_{X} - Y) \mathbb{1}_{\{Y \le \xi_{X}\}}] = O_{\mathbb{P}}(|\hat{\xi}_{X} - \xi_{X}| + |\hat{e}(X) - e(X)|) = o_{\mathbb{P}}(n^{-1/4}).$$
(49)

Next, we rewrite  $\operatorname{Bias}_{Y,Z|X}(\hat{\phi}_3 \mid \hat{\eta}) = \mathbb{E}_{Y,Z|X}\left\{\hat{\phi}_3(X,Y,Z) - h_*^2(X,Y) \mid \hat{\eta}\right\}$  as

Under Assumption 4, the first line of (50) with A + B is  $o_{\mathbb{P}}(n^{-1/2})$ . By the definition of  $h_*(X, Y)$  and  $\lambda_X$  in Proposition 3, we have

$$\mathbb{E}_{Y|X,1}[h_*^2(X,Y)] = e(X) \left[2 - e(X)\right] + \lambda_X^2 \mathbb{E}_{Y|X,1}[g^2(X,Y)],\\ \hat{\mathbb{E}}_{Y|X,1}[\hat{h}_*^2(X,Y)] = \hat{e}(X) \left[2 - \hat{e}(X)\right] + \hat{\lambda}_X^2 \hat{\mathbb{E}}_{Y|X,1}[\hat{g}^2(X,Y)].$$

Then we rewrite D as

$$D = \hat{\lambda}_X^2 \hat{\mathbb{E}}_{Y|X,1}[\hat{g}^2(X,Y)] - \lambda_X^2 \, \mathbb{E}_{Y|X,1}[g^2(X,Y)] + [\hat{e}(X) - e(X)] \left[2 - \hat{e}(X) - e(X)\right]$$

$$=\underbrace{\hat{\lambda}_X^2 \hat{\mathbb{E}}_{Y|X,1}[\hat{g}^2(X,Y)] - \lambda_X^2 \mathbb{E}_{Y|X,1}[g^2(X,Y)]}_{:=D_1} + \underbrace{2[\hat{e}(X) - e(X)][1 - e(X)]}_{:=D_2} + o_{\mathbb{P}}(n^{-1/2})$$

Next, we can decompose

$$B + D_1 = 2\hat{\lambda}_X^2 \hat{\mathbb{E}}_{Y|X,1}[\hat{g}^2(X,Y)] - \lambda_X^2 \mathbb{E}_{Y|X,1}[g^2(X,Y)] - \hat{\lambda}_X^2 \mathbb{E}_{Y|X,1}[\hat{g}^2(X,Y) \mid \hat{\eta}]$$

into two terms:

$$(B+D_1)_1 = 2\hat{\lambda}_X^2 \hat{\mathbb{E}}_{Y|X,1}[\hat{g}^2(X,Y)] - (\lambda_X^2 + \hat{\lambda}_X^2) \mathbb{E}_{Y|X,1}[g^2(X,Y)] - 2\hat{\lambda}_X[1-\hat{e}(X)][\hat{\xi}_X - \xi_X]$$
  
and  $(B+D_1)_2 = \hat{\lambda}_X^2 \mathbb{E}_{Y|X,1}[g^2(X,Y) - \hat{g}^2(X,Y) \mid \hat{\eta}] + 2\hat{\lambda}_X[1-\hat{e}(X)][\hat{\xi}_X - \xi_X].$   
We first show that  $(B+D_1)_2 = o_{\mathbb{P}}(n^{-1/2})$ . In the first term of  $(B+D_1)_2$ ,

$$\mathbb{E}_{Y|X,1}[g^{2}(X,Y) - \hat{g}^{2}(X,Y) \mid \hat{\eta}] = \mathbb{E}_{Y|X,1}[(\xi_{X} - Y)^{2}\mathbb{1}_{\{Y \leq \xi_{X}\}} - (\hat{\xi}_{X} - Y)^{2}\mathbb{1}_{\{Y \leq \hat{\xi}_{X}\}} \mid \hat{\eta}]$$

$$\leq \mathbb{E}_{Y|X,1}\left[0 \times \mathbb{1}_{\{Y > \xi_{X} \lor \hat{\xi}_{X}\}} \mid \hat{\eta}\right] + \mathbb{E}_{Y|X,1}\left[(\hat{\xi}_{X} - \xi_{X})^{2} \times \mathbb{1}_{\{\xi_{X} \land \hat{\xi}_{X} < Y \leq \xi_{X} \lor \hat{\xi}_{X}\}} \mid \hat{\eta}\right]$$

$$+ \mathbb{E}_{Y|X,1}\left[(\xi_{X} + \hat{\xi}_{X} - 2Y)(\xi_{X} - \hat{\xi}_{X}) \times \mathbb{1}_{\{Y \leq \xi_{X} \land \hat{\xi}_{X}\}} \mid \hat{\eta}\right]$$

$$\leq -(\hat{\xi}_{X} - \xi_{X})\mathbb{E}_{Y|X,1}\left[(\xi_{X} - Y)\mathbb{1}_{\{Y \leq \xi_{X} \land \hat{\xi}_{X}\}} + (\hat{\xi}_{X} - Y)\mathbb{1}_{\{Y \leq \xi_{X} \land \hat{\xi}_{X}\}} \mid \hat{\eta}\right] + O_{\mathbb{P}}\left(\left[\hat{\xi}_{X} - \xi_{X}\right]^{2}\right).$$

Then,  $(B + D_1)_2$  can be upper bounded by

$$\hat{\lambda}_{X}^{2}(\hat{\xi}_{X}-\xi_{X})\Big(-\mathbb{E}_{Y|X,1}\Big[(\xi_{X}-Y)\mathbb{1}_{\{Y\leq\xi_{X}\wedge\hat{\xi}_{X}\}}+(\hat{\xi}_{X}-Y)\mathbb{1}_{\{Y\leq\xi_{X}\wedge\hat{\xi}_{X}\}}\mid\hat{\eta}\Big]$$

$$2[1-\hat{e}(X)]/\hat{\lambda}_{X}\Big)+o_{\mathbb{P}}(n^{-1/2})$$

$$=2\hat{\lambda}_{X}^{2}(\hat{\xi}_{X}-\xi_{X})\Big(\hat{\mathbb{E}}\Big[(\hat{\xi}_{X}-Y)\mathbb{1}_{\{Y\leq\hat{\xi}_{X}\}}\Big]-\mathbb{E}_{Y|X,1}\Big[(\xi_{X}-Y)\mathbb{1}_{\{Y\leq\xi_{X}\}}\Big]\Big)+o_{\mathbb{P}}(n^{-1/2})=o_{\mathbb{P}}(n^{-1/2}).$$

We next show the remaining terms  $A + (B + D_1)_1 + C + D_2 = o_{\mathbb{P}}(n^{-1/2})$ . Using (39), we first rewrite  $(B + D_1)_1$  above as

$$\begin{split} &2\hat{\lambda}_{X}^{2}\hat{\mathbb{E}}_{Y|X,1}[\hat{g}^{2}(X,Y)] - 2\lambda_{X}^{2}\mathbb{E}_{Y|X,1}[g^{2}(X,Y)] + (\lambda_{X}^{2} - \hat{\lambda}_{X}^{2})\mathbb{E}_{Y|X,1}[g^{2}(X,Y)] \\ &- 2\hat{\lambda}_{X}[1 - \hat{e}(X)][\hat{\xi}_{X} - \xi_{X}] \\ &= 2\hat{\lambda}_{X}[1 - \hat{e}(X)][\xi_{X} - \hat{\Delta}_{X}] - 2\lambda_{X}[1 - e(X)][\xi_{X} - \Delta_{X}] + (\lambda_{X}^{2} - \hat{\lambda}_{X}^{2})\mathbb{E}_{Y|X,1}[g^{2}(X,Y)] \\ &= 2\hat{\lambda}_{X}[1 - \hat{e}(X)][\Delta_{X} - \hat{\Delta}_{X}] + 2[\xi_{X} - \Delta_{X}](\hat{\lambda}_{X}[1 - \hat{e}(X)] - \lambda_{X}[1 - e(X)]) \\ &+ [\lambda_{X}^{2} - \hat{\lambda}_{X}^{2}]\mathbb{E}_{Y|X,1}[g^{2}(X,Y)] \\ &= 2\hat{\lambda}_{X}[1 - \hat{e}(X)][\Delta_{X} - \hat{\Delta}_{X}] + 2[\xi_{X} - \Delta_{X}]([1 - \hat{e}(X)][\hat{\lambda}_{X} - \lambda_{X}] + \lambda_{X}[e(X) - \hat{e}(X)]) \\ &+ [\lambda_{X} + \hat{\lambda}_{X}][\lambda_{X} - \hat{\lambda}_{X}][\xi_{X} - \Delta_{X}]\mathbb{E}_{Y|X,1}[g(X,Y)] \\ &= 2\hat{\lambda}_{X}[1 - \hat{e}(X)][\Delta_{X} - \hat{\Delta}_{X}] + 2\lambda_{X}[\xi_{X} - \Delta_{X}][e(X) - \hat{e}(X)] \\ &+ [(\lambda_{X} + \hat{\lambda}_{X})\mathbb{E}_{Y|X,1}[g(X,Y)] + 2\hat{e}(X) - 2][\lambda_{X} - \hat{\lambda}_{X}][\xi_{X} - \Delta_{X}] \\ \end{split}$$

$$= 2\hat{\lambda}_{X}[1 - \hat{e}(X)][\Delta_{X} - \hat{\Delta}_{X}] + 2\lambda_{X}[\xi_{X} - \Delta_{X}][e(X) - \hat{e}(X)] + 2[\mathbb{E}_{Y|X,1}[h_{*}(X,Y)] - 1][\lambda_{X} - \hat{\lambda}_{X}][\xi_{X} - \Delta_{X}] + o_{\mathbb{P}}(n^{-1/2}) = 2\hat{\lambda}_{X}[1 - \hat{e}(X)][\Delta_{X} - \hat{\Delta}_{X}] + 2\lambda_{X}[\xi_{X} - \Delta_{X}][e(X) - \hat{e}(X)] + o_{\mathbb{P}}(n^{-1/2}) \equiv (B + D_{1})_{1,1} + (B + D_{1})_{1,2} + o_{\mathbb{P}}(n^{-1/2})$$

Recall that  $\Delta_X = \mathbb{E}_{Y|X,1}[Y] - \theta/[1 - e(X)]$  and  $\hat{\Delta}_X = \hat{\mathbb{E}}_{Y|X,1}[Y] - \theta/[1 - \hat{e}(X)]$ . Then,

$$A + (B + D_1)_{1,1} = 2\hat{\lambda}_X \left[ 1 - \hat{e}(X) \right] \left[ \hat{\mathbb{E}}_{Y|X,1}[Y] - \hat{\Delta}_X - \mathbb{E}_{Y|X,1}[Y] + \Delta_X \right]$$
  
=  $2\theta \lambda_X \left[ \hat{e}(X) - e(X) \right] / \left[ 1 - e(X) \right] + o_{\mathbb{P}}(n^{-1/2}).$ 

Next, we write  $C + D_2$  as

$$2 [\hat{e}(X) - e(X)] \{ \hat{\lambda}_X \hat{\mathbb{E}}_{Y|X,1} [(\hat{\xi}_X - Y) \mathbb{1}_{\{Y > \hat{\xi}_X\}}] + 1 - e(X) \}$$
  
=  $2\lambda_X [\hat{e}(X) - e(X)] \{ \mathbb{E}_{Y|X,1} [(\xi_X - Y) \mathbb{1}_{\{Y > \xi_X\}}] + \mathbb{E}_{Y|X,1} [g(X,Y)] \} + o_{\mathbb{P}}(n^{-1/2})$   
=  $2\lambda_X [\hat{e}(X) - e(X)] (\xi_X - \mathbb{E}_{Y|X,1} [Y]) + o_{\mathbb{P}}(n^{-1/2}).$ 

Combining this expression with  $A + (B + D_1)_{1,1}$  above, we have

$$A + (B + D_1)_{1,1} + C + D_2 = 2\lambda_X \left[ \hat{e}(X) - e(X) \right] \left[ \xi_X - \Delta_X \right] + o_{\mathbb{P}}(n^{-1/2})$$
$$= -(B + D_1)_{1,2} + o_{\mathbb{P}}(n^{-1/2})$$

which implies that  $A + B + C + D = o_{\mathbb{P}}(n^{-1/2})$ .

### K Proofs of Theorem 4

As discussed in the main text, the proof of Theorem 4 comes from Kennedy [2019, Section 8.4]. We will restate the proof with the conditions proposed in the theorem. After that, we will verify the Lipschitz continuity of our influence functions.

*Proof.* Denote the full-sample empirical process by  $\mathbb{G}_n = \sqrt{n}(\mathbb{P}_n - \mathbb{P})$ . Define

$$\hat{\Omega}_n(\beta) = \sqrt{n} \left[ \hat{\psi}_{0,\mathrm{cf}}(\beta) - \psi_0(\beta) \right] / \hat{\sigma}_{0,\mathrm{cf}}(\beta) \text{ and } \Omega_n(\beta) = \mathbb{G}_n \left\{ \left[ \phi_0(O;\beta) - \psi_0(\beta) \right] / \sigma_0(\beta) \right\},$$

The proof is completed by verifying two statements:

$$\Omega_n(\cdot) \xrightarrow{d} \mathbb{G}(\cdot) \in L^{\infty}(\mathcal{D}) \text{ and } \sup_{\theta \in \mathcal{D}_0} |\hat{\Omega}_n(\theta) - \Omega_n(\theta)| = o_{\mathbb{P}}(1).$$
(51)

In Appendix K.1, we will verify that the function class  $\mathcal{F} = \{\phi(O; \beta) : \beta \in \mathcal{D}_0\}$  is Lipschitz under Assumptions 2 and 3 for our influence functions, which proves the first statement. The main argument for the proof is that  $\mathcal{F}$  has a finite bracketing integral so Donsker; see Vaart and Wellner [1996, Chapter 2.5.6] and Kennedy [2016, Section 4.3] for more details. For the second statement, Kennedy [2019] shows that for any  $\beta \in \mathcal{D}_0$ , we have

$$\sup_{\beta \in \mathcal{D}_{0}} |\hat{\Omega}_{n}(\beta) - \Omega_{n}(\beta)| \lesssim \sup_{\beta \in \mathcal{D}_{0}} |\tilde{\Omega}_{n}(\beta) - \Omega_{n}(\beta)| + \sup_{\beta \in \mathcal{D}_{0}} |\sigma_{0}(\beta)/\hat{\sigma}_{0,cf}(\beta) - 1| \\
= \sup_{\beta \in \mathcal{D}_{0}} |\tilde{\Omega}_{n}(\beta) - \Omega_{n}(\beta)| + o_{\mathbb{P}}(1),$$
(52)

where  $\tilde{\Omega}_n(\beta) = \sqrt{n} \left[ \hat{\psi}_{0,\text{cf}}(\beta) - \psi_0(\beta) \right] / \sigma_0(\beta)$ , and the equality follows from the first condition in the theorem. Let  $\mathbb{G}_n^{(k)} = \sqrt{m}(\mathbb{P}_m^{(k)} - \mathbb{P})$ . Kennedy [2019] shows that

$$\tilde{\Omega}_{n}(\beta) - \Omega_{n}(\beta) = \frac{\sqrt{n}}{K\sigma(\beta)} \sum_{k=1}^{K} \left( \frac{1}{\sqrt{m}} \mathbb{G}_{n}^{(k)} \left\{ \hat{\phi}_{0}^{(k)}(O;\beta) - \phi_{0}(O;\beta) \right\} + \operatorname{Bias} \left\{ \hat{\phi}_{0}^{(k)}(O;\beta) \mid \hat{\eta}_{-k} \right\} \right) \quad (53)$$

$$\equiv B_{n,1}(\beta) + B_{n,2}(\beta),$$

By the proof in Appendix K.1 and the fourth condition, we know that the function class  $\mathcal{F}_n^{(k)} = \left\{ \hat{\phi}_0^{(k)}(\cdot;\beta) - \phi_0(\cdot;\beta) : \beta \in \mathcal{D}_0 \right\}$  is Lipschitz. Then

$$\sup_{\beta \in \mathcal{D}_0} |B_{n,1}(\beta)| \lesssim \max_{k \in [K]} \sup_{k \in \mathcal{F}^{(k)}} |\mathbb{G}_n(f)| = o_{\mathbb{P}}(1), \tag{54}$$

by the second condition in the theorem. Under the third condition,

$$\sup_{\beta \in \mathcal{D}_0} \operatorname{Bias}\left\{ \hat{\phi}_0(O;\beta) \mid \hat{\eta} \right\} = o_{\mathbb{P}}(n^{-1/2}) \Leftrightarrow \sup_{\beta \in \mathcal{D}_0} \operatorname{Bias}\left\{ \hat{\phi}_0^{(k)}(O;\beta) \mid \hat{\eta}_{-k} \right\} = o_{\mathbb{P}}(n^{-1/2}),$$

which implies that  $\sup_{\beta \in \mathcal{D}_0} B_{n,2}(\beta) = o_{\mathbb{P}}(1)$ . Taken together with (54), we verify that (53) =  $o_{\mathbb{P}}(1)$ . Then the second statement in (51) holds through (52).

#### K.1 Lipschitz continuity

We first let  $\leq_{\mathbb{P}}$  denote smaller than up to some  $\mathbb{P}$ -integrable function which only depends on O. The following definition of Lipschitz continuity follows from Vaart and Wellner [1996, Chapter 2.7.4] and Kennedy [2016, Section 4.3].

**Lemma 4.** Under Assumptions 2 and 3,  $\mathcal{F} = \{\phi(O; \Gamma) : \Gamma \in \mathcal{D} = [\Gamma_{\min}, \Gamma_{\max}]\}$  is Lipschitz such that  $|\phi(O; \check{\Gamma}) - \phi(O; \Gamma)| \leq_{\mathbb{P}} |\check{\Gamma} - \Gamma|$  for any  $\Gamma, \check{\Gamma} \in \mathcal{D}$ .

*Proof.* From Theorem 1, the uncentered EIF  $\phi_+(O;\Gamma)$  can be rewritten as

$$\frac{ZW_{+}(X)}{e(X)} \left\{ [Y - Q(X)] \mathbb{1}_{\{Y > Q(X)\}} - \mathbb{E}_{Y|X,1} \left[ [Y - Q(X)] \mathbb{1}_{\{Y > Q(X)\}} \right] \right\} + \left[ (1 - \Gamma)Z + \Gamma \right] \left( \mathbb{E}_{Y|X,1} \left[ [Y - Q(X)] \mathbb{1}_{\{Y > Q(X)\}} \right] + Q(X) \mathbb{P}_{Y|X,1} \{Y > Q(X)\} \right).$$

Recall from Proposition 5 that Q(X) is the  $\Gamma/(1+\Gamma)$ -quantile. Let  $\check{Q}(X)$  denote the  $\check{\Gamma}/(1+\check{\Gamma})$ -quantile. Under Assumption 2,  $p_{Y|X,1}(Q(X)) \neq 0$  for any  $\Gamma \in \mathcal{D}$ . Then

$$\frac{dQ(X)}{d\Gamma} = (1+\Gamma)^{-2}/p_{Y|X,1}(Q(X)) < \infty,$$
(55)

which shows that Q(X) is a Lipschitz function of  $\Gamma$ . So is  $\mathbb{P}_{Y|X,1}\{Y > Q(X)\}$  because

$$|\mathbb{P}_{Y|X,1}\{Y > \check{Q}(X)\} - \mathbb{P}_{Y|X,1}\{Y > Q(X)\}| \lesssim |\check{Q}(X) - Q(X)|.$$

Similarly, it is straightforward to show that

$$\begin{split} & \left| \left[ Y - \check{Q}(X) \right] \mathbb{1}_{\{Y - \check{Q}(X) > 0\}} - \left[ Y - Q(X) \right] \mathbb{1}_{\{Y - Q(X) > 0\}} \right| \\ & \leq \left| \left[ Y - \check{Q}(X) \right] - \left[ Y - Q(X) \right] \right| \\ & = |\check{Q}(X) - Q(X)|. \end{split}$$

Then,  $[Y - Q(X)] \mathbb{1}_{\{Y > Q(X)\}}$  and  $\mathbb{E}_{Y|X,1} [[Y - Q(X)] \mathbb{1}_{\{Y > Q(X)\}}]$  are Lipschitz functions of  $\Gamma$ . So are  $(1 - \Gamma)Z + \Gamma$  and  $W_+(X) = (1 - \Gamma)e(X) + \Gamma$  because their derivatives with respect to  $\Gamma$  are upper bounded by 1. We have proven that all the components in  $\phi_+(O;\Gamma)$  are Lipschitz. Under Assumption 4, fix O = o, all these components are also bounded functions of  $\Gamma \in \mathcal{D}$ . As the products and sums of these bounded Lipschitz functions,  $\phi_+(O;\Gamma)$  is a Lipschitz function of  $\Gamma$ .

Next, we rewrite the uncentered EIF  $\phi_{-}$  as

$$\phi_{-}(O;\Gamma) = \frac{ZW_{-}(X)}{e(X)} \left\{ [Y - Q(X)] \mathbb{1}_{\{Y < Q(X)\}} - \mathbb{E}_{Y|X,1} \left[ [Y - Q(X)] \mathbb{1}_{\{Y < Q(X)\}} \right] \right\} + \left[ (1 - \Gamma)Z + \Gamma \right] \left( \mathbb{E}_{Y|X,1} \left[ [Y - Q(X)] \mathbb{1}_{\{Y < Q(X)\}} \right] + Q(X) \mathbb{P}_{Y|X,1} \{ Y < Q(X) \} \right).$$

By the proof for  $\phi_+(O;\Gamma)$ , we can show that  $\phi_-(O;\Gamma)$  is a Lipschitz function of  $\Gamma$ . Then,  $\phi(O;\Gamma) = \phi_+(O;\Gamma) + \phi_-(O;\Gamma)$  is also a Lipschitz function of  $\Gamma$ .

**Lemma 5.** For j = 1, 2,  $\mathcal{F}_j = \{\phi_j(O; \lambda) : \lambda \in \mathcal{D}_{12} = [\lambda_{\min}, \lambda_{\max}]\}$  is Lipschitz such that  $|\phi_j(O; \lambda) - \phi_j(O; \lambda)| \lesssim_{\mathbb{P}} |\lambda - \lambda|$  for any  $\lambda, \lambda \in \mathcal{D}_{12}$ , under Assumptions 2 and 4.

*Proof.* The uncentered EIFs  $\phi_1(O; \lambda)$  and  $\phi_2(O; \lambda)$  are given in Theorem 2. By the definition of  $\xi_X$  in Proposition 1, we can view  $\lambda$ 

$$\zeta_1(\xi_X) := [1 - e(X)] / \mathbb{E}_{Y|X,1} \left[ (\xi_X - Y) \mathbb{1}_{\{Y \le \xi_X\}} \right],$$

which is a strictly decreasing function of  $\xi_X$ . Its inverse  $\xi_X = \zeta_1^{-1}(\lambda)$  is a strictly decreasing function of  $\lambda$ , with derivative

$$\left(\frac{d\zeta_1(\xi_X)}{d\xi_X}\right)^{-1} = -\frac{1 - e(X)}{\mathbb{E}_{Y|X,1}\left[\mathbb{1}_{\{Y \le \zeta_1^{-1}(\lambda)\}}\right]} \mathbb{E}_{Y|X,1}^2\left[(\zeta_1^{-1}(\lambda) - Y)\mathbb{1}_{\{Y \le \zeta_1^{-1}(\lambda)\}}\right], \quad (56)$$

which is negative and bounded for any  $\lambda \in [\lambda_{\min}, \lambda_{\max}]$ . This implies that  $\xi_X = \zeta_1^{-1}(\lambda)$  is a Lipschitz function of  $\lambda$ , and that

$$|(\check{\xi}_X - Y)\mathbb{1}_{\{Y \le \check{\xi}_X\}} - (\xi_X - Y)\mathbb{1}_{\{Y \le \xi_X\}}| \le |(\check{\xi}_X - Y) - (\xi_X - Y)| = |\check{\xi}_X - \xi_X| \lesssim_{\mathbb{P}} |\check{\lambda} - \lambda|.$$

Since the product of bounded Lipschitz functions is Lipschitz, we know that  $h_*(X, Y)$ ,  $h_*^2(X, Y)$ ,  $h_*(X, Y)Y$  and their expectations are also Lipschitz functions of  $\lambda$ .

For any  $\xi_X \in [\zeta_1^{-1}(\lambda_{\max}), \zeta_1^{-1}(\lambda_{\min})], 1/\mathbb{E}_{Y|X,1}[\mathbb{1}_{\{Y \leq \xi_X\}}]$  and  $\mathbb{E}_{Y|X,1}[Y\mathbb{1}_{\{Y \leq \xi_X\}}]$  have bounded derivatives with respect to  $\xi_X$ . Then their derivatives with respect to  $\lambda$ are also bounded by the chain rule and the bounded derivative in (56). Since all the components of the uncentered EIFs  $\phi_1(O; \lambda)$  and  $\phi_2(O; \lambda)$  are bounded Lipschitz functions of  $\lambda \in \mathcal{D}_{12}$ , they are also Lipschitz functions of  $\lambda \in \mathcal{D}_{12}$ .

**Lemma 6.**  $\mathcal{F}_3 = \{\phi_3(O; \theta) : \theta \in \mathcal{D}_3 = [\theta_{\min}, \theta_{\max}]\}$  is Lipschitz such that  $|\phi_j(O; \theta) - \phi_j(O; \theta)| \leq_{\mathbb{P}} |\check{\theta} - \theta|$  for any  $\theta, \check{\theta} \in \mathcal{D}_3$ , under Assumptions 2 and 4.

Proof. At the end of Appendix C, we show that the function  $f_{\theta,X}(\xi)$  in Proposition 3 has a positive derivative w.r.t  $\xi$ . Then the root  $\xi_X$  is a strictly decreasing function of  $\theta$ . Similarly,  $\lambda_X = [1 - e(X)]/\mathbb{E}\left[(\xi_X - Y)\mathbb{1}_{\{Y \leq \xi_X\}}\right]$  is a strictly decreasing function of  $\xi_X$ , i.e., a strictly increasing function of  $\theta$ . Under the assumptions, their derivative w.r.t  $\theta \in \mathcal{D}_3$  is bounded. Hence,  $\xi_X$  and  $\lambda_X$  are Lipschitz functions of  $\theta$ . The rest of the proof follows the same steps in Lemma 5, verifying each component of the uncentered EIF  $\phi_3(O; \theta)$  in Theorem 3 is Lipschitz; details are omitted here.