

Configuration entropy and instability of accelerating black hole in AdS

Seoktae Koh*

Department of Science Education, Jeju National University, Jeju, 63243, Republic of Korea

Chong Oh Lee†

Center of Liberal Arts, Wonkwang University, Iksan, Jeonbuk 54538, Republic of Korea

We consider an accelerating black hole with a negative cosmological constant in four-dimensional spacetime. There are two configurations such as a black string (BS) phase when a mass parameter is zero and a black hole (BH) phase when a mass parameter is non-zero. We investigate their stability via the configuration entropy (CE). It is found that the BS is not always stable but the BH has a thermally stable range below the critical mass of the BH, which is consistent with thermodynamic instability.

I. INTRODUCTION

The p -brane solutions have been suggested in [1, 2] by adding a number of p -extra dimensions to solutions for Einstein vacuum equations in higher dimensional spacetime and the simplest case of them is BS solutions by adding just one extra dimension in such a spacetime. It has been shown that BS and p -brane in asymptotically flat higher dimensional spacetime are unstable under gravitational perturbations [1, 2] (see [3] for reviews of the subject). In particular, it has been shown that the BTZ BS with the negative cosmological constant in four-dimensional spacetime is unstable in a certain range of the Kaluza-Klein (KK) mass under fermionic perturbation and gravitational perturbation [4] and a warped BS with nontrivial topologies in five-dimensional AdS spacetime is also unstable in some range of KK mass under the linear gravitational perturbation [5].

Accelerating BH is described by the so-called C -metric [6–8], which can be written in the solution to Einstein's equation with negative cosmological constant describing accelerating BH [7]. It has been found that the special case of the C -metric [9] is a solution describing the BH on the Planck brane in the Randall-Sundrum (RS) brane world model I [10], whose generalized version for the case of the AdS C -metric has been studied in [11]. They have shown that there are two configurations such as the BS phase and the BH phase according to having or not having the mass parameter and the BH has a thermally stable range below the critical mass of the BH.

The CE has suggested that the informational content in physical systems with localized energy density configurations through measure of their ordering in field configuration space [12, 13]. It has been extensively investigated for AdS/QCD holographic models [14–24] and performed for a detailed analysis of the thermal stability of a variety of physical systems [13–15, 20–36]. Thus, it is intriguing

that the issue of the stability is generalized to the accelerating BH with the negative cosmological constant in four-dimensional spacetime.

On the other hand, the Gubser-Mitra conjecture [37, 38] has proposed that the dynamical instability coincides with thermodynamic instability. In the last years attempt to test this conjecture for a BTZ BS in four-dimensional spacetime was carried out in [4] and was generalized to higher dimensional spacetime [5]. It is possible to investigate the stability of the BTZ BS solution via the CE. Therefore, it is also intriguing that such a conjecture is established in this case.

The paper is organized as follows: In section II, we briefly review the accelerating BH with the negative cosmological constant in four-dimensional spacetime. In section III, we introduce the CE and explore thermodynamic instability for the BS and the BH. Finally, we summarize our results and give our discussion in section IV.

II. THERMODYNAMICS OF ACCELERATING BH

The metric with accelerating BH in AdS_4 [7] is given as

$$ds_4^2 = \frac{1}{A^2(x-y)^2} \left[P(y)dt^2 - \frac{dy^2}{P(y)} + \frac{dx^2}{Q(x)} + Q(x)d\varphi^2 \right] \quad (2.1)$$

with

$$P(y) = -\lambda + ky^2 - 2mAy^3, \quad (2.2)$$

$$Q(x) = 1 + kx^2 - 2mAx^3, \quad (2.3)$$

and the discrete parameter $k=+1, 0, -1$. The metric (2.1) satisfies the Einstein equation

$$R_{\mu\nu} = -\frac{3}{l_4^2}g_{\mu\nu}, \quad (2.4)$$

* kundol.koh@jejunu.ac.kr

† cohlee@gmail.com

where $l_4 = 1/(A\sqrt{\lambda+1})$ is a four-dimensional (bulk) cosmological parameter with an acceleration parameter A ¹ and parameter λ . Here, the parameter m has the relation with the mass of the BH and the constant x/y slices have the branes [9, 11]. The metric (2.1) has possible two configurations such as the BS and the BH. (i) when $m = 0$, adapting appropriate coordinate transformation, the BTZ BS in AdS_4 is written as [11]

$$ds_4^2 = l_4^2 dz^2 + a^2(z) l_4^2 \left[-(\lambda r^2 - k) dt^2 + \frac{dr^2}{\lambda r^2 - k} + r^2 d\varphi^2 \right] \quad (2.5)$$

with $a(z) = \sqrt{\lambda} \cosh(z)$. Since the metric (2.5) on the constant z slices under $\lambda > 0$ has locally the geometry of AdS_3 , it for $k = +1$ is reduced to the geometry of a BTZ BH [39] on surfaces of constant z

$$ds_3^2 = -(\lambda r^2 - 1) dt^2 + \frac{dr^2}{\lambda r^2 - 1} + r^2 d\varphi^2, \quad (2.6)$$

which satisfies $R_{AB} = -2\lambda g_{AB}$. Here, the capital Latin indices A and B refer to the brane coordinates 0, 1, 2, and the Greek indices μ and ν to the bulk coordinates 0, ..., 3. (ii) when $m > 0$, the metric function $Q(x)$ has exactly one positive root $x = \alpha$, and is set with $\Delta\varphi = 4\pi/|Q'(x = \alpha)|$ to avoid a conical singularity at $x = \alpha$. The BH localized on a brane is given as [11]

$$ds_3^2 = \frac{1}{A^2} \left[- \left(\lambda r^2 - k - \frac{2mA}{r} \right) dt^2 + \frac{dr^2}{\lambda r^2 - k - \frac{2mA}{r}} + r^2 d\varphi^2 \right], \quad (2.7)$$

which is similar to the above AdS metric (2.6), but has the extra term $2mA/r$ which is caused by the four-dimensional nature of the BH. In particular, in the case of $k = +1$ when $2mA$ is very much smaller than $1/\sqrt{\lambda}$, the extra term is negligible outside the horizon, and the exterior geometry is exactly matched with that of the BTZ BH. However, when $2mA$ is very much bigger than $1/\sqrt{\lambda}$, there will be significant deviations from the BTZ metric due to outside the BH [11]. Furthermore, it has been shown that after introducing RS brane world model I [10], four-dimensional newton's constant G_4 has the relation with three-dimensional newton's constant G_3 as follows:

$$G_3 = \frac{AG_4}{2}. \quad (2.8)$$

¹ Even if the parameter A in the metric (2.1) could be absorbed in a redefinition of the coordinates, the four-dimensional cosmological parameter $l_4 = 1/(A\sqrt{\lambda+1})$ sets the scale for the four-dimensional constant $\Lambda_4 = -3/l_4^2$ for $\lambda > -1$ and one can recover called the AdS C -metric which describes black holes accelerating in AdS_4 . The parameter A is related to acceleration of the black hole and it has been introduced for convenience.

Employing a single auxiliary variable z , the parameter $2mA$ may be defined as

$$2mA = \frac{(\lambda + z^2)z\sqrt{1+z}}{(\lambda - z^3)^{3/2}}. \quad (2.9)$$

As mentioned before, the metric (2.5) on the constant z under $\lambda > 0$ for $k = +1$ reduces to the metric (2.6). Since we will focus on the metric (2.6), it is convenient to set $\lambda = 2$ from now on.

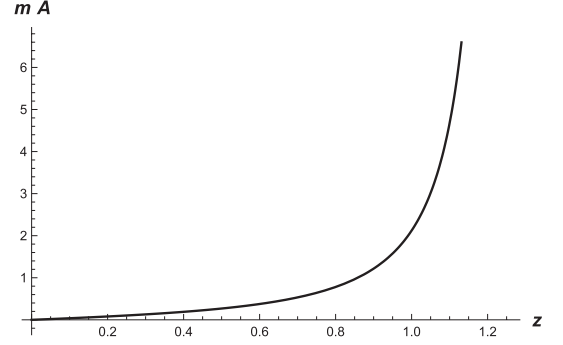


FIG. 1: From Eq. (2.9), plot of the parameter mA as the function of z for $\lambda = 2$.

As you see in Fig. 1, the parameter mA increases monotonically as the parameter z grows up. When mA goes to zero, $z \sim 2mA\sqrt{\lambda} \sim 0$ while when mA becomes infinite, $z \sim \lambda^{1/3}$ ($z \sim \sqrt[3]{2} = 1.25992$ for $\lambda = 2$).

Using the first law of BH thermodynamics, the three-dimensional mass of the BTZ BH on the brane M_3 can be expressed in terms of the variable z

$$M_3 = \frac{1}{2G_3} \frac{z^2(1+z)(\lambda - z^3)}{(\lambda + 3z^2 + 2z^3)^2}, \quad (2.10)$$

and the four-dimensional mass of the BTZ BS M_4 yields also

$$M_4 = \frac{1}{G_4 A} \frac{z^2(1+z)(\lambda - z^3)}{(\lambda + 3z^2 + 2z^3)^2}, \quad (2.11)$$

which is exactly matched with the three-dimensional mass M_3 (2.10) by taking Eq. (2.8) [9, 11].

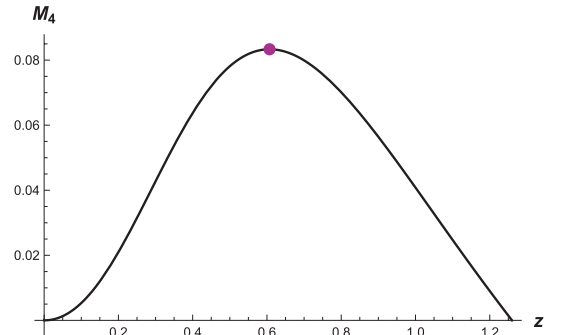


FIG. 2: From Eq. (2.11), plot of the four-dimensional mass of the BTZ BS M_4 as the function of z for $A = 1$, $\lambda = 2$ and $G_4 = 1$.

As shown in Fig. 2, for $A = 1$, $\lambda = 2$, and $G_4 = 1$ the maximum mass (the purple point in Fig. 2) at $z = \frac{1}{4}(\sqrt[3]{15 + 4\sqrt{14}} + \sqrt[3]{15 - 4\sqrt{14}} - 1)$ is given as

$$M_{4,\max} = \frac{1}{12}. \quad (2.12)$$

Then, it has been found that the four-dimensional entropy of the BS is able to be given as the three-dimensional entropy of the BTZ BH on the brane

$$S_{\text{BS}} = \frac{\pi}{A} \sqrt{\frac{2M_3}{\lambda G_3}}, \quad (2.13)$$

and the four-dimensional entropy of the BH in the bulk is

$$S_{4,\text{BH}} = \frac{2\pi}{G_4 A^2} \frac{z}{\lambda + 3z^2 + 2z^3}. \quad (2.14)$$

For $A = 1$, $\lambda = 2$, and $G_4 = 1$ the maximum entropy (the purple point in Fig. 3) at $z = \frac{1}{4}(\sqrt[3]{15 + 4\sqrt{14}} + \sqrt[3]{15 - 4\sqrt{14}} - 1)$ is given as

$$S_{4,\max} = \frac{16\pi \left(\sqrt[3]{15 + 4\sqrt{14}} + \sqrt[3]{15 - 4\sqrt{14}} - 1 \right)}{64 + \left(\sqrt[3]{15 + 4\sqrt{14}} + \sqrt[3]{15 - 4\sqrt{14}} - 1 \right)^2 \left(\sqrt[3]{15 + 4\sqrt{14}} + \sqrt[3]{15 - 4\sqrt{14}} + 5 \right)} = 1.07354. \quad (2.15)$$

As mentioned earlier, z approaches to λ as the parameter mA goes to infinity ($M_4 \rightarrow 0$). The four-dimensional entropy of the BH S_{BS} (2.14) has the finite limit at $z = \lambda^{1/3}$

$$S_0 = \frac{2\pi}{3G_4 A^2} \frac{1}{\lambda^{1/3}(\lambda^{1/3} + 1)}, \quad (2.16)$$

which for $A = 1$, $\lambda = 2$, and $G_4 = 1$ becomes

$$S_0 = \frac{2\sqrt[3]{2}\pi}{\sqrt[3]{4}(3 + 2\sqrt[3]{2}) + 2} = 0.735567, \quad (2.17)$$

(the orange point in Fig. 3) at $z = 2^{1/3}$. Thus, the BH entropy $S_{4,\text{BH}}$ (2.14) (the blue dotted curve in Fig. 4) grows up from 0 at $mA = 0$ ($z = 0$ and $M_4 = 0$) to the maximum value $S_{4,\max}$ (2.15) at $mA = 2/\sqrt{27}$ ($z = \frac{1}{4}(\sqrt[3]{15 + 4\sqrt{14}} + \sqrt[3]{15 - 4\sqrt{14}} - 1)$ and $M_4 = M_{4,\max} = \frac{1}{12}$), and then it (the green solid curve in Fig. 4) decreases to the finite limit S_0 (2.17) at $mA = \infty$ ($z = \lambda^{1/3}$ and $M = 0$)

Upon substituting the three-dimensional mass of the BTZ BH M_3 (2.10) and the relation of G_3 and G_4 (2.8) into the BTZ BS (2.13), one can get

$$z(z^3 + z^2 - \lambda) = 0, \quad (2.18)$$

through the matching between the entropy of the BS (2.13) and that of the BH (2.14). When $z = 0$, the mass and entropy of the BH with small mA (the blue dotted curve in Fig. 4) are equal to zero, which matches that of the BS (the green solid curve in Fig. 4) as you see in Fig. 4. One considers the matching between the mass and

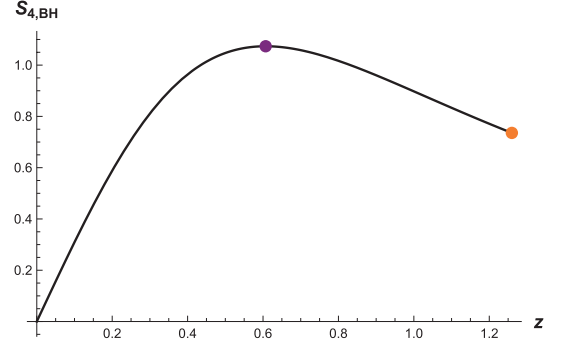


FIG. 3: From Eq. (2.14), plot of the four-dimensional entropy of the BH in the bulk $S_{4,\text{BH}}$ as the function of z for $A = 1$, $\lambda = 2$ and $G_4 = 1$.

entropy of the BS (the green solid curve in Fig. 4) and that of the BH with large mA (the red dotted curve in Fig. 4), it satisfies

$$z^3 + z^2 = \lambda. \quad (2.19)$$

The root of Eq. (2.19) for $\lambda = 2$ is $z = 1$ which denote the crossover (black) point in Fig. 4. Then, the critical entropy S and the critical mass M are given as

$$S_c = \frac{2\pi}{7} = 0.897598, \quad (2.20)$$

$$M_c = \frac{2}{49} = 0.0408163. \quad (2.21)$$

As shown in Fig. 4, two branches (the red dotted curve and the blue dotted curve) are joined at the maximum mass $M_{4,\max}$ (the purple point in Fig. 4). It has been investigated to be the instability of two localized BH solutions and the BS by employing entropy [11]. When $0 \leq M \leq M_{4,\max}$ ($0 \leq mA \leq 2/\sqrt{27}$), the BS entropy (the green solid curve in Fig. 4) and the BH entropy (the blue dotted curve in Fig. 4) increase as the mass grows up. Furthermore, the BS entropy (the green solid curve in Fig. 4) is bigger than the BH entropy (the blue dotted curve in Fig. 4). It means that the BS is thermally stable in such region. When $2/\sqrt{27}$ ($M = M_{4,\max}$) $\leq mA \leq \infty$ ($M = 0$), the BH entropy decreases to finite value S_0 (2.17) as the parameter mA grows up. In particular, the BH entropy (the red dotted curve in Fig. 4) is bigger than the BS entropy (the green solid curve in Fig. 4) below the critical value $mA = 3\sqrt{2}$ ($M = M_c$ (2.21)), and it becomes stable.

III. CE AND INSTABILITY FOR THE BTZ BS AND BH

As discussed in the previous section, the four-dimensional mass of the BTZ BS M_4 (2.11) in the bulk is exactly matched with the three-dimensional mass M_3

TABLE I: The CE of BH and BS for the various masses.

M	$S_{C,BH,L}$	$S_{C,BS,up}$	$S_{C,BH,S}$	$S_{C,BS,low}$	ΔS_c	$\Delta \bar{S}_c$	$\Delta \tilde{S}_c$
10^{-6}	879908.46641	1079714.23102	880121.49299	880121.49299	213.02657	199805.76461	0
0.00277874	16692.18597	17435.76435	16696.18108	14212.64119	3.99510	743.57838	-2483.53989
0.00555649	11804.22174	12268.01277	11807.01267	10000.18469	2.79092	463.79103	-1806.82798
0.03888942	4461.96612	4461.97115	4462.80813	3637.14453	0.84200	0.00502	-825.66360
2/49	4355.37492	4355.37492	4356.18100	3550.25336	0.80603	0	-805.92759
0.04444491	4173.80821	4155.74900	4174.55060	3387.53001	0.74239	-18.05881	-787.02059
0.07777784	3213.13131	2990.26234	3155.47560	2437.49140	0.22063	-164.99263	-717.98420
0.08055559	3155.25497	2845.61707	3100.56033	2319.58483	0.15373	-254.78952	-780.97550
1/12	3048.36909	2645.35510	3048.36909	2156.34268	0	-403.01399	-892.02641

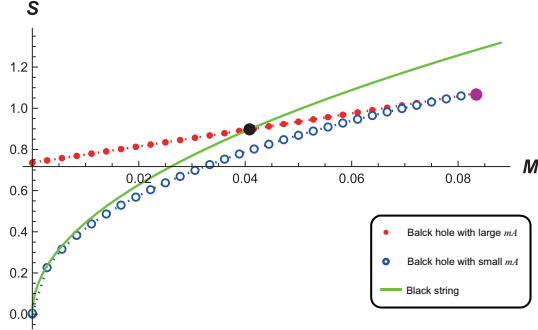


FIG. 4: Upon substituting the three-dimensional mass of the BTZ BH M_3 (2.10) and the relation of G_3 and G_4 (2.8) from Eq. (2.13), plot of the entropy of the BS of the mass and plot of the entropy of the BH of the mass by the results of the numerical calculation from Eq. (2.11) and Eq. (2.14) for $A = 1$, $\lambda = 2$ and $G_4 = 1$.

(2.10) on the brane via Eq. (2.8). From the metric (2.6), the energy density of the BS ρ_{BS} is given as

$$\rho_{BS} \equiv T_{00} = A^3 \lambda (4G_4 M_3 - A \lambda r^2), \quad (3.1)$$

and from the metric (2.7), the energy density of the BH ρ_{BH} is

$$\rho_{BH} \equiv T_{00} = \frac{2m^2 A^2}{r^4} + \frac{mA(\lambda r^2 + 1)}{r^3} + \lambda - \lambda^2 r^2. \quad (3.2)$$

There is the system with spatially localized energy in position space x and the Fourier transform of the energy density $\rho(x)$ as the function of the position x at frequency k is given as the complex number

$$\rho(k) = \frac{1}{\sqrt{2\pi}} \left(\alpha(k) + i\beta(k) \right), \quad (3.3)$$

with

$$\alpha(k) = \int_0^{x_h} \rho(x) \cos(kx) dx, \quad (3.4)$$

$$\beta(k) = \int_0^{x_h} \rho(x) \sin(kx) dx, \quad (3.5)$$

where there is an event horizon at $x = x_h$. Then, the modal fraction of $\rho(k)$ is defined as [31]

$$\mathcal{F}(k) = \frac{|\rho(k)|^2}{|\rho(k)|_{\max}^2}, \quad (3.6)$$

with $|\rho(k)|^2 = \alpha^2(k) + \beta^2(k)$ where $|\rho(k)|_{\max}^2$ denotes the maximum value of $|\rho(k)|^2$. One may define the CE [13] as

$$S[\mathcal{F}] = - \int_{-\infty}^{\infty} \mathcal{F}(k) \log[\mathcal{F}(k)] dk. \quad (3.7)$$

From now on, considering the CE difference of the BS and the BH, we will investigate the instability of the BS/BH system.

The energy density of the BS (3.1) is independent of the parameter mA while that of the BH (3.2) is depended on it. However, in the case of the upper branch (the red dotted curve in Fig. 4), the entropy of the BS matches that of the BH at the crossover (black) point in Fig. 4, and in the case of the lower branch (the blue dotted curve in Fig. 4), the entropy of the BS matches that of the BH at $M = 0$ in Fig. 4. Thus, the CE of the BS should match two branches of the BH at such points.

After adapting these matching conditions and the CE (3.7), from the energy densities (3.1) and (3.2), the CE of the BS and that of the BH are numerically obtained as shown in Table I. The CE of the BH with large/small mA is written as $S_{C,BH,L}$ and $S_{C,BH,S}$, and that of the BS with matching condition at the upper/lower branch of the BH is $S_{C,BS,up}$ and $S_{C,BS,low}$. The CE difference of $S_{C,BH,L}$ and $S_{C,BH,S}$, that of $S_{C,BH,L}$ and $S_{C,BS,up}$, and that of $S_{C,BH,S}$ and $S_{C,BS,low}$ are respectively defined as $\Delta S_c \equiv S_{C,BH,S} - S_{C,BH,L}$, $\Delta \bar{S}_c \equiv S_{C,BS,up} - S_{C,BH,L}$, and $\Delta \tilde{S}_c \equiv S_{C,BS,low} - S_{C,BH,S}$ as shown in Table I and plot them as you see in Fig. 5, Fig. 6, Fig. 7.

As shown in Fig. 5. (a), the CE of the BH with large/small mA monotonically decreases as the mass M grows up. In particular, since the CE difference of $S_{C,BH,L}$ and $S_{C,BH,S}$, ΔS_c , is always positive as shown in Table I and in Fig. 5. (b), the CE of the BH with large mA $S_{C,BH,L}$ is stable, which correctly coincides with the result of thermodynamic analysis in section II that the BH with large mA is thermally stable through the comparison of the entropy of the BH with large mA and that

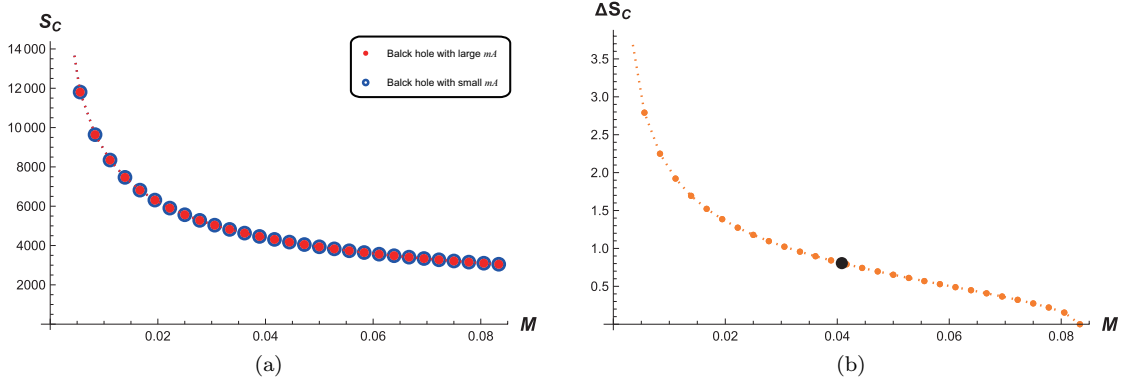


FIG. 5: (a) From the Table 1, plot of the BH CE as a function of the mass M for $A = 1$, $\lambda = 2$ and $G_4 = 1$. The blue circles denote the BH CE from $M = 10^{-6}$ ($mA = 0.001$) to $M = 1/12$ ($mA = 2/\sqrt{27}$) and the red points does it from $M = 10^{-6}$ ($mA = 3.7037 \times 10^7$) to $M = 1/12$ ($mA = 2/\sqrt{27}$). (b) From the Table 1, plot of the CE difference of the BH with small mA and the BH with large mA as a function of the mass M from $M = 10^{-6}$ to $M = 1/12$, which always has positive values except for $M = 1/12$ ($\Delta S_C = 0$). Here, the black point denotes the critical mass M_c .

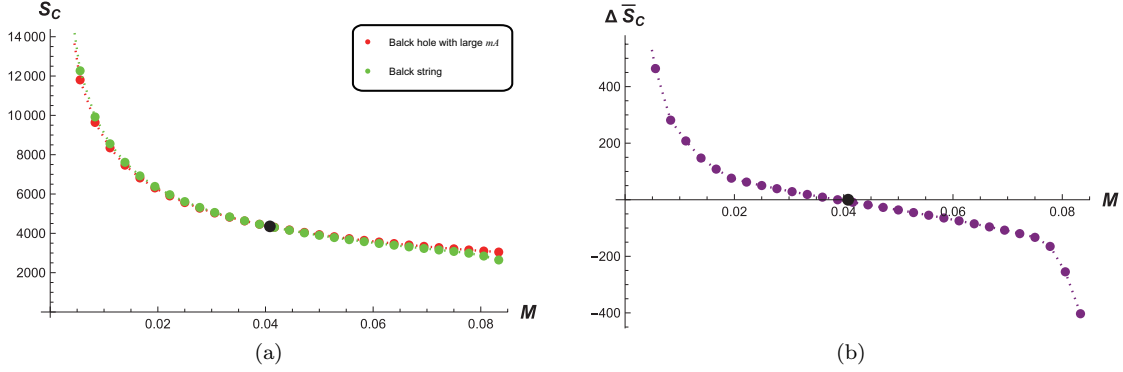


FIG. 6: (a) From the Table 1, plot of the BH CE and the BS CE as a function of the mass M for $A = 1$, $\lambda = 2$ and $G_4 = 1$. The red and green points respectively denote the BC CE and BS CE from $M = 10^{-6}$ ($mA = 3.7037 \times 10^7$) to $M = 1/12$ ($mA = 2/\sqrt{27}$). (b) From the Table 1, plot of the CE difference of the BS and the BH with large mA as a function of the mass M (from $M = 10^{-6}$ to $M = 1/12$), which always has negative values beyond the critical mass $M_c = 2/49$ ($\Delta \bar{S}_C = 0$). Here, the black points denote the critical mass M_c .

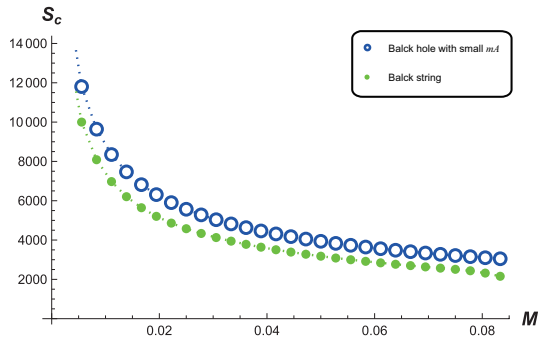


FIG. 7: From the Table 1, plot of the BH CE and the BS CE as a function of the mass M for $A = 1$, $\lambda = 2$ and $G_4 = 1$. The blue and green points respectively denote the BH CE and BS CE from $M = 10^{-6}$ ($mA = 3.7037 \times 10^7$) to $M = 1/12$ ($mA = 2/\sqrt{27}$).

of the BH with small mA for given mass M as you see the red dotted curve and the blue dotted curve in Fig. 4.

Considering the CE difference of $S_{C,BH,L}$ and $S_{C,BS,up}$,

$\Delta \bar{S}$, as the mass M decreases (the parameter mA increases), the BH has a smaller CE below the critical mass M_c defined in (2.21) (at which $\Delta \bar{S}_C = 0$) as you see in Table I and Fig. 6. The BH becomes thermally stable in this region, which is consistent with that in [11]

As shown in Table I and Fig. 7, for the BH with small mA , the CE difference of $S_{C,BS,low} - S_{C,BH,S}$, $\Delta \tilde{S}$ is always negative except for $M = 10^{-6}$ (at which $\Delta \tilde{S} = 0$), and the BS is thermally stable, which is well matched with that in [11]. On the other hand, it has been explored dynamical instability against gravitational/tensor perturbation for the BS [4, 5]. It has been found that the BS is stable beyond the critical value against perturbation, while it is unstable below the critical value. These instability behaviors which qualitatively agrees with thermodynamic instability behaviors in [11] also supports the Gubser-Mitra conjecture of that the dynamical instability coincides with thermodynamic instability.

IV. SUMMARY AND DISCUSSION

The accelerating BH in four-dimensional AdS spacetime has two configurations such as the BS phase and the BH phase. We explored the thermal instability of these two configurations via CE. The CE of the BS and that of the BH were numerically obtained as shown in Table I. As the mass M increases, the CE of the BH with large/small mA monotonically decreases as well as that of the BS decreases as shown in Fig. 5. (a), Fig. 6. (a), and Fig. 7. It was found that the BS is thermally unstable (the BH is stable) below the critical mass M_c (2.21) when the BH has large mA while the BS is always stable when the BH has small mA , which is well matched with that in [11].

Recently it has been proposed that for accelerating black holes in AdS spacetime they have calculated the dual stress-energy tensor for the spacetime and identify the energy density associated with a static observer at infinity. It has been shown that the dual energy-momentum tensor is able to be given by a non-hydrodynamic contri-

bution with a universal coefficient to a three-dimensional perfect fluid and the result of the holographic computation is well matched with that of conformal completion method for the mass [40]. It is intriguing to investigate whether the thermal instability from both sides yields the same result through employing the CE.

Data Availability Statements: the data sets generated during and/or analyzed during the current study are available from the corresponding author upon reasonable request.

ACKNOWLEDGEMENTS

This work was supported by Basic Science Research Program through the National Research Foundation of Korea (NRF) funded by the Ministry of Education, Science and Technology (NRF-2021R1A2C1005748 (SK), NRF-2018R1D1A1B07049451 (COL)).

-
- [1] R. Gregory and R. Laflamme, Phys. Rev. Lett. **70**, 2837-2840 (1993) doi:10.1103/PhysRevLett.70.2837 [arXiv:hep-th/9301052 [hep-th]].
 - [2] R. Gregory and R. Laflamme, Nucl. Phys. B **428**, 399-434 (1994) doi:10.1016/0550-3213(94)90206-2 [arXiv:hep-th/9404071 [hep-th]].
 - [3] T. Harmark, V. Niarchos and N. A. Obers, Class. Quant. Grav. **24**, R1-R90 (2007) doi:10.1088/0264-9381/24/8/R01 [arXiv:hep-th/0701022 [hep-th]].
 - [4] L. h. Liu and B. Wang, Phys. Rev. D **78**, 064001 (2008) doi:10.1103/PhysRevD.78.064001 [arXiv:0803.0455 [hep-th]].
 - [5] S. Yin, B. Wang, R. B. Mann, C. O. Lee, C. Y. Lin and R. K. Su, Phys. Rev. D **82**, 064025 (2010) doi:10.1103/PhysRevD.82.064025 [arXiv:1004.4244 [hep-th]].
 - [6] W. Kinnersley and M. Walker, Phys. Rev. D **2**, 1359-1370 (1970) doi:10.1103/PhysRevD.2.1359
 - [7] J. F. Plebanski and M. Demianski, Annals Phys. **98**, 98-127 (1976) doi:10.1016/0003-4916(76)90240-2
 - [8] J. B. Griffiths and J. Podolsky, Int. J. Mod. Phys. D **15**, 335-370 (2006) doi:10.1142/S0218271806007742 [arXiv:gr-qc/0511091 [gr-qc]].
 - [9] R. Emparan, G. T. Horowitz and R. C. Myers, JHEP **01**, 007 (2000) doi:10.1088/1126-6708/2000/01/007 [arXiv:hep-th/9911043 [hep-th]].
 - [10] L. Randall and R. Sundrum, Phys. Rev. Lett. **83**, 3370-3373 (1999) doi:10.1103/PhysRevLett.83.3370 [arXiv:hep-ph/9905221 [hep-ph]].
 - [11] R. Emparan, G. T. Horowitz and R. C. Myers, JHEP **01**, 021 (2000) doi:10.1088/1126-6708/2000/01/021 [arXiv:hep-th/9912135 [hep-th]].
 - [12] M. Gleiser and N. Stamatopoulos, Phys. Lett. B **713**, 304 (2012) doi:10.1016/j.physletb.2012.05.064 [arXiv:1111.5597 [hep-th]].
 - [13] M. Gleiser and N. Stamatopoulos, Phys. Rev. D **86**, 045004 (2012) doi:10.1103/PhysRevD.86.045004 [arXiv:1205.3061 [hep-th]].
 - [14] A. E. Bernardini and R. da Rocha, Phys. Lett. B **762**, 107 (2016) doi:10.1016/j.physletb.2016.09.023 [arXiv:1605.00294 [hep-th]].
 - [15] A. E. Bernardini, N. R. F. Braga and R. da Rocha, Phys. Lett. B **765**, 81 (2017) doi:10.1016/j.physletb.2016.12.007 [arXiv:1609.01258 [hep-th]].
 - [16] N. Barbosa-Cendejas, R. Cartas-Fuentevilla, A. Herrera-Aguilar, R. R. Mora-Luna and R. da Rocha, Phys. Lett. B **782**, 607 (2018) doi:10.1016/j.physletb.2018.06.007 [arXiv:1805.04485 [hep-th]].
 - [17] G. Karapetyan, Phys. Lett. B **786**, 418 (2018) doi:10.1016/j.physletb.2018.09.058 [arXiv:1807.04540 [nucl-th]].
 - [18] N. R. F. Braga, L. F. Ferreira and R. Da Rocha, Phys. Lett. B **787**, 16 (2018) doi:10.1016/j.physletb.2018.10.036 [arXiv:1808.10499 [hep-ph]].
 - [19] A. E. Bernardini and R. Da Rocha, arXiv:1809.10055 [hep-th].
 - [20] R. da Rocha, Phys. Lett. B **814**, 136112 (2021) doi:10.1016/j.physletb.2021.136112 [arXiv:2101.03602 [hep-th]].
 - [21] R. da Rocha, Phys. Rev. D **103**, no.10, 106027 (2021) doi:10.1103/PhysRevD.103.106027 [arXiv:2103.03924 [hep-ph]].
 - [22] G. Karapetyan and R. da Rocha, Eur. Phys. J. Plus **136**, no.10, 993 (2021) doi:10.1140/epjp/s13360-021-01942-7 [arXiv:2103.10863 [hep-ph]].
 - [23] C. O. Lee, Phys. Lett. B **824**, 136851 (2022) doi:10.1016/j.physletb.2021.136851 [arXiv:2111.04111 [hep-th]].

- [24] R. da Rocha, [arXiv:2208.07191 [hep-th]].
- [25] M. Gleiser and D. Sowinski, Phys. Lett. B **727**, 272 (2013) doi:10.1016/j.physletb.2013.10.005 [arXiv:1307.0530 [hep-th]].
- [26] M. Gleiser and N. Graham, Phys. Rev. D **89**, no. 8, 083502 (2014) doi:10.1103/PhysRevD.89.083502 [arXiv:1401.6225 [astro-ph.CO]].
- [27] M. Gleiser and N. Jiang, Phys. Rev. D **92**, no. 4, 044046 (2015) doi:10.1103/PhysRevD.92.044046 [arXiv:1506.05722 [gr-qc]].
- [28] R. Casadio and R. da Rocha, Phys. Lett. B **763**, 434 (2016) doi:10.1016/j.physletb.2016.10.072 [arXiv:1610.01572 [hep-th]].
- [29] N. R. F. Braga and R. da Rocha, Phys. Lett. B **767** (2017) 386 doi:10.1016/j.physletb.2017.02.031 [arXiv:1612.03289 [hep-th]].
- [30] C. O. Lee, Phys. Lett. B **772**, 471 (2017) doi:10.1016/j.physletb.2017.07.013 [arXiv:1705.09047 [gr-qc]].
- [31] M. Gleiser, M. Stephens and D. Sowinski, Phys. Rev. D **97**, no. 9, 096007 (2018) doi:10.1103/PhysRevD.97.096007 [arXiv:1803.08550 [hep-th]].
- [32] C. O. Lee, Phys. Lett. B **790**, 197-204 (2019) doi:10.1016/j.physletb.2019.01.026 [arXiv:1812.00343 [gr-qc]].
- [33] C. O. Lee, Phys. Lett. B **800**, 135030 (2020) doi:10.1016/j.physletb.2019.135030 [arXiv:1908.06074 [hep-th]].
- [34] W. Barreto and R. da Rocha, Phys. Rev. D **105**, no.6, 064049 (2022) doi:10.1103/PhysRevD.105.064049 [arXiv:2201.08324 [hep-th]].
- [35] W. Barreto and R. da Rocha, Eur. Phys. J. Plus **137**, no.7, 845 (2022) doi:10.1140/epjp/s13360-022-03048-0 [arXiv:2202.03378 [hep-th]].
- [36] W. Barreto, A. Herrera-Aguilar and R. da Rocha, Annals Phys. **447**, 169142 (2022) doi:10.1016/j.aop.2022.169142 [arXiv:2207.06367 [hep-th]].
- [37] S. S. Gubser and I. Mitra, JHEP **08**, 018 (2001) doi:10.1088/1126-6708/2001/08/018 [arXiv:hep-th/0011127 [hep-th]].
- [38] S. S. Gubser and I. Mitra, Clay Math. Proc. **1**, 221 (2002) [arXiv:hep-th/0009126 [hep-th]].
- [39] M. Banados, C. Teitelboim and J. Zanelli, Phys. Rev. Lett. **69**, 1849-1851 (1992) doi:10.1103/PhysRevLett.69.1849 [arXiv:hep-th/9204099 [hep-th]].
- [40] A. Anabalón, M. Appels, R. Gregory, D. Kubizňák, R. B. Mann and A. Ovgün, Phys. Rev. D **98**, no.10, 104038 (2018) doi:10.1103/PhysRevD.98.104038 [arXiv:1805.02687 [hep-th]].