TOE: A Grid-Tagging Discontinuous NER Model Enhanced by Embedding Tag/Word Relations and More Fine-Grained Tags

Jiang Liu, Donghong Ji, Jingye Li, Dongdong Xie, Chong Teng, Liang Zhao and Fei Li

Abstract-So far, discontinuous named entity recognition (NER) has received increasing research attention and many related methods have surged such as hypergraph-based methods, span-based methods, and sequence-to-sequence (Seq2Seq) methods, etc. However, these methods more or less suffer from some problems such as decoding ambiguity and efficiency, which limit their performance. Recently, grid-tagging methods, which benefit from the flexible design of tagging systems and model architectures, have shown superiority to adapt for various information extraction tasks. In this paper, we follow the line of such methods and propose a competitive grid-tagging model for discontinuous NER. We call our model TOE because we incorporate two kinds of Tag-Oriented Enhancement mechanisms into a state-of-the-art (SOTA) grid-tagging model that casts the NER problem into word-word relationship prediction. First, we design a Tag Representation Embedding Module (TREM) to force our model to consider not only word-word relationships but also word-tag and tag-tag relationships. Concretely, we construct tag representations and embed them into TREM, so that TREM can treat tag and word representations as queries/keys/values and utilize self-attention to model their relationships. On the other hand, motivated by the Next-Neighboring-Word (NNW) and Tail-Head-Word (THW) tags in the SOTA model, we add two new symmetric tags, namely Previous-Neighboring-Word (PNW) and Head-Tail-Word (HTW), to model more fine-grained word-word relationships and alleviate error propagation from tag prediction. In the experiments of three benchmark datasets, namely CADEC, ShARe13 and ShARe14, our TOE model pushes the SOTA results by about 0.83%, 0.05% and 0.66% in F1, demonstrating its effectiveness.

Index Terms—discontinuous named entity recognition, gridtagging, tagging-oriented enhancement.

I. INTRODUCTION

Amed entity recognition (NER) is a fundamental task for natural language processing (NLP), which is able to facilitate many other NLP tasks (e.g., question answering [1], entity relationship extraction [2]). NER has been extensively studied and researchers have come up with numerous effective methods [3]–[7]. Previously, most methods [8]–[13] treat it as a sequential marking problem, in which each token is assigned with a tag representing its entity type. Their basic assumption

Fig. 1. An example to show two discontinuous entities in a sentence of the clinical corpus [15].

is that entity mentions should be short text spans [14] and should not overlap with each other. Although this assumption is valid in most cases, it is not always true, especially in clinical corpora. [15]. As shown in Figure 1, the two entities consist of several discontinuous segments and some segments are overlapped. Therefore, it is necessary to design models that can recognize both flat entities and discontinuous entities.

To achieve this goal, some recent studies have developed some models for discontinuous NER, which can be roughly divided into the following categories: 1) Sequence-taggingbased methods [16] extend the BIO tag scheme to more complex tag schemes such as BIOHD, but such ad hoc design is not flexible enough to handle all the situations. 2) Hypergraphbased methods represent all entity segments as graph nodes and learn to combine these nodes with individual classifiers, but such methods suffer from the false structure and structural ambiguity in the prediction process. 3) Seq2Seq-based methods [17], [18] generate various entities directly, which unfortunately may suffer from decoding efficiency issues and certain common pitfalls of the Seq2Seq architecture, such as exposure bias. 4) Span-based methods [19] list all possible spans and classify them according to the level of spans. However, these methods are limited by the maximum span length and result in considerable computational complexity due to span enumeration.

Recently, grid-tagging-based methods achieve promising performance for discontinuous NER. Wang et al. (2021) [20] predict the entity boundaries and entity word relationships respectively through two grids and then decode the whole entities from the entity segment graph through maximal clique discovery. The latest state-of-the-art (SOTA) method, proposed by Li et al. 2022 [21], is also based on grid tagging. It transforms discontinuous NER into the word-word relationship recognition problem, and utilizes one grid to include all wordword relationships.

In this paper, we follow the line of grid tagging for discontinuous NER and propose two tag-oriented enhancements to optimize the SOTA model. First, since the SOTA model only pays attention to the relationships between words, we

Jiang Liu, Donghong Ji, Jingye Li, Dongdong Xie, Chong Teng and Fei Li are with the Key Laboratory of Aerospace Information Security and Trusted Computing, Ministry of Education, School of Cyber Science and Engineering, Wuhan University (e-mail: liujiang@whu.edu.cn; dhji@whu.edu.cn; theodorelee@whu.edu.cn; xie.dongdong@whu.edu.cn; tengchong@whu.edu.cn; foxlf823@gmail.com). *Corresponding author: Fei Li.*

Liang Zhao is with the University of São Paulo, Brazil (e-mail: zhao@usp.br).

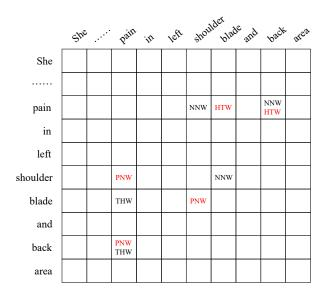


Fig. 2. An example to show our extended tag system. The red tags are new and the black ones are used in the SOTA model [21]. Columns and rows represent the subjects and objects of the relationships, where a subject indicates the tail of the relationship arc and an object indicates the head. For more details refer to Section III-E.

embed tag representations into the model in order to model the relationships between each pair of tags and the relationships between tags and words. These relationships are also important because entity mentions can be correctly identified only if all the tags have been predicted. Second, we add two tags, namely Previous-Neighboring-Word (**PNW**) and Head-Tail-Word (**HTW**), to its tag system (including only two tags, Next-Neighboring-Word (**NNW**) and Tail-Head-Word (**THW**)), in order to model more finegrained word-word relationships. As shown in Figure 2, when the model fails to recognize the HTW relationship between "pain" and "blade", their THW relationship can still be recognized to compensate for such error.

To implement our above idea, we build a grid-tagging model with Tag-Oriented Enhancement (TOE). The main framework of the model is shown in Figure 3. First, word representations are generated by BERT [22] and BiLSTM [23]. Then, we construct a tag representation embedding module (TREM) to embed tag representations into our model. TREM employs a convolution layer to represent each tag as a twodimensional (2D) table, because the tag in our task denotes the relationship of each word pair. Then TREM uses selfattention to model the relationships between each pair of tags and the relationships between tags and words. TREM can run multiple times to iteratively mix tag representations with word representations. Finally, a co-predictor predicts the four wordword relationships that we defined in this paper, namely PNW, HTW, NNW and THW, using the word and tag representations jointly. After that, discontinuous entities can be decoded out from these tags.

We conduct experiments on three datasets, namely CADEC [5], ShARe13 [2] and ShARe14 [24]. Results show that our model achieves the best performance on all datasets and outperforms eight baselines including the SOTA model. Our

contributions can be summarized as:

• We propose a novel tag representation embedding module (TREM) to inject tag features and model the relationships across tags and words.

• We extend the tag system of the SOTA model to model more fine-grained word-word relationships and reduce error propagation.

• Our model achieves the SOTA performance on 3 benchmark datasets. We conduct substantial experiments on 3 datasets to analyze and understand our model.¹

II. RELATED WORK

We summarize the related methods for discontinuous NER in the following categories. **Sequence-tagging-based methods** In the field of NLP, NER is usually considered as a sequence tagging problem [25]–[27]. Based on well-designed features, CRF based models have achieved leading performance [28]– [30]. Recently, neural network models have been used for feature representation [31], [32]. In addition, upper and lower cultural lexical representations such as ELMo [33], Flair [34] and BERT [22] have also achieved great success. For NER, the end-to-end bidirectional LSTM-CRF model [23], [35], [36] is a representative architecture. These models can only recognize regularly named entities. Tang et al. (2018) [16] extended the BIO tagging scheme to BIOHD to solve the problem of discontinuous mention. Even so, there is still the problem of decoding ambiguity.

Hypergraph-based methods Lu and Roth (2015) [37] first proposed a model based on hypergraph method to solve NER, and expressed possible references by exponential method. Subsequent studies [14], [38], [39] also developed and improved the method. For example, Muis and Lu (2018) [14] used this method to deal with discontinuous NER, and Wang and Lu (2018) [39] used a deep neural network to strengthen the hypergraph model.

Seq2Seq-based methods Gillick et al. (2015) [40] was the first to use the Seq2Seq model to solve NER. The model takes the original sentence as the input and takes the head and tail position, span length and entity type of all entities as the output. Fei et al. (2021) [18] combined Seq2Seq and pointer network to deal with discontinuous NER. A recent study [17] deals with all types of NER through the Seq2Seq model of pointer network based on BART [41], and generates the index and type sequence from the beginning to the end of all possible entities. However, the Seq2Seq model has potential decoding efficiency problems and exposure bias problems.

Span-based methods Other studies deal with NER by identifying entity spans, that is, enumerating all possible entity spans, removing invalid entity spans or entity types, and finally retaining the final prediction results [42], [43]. Li et al. (2020a) [44] redefine NER as a machine reading comprehension (MRC) task, ask questions for different entity types and extract entities according to the corresponding answers. Li et al. (2021a) [19] convert the discontinuous NER to find the complete subgraph from the span-based entity segment graph, and obtain the competitive result. Unfortunately, due

¹The code is publicly available at https://github.com/solkx/TOE.git

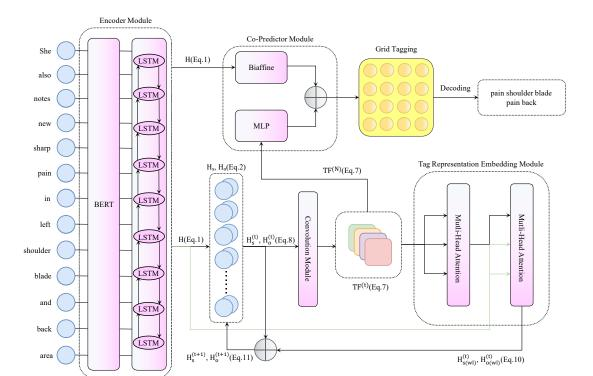


Fig. 3. The overall architecture of our TOE model. H denotes the word representations. $TF^{(t)}$ denotes the tag-aware grid features, where t means that the tag representation embedding process may run several iterations. \bigoplus represents the element-level summation.

to enumeration, the effect of these methods is affected by the maximum span length and has considerable complexity, especially for longer entities. with two additional tags to model more fine-grained wordword relationships.

Grid-tagging-based methods Recently, the method based on grid marking [20], [21] has had a good performance. It transforms sentences into 2D tables. The method in Wang et al. (2021) [20] includes three steps: 1) identifying the span of entity segments by marking the head and tail words in the table; 2) Extracting the relationship between entity segment span pairs by marking the head and tail words in another table; 3) The integrated entities are decoded from the entity segment span graph through maximum clique discovery. In contrast, the most advanced method [21] uses a simpler process (two relationships, one table, no block decoding) and is more endto-end, reducing error propagation. It obtains the features between words through the convolution layer, tags them on the grid, and identifies all possible entities through neighbor words relationships and head-tail relationships. The biggest difference between this method and other previous methods is that it focuses on the relationship between words rather than more accurate entity boundary recognition. In addition, the grid marking method can better avoid the disadvantages of some other methods, such as the disadvantages of sequenceto-sequence method and span based method.

The differences between our model and previous models Our model follows the SOTA model [21] for discontinuous NER, which is also based on grid tagging. However, the differences include: 1) We design a new module to embed tag representations into our model to enhance the interactions between tags and words. 2) We extend the tag system in [21]

III. METHODOLOGY

We define the discontinuous NER task as a grid tagging problem and identify all possible entities through four predefined tags. Our model architecture is shown in Figure 3. It is mainly composed of four components and a tag system. The four components are the encoder module, the convolution module, the tag representation embedding module and the copredictor module. Firstly, the encoder module is composed of a pre-training language model BERT [22] and a bidirectional LSTM [23], which is used to generate the word representation of upper and lower culture from the input sentence. Then, the representation of multiple words on the grid is established and refined through the convolution module. Then, the tag features are captured by self-attention mechanism in TREM. The convolution module and TREM undergo multiple iterations to obtain more detailed features. Then, the co-predictor module [45] is used to jointly infer the relationship between all word pairs. Finally, all possible entities are obtained by decoding.

A. Encoder Module

We use BERT [22] as the text encoder of our model. Give an input sentence $X = \{x_1, x_2, \ldots, x_N\}$, and input them into a pre-trained BERT. The BERT encoded by the multi-layer self-attention structure outputs the context representation of each context tag. To further enhance context modeling, we adopted

bidirectional LSTM [23] based on previous work [19], [46]. After BERT encoding, the sentence X can be represented as:

$$\boldsymbol{H} = \{\boldsymbol{h}_1, \boldsymbol{h}_2, \dots, \boldsymbol{h}_N\},\tag{1}$$

where $h_i \in \mathbb{R}^{d_h}$ is the representation of the *i*-th word and d_h represents the dimension of a word representation.

B. Convolution Module

Since the relationships between words in this paper are directional, each word plays either a subject or object role in one relationship. The subject indicates the tail of the relationship arc and the object indicates the head. As shown in Figure 2, subjects and objects correspond to the elements in the column and row respectively. We transform word representations into the subject and object spaces as below:

$$H_{s} = W_{1}H + b_{1} = \{h_{1}^{s}, h_{2}^{s}, \dots, h_{N}^{s}\}, H_{o} = W_{2}H + b_{2} = \{h_{1}^{o}, h_{2}^{o}, \dots, h_{N}^{o}\},$$
(2)

where h_i^s , $h_i^o \in \mathbb{R}^{d_h}$ represent the subject and object representations of the *i*-th word, W_1 , $W_2 \in \mathbb{R}^{d_h \times d_h}$ and b_1 , $b_2 \in \mathbb{R}^{d_h}$ are trainable weights and biases respectively.

The convolution module is then used as a representation refiner. Firstly, the Conditional Normalization Layer (CLN) [47] is used to generate the representation of words on the grid, which can be regarded as a three-dimensional matrix $\mathbf{V} \in \mathbb{R}^{N \times N \times d_h}$; in which each element in the V_{ij} grid represents a word pair (x_i, x_j) :

$$\boldsymbol{V}_{ij} = CLN(\boldsymbol{h}_i^s, \boldsymbol{h}_j^o) = \gamma_{ij} \odot (\frac{\boldsymbol{h}_j^o - \mu}{\sigma}) + \lambda_{ij}, \quad (3)$$

where \boldsymbol{h}_{i}^{s} is the condition of the normalized gain parameters $\gamma_{ij} = \boldsymbol{W}_{\alpha}\boldsymbol{h}_{i}^{s} + \boldsymbol{b}_{\alpha}$ and $\lambda_{ij} = \boldsymbol{W}_{\beta}\boldsymbol{h}_{i}^{s} + \boldsymbol{b}_{\beta}$. $\boldsymbol{W}_{\alpha}, \boldsymbol{W}_{\beta} \in \mathbb{R}^{d_{h} \times d_{h}}$ and $\boldsymbol{b}_{\alpha}, \boldsymbol{b}_{\beta} \in \mathbb{R}^{d_{h}}$ are trainable weights and biases respectively. μ and σ are the mean and standard deviation across the elements of \boldsymbol{h}_{j}^{o} .

Then the grid representations are enriched by adding the relative word position information $E^{wp} \in \mathbb{R}^{N \times N \times d_{wp}}$ between each pair of words and the grid position information $E^{gp} \in \mathbb{R}^{N \times N \times d_{gp}}$ that distinguishes the upper and lower triangular areas, and then mix with the word pair information $V \in \mathbb{R}^{N \times N \times d_h}$ to obtain the position area perception representation $C \in \mathbb{R}^{N \times N \times d_c}$ through a multi-layer perceptron (MLP):

$$\boldsymbol{C} = MLP_1([\boldsymbol{V}; \boldsymbol{E}^{wp}; \boldsymbol{E}^{gp}]). \tag{4}$$

Afterwards, the multiple 2D dilated convolutions (DConv) with different dilation rates are used to capture the interactions between the words with different distances, formulated as:

$$\boldsymbol{Q} = GeLU(DConv(\boldsymbol{C})), \tag{5}$$

where $Q \in \mathbb{R}^{N \times N \times d_q}$ is the output and GeLU is a activation function [48].

C. Tag Representation Embedding Module (TREM)

The TREM module is used to embed the tag representations into our model in order to model the interactions between tags as well as tags and words: First, we generate the tag-aware grid feature $TF_l \in \mathbb{R}^{N \times N \times d_t}$ by mapping the grid representation Q into the tag space. Specifically, for the element (i, j) in the grid corresponding to the word pair (x_i, x_j) , we generate its tag-aware feature as:

$$\boldsymbol{TF}_{l}(i,j) = \boldsymbol{W}_{l}\boldsymbol{Q}_{ij} + \boldsymbol{b}_{l}, \tag{6}$$

where $\boldsymbol{W}_l \in \mathbb{R}^{d_t \times d_q}$ and $\boldsymbol{b}_l \in \mathbb{R}^{d_t}$ are trainable weights and biases.

Since there are four kinds of tags in this paper, namely NNW, PNW, HTW and THW (cf. Section III-E), we concatenate them together as below:

$$\boldsymbol{T}\boldsymbol{F}^{(t)} = [\boldsymbol{T}\boldsymbol{F}_{NNW}^{(t)}; \boldsymbol{T}\boldsymbol{F}_{PNW}^{(t)}; \boldsymbol{T}\boldsymbol{F}_{HTW}^{(t)}; \boldsymbol{T}\boldsymbol{F}_{THW}^{(t)}], \quad (7)$$

where t means that the TREM module may run several times to refine $TF \in \mathbb{R}^{N \times N \times 4d_t}$. Theoretically, the number M_{num} of tag space mappings can be smaller or larger than the number of tags, because our formulations in Equation 6 and 7 are not constrained by this number. However, we set M_{num} the same as the number of tags heuristically since we consider TF_l as a tag representation. We will empirically show the rationality of such method in the experiments (cf. Table IV).

We input $TF^{(t)}$ into the max-pooling layers $(Maxpool_1, Maxpool_2 \in \mathbb{R}^{N \times 4d_t})$ and FFN layers to recover the subject and object word features $H_s^{(t)}$ and $H_o^{(t)}$ at the *t*-th iteration:

$$\begin{aligned} \boldsymbol{H}_{s}^{(t)} &= Maxpool_{1}(\boldsymbol{TF}^{(t)})\boldsymbol{W}_{s} + \boldsymbol{b}_{s}, \\ \boldsymbol{H}_{o}^{(t)} &= Maxpool_{2}(\boldsymbol{TF}^{(t)})\boldsymbol{W}_{o} + \boldsymbol{b}_{o}. \end{aligned} \tag{8}$$

where \boldsymbol{W}_s , $\boldsymbol{W}_o \in \mathbb{R}^{4d_t \times d_h}$ and \boldsymbol{b}_s , $\boldsymbol{b}_o \in \mathbb{R}^{d_h}$ are trainable weights and biases. $Maxpool_1$ and $Maxpool_2$ merge the representations $\boldsymbol{TF}^{(t)}$ along the rows and columns of the table respectively, so as to restore the subject and object word representations, $\boldsymbol{H}_s^{(t)}$ and $\boldsymbol{H}_o^{(t)}$.

Then we use the multi-head self-attention [49] to mine the relationships between these tag-aware word representations:

$$\begin{aligned} \boldsymbol{H}_{s(ll)}^{(t)} &= MultiHeadAttention(\boldsymbol{H}_{s}^{(t)}, \boldsymbol{H}_{s}^{(t)}, \boldsymbol{H}_{s}^{(t)}), \\ \boldsymbol{H}_{o(ll)}^{(t)} &= MultiHeadAttention(\boldsymbol{H}_{o}^{(t)}, \boldsymbol{H}_{o}^{(t)}, \boldsymbol{H}_{o}^{(t)}), \end{aligned} \tag{9}$$

and another multi-head self-attention to mine the relationships between the original word representations and these tag-aware word representations:

$$\mathbf{H}_{s(wl)}^{(t)} = MultiHeadAttention(\mathbf{H}_{s(ll)}^{(t)}, \mathbf{H}_{s}, \mathbf{H}_{s}), \\
 \mathbf{H}_{o(wl)}^{(t)} = MultiHeadAttention(\mathbf{H}_{o(ll)}^{(t)}, \mathbf{H}_{o}, \mathbf{H}_{o}).$$
(10)

Since the TREM module may run several times to iteratively refine the tag-aware representations, we add a residual connection [50] to alleviate the gradient vanishment problem:

$$\begin{aligned} \boldsymbol{H}_{s}^{(t+1)} &= LayerNorm(\boldsymbol{H}_{s}^{(t)} + \boldsymbol{H}_{s(wl)}^{(t)}), \\ \boldsymbol{H}_{o}^{(t+1)} &= LayerNorm(\boldsymbol{H}_{o}^{(t)} + \boldsymbol{H}_{o(wl)}^{(t)}), \end{aligned} \tag{11}$$

where these new features are fed back to the convolution module for next iteration.

Algorithm 1 Decoding Algorithm. **Input:** The relationships $R \in \mathbb{R}^{N \times N \times l_n}$ of all the word pairs, where l_n is the number of word relationship tags. R_{ij}^l indicates that the word pair (x_i, x_j) has an l relationship, where $i, j \in [1, N]$. Output: Entity set E. 1: E = []2: for $\vec{R_{ij}} \in R$ and $j \ge i$ do 3: if $Exist(R_{ji}^{THW})$ or $Exist(R_{ij}^{HTW})$ then S = [i] // Store the head word index 4: 5: if i = j then // Entity contains only one word 6: E.add(S) // Store the entity span to E 7: else // Find next entity word 8: for $k \in (i, j]$ do $FindNext(S, R_{ik}^{NNW}, R_{ki}^{PNW}, k, j, E)$ 9: 10: **return** *E* 11: // Find next entity word m based on r_1 and r_1 12: function $FindNext(S, r_1, r_2, m, e, E)$ 13: if $Exist(r_1)$ and $Exist(r_2)$ then 14: S.add(m) // Add the next word index 15: if m = e then // Next word is the tail word 16: E.add(S) // Store the entity span to E17: else // Recursively find next entity word for $k \in (m, e]$ do 18: $FindNext(S, R_{mk}^{NNW}, R_{km}^{PNW}, k, e, E)$ 19:

D. Co-Predictor Module

After the TREM, we get the tag-aware grid features $TF^{(N)}$ for each word pair. These features are fed into an MLP to predict the relationships between each pair of words. In addition, we enhance the relational classification by combining the MLP predictor with a biaffine predictor. Therefore, we take these two predictors to calculate the two independent relationship distributions (x_i, x_j) of word pairs at the same time, and combine them as the final prediction. For MLP, its input is the output $TF^{(N)}$ of TREM, so the relationship score of each word pair (x_i, x_j) is calculated as:

$$\mathbf{y}_{ij} = MLP_2(\mathbf{T}\mathbf{F}^{(N)}(i,j)), \tag{12}$$

The input of the biaffine predictor is the output H of the encoder layer, which can be considered as a residual connection [50]. Two MLPs are used to calculate the representation of each word in the word pair (x_i, x_j) . Then, the relationship score between word pairs (x_i, x_j) is calculated using a biaffine classifier [51]:

$$\boldsymbol{y}_{ij}^{''} = \boldsymbol{s}_i^\top \boldsymbol{U} \boldsymbol{o}_j + \boldsymbol{W}[\boldsymbol{s}_i; \boldsymbol{o}_j] + \boldsymbol{b}, \tag{13}$$

where U, W and b are trainable parameters, and s_i = $MLP_3(\boldsymbol{h}_i^s)$ and $\boldsymbol{o}_i = MLP_4(\boldsymbol{h}_i^o)$ represent the subject and object representations respectively. Finally, we combine the scores from the MLP and biaffine predictors to get the final score:

$$\boldsymbol{y}_{ij} = Softmax(\boldsymbol{y}_{ij}' + \boldsymbol{y}_{ij}''). \tag{14}$$

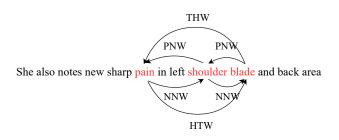


Fig. 4. An example to show the process of recognizing "pain shoulder blade".

E. Our Tagging System

In the SOTA model [21], two kinds of tags are predicted: • Next-Neighboring-Word (NNW) indicates that the word pair (x_i, x_i) belongs to an entity, and the next word of x_i in the entity is x_i .

• Tail-Head-Word (THW) indicates that the word in the row of the grid is the tail of the entity, and the word in the column of the grid is the head of the entity.

Although such tagging design is effective, it has some drawbacks. For example, when the model misses a THW relationship, it will fail to recognize the corresponding entity, which cannot be recovered. Moreover, we believe that although their tagging design is elegant, it results in a sparse tag distribution in the grid and thus loses certain word-word relationships. To enhance the tagging system and model more fine-grained word-word relationships, we propose two new tags:

 Previous-Neighborhood-Word (PNW) indicates that the word pair (x_i, x_j) belongs to an entity. The previous word of x_i in the entity is x_i .

• Head-Tail-Word (HTW) indicates that the word in the row of the grid is the head of the entity, and the word in the column of the grid is the tail of the entity.

By using these tags, we can model fine-grained wordword relationships and compensate certain error propagation from the model prediction. For example, we jointly predict the NNW and PNW relationships, and when both of them exist, we think that the word pair belongs to the same entity. Similarly, we jointly predict the THW and HTW relationships and when one of them exists, we think that the word pair is the head and tail of an entity. The advantage of using this decoding strategy will be shown in the ablation studies (cf. Table IV).

Moreover, we show the pseudo-code of using this decoding strategy in Algorithm 1. This decoding algorithm is mostly similar to the one used in Li et al. (2022) [21], while the differences exist in finding the head entity words (line 3) and non-head entity words (line 9). Because we add two new tags, PNW and HTW, the condition of head entity words changes from "THW" to "HTW or THW" and the condition of nonhead entity words changes from "NNW" to "NNW and PNW".

Based on this decoding algorithm, we also give an example in Figure 4 to explain the process of recognizing "pain shoulder blade". By using the NNW relationship with the subject "pain" and object "shoulder" and the PNW relationship with the subject "shoulder" and object "pain", we recognize

		CAI	DEC			ShAI	Re13			ShAF	Re14	
	All	Train	Dev	Test	All	Train	Dev	Test	All	Train	Dev	Test
#Sentences	7,597	5,340	1,097	1,160	18,767	8,508	1,250	9,009	34,614	17,407	1,361	15,850
#Entities	6,318	4,430	898	990	11,148	5,146	669	5,333	19,047	10,354	771	7,922
#Discontinuous	679	491	94	94	1,088	581	71	436	1,650	1,004	80	566
%Discontinuous	10.7	11.1	10.5	9.5	9.8	11.3	10.6	8.2	8.7	9.7	10.4	7.1

TABLE I STATISTICS OF THREE DATASETS.

TABLE II Hyper-parameter settings

Hyper-parameter	value
d_h	768
d_{wp}	20
d_{gp}	20
d_q	64, 80, 96, 128
y_0	0
Dropout	0.1, 0.3, 0.5
Learning rate (BERT)	5e-6
Learning rate (others)	1e-3
Batch size	12, 16
Warm factor	0, 0.1, 0.4
Rounds (TREM iterations)	3

"pain shoulder" as a part of the entity. Similarly, "shoulder blade" is also recognized in the same way. Then, by using the HTW and THW relationships, we recognize "pain" and "blade" are the head and tail of the entity, so that "pain shoulder blade" can be recognized completely.

F. Learning

As shown in Figure 2, we can see that there may be more than one relationship between each pair of words. Therefore, we adopt a cross-entropy loss function that is extended for multi-label classification [52]. In order to predict the correct tag, we need the score of each target tag to be no less than that of each non-target tag. In addition, we define a threshold so that the scores of target classes are greater than the threshold, and the scores of non-target classes are less than the threshold. The final loss function is:

$$\mathcal{L} = \log \left(1 + \sum_{n,m} e^{\hat{y}_{(i,j)}^n - y_{(i,j)}^m} + \sum_n e^{\hat{y}_{(i,j)}^n - y_0} + \sum_m e^{y_0 - y_{(i,j)}^m} \right), \quad (15)$$
$$= \log \left(e^{y_0} + \sum_n e^{\hat{y}_{(i,j)}^n} \right) + \log \left(e^{-y_0} + \sum_m e^{-y_{(i,j)}^m} \right),$$

where $n \in \Omega_{neg}$, $m \in \Omega_{pos}$, and Ω_{neg} , Ω_{pos} are the nontarget and target tag sets respectively. $\hat{y}_{(i,j)}^n$ and $y_{(i,j)}^m$ are the non-target and target tag scores respectively. y_0 represents the threshold. This loss function is similar to the circle loss [53].

IV. EXPERIMENT SETTING

A. Datasets

In order to evaluate our model, we conducted experiments on three discontinuous NER datasets, namely CADEC [5], ShARe13 [2] and ShARe14 [24], all of which come from the documents in biomedical or clinical fields. They all contain only one entity type, in which the entity type in CADEC is ADR, and the entity type in ShARe13 and ShARe14 is Disease_Disorder. We use the preprocessing script provided by Dai et al. (2020) [54] for dataset segmentation. In these discontinuous NER datasets, discontinuous entities account for about 10% of the total entities. The statistics of these datasets are shown in Table I.

B. Baselines

Sequence-tagging-based methods assign a tag to each token with different tag schemes, such as BIOHD [16]. Spanbased methods enumerate all possible spans and combines them into entities [19]. Hypergraph-based methods use hypergraphs to represent and infer entity mention [55]. Seq2Seqbased methods directly generate the word sequences of the entities at the decoder side [17], [18]. Grid-tagging-based methods assign a tag for each pair of words and entities can be decoded out from these tags [20], [21]. We also compare with other methods that cannot be grouped into the above categories, such as the transition-based method [54].

C. Evaluation Metrics

Our evaluation metrics follow previous work [17], [37], [56], using the precision (P), recall (R) and F1. If the token sequence and type of a predicted entity are exactly the same as those of a gold entity, the predicted entity is regarded as true-positive. We run each experiment three times and report their average value.

D. Implementation Details

Our hyper-parameter settings are given in Table II. The hyper-parameters are adjusted according to the fine-tuning on the development sets. In addition, since the datasets come from different fields, we use different pre-trained langauge models to generate word representations. For CADEC, we use BioBERT [57], and for ShARe13 and ShARe14, we use ClinicalBERT [58]. Moreover, we use AdamW [59] as the optimizer. Our model is implemented using PyTorch and trained using NVIDIA RTX 3090 GPU.

V. RESULTS AND ANALYSES

A. Comparisons with the Baselines

The main results of the baseline models and our model in three discontinuous NER datasets are shown in Table III. We can observe that our model has the best results (F1 values) on the three datasets, which is due to the fact that it not only captures the relationships between words, but also

TABLE III

Performance comparisons between the baseline models and our model on three datasets. The bold number represents the highest result in each column. We also perform the significance test on the F1s of our model and the SOTA model [21] on the development set and test set. * denotes significance at P<0.05. The numbers in parentheses mean the model results on the development sets.

N	MODEL -		CADEC			ShARe13			ShARe14		
14	IODEL	Р	R	F1	Р	R	F1	Р	R	F1	
Sequence Tagging	Tang et al. (2018) [16]	67.80	64.99	66.36	—	—		—	—		
Hypergraph-based	Wang and Lu (2019) [55]	72.10	48.40	58.00	83.80	60.40	70.30	79.10	70.70	74.70	
Seq2Seq	Yan et al. (2021) [17]	70.08	71.21	70.64	82.09	77.42	79.69	77.20	83.75	80.34	
seq2seq	Fei et al. (2021) [18]	75.50	71.80	72.40	87.90	77.20	80.30	—			
Span-based	Li et al. (2021a) [19]	—	—	69.90	—	—	82.50	—	—		
Others	Dai et al. (2020) [54]	68.90	69.00	69.00	80.50	75.00	77.70	78.10	81.20	79.60	
	Wang et al. (2021) [20]	70.50	72.50	71.50	84.30	78.20	81.20	78.70	82.15	80.39	
Grid Tagging	Li et al. (2022) [21]	74.09	72.35	73.21	85.57	79.68	82.52	79.88	83.71	81.75	
	Li et al. (2022) [21]	(70.59)	(68.45)	(69.50)	(80.20)	(77.83)	(78.99)	(82.29)	(81.37)	(81.82)	
	TOE (ours)	77.77	70.66	74.04*	85.18	80.12	82.57	82.26	82.57	82.41*	
	TOE (ours)	(74.22)	(67.79)	(70.86 *)	(81.38)	(77.59)	(79.42^*)	(83.77)	(82.22)	(82.98 *)	

TABLE IV

Ablation experiments. We report the model performance when deleting some modules such as TREM and extending tags, or changing some configurations such as the rounds of TREM, decoding methods and tag mapping number M_{num} . $T(l_1, l_2)$ indicates that we think the word relationship really exists when both l_1 and l_2 exist. $L(l_1, l_2)$ indicates that we think the word relationship really exists when both l_1 and l_2 exist. $L(l_1, l_2)$ indicates that we think the word relationship really exists when both l_1 and l_2 exist. Best Setting: T(NNW,PNW),L(THW,HTW); Rounds = 3; M_{num} = 4. The numbers in parentheses mean the model results on the development sets.

	CADEC				ShARe13			ShARe14	
	Р	R	F1	Р	R	F1	Р	R	F1
Dest Catting	77.77	70.66	74.04	85.18	80.12	82.57	82.26	82.57	82.41
Best Setting	(74.22)	(67.79)	(70.86)	(81.38)	(77.59)	(79.42)	(83.77)	(82.22)	(82.98)
au / a TDEM	73.44	72.19	72.80	84.85	79.31	81.98	79.50	83.36	81.38
w/o TREM	(69.69)	(69.86)	(69.77)	(79.67)	(77.44)	(78.53)	(82.24)	(79.90)	(81.06)
Rounds = 2	75.75	70.93	73.25	85.84	77.55	81.38	79.91	83.44	81.63
Rounds = 2	(71.41)	(69.15)	(70.26)	(81.07)	(75.98)	(78.31)	(82.99)	(80.52)	(81.73)
Rounds $= 4$	75.84	69.12	72.23	84.80	78.36	81.41	81.00	82.91	81.93
Rounds = 4	(72.88)	(67.35)	(69.95)	(79.22)	(77.24)	(78.11)	(84.15)	(79.07)	(81.53)
NININZ - THINK	73.78	72.62	73.20	84.33	79.68	81.94	77.72	84.97	81.18
NNW+THW	(69.66)	(69.73)	(69.69)	(79.26)	(78.08)	(78.67)	(81.82)	(82.19)	(81.99)
PNW+HTW	74.91	71.47	73.12	84.89	79.46	82.07	78.81	84.27	81.44
PINW+HIW	(70.54)	(68.50)	(69.49)	(80.20)	(77.83)	(78.99)	(82.29)	(81.37)	(81.82)
T(NNW,PNW),T(THW,HTW)	78.10	68.37	72.90	86.07	79.13	82.45	83.02	81.72	82.37
1(1010 W, F10 W), 1(1110 W, H100)	(73.35)	(66.33)	(69.65)	(81.47)	(76.28)	(78.77)	(86.06)	(77.58)	(81.60)
L(NNW,PNW),T(THW,HTW)	77.93	67.38	72.23	85.01	79.52	82.17	82.58	81.24	81.91
L(ININ W, FIN W), I(IHW, HIW)	(73.33)	(66.07)	(69.48)	(80.56)	(77.04)	(78.73)	(84.66)	(78.11)	(81.25)
L(NNW,PNW),L(THW,HTW)	76.18	70.66	73.28	84.55	80.19	82.31	81.05	83.25	82.14
L(ININ W, FIN W), L(IHW, HIW)	(71.25)	(68.13)	(69.63)	(80.47)	(77.47)	(78.93)	(84.01)	(79.16)	(81.51)
$M_{num} = 2$	75.58	69.87	72.61	85.27	77.88	81.38	80.85	81.39	81.11
$M_{num} = 2$	(71.80)	(68.28)	(70.00)	(80.39)	(76.18)	(78.20)	(84.49)	(79.90)	(82.13)
$M_{num} = 6$	76.26	70.28	73.14	84.54	79.09	81.72	79.83	83.36	81.55
$M_{num} = 0$	(71.88)	(67.57)	(69.65)	(79.41)	(76.78)	(78.07)	(83.33)	(80.12)	(81.69)
$M_{num} = 8$	76.04	69.19	72.44	85.29	78.26	81.62	80.50	83.15	81.80
$M_{num} = 0$	(72.13)	(67.46)	(69.71)	(80.92)	(76.78)	(78.79)	(83.59)	(80.34)	(81.92)

pays attention to the relationships between words and tags and the relationships between tags and tags. In addition, we expand two new tags, which can complement the prediction of neighbor words and head-tail words. As a result, the performance on CADEC, ShARe13 and ShARe14 is improved by 0.83%, 0.05% and 0.66% compared to the previous stateof-the-art ones.

B. Ablation Studies

In addition, we also conduct corresponding ablation experiments, in order to verify the effectiveness of the modules in our proposed model and understand their impacts. The experimental results are shown in Table IV. First of all, if the TREM module is deleted, the F1s of our model on three datasets decrease by 1.24%, 0.59% and 1.03% respectively. This shows that the TREM is effective, that is, the relationships between words and tags are conducive to the prediction of tags.

Then, we also investigate the effect of the iteration number in TREM. As can be seen from the table, no matter reducing the number of iterations (e.g. rounds = 2) or increasing the number of iterations (e.g. rounds = 4), the performance of our model on all three datasets decrease. Specifically, when we use 2 rounds, the F1 decreases by 0.79%, 1.19% and 0.78% respectively. Similarly, when 4 rounds are used, the F1 also decreases by 1.81%, 1.16% and 0.48% respectively.

After that, we conduct experiments to compare the effect of using the tags in the SOTA model [21] (NNW+THW) and the ones that we propose in this paper (PNW+HTW). As shown in Table IV, the NNW+THW and PNW+HTW tagging strategies achieve almost the same F1s, which is explainable because

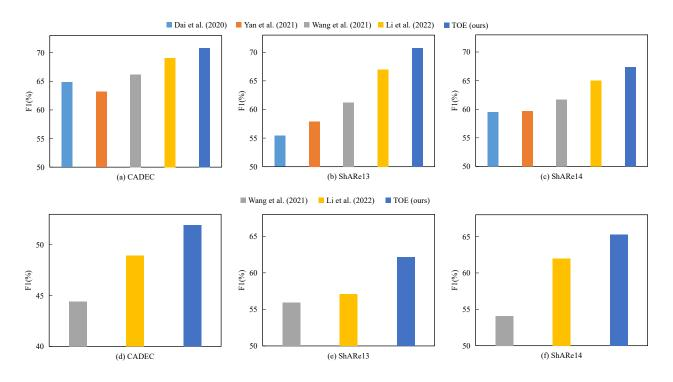


Fig. 5. Results of recognizing discontinuous entities, where (a) - (c) are the F1 values using the sentences containing at least one discontinuous entity, and (d) - (f) are the F1 values considering only discontinuous entities.

TABLE V Examples of different overlapped types.

Overlapped Type	Example Sentence	Entity Mention
Left Overlapped	Hair dryness, breakage and loss.	Hair breakage Hair loss
Right Overlapped	Hip, back and leg pain.	Hip pain back pain
No Overlapped	Brain fog and decreased cognitive skills.	Brain fog decreased cognitive skills
Multi. Overlapped	Cough with yellow or bloody sputum.	Cough with yellow sputum Cough with bloody sputum

TABLE VI EXPERIMENTAL RESULTS OF RECOGNIZING THE ENTITIES WITH DIFFERENT OVERLAPPED TYPES. THE BOLD NUMBER DENOTES THE HIGHEST VALUE FOR EACH TYPE AND DATASET.

Model		CADEC	ShARe13	SHAER14
	No	7.69	48.26	40.32
Wang at al (2021) [20]	Left	42.86	64.07	66.15
Wang et al.(2021) [20]	Right	62.22	13.04	45.80
	Multi.	0.00	29.63	0.00
	No	32.79	48.48	50.38
Li et al.(2022) [21]	Left	46.51	69.60	62.40
Li et al.(2022) [21]	Right	51.43	58.89	68.77
	Multi.	17.98	33.33	0.00
	No	38.87	50.21	53.29
TOE(aura)	Left	48.48	69.71	66.32
TOE(ours)	Right	56.79	49.59	72.31
	Multi.	0.00	36.36	0.00

they entail the same neighbor-word and head-tail relationships but implement these relationships in different directions. The two new tags that we have added are kinds of effective complements to the previous tags. Therefore, the model that combines both of them achieves the best performance on all three datasets.

Next, we investigate the effect of using different decoding methods. As shown in Table IV, the "T(NNW, PNW) L(THW, HTW)" decoding method performs the best. We assume that the reason for this observation is that NNW and PNW relationships occur much more than THW and HTW relationships. Thus, the model is apt to predict more NNW and PNW relationships but fewer THW and HTW relationships. Therefore, it is necessary to tighten the establishing condition of neighbor word relationships by using the logic "AND" between NNW and PNW, but loose the establishing condition of head-tail word relationships by using the logic "OR" between THW and HTW. As seen, the "L(NNW, PNW) T(THW, HTW)" decoding method, which is the opposite of the "T(NNW, PNW) L(THW, HTW)" decoding method, performs the worst in all three datasets, further verifying our assumption.

Finally, we also investigate the effect of the tag mapping number. We test 4 values for the tag mapping number M_{num} , namely 2, 4, 6, 8. We find that when the tag mapping number is set to 4, which is the same as the number of tags, our model achieves the best performance. Such an observation is consistent with our intuition that the tag mapping number should be equal to the tag number. This may be because each tag mapping represents a tag, more or fewer tag mappings may bring troubles to the model for aligning tag representations with tags.

C. Effectiveness on Recognizing Discontinuous Entities

Figures 5(a) - (c) show the results using sentences containing at least one discontinuous entity. First, our model TOE

TABLE VII

ERROR ANALYSIS ON DIFFERENT ENTITY TYPES. HEAD-TAIL RELATIONSHIP CORRESPONDS TO THE THW AND HTW TAGS, AND THE NEIGHBOR WORDS RELATIONSHIP CORRESPONDS TO THE NNW AND PNW TAGS. ALL RESULTS COME FROM SENTENCES CONTAINING AT LEAST ONE CORRESPONDING ENTITY TYPE.

Entity Type		Error Type	CADEC(%)	ShARe13(%)	ShARe14(%)
	FP	Head-tail relationship correct, neighbor words relationship incorrect	4.05	0.50	1.01
	ГР	Head-tail relationship incorrect	40.28	40.33	52.29
All	FN	Head-tail relationship correct, neighbor words relationship incorrect	2.43	0.50	0.91
		Head-tail relationship incorrect	53.24	58.67	45.79
		Total	100	100	100
	FP	Head-tail relationship correct, neighbor words relationship incorrect	9.74	5.06	6.87
	ГР	Head-tail relationship incorrect	15.48	17.05	35.23
Discontinuous Entity	FN	Head-tail relationship correct, neighbor words relationship incorrect	5.73	3.94	4.65
		Head-tail relationship incorrect	69.05	73.95	53.25
		Total	100	100	100
	FP	Head-tail relationship correct, neighbor words relationship incorrect	0.00	0.00	0.00
	I'F	Head-tail relationship incorrect	50.14	39.96	58.92
Flat Entity	FN	Head-tail relationship correct, neighbor words relationship incorrect	0.00	0.00	0.00
		Head-tail relationship incorrect	49.86	60.04	41.08
		Total	100	100	100
	FP	Head-tail relationship correct, neighbor words relationship incorrect	12.53	4.70	3.47
	ГР	Head-tail relationship incorrect	28.46	17.10	34.74
Overlapped Entity	FN	Head-tail relationship correct, neighbor words relationship incorrect	1.76	4.27	2.65
		Head-tail relationship incorrect	57.25	73.93	59.14
		Total	100	100	100

 TABLE VIII

 Efficiency Analysis. Sent/S is the number of sentences that can be processed per second.

Model	Training (sent/s)	Inference (sent/s)
Dai et al.(2020) [54]	24.7	66.5
Yan et al.(2021) [17]	63.6	19.2
Wang et al.(2021) [20]	39.3	109.7
Li et al.(2022) [21]	116.1	365.7
TOE(ours)	78.5	195.1

achieves better results than other grid-tagging models such as Wang et al. (2021) [20] and Li et al. (2022) [21]. This demonstrates the superiority of our model, where both the word and tag relationships are leveraged. In addition, our model also performs better than other kinds of baselines such as the transition-based system [54] and end-to-end generative model [17]. Moreover, as shown in Figures 5(d) - (f), when only comparing the performance of recognizing discontinuous entities, our model still obtains the best results on all datasets. In conclusion, our model has the advantage of identifying discontinuous entities, which contributes to overall performance improvement.

D. Performance Analysis of Recognizing the Entities with Different Overlapped Types

As mentioned in the previous section, discontinuous entities and overlapped entities basically exist at the same time in the three datasets. In order to analyze the ability of our model to extract various overlapping entities, we divide them into four categories according to previous work [20], [54], i.e., "no overlapped", "left overlapped", "right overlapped" and "multiple overlapped". Table V shows an example for each overlapped category. As shown in Table VI, most of the results of our model are optimal compared with the baseline models, with regards to different overlapped types. This shows that our model is more competitive and more adaptive in extracting various overlapping entities. In addition, in some cases, the F1s of our model and the baseline models are 0. This may be because the number of such entities is significantly smaller in the datasets, compared to the ones of other overlapping types. For instance, the number of multiple overlapped entities in the training set of ShARe14 is 20, leading to under-fitting for model training.

E. Error Analysis

In order to understand the disadvantages and advantages of our model, we perform an error analysis and show the results in this section. Errors can be divided into false-positive (FP) and false-negative (FN). Furthermore, FP errors and FN errors can be further divided into two types: "head-tail relationship incorrect" and "head-tail relationship correct but neighbor words relationship incorrect". As shown in Table VII, we analyze the errors of our model on three discontinuous datasets from four directions: "all entities", "flat entities", "overlapped entities" and "discontinuous entities". We can see that regardless of the entity type, the FN and FP errors for "head-tail relationship incorrect" account for high proportions. Especially in recognizing flat entities, 100% errors come from incorrect head-tail relationship recognition. This may be because the head-tail relationship is a more difficult relationship to recognize compared with the neighbor relationship, since entity boundary is hard to identify, which is a well-known issue in previous work [18], [60]. In addition, we can also observe that in most cases, the FP numbers of "head-tail relationship incorrect" are smaller than the FN numbers, which shows that the recognition coverage of gold-standard entities is still a challenge for our model.

F. Efficiency Analysis

Table VIII shows the training speed and prediction speed of our model. Compared with the model of Li et al. (2022) [21], our model has a slower training speed and prediction speed. This is mainly because we inject the tag embedding into our model and the computation in the TREM can be performed iteratively, resulting in more parameters and calculations. Although the performance improvement of our model leads to a decrease in efficiency compared with the model proposed by Li et al. (2022) [21], our model still has certain advantages in the training and prediction speeds compared with other baseline models [17], [20], [54], which demonstrates that the method based on grid tagging is more efficient than other kinds of methods.

VI. CONCLUSION

This paper extends a SOTA grid-tagging model for discontinuous named entity recognition with tag-oriented enhancement. Our enhanced model has two strengths: (1) It not only pays attention to the relationships between words, but also the relationships between words and tags. (2) It leverages a more fined-grain tagging system to strengthen the prediction of the relationships between words and tags. The experimental results show that the performance of our model on all three benchmark datasets are the best, and the ablation experiments demonstrate the effectiveness of the two enhancements that we propose in the model. Further experimental analyses show that our proposed model can better identify discontinuous entities. Although the enhancements bring a certain efficiency loss, our model is still faster than most baselines in training and prediction. In the future, we will apply our model in more complex information extraction tasks such as nested entity relationship extraction and structured sentiment analysis.

ACKNOWLEDGMENTS

This work is supported by the National Natural Science Foundation of China (No. 62176187), the National Key Research and Development Program of China (No. 2017YFC1200500), the Research Foundation of Ministry of Education of China (No. 18JZD015), the Youth Fund for Humanities and Social Science Research of Ministry of Education of China (No. 22YJCZH064), the General Project of Natural Science Foundation of Hubei Province (No.2021CFB385). This work is also the research result of the independent scientific research project (humanities and social sciences) of Wuhan University, supported by the Fundamental Research Funds for the Central Universities. L Zhao would like to thank the support from Center for Artificial Intelligence (C4AI-USP), the Sao Paulo Research Foundation (FAPESP grant #2019/07665-4), the IBM Corporation, and China Branch of BRICS Institute of Future Networks.

REFERENCES

 M. A. Khalid, V. Jijkoun, and M. d. Rijke, "The impact of named entity normalization on information retrieval for question answering," in *Proceedings of the European Conference on Information Retrieval*, 2008, pp. 705–710.

- [2] T. Zhao, Z. Yan, Y. Cao, and Z. Li, "Asking effective and diverse questions: a machine reading comprehension based framework for joint entity-relation extraction," in *Proceedings of the Twenty-Ninth International Conference on International Joint Conferences on Artificial Intelligence*, 2021, pp. 3948–3954.
- [3] E. F. Tjong Kim Sang and F. De Meulder, "Introduction to the conll-2003 shared task: Language-independent named entity recognition," in *Proceedings of the Seventh Conference on Natural Language Learning* at HLT-NAACL, 2003, pp. 142–147.
- [4] S. Pradhan, N. Elhadad, B. R. South, D. Martinez, L. M. Christensen, A. Vogel, H. Suominen, W. W. Chapman, and G. K. Savova, "Task 1: Share/clef ehealth evaluation lab 2013." in *CLEF (Working Notes)*, 2013, pp. 212–31.
- [5] G. R. Doddington, A. Mitchell, M. A. Przybocki, L. A. Ramshaw, S. M. Strassel, and R. M. Weischedel, "The automatic content extraction (ace) program-tasks, data, and evaluation." in *Proceedings of The Language Resources and Evaluation Conference*, 2004, pp. 837–840.
- [6] J.-D. Kim, T. Ohta, Y. Tateisi, and J. Tsujii, "Genia corpus—a semantically annotated corpus for bio-textmining," *Proceedings of the Bioinformatics*, vol. 19, no. suppl_1, pp. i180–i182, 2003.
- [7] S. Karimi, A. Metke-Jimenez, M. Kemp, and C. Wang, "Cadec: A corpus of adverse drug event annotations," *Proceedings of the Journal* of biomedical informatics, vol. 55, pp. 73–81, 2015.
- [8] Z. Huang, W. Xu, and K. Yu, "Bidirectional lstm-crf models for sequence tagging," arXiv preprint arXiv:1508.01991, 2015. [Online]. Available: https://doi.org/10.48550/arXiv.1508.01991
- [9] J. P. Chiu and E. Nichols, "Named entity recognition with bidirectional lstm-cnns," *Proceedings of the Transactions of the association for computational linguistics*, vol. 4, pp. 357–370, 2016.
- [10] M. Gridach, "Character-level neural network for biomedical named entity recognition," *Proceedings of the Journal of biomedical informatics*, vol. 70, pp. 85–91, 2017.
- [11] Y. Zhang and J. Yang, "Chinese ner using lattice lstm," in *Proceedings* of the 56th Annual Meeting of the Association for Computational Linguistics, 2018, pp. 1554–1564.
- [12] T. Gui, R. Ma, Q. Zhang, L. Zhao, Y.-G. Jiang, and X. Huang, "Cnnbased chinese ner with lexicon rethinking." in *Proceedings of the International Joint Conference on Artificial Intelligence*, 2019, pp. 4982– 4988.
- [13] X. Mengge, B. Yu, Z. Zhang, T. Liu, Y. Zhang, and B. Wang, "Coarseto-fine pre-training for named entity recognition," in *Proceedings of the 2020 Conference on Empirical Methods in Natural Language Processing*, 2020, pp. 6345–6354.
- [14] A. O. Muis and W. Lu, "Learning to recognize discontiguous entities," in Proceedings of the 2016 Conference on Empirical Methods in Natural Language Processing, 2016, pp. 75–84.
- [15] S. Pradhan, N. Elhadad, B. R. South, D. Martinez, L. Christensen, A. Vogel, H. Suominen, W. W. Chapman, and G. Savova, "Evaluating the state of the art in disorder recognition and normalization of the clinical narrative," *Journal of the American Medical Informatics Association*, vol. 22, no. 1, pp. 143–154, 2015.
- [16] B. Tang, J. Hu, X. Wang, and Q. Chen, "Recognizing continuous and discontinuous adverse drug reaction mentions from social media using lstm-crf," *Proceedings of the Wireless Communications and Mobile Computing*, vol. 2018, 2018. [Online]. Available: https://doi.org/10.1155/2018/2379208
- [17] H. Yan, T. Gui, J. Dai, Q. Guo, Z. Zhang, and X. Qiu, "A unified generative framework for various ner subtasks," in *Proceedings of the* 59th Annual Meeting of the Association for Computational Linguistics and the 11th International Joint Conference on Natural Language Processing, 2021, pp. 5808–5822.
- [18] H. Fei, D. Ji, B. Li, Y. Liu, Y. Ren, and F. Li, "Rethinking boundaries: End-to-end recognition of discontinuous mentions with pointer networks," in *Proceedings of the AAAI conference on artificial intelligence*, 2021, pp. 12785–12793.
- [19] F. Li, Z. Lin, M. Zhang, and D. Ji, "A span-based model for joint overlapped and discontinuous named entity recognition," in *Proceedings* of the 59th Annual Meeting of the Association for Computational Linguistics and the 11th International Joint Conference on Natural Language Processing, 2021a, pp. 4814–4828.
- [20] Y. Wang, B. Yu, H. Zhu, T. Liu, N. Yu, and L. Sun, "Discontinuous named entity recognition as maximal clique discovery," in *Proceedings* of the 59th Annual Meeting of the Association for Computational Linguistics and the 11th International Joint Conference on Natural Language Processing, 2021, pp. 764–774.
- [21] J. Li, H. Fei, J. Liu, S. Wu, M. Zhang, C. Teng, D. Ji, and F. Li, "Unified named entity recognition as word-word relation classification,"

in Proceedings of the AAAI Conference on Artificial Intelligence, 2022, pp. 10965–10973.

- [22] J. Devlin, M.-W. Chang, K. Lee, and K. Toutanova, "Bert: Pre-training of deep bidirectional transformers for language understanding," in *Proceedings of the 2019 Conference of the North American Chapter* of the Association for Computational Linguistics: Human Language Technologies, 2019, pp. 4171–4186.
- [23] G. Lample, M. Ballesteros, S. Subramanian, K. Kawakami, and C. Dyer, "Neural architectures for named entity recognition," in *Proceedings of* the 2016 Conference of the North American Chapter of the Association for Computational Linguistics: Human Language Technologies, 2016, pp. 260–270.
- [24] D. L. Mowery, S. Velupillai, B. R. South, L. Christensen, D. Martinez, L. Kelly, L. Goeuriot, N. Elhadad, S. Pradhan, G. Savova *et al.*, "Task 2: Share/clef ehealth evaluation lab 2014," in *Proceedings of the CLEF* 2014, 2014, pp. 31–42.
- [25] L. Liu, J. Shang, X. Ren, F. Xu, H. Gui, J. Peng, and J. Han, "Empower sequence labeling with task-aware neural language model," in *Proceedings of the AAAI Conference on Artificial Intelligence*, 2018, pp. 5253–5260.
- [26] Y. Lin, L. Liu, H. Ji, D. Yu, and J. Han, "Reliability-aware dynamic feature composition for name tagging," in *Proceedings of the 57th Annual Meeting of the Association for Computational Linguistics*, 2019, pp. 165–174.
- [27] Y. Cao, Z. Hu, T.-S. Chua, Z. Liu, and H. Ji, "Low-resource name tagging learned with weakly labeled data," in *Proceedings of the 2019 Conference on Empirical Methods in Natural Language Processing and the 9th International Joint Conference on Natural Language Processing*, 2019, pp. 261–270.
- [28] J. Lafferty, A. McCallum, and F. C. Pereira, "Conditional random fields: Probabilistic models for segmenting and labeling sequence data," in *Proceedings of the 18th International Conference on Machine Learning*, 2001, pp. 282–289.
- [29] J. R. Finkel, T. Grenager, and C. D. Manning, "Incorporating non-local information into information extraction systems by gibbs sampling," in *Proceedings of the 43rd annual meeting of the association for computational linguistics*, 2005, pp. 363–370.
- [30] X. Liu, S. Zhang, F. Wei, and M. Zhou, "Recognizing named entities in tweets," in *Proceedings of the 49th annual meeting of the association* for computational linguistics: human language technologies, 2011, pp. 359–367.
- [31] D. Chen and C. D. Manning, "A fast and accurate dependency parser using neural networks," in *Proceedings of the 2014 conference on empirical methods in natural language processing*, 2014, pp. 740–750.
- [32] H. Zhou, Y. Zhang, S. Huang, and J. Chen, "A neural probabilistic structured-prediction model for transition-based dependency parsing," in *Proceedings of the 53rd Annual Meeting of the Association for Computational Linguistics and the 7th International Joint Conference on Natural Language Processing*, 2015, pp. 1213–1222.
- [33] M. E. Peters, M. Neumann, M. Iyyer, M. Gardner, C. Clark, K. Lee, and L. Zettlemoyer, "Deep contextualized word representations," in *Proceedings of the 2018 Conference of the North American Chapter* of the Association for Computational Linguistics: Human Language Technologies, 2018, pp. 2227–2237.
- [34] A. Akbik, D. Blythe, and R. Vollgraf, "Contextual string embeddings for sequence labeling," in *Proceedings of the 27th international conference* on computational linguistics, 2018, pp. 1638–1649.
- [35] X. Ma and E. Hovy, "End-to-end sequence labeling via bi-directional lstm-cnns-crf," in *Proceedings of the 54th Annual Meeting of the Association for Computational Linguistics*, 2016, pp. 1064–1074.
- [36] J. Yang, S. Liang, and Y. Zhang, "Design challenges and misconceptions in neural sequence labeling," in *Proceedings of the 27th International Conference on Computational Linguistics*, 2018, pp. 3879–3889.
- [37] W. Lu and D. Roth, "Joint mention extraction and classification with mention hypergraphs," in *Proceedings of the 2015 Conference on Empirical Methods in Natural Language Processing*, 2015, pp. 857– 867.
- [38] A. Katiyar and C. Cardie, "Nested named entity recognition revisited," in Proceedings of the 2018 Conference of the North American Chapter of the Association for Computational Linguistics: Human Language Technologies, 2018, pp. 861–871.
- [39] B. Wang and W. Lu, "Neural segmental hypergraphs for overlapping mention recognition," in *Proceedings of the 2018 Conference on Empirical Methods in Natural Language Processing*, 2018, pp. 204–214.
- [40] D. Gillick, C. Brunk, O. Vinyals, and A. Subramanya, "Multilingual language processing from bytes," in *Proceedings of the 2016 Conference*

of the North American Chapter of the Association for Computational Linguistics: Human Language Technologies, 2016, pp. 1296–1306.

- [41] M. Lewis, Y. Liu, N. Goyal, M. Ghazvininejad, A. Mohamed, O. Levy, V. Stoyanov, and L. Zettlemoyer, "Bart: Denoising sequence-to-sequence pre-training for natural language generation, translation, and comprehension," in *Proceedings of the 58th Annual Meeting of the Association for Computational Linguistics*, 2020, pp. 7871–7880.
- [42] M. Xu, H. Jiang, and S. Watcharawittayakul, "A local detection approach for named entity recognition and mention detection," in *Proceedings* of the 55th Annual Meeting of the Association for Computational Linguistics, 2017, pp. 1237–1247.
- [43] I. Yamada, A. Asai, H. Shindo, H. Takeda, and Y. Matsumoto, "Luke: Deep contextualized entity representations with entity-aware selfattention," in *Proceedings of the 2020 Conference on Empirical Methods* in Natural Language Processing, 2020, pp. 6442–6454.
- [44] X. Li, J. Feng, Y. Meng, Q. Han, F. Wu, and J. Li, "A unified mrc framework for named entity recognition," in *Proceedings of the 58th Annual Meeting of the Association for Computational Linguistics*, 2020, pp. 5849–5859.
- [45] J. Li, K. Xu, F. Li, H. Fei, Y. Ren, and D. Ji, "Mrn: A locally and globally mention-based reasoning network for document-level relation extraction," in *Proceedings of the Findings of the Association for Computational Linguistics: ACL-IJCNLP 2021*, 2021, pp. 1359–1370.
- [46] D. Wadden, U. Wennberg, Y. Luan, and H. Hajishirzi, "Entity, relation, and event extraction with contextualized span representations," in Proceedings of the 2019 Conference on Empirical Methods in Natural Language Processing and the 9th International Joint Conference on Natural Language Processing (EMNLP-IJCNLP), 2019, pp. 5784–5789.
- [47] R. Liu, J. Wei, C. Jia, and S. Vosoughi, "Modulating language models with emotions," in *Proceedings of the Findings of the Association for Computational Linguistics: ACL-IJCNLP 2021*, 2021, pp. 4332–4339.
- [48] D. Hendrycks and K. Gimpel, "Gaussian error linear units (gelus)," arXiv preprint arXiv:1606.08415, 2016. [Online]. Available: http: //arxiv.org/abs/1606.08415
- [49] A. Vaswani, N. Shazeer, N. Parmar, J. Uszkoreit, L. Jones, A. N. Gomez, Ł. Kaiser, and I. Polosukhin, "Attention is all you need," *Proceedings* of the Advances in neural information processing systems, vol. 30, pp. 5998–6008, 2017.
- [50] K. He, X. Zhang, S. Ren, and J. Sun, "Deep residual learning for image recognition," in *Proceedings of the IEEE conference on computer vision* and pattern recognition, 2016, pp. 770–778.
- [51] T. Dozat and C. D. Manning, "Deep biaffine attention for neural dependency parsing," in 5th International Conference on Learning Representations, 2016, pp. 24–46.
- [52] J. Su, "Extending "softmax + cross entropy" to multi-label classification," 2020. [Online]. Available: https://kexue.fm/archives/7359
- [53] Y. Sun, C. Cheng, Y. Zhang, C. Zhang, L. Zheng, Z. Wang, and Y. Wei, "Circle loss: A unified perspective of pair similarity optimization," in *Proceedings of the IEEE/CVF Conference on Computer Vision and Pattern Recognition*, 2020, pp. 6398–6407.
- [54] X. Dai, S. Karimi, B. Hachey, and C. Paris, "An effective transitionbased model for discontinuous ner," in *Proceedings of the 58th Annual Meeting of the Association for Computational Linguistics*, 2020, pp. 5860–5870.
- [55] B. Wang and W. Lu, "Combining spans into entities: A neural twostage approach for recognizing discontiguous entities," in *Proceedings* of the 2019 Conference on Empirical Methods in Natural Language Processing and the 9th International Joint Conference on Natural Language Processing, 2019, pp. 6216–6224.
- [56] J. Yu, B. Bohnet, and M. Poesio, "Named entity recognition as dependency parsing," in *Proceedings of the 58th Annual Meeting of the Association for Computational Linguistics*, 2020, pp. 6470–6476.
- [57] J. Lee, W. Yoon, S. Kim, D. Kim, S. Kim, C. H. So, and J. Kang, "Biobert: a pre-trained biomedical language representation model for biomedical text mining," *Proceedings of the Bioinformatics*, vol. 36, no. 4, pp. 1234–1240, 2020.
- [58] E. Alsentzer, J. Murphy, W. Boag, W.-H. Weng, D. Jindi, T. Naumann, and M. McDermott, "Publicly available clinical bert embeddings," in *Proceedings of the 2nd Clinical Natural Language Processing Workshop*, 2019, pp. 72–78.
- [59] I. Loshchilov and F. Hutter, "Decoupled weight decay regularization," in *Proceedings of the International Conference on Learning Representations*, 2019.
- [60] M. Cho, J. Ha, C. Park, and S. Park, "Combinatorial feature embedding based on cnn and lstm for biomedical named entity recognition," *Proceedings of the Journal of biomedical informatics*, vol. 103, p. 103381, 2020.