Augmentation Invariant Manifold Learning

Shulei Wang

University of Illinois at Urbana-Champaign

(November 28, 2023)

Abstract

Data augmentation is a widely used technique and an essential ingredient in the recent advance in self-supervised representation learning. By preserving the similarity between augmented data, the resulting data representation can improve various downstream analyses and achieve state-of-the-art performance in many applications. Despite the empirical effectiveness, most existing methods lack theoretical understanding under a general nonlinear setting. To fill this gap, we develop a statistical framework on a low-dimension product manifold to model the data augmentation transformation. Under this framework, we introduce a new representation learning method called augmentation invariant manifold learning and design a computationally efficient algorithm by reformulating it as a stochastic optimization problem. Compared with existing selfsupervised methods, the new method simultaneously exploits the manifold's geometric structure and invariant property of augmented data and has an explicit theoretical guarantee. Our theoretical investigation characterizes the role of data augmentation in the proposed method and reveals why and how the data representation learned from augmented data can improve the k-nearest neighbor classifier in the downstream analysis, showing that a more complex data augmentation leads to more improvement in downstream analysis. Finally, numerical experiments on simulated and real datasets are presented to demonstrate the merit of the proposed method.

^{*}Address for Correspondence: Department of Statistics, University of Illinois at Urbana-Champaign, 605 E. Springfield Ave., Champaign, IL 61820 (Email: shuleiw@illinois.edu).

1 Introduction

1.1 Data Augmentation in Representation Learning

Selecting low dimensional data features/representations is one of the most crucial components in various statistical and machine learning tasks, such as data visualization, clustering, and classifications. In these tasks, the performance of different statistical and machine learning methods usually relies largely on the choices of data representations (Guyon et al., 2008; Bengio et al., 2013). Although domain knowledge sometimes provides useful options to transform the raw data into features, it is still unclear which features can help the statistical methods achieve the best performance on a given data set. One promising solution to address this problem is to learn the explanatory data features/representations from the data itself. Numerous statistical and machine learning techniques are proposed to learn data-driven representations in the literature, including principal component analysis (PCA) (Jolliffe, 2002), manifold learning (Belkin and Niyogi, 2003; Coifman and Lafon, 2006), and autoencoders (Hinton and Zemel, 1993). See a comprehensive review in Bengio et al. (2013). The idea of learning data-driven representations has been widely used and successful in different applications, including genomics (Rhee et al., 2018; Chereda et al., 2019), natural language processing (Collobert et al., 2011; Devlin et al., 2019), biomedical imaging analysis (Chung and Weng, 2017; Kim et al., 2020), and computer vision (Caron et al., 2020; Jing and Tian, 2020).

In recent years, self-supervised representation learning, a popular and successful method, has been introduced to learn low-dimensional representations from unlabeled data (Hjelm et al., 2018; Chen et al., 2020b; He et al., 2020; Grill et al., 2020; Tian et al., 2020a; Chen and He, 2021; Zbontar et al., 2021). Unlike unsupervised techniques, the data representations are trained by the pseudo labels automatically generated from the unlabeled data set. Data augmentation is perhaps one of the most commonly-used ways to generate pseudo labels in self-supervised learning, such as image flipping, rotation, colorization, and cropping (Gidaris et al., 2018; Shorten and Khoshgoftaar, 2019). With augmented data, the self-supervised learning methods aim to preserve similarity between augmented data of the same sample.

The resulting data representations can improve existing statistical and machine learning methods to achieve state-of-art performance in many applications (Chen et al., 2020b; Grill et al., 2020; Tian et al., 2020a; Zbontar et al., 2021).

Despite the exciting empirical performance, there is still little understanding of how self-supervised representation learning and data augmentation works. Why can the data representations learned from the augmented data improve downstream analysis on labeled data? What structure information does self-supervised learning exploit from augmented data? Therefore, there is a clear need to develop a rigorous statistical framework and method to characterize the role of data augmentation and study how augmented data can lead to useful data representations for downstream analysis. In addition, most existing self-supervised representation learning methods mainly focus on capturing the information of augmented data alone, that is, the data representations of augmented data should be similar. A rich source of information often neglected by current self-supervised learning is the data's low dimensional structure, which has been explicitly exploited by many classical representation learning methods, like principal component analysis and manifold learning. One may wonder if we could combine the information in augmented data and low dimensional structure to learn data representations better. We show this is feasible in this paper.

Since the introduction of self-supervised learning, recent works have tried to theoretically understand why the learned data representation from augmented data can help improve the downstream analysis (Arora et al., 2019; Tsai et al., 2020; Wei et al., 2020; Tian et al., 2020b; Tosh et al., 2021; Wen and Li, 2021; HaoChen et al., 2021; Wang, 2022; Wen and Li, 2022; Balestriero and LeCun, 2022). Most of these theoretical works focus on the setting where the special conditional independence structure for the augmented data is assumed. For example, Arora et al. (2019) assumes the augmented data of the same sample is drawn from a conditional distribution of a discrete latent variable. Wang (2022) and Wen and Li (2021) assume the linear latent factor model for the augmented data. Beyond conditional independence structure, HaoChen et al. (2021) and Balestriero and LeCun (2022) also study the contrastive methods from a spectral graph angle. Although the existing results can provide insights into how self-supervised representation learning methods work, some assumptions,

like the linear latent factor model, could be very restrictive in many applications, and there is a lack of understanding of the role of low dimensional structure in self-supervised learning and data augmentation. Motivated by these challenges, we introduce a new framework for self-supervised learning on a low-dimensional product manifold.

1.2 A Manifold Model for Data Augmentation

The high-dimensional data naturally arise in a wide range of applications, including computer vision and genetics. Despite the high dimensionality of conventional representation, there is strong empirical evidence that the data is highly concentrated in a low-dimensional manifold in these applications. For example, a recent study in (Pope et al., 2021) suggests that the intrinsic dimensions of images in dataset ImageNet and CIFAR-10 are less than 45 and 30. Motivated by this observation, we assume the observed data (before and after data augmentation) lie in a d-dimensional manifold $\mathcal{M} \subset \mathbb{R}^D$ in this paper.

Suppose we observe a data set of m samples, $\{X_1, \ldots, X_m\} \subset \mathcal{M}$, and apply a stochastic data augmentation transformation \mathcal{T} to obtain a multi-view data set $(X_{i,1}, \ldots, X_{i,n})$, $i = 1, \ldots, m$, where n different augmented data of each sample are obtained by applying data augmentation transformation n times. The augmented data transformation includes flipping, rotation, colorization, and scaling (Shorten and Khoshgoftaar, 2019). To model the transformation, we assume the manifold \mathcal{M} is an isometric embedding of a product manifold

$$\mathcal{M} = T(\mathcal{N}_s \times \mathcal{N}_v),\tag{1}$$

where T is an isometry and \mathcal{N}_s , \mathcal{N}_v are two no-boundary manifolds with dimensions d_s and d_v such that $d = d_s + d_v$. Here, \mathcal{N}_s represents the structure of interest and \mathcal{N}_v corresponds to irrelevant nuisance structures resulting from data augmentation. Given the product manifold assumption, we consider the following way to generate the multi-view augmented data

$$\phi_1, \ldots, \phi_m \overset{i.i.d.}{\sim} f_s(\phi)$$
 and $\psi_{i,1}, \ldots, \psi_{i,n} \overset{i.i.d.}{\sim} f_v(\psi|\phi_i),$

where $f_s(\phi)$ is some conditional probability density function defined on \mathcal{N}_s and $f_v(\psi|\phi_i)$ is some probability density function defined on \mathcal{N}_v . Our observed augmented data is $X_{i,j}$

 $T(\phi_i, \psi_{i,j})$ for i = 1, ..., m and j = 1, ..., n. Similar models are also considered in Berry and Harlim (2018); Lederman and Talmon (2018); Talmon and Wu (2019); Salhov et al. (2020); Lindenbaum et al. (2020), but their sampling processes are different from our model. This model indicates that each sample's augmented data lies in a manifold \mathcal{M} 's fiber

$$X_{i,1},\ldots,X_{i,n}\in\mathcal{M}(\phi_i),$$

where $\mathcal{M}(\phi) = \{x \in \mathcal{M} : x = T(\phi, \psi), \psi \in \mathcal{N}_v\}$. The elements within the same fiber are equivalent up to some data augmentation transformation.

Given the data augmentation model, what are the desired data representations? Here, the data representation is defined as a map $\Theta : \mathcal{M} \to \mathbb{R}^N$.

• Augmentation invariant Similar to other self-supervised learning methods, the desired data representation should preserve similarity between augmented data of the same sample since it is usually believed that data augmentation only perturbs irrelevant information (Chan et al., 2021). Putting mathematically, the map Θ is invariant to data augmentation

$$\Theta(x) = \Theta(\tilde{x}), \quad \text{if} \quad x, \tilde{x} \in \mathcal{M}(\phi).$$

• Local similarity As the data lie on a low-dimensional manifold, the desired data representations should be able to capture the intrinsic geometric structure and preserve the local information. More concretely, the map Θ should map similar samples to similar data representations, that is,

$$\phi_x \approx \phi_{\tilde{x}} \qquad \Leftrightarrow \qquad \Theta(x) \approx \Theta(\tilde{x}), \qquad x \in \mathcal{M}(\phi_x), \ \tilde{x} \in \mathcal{M}(\phi_{\tilde{x}}).$$

These two good properties make one wonder if such an ideal map exists and, if so, how we should find it based on the augmented data $(X_{i,1}, \ldots, X_{i,n})$, $i = 1, \ldots, m$.

1.3 A Peek at Augmentation Invariant Manifold Learning

This paper's primary goal is to introduce a new representation learning method for the augmented data, called augmentation invariant manifold learning. The new framework is

simple as it shares a similar procedure with classical manifold learning methods, Laplacian eigenmaps (Belkin and Niyogi, 2003), and diffusion maps (Coifman and Lafon, 2006). The main difference from these two classical manifold learning methods is that augmentation invariant manifold learning integrates the kernels between any pair of augmented data to evaluate the similarity between two samples

$$W_{i_1,i_2} = \frac{1}{n^2} \sum_{j_1,j_2=1}^{n} \exp\left(-\frac{\|X_{i_1,j_1} - X_{i_2,j_2}\|^2}{t}\right),$$

where t > 0. Our investigation shows that, with this simple modification, augmentation invariant manifold learning can recover the eigenvalues and eigenfunctions of the Laplace-Beltrami operator on \mathcal{N}_s instead of \mathcal{M} . Therefore, the data representation learned from augmentation invariant manifold learning 1) is invariant to data augmentation and 2) can capture the intrinsic geometric structures of the underlying manifold.

To better illustrate the idea, we consider a simple example where $\mathcal{N}_s = \mathcal{N}_v = S^1$ where S^1 is a circle, and $\mathcal{M} = S^1 \times S^1$ is a torus in 3 dimensional space $x = (x_1, x_2, x_3)$ such that $x_1 = (10 + 5\cos\phi)\cos\psi$, $x_2 = (10 + 5\cos\phi)\sin\psi$, and $x_3 = 5\sin\phi$. We choose m = 400 and n = 3 in the augmented data. If we only consider the first two eigenvectors in augmentation invariant Laplacian eigenmaps as our data representation, Figure 1 shows the plots of representations colored by the value of ϕ and ψ . The data representation from augmentation invariant Laplacian eigenmaps can capture the information on \mathcal{N}_s very well and is invariant to different ψ 's choices.

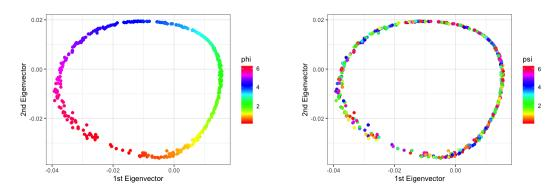


Figure 1: Plots of new data representation colored by the value of ϕ (left) and ψ (right).

The new data representation is invariant to data augmentation, but can it help improve

downstream analyses? Our analysis shows that the new data representation can lead to more powerful k-nearest neighbor (k-NN) classifier if we further assume $\gamma(x) = \gamma(\tilde{x})$ for any $x, \tilde{x} \in \mathcal{M}(\phi)$, where $\gamma(x) = \mathbb{P}(Y = 1|X = x)$ is the regression function. Specifically, when we compare the original X and new data representation $\Theta(X)$, the excess risk of misclassification error of k-NN can be improved by

$$s^{-\alpha(1+\beta)/(2\alpha+d)} \Rightarrow s^{-\alpha(1+\beta)/(2\alpha+d_s)},$$

where s is the sample size in downstream analysis, α and β are the smoothness of the regression function and parameter for the Tsybakov margin condition, and d and d_s are the dimensions of \mathcal{M} and \mathcal{N}_s . The intuitive explanation behind this improvement is that points in the neighborhood defined by $\Theta(X)$ have more similar values in ϕ than in the neighborhood defined by X. In Figure 2, we illustrate this intuition by comparing the neighborhood defined by different representations in previous torus example. The results here also suggest that a more complex data augmentation (larger d_v and thus smaller d_s) can lead to more improvement in the downstream analysis, which is consistent with the empirical observation in Chen et al. (2020b) and our numerical experiments in Section 5.

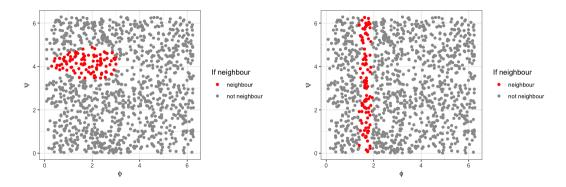


Figure 2: Neighborhood defined by X (left) and new data representation $\Theta(X)$ (right).

Despite the guaranteed efficiency, the above formulation of augmentation invariant manifold learning is computationally expensive on large data sets because of $O(m^2)$ computational complexity and poses practical challenges in generalizing the augmentation invariant representation to new points. To address these challenges, we parameterize the data representation and reformulate the augmentation invariant manifold learning as a stochastic

optimization problem. Specifically, if we parameterize the data representation maps as Θ_{β} where $\beta \in \mathcal{B}$, e.g., a deep neural network encoder, the stochastic optimization algorithm can minimize the following objective function on each minibatch $\mathcal{S} \subset \{1, \ldots, m\}$

$$\hat{\ell}(\beta) := \underbrace{\sum_{i \in \mathcal{S}} W_{i,\pi(i)} \|\Theta_{\beta}(X_i') - \Theta_{\beta}(X_{\pi(i)}'')\|^2}_{\text{unsupervised signal}} + \underbrace{\lambda_1 \sum_{i \in \mathcal{S}} \|\Theta_{\beta}(X_i') - \Theta_{\beta}(X_i'')\|^2}_{\text{self-supervised signal}} + \underbrace{\lambda_2 \mathcal{R}(\Theta_{\beta})}_{\text{regularization}},$$

where X'_i and X''_i are two independent augmented copies of X_i , π is a random permutation of S such that $\pi(i)$ is matched with i, $W_{i,\pi(i)}$ is the weight between X'_i and $X''_{\pi(i)}$, $\mathcal{R}(\Theta_\beta)$ is the regularization term, and λ_1, λ_2 are tuning parameters. Unlike existing self-supervised representation learning methods, the new loss function keeps the local similarity between negative data pairs and adds a regularization term to avoid dimensional collapse. The reformulation of augmentation invariant manifold learning allows the generalization of the representation to the new points in a constant time and improves the computational complexity to O(m).

1.4 Contributions and Comparisons with Existing Works

In this section, we summarize the contributions of this paper and compare them with the literature.

1. Pre-training the deep neural network on augmented data has been one of the most popular approaches to learning representation in computer vision (Zhang et al., 2016; Pathak et al., 2017; Gidaris et al., 2018; He et al., 2020; Chen and He, 2021). Despite the popularity, most, if not all, methods lack any explicit theoretical guarantees, especially under a general nonlinear setting. One of the major difficulties is the need for a suitable model that can characterize the invariant property of augmented data in a general way and also allow convenient theoretical analysis. To overcome this challenge, we adopt a product manifold model to capture the observed data's low-dimensional and invariant structure. Unlike existing theoretical frameworks (Arora et al., 2019; Wei et al., 2020; Tian et al., 2020b; HaoChen et al., 2021; Wang, 2022; Wen and Li, 2022; Balestriero and LeCun, 2022), this general and nonlinear model can offer a natural way

- to model the data augmentation transformation and decompose the observed data into the data-augmentation invariant and irrelevant nuisance structure.
- 2. Building on the product manifold model, we introduce a new self-supervised representation learning method called augmentation invariant manifold learning. Interestingly, the investigation shows that preserving the similarity between augmented data is equivalent to integrating the kernels between any pair of augmented data in manifold learning. Because of this observation, the augmentation invariant manifold learning method has two ways of formulations: one shares a similar procedure with the classical manifold learning method but is equipped with an integrated kernel; the other is cast as a stochastic optimization problem like existing self-supervised learning methods but keeps the local similarity of negative pairs. Compared with existing self-supervised learning methods (Chen et al., 2020b; Grill et al., 2020; Chen and He, 2021; Zbontar et al., 2021), the new method's manifold learning formulation allows for the exploration of the low-dimensional structure of data and the characterization of explicit asymptotic property, providing theoretical guarantees. Unlike classical manifold learning methods (Tenenbaum et al., 2000; Donoho and Grimes, 2003; Belkin and Niyogi, 2003; Coifman and Lafon, 2006), the new method can capture augmentation invariant structure of observed data and has a generalizable and computationally efficient algorithm.
- 3. As mentioned above, this paper establishes the connection between classical manifold learning and self-supervised learning methods. This new connection allows the borrowing of the technical tools in the manifold learning field to study the theoretical properties of self-supervised learning. Besides applying these powerful tools, we also need to address new challenges in studying the theoretical properties of augmentation invariant manifold learning. In particular, the integrated kernel between augmented data is not a determined kernel of observed data but a randomized kernel of latent variables, so we need to develop a new perturbation analysis for the randomized kernel. In addition, the representation resulting from manifold learning is mainly used for data visualization or clustering in the literature, while its performance in classification is largely unknown. By addressing these challenges, we establish the convergence of

the new method and theoretically characterize how the resulting data representation can improve the k-NN classifier. Given the product manifold model and the newly established connection between augmentation invariant representation and kernel integration, these theoretical results are somewhat expected. However, these new results can provide new insight into the role of data augmentation in self-supervised learning, showing how augmented data can help better reduce dimensionality nonlinearly (or compress the nuisance information) and why the augmentation invariant representation can lead to the improvement in downstream analysis.

2 Augmentation Invariant Manifold Learning

2.1 Classical Manifold Learning

Several different nonlinear methods are proposed in the literature to extract features from the data lying on a low-dimensional manifold, including Isomap (Tenenbaum et al., 2000), locally linear embedding (LLE) (Roweis and Saul, 2000), maximum variance unfolding (Weinberger and Saul, 2006), Hessian maps (Donoho and Grimes, 2003), Laplacian eigenmaps (Belkin and Niyogi, 2003), local tangent space alignment (Zhang and Zha, 2004), diffusion maps (Coifman and Lafon, 2006), and vector diffusion map (Singer and Wu, 2012). Most manifold learning algorithms explore the locally linear structure of the underlying manifold. In particular, the spectral graph-based method, such as Laplacian eigenmaps and diffusion maps, is one of the most popular strategies, which constructs a graph by connecting close points and then using the eigenvectors of graph Laplacian as data representation.

Before introducing the new method, we briefly review how Laplacian eigenmaps was developed. See more details in Belkin and Niyogi (2003). Suppose $\theta : \mathcal{M} \to \mathbb{R}$ is a twice differentiable map, which could be one coordinate of data representation Θ . If we aim to find a map that can preserve the local similarity of nearby points, i.e., $\theta(x) \approx \theta(\tilde{x})$ when $x \approx \tilde{x}$, we can consider the following optimization problem for Dirichlet energy

$$\min_{\|\theta\|_{L^2(\mathcal{M})} = 1} \int_{\mathcal{M}} \|\nabla \theta(x)\|^2 dx,\tag{2}$$

where dx is with respect to the Riemannian volume form of \mathcal{M} . Here, $\|\nabla \theta(x)\|$ is used to characterize the distortion of θ in the local region. By Stokes' theorem, this is equivalent to the following optimization problem

$$\min_{\|\theta\|_{L^2(\mathcal{M})}=1} \int_{\mathcal{M}} \mathcal{L}(\theta)\theta(x)dx,$$

where \mathcal{L} is the Laplace-Beltrami operator on \mathcal{M} . Therefore, the solution for the optimization problem in (2) for Dirichlet energy is the eigenfunctions of the Laplace-Beltrami operator, which can be used as data representation Θ .

In practice, we only observe a collection of points X_1, \ldots, X_m randomly drawn from the manifold \mathcal{M} instead of knowing the manifold \mathcal{M} exactly. We can discretize the continuous map θ as $\vec{\theta} = (\theta_1, \ldots, \theta_m) = (\theta(X_1), \ldots, \theta(X_m))$ and consider a discrete version of Dirichlet energy in (2)

$$\min_{\theta_1,\dots,\theta_m:\sum_i \theta_i^2 = 1} \frac{1}{2} \sum_{i_1,i_2=1}^m W_{i_1,i_2} (\theta_{i_1} - \theta_{i_2})^2,$$

where W_{i_1,i_2} is the weight of the edge connecting X_{i_1} and X_{i_2} . The introduction of weight allows to only keep similarity between $\theta(X_{i_1})$ and $\theta(X_{i_2})$ when X_{i_1} and X_{i_2} are close, mimicking the $\|\nabla \theta(x)\|^2$ in Dirichlet energy. See more discussions on the connection between continuous and discrete versions of Dirichlet energy in García Trillos et al. (2020). There are several different ways to choose the weights W_{i_1,i_2} . For example, Laplacian eigenmaps adopts the following weight

$$W_{i_1,i_2} = \frac{h_t(\|X_{i_1} - X_{i_2}\|)}{\sqrt{\sum_{i_3=1}^m h_t(\|X_{i_1} - X_{i_3}\|)} \sqrt{\sum_{i_3=1}^m h_t(\|X_{i_2} - X_{i_3}\|)}}$$

where $h_t(z) = \exp(z^2/t)$. Given the weight matrix W, we introduce the graph Laplacian L = D - W, where D is the degree matrix of W, that is, D is a diagonal matrix such that $D_{i,i} = \sum_{i'=1}^{m} W_{i,i'}$. Since the graph Laplacian L converges to the Laplace-Beltrami operator \mathcal{L} (Belkin and Niyogi, 2008), it is sufficient to find the eigenvectors of L to estimate the eigenfunctions of Laplace-Beltrami operator \mathcal{L} . Thus, the eigenvectors of L can form the data representation at $\{X_1, \ldots, X_m\}$. The data representation resulting from L's eigenvectors can capture the intrinsic geometric structures of \mathcal{M} but is not augmentation invariant.

2.2 Augmentation Invariant Manifold Learning

Besides low-dimensional manifold assumption, we have extra information on which two data points are equivalent in the augmented data. How shall we incorporate such information to find an augmentation invariant data representation? We still consider the optimization problem for Dirichlet energy, but need to add a constraint for augmented data

$$\min_{\|\theta\|_{L^2(\mathcal{M})} = 1} \int_{\mathcal{M}} \|\nabla \theta(x)\|^2 dx, \quad \text{s.t.} \quad \theta(x) = \theta(\tilde{x}), \quad \text{if} \quad x, \tilde{x} \in \mathcal{M}(\phi). \tag{3}$$

The constraint requires that θ has the same value on $\mathcal{M}(\phi)$ for each ϕ so that we can write any $\theta(x)$ satisfying this constraint as $\theta(x) = \tilde{\theta}(\phi)$ for some function $\tilde{\theta}$ defined on \mathcal{N}_s . Therefore, the above optimization problem can be reformulated as

$$\min_{\|\tilde{\theta}\|_{L^2(\mathcal{N}_s)}=1} \int_{\mathcal{N}_s} \|\nabla \tilde{\theta}(\phi)\|^2 d\phi.$$

By Stokes' theorem again, the solution in the above optimization problem is the eigenfunctions of Laplace Beltrami operator $\mathcal{L}_{\mathcal{N}_s}$ on \mathcal{N}_s , which are augmentation invariant.

To estimate these eigenfunctions from the observed data, we can still consider the similar discrete version of Dirichlet energy in (3)

$$\min_{\sum_{i,j}\theta_{i,j}^2=1} \frac{1}{2} \sum_{i_1,i_2=1}^m \sum_{j_1,j_2=1}^n W_{i_1,j_1,i_2,j_2} (\theta_{i_1,j_1} - \theta_{i_2,j_2})^2, \quad \text{s.t. } \theta_{i,1} = \dots = \theta_{i,n}, i = 1,\dots, m, \quad (4)$$

where W_{i_1,j_1,i_2,j_2} is the weight of the edge connecting X_{i_1,j_1} and X_{i_2,j_2} and $\theta_{i,j} = \theta(X_{i,j})$. If we write $\theta_i = \theta_{i,1} = \ldots = \theta_{i,n}$, the above optimization problem can be reformulated as the following equivalent problem

$$\min_{\theta_1,\dots,\theta_m:\sum_i \theta_i^2=1} \frac{1}{2} \sum_{i_1,i_2=1}^m W_{i_1,i_2} (\theta_{i_1} - \theta_{i_2})^2, \quad \text{where} \quad W_{i_1,i_2} = \sum_{j_1,j_2=1}^n W_{i_1,j_1,i_2,j_2}.$$

The new optimization problem suggests that finding augmentation invariant representation is equivalent to integrating the kernels between augmented data. Compared with the classical spectral graph-based method, the main difference is that the weights between all possible augmented data of two samples are combined into a single weight. Integrating several kernels/weights is also used in solving sensor fusion problems (Gustafsson, 2010; Lahat et al., 2015), which aims to extract common information from several different sensors (Lederman

and Talmon, 2018; Talmon and Wu, 2019; Lindenbaum et al., 2020). In the sensor fusion problem, the data from different sensors are usually from different spaces and thus not comparable, so only the kernel for the data from the same sensor(view) is considered. Unlike methods designed for sensor fusion problems, we evaluate the weights on all augmented data pairs of two samples because the augmented data lie on the same manifold \mathcal{M} .

Algorithm 1 Augmentation Invariant Laplacian Eigenmaps

Input: A set of augmented data: $(X_{i,1},\ldots,X_{i,n}), i=1,\ldots,m$.

Step 1: Calculate the weights between samples

$$W_{i_1,i_2} = \frac{1}{n^2} \sum_{\substack{i_1,i_2=1\\t}}^{n} \exp\left(-\frac{\|X_{i_1,j_1} - X_{i_2,j_2}\|^2}{t}\right), \quad i_1,i_2 = 1,\dots,m.$$

Step 2: Find the Laplacian matrix L = D - W where D is a diagonal degree matrix of W, i.e., $D_{i,i} = \sum_{j} W_{i,j}$.

Step 3: Find the first N eigenvectors $\vec{\eta}_1, \dots, \vec{\eta}_N$ for the generalized eigenvector problem

$$L\vec{\eta} = \lambda D\vec{\eta}.$$

Output: The representation for each sample: $(X_{i,1}, \ldots, X_{i,n}) \to (\eta_{1,i}, \ldots, \eta_{N,i})$

To find the data representation, we can apply the idea of integrating weights to most spectral graph-based methods, such as Laplacian eigenmaps and diffusion maps. For example, Algorithm 1 is the augmentation invariant Laplacian eigenmaps method, combining the weights on all augmented data pairs of two samples. Algorithm 3 in Appendix A is the augmentation invariant version of diffusion maps. It is worth noting that the data representations returned by Algorithms 1 and 3 are only at $(X_{i,1}, \ldots, X_{i,n})$, $i = 1, \ldots, m$, and computational complexity is $O(m^2)$. In Section 4, we will develop a more computationally efficient and generalizable version of Algorithm 1.

2.3 Convergence Analysis

In this section, we show that the empirical data representation in Algorithm 1 converges to the eigenfunctions of Laplace Beltrami operator \mathcal{L}_{ϕ} on \mathcal{N}_{s} . To study the theoretical properties, we must define the point cloud operators in Algorithm 1 carefully. Specifically, given $\phi \in \mathcal{N}_{s}$, we write

$$W_n(\phi_i, \phi_{i'}) = \frac{1}{n^2} \sum_{j,j'=1}^n \exp\left(-\frac{\|X_{i,j} - X_{i',j'}\|^2}{t}\right)$$

and

$$W_n(\phi_i, \phi) = \frac{1}{n} \sum_{j=1}^n \int_{\mathcal{M}(\phi)} \exp\left(-\frac{\|X_{i,j} - x\|^2}{t}\right) f_v(x|\phi) dx.$$

The point cloud operator in Algorithm 1 is defined as

$$L_{m,n}^{t}g(\phi) = \frac{1}{m} \sum_{i=1}^{m} \frac{1}{t} \frac{W_{n}(\phi_{i}, \phi)}{\sqrt{D_{m,n}^{t}(\phi)} \sqrt{D_{m,n}^{t}(\phi_{i})}} (g(\phi) - g(\phi_{i})),$$

where $g(\phi)$ is a function defined on \mathcal{N}_s , and $D_{m,n}^t(\phi)$ and $D_{m,n}^t(\phi_i)$ are

$$D_{m,n}^t(\phi) = \frac{1}{m} \sum_{i=1}^m W_n(\phi_i, \phi)$$
 and $D_{m,n}^t(\phi_i) = \frac{1}{m} \sum_{i'=1}^m W_n(\phi_i, \phi_{i'}).$

The following theorem shows that the point cloud operator converges to the weighted Laplace Beltrami operator on \mathcal{N}_s so that the data representation in Algorithm 1 are eigenvectors of the Laplace Beltrami operator.

Theorem 1. Suppose that $f_v(\psi|\phi)$ is uniform distribution on $\mathcal{M}(\phi)$ for any ϕ , there exists a constant κ such that $1/\kappa < f_s(\phi) < \kappa$, and $f_s(\phi)$ is twice differentiable. If we choose $t = m^{-1/(d+4)}$, then

$$\lim_{m \to \infty} L_{m,n}^t g(\phi) = \frac{1}{2} \mathcal{L}_{\mathcal{N}_s, f_s} g(\phi),$$

where $\mathcal{L}_{\mathcal{N}_s,f_s}$ is weighted Laplace Beltrami operator $\mathcal{L}_{\mathcal{N}_s,f_s}g(\phi) = f_s^{-1}(\phi)\operatorname{div}(f_s(\phi)\nabla_{\mathcal{N}_s}g(\phi))$ and the limit is taken in probability. In particular, if f_s is uniform distribution on \mathcal{N}_s , we have

$$\lim_{m \to \infty} L_{m,n}^t g(\phi) = \frac{1}{2} \mathcal{L}_{\mathcal{N}_s} g(\phi),$$

where $\mathcal{L}_{\mathcal{N}_s}$ is Laplace Beltrami operator on \mathcal{N}_s .

This theorem suggests that the operator in Algorithm 1 converges to the weighted Laplace Beltrami operator on \mathcal{N}_s . Instead of \mathcal{M} , the eigenvectors are defined on \mathcal{N}_s so that they are augmentation invariant. The intuition behind the results is that the weight in Algorithm 1 uses a randomized kernel defined on \mathcal{N}_s , and the expectation of the randomized kernel is

$$\mathbb{E}(W_{i_1,i_2}) = \frac{1}{\operatorname{Vol}^2 \mathcal{N}_v} \int_{\mathcal{M}(\phi_1)} \int_{\mathcal{M}(\phi_2)} \exp\left(\frac{\|x - y\|^2}{t}\right) dx dy,$$

while the classical manifold learning uses a deterministic kernel to evaluate weight. We can also show similar results for augmentation invariant diffusion maps in Algorithm 3 (see Theorem 5). Besides the point convergence presented in Theorem 1, we also provide a spectral convergence of Algorithm 3 in the L^{∞} sense in Theorem 3. Also, see the spectral convergence in the L^2 sense in a recent paper (Wang, 2023).

3 Benefits for Downstream Analysis

The previous section shows that Algorithms 1 and 3 can find augmentation invariant representation when integrating information between augmented data. One may wonder whether the new data representation can help improve downstream analysis. If yes, to what extent can the new data representation improve the downstream analysis? To answer these questions, we study how the new data representation help improve one of the most popular classification methods: the k-nearest neighbor (k-NN) classifier (Fix, 1985; Altman, 1992; Biau and Devroye, 2015).

To be specific, suppose we observe a collection of data $(X_1, Y_1), \ldots, (X_s, Y_s)$ in the downstream task such that $X_1, \ldots, X_s \in \mathcal{M}$ and $Y_1, \ldots, Y_s \in \{-1, 1\}$. The goal is to build a classifier $h : \mathcal{M} \to \{-1, 1\}$ to predict the label Y for any given input X. The high-level idea in k-NN is that the majority vote of k-nearest neighbor is the predicted label. Specifically, the k-NN classifier is defined as the following:

$$\hat{h}_X(x) = \begin{cases} 1, & \sum_{i=1}^k \mathbf{I}(Y_{(i)} = 1) > k/2 \\ -1, & \text{otherwise} \end{cases},$$

where $(X_{(1)}, Y_{(1)}), \ldots, (X_{(s)}, Y_{(s)})$ is a permutation of $(X_1, Y_1), \ldots, (X_s, Y_s)$ such that $||X_{(1)} - X_{(s)}|| \leq C_s$

 $x \| \leq \ldots \leq \|X_{(s)} - x\|$. For simplicity, we always use Euclidean distance $\|\cdot\|$ here. We can define the k-NN classifier $\hat{h}_{\Theta(X)}(x)$ similarly when we adopt data representation $\Theta(X)$. Unlike $\hat{h}_X(x)$, the k nearest neighbors in $\hat{h}_{\Theta(X)}(x)$ is defined by a permutation of $\Theta(X_1), \ldots, \Theta(X_s)$ rather than the original data, that is, $\|\Theta(X_{(1)}) - \Theta(x)\| \leq \ldots \leq \|\Theta(X_{(s)}) - \Theta(x)\|$. The goal of this section is to compare the performance of $\hat{h}_{\Theta(X)}(x)$ and $\hat{h}_X(x)$.

3.1 Infinite Samples

To study the effect of new data representation, we consider the ideal case that infinite samples are observed in the augmentation invariant manifold learning stage, that is, $m, n = \infty$. In other words, we know exactly the Laplace Beltrami operator on \mathcal{N}_s and its eigenfunctions. Specifically, we consider two types of data representations returned by Algorithms 1 and 3 in this section

$$\Theta_1(x) = (\eta_1(\phi), \dots, \eta_N(\phi))$$
 and $\Theta_2(x) = (e^{-l\lambda_1}\eta_1(\phi), \dots, e^{-l\lambda_N}\eta_N(\phi)),$

where $x = T(\phi, \psi)$, $\eta_1(\phi)$,..., $\eta_N(\phi)$ are the first N eigenfunctions of $\mathcal{L}_{\mathcal{N}_s}$, and $0 = \lambda_0 < \lambda_1 \le \ldots \le \lambda_N$ are corresponding eigenvalues. $\Theta_1(x)$ and $\Theta_2(x)$ can be recovered by Algorithms 1 and 3, respectively, and the exponential weights can make $\Theta_2(x)$ approximately preserve the metric on the manifold (Portegies, 2016). To compare $\hat{h}_X(x)$, $\hat{h}_{\Theta_1(X)}(x)$, and $\hat{h}_{\Theta_2(X)}(x)$, we consider the excess risk of misclassification error as our performance measure

$$r(\hat{h}) = \mathbb{E}\left(\mathbb{P}(Y \neq \hat{h}(X))\right) - \mathbb{P}(Y \neq h^*(X)),$$

where \hat{h} is a classifier estimated from the data and h^* is the optimal Bayes classification rule. To characterize the theoretical properties of k-NN, we consider the following assumptions:

Assumption 1. It holds that

1. Let $\gamma(x) = \mathbb{P}(Y = 1|X = x)$ be the regression function. We assume

$$\gamma(x) = \gamma(\tilde{x}), \quad \text{if} \quad x, \tilde{x} \in \mathcal{M}(\phi).$$

In other words, there exists a function $\tilde{\gamma}$ on \mathcal{N}_s such that $\gamma(x) = \gamma(T(\phi, \psi)) = \tilde{\gamma}(\phi)$;

- 2. $\tilde{\gamma}(\phi)$ is α -Hölder continuous in ϕ , i.e., $|\tilde{\gamma}(\phi) \tilde{\gamma}(\phi')| \leq Ld_{\mathcal{N}_s}(\phi, \phi')^{\alpha}$, where $\phi, \phi' \in \mathcal{N}_s$;
- 3. The distribution of X satisfies β -marginal assumption on \mathcal{M} , i.e., $\mathbb{P}(0 < |\gamma(X) 1/2| \le t) \le C_0 t^{\beta}$ for some constant C_0 ;
- 4. \mathcal{M} is a compact manifold. If we write the probability density function of X as $f_{\mu}(x)$, we assume $1/\kappa \leq f_{\mu}(x) \leq \kappa$ for some $\kappa > 1$.
- 5. The volume of manifold \mathcal{M} is upper bounded by V > 0, the Ricci curvature on \mathcal{M} is bounded below by $\zeta > 0$, and the injectivity radius on \mathcal{M} is bounded below by $\iota > 0$.

The first assumption is the key assumption for data augmentation. It is usually believed that the data augmentation cannot change the label of the data (Chen et al., 2020a), so we can assume $\gamma(x)$ has the same value on $\mathcal{M}(\phi)$. The next three assumptions are standard conditions used in the theoretical investigation of k-NN classifier (Audibert and Tsybakov, 2007; Samworth, 2012; Wang, 2022), but we extend them to the manifold setting here. The last assumption is used to characterize how many eigenfunctions are needed to represent the manifold (Bates, 2014; Portegies, 2016). With these assumptions, the following theorem shows the convergence rate of excess risk in $\hat{h}_X(x)$, $\hat{h}_{\Theta_1(X)}(x)$, and $\hat{h}_{\Theta_2(X)}(x)$.

Theorem 2. Suppose the Assumption 1 holds. There exists constants l_0 and N_0 (relying on d_s , V, κ , and ι) such that if we choose $N = N_0$, $l = l_0$ in $\Theta_1(X)$ and $\Theta_2(X)$, and $k = c_0 s^{2\alpha/(2\alpha + d_s)}$ for some constant c_0 , then

$$r(\hat{h}_{\Theta_1(X)}) \leq \tilde{C}'(e^{-d_s l_0 \lambda_{N_0}} s)^{-\frac{\alpha(1+\beta)}{2\alpha+d_s}} \quad \text{and} \quad r(\hat{h}_{\Theta_2(X)}) \leq \tilde{C}' s^{-\frac{\alpha(1+\beta)}{2\alpha+d_s}},$$

where $\tilde{C}' = 3C_0(2L)^{\beta+1} \left(2^{3d_s+1}\kappa/\operatorname{Vol}\mathcal{N}_v w_{d_s}\right)^{\alpha(\beta+1)/d_s} c_0^{\alpha(\beta+1)/d_s}$. If we choose $k = c_0 s^{2\alpha/(2\alpha+d)}$ for some constant c_0 , then we have

$$r(\hat{h}_X) \le \tilde{C}s^{-\frac{\alpha(1+\beta)}{2\alpha+d}},$$

where $\tilde{C} = 3C_0(2L)^{\beta+1} (4\kappa/w_d)^{\alpha(\beta+1)/d} c_0^{\alpha(\beta+1)/d}$. Here, w_d is the volume of Euclidean ball of unit radius, and d and d_s are the dimensions of \mathcal{M} and \mathcal{N}_s .

Theorem 2 provides the upper bound for the convergence rate of $\hat{h}_X(x)$, $\hat{h}_{\Theta_1(X)}(x)$, and $\hat{h}_{\Theta_2(X)}(x)$. The rate of these upper bounds are sharp since they match the lower bounds for the flat manifold, i.e., subspace (Wang, 2022). A comparison between these convergence rates suggests the new data representation can improve the performance of k-NN, and the data representation in the diffusion map, $\Theta_2(x)$, is a better choice than $\Theta_1(x)$ because $\Theta_2(x)$ can better preserve the metric on the manifold than $\Theta_1(x)$.

3.2 Finite Samples

In the last section, we show that new data representation can improve k-NN classifier when we know $\Theta_1(x)$ and $\Theta_2(x)$ in advance. However, in practice, we still need to estimate the data representation from the unlabeled augmented data. One may naturally wonder if the data representation estimated by Algorithms 1 or 3 can still help improve k-NN classifier similarly. In this section, we show that this is possible when the sample size of the unlabeled augmented data is sufficiently large. In particular, we shall focus on augmentation invariant diffusion maps with parameter $\alpha = 1$ in Algorithm 3, that is $P^{(1)}$, since it can help recover the eigenfunctions of the Laplace Beltrami operator on \mathcal{N}_s regardless of the sampling distribution. We write the estimated data representation as

$$\hat{\Theta}_1(x) = (\hat{\eta}_{1,m,n,t}(\phi), \dots, \hat{\eta}_{N,m,n,t}(\phi))$$

and

$$\hat{\Theta}_2(x) = (e^{-l\hat{\lambda}_{1,m,n,t}} \hat{\eta}_{1,m,n,t}(\phi), \dots, e^{-l\hat{\lambda}_{N,m,n,t}} \hat{\eta}_{N,m,n,t}(\phi)),$$

where $x = T(\phi, \psi)$, $(\hat{\lambda}_{l,m,n,t}, \hat{\eta}_{l,m,n,t})$ is the estimated eigenvalue and eigenfunction by $P^{(1)}$ on m samples of n-views data. We also write the resulting k-NN classifier as $\hat{h}_{\hat{\Theta}_1(X)}(x)$ and $\hat{h}_{\hat{\Theta}_2(X)}(x)$ in this section. We need the following assumptions to study the performance of new data representation.

Assumption 2. It holds that

- 1. Suppose $f_v(\psi|\phi)$ is uniform distribution on $\mathcal{M}(\phi)$ for any ϕ ;
- 2. There exists a constant κ such that $1/\kappa < f_s(\phi) < \kappa$, and $f_s(\phi)$ is twice differentiable;

- 3. We choose $t = c_1 \left((\log m/m)^{2/(4d+13)} + (\log m/n)^{2/(2d+5)} \right)$ for some constant c_1 ;
- 4. m is larger than a constant that relies on the smallest gap between the first N+1 eigenvalues of $\mathcal{L}_{\mathcal{N}_s}$, i.e., $\min_{1\leq l\leq N} |\lambda_{l+1} \lambda_l|$, the density $f_s(\phi)$, and the volume, injectivity radius, curvature of the manifolds \mathcal{M} and \mathcal{N}_s ;
- 5. We assume $n \gg \log m$.

These assumptions are used to investigate the convergence rate of estimated eigenvalues and eigenvectors in the ℓ_{∞} norm. Similar assumptions also appear in proving the spectral convergence rate of diffusion maps (Dunson et al., 2021). In the last assumption, we assume the number of views in the randomized kernel is large enough. This assumption can be easily satisfied when we adopt the formulation in Section 4 where $n = \infty$. With these assumptions, the following proposition characterizes how fast the eigenvalues and eigenvectors estimated by $P^{(1)}$ converge to the eigenvalues and eigenfunctions of $\mathcal{L}_{\mathcal{N}_s}$.

Theorem 3. Suppose that the Assumption 2 holds. Let $(\lambda_l, \eta_l(\phi))$ be the eigenvalues and eigenfunctions of $\mathcal{L}_{\mathcal{N}_s}$ and $(\lambda_{l,m,n,t}, \vec{\eta}_{l,m,n,t})$ be the eigenvalues and eigenvectors of $(I-P^{(1)})/t$. With probability at least $1-m^{-2}$, there exist constants $c_{\kappa,l}$ such that $1/\kappa < c_{\kappa,l} < \kappa$,

$$|\lambda_l - \lambda_{l,m,n,t}| \le \tilde{C}'' \left(\left(\frac{\log m}{m} \right)^{3/(8d+26)} + \left(\frac{\log m}{n} \right)^{3/(4d+10)} \right), \qquad 1 \le l \le N,$$

and

$$|a_l c_{\kappa,l}[\vec{\eta}_{l,m,n,t}]_i - \eta_l(\phi_i)| \le \tilde{C}'' \left(\left(\frac{\log m}{m} \right)^{1/(4d+13)} + \left(\frac{\log m}{n} \right)^{1/(2d+5)} \right), \qquad 1 \le l \le N, \ 1 \le i \le m.$$

Here, \tilde{C}'' is a constant depending on c_1 , d_s , d_v , d, κ , the diameter of \mathcal{N}_s and \mathcal{M} , the volume of \mathcal{N}_s and \mathcal{N}_v , C^0 and C^2 norm of f_s , the curvature of \mathcal{N}_v and \mathcal{M} and the injectivity radius and reach of manifold \mathcal{M} .

There are two terms in the convergence rates presented in Theorem 3: the first one mainly relies on the sample size m while the second one depends on the number of views due to the randomized kernel. The first term in the convergence rate of eigenvalues is the same as the one in Dunson et al. (2021), while the first term in the convergence rate of eigenvectors is

faster because we do not need to normalize the eigenvectors. The second term is new and comes from the perturbation analysis for the randomized kernel. Although it is unknown whether these convergence rates are sharp or not in our settings, they can help characterize the convergence rate of excess risk in $\hat{h}_{\hat{\Theta}_1(X)}(x)$ and $\hat{h}_{\hat{\Theta}_2(X)}(x)$. The following theorem shows that the estimated data representations can improve the k-NN classifier if we have a large enough unlabeled augmented data set.

Theorem 4. Suppose that the Assumption 1 and 2 hold, and $\hat{\Theta}_1(x)$ and $\hat{\Theta}_2(x)$ are estimated by m samples of n-views data. If we choose l, N, and k in the same way as Theorem 2, then, with probability at least $1 - m^{-2}$,

$$r(\hat{h}_{\hat{\Theta}_1(X)}) \leq 2\tilde{C}'\kappa^{\alpha(\beta+1)}(e^{d_sl_0\lambda_{N_0}}s)^{-\frac{\alpha(\beta+1)}{2\alpha+d_s}} + \tilde{C}''''\epsilon_{m,n}^{\alpha(\beta+1)}$$

and

$$r(\hat{h}_{\hat{\Theta}_2(X)}) \leq 2\tilde{C}' \kappa^{\alpha(\beta+1)} s^{-\frac{\alpha(\beta+1)}{2\alpha+d_s}} + \tilde{C}''' \epsilon_{m,n}^{\alpha(\beta+1)},$$

where $\tilde{C}''' = 6C_0(2L)^{\beta+1}(4\kappa)^{\alpha(\beta+1)}N_0^{\alpha(\beta+1)/2}$ and

$$\epsilon_{m,n} = \tilde{C}'' \left(\left(\frac{\log m}{m} \right)^{1/(4d+13)} + \left(\frac{\log m}{n} \right)^{1/(2d+5)} \right).$$

Here, \tilde{C}' and \tilde{C}'' are the constants in Theorem 2 and 3.

Theorem 4 suggests that the estimated data representation $\hat{\Theta}_1(x)$ and $\hat{\Theta}_2(x)$ can improve k-NN similarly to $\Theta_1(x)$ and $\Theta_2(x)$ when m and n are large enough. In particular, when $m/\log m \gg s^{(4d+13)/(2\alpha+d_s)}$ and $n/\log m \gg s^{(2d+5)/(2\alpha+d_s)}$, the convergence rates in Theorem 4 are the same as in Theorem 2.

4 A Computationally Efficient Formulation

Although the method proposed in Section 2 can help find augmentation invariant data representation, they pose practical challenges in generalizability and computational efficiency when applied to large data sets. The output of Algorithms 1 and 3 are just new representations of data points in the underlying data set. Nyström extension is one commonly used

way to extend the representation to some new data point (Nyström, 1930). However, this way can be computationally expensive since the computational complexity of extending one new point is O(m). In addition, Algorithms 1 and 3 need to evaluate the pairwise distance between any augmented data, so the computation complexity is at least $O(m^2)$. Is it possible to develop a more generalizable and computationally efficient way for augmentation invariant manifold learning?

Motivated by recent works in HaoChen et al. (2021) and Balestriero and LeCun (2022), we borrow an idea from existing self-supervised learning methods. The idea is to parameterize the data representation maps and then apply stochastic optimization techniques to solve the problem. Specifically, let $\Theta_{\beta}(x) : \mathcal{M} \to \mathbb{R}^{N}$ be a map with the parameter $\beta \in \mathcal{B}$. For example, a deep neural network encoder is one of the most popular models for $\Theta_{\beta}(x)$ in self-supervised learning methods (Chen et al., 2020b; Grill et al., 2020; Chen and He, 2021; Zbontar et al., 2021). With the parameterized representation $\Theta_{\beta}(x)$, the optimization problem in (4) can be rewritten as

$$\min_{\beta \in \mathcal{B}} \frac{1}{2} \sum_{i_1, i_2 = 1}^{m} \sum_{j_1, j_2 = 1}^{n} W_{i_1, j_1, i_2, j_2} \|\Theta_{\beta}(X_{i_1, j_1}) - \Theta_{\beta}(X_{i_2, j_2})\|^2$$
s.t. $\Theta_{\beta}(X_{i, 1}) = \dots = \Theta_{\beta}(X_{i, n}), \quad 1 \le i \le m$

$$\frac{1}{n(n-1)} \sum_{i=1}^{m} \sum_{j_1 \neq j_2 = 1}^{n} \Theta_{\beta, l_1}(X_{i, j_1}) \Theta_{\beta, l_2}(X_{i, j_2}) = \delta_{l_1, l_2}, \quad 1 \le l_1, l_2 \le N$$
(5)

where $\Theta_{\beta,l}(x)$ is the *l*th component of $\Theta_{\beta}(x)$ and δ_{l_1,l_2} is the Kronecker delta, that is, $\delta_{l_1,l_2} = 1$ if $l_1 = l_2$ and $\delta_{l_1,l_2} = 0$ if $l_1 \neq l_2$. The last constraint is to enforce finding orthogonal eigenvectors. When we observe the infinite number of augmented copies of each sample, we can transform the optimization problem in (5) into the following unconstrained stochastic optimization problem

$$\min_{\beta \in \mathcal{B}} \quad \ell(\beta) := \ell_u(\beta) + \lambda_1 \ell_s(\beta) + \lambda_2 \ell_r(\beta) \tag{6}$$

where $\ell_u(\beta)$ and $\ell_s(\beta)$ can capture unsupervised and self-supervised signal

$$\ell_u(\beta) = \sum_{i_1, i_2 = 1}^m \mathbb{E}\left(W'_{i_1, i_2} \|\Theta_{\beta}(X'_{i_1}) - \Theta_{\beta}(X'_{i_2})\|^2\right), \qquad \ell_s(\beta) = \sum_{i = 1}^m \mathbb{E}\left(\|\Theta_{\beta}(X'_i) - \Theta_{\beta}(X''_i)\|^2\right),$$

and $\ell_r(\beta)$ is an penalty function to enforce the orthogonality

$$\ell_r(\beta) = \sum_{1 \le l_1 \le l_2 \le N} \mathbb{E} \left(\sum_{i=1}^m \Theta_{\beta, l_1}(X_i') \Theta_{\beta, l_2}(X_i'') - \delta_{l_1, l_2} \right)^2.$$

Here, X'_i and X''_i are independent augmented copies of X_i , W'_{i_1,i_2} is the weight between X'_{i_1} and X'_{i_2} , and the expectation is taken with respect to the random data augmentation transformation.

To solve the stochastic optimization problem in (6), we can adopt the idea in stochastic approximation, also known as stochastic gradient descent (Robbins and Monro, 1951; Wright and Recht, 2022). More concretely, given a small batch of samples $\mathcal{S} \subset \{1, \ldots, m\}$, we can consider an estimator of the loss function $\ell(\beta)$

$$\hat{\ell}(\beta) := \underbrace{\sum_{i \in \mathcal{S}} W_{i,\pi(i)} \|\Theta_{\beta}(X_i') - \Theta_{\beta}(X_{\pi(i)}'')\|^2}_{\text{unsupervised signal}} + \underbrace{\lambda_1 \sum_{i \in \mathcal{S}} \|\Theta_{\beta}(X_i') - \Theta_{\beta}(X_i'')\|^2}_{\text{self-supervised signal}} + \underbrace{\lambda_2 \mathcal{R}(\Theta_{\beta})}_{\text{regularization}}$$
(7)

We now discuss the three parts of the above estimator in detail.

• Unsupervised signal. In $\ell_u(\beta)$, we need to evaluate weights between any pairs of data points, which is the most computationally intensive part. To overcome this issue, we adopt a sub-sampling strategy to approximate the graph Laplacian part. Specifically, let X'_i and X''_i be independent augmented copies of X_i , and π be a random permutation of S where $\pi(i)$ is matched with i. If S is a random subset of $\{1, \ldots, m\}$, then we can expect

$$\frac{1}{|\mathcal{S}|} \sum_{i \in \mathcal{S}} W'_{i,\pi(i)} \|\Theta_{\beta}(X'_i) - \Theta_{\beta}(X''_{\pi(i)})\|^2 \approx \frac{1}{m^2} \sum_{i_1,i_2=1}^m \mathbb{E}\left(W'_{i_1,i_2} \|\Theta_{\beta}(X'_{i_1}) - \Theta_{\beta}(X'_{i_2})\|^2\right),$$

where $W'_{i,\pi(i)}$ is the weight between X'_i and $X''_{\pi(i)}$. Like the classical manifold learning methods, the unsupervised signal part tries to push the representations closer when the Euclidean distance between data points is small.

• Self-supervised signal. Both the constraint $\Theta_{\beta}(X_{i,1}) = \ldots = \Theta_{\beta}(X_{i,n})$ and penalty $\ell_s(\beta)$ aim to find augmentation invariant data representation. To estimate $\ell_s(\beta)$, we can consider the following approximated penalty

$$\frac{1}{|\mathcal{S}|} \sum_{i \in \mathcal{S}} \|\Theta_{\beta}(X_i') - \Theta_{\beta}(X_i'')\|^2 \approx \frac{1}{m} \sum_{i=1}^m \mathbb{E} \left(\|\Theta_{\beta}(X_i') - \Theta_{\beta}(X_i'')\|^2 \right).$$

This penalty function aims to push the augmented data of the same sample close to each other.

• Regularization. We consider another penalty function to enforce the orthogonality of Θ_{β} in an unconstrained problem

$$\mathcal{R}(\Theta_{\beta}) = \sum_{1 < l_1 < l_2 < N} \left(\sum_{i \in \mathcal{S}} \Theta_{\beta, l_1}(X_i') \Theta_{\beta, l_2}(X_i'') - \delta_{l_1, l_2} \right)^2.$$

In this way, we can force the different components of Θ_{β} to be orthogonal to each other. The regularization term is similar to the loss function in Barlow Twins (Zbontar et al., 2021).

With approximated loss function $\hat{\ell}(\beta)$, we can employ the stochastic gradient descent to minimize $\ell(\beta)$, i.e.,

$$\beta_{k+1} = \beta_k - \gamma_k \nabla \hat{\ell}(\beta),$$

where $\hat{\ell}(\beta)$ is evaluated on independent copies of the random batch and augmented data in each iteration. The loss function in (7) also allows the application of other stochastic optimization techniques, such as Adam (Kingma and Ba, 2014). The pseudocode for the computationally efficient version of augmentation invariant manifold learning is shown in Algorithm 2.

We now compare the two formulations of augmentation invariant manifold learning in Algorithms 1 and 2. Algorithm 1 can return the representation at m points in $O(m^2)$ time, while Algorithm 2 can return a generalizable continuous representation map in O(m) time. The continuous representation map returned in Algorithm 2 allows generalizing the data representation in a constant time, while the Nyström extension needs O(m) time. To apply Algorithm 2, we must carefully choose a set of tuning parameters, including batch size, encoder Θ_{β} , and tuning parameters $(t, \lambda_1, \lambda_2)$. However, Algorithm 1 only has a single tuning parameter t, which can be tuned easily. Another key difference is that finite augmented data of each sample define the objective function in Algorithm 1, but Algorithm 2 aims to minimize an objective function defined by infinite augmented copies of each sample. We leave more discussions on the two formulations in Section 5.

Algorithm 2 Augmentation Invariant Manifold Learning

Input: A set of data $\{X_1, \ldots, X_m\}$, batch size m', encoder Θ_{β} , stochastic data augmentation transformation \mathcal{T} , tuning parameters $(t, \lambda_1, \lambda_2)$.

for sampled minibatch $\{X_i : i \in \mathcal{S}\}$ do

Generate two independent augmented copies of each sample $X'_i = \mathcal{T}(X_i)$ and $X''_i = \mathcal{T}(X_i)$ for $i \in \mathcal{S}$.

Evaluate representation of each augmented sample $Z'_i = \Theta_{\beta}(X'_i)$ and $Z''_i = \Theta_{\beta}(X''_i)$ for $i \in \mathcal{S}$.

Generate random permutations π_1 and π_2 and evaluate

$$\hat{\ell}_u(\beta) = \frac{1}{2} \sum_{i \in \mathcal{S}} \left(W'_{i,\pi_1(i)} \| Z'_i - Z''_{\pi_1(i)} \|^2 + W'_{\pi_2(i),i} \| Z'_{\pi_2(i)} - Z''_i \|^2 \right).$$

Evaluate

$$\hat{\ell}_s(\beta) = \sum_{i \in \mathcal{S}} \|Z_i' - Z_i''\|^2$$
 and $\hat{\ell}_r(\beta) = \sum_{1 \le l_1 \le l_2 \le N} \left(\sum_{i \in \mathcal{S}} Z_{i,l_1}' Z_{i,l_2}'' - \delta_{l_1,l_2}\right)^2$

Update Θ_{β} to minimize $\hat{\ell}(\beta) = \hat{\ell}_u(\beta) + \lambda_1 \hat{\ell}_s(\beta) + \lambda_2 \hat{\ell}_r(\beta)$

end for

Output: Encoder Θ_{β}

We also compare the loss function in (7) with those in existing self-supervised representation data learning methods (Chen et al., 2020b; Grill et al., 2020; Zbontar et al., 2021). Most self-supervised learning methods are formulated as a stochastic optimization problem and aim to preserve the closeness between the augmented data of the same sample. There are also several key unique characteristics in our new loss function. First, the new loss function keeps the local similarity between the negative pair of data, while the existing self-supervised learning methods either ignore the negative pair (in non-contrastive methods) or push the negative pair far from each other despite their Euclidean distance (in contrastive methods). Second, the regularization part in (7) can help avoid dimensional collapse observed in some

self-supervised learning methods (Hua et al., 2021; Wen and Li, 2022). Third, the tuning parameters λ_1 and λ_2 help balance the unsupervised and self-supervised signals.

5 Numerical Experiments

In this section, we study the numerical performance of augmentation invariant manifold learning through a series of experiments. We conducted the numerical experiments on both simulated and real data sets.

5.1 Performance on Simulated Data

To simulate the data, we consider three product manifolds: the first one is the torus used in the introduction (torus), that is, $x = (x_1, x_2, x_3)$ such that $x_1 = (10 + 5\cos\phi)\cos\psi$, $x_2 = (10 + 5\cos\phi)\sin\psi$, and $x_3 = 5\sin\phi$, where $\phi, \psi \in (0, 2\pi]$; the second one is the Swiss roll in 3-dimensional space (Swiss roll 1), that is, $x = (x_1, x_2, x_3)$ such that $x_1 = \phi\cos\phi$, $x_2 = \phi\sin\phi$, and $x_3 = \psi$, where $\phi \in (1.5\pi, 4.5\pi)$ and $\psi \in (0, 10)$; the third one is the Swiss roll with changing role of ϕ and ψ (Swiss roll 2), that is, $x = (x_1, x_2, x_3)$ such that $x_1 = \psi\cos\psi$, $x_2 = \psi\sin\psi$, and $x_3 = \phi$, where $\phi \in (0, 10)$ and $\psi \in (1.5\pi, 4.5\pi)$. We follow the same procedure in Section 1.2 to generate multi-view augmented data, assuming the probability density functions $f_s(\phi)$ and $f_v(\psi|\phi)$ are uniform distribution. To recover the geometrical structure of \mathcal{N}_s , we apply three different augmentation invariant manifold learning methods: the Laplacian eigenmaps in Algorithm 1 ($\hat{\Theta}_1$), the diffusion maps in Algorithm 3 with $\alpha = 1/2$ and $\ell = 0.1(\hat{\Theta}_2)$, and the diffusion maps in Algorithm 3 with $\alpha = 1$ and $\ell = 0.1$ ($\hat{\Theta}_3$). Figure 3 summarizes the 2-dimensional embedding by applying these three methods to the three different types of manifolds. From Figure 3, it is clear that all three different methods can recover the geometrical structure of \mathcal{N}_s very well.

In the next simulation experiment, we study if the new data representation can help improve the downstream analysis. In particular, we focus on the classification on the manifold with the k-NN classifier. We consider two different product manifolds: the torus and Swiss roll 2 in the previous experiment and four data representations: the original data X and

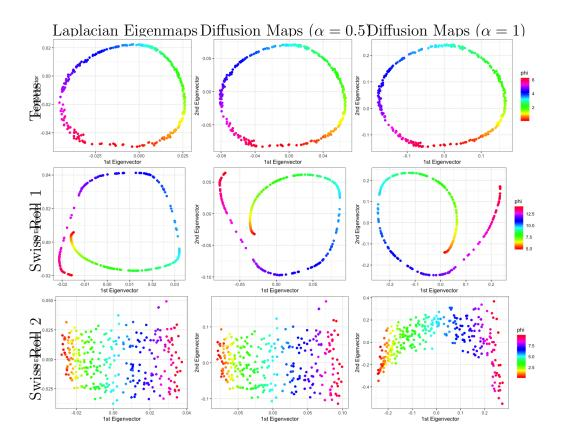


Figure 3: The embedding of three different product manifolds in \mathbb{R}^2 . Different columns corresponds to different augmentation invariant manifold learning methods. All figures are colored by ϕ .

data representations estimated by $\hat{\Theta}_1$, $\hat{\Theta}_2$, and $\hat{\Theta}_3$ in the previous experiment. To generate the label Y, we assume the regression function is $\gamma(x) = \mathbb{P}(Y = 1|X = x) = |\sin(\phi)|$ when $x \in \mathcal{M}(\phi)$. We vary the sample size of the training sets s = 50, 100, 200, and 300 and always choose the sample size in the testing set as 100. The number of views in this simulation experiment is 3, and the misclassification error is used as evaluation criteria. The results from 100 repeats of the simulation experiment are summarized in Table 1. Table 1 suggests that the new data representations can help improve k-NN, and the misclassification error is smaller when the sample size s is larger. In addition, the performance improved by three different representations are similar in Table 1.

In the last set of simulation experiments, we consider the effect of different regression functions $\gamma(x)$. Specifically, we consider a similar setting to the previous simulation experi-

Table 1: Comparisons of different data representations on k-NN when sample size s is different. The misclassification error is reported in the table. $\hat{\Theta}_1$: the augmentation invariant Laplacian eigenmaps; $\hat{\Theta}_2$: the augmentation invariant diffusion maps ($\alpha = 1/2$ and l = 0.1); $\hat{\Theta}_3$: the augmentation invariant diffusion maps ($\alpha = 1$ and l = 0.1).

Manifold	Data Representation	s = 50	s = 100	s = 200	s = 300
Torus	\hat{h}_X	0.423	0.380	0.301	0.274
	$\hat{h}_{\hat{\Theta}_1(X)}$	0.311	0.236	0.216	0.223
	$\hat{h}_{\hat{\Theta}_2(X)}$	0.306	0.232	0.218	0.221
	$\hat{h}_{\hat{\Theta}_3(X)}$	0.305	0.234	0.216	0.221
Swiss Roll	\hat{h}_X	0.437	0.438	0.435	0.440
	$\hat{h}_{\hat{\Theta}_1(X)}$	0.423	0.427	0.379	0.343
	$\hat{h}_{\hat{\Theta}_2(X)}$	0.432	0.421	0.364	0.347
	$\hat{h}_{\hat{\Theta}_3(X)}$	0.434	0.410	0.357	0.332

Table 2: Comparisons of different data representations on k-NN when the regression function $\gamma(x) = \mathbb{P}(Y = 1|X = x)$ is different. The misclassification error is reported in the table. $\hat{\Theta}_1$: the augmentation invariant Laplacian eigenmaps; $\hat{\Theta}_2$: the augmentation invariant diffusion maps ($\alpha = 1/2$ and l = 0.1); $\hat{\Theta}_3$: the augmentation invariant diffusion maps ($\alpha = 1$ and l = 0.1).

Data Representation	$\delta = 1$	$\delta = 2$	$\delta = 3$	$\delta = 4$
\hat{h}_X	0.267	0.400	0.430	0.425
$\hat{h}_{\hat{\Theta}_1(X)}$	0.208	0.226	0.242	0.280
$\hat{h}_{\hat{\Theta}_2(X)}$	0.207	0.222	0.244	0.273
$\hat{h}_{\hat{\Theta}_3(X)}$	0.211	0.223	0.243	0.275

ment. We only focus on the torus manifold with s = 300 and choose the regression function as $\gamma_{\delta}(x) = |\sin(\delta * \phi)|$ for $\delta = 1, 2, 3, 4$ when $x \in \mathcal{M}(\phi)$. When δ gets larger, the regression function becomes less smooth. We repeat the simulation 100 times and summarize the results in Table 2. Through Table 2, we can conclude that the classification problem gets

more difficult when the regression is less smooths and the new data representation resulting from augmentation invariant manifold learning can also be helpful in the non-smooth case.

5.2 Comparisons of Two Formulations

This section compares two formulations of augmentation invariant manifold learning on the MNIST data set (LeCun et al., 1998). MNIST data set includes 60000 training images and 10000 testing images. All images are 28×28 gray-scale handwritten digits ranging from 0 to 9. To apply augmentation invariant manifold learning, we consider the following data augmentation transformation: the image is first rotated in b degree, then resized to $a \times a$, and finally randomly cropped to 28×28 . Here, a is a random number drawn from $\{29, 30, 31, 32\}$, and b is a random number drawn between -10 and 10. In this experiment, we consider five augmentation invariant manifold learning methods: Algorithm 1 with n=3 and 5 and Algorithm 2 with 25, 50, and 100 epochs. In Algorithm 2, we choose a standard convolutional neural network encoder as the encoder: two consecutive convolution layers (with relu activation)+pooling layers, and a fully connected layer (LeCun et al., 2015; Goodfellow et al., 2016), and the encoder is trained by Adam optimizer.

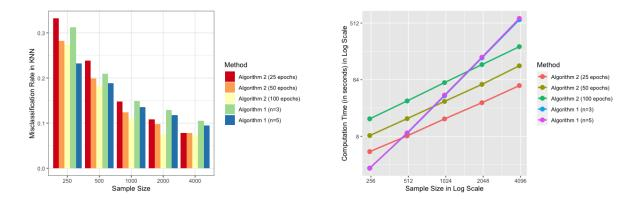


Figure 4: Comparisons of two formulations of augmentation invariant manifold learning. The left figure summarizes the misclassification rate of different methods, and the right figure reports the computation time of different methods. The estimated slopes in the right figure are: 0.87 (Algorithm 2, 25 epochs), 0.92 (Algorithm 2, 50 epochs), 0.96 (Algorithm 2, 100 epochs), 1.97 (Algorithm 1, n = 3), 1.99 (Algorithm 1, n = 5).

To compare performance, we randomly draw 250, 500, 1000, 2000, and 4000 images from the 60000 training images in the representation learning stage and randomly split them into two parts with 80% and 20% in the downstream analysis: the former part is used to train k-NN classifier, and the later part is used to evaluate misclassification error. We chose misclassification rate and computation time as our evaluation criteria in this experiment. All these methods are evaluated on the same desktop (Intel Core i7 @3.8 GHz/16GB). The results are summarized in Figure 4. From the left panel of Figure 4, two different formulations achieve similar misclassification rates, although Algorithm 2, with 100 epochs, performs best in most cases. The slight improvement in Algorithm 2 could be explained by the regularization effect of the deep neural network and the infinite augmented data of each sample in stochastic optimization. In addition, the right panel of Figure 4 suggests that Algorithm 2 is more computationally efficient and scalable than Algorithm 1. The results in Figure 4 confirm that the computation complexities of Algorithms 1 and 2 are $O(m^2)$ and O(m), respectively.

5.3 Effect of Tuning Parameters

This section studies the effect of various tuning parameters in Algorithm 2, including batch size, number of epochs, parameters $(t, \lambda_1, \lambda_2)$, the encoder's architecture, the encoder's output dimension, and the data augmentation transformation. The numerical experiments are also conducted in the MNIST data set. In the first numerical experiment, we investigate how the architecture of the encoder affects the performance of Algorithm 2. We consider three deep neural network architectures: one consecutive convolution layer (with relu activation)+pooling layer and a fully connected layer (Architecture 1), two consecutive convolution layers (with relu activation)+pooling layers and a fully connected layer (Architecture 2), three consecutive convolution layers (with relu activation)+pooling layers and a fully connected layer (Architecture 3). We draw 5000, 10000, 20000, and 40000 images from the 60000 training images to learn representation, train downstream k-NN classifier on 20% of them, and evaluate the performance on the other 20% of them. The misclassification rates are summarized in the left figure of Figure 5. The results suggest that the architecture

choices in the encoder are essential to the performance of Algorithm 2. A simple encoder cannot well approximate the eigenfunctions and a complex encoder can make training difficult. Furthermore, we also compare the performance of Architecture 2 when the dimension of the final layer is different. The results summarized in Table 4 show that a lower dimension of the encoder's output could result in reduced performance, while the encoder does not benefit from a much higher dimension of the encoder's output.

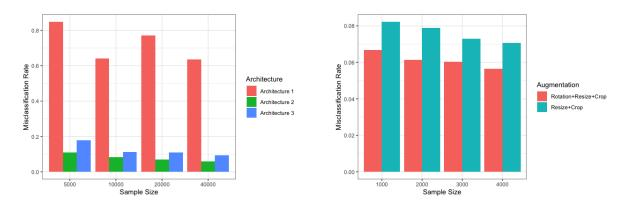


Figure 5: Effect of the encoder's architecture and data augmentation on augmentation invariant manifold learning. The left figure summarizes the misclassification rate of the downstream k-NN classifier when the encoder's architectures are different. The right figure compares the misclassification rate of the downstream k-NN classifier when different data augmentation transformations are applied.

In the next set of numerical experiments, we study the effect of tuning parameters $(t, \lambda_1, \lambda_2)$. To evaluate the effect of t, we fix all the other parameters but vary t = 0.1, 0.05, 0.01, 0.005, and 0.001. Like the last experiment, 5000, 10000, 20000, and 40000 images are selected to learn representation. 20% of them are used to train downstream k-NN classifier, and the other 20% are used to evaluate the performance. The resulting misclassification rates are summarized in Figure 8. The results show that the best choice of t depends on the sample size, and a smaller t is needed when we have a larger sample size. Furthermore, we designed a separate experiment to study the effect of λ_1 and λ_2 . In this experiment, we consider $\lambda_1 = 0.1, 1, 10, 100, 1000$ and $\lambda_2 = 0.1, 1, 10, 100, 1000$, and randomly select 10000 images to train representation learning. The misclassification rates summarized in Table 3 suggest

that Algorithm 2 can work well when λ_2 is larger than λ_1 . If λ_2 is smaller than λ_1 , the misclassification rates can be highly inflated, suggesting the necessity of strong regularization on the orthogonality of the resulting representation.

Table 3: Effect of (λ_1, λ_2) on the misclassification rate of downstream k-NN classifier.

	$\lambda_1 = 0.1$	$\lambda_1 = 1$	$\lambda_1 = 10$	$\lambda_1 = 100$	$\lambda_1 = 1000$
$\lambda_2 = 0.1$	0.870	0.897	0.903	0.899	0.892
$\lambda_2 = 1$	0.081	0.216	0.906	0.901	0.901
$\lambda_2 = 10$	0.073	0.091	0.243	0.873	0.897
$\lambda_2 = 100$	0.089	0.079	0.097	0.231	0.900
$\lambda_2 = 1000$	0.085	0.082	0.090	0.076	0.432

The next numerical experiment is designed to evaluate the effect of batch size and the number of epochs in Algorithm 2. Similar to the last experiment, 10000 images are randomly selected to learn representation, and we draw 4000 of them as training and testing sets for the downstream k-NN classifier. In Algorithm 2, we vary batch size from 50 to 400 and consider 25, 50, and 100 epochs. The resulting misclassification rates in the k-NN classifier are summarized in Table 5. From the results, it is clear that reducing the batch size and increasing the number of epochs can lead to a lower misclassification rate in the downstream k-NN classifier. This phenomenon is also consistent with the observation in Figure 4.

In the last experiment of this section, we study how different choices of data augmentation transformation in representation learning can affect the performance of the downstream k-NN classifier. Specifically, we consider two different ways of data augmentation: the first one is to resize the image to $a \times a$ and then randomly crop it to 28×28 , where a is a random number drawn from $\{29, 30, 31, 32\}$; the second one is to rotate the image in b degree and then apply the same resizing and cropping as before, where b is a random number drawn between -10 and 10. The second data argumentation is more complex than the first one. Figure 9 illustrates these two ways of data augmentation on the image of a handwritten digit. The representation is trained on 60000 unlabeled images, and the downstream k-NN classifier is trained on 1000, 2000, 3000, and 4000 labeled images. The reported misclassification rates

are summarized in the right figure of Figure 5. In Figure 5, we observe that a more complex data augmentation transformation is more helpful in downstream analysis, consistent with our previous sections' theoretical results.

5.4 Comparisons with Other Self-Supervised Learning Methods

In this section, we compare the performance of augmentation invariant manifold learning with several state-of-the-art self-supervised learning methods. Specifically, we consider four existing methods: SimCLR (Chen et al., 2020b), Barlow Twins (Zbontar et al., 2021), MoCo (He et al., 2020), and NNCLR (Dwibedi et al., 2021). We first compare these five methods on the MNIST data set. To make a fair comparison, the five methods are given the same encoder and data augmentation transformation and trained with the same batch size, the number of epochs, and the optimizer. In the downstream analysis, we consider two different classifiers: k-NN classifier and linear probing, that is, training a linear classifier on top of frozen representations. The representation learning methods are trained on 60000 unlabeled images, and the downstream classifiers are trained on 200, 400, 800, and 1600 labeled images.

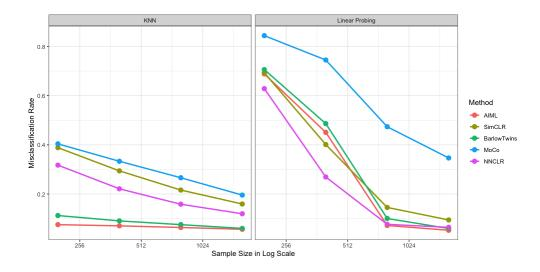


Figure 6: Comparisons of five self-supervised learning methods on MNIST data set. The left figure summarizes the misclassification rate of the downstream k-NN classifier, and the right figure shows the misclassification rate of the downstream classifier trained by linear probing.

The resulting misclassification rates are summarized in Figure 6. An interesting observation from Figure 6 is that augmentation invariant manifold learning can achieve performance similar to that of the Barlow Twins. This observation is expected as the regularization term in loss function of augmentation invariant manifold learning is similar to the loss function of Barlow Twins (compared with augmentation invariant manifold learning, it has a projection head and conducts normalization before evaluating loss function). In addition, we can also observe that augmentation invariant manifold learning and Barlow Twins can achieve better performance in the k-NN classifier. While the representation learned by NNCLR and SimCLR can better improve linear probing in the low-sample phase, augmentation invariant manifold learning and Barlow Twins can perform better in the high-sample phase.

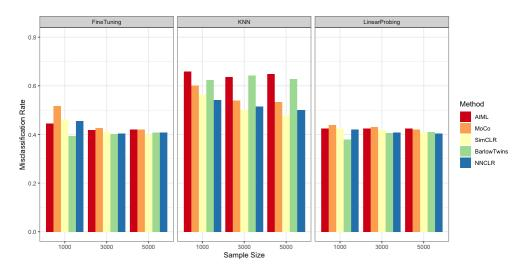


Figure 7: Comparisons of five self-supervised learning methods on STL10 data set. Left figure summarizes the misclassification rate of classifier trained by fine-tuning, middle figure presents misclassification rate of downstream k-NN classifier, and right figure shows the misclassification rate of downstream classifier trained by linear probing.

Besides the MNIST data set, we also applied these five methods to another data set called STL-10 (Coates et al., 2011). Unlike the MNIST data set, the STL-10 data set includes 100000 unlabeled images for self-supervised learning, 5000 labeled images for training, and 8000 labeled images for testing. The images in the STL-10 data set are $96 \times 96 \times 3$ color images and can be classified into 10 classes: airplane, bird, car, cat, deer, dog, horse, monkey,

ship, and truck. Because of color images, the data augmentation transformation also adopts a random color jitter to vary images' brightness, contrast, hue, and saturation after resized cropping. Besides the k-NN classifier and linear probing, we also consider a classifier trained through fine-tuning in the downstream analysis, updating all model parameters in the training progress. The downstream classifiers are trained by 1000, 3000, and 5000 labeled images. The results are summarized in Figure 7. Figure 7 shows that all five methods perform similarly in the downstream classifier trained by linear probing and fine-tuning. Augmentation invariant manifold learning and Barlow Twins slightly inflate the misclassification rate of the downstream k-NN classifier. Interestingly, the downstream classifiers trained by linear probing and fine-tuning perform much better than the k-NN classifier. This could be because the images in the STL-10 data set are drawn from a union of multiple disjoint manifolds rather than a single manifold (Wang, 2023). Figures 6 and 7 show that augmentation invariant manifold learning is a competitive and practical self-supervised learning method despite its tractable theoretical properties.

6 Concluding Remarks

In this paper, we introduce a new product manifold model for data augmentation and theoretically characterize the role of data augmentation in self-supervised learning. Under the newly proposed model, the regression function defined on the product manifold can be decomposed into two parts

$$\gamma(x) = \tilde{\gamma}\left(T_{\pi}^{-1}(x)\right), \qquad x \in \mathcal{M}.$$

Here, $T_{\pi}^{-1}(x) = \pi(T^{-1}(x)) = \phi_x$ is a projection function that maps x to ϕ_x when $x \in \mathcal{M}(\phi_x)$, where $\pi(\phi,\psi) = \phi$ is a projection function on the product manifold. The augmentation invariant manifold learning tries to estimate $T_{\pi}^{-1}(x)$ (or an equivalent one) from the unlabeled augmented data. When $T_{\pi}^{-1}(x)$ can be estimated accurately, it is sufficient to estimate a d_s -dimensional function $\tilde{\gamma}(\phi)$ instead of a high dimensional function $\gamma(x)$ in the downstream analysis. This explains why the augmentation invariant manifold learning can help improve k-NN in the downstream analysis.

In augmentation invariant manifold learning, several tuning parameters exist, including bandwidth t and number of eigenvectors N. The theoretical analysis and the numerical experiments in Section 5.1 provide some recommendations for these tuning parameters' choices, but it is still a challenging job to select appropriate ones for the best empirical performance. Although some data-driven methods are proposed for bandwidth t in classical manifold learning (Ding and Wu, 2020), these methods cannot directly apply to the augmentation invariant manifold learning. Hence, it could be interesting to develop an automatic way to choose these tuning parameters in future work. To simplify the theoretical analysis, we assume this paper's conditional distribution $f_v(\psi|\phi)$ is uniform. The theoretical analysis can also be extended to cases where the conditional distribution $f_v(\psi|\phi)$ is not uniform, but ϕ is independent of ψ . It is unclear if the proposed augmentation invariant manifold learning works when ϕ and ψ are dependent, and we leave it as the future work. Another critical assumption we made is that manifold \mathcal{M} is an isometric embedding of a product manifold. With this assumption, the simplified analysis offers theoretical insights and motivates new methodology. This assumption may be violated when the data have a complex structure. It would also be interesting to explore the asymptotic behavior of augmentation invariant manifold learning when this assumption is relaxed.

Acknowledgment

This project is supported by grants from the National Science Foundation (DMS-2113458).

References

- N. S. Altman. An introduction to kernel and nearest-neighbor nonparametric regression. The American Statistician, 46(3):175–185, 1992.
- S. Arora, H. Khandeparkar, M. Khodak, O. Plevrakis, and N. Saunshi. A theoretical analysis of contrastive unsupervised representation learning. arXiv preprint arXiv:1902.09229, 2019.

- K. E. Atkinson. The numerical solution of the eigenvalue problem for compact integral operators. Transactions of the American Mathematical Society, 129(3):458–465, 1967.
- J. Audibert and A. B. Tsybakov. Fast learning rates for plug-in classifiers. *The Annals of statistics*, 35(2):608–633, 2007.
- R. Balestriero and Y. LeCun. Contrastive and non-contrastive self-supervised learning recover global and local spectral embedding methods. arXiv preprint arXiv:2205.11508, 2022.
- J. Bates. The embedding dimension of laplacian eigenfunction maps. Applied and Computational Harmonic Analysis, 37(3):516–530, 2014.
- M. Belkin and P. Niyogi. Laplacian eigenmaps for dimensionality reduction and data representation. *Neural computation*, 15(6):1373–1396, 2003.
- M. Belkin and P. Niyogi. Towards a theoretical foundation for laplacian-based manifold methods. *Journal of Computer and System Sciences*, 74(8):1289–1308, 2008.
- Y. Bengio, A. Courville, and P. Vincent. Representation learning: A review and new perspectives. IEEE transactions on pattern analysis and machine intelligence, 35(8):1798–1828, 2013.
- T. Berry and J. Harlim. Iterated diffusion maps for feature identification. *Applied and Computational Harmonic Analysis*, 45(1):84–119, 2018.
- G. Biau and L. Devroye. Lectures on the nearest neighbor method, volume 246. Springer, 2015.
- M. Caron, I. Misra, J. Mairal, P. Goyal, P. Bojanowski, and A. Joulin. Unsupervised learning of visual features by contrasting cluster assignments. Advances in Neural Information Processing Systems, 33:9912–9924, 2020.
- K. Chan, Y. Yu, C. You, H. Qi, J. Wright, and Y. Ma. Redunet: A white-box deep network from the principle of maximizing rate reduction. arXiv preprint arXiv:2105.10446, 2021.

- S. Chen, E. Dobriban, and J. H. Lee. A group-theoretic framework for data augmentation. *Journal of Machine Learning Research*, 21:1–71, 2020a.
- T. Chen, S. Kornblith, M. Norouzi, and G. Hinton. A simple framework for contrastive learning of visual representations. In *International conference on machine learning*, pages 1597–1607. PMLR, 2020b.
- X. Chen and K. He. Exploring simple siamese representation learning. In *Proceedings of the IEEE/CVF Conference on Computer Vision and Pattern Recognition*, pages 15750–15758, 2021.
- H. Chereda, A. Bleckmann, F. Kramer, A. Leha, and T. Beissbarth. Utilizing molecular network information via graph convolutional neural networks to predict metastatic event in breast cancer. In GMDS, pages 181–186, 2019.
- Y. Chung and W. Weng. Learning deep representations of medical images using siamese cnns with application to content-based image retrieval. arXiv preprint arXiv:1711.08490, 2017.
- A. Coates, A. Ng, and H. Lee. An analysis of single-layer networks in unsupervised feature learning. In *Proceedings of the Fourteenth International Conference on Artificial Intelligence and Statistics*, volume 15, pages 215–223. PMLR, 2011.
- R. R. Coifman and S. Lafon. Diffusion maps. *Applied and Computational Harmonic Analysis*, 21(1):5–30, 2006.
- R. Collobert, J. Weston, L. Bottou, M. Karlen, K. Kavukcuoglu, and P. Kuksa. Natural language processing (almost) from scratch. *Journal of machine learning research*, 12: 2493–2537, 2011.
- J. Devlin, M. Chang, K. Lee, and K. Toutanova. Bert: Pre-training of deep bidirectional transformers for language understanding. In Proceedings of the 2019 Conference of the North American Chapter of the Association for Computational Linguistics: Human Language Technologies, pages 4171–4186, 2019.

- X. Ding and H. Wu. Impact of signal-to-noise ratio and bandwidth on graph laplacian spectrum from high-dimensional noisy point cloud. arXiv preprint arXiv:2011.10725, 2020.
- D. L. Donoho and C. Grimes. Hessian eigenmaps: Locally linear embedding techniques for high-dimensional data. *Proceedings of the National Academy of Sciences*, 100(10): 5591–5596, 2003.
- D. B. Dunson, H. Wu, and N. Wu. Spectral convergence of graph laplacian and heat kernel reconstruction in L^{∞} from random samples. Applied and Computational Harmonic Analysis, 55:282–336, 2021.
- D. Dwibedi, Y. Aytar, J. Tompson, P. Sermanet, and A. Zisserman. With a little help from my friends: Nearest-neighbor contrastive learning of visual representations. In *Proceedings* of the IEEE/CVF International Conference on Computer Vision, pages 9588–9597, 2021.
- E. Fix. Discriminatory analysis: nonparametric discrimination, consistency properties, volume 1. USAF school of Aviation Medicine, 1985.
- N. García Trillos, M. Gerlach, M. Hein, and D. Slepčev. Error estimates for spectral convergence of the graph laplacian on random geometric graphs toward the laplace–beltrami operator. Foundations of Computational Mathematics, 20(4):827–887, 2020.
- S. Gidaris, P. Singh, and N. Komodakis. Unsupervised representation learning by predicting image rotations. In *International Conference on Learning Representations*, 2018.
- I. Goodfellow, Y. Bengio, and A. Courville. *Deep learning*. MIT press, 2016.
- J. Grill, F. Strub, F. Altché, C. Tallec, P. Richemond, E. Buchatskaya, C. Doersch, B. Avila Pires, Z. Guo, M. Gheshlaghi Azar, B. Piot, K. Kavukcuoglu, R. Munos, and M. Valko. Bootstrap your own latent-a new approach to self-supervised learning. Advances in Neural Information Processing Systems, 33:21271–21284, 2020.
- F. Gustafsson. Statistical sensor fusion. Studentlitteratur, 2010.
- I. Guyon, S. Gunn, M. Nikravesh, and L. A. Zadeh. Feature extraction: foundations and applications, volume 207. Springer, 2008.

- J. Z. HaoChen, C. Wei, A. Gaidon, and T. Ma. Provable guarantees for self-supervised deep learning with spectral contrastive loss. Advances in Neural Information Processing Systems, 34, 2021.
- K. He, H. Fan, Y. Wu, S. Xie, and R. Girshick. Momentum contrast for unsupervised visual representation learning. In *Proceedings of the IEEE/CVF conference on computer vision and pattern recognition*, pages 9729–9738, 2020.
- G. E. Hinton and R. Zemel. Autoencoders, minimum description length and helmholtz free energy. Advances in neural information processing systems, 6, 1993.
- R. D. Hjelm, A. Fedorov, S. Lavoie-Marchildon, K. Grewal, P. Bachman, A. Trischler, and Y. Bengio. Learning deep representations by mutual information estimation and maximization. In *International Conference on Learning Representations*, 2018.
- T. Hua, W. Wang, Z. Xue, S. Ren, Y. Wang, and H. Zhao. On feature decorrelation in self-supervised learning. In *Proceedings of the IEEE/CVF International Conference on Computer Vision*, pages 9598–9608, 2021.
- L. Jing and Y. Tian. Self-supervised visual feature learning with deep neural networks: A survey. *IEEE transactions on pattern analysis and machine intelligence*, 43(11):4037–4058, 2020.
- I. T. Jolliffe. Principal component analysis. Springer, 2002.
- M. Kim, C. Yan, D. Yang, Q. Wang, J. Ma, and G. Wu. Deep learning in biomedical image analysis. In *Biomedical Information Technology*, pages 239–263. Elsevier, 2020.
- D. P. Kingma and J. Ba. Adam: A method for stochastic optimization. arXiv preprint arXiv:1412.6980, 2014.
- D. Lahat, T. Adali, and C. Jutten. Multimodal data fusion: an overview of methods, challenges, and prospects. *Proceedings of the IEEE*, 103(9):1449–1477, 2015.
- Y. LeCun, L. Bottou, Y. Bengio, and P. Haffner. Gradient-based learning applied to document recognition. *Proceedings of the IEEE*, 86(11):2278–2324, 1998.

- Y. LeCun, Y. Bengio, and G. Hinton. Deep learning. nature, 521(7553):436–444, 2015.
- R. R. Lederman and R. Talmon. Learning the geometry of common latent variables using alternating-diffusion. *Applied and Computational Harmonic Analysis*, 44(3):509–536, 2018.
- J. M. Lee. Smooth manifolds. Springer, 2012.
- O. Lindenbaum, A. Yeredor, M. Salhov, and A. Averbuch. Multi-view diffusion maps. Information Fusion, 55:127–149, 2020.
- E. J. Nyström. Über die praktische auflösung von integralgleichungen mit anwendungen auf randwertaufgaben. Acta Mathematica, 54:185–204, 1930.
- D. Pathak, R. Girshick, P. Dollár, T. Darrell, and B. Hariharan. Learning features by watching objects move. In *Proceedings of the IEEE conference on computer vision and pattern recognition*, pages 2701–2710, 2017.
- P. Petersen. Riemannian geometry, volume 171. Springer, 2006.
- P. Pope, C. Zhu, A. Abdelkader, M. Goldblum, and T. Goldstein. The intrinsic dimension of images and its impact on learning. arXiv preprint arXiv:2104.08894, 2021.
- J. W. Portegies. Embeddings of riemannian manifolds with heat kernels and eigenfunctions.

 Communications on Pure and Applied Mathematics, 69(3):478–518, 2016.
- S. Rhee, S. Seo, and S. Kim. Hybrid approach of relation network and localized graph convolutional filtering for breast cancer subtype classification. In *Proceedings of the 27th International Joint Conference on Artificial Intelligence*, pages 3527–3534, 2018.
- H. Robbins and S. Monro. A stochastic approximation method. The Annals of Mathematical Statistics, pages 400–407, 1951.
- S. T. Roweis and L. K. Saul. Nonlinear dimensionality reduction by locally linear embedding. science, 290(5500):2323–2326, 2000.

- M. Salhov, O. Lindenbaum, Y. Aizenbud, A. Silberschatz, Y. Shkolnisky, and A. Averbuch. Multi-view kernel consensus for data analysis. Applied and Computational Harmonic Analysis, 49(1):208–228, 2020.
- R. J. Samworth. Optimal weighted nearest neighbour classifiers. *The Annals of Statistics*, 40(5):2733–2763, 2012.
- C. Shorten and T. M. Khoshgoftaar. A survey on image data augmentation for deep learning. Journal of big data, 6(1):1–48, 2019.
- A. Singer and H. Wu. Vector diffusion maps and the connection laplacian. *Communications* on pure and applied mathematics, 65(8):1067–1144, 2012.
- M. Talagrand. Upper and lower bounds for stochastic processes, volume 60. Springer, 2014.
- R. Talmon and H. Wu. Latent common manifold learning with alternating diffusion: analysis and applications. *Applied and Computational Harmonic Analysis*, 47(3):848–892, 2019.
- J. B. Tenenbaum, V. Silva, and J. C. Langford. A global geometric framework for nonlinear dimensionality reduction. *science*, 290(5500):2319–2323, 2000.
- Y. Tian, D. Krishnan, and P. Isola. Contrastive multiview coding. In *European conference* on computer vision, pages 776–794. Springer, 2020a.
- Y. Tian, L. Yu, X. Chen, and S. Ganguli. Understanding self-supervised learning with dual deep networks. arXiv preprint arXiv:2010.00578, 2020b.
- C. Tosh, A. Krishnamurthy, and D. Hsu. Contrastive learning, multi-view redundancy, and linear models. In *Algorithmic Learning Theory*, pages 1179–1206. PMLR, 2021.
- Y. Tsai, Y. Wu, R. Salakhutdinov, and L. Morency. Self-supervised learning from a multiview perspective. arXiv preprint arXiv:2006.05576, 2020.
- L. W. Tu. An Introduction to Manifolds. Springer, 2010.
- U. Von Luxburg, M. Belkin, and O. Bousquet. Consistency of spectral clustering. *The Annals of Statistics*, pages 555–586, 2008.

- S. Wang. Self-supervised metric learning in multi-view data: A downstream task perspective. Journal of the American Statistical Association, (just-accepted):1–41, 2022.
- S. Wang. On linear separation capacity of self-supervised representation learning. arXiv preprint arXiv:2310.19041, 2023.
- S. Wang, J. Fan, G. Pocock, E. T. Arena, K. W. Eliceiri, and M. Yuan. Structured correlation detection with applications to colocalization analysis in dual-channel fluorescence microscopic imaging. *Statistica Sinica*, 31:333–360, 2021.
- C. Wei, K. Shen, Y. Chen, and T. Ma. Theoretical analysis of self-training with deep networks on unlabeled data. arXiv preprint arXiv:2010.03622, 2020.
- K. Q. Weinberger and L. K. Saul. Unsupervised learning of image manifolds by semidefinite programming. *International journal of computer vision*, 70(1):77–90, 2006.
- Z. Wen and Y. Li. Toward understanding the feature learning process of self-supervised contrastive learning. In *International Conference on Machine Learning*, pages 11112– 11122. PMLR, 2021.
- Z. Wen and Y. Li. The mechanism of prediction head in non-contrastive self-supervised learning. arXiv preprint arXiv:2205.06226, 2022.
- S. J. Wright and B. Recht. *Optimization for data analysis*. Cambridge University Press, 2022.
- J. Zbontar, L. Jing, I. Misra, Y. LeCun, and S. Deny. Barlow twins: Self-supervised learning via redundancy reduction. In *International Conference on Machine Learning*, pages 12310– 12320. PMLR, 2021.
- R. Zhang, P. Isola, and A. A. Efros. Colorful image colorization. In Computer Vision— ECCV 2016: 14th European Conference, Amsterdam, The Netherlands, October 11-14, 2016, Proceedings, Part III 14, pages 649–666. Springer, 2016.
- Z. Zhang and H. Zha. Principal manifolds and nonlinear dimensionality reduction via tangent space alignment. SIAM journal on scientific computing, 26(1):313–338, 2004.

Appendix A Augmentation Invariant Diffusion Maps

This section presents an augmentation invariant version of diffusion maps, summarized in Algorithm 3. A similar argument in Theorem 1 makes it sufficient to study the corresponding continuous version of Algorithm 3. Following the notation in the proof of Theorem 1, we define a weighted kernel for given α

$$\tilde{h}_{t}^{(\alpha)}(\phi_{1},\phi_{2}) = \frac{\tilde{h}_{t}(\phi_{1},\phi_{2})}{f_{s,t}^{\alpha}(\phi_{1})f_{s,t}^{\alpha}(\phi_{2})}, \quad \text{where} \quad f_{s,t}(\phi_{1}) = \int \tilde{h}_{t}(\phi_{1},\phi_{2})f_{s}(\phi_{2})d\phi_{2}.$$

Then, the operator for a continuous version of Algorithm 3 is defined as

$$\mathcal{P}_{t,\alpha}g(\phi_1) = \int \frac{\tilde{h}_t^{(\alpha)}(\phi_1, \phi_2)}{D_t^{(\alpha)}(\phi_1)} g(\phi_2) f_s(\phi_2) d\phi_2, \quad \text{where} \quad D_t^{(\alpha)}(\phi_1) = \int \tilde{h}_t^{(\alpha)}(\phi_1, \phi_2) f_s(\phi_2) d\phi_2,$$

where $g(\phi)$ is a function defined on \mathcal{N}_s . The following theorem characterizes the asymptotic behavior of operator $\mathcal{P}_{t,\alpha}$.

Theorem 5. Define $L_{t,\alpha} = (I - \mathcal{P}_{t,\alpha})/t$. Then we can show that

$$\lim_{t \to 0} L_{t,\alpha} g = \frac{\mathcal{L}_{\mathcal{N}_s}(gf_s^{1-\alpha})}{f_s^{1-\alpha}} - \frac{\mathcal{L}_{\mathcal{N}_s}(f_s^{1-\alpha})}{f_s^{1-\alpha}} g,$$

where $\mathcal{L}_{\mathcal{N}_s}$ is Laplace Beltrami operator on \mathcal{N}_s and $g(\phi)$ is a function defined on \mathcal{N}_s .

We omit the proof here as the same arguments in Coifman and Lafon (2006) still hold if we have Lemma 10. The result suggests we can always choose $\alpha = 1$ to recover the Laplace Beltrami operator on \mathcal{N}_s .

Appendix B Extra Results of Numerical Experiments

Appendix C Notions in Differential Geometry

There are some notions of differential geometry used in this paper. See Lee (2012) and Tu (2010) for detailed explanations.

• Injectivity radius of a manifold \mathcal{M} : The injectivity radius at a point $p \in \mathcal{M}$ is the largest radius of a ball for which the exponential map at p is a diffeomorphism. The injectivity radius is the infimum of the injectivity radii at all points of \mathcal{M} .

Algorithm 3 Augmentation Invariant Diffusion Maps

Input: A set of augmented data: $(X_{i,1}, \ldots, X_{i,n})$, $1 \le i \le m$ and the parameters α and l.

Step 1: Calculate the weights between samples

$$W_{i_1,i_2} = \frac{1}{n^2} \sum_{\substack{j_1,j_2=1\\j_1,j_2=1}}^{n} \exp\left(-\frac{\|X_{i_1,j_1} - X_{i_2,j_2}\|^2}{t}\right), \quad i_1, i_2 = 1, \dots, m.$$

Step 2: Normalize the weight matrix $W^{(\alpha)} = D^{-\alpha}WD^{-\alpha}$, where D is a diagonal degree matrix of W, i.e. $D_{i,i} = \sum_j W_{i,j}$.

Step 3: Evaluate the transition matrix $P^{(\alpha)} = (D^{(\alpha)})^{-1}W^{(\alpha)}$, where $D^{(\alpha)}$ is a diagonal degree matrix of $W^{(\alpha)}$.

Step 4: Find the first N eigenvectors and eigenvalues of $P^{(\alpha)}$, name them $\vec{\eta}_1, \dots, \vec{\eta}_N$ and $\lambda_1, \dots, \lambda_N$.

Output: The representation for each sample: $(X_{i,1},\ldots,X_{i,n}) \to (e^{-l\lambda_1}\eta_{1,i},\ldots,e^{-l\lambda_N}\eta_{N,i})$

Table 4: Effect of the dimension of the encoder's output on the misclassification rate of downstream k-NN classifier.

Dimension of Final Layer	Misclassification Rate
20	0.138
40	0.080
60	0.073
80	0.086

• Reach of a manifold \mathcal{M} : The reach R of \mathcal{M} is defined as

$$R := \inf_{x \in \mathcal{M}} d(x, \operatorname{Med}(\mathcal{M})),$$

where $\operatorname{Med}(\mathcal{M}) = \{z \in \mathbb{R}^D : \exists p \neq q \in \mathcal{M}, \|p - z\| = \|q - z\| = d(x, \mathcal{M})\}$

• Volume of a Riemannian manifold (\mathcal{M}, g) : The volume of \mathcal{M} is defined as

$$Vol\mathcal{M} = \int_{\mathcal{M}} \sqrt{\det(g_{ij})} dx_1 \wedge \ldots \wedge dx_d,$$

where (x_1, \ldots, x_d) is a set of local coordinates.

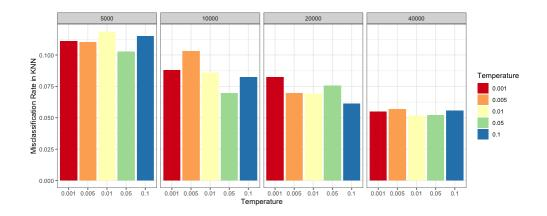


Figure 8: Effect of t on augmentation invariant manifold learning and the misclassification rate of downstream k-NN classifier.




Figure 9: An example of augmented data in MNIST data set: from left to right are original, resize+crop, and rotation+resize+crop.

Table 5: Effect of the batch size and number of epochs on the misclassification rate of downstream k-NN classifier.

	Batch Size			
	50	100	200	400
25 epochs	0.101	0.167	0.336	0.586
50 epochs	0.083	0.118	0.254	0.609
100 epochs	0.082	0.095	0.124	0.438

• Ricci curvature on a Riemannian manifold (\mathcal{M}, g) : Given $p \in \mathcal{M}$ and $x, y \in T_p \mathcal{M}$, the

Ricci curvature is defined as

$$\operatorname{Ric}_p(x,y) = \sum_{j=1}^d \langle R_p(x,e_j)y, e_j \rangle_p,$$

where e_1, \ldots, e_d is some orthonormal basis of $T_p\mathcal{M}$ and $R_p(x, z)y$ is the Riemannian curvature of \mathcal{M} defined by Levi-Civita connection. Intuitively, it characterizes how geometry is different from ordinary Euclidean space.

• Geodesic distance on \mathcal{M} : The geodesic distance on \mathcal{M} is defined as

$$d_{\mathcal{M}}(x,y) = \inf\{L(\gamma) : \gamma(0) = x, \gamma(1) = y\},\$$

where $L(\gamma) = \int_0^1 \sqrt{\langle \gamma'(t), \gamma'(t) \rangle_p} dt$ and γ is a curve on \mathcal{M} .

Appendix D Proof

We shall use the capital letters C and c to denote some generic constant relying on the properties of manifold, which can be different at different places.

D.1 Proof of Theorem 1

The integrated weight $W_n(\phi_i, \phi_{i'})$ can be seen a noisy version of the following weight, that is a kernel defined on \mathcal{N}_s

$$\tilde{h}_t(\phi_1, \phi_2) = \frac{1}{\operatorname{Vol}^2 \mathcal{N}_v} \int_{\mathcal{M}(\phi_1)} \int_{\mathcal{M}(\phi_2)} \exp\left(-\frac{\|x - y\|^2}{t}\right) dx dy,$$

where $\mathcal{M}(\phi) = \{x : x = T(\phi, \psi), \forall \psi \in \mathcal{N}_v\}$. We define a continuous version of operator $L_{m,n}^t g(\phi)$

$$L_{f_s}^t g(\phi_1) = \frac{1}{t} \int_{\mathcal{N}_s} \frac{\tilde{h}_t(\phi_1, \phi_2)}{\sqrt{D^t(\phi_1)} \sqrt{D^t(\phi_2)}} \left(g(\phi_1) - g(\phi_2) \right) f_s(\phi_2) d\phi_2,$$

where $D^t(\phi)$ is defined as

$$D^{t}(\phi) = \int_{\mathcal{N}_{s}} \tilde{h}_{t}(\phi, \phi') f_{s}(\phi') d\phi'.$$

The rest of proof is divided into two steps: 1) we show $L_{f_s}^t$ converges to $\mathcal{L}_{\mathcal{N}_s,f_s}$ when $t \to 0$; 2) apply concentration inequality to show $L_{m,n}^t$ converges to $L_{f_s}^t$.

Step 1 For a function $g(\phi)$ defined on \mathcal{N}_s , we define

$$G_t g(\phi) = \frac{1}{t^{d/2}} \int_{\mathcal{N}_s} \tilde{h}_t(\phi, \phi') g(\phi') d\phi'.$$

Clearly, the definition suggests $t^{-d/2}D^t(\phi) = G_t f_s(\phi)$ so Lemma 10 leads to

$$t^{-d/2}D^{t}(\phi) = m_0 f_s(\phi) - t \frac{m_2}{2} \mathcal{L}_{\mathcal{N}_s} f_s(\phi) + O(t^2).$$

Consequently, we have

$$\frac{1}{\sqrt{t^{-d/2}D^t(\phi)}} = \frac{1}{\sqrt{m_0 f_s(\phi)}} \left(1 + t \frac{m_2}{4m_0} \frac{\mathcal{L}_{\mathcal{N}_s} f_s(\phi)}{f_s(\phi)} + O(t^2) \right).$$

Plugin the above to the definition of $L_{f_s}^t g(\phi)$ and we obtain

$$\begin{split} L_{f_s}^t g(\phi_1) &= \frac{1}{t} \int_{\mathcal{N}_s} \frac{\tilde{h}_t(\phi_1, \phi_2)/t^{d/2}}{m_0 \sqrt{f_s(\phi_1)} \sqrt{f_s(\phi_2)}} \left(g(\phi_1) - g(\phi_2) \right) f_s(\phi_2) (1 + O(t)) d\phi_2 \\ &= \frac{1 + O(t)}{t} \frac{1}{m_0 \sqrt{f_s(\phi_1)}} G_t r(\phi_1) \\ &= \frac{1 + O(t)}{t} \frac{1}{m_0 \sqrt{f_s(\phi_1)}} \left(m_0 r(\phi_1) - t \frac{m_2}{2} \mathcal{L}_{\mathcal{N}_s} r(\phi_1) + O(t^2) \right) \\ &= (1 + O(t)) \frac{1}{m_0 \sqrt{f_s(\phi_1)}} \left(-\frac{m_2}{2} \left(-\sqrt{f_s(\phi_1)} \mathcal{L}_{\mathcal{N}_s} g(\phi_1) - 2 \langle \nabla g, \nabla \sqrt{f_s} \rangle \right) + O(t) \right) \\ &= \frac{1}{2} \left(\mathcal{L}_{\mathcal{N}_s} g(\phi_1) + \frac{1}{f_s(\phi_1)} \langle \nabla g, \nabla f_s \rangle \right) + O(t) \end{split}$$

Here, we define $r(\phi) = (g(\phi_1) - g(\phi)) \sqrt{f_s(\phi)}$, use the fact $\mathcal{L}(fg) = f\mathcal{L}g + g\mathcal{L}f + 2\langle \nabla f, \nabla g \rangle$ and apply Lemma 10 again. So we complete the proof for $L_{f_s}^t g(\phi) = \mathcal{L}_{\mathcal{N}_s, f_s} g(\phi)/2 + O(t)$.

Step 2 We define an intermediate operator

$$\tilde{L}_{m,n}^{t}g(\phi) = \frac{1}{m} \sum_{i=1}^{m} \frac{1}{t} \frac{W_n(\phi_i, \phi)}{\sqrt{D^t(\phi)} \sqrt{D^t(\phi_i)}} \left(g(\phi) - g(\phi_i) \right).$$

We write $X_i = (X_{i,1}, \dots, X_{i,n})$ and know that there exist a constant C_g such that

$$\frac{1}{t} \frac{W_n(\phi_i, \phi)}{\sqrt{D^t(\phi)} \sqrt{D^t(\phi_i)}} \left(g(\phi) - g(\phi_i) \right) \le \frac{C_g}{t^{(d+2)/2}}.$$

Thus, an application of Hoeffding's inequality suggests

$$\mathbb{P}\left(|\tilde{L}_{m,n}^t g(\phi) - L_{f_s}^t g(\phi)| > \epsilon\right) \le 2\exp\left(-c_g m t^{d+2} \epsilon^2\right),\,$$

where c_g is some constant depending on C_g . If we define the event

$$\mathcal{A}_1 = \left\{ |\tilde{L}_{m,n}^t g(\phi) - L_{f_s}^t g(\phi)| > \frac{r_m}{\sqrt{c_g m t^{d+2}}} \right\},\,$$

we can know $\mathbb{P}(\mathcal{A}_1) \to 0$ if $r_m \to \infty$. For any given ϕ , we apply Hoeffding's inequality to have

$$\mathbb{P}\left(\left|D_{m,n}^{t}(\phi) - D^{t}(\phi)\right| > \epsilon\right) \le 2\exp\left(-2mt^{d}\epsilon^{2}\right).$$

We apply union bound to yield

$$\mathbb{P}\left(\sup_{1\leq i\leq m}\left|D_{m,n}^t(\phi_i)-D^t(\phi_i)\right|>\epsilon\right)\leq 2m\exp\left(-2mt^d\epsilon^2\right).$$

We define another event

$$\mathcal{A}_2 = \left\{ \sup_{1 \le i \le m} \left| D_{m,n}^t(\phi_i) - D^t(\phi_i) \right| > \frac{\log m}{\sqrt{2mt^d}} \right\}$$

and know $\mathbb{P}(\mathcal{A}_2) \to 0$. Conditioned on the event $\mathcal{A}_1^c \cap \mathcal{A}_2^c$, we can have

$$|L_{m,n}^{t}g(\phi) - L_{f_{s}}^{t}g(\phi)| \leq |L_{m,n}^{t}g(\phi) - \tilde{L}_{m,n}^{t}g(\phi)| + |\tilde{L}_{m,n}^{t}g(\phi) - L_{f_{s}}^{t}g(\phi)|$$

$$\leq \frac{r_{m}}{\sqrt{c_{g}mt^{d+2}}} + \frac{\log m}{\sqrt{2mt^{d}}}$$

Since we take $t = m^{-1/(d+4)}$, we can know that

$$\mathbb{P}\left(|L_{m,n}^t g(\phi) - L_{f_s}^t g(\phi)| > C \frac{r_m}{\sqrt{mt^{d+2}}}\right) \to 0.$$

We complete the proof.

D.2 Proof of Theorem 2

D.2.1 Proof for \hat{h}_X

We write $\hat{\gamma}(x) = k^{-1} \sum_{i=1}^{k} \mathbf{I}(Y_{(i)} = 1)$ and $\hat{\gamma}^*(x) = k^{-1} \sum_{i=1}^{k} \gamma(X_{(i)})$. If we apply Hoeffding's inequality, then we know that

$$\mathbb{P}(|\hat{\gamma}(x) - \hat{\gamma}^*(x)| > t) = \mathbb{P}\left(\frac{1}{k} \left| \sum_{i=1}^k \left(\mathbf{I}(Y_{(i)} = 1) - \gamma(X_{(i)}) \right) \right| > t \right) \le 2e^{-2kt^2}.$$

We write the ball defined by Euclidean distance as $\mathcal{B}(x, r, \|\cdot\|) = \{y \in \mathcal{M} : \|x - y\| \le r\}$ and r_a as the radius such that $\mu(\mathcal{B}(x, r_a, \|\cdot\|)) = a$. Here μ is the probability of X on \mathcal{M} . By Chernoff bound, we have

$$\mathbb{P}\left(\|X_{(k+1)} - x\| > r_{2k/s}\right) = \mathbb{P}\left(\sum_{i=1}^{s} \mathbf{I}(X_i \in \mathcal{B}(x, r_{2k/s}, \|\cdot\|)) \le k\right) \le e^{-k/6}.$$

Next, we can work on the largest difference $\sup_{y \in \mathcal{B}(x, r_{2k/s}, \|\cdot\|)} |\gamma(y) - \gamma(x)|$. Because $\|x - y\| \le d_{\mathcal{M}}(x, y)$, we can know that

$$\mathcal{B}(x, r_{2k/s}, d_{\mathcal{M}}) \subset \mathcal{B}(x, r_{2k/s}, \|\cdot\|),$$

where $d_{\mathcal{M}}$ is geodesic distance on the manifold \mathcal{M} and $\mathcal{B}(x, r, d_{\mathcal{M}}) = \{y \in \mathcal{M} : d_{\mathcal{M}}(x, y) \leq r\}$. By the Bishop-Gromov inequality (Petersen, 2006), we can know that

$$\operatorname{Vol}\mathcal{B}(x, r_{2k/s}, d_{\mathcal{M}}) \ge w_d r_{2k/s}^d$$

where Vol is the volume on the manifold \mathcal{M} and $w_d r^d$ is the volume of Euclidean ball of radius r. Since the probability density function is lower bounded, we can know that

$$w_d r_{2k/s}^d \le \text{Vol}\mathcal{B}(x, r_{2k/s}, \|\cdot\|) \le \frac{1}{f_{\min}} \mu(\mathcal{B}(x, r_{2k/s}, \|\cdot\|)) = \frac{2k}{f_{\min}s}.$$

Thus, we can conclude that $r_{2k/s} \leq (2/w_d f_{\min})^{1/d} (k/s)^{1/d}$. By Lemma 4.3 in Belkin and Niyogi (2008), we can know that $d_{\mathcal{M}}(x,y) \leq r_{2k/s} (1 + C r_{2k/s})$ if $y \in \mathcal{B}(x, r_{2k/s}, \|\cdot\|)$, which immediately leads to $d_{\mathcal{M}}(x,y) \leq (4/w_d f_{\min})^{1/d} (k/s)^{1/d}$ when $y \in \mathcal{B}(x, r_{2k/s}, \|\cdot\|)$ and k/s is small enough. Since $\mathcal{M} = T(\mathcal{N}_s \times \mathcal{N}_v)$ where T is an isometry, we have

$$|\gamma(y) - \gamma(x)| = |\tilde{\gamma}(\phi_y) - \tilde{\gamma}(\phi_x)| \le Ld_{\mathcal{N}_s}(\phi_x, \phi_y)^{\alpha} \le Ld_{\mathcal{M}}(x, y)^{\alpha} \le L(4/w_d f_{\min})^{\alpha/d} (k/s)^{\alpha/d},$$

where $y \in \mathcal{B}(x, r_{2k/s}, \|\cdot\|), x \in \mathcal{M}(\phi_x), \text{ and } y \in \mathcal{M}(\phi_y).$ Therefore, we can know

$$\mathbb{P}\left(|\hat{\gamma}^*(x) - \gamma(x)| > L\left(\frac{4}{w_d f_{\min}}\right)^{\alpha/d} \left(\frac{k}{s}\right)^{\alpha/d}\right) \le e^{-k/6}.$$

Putting $|\hat{\gamma}(x) - \hat{\gamma}^*(x)|$ and $|\hat{\gamma}^*(x) - \gamma(x)|$ together yields

$$\mathbb{P}\left(|\hat{\gamma}(x) - \gamma(x)| > t + L\left(\frac{4}{w_d f_{\min}}\right)^{\alpha/d} \left(\frac{k}{s}\right)^{\alpha/d}\right) \le 2e^{-2kt^2} + e^{-k/6}.$$

If $2L \left(4/w_d f_{\min}\right)^{\alpha/d} \left(k/s\right)^{\alpha/d} \leq t \leq 1$, we can also have

$$\mathbb{P}\left(|\hat{\gamma}(x) - \gamma(x)| > t\right) \le 3e^{-kt^2/2}.$$

Next, we can follow a similar argument in Wang (2022). Let $\Delta = 2L \left(4/w_d f_{\min}\right)^{\alpha/d} (k/s)^{\alpha/d}$, $A_0 = \{x : 0 < |\eta(x) - 1/2| < \Delta\}$ and $A_j = \{x : 2^{j-1}\Delta < |\eta(x) - 1/2| < 2^j\Delta\}$ for $j = 1, \ldots, J := \lceil -\log(\Delta)/\log 2 \rceil$. Write

$$r(\hat{h}_X) = \mathbb{E}\left(|2\gamma(X) - 1|\mathbf{I}(\hat{h}_X(X) \neq h^*(X))\right)$$
$$= \sum_{j=0}^{J} \mathbb{E}\left(|2\gamma(X) - 1|\mathbf{I}(\hat{h}_X(X) \neq h^*(X))\mathbf{I}(X \in A_j)\right)$$

We can work on each of above terms separately. Because $\mathbf{I}(\hat{h}_X(X) \neq h^*(X)) \leq \mathbf{I}(|\gamma(X) - 1/2| < |\hat{\gamma}(X) - \gamma(X)|)$ and β -marginal assumption, so we can know

$$\mathbb{E}\left(|2\gamma(X) - 1|\mathbf{I}(\hat{h}_X(X) \neq h^*(X))\mathbf{I}(X \in A_j)\right)$$

$$\leq 2^{j+1}\Delta\mathbb{E}\left(\mathbf{I}(|\gamma(X) - 1/2| < |\hat{\gamma}(X) - \gamma(X)|)\mathbf{I}(X \in A_j)\right)$$

$$\leq 2^{j+1}\Delta\mathbb{E}\left(\mathbf{I}(2^{j-1}\Delta < |\hat{\gamma}(X) - \gamma(X)|)\mathbf{I}(X \in A_j)\right)$$

$$\leq 2^{j+1}\Delta\mathbb{E}\left(\mathbb{P}(2^{j-1}\Delta < |\hat{\gamma}(X) - \gamma(X)|)\mathbf{I}(X \in A_j)\right)$$

$$\leq 2^{j+1}\Delta\mathbb{E}\left((3e^{-k(2^{j-1}\Delta)^2/2})\mathbf{I}(X \in A_j)\right)$$

$$\leq 2^{j+1}\Delta\mathbb{E}\left((3e^{-k(2^{j-1}\Delta)^2/2})\mathbf{I}(X \in A_j)\right)$$

$$\leq 2^{j+1}\Delta 3e^{-k(2^{j-1}\Delta)^2/2}C_0(2^{j+1}\Delta)^{\beta}.$$

Putting these terms together, we can know that

$$r(\hat{h}_X) \le 3C_0 \Delta^{\beta+1} \sum_{j=0}^J 2^{(j+1)(\beta+1)} e^{-k(2^{j-1}\Delta)^2/2} \le \tilde{C} s^{-\alpha(\beta+1)/(2\alpha+d)}.$$

where

$$\tilde{C} = 3C_0(2L)^{\beta+1} \left(\frac{4\kappa}{w_d}\right)^{\alpha(\beta+1)/d} c_0^{\alpha(\beta+1)/d}.$$

D.2.2 Proof for $\hat{h}_{\Theta_2(X)}$

Next, we work on $\hat{h}_{\Theta_2(X)}$. Recall the definition of $\Theta_2(x)$ and define $\tilde{\Theta}_2(\phi)$

$$\tilde{\Theta}_2(\phi) = (2l)^{(d+2)/4} \sqrt{2} (4\pi)^{d/4} (e^{-l\lambda_1} \eta_1(\phi), \dots, e^{-l\lambda_N} \eta_N(\phi)).$$

We also write $\tilde{\Theta}_2(x) = \tilde{\Theta}_2(\phi)$ when $x \in \mathcal{M}(\phi)$. Since $\tilde{\Theta}_2(x)$ is just scale version of $\Theta_2(x)$, it is sufficient to work on $\hat{h}_{\tilde{\Theta}_2(X)}$. If we choose l and N appropriately, the map $\tilde{\Theta}_2(\phi)$ defined above is almost an isometry. Specifically, the Theorem 5.1 in Portegies (2016) suggests there exists l_0 and N_0 such that if we choose $l = l_0$ and $N > N_0$ in $\tilde{\Theta}_2(\phi)$, then $\tilde{\Theta}_2(\phi)$ is an embedding of \mathcal{N}_s to \mathbb{R}^N and

$$\sup_{v \in T_{\phi} \mathcal{M}, \|v\| = 1} \left| \left\| (D\tilde{\Theta}_2)_{\phi}(v) \right\|^2 - 1 \right| < \frac{1}{4}, \quad \forall \phi \in \mathcal{N}_s,$$

where $(D\tilde{\Theta}_2)_{\phi}: T_{\phi}\mathcal{N}_s \to T_{\tilde{\Theta}_2(\phi)}\mathcal{N}_s'$ is the derivative of $\tilde{\Theta}_2(\phi)$ at ϕ . Here, $\mathcal{N}_s' = \tilde{\Theta}_2(\mathcal{N}_s)$ is a manifold in \mathbb{R}^N . For any $\phi_1, \phi_2 \in \mathcal{N}_s$ and a curve connecting $\tilde{\Theta}_2(\phi_1)$ and $\tilde{\Theta}_2(\phi_2)$, $\chi: [0,1] \to \mathcal{N}_s'$, we can know that $\tilde{\Theta}_2^{-1} \circ \chi$ is a curve in \mathcal{N}_s . Note that

$$d_{\mathcal{N}_s}(\phi_1, \phi_2) \le \int_0^1 \|D(\tilde{\Theta}_2^{-1} \circ \chi)(a)\| da \le 2 \int_0^1 \|D\chi(a)\| da.$$

So we can conclude $d_{\mathcal{N}_s}(\phi_1, \phi_2) \leq 2d_{\mathcal{N}_s'}(\tilde{\Theta}_2(\phi_1), \tilde{\Theta}_2(\phi_2))$ if taking the infimum of all possible curves χ . Similarly, For any $\phi_1, \phi_2 \in \mathcal{N}_s$ and a curve connecting ϕ_1 and $\phi_2, \chi : [0, 1] \to \mathcal{N}_s$, we can know that $\tilde{\Theta}_2 \circ \chi$ is a curve in \mathcal{N}_s' . Note that

$$d_{\mathcal{N}'_s}(\tilde{\Theta}_2(\phi_1), \tilde{\Theta}_2(\phi_2)) \le \int_0^1 \|D(\tilde{\Theta}_2 \circ \chi)(a)\| da \le 2 \int_0^1 \|D\chi(a)\| da.$$

So we know $d_{\mathcal{N}_s'}(\tilde{\Theta}_2(\phi_1), \tilde{\Theta}_2(\phi_2)) \leq 2d_{\mathcal{N}_s}(\phi_1, \phi_2)$. Therefore, we can conclude

$$\frac{1}{2}d_{\mathcal{N}_s}(\phi_1, \phi_2) \le d_{\mathcal{N}_s'}(\tilde{\Theta}_2(\phi_1), \tilde{\Theta}_2(\phi_2)) \le 2d_{\mathcal{N}_s}(\phi_1, \phi_2).$$

If we adopt $\tilde{\Theta}_2(x)$, the main difference in proof for convergence rate of kNN is the shape of neighborhood. Instead of $\mathcal{B}(x,r,\|\cdot\|)$, we consider the following small ball defined by $\tilde{\Theta}_2(x)$

$$\mathcal{B}(x,r,\|\cdot\|_{\tilde{\Theta}_2}) = \{y \in \mathcal{M} : \|\tilde{\Theta}_2(x) - \tilde{\Theta}_2(y)\| \le r\}.$$

Similarly, we can define r_a as the radius such that $\mu(\mathcal{B}(x, r_a, \|\cdot\|_{\tilde{\Theta}_2})) = a$. It is sufficient to characterize $\sup_{y \in \mathcal{B}(x, r_{2k/s}, \|\cdot\|_{\tilde{\Theta}_2})} |\gamma(y) - \gamma(x)|$ as the rest of proof is the same with the case of \hat{h}_X . As $\|\tilde{\Theta}_2(x) - \tilde{\Theta}_2(y)\| \leq d_{\mathcal{N}'_s}(\tilde{\Theta}_2(x), \tilde{\Theta}_2(y)) \leq 2d_{\mathcal{N}_s}(\phi_x, \phi_y)$ where $x \in \mathcal{M}(\phi_x)$ and $y \in \mathcal{M}(\phi_y)$, we have

$$\mathcal{B}(x, r/2, d_{\mathcal{N}_s}) = \{ y \in \mathcal{M} : d_{\mathcal{N}_s}(\phi_x, \phi_y) \le r/2 \} \subset \mathcal{B}(x, r, \| \cdot \|_{\tilde{\Theta}_2}).$$

We can apply the Bishop-Gromov inequality and the fact $\mathcal{M} = T(\mathcal{N}_s \times \mathcal{N}_v)$ to have

$$\operatorname{Vol}\mathcal{B}(x,r/2,d_{\mathcal{N}_s}) = \operatorname{Vol}\mathcal{N}_v \times \operatorname{Vol}\left\{\phi_y \in \mathcal{N}_s : d_{\mathcal{N}_s}(\phi_x,\phi_y) \le r/2\right\} \ge \operatorname{Vol}\mathcal{N}_v w_{d_s}(r/2)^{d_s},$$

which immediately leads to

$$f_{\min} \operatorname{Vol} \mathcal{N}_v w_{d_s} r_{2k/s}^{d_s} / 2^{d_s} \le \frac{2k}{s}.$$

Thus, we can conclude $r_{2k/s} \leq (2^{d_s+1}/f_{\min} \text{Vol} \mathcal{N}_v w_{d_s})^{1/d_s} (k/s)^{1/d_s}$. If $\|\tilde{\Theta}_2(x) - \tilde{\Theta}_2(y)\| \leq r_{2k/s}$, then, for large enough s,

$$d_{\mathcal{N}_s}(\phi_x, \phi_y) \le 2d_{\mathcal{N}_s'}(\tilde{\Theta}_2(\phi_x), \tilde{\Theta}_2(\phi_y)) \le 2r_{2k/s}(1 + Cr_{2k/s}) \le 4\left(\frac{2^{d_s+1}}{f_{\min} \text{Vol} \mathcal{N}_v w_{d_s}}\right)^{1/d_s} (k/s)^{1/d_s}.$$

This leads to that if $\|\tilde{\Theta}_2(x) - \tilde{\Theta}_2(y)\| \le r_{2k/s}$, then

$$|\gamma(y) - \gamma(x)| = |\tilde{\gamma}(\phi_y) - \tilde{\gamma}(\phi_x)| \le L d_{\mathcal{N}_s}(\phi_x, \phi_y)^{\alpha} \le L \left(\frac{2^{3d_s + 1}}{f_{\min} \text{Vol} \mathcal{N}_v w_{d_s}}\right)^{\alpha/d_s} (k/s)^{\alpha/d_s}.$$

An application of the same arguments in te proof for \hat{h}_X suggests

$$r(\hat{h}_{\Theta_2(X)}) \le \tilde{C}' s^{-\alpha(\beta+1)/(2\alpha+d_s)}.$$

where

$$\tilde{C}' = 3C_0(2L)^{\beta+1} \left(\frac{2^{3d_s+1}\kappa}{\text{Vol}\mathcal{N}_v w_{d_s}}\right)^{\alpha(\beta+1)/d_s} c_0^{\alpha(\beta+1)/d_s}.$$

D.2.3 Proof for $\hat{h}_{\Theta_1(X)}$

Finally, we work on $\hat{h}_{\Theta_1(X)}$. Note that

$$\|\tilde{\Theta}_2(x) - \tilde{\Theta}_2(y)\| \le \|\tilde{\Theta}_1(x) - \tilde{\Theta}_1(y)\| \le e^{l_0 \lambda_{N_0}} \|\tilde{\Theta}_2(x) - \tilde{\Theta}_2(y)\|.$$

We can apply the similar arguments to obtain

$$r(\hat{h}_{\Theta_1(X)}) \le \tilde{C}' \left(e^{-d_s l_0 \lambda_{N_0}} s\right)^{-\alpha(\beta+1)/(2\alpha+d_s)}$$

D.3 Proof for Theorem 4

D.3.1 Proof for $\hat{h}_{\hat{\Theta}_2(X)}$

When we adopt a different data representation in k-NN, the main difference in the proof is the shape of neighborhood. Specifically, we need to consider the following neighborhood

$$\mathcal{B}(x, r, \|\cdot\|_{\hat{\Theta}_2}) = \{ y \in \mathcal{M} : \|\hat{\Theta}_2(x) - \hat{\Theta}_2(y)\| \le r \}.$$

We define r_a as the radius such that $\mu(\mathcal{B}(x, r_a, \|\cdot\|_{\hat{\Theta}_2})) = a$. By Theorem 3, we can know that

$$\frac{1}{\kappa} \|\Theta_2(x) - \Theta_2(y)\| - \frac{1}{\kappa} \sqrt{N_0} \epsilon_{m,n} \le \|\hat{\Theta}_2(x) - \hat{\Theta}_2(y)\| \le \kappa \|\Theta_2(x) - \Theta_2(y)\| + \kappa \sqrt{N_0} \epsilon_{m,n} \le \|\hat{\Theta}_2(x) - \hat{\Theta}_2(y)\| \le \kappa \|\Theta_2(x) - \Theta_2(y)\| + \kappa \sqrt{N_0} \epsilon_{m,n} \le \|\hat{\Theta}_2(x) - \hat{\Theta}_2(y)\| \le \kappa \|\Theta_2(x) - \Theta_2(y)\| + \kappa \sqrt{N_0} \epsilon_{m,n} \le \|\hat{\Theta}_2(x) - \hat{\Theta}_2(y)\| \le \kappa \|\Theta_2(x) - \hat{$$

where

$$\epsilon_{m,n} = \tilde{C}'' \left(\left(\frac{\log m}{m} \right)^{1/(4d+13)} + \left(\frac{\log m}{n} \right)^{1/(2d+5)} \right).$$

Therefore, we can know that

$$\mathcal{B}\left(x, \frac{r - \kappa \sqrt{N_0} \epsilon_{m,n}}{\kappa}, \|\cdot\|_{\Theta_2}\right) \subset \mathcal{B}(x, r, \|\cdot\|_{\hat{\Theta}_2})$$

Following the same arguments in the proof of Theorem 2, we have

$$f_{\min} \text{Vol} \mathcal{N}_v w_{d_s} \left(\frac{r_{2k/s} - \kappa \sqrt{N_0} \epsilon_{m,n}}{\kappa} \right)^{d_s} / 2^{d_s} \le \frac{2k}{s},$$

which leads to

$$r_{2k/s} \le \kappa \left[\sqrt{N_0} \epsilon_{m,n} + \left(\frac{2^{d_s+1}}{f_{\min} \text{Vol} \mathcal{N}_v w_{d_s}} \right)^{1/d_s} (k/s)^{1/d_s} \right].$$

Hence, we can conclude that when $y \in \mathcal{B}(x, r_{2k/s}, \|\cdot\|_{\hat{\Theta}_2})$,

$$d_{\mathcal{N}_s}(\phi_x, \phi_y) \le 4\kappa \left[\sqrt{N_0} \epsilon_{m,n} + \left(\frac{2^{d_s+1}}{f_{\min} \text{Vol} \mathcal{N}_v w_{d_s}} \right)^{1/d_s} (k/s)^{1/d_s} \right].$$

where $x \in \mathcal{M}(\phi_x)$ and $y \in \mathcal{M}(\phi_y)$. This immediately suggests

$$r(\hat{h}_{\hat{\Theta}_2(X)}) \leq 3C_0 \left(2L\kappa^{\alpha} \left[\left(\frac{2^{3d_s+1}}{f_{\min} \text{Vol} \mathcal{N}_v w_{d_s}} \right)^{1/d_s} (k/s)^{1/d_s} + 4\sqrt{N_0} \epsilon_{m,n} \right]^{\alpha} \right)^{\beta+1}$$

$$\leq 2\tilde{C}' \kappa^{\alpha(\beta+1)} s^{-\alpha(\beta+1)/(2\alpha+d_s)} + \tilde{C}''' \epsilon_{m,n}^{\alpha(\beta+1)},$$

where

$$\tilde{C}'''' = 6C_0(2L)^{\beta+1} (4\kappa)^{\alpha(\beta+1)} N_0^{\alpha(\beta+1)/2}.$$

D.3.2 Proof for $\hat{h}_{\hat{\Theta}_1(X)}$

We can have the similar conclusion if we note that

$$\frac{1}{\kappa} \|\Theta_1(x) - \Theta_1(y)\| - \frac{1}{\kappa} \sqrt{N_0} \epsilon_{m,n} \le \|\hat{\Theta}_1(x) - \hat{\Theta}_1(y)\| \le \kappa \|\Theta_1(x) - \Theta_1(y)\| + \kappa \sqrt{N_0} \epsilon_{m,n}.$$

D.4 Proof for Theorem 3

The main idea in the proof is to apply a similar strategy in Dunson et al. (2021), but we will point out the difference and provide the new gradients necessary for the new proof. See also Von Luxburg et al. (2008). The main difference is due to the facts that we use a randomized kernel and we do not normalize the eigenvectors. We divided the proof in five steps. Recall the definition

$$\tilde{h}_{t}^{(1)}(\phi_{1},\phi_{2}) = \frac{\tilde{h}_{t}(\phi_{1},\phi_{2})}{f_{s,t}(\phi_{1})f_{s,t}(\phi_{2})}, \quad \text{where} \quad f_{s,t}(\phi_{1}) = \int \tilde{h}_{t}(\phi_{1},\phi_{2})f_{s}(\phi_{2})d\phi_{2}$$

and

$$\mathcal{P}_{t,1}g(\phi_1) = \int \frac{\tilde{h}_t^{(1)}(\phi_1, \phi_2)}{D_t^{(1)}(\phi_1)} g(\phi_2) f_s(\phi_2) d\phi_2, \quad \text{where} \quad D_t^{(1)}(\phi_1) = \int \tilde{h}_t^{(1)}(\phi_1, \phi_2) f_s(\phi_2) d\phi_2.$$

Similarly, we define the corresponding empirical version

$$\tilde{h}_{m,t}^{(1)}(\phi,\phi') = \frac{\tilde{h}_t(\phi,\phi')}{f_{s,m,t}(\phi)f_{s,m,t}(\phi')}, \quad \text{where} \quad f_{s,m,t}(\phi) = \frac{1}{m} \sum_{i=1}^m \tilde{h}_t(\phi,\phi_i)$$

and

$$\mathcal{P}_{m,t,1}g(\phi) = \frac{1}{m} \sum_{i=1}^{m} \frac{\tilde{h}_{m,t}^{(1)}(\phi,\phi_i)}{D_{m,t}^{(1)}(\phi)} g(\phi_i), \quad \text{where} \quad D_{m,t}^{(1)}(\phi) = \frac{1}{m} \sum_{i=1}^{m} \tilde{h}_{m,t}^{(1)}(\phi,\phi_i).$$

The discrete version operator defined by $\tilde{h}_t(\phi, \phi')$ can be written as

$$\tilde{W}^{(1)} = \tilde{D}^{-1} \tilde{W} \tilde{D}^{-1}, \quad \text{where} \quad \tilde{D}_{i,i} = \frac{1}{m} \sum_{j} \tilde{W}_{i,j}$$

and

$$\tilde{P}^{(1)} = (\tilde{D}^{(1)})^{-1} \tilde{W}^{(1)}, \quad \text{where} \quad \tilde{D}_{i,i}^{(1)} = \sum_{i} \tilde{W}_{i,j}^{(1)}$$

Different from $P^{(1)}$, the weight is defined as $\tilde{W}_{i,j} = \tilde{h}_t(\phi_i, \phi_j)$ in $\tilde{P}^{(1)}$. Recall $P^{(1)}$ can be written as the following equivalent form

$$W^{(1)} = D^{-1}WD^{-1}$$
, where $D_{i,i} = \frac{1}{m} \sum_{j} W_{i,j}$

and

$$P^{(1)} = (D^{(1)})^{-1} W^{(1)}, \quad \text{where} \quad D_{i,i}^{(1)} = \sum_{i} W_{i,j}^{(1)}.$$

D.4.1 Step 1: spectral convergence of $(I - \mathcal{P}_{t,1})/t$ to $\mathcal{L}_{\mathcal{N}_s}$

To show the convergence, we define the heat kernel based operator \mathcal{H}_t on \mathcal{N}_s

$$\mathcal{H}_t g(\phi_1) = \int H_t(\phi_1, \phi_2) g(\phi_2) d\phi_2, \quad \text{where} \quad H_t(\phi_1, \phi_2) = \sum_{l=0}^{\infty} e^{-\lambda_l t} \eta_l(\phi_1) \eta_l(\phi_2),$$

where λ_1, \ldots and $\eta(\phi), \ldots$ are the eigenvalues and eigenvectors of $\mathcal{L}_{\mathcal{N}_s}$. Given \mathcal{H}_t , we can also define a residue operator $\mathcal{R}_t = (I - \mathcal{H}_t)/t - (I - \mathcal{P}_{t,1})/t = (\mathcal{P}_{t,1} - \mathcal{H}_t)/t$. Lemma 8 and 9 characterize the properties of \mathcal{R}_t in our setting. After introducing Lemma 7, 8, and 9, we can study the convergence of $(I - \mathcal{P}_{t,1})/t$ in the same way as Dunson et al. (2021) (see its Proposition 1). Specifically, if we denote the eigenfunction and eigenvalue of $(I - \mathcal{P}_{t,1})/t$ by $(\lambda_{l,t}, \eta_{l,t})$ for $l = 1, \ldots, N$, we can show that when t is smaller than some constant depending on λ_N and Γ_N , then

$$|\lambda_{l,t} - \lambda_l| \le t^{3/4}$$
, $||a_l \eta_{l,t} - \eta_l|| \le t^{3/4}$, and $||a_l \eta_{l,t} - \eta_l||_{\infty} \le t^{1/2}$

where $a_l \in \{-1, 1\}$.

D.4.2 Step 2: convergence of $\mathcal{P}_{m,t,1}$ to $\mathcal{P}_{t,1}$

To show the convergence of $\mathcal{P}_{m,t,1}$, we need to study the following the process

$$\sup_{\phi' \in \mathcal{N}_s} \left| \frac{1}{m} \sum_{i=1}^m \tilde{h}_t(\phi_i, \phi') - \int_{\mathcal{N}_s} \tilde{h}_t(\phi, \phi') f_s(\phi) d\phi \right|,$$

$$\sup_{\phi' \in \mathcal{N}_s} \left| \frac{1}{m} \sum_{i=1}^m g(\phi_i) \tilde{h}_t^{(1)}(\phi_i, \phi') - \int_{\mathcal{N}_s} g(\phi) \tilde{h}_t^{(1)}(\phi, \phi') f_s(\phi) d\phi \right|,$$

and

$$\sup_{\phi',\phi''\in\mathcal{N}_s} \left| \frac{1}{m} \sum_{i=1}^m \tilde{h}_t^{(1)}(\phi_i,\phi'') \tilde{h}_t^{(1)}(\phi_i,\phi') - \int_{\mathcal{N}_s} \tilde{h}_t^{(1)}(\phi,\phi'') \tilde{h}_t^{(1)}(\phi,\phi') f_s(\phi) d\phi \right|.$$

The Lemma 6 help characterize the convergence of the above empirical process. After having Lemma 6, we can then apply the same arguments in Proposition 3 of Dunson et al. (2021) to show that if m is large enough so that $(\sqrt{-\log t} + \sqrt{\log m}) / \sqrt{m} t^{d/2} < C$, then

$$|\lambda_{l,t} - \lambda_{l,m,t}| \le \frac{C}{\sqrt{m}t^{(2d+5)/2}} \left(\sqrt{-\log t} + \sqrt{\log m}\right)$$

and

$$||a_l \eta_{l,t} - \eta_{l,m,t}||_{\infty} \le \frac{C}{\sqrt{m} t^{(2d+3)/2}} \left(\sqrt{-\log t} + \sqrt{\log m}\right)$$

with probability at least $1 - m^{-2}$. Here $(\lambda_{l,m,t}, \eta_{l,m,t})$ for l = 1, ..., N are the eigenvalues and eigenfunctions of $(I - \mathcal{P}_{m,t,1})/t$.

D.4.3 Step 3: connection between $\mathcal{P}_{m,t,1}$ and $\tilde{P}^{(1)}$

This step aims to build the connection between $\mathcal{P}_{m,t,1}$ and $\tilde{P}^{(1)}$, that is, there is a one-to-one correspondence between the eigenpairs of $\mathcal{P}_{m,t,1}$ and the eigenpairs of $\tilde{P}^{(1)}$. Specifically, let $(\lambda, g(\phi))$ be an eigenpair of $\mathcal{P}_{m,t,1}$ and \vec{g} be a m-dimensional vector such that $\vec{g}_i = g(\phi_i)$. Note that

$$\begin{split} [\tilde{P}^{(1)}\vec{g}]_{i} &= \frac{\sum_{i'} \tilde{W}_{i,i'}^{(1)} g(\phi_{i'})}{\sum_{i'} \tilde{W}_{i,i'}^{(1)}} = \frac{\sum_{i'} \tilde{W}_{i,i'} g(\phi_{i'}) / \tilde{D}_{i,i} \tilde{D}_{i',i'}}{\sum_{i'} \tilde{W}_{i,i'} / \tilde{D}_{i,i} \tilde{D}_{i',i'}} \\ &= \frac{\sum_{i'} \tilde{h}_{t}(\phi_{i}, \phi_{i'}) g(\phi_{i'}) / f_{s,m,t}(\phi_{i}) f_{s,m,t}(\phi_{i'})}{\sum_{i'} \tilde{h}_{t}(\phi_{i}, \phi_{i'}) / f_{s,m,t}(\phi_{i}) f_{s,m,t}(\phi_{i'})} \\ &= \frac{\sum_{i'} \tilde{h}_{m,t}^{(1)}(\phi_{i}, \phi_{i'}) g(\phi_{i'})}{\sum_{i'} \tilde{h}_{m,t}^{(1)}(\phi_{i}, \phi_{i'})} \\ &= \mathcal{P}_{m,t,1} g(\phi_{i}) = \lambda g(\phi_{i}). \end{split}$$

Therefore, (λ, \vec{g}) is an eigenpair of $\tilde{P}^{(1)}$.

On the other hand, let (λ, \vec{q}) be an eigenpair of $\tilde{P}^{(1)}$. Given \vec{q} , define a function

$$g(\phi) = \frac{1}{\lambda} \frac{\sum_{i'} \tilde{h}_t(\phi, \phi_{i'}) \vec{g}_{i'} / f_{s,m,t}(\phi) f_{s,m,t}(\phi_{i'})}{\sum_{i'} \tilde{h}_t(\phi, \phi_{i'}) / f_{s,m,t}(\phi) f_{s,m,t}(\phi_{i'})}.$$

It is easy to check that

$$g(\phi_i) = \frac{1}{\lambda} \frac{\sum_{i'} \tilde{h}_t(\phi_i, \phi_{i'}) \vec{g}_{i'} / f_{s,m,t}(\phi_i) f_{s,m,t}(\phi_{i'})}{\sum_{i'} \tilde{h}_t(\phi_i, \phi_{i'}) / f_{s,m,t}(\phi_i) f_{s,m,t}(\phi_{i'})} = \frac{1}{\lambda} [\tilde{P}^{(1)} \vec{g}]_i = \vec{g}_i$$

and

$$\mathcal{P}_{m,t,1}g(\phi) = \frac{\sum_{i'} \tilde{h}_{t}(\phi, \phi_{i'})g(\phi_{i'})/f_{s,m,t}(\phi)f_{s,m,t}(\phi_{i'})}{\sum_{i'} \tilde{h}_{t}(\phi, \phi_{i'})/f_{s,m,t}(\phi)f_{s,m,t}(\phi_{i'})}$$

$$= \frac{\sum_{i'} \tilde{h}_{t}(\phi, \phi_{i'})\vec{g}_{i'}/f_{s,m,t}(\phi)f_{s,m,t}(\phi_{i'})}{\sum_{i'} \tilde{h}_{t}(\phi, \phi_{i'})/f_{s,m,t}(\phi)f_{s,m,t}(\phi_{i'})}$$

$$= \lambda g(\phi).$$

Therefore, $(\lambda, g(\phi))$ is an eigenpair of $\mathcal{P}_{m,t,1}$. So we prove that each eigenpair of $\tilde{P}^{(1)}$ corresponds to each eigenpair of $\mathcal{P}_{m,t,1}$. For each eigenpair of $(I - \mathcal{P}_{m,t,1})/t$, i.e., $(\lambda_{l,m,t}, \eta_{l,m,t})$, we write the corresponding eigenpair of $(I - \tilde{P}^{(1)})/t$ as $(\lambda_{l,m,t}, \vec{\eta}_{l,m,t})$.

D.4.4 Step 4: convergence of $P^{(1)}$ to $\tilde{P}^{(1)}$

Similar to Step 2, the idea is to apply perturbation theory for spectral projections (see, e.g., Atkinson, 1967). Recall $\vec{\eta}_{l,m,t}$ is the eigenvector of $\tilde{P}^{(1)}$. Let $\vec{\eta}_{l,m,n,t}$ be the eigenvector of $P^{(1)}$ and $\Pr_{\vec{\eta}_{l,m,n,t}}$ be the projection on $\vec{\eta}_{l,m,n,t}$. We can apply Theorem 3 in Atkinson (1967) or Theorem 5 in Dunson et al. (2021) to have

$$\left\| \vec{\eta}_{l,m,t} - \Pr_{\vec{\eta}_{l,m,n,t}} \vec{\eta}_{l,m,t} \right\|_{\infty} \le 8 \left(\left\| (P^{(1)} - \tilde{P}^{(1)}) \frac{\vec{\eta}_{l,m,t}}{\|\vec{\eta}_{l,m,t}\|_{\infty}} \right\|_{\infty} + \frac{48}{\Gamma_{N}t} \left\| (\tilde{P}^{(1)} - P^{(1)}) P^{(1)} \right\|_{\infty} \right) \|\vec{\eta}_{l,m,t}\|_{\infty}$$

An application of Lemma 1 and Lemma 2 suggests

$$\left\| \vec{\eta}_{l,m,t} - \Pr_{\vec{\eta}_{l,m,t}, \vec{\eta}_{l,m,t}} \vec{\eta}_{l,m,t} \right\|_{\infty} \le \frac{1}{t} \left(\frac{C}{t^d \sqrt{mn}} \left(\sqrt{-\log t} + \sqrt{\log m} \right) + \frac{Ct^{2-d/2} \sqrt{\log m}}{\sqrt{n}} \right) \|\vec{\eta}_{l,m,t}\|_{\infty}$$

with probability at least $1-m^{-2}$. Following the same arguments in Proposition 3 of Dunson et al. (2021), we can show

$$|\lambda_{l,m,t} - \lambda_{l,m,n,t}| \le \frac{C}{t^{(2d+5)/2}\sqrt{mn}} \left(\sqrt{-\log t} + \sqrt{\log m}\right) + \frac{Ct^{2-(d+5)/2}\sqrt{\log m}}{\sqrt{n}}$$

and

$$||a_l \vec{\eta}_{l,m,t} - \vec{\eta}_{l,m,n,t}||_{\infty} \le \frac{C}{t^{(2d+3)/2} \sqrt{mn}} \left(\sqrt{-\log t} + \sqrt{\log m} \right) + \frac{Ct^{2-(d+3)/2} \sqrt{\log m}}{\sqrt{n}}$$

with probability at least $1 - m^{-2}$. Here, $\lambda_{l,m,n,t}$ is the eigenvalue of $(I - P^{(1)})/t$.

D.4.5 Step 5: finishing proof

We are ready to put the results from previous 4 steps together. Specifically, we have

$$|\lambda_l - \lambda_{l,m,n,t}| \le t^{3/4} + \frac{C}{\sqrt{m}t^{(2d+5)/2}} \left(\sqrt{-\log t} + \sqrt{\log m}\right) + \frac{C\sqrt{\log m}}{\sqrt{n}t^{(d+1)/2}}.$$

Since we choose $t \simeq (\log m/m)^{2/(4d+13)} + (\log m/n)^{2/(2d+5)}$, we have

$$|\lambda_l - \lambda_{l,m,n,t}| \le C \left(\left(\frac{\log m}{m} \right)^{3/(8d+26)} + \left(\frac{\log m}{n} \right)^{3/(4d+10)} \right).$$

To establish the bound for eigenvectors, we need to be aware of the difference in normalization for eigenfunctions and eigenvectors. The eigenfunction is normalized in the sense of $L^2(\mathcal{N}_s)$, while eigenvectors is normalized in the sense of ℓ_2 which relies on the density $f_s(\phi)$. Because $1/\kappa < f_s(\phi) < \kappa$, we can know that there exists a normalization constant $c_{\kappa,l}$ such that $1/\kappa < c_{\kappa,l} < \kappa$ and

$$|a_l c_{\kappa,l}[\vec{\eta}_{l,m,n,t}]_i - \eta_l(\phi_i)| \le t^{1/2} + \frac{C}{\sqrt{m}t^{(2d+3)/2}} \left(\sqrt{-\log t} + \sqrt{\log m}\right) + \frac{C\sqrt{\log m}}{\sqrt{n}t^{(d-1)/2}}.$$

Since we choose $t \simeq (\log m/m)^{2/(4d+13)} + (\log m/n)^{2/(2d+5)}$, we have

$$|a_l c_{\kappa,l}[\vec{\eta}_{l,m,n,t}]_i - \eta_l(\phi_i)| \le C \left(\left(\frac{\log m}{m} \right)^{1/(4d+13)} + \left(\frac{\log m}{n} \right)^{1/(2d+5)} \right).$$

We now complete the proof.

D.5 Technical Lemmas and Proofs

Lemma 1. Assume the assumptions in Lemma 3 hold. Then, we have

$$\|(\tilde{P}^{(1)} - P^{(1)})P^{(1)}\|_{\infty} \le \frac{C}{t^d\sqrt{mn}} \left(\sqrt{-\log t} + \sqrt{\log m}\right) + \frac{Ct^{2-d/2}\sqrt{\log m}}{\sqrt{n}}.$$

with probability at least $1 - m^{-2}$. Here, the constant C depends on d, diameter of \mathcal{M} , the curvature of \mathcal{N}_v , d_v , the injectivity radius and reach of manifold \mathcal{M} , d_s , the diameter of \mathcal{N}_s , κ and C^0 norm of f_s .

Proof. We introduce an intermediate operator between $P^{(1)}$ and $\tilde{P}^{(1)}$, which is defined as

$$\bar{P}^{(1)} = (\tilde{D}^{(1)})^{-1} \bar{W}^{(1)}, \quad \text{where} \quad \bar{W}^{(1)} = \tilde{D}^{-1} W \tilde{D}^{-1}.$$

By definition, we have

$$\begin{split} \|(\tilde{P}^{(1)} - P^{(1)})P^{(1)}\|_{\infty} \leq & \|\tilde{P}^{(1)}P^{(1)} - \tilde{P}^{(1)}\bar{P}^{(1)}\|_{\infty} + \|\tilde{P}^{(1)}\bar{P}^{(1)} - \bar{P}^{(1)}\bar{P}^{(1)}\|_{\infty} \\ & + \|\bar{P}^{(1)}\bar{P}^{(1)} - \bar{P}^{(1)}P^{(1)}\|_{\infty} + \|\bar{P}^{(1)}P^{(1)} - P^{(1)}P^{(1)}\|_{\infty} \\ \leq & \|P^{(1)} - \bar{P}^{(1)}\|_{\infty} (\|\tilde{P}^{(1)}\|_{\infty} + \|\bar{P}^{(1)}\|_{\infty} + \|P^{(1)}\|_{\infty}) + \|(\tilde{P}^{(1)} - \bar{P}^{(1)})\bar{P}^{(1)}\|_{\infty} \\ \leq & C\|P^{(1)} - \bar{P}^{(1)}\|_{\infty} + \|(\tilde{P}^{(1)} - \bar{P}^{(1)})\bar{P}^{(1)}\|_{\infty}. \end{split}$$

Hence, it is sufficient to bound $||P^{(1)} - \bar{P}^{(1)}||_{\infty}$ and $||(\tilde{P}^{(1)} - \bar{P}^{(1)})\bar{P}^{(1)}||_{\infty}$. For $||P^{(1)} - \bar{P}^{(1)}||_{\infty}$, note that

$$\begin{split} \|P^{(1)} - \bar{P}^{(1)}\|_{\infty} &= \sup_{g:|g_{i}| \leq 1} \sup_{i} \left| \frac{\sum_{i'} W_{i,i'}^{(1)} g_{i'}}{\sum_{i'} W_{i,i'}^{(1)}} - \frac{\sum_{i'} \bar{W}_{i,i'}^{(1)} g_{i'}}{\sum_{i'} \tilde{W}_{i,i'}^{(1)}} \right| \\ &= \sup_{g:|g_{i}| \leq 1} \sup_{i} \left| \frac{\sum_{i'} W_{i,i'}^{(1)} g_{i'}}{\sum_{i'} W_{i,i'}^{(1)}} - \frac{\sum_{i'} W_{i,i'}^{(1)} g_{i'}}{\sum_{i'} \tilde{W}_{i,i'}^{(1)}} \right| \\ &\leq \sup_{g:|g_{i}| \leq 1} \sup_{i} \left(\left| \frac{\sum_{i'} W_{i,i'}^{(1)} g_{i'}}{\sum_{i'} W_{i,i'}^{(1)}} - \frac{\sum_{i'} W_{i,i'}^{(1)} g_{i'}}{\sum_{i'} \tilde{W}_{i,i'}^{(1)}} \right| + \left| \frac{\sum_{i'} W_{i,i'}^{(1)} g_{i'}}{\sum_{i'} \tilde{W}_{i,i'}^{(1)}} - \frac{\sum_{i'} \bar{W}_{i,i'}^{(1)}}{\sum_{i'} \tilde{W}_{i,i'}^{(1)}} - \frac{\sum_{i'} W_{i,i'}^{(1)} g_{i'}}{\sum_{i'} \tilde{W}_{i,i'}^{(1)}} \right| \\ &\leq \sup_{g:|g_{i}| \leq 1} \sup_{i} \left(\left| \frac{\sum_{i'} W_{i,i'}^{(1)} - \sum_{i'} \tilde{W}_{i,i'}^{(1)}}{\sum_{i'} \tilde{W}_{i,i'}^{(1)}} + \sup_{g:|g_{i}| \leq 1} \sup_{i} \left(\frac{\sum_{i'} W_{i,i'}^{(1)} - \bar{W}_{i,i'}^{(1)} g_{i'}}{\sum_{i'} \tilde{W}_{i,i'}^{(1)}} \right) \right. \\ &\leq \sup_{i} \frac{\left| \sum_{i'} W_{i,i'}^{(1)} - \sum_{i'} \tilde{W}_{i,i'}^{(1)} \right|}{\sum_{i'} \tilde{W}_{i,i'}^{(1)}} + \sup_{g:|g_{i}| \leq 1} \sup_{i} \left(\frac{1}{\sum_{i'} \tilde{W}_{i,i'}^{(1)}} \right| \sum_{i'} \left(\frac{W_{i,i'}}{D_{i,i}D_{i',i'}} - \frac{W_{i,i'}}{\tilde{D}_{i,i}\tilde{D}_{i',i'}} \right) g_{i'} \right| \right) \\ &\leq \sup_{i} \frac{\left| \sum_{i'} W_{i,i'}^{(1)} - \sum_{i'} \tilde{W}_{i,i'}^{(1)} \right|}{\sum_{i'} \tilde{W}_{i,i'}^{(1)}} + \sup_{g:|g_{i}| \leq 1} \sup_{i} \left(\frac{1}{\sum_{i'} \tilde{W}_{i,i'}^{(1)}} \right) \sum_{i'} \left(\frac{W_{i,i'}}{D_{i,i}D_{i',i'}} - \frac{W_{i,i'}}{\tilde{D}_{i,i}\tilde{D}_{i',i'}} \right) g_{i'} \right| \right) \\ &\leq \sup_{i} \frac{\left| \sum_{i'} W_{i,i'}^{(1)} - \sum_{i'} \tilde{W}_{i,i'}^{(1)}} \right|}{\sum_{i'} \tilde{W}_{i,i'}^{(1)}} + \sup_{g:|g_{i}| \leq 1} \sup_{i} \left(\frac{1}{\sum_{i'} \tilde{W}_{i,i'}^{(1)}} \right) \sum_{i'} \left(\frac{W_{i,i'}}{D_{i,i}D_{i',i'}} - \frac{W_{i,i'}}{\tilde{D}_{i',i'}} \right) g_{i'} \right| \right) \\ &\leq \sup_{i} \frac{\left| \sum_{i'} W_{i,i'}^{(1)} - \sum_{i'} \tilde{W}_{i,i'}^{(1)}} \right|}{\sum_{i'} \tilde{W}_{i,i'}^{(1)}} + \sup_{g:|g_{i}| \leq 1} \sup_{i} \left(\frac{1}{\sum_{i'} \tilde{W}_{i,i'}^{(1)}} \right) \sum_{i'} \left(\frac{W_{i,i'}}{D_{i,i}D_{i',i'}} - \frac{W_{i,i'}}{\tilde{D}_{i'}} \right) \left(\frac{W_{i,i'}}{D_{i,i'}} - \frac{W_{i,i'}}{D_{i,i'}} \right) \left(\frac{W_{i,i'}}{D_{i'}} - \frac{W_{i,i'}}{D_{i'}} \right) \left(\frac{W_{i,i'}}{D_{i'}} - \frac{W_{i,i'}}{D_{i'}} \right) \left(\frac{W_{i,i'}}{D_{i'}} - \frac{W_{i$$

We can apply the similar arguments in the proof of Lemma 2 to show that

$$||P^{(1)} - \bar{P}^{(1)}||_{\infty} \le \frac{C}{t^d \sqrt{mn}} \left(\sqrt{-\log t} + \sqrt{\log m} \right) + \frac{Ct^{2-d/2} \sqrt{\log m}}{\sqrt{n}}.$$

For
$$\|(\tilde{P}^{(1)} - \bar{P}^{(1)})\bar{P}^{(1)}\|_{\infty}$$
, note that

$$\begin{split} & \| (\tilde{P}^{(1)} - \bar{P}^{(1)}) \bar{P}^{(1)} \|_{\infty} \\ & = \sup_{g:|g_{i}| \leq 1} \sup_{i} \left| \left[(\tilde{P}^{(1)} - \bar{P}^{(1)}) \bar{P}^{(1)} g \right]_{i} \right| \\ & = \sup_{i} \sup_{g:|g_{i}| \leq 1} \left| \frac{1}{\sum_{i'} \tilde{W}_{i,i'}^{(1)}} \sum_{i'} \tilde{W}_{i,i'}^{(1)} \frac{\sum_{i''} \bar{W}_{i',i''}^{(1)} g_{i''}}{\sum_{i''} \tilde{W}_{i',i''}^{(1)}} - \frac{1}{\sum_{i'} \tilde{W}_{i,i'}^{(1)}} \sum_{i''} \bar{W}_{i,i'}^{(1)} \frac{\sum_{i''} \bar{W}_{i',i''}^{(1)} g_{i''}}{\sum_{i''} \tilde{W}_{i',i''}^{(1)} g_{i''}} \right| \\ & \leq \sup_{i} \frac{1}{(\min_{i} \sum_{i'} \tilde{W}_{i,i'}^{(1)})^{2}} \sup_{g:|g_{i}| \leq 1} \left(\min_{i} \sum_{i'} \tilde{W}_{i,i'}^{(1)} \sum_{i''} \bar{W}_{i',i'}^{(1)} \right) \left| \sum_{i'} \tilde{W}_{i,i'}^{(1)} \frac{\sum_{i''} \bar{W}_{i',i''}^{(1)} g_{i''}}{\sum_{i''} \tilde{W}_{i',i''}^{(1)} g_{i''}} - \sum_{i'} \bar{W}_{i,i'}^{(1)} \frac{\sum_{i''} \tilde{W}_{i',i''}^{(1)} g_{i''}}{\sum_{i''} \tilde{W}_{i',i''}^{(1)} g_{i''}} \right| \\ & \leq Ct^{d} \sup_{g:|g_{i}| \leq 1} \frac{\max_{i',i''} \bar{W}_{i',i''}^{(1)}}{m^{2}} \left| \sum_{i'} \tilde{W}_{i,i'}^{(1)} \sum_{i''} \frac{\bar{W}_{i',i''}^{(1)} g_{i''}}{\max_{i',i''} \bar{W}_{i',i''}^{(1)}} g_{i''} - \sum_{i'} \bar{W}_{i,i'}^{(1)} \sum_{i''} \frac{\bar{W}_{i',i''}^{(1)} g_{i''}}{\max_{i',i''} \bar{W}_{i',i''}^{(1)}} g_{i''} - \sum_{i'} \bar{W}_{i,i'}^{(1)} \sum_{i''} \frac{\bar{W}_{i',i''}^{(1)} g_{i''}}{\max_{i',i''} \bar{W}_{i',i''}^{(1)}} g_{i''} - \sum_{i'} \bar{W}_{i,i'}^{(1)} g_{i''} - \sum_{i''} \bar{W}_{i,i'}^{(1)} g_{i''} \right| \\ \leq C \sup_{i} \sup_{g:|g_{i}| \leq 1} \left| \frac{1}{m} \sum_{i''} \left(\frac{1}{m} \sum_{i''} \tilde{W}_{i,i'}^{(1)} - \bar{W}_{i,i'}^{(1)} \right) g_{i''} \right| \end{aligned}$$

By the definition, Lemma 4 and 3, we can show that

$$\left| \frac{1}{m} \sum_{i'} \tilde{W}_{i,i'}^{(1)} - \bar{W}_{i,i'}^{(1)} \right| = \frac{1}{\tilde{D}_{i,i} \tilde{D}_{i',i'}} \left| \frac{1}{m} \sum_{i'} (W_{i,i'} - \tilde{W}_{i,i'}) \right| \\ \leq \frac{C}{t^d \sqrt{mn}} \left(\sqrt{-\log t} + \sqrt{\log m} \right) + \frac{Ct^{2-d/2} \sqrt{\log m}}{\sqrt{n}}.$$

Putting above terms together yields

$$\|(\tilde{P}^{(1)} - \bar{P}^{(1)})\bar{P}^{(1)}\|_{\infty} \le \frac{C}{t^d\sqrt{mn}} \left(\sqrt{-\log t} + \sqrt{\log m}\right) + \frac{Ct^{2-d/2}\sqrt{\log m}}{\sqrt{n}}$$

We now complete the proof.

Lemma 2. Assume the assumptions in Lemma 3 hold and let $g = (g_1, \ldots, g_m)$ be a m-dimensional vector such that $|g_i| \le 1$ for $1 \le i \le m$. Then, we have

$$\|(\tilde{P}^{(1)} - P^{(1)})g\|_{\infty} \le \frac{C}{t^d \sqrt{mn}} \left(\sqrt{-\log t} + \sqrt{\log m}\right) + \frac{Ct^{2-d/2}\sqrt{\log m}}{\sqrt{n}}.$$

with probability at least $1 - m^{-2}$. Here, the constant C depends on d, diameter of \mathcal{M} , the curvature of \mathcal{N}_v , d_v , the injectivity radius and reach of manifold \mathcal{M} , d_s , the diameter of \mathcal{N}_s , κ and C^0 norm of f_s .

Proof. By definition of $P^{(1)}$ and $\tilde{P}^{(1)}$, we have

$$\begin{split} \|(\tilde{P}^{(1)} - P^{(1)})g\|_{\infty} &= \sup_{i} \left| \left[(P^{(1)} - \tilde{P}^{(1)})g \right]_{i} \right| \\ &= \sup_{i} \left| \frac{\sum_{i'} W_{i,i'}^{(1)} g_{i'}}{\sum_{i'} W_{i,i'}^{(1)}} - \frac{\sum_{i'} \tilde{W}_{i,i'}^{(1)} g_{i'}}{\sum_{i'} \tilde{W}_{i,i'}^{(1)}} \right| \\ &\leq \sup_{i} \left| \frac{\sum_{i'} W_{i,i'}^{(1)} g_{i'}}{\sum_{i'} W_{i,i'}^{(1)}} - \frac{\sum_{i'} W_{i,i'}^{(1)} g_{i'}}{\sum_{i'} \tilde{W}_{i,i'}^{(1)}} \right| + \sup_{i} \left| \frac{\sum_{i'} W_{i,i'}^{(1)} g_{i'}}{\sum_{i'} \tilde{W}_{i,i'}^{(1)}} - \frac{\sum_{i'} \tilde{W}_{i,i'}^{(1)} g_{i'}}{\sum_{i'} W_{i,i'}^{(1)}} \right| \\ &\leq \sup_{i} \left| \sum_{i'} W_{i,i'}^{(1)} g_{i'} \right| \frac{\left| \sum_{i'} W_{i,i'}^{(1)} - \sum_{i'} \tilde{W}_{i,i'}^{(1)} \right|}{\sum_{i'} W_{i,i'}^{(1)} \sum_{i'} \tilde{W}_{i,i'}^{(1)}} + \sup_{i} \frac{\left| \sum_{i'} (W_{i,i'}^{(1)} - \tilde{W}_{i,i'}^{(1)}) g_{i'} \right|}{\sum_{i'} \tilde{W}_{i,i'}^{(1)}} \right| \\ &\leq C t^{d/2} \sup_{i} \left(\left| \frac{1}{m} \sum_{i'} (W_{i,i'}^{(1)} - \tilde{W}_{i,i'}^{(1)}) \right| + \left| \frac{1}{m} \sum_{i'} (W_{i,i'}^{(1)} - \tilde{W}_{i,i'}^{(1)}) g_{i'} \right| \right) \end{split}$$

Hence, It is sufficient to bound the following terms

$$\left| \frac{1}{m} \sum_{i'} (W_{i,i'}^{(1)} - \tilde{W}_{i,i'}^{(1)}) g_{i'} \right| \quad \text{and} \quad \left| \frac{1}{m} \sum_{i'} (W_{i,i'}^{(1)} - \tilde{W}_{i,i'}^{(1)}) \right|.$$

Note that

$$\begin{split} \left| \frac{1}{m} \sum_{i'} (W_{i,i'}^{(1)} - \tilde{W}_{i,i'}^{(1)}) g_{i'} \right| &= \left| \frac{1}{m} \sum_{i'} \left(\frac{W_{i,i'}}{D_{i,i} D_{i',i'}} - \frac{\tilde{W}_{i,i'}}{\tilde{D}_{i,i} \tilde{D}_{i',i'}} \right) g_{i'} \right| \\ &= \underbrace{\left| \frac{1}{m} \frac{\sum_{i'} (W_{i,i'} - \tilde{W}_{i,i'}) g_{i'}}{\tilde{D}_{i,i} \tilde{D}_{i',i'}} \right|}_{A_i} + \underbrace{\left| \frac{1}{m} \sum_{i'} \left(\frac{W_{i,i'}}{D_{i,i} D_{i',i'}} - \frac{W_{i,i'}}{\tilde{D}_{i,i} \tilde{D}_{i',i'}} \right) g_{i'} \right|}_{B_i} \end{split}$$

We can bound A_i and B_i separately. For A_i , we can directly apply Lemma 4 and Lemma 3 to yield

$$A_i \le \frac{C}{t^d \sqrt{mn}} \left(\sqrt{-\log t} + \sqrt{\log m} \right) + \frac{Ct^{2-d/2} \sqrt{\log m}}{\sqrt{n}}.$$

For B_i , we have

$$\left| \frac{W_{i,i'}}{D_{i,i}D_{i',i'}} - \frac{W_{i,i'}}{\tilde{D}_{i,i}\tilde{D}_{i',i'}} \right| \leq \frac{|\tilde{D}_{i,i}\tilde{D}_{i',i'} - D_{i,i}D_{i',i'}|}{D_{i,i}D_{i',i'}\tilde{D}_{i,i}\tilde{D}_{i',i'}}
\leq \frac{|\tilde{D}_{i',i'} - D_{i',i'}|}{D_{i,i}D_{i',i'}} + \frac{|\tilde{D}_{i,i} - D_{i,i}|}{D_{i,i}\tilde{D}_{i,i}\tilde{D}_{i',i'}}
\leq \frac{C}{t^{3d/2}\sqrt{mn}} \left(\sqrt{-\log t} + \sqrt{\log m}\right) + \frac{Ct^{2-d}\sqrt{\log m}}{\sqrt{n}}.$$

Here, we apply Lemma 4 and Lemma 3. This suggests

$$B_i \le \frac{C}{t^{3d/2}\sqrt{mn}} \left(\sqrt{-\log t} + \sqrt{\log m} \right) + \frac{Ct^{2-d}\sqrt{\log m}}{\sqrt{n}}.$$

Putting all terms together, we have

$$\left| \frac{1}{m} \sum_{i'} (W_{i,i'}^{(1)} - \tilde{W}_{i,i'}^{(1)}) g_{i'} \right| \le \frac{C}{t^{3d/2} \sqrt{mn}} \left(\sqrt{-\log t} + \sqrt{\log m} \right) + \frac{Ct^{2-d} \sqrt{\log m}}{\sqrt{n}}.$$

We can have a similar bound for $\left|\sum_{i'}(W_{i,i'}^{(1)}-\tilde{W}_{i,i'}^{(1)})/m\right|$. Then we can complete the proof. \Box

Lemma 3. Suppose the assumptions in Lemma 4 hold and $g = (g_1, \ldots, g_m)$ is a m-dimensional vector such that $|g_i| \leq 1$ for $1 \leq i \leq m$. If $(\sqrt{-\log t} + \sqrt{\log m})/\sqrt{m}t^{d/2} < C_1$ and $t^2\sqrt{\log m}/\sqrt{n} < C_2$, with probability at least $1 - m^{-2}$, we have

- (a) For any $1 \le i \le m$, $ct^{d/2} \le \sum_{i'} W_{i,i'}/m \le Ct^{d/2}$
- (b) For any $1 \le i \le m$, $|\sum_{i'} W_{i,i'}^{(1)} g_{i'}/m| \le Ct^{-d/2}$
- (c) For any $1 \le i \le m$, $\sum_{i'} W_{i,i'}^{(1)} / m \ge ct^{-d/2}$
- (d) $||P^{(1)}||_{\infty} \le C$ and $||\bar{P}^{(1)}||_{\infty} \le C$

Here, the constant C depends on d, diameter of \mathcal{M} , the curvature of \mathcal{N}_v , d_v , the injectivity radius and reach of manifold \mathcal{M} , d_s , the diameter of \mathcal{N}_s , κ and C^0 norm of f_s .

Proof. From Step 2 in proof of Theorem 3, we can know

$$ct^{d/2} \le \frac{1}{m} \sum_{i'} \tilde{W}_{i,i'} \le Ct^{d/2}.$$

By Lemma 4, we can know that

$$\left| \frac{1}{m} \sum_{i'} (W_{i,i'} - \tilde{W}_{i,i'}) \right| \le \frac{C}{\sqrt{mn}} \left(\sqrt{-\log t} + \sqrt{\log m} \right) + \frac{Ct^{2+d/2} \sqrt{\log m}}{\sqrt{n}} \le Ct^{d/2}.$$

So we can prove (a). For (b), note that

$$\left| \frac{1}{m} \sum_{i'} W_{i,i'}^{(1)} g_{i'} \right| = \left| \frac{1}{m D_{i,i}} \sum_{i'} \frac{W_{i,i'} g_{i'}}{D_{i',i'}} \right| \le \frac{1}{(\min_i D_{i,i})^2} \left| \frac{1}{m} \sum_{i'} W_{i,i'} \right| \le C t^{-d/2}.$$

Similarly, for (c), we have

$$\frac{1}{m} \sum_{i'} W_{i,i'}^{(1)} = \frac{1}{mD_{i,i}} \sum_{i'} \frac{W_{i,i'}}{D_{i',i'}} \ge \frac{1}{(\max_i D_{i,i})^2} \frac{1}{m} \sum_{i'} W_{i,i'} \ge ct^{-d/2}.$$

After we have (b) and (c), we can naturally obtain (d).

Lemma 4. Recall the definition of $W_{i,i'}$ and $\tilde{W}_{i,i'}$ in the proof of Theorem 3. For any fixed $g = (g_1, \ldots, g_m)$ such that $|g_i| \leq 1$, we have

$$\mathbb{P}\left(\sup_{1\leq i\leq m}\left|\frac{1}{m}\sum_{i'}(W_{i,i'}-\tilde{W}_{i,i'})g_{i'}\right|\geq \frac{C}{\sqrt{mn}}\left(\sqrt{-\log t}+\sqrt{\log m}\right)+\frac{Ct^{2+d/2}\sqrt{\log m}}{\sqrt{n}}\right)\leq \frac{1}{m^2}.$$

Here, the constant C relies on d, diameter of \mathcal{M} , the curvature of \mathcal{N}_v , d_v and the injectivity radius and reach of manifold \mathcal{M} .

Proof. We first decompose $m^{-1} \sum_{i'} (W_{i,i'} - \tilde{W}_{i,i'}) g_{i'}$ into two parts

$$\frac{1}{m} \sum_{i'} (W_{i,i'} - \tilde{W}_{i,i'}) g_{i'} \\
= \underbrace{\frac{1}{m} \sum_{i'} (W_{i,i'} - \mathbb{E}(W_{i,i'} | \phi_{i'}, X_{i,1}, \dots, X_{i,n})) g_{i'}}_{A_i} + \underbrace{\frac{1}{m} \sum_{i'} \left(\mathbb{E}(W_{i,i'} | \phi_{i'}, X_{i,1}, \dots, X_{i,n}) - \tilde{W}_{i,i'} \right) g_{i'}}_{B_i}.$$

We will bound the above terms A_i and B_i separately. To bound A_i , we define

$$U(Y) = \frac{1}{m} \sum_{i'} \left(\frac{1}{n} \sum_{i'=1}^{n} \exp\left(-\frac{\|Y - X_{i',j'}\|^2}{t}\right) - \frac{1}{\text{Vol}\mathcal{N}_v} \int_{\mathcal{M}(\phi_{i'})} \exp\left(-\frac{\|Y - x\|^2}{t}\right) dx \right) g_{i'},$$

where $Y \in \mathcal{M}$. Clearly, $A_i = \sum_j U(X_{i,j})/n$. We apply chaining technique (Talagrand, 2014; Wang et al., 2021) to establish a bound for $\sup_{Y \in \mathcal{M}} |U(Y)|$. For any fixed $Y \in \mathcal{M}$, an application of Hoeffding's inequality suggests

$$\mathbb{P}\left(|U(Y)| > r\right) \le 2\exp(-2mnr^2)$$

For any $Y_1, Y_2 \in \mathcal{M}$,

$$\sup_{x} \left| \exp\left(-\frac{\|Y_1 - x\|^2}{t} \right) - \exp\left(-\frac{\|Y_2 - x\|^2}{t} \right) \right| \le \frac{2\|Y_1 - Y_2\|}{t}.$$

We can apply Hoeffding's inequality again to yield

$$\mathbb{P}(|U(Y_1) - U(Y_2)| > r) \le 2\exp(-2mnt^2r^2/||Y_1 - Y_2||^2).$$

In addition, the same argument in the proof of Lemma 20 in Dunson et al. (2021) shows that

$$N(\mathcal{M}, \gamma, \|\cdot\|) \le \left(\frac{8\operatorname{diam}(\mathcal{M})}{\gamma}\right)^{d(3d+11)/2}$$

where $N(\mathcal{M}, \gamma, \|\cdot\|)$ is the covering number of \mathcal{M} in the norm $\|\cdot\|$. Since $\mathbb{E}(U(Y)) = 0$, a standard chaining argument (see, e.g., Theorem2.2.27 in Talagrand, 2014) suggests

$$\mathbb{P}\left(\sup_{Y\in\mathcal{M}}|U(Y)|>\frac{C}{\sqrt{mn}}\left(\sqrt{-\log t}+r\right)\right)\leq C\exp(-r^2),$$

where C replies on d and diameter of \mathcal{M} . Hence, we can know that

$$\mathbb{P}\left(|A_i| > \frac{C}{\sqrt{mn}} \left(\sqrt{-\log t} + \sqrt{\log m}\right)\right) \le \frac{1}{2m^3}.$$

We then work on B_i . Given $Y \in \mathcal{M}$, define

$$V(Y) = \frac{1}{m} \sum_{i'=1}^{m} \left(\frac{1}{\operatorname{Vol} \mathcal{N}_{v}} \int_{\mathcal{M}(\phi_{i'})} \exp\left(-\frac{\|x - Y\|^{2}}{t}\right) dx - \tilde{W}_{i,i'} \right) g_{i'}.$$

It is clear that $B_i = \sum_{j=1}^n V(X_{i,j})/n$ and $\mathbb{E}(V(X_{i,j})) = 0$. Lemma 5 suggests

$$\left| \frac{1}{\operatorname{Vol} \mathcal{N}_v} \int_{\mathcal{M}(\phi_{i'})} \exp\left(-\frac{\|x - Y\|^2}{t} \right) dx - \tilde{W}_{i,i'} \right| < C \tilde{W}_{i,i'} t^2 + \exp\left(-\frac{r^2}{t} \right).$$

So, we have

$$|V(Y)| \le \frac{Ct^2}{m} \sum_{i'=1}^m \tilde{W}_{i,i'} + \exp\left(-\frac{r^2}{t}\right) \le Ct^{2+d/2} + \exp\left(-\frac{r^2}{t}\right) \le Ct^{2+d/2},$$

where we use $\sum_{i'} \tilde{W}_{i,i'}/m \leq Ct^{d/2}$. An application of Hoeffding's inequality yields

$$\mathbb{P}(|B_i| > r) \le 2 \exp\left(\frac{2r^2}{nCt^{4+d}}\right).$$

Putting results of A_i and B_i together yields

$$\mathbb{P}\left(|A_i + B_i| > \frac{C}{\sqrt{mn}} \left(\sqrt{-\log t} + \sqrt{\log m}\right) + \frac{Ct^{2+d/2}\sqrt{\log m}}{\sqrt{n}}\right) \le \frac{1}{m^3}$$

We can complete the proof by applying union bound.

Lemma 5. Recall the definition

$$\tilde{h}_t(\phi_1, \phi_2) = \frac{1}{\operatorname{Vol}^2 \mathcal{N}_v} \int_{\mathcal{M}(\phi_1)} \int_{\mathcal{M}(\phi_2)} \exp\left(-\frac{\|x - y\|^2}{t}\right) dx dy.$$

There exists a constant c such that when t < c, we have

$$\left| \frac{1}{\text{Vol} \mathcal{N}_v} \int_{\mathcal{M}(\phi_1)} \exp\left(-\frac{\|x - y\|^2}{t} \right) dx - \tilde{h}_t(\phi_1, \phi_2) \right| < C\tilde{h}_t(\phi_1, \phi_2) t^2 + \exp\left(-\frac{r^2}{t} \right), \quad y \in \mathcal{M}(\phi_2).$$

where r is some small enough constant that is smaller than half of the reach of manifold \mathcal{M} and the constant C relies on curvature of \mathcal{N}_v , d_v and the injectivity radius and reach of manifold \mathcal{M} .

Proof. There exists a small ball $\mathcal{B} = \{x : ||x - y|| \le r\}$ such that the exponential map is diffeomorphism within this small ball. Here, r is the injectivity radius of \mathcal{M} . Then, we have

$$\int_{\mathcal{M}(\phi_1)} \exp\left(-\frac{\|x-y\|^2}{t}\right) dx = \int_{\mathcal{M}(\phi_1) \cap \mathcal{B}} \exp\left(-\frac{\|x-y\|^2}{t}\right) dx + \int_{\mathcal{M}(\phi_1) \cap \mathcal{B}^c} \exp\left(-\frac{\|x-y\|^2}{t}\right) dx$$

By the definition of \mathcal{B} , we have

$$\frac{1}{\operatorname{Vol}\mathcal{N}_v} \int_{\mathcal{M}(\phi_1) \cap \mathcal{B}^c} \exp\left(-\frac{\|x - y\|^2}{t}\right) dx \le \exp\left(-\frac{r^2}{t}\right).$$

Within \mathcal{B} , Proposition 2 in García Trillos et al. (2020) suggests that $d_{\mathcal{M}}(x,y) \leq r + 8r^3/R^2$, where R is the reach of manifold \mathcal{M} . If $d_{\mathcal{N}_s}(\phi_1,\phi_2) \geq r + 8r^3/R^2$, we have $\mathcal{M}(\phi_1) \cap \mathcal{B} = \emptyset$ and

$$\frac{1}{\text{Vol}\mathcal{N}_v} \int_{\mathcal{M}(\phi_1) \cap \mathcal{B}} \exp\left(-\frac{\|x - y\|^2}{t}\right) dx = 0.$$

Therefore, if $d_{\mathcal{N}_s}(\phi_1, \phi_2) \ge r + 8r^3/R^2$,

$$\frac{1}{\operatorname{Vol}\mathcal{N}_v} \int_{\mathcal{M}(\phi_1)} \exp\left(-\frac{\|x - y\|^2}{t}\right) dx \le \exp\left(-\frac{r^2}{t}\right).$$

and

$$\left| \frac{1}{\text{Vol} \mathcal{N}_v} \int_{\mathcal{M}(\phi_1)} \exp\left(-\frac{\|x - y\|^2}{t} \right) dx - \tilde{h}_t(\phi_1, \phi_2) \right| \le \exp\left(-\frac{r^2}{t} \right).$$

Other other hand, if $d_{\mathcal{N}_s}(\phi_1, \phi_2) < r + 8r^3/R^2$, we can have

$$\begin{split} &\frac{1}{\operatorname{Vol}\mathcal{N}_{v}} \int_{\mathcal{M}(\phi_{1})\cap\mathcal{B}} \exp\left(-\frac{\|x-y\|^{2}}{t}\right) dx \\ \leq &\frac{1}{\operatorname{Vol}\mathcal{N}_{v}} \int_{\mathcal{M}(\phi_{1})\cap\mathcal{B}} \exp\left(-\frac{d_{\mathcal{M}}^{2}(x,y)(1-8d_{\mathcal{M}}^{2}(x,y)/R^{2})^{2}}{t}\right) dx \\ \leq &\frac{1}{\operatorname{Vol}\mathcal{N}_{v}} \int_{\mathcal{M}(\phi_{1})\cap\mathcal{B}} \exp\left(-\frac{d_{\mathcal{M}}^{2}(x,y)(1-16d_{\mathcal{M}}^{2}(x,y)/R^{2})}{t}\right) dx \\ \leq &\frac{1}{\operatorname{Vol}\mathcal{N}_{v}} \int_{\mathcal{M}(\phi_{1})\cap\mathcal{B}} \exp\left(-\frac{d_{\mathcal{M}}^{2}(x,y)}{t}\right) \left(1+\frac{16d_{\mathcal{M}}^{4}(x,y)}{tR^{2}}\exp\left(-\frac{16d_{\mathcal{M}}^{4}(x,y)}{tR^{2}}\right)\right) dx \\ \leq &\frac{1}{\operatorname{Vol}\mathcal{N}_{v}} \exp\left(-\frac{d_{\mathcal{N}_{s}}^{2}(\phi_{1},\phi_{2})}{t}\right) \int_{\mathcal{N}_{v}} \exp\left(-\frac{d_{\mathcal{N}_{v}}^{2}(\psi_{1},\psi_{2})}{t}\right) \left(1+\frac{16d_{\mathcal{N}_{v}}^{4}(\psi_{1},\psi_{2})}{tR^{2}}\exp\left(-\frac{16d_{\mathcal{N}_{v}}^{4}(\psi_{1},\psi_{2})}{tR^{2}}\right)\right) d\psi_{1} \\ \leq &\exp\left(-\frac{d_{\mathcal{N}_{s}}^{2}(\phi_{1},\phi_{2})}{t}\right) \frac{t^{-d_{v}/2}}{\operatorname{Vol}\mathcal{N}_{v}} \left(\tilde{m}_{0}+O(t^{2})\right), \end{split}$$

where $\tilde{m}_0 = \int_{\mathbb{R}^{d_v}} \exp(\|u\|^2) du$. Here, we use Lemma 10, $d_{\mathcal{M}}^2(x, y) = d_{\mathcal{N}_s}^2(\phi_1, \phi_2) + d_{\mathcal{N}_v}^2(\psi_1, \psi_2)$, and

$$d_{\mathcal{M}}(x,y) - \frac{8}{R^2} d_{\mathcal{M}}^3(x,y) \le ||x-y|| \le d_{\mathcal{M}}(x,y).$$

If we write $x = T(\phi_1, \psi_1)$ and $y = T(\phi_2, \psi_2)$, we have

$$\frac{1}{\operatorname{Vol}\mathcal{N}_{v}} \int_{\mathcal{M}(\phi_{1})} \exp\left(-\frac{\|x-y\|^{2}}{t}\right) dx$$

$$\geq \frac{1}{\operatorname{Vol}\mathcal{N}_{v}} \int_{\mathcal{M}(\phi_{1})} \exp\left(-\frac{d_{\mathcal{M}}^{2}(x,y)}{t}\right) dx$$

$$= \frac{1}{\operatorname{Vol}\mathcal{N}_{v}} \int_{\mathcal{M}(\phi_{1})} \exp\left(-\frac{d_{\mathcal{N}_{s}}^{2}(\phi_{1},\phi_{2}) + d_{\mathcal{N}_{v}}^{2}(\psi_{1},\psi_{2})}{t}\right) dx$$

$$= \exp\left(-\frac{d_{\mathcal{N}_{s}}^{2}(\phi_{1},\phi_{2})}{t}\right) \frac{1}{\operatorname{Vol}\mathcal{N}_{v}} \int_{\mathcal{N}_{v}} \exp\left(-\frac{d_{\mathcal{N}_{v}}^{2}(\psi_{1},\psi_{2})}{t}\right) d\psi_{1}$$

$$= \exp\left(-\frac{d_{\mathcal{N}_{s}}^{2}(\phi_{1},\phi_{2})}{t}\right) \frac{t^{-d_{v}/2}}{\operatorname{Vol}\mathcal{N}_{v}} \left(\tilde{m}_{0} + O(t^{2})\right).$$

Putting upper and lower bounds together suggests

$$\left| \frac{1}{\operatorname{Vol} \mathcal{N}_v} \int_{\mathcal{M}(\phi_1)} \exp\left(-\frac{\|x - y\|^2}{t} \right) dx - \tilde{h}_t(\phi_1, \phi_2) \right| < C\tilde{h}_t(\phi_1, \phi_2) t^2 + \exp\left(-\frac{r^2}{t} \right).$$

Lemma 6. Let $g(\phi)$ be a continuous function defined on \mathcal{N}_s such that $||g||_{\infty} \leq 1$. If t is a sufficiently small constant, then there is a constant C such that with probability at least

 $1 - m^{-2}$, we have

$$\sup_{\phi' \in \mathcal{N}_s} \left| \frac{1}{m} \sum_{i=1}^m \tilde{h}_t(\phi_i, \phi') - \int_{\mathcal{N}_s} \tilde{h}_t(\phi, \phi') f_s(\phi) d\phi \right| \leq \frac{C}{\sqrt{m}} \left(\sqrt{-\log t} + \sqrt{\log m} \right),$$

$$\sup_{\phi' \in \mathcal{N}_s} \left| \frac{1}{m} \sum_{i=1}^m g(\phi_i) \tilde{h}_t^{(1)}(\phi_i, \phi') - \int_{\mathcal{N}_s} g(\phi) \tilde{h}_t^{(1)}(\phi, \phi') f_s(\phi) d\phi \right| \leq \frac{C}{\sqrt{m} t^d} \left(\sqrt{-\log t} + \sqrt{\log m} \right),$$

$$\sup_{\phi', \phi'' \in \mathcal{N}_s} \left| \frac{1}{m} \sum_{i=1}^m \tilde{h}_t^{(1)}(\phi_i, \phi'') \tilde{h}_t^{(1)}(\phi_i, \phi') - \int_{\mathcal{N}_s} \tilde{h}_t^{(1)}(\phi, \phi'') \tilde{h}_t^{(1)}(\phi, \phi') f_s(\phi) d\phi \right|$$

$$\leq \frac{C}{\sqrt{m} t^{2d}} \left(\sqrt{-\log t} + \sqrt{\log m} \right).$$

Here, the constant C depends on d_s , the diameter of \mathcal{N}_s , κ and C^0 norm of f_s .

Proof. If we can characterize the covering number of $\mathcal{F}_1 = \{\tilde{h}_t(\cdot, \phi') : \phi' \in \mathcal{N}_s\}$, $\mathcal{F}_2 = \{t^d g(\cdot)\tilde{h}_t(\cdot, \phi') : \phi' \in \mathcal{N}_s\}$, and $\mathcal{F}_3 = \{t^{2d}\tilde{h}_t(\cdot, \phi')\tilde{h}_t(\cdot, \phi'') : \phi', \phi'' \in \mathcal{N}_s\}$ in the norm $\|\cdot\|_{\infty}$, we can follow the same strategy in Proposition 2 in Dunson et al. (2021) to show the above statements. The rest of proof is to bound the covering number of \mathcal{F}_1 , \mathcal{F}_2 , and \mathcal{F}_3 . Recall the covering number of \mathcal{F} , $N(\mathcal{F}, \gamma, \|\cdot\|_{\infty})$, is defined as the smallest number of balls with radius γ in the norm $\|\cdot\|_{\infty}$ that can cover \mathcal{F} . Following the same argument in the proof of Lemma 20 in Dunson et al. (2021), we can show that

$$N(\mathcal{N}_s, \gamma, d_{\mathcal{N}_s}(\cdot, \cdot)) \le \left(\frac{8 \operatorname{diam}(\mathcal{N}_s)}{\gamma}\right)^{d_s(3d_s+11)/2}$$

Note that

$$\max_{\phi \in \mathcal{N}_{s}} \left| \tilde{h}_{t}(\phi, \phi') - \tilde{h}_{t}(\phi, \phi'') \right| \\
= \frac{1}{\operatorname{Vol}^{2} \mathcal{N}_{v}} \max_{\phi \in \mathcal{N}_{s}} \left| \int_{\mathcal{M}(\phi)} \int_{\mathcal{M}(\phi')} \exp\left(\frac{\|x - y\|^{2}}{t}\right) dx dy - \int_{\mathcal{M}(\phi)} \int_{\mathcal{M}(\phi'')} \exp\left(\frac{\|x - y\|^{2}}{t}\right) dx dy \right| \\
= \frac{1}{\operatorname{Vol}^{2} \mathcal{N}_{v}} \max_{\phi \in \mathcal{N}_{s}} \left| \int_{\mathcal{M}(\phi)} \int_{\mathcal{N}_{v}} \exp\left(\frac{\|T(\phi', \psi) - y\|^{2}}{t}\right) - \exp\left(\frac{\|T(\phi'', \psi) - y\|^{2}}{t}\right) d\psi dy \right| \\
\leq \frac{1}{\operatorname{Vol}^{2} \mathcal{N}_{v}} \max_{\phi \in \mathcal{N}_{s}} \int_{\mathcal{M}(\phi)} \int_{\mathcal{N}_{v}} \frac{d_{\mathcal{N}_{s}}(\phi', \phi'')}{2t} d\psi dy \\
\leq \frac{d_{\mathcal{N}_{s}}(\phi', \phi'')}{2t} \\
\leq \frac{d_{\mathcal{N}_{s}}(\phi', \phi'')}{2t}$$

Here we use the mean value theorem. Therefore, we can know that

$$N(\mathcal{F}_1, \gamma, \|\cdot\|_{\infty}) \le \left(\frac{4\operatorname{diam}(\mathcal{N}_s)}{t\gamma}\right)^{d_s(3d_s+11)/2}$$

When $||g||_{\infty} \leq 1$, we have

$$\begin{aligned} & \max_{\phi \in \mathcal{N}_s} \left| g(\phi) \tilde{h}_t^{(1)}(\phi, \phi') - g(\phi) \tilde{h}_t^{(1)}(\phi, \phi'') \right| \\ & = \max_{\phi \in \mathcal{N}_s} \left| g(\phi) \frac{\tilde{h}_t(\phi, \phi')}{f_{s,t}(\phi) f_{s,t}(\phi')} - g(\phi) \frac{\tilde{h}_t(\phi, \phi'')}{f_{s,t}(\phi) f_{s,t}(\phi'')} \right| \\ & = \max_{\phi \in \mathcal{N}_s} \left| \frac{g(\phi)}{f_{s,t}(\phi)} \right| \left| \frac{\tilde{h}_t(\phi, \phi') f_{s,t}(\phi'') - \tilde{h}_t(\phi, \phi'') f_{s,t}(\phi')}{f_{s,t}(\phi') f_{s,t}(\phi'')} \right| \\ & = \max_{\phi \in \mathcal{N}_s} \left| \frac{g(\phi)}{f_{s,t}(\phi)} \right| \left| \frac{\tilde{h}_t(\phi, \phi') f_{s,t}(\phi'') - \tilde{h}_t(\phi, \phi'') f_{s,t}(\phi'') + \tilde{h}_t(\phi, \phi'') f_{s,t}(\phi'') - \tilde{h}_t(\phi, \phi'') f_{s,t}(\phi')}{f_{s,t}(\phi') f_{s,t}(\phi'')} \right| \\ & \leq \max_{\phi \in \mathcal{N}_s} \left| \frac{g(\phi)}{f_{s,t}(\phi)} \right| \left(\left| \frac{\tilde{h}_t(\phi, \phi') - \tilde{h}_t(\phi, \phi'')}{f_{s,t}(\phi')} \right| + \left| \frac{\tilde{h}_t(\phi, \phi'') (f_{s,t}(\phi'') - f_{s,t}(\phi'))}{f_{s,t}(\phi') f_{s,t}(\phi'')} \right| \right). \end{aligned}$$

The Lemma 7 (a) suggests there are constants C_1 and C_2 such that $C_1t^{d/2} \leq f_{s,t}(\phi) \leq C_2t^{d/2}$. In addition, we have

$$|f_{s,t}(\phi'') - f_{s,t}(\phi')| = \left| \int \tilde{h}_t(\phi',\phi) f_s(\phi) d\phi - \int \tilde{h}_t(\phi'',\phi) f_s(\phi) d\phi \right| \le \max_{\phi \in \mathcal{N}_s} \left| \tilde{h}_t(\phi,\phi') - \tilde{h}_t(\phi,\phi'') \right|.$$

Putting above together yields

$$\max_{\phi \in \mathcal{N}_s} \left| g(\phi) \tilde{h}_t^{(1)}(\phi, \phi') - g(\phi) \tilde{h}_t^{(1)}(\phi, \phi'') \right| \leq \frac{C}{t^{3d/2}} \max_{\phi \in \mathcal{N}_s} \left| \tilde{h}_t(\phi, \phi') - \tilde{h}_t(\phi, \phi'') \right| \leq \frac{C d_{\mathcal{N}_s}(\phi', \phi'')}{t^{(3d+2)/2}}.$$

So we have

$$N(\mathcal{F}_2, \gamma, \|\cdot\|_{\infty}) \le \left(\frac{C \operatorname{diam}(\mathcal{N}_s)}{t^{(d+2)/2}\gamma}\right)^{d_s(3d_s+11)/2}$$

Similarly, we can show

$$N(\mathcal{F}_3, \gamma, \|\cdot\|_{\infty}) \le \left(\frac{C \operatorname{diam}(\mathcal{N}_s)}{t^{(d+2)/2}\gamma}\right)^{d_s(3d_s+11)/2}.$$

We now complete the proof.

Lemma 7. If we adopt the same notation in Lemma 10, then we have

(a)
$$f_{s,t}(\phi) = m_0 f_s(\phi) t^{d/2} + O(t^{(d+2)/2})$$
 and $\tilde{h}_t^{(1)}(\phi_1, \phi_2) = (1 + O(t))\tilde{h}_t(\phi_1, \phi_2) / m_0^2 f_s(\phi_1) f_s(\phi_2) t^d$.

- (b) $\mathcal{P}_{t,1}$ is a self-adjoint operator.
- (c) For any function $g(\phi)$, $\mathcal{P}_{t,1}g(\phi)$ is smooth function on \mathcal{N}_s and

$$\mathcal{P}_{t,1}g(\phi_1) = \frac{\int \tilde{h}_t(\phi_1, \phi_2)g(\phi_2)d\phi_2}{\int \tilde{h}_t(\phi_1, \phi_2)d\phi_2} + O(t).$$

(d) For any function $g(\phi)$,

$$\frac{g(\phi) - \mathcal{P}_{t,1}g(\phi)}{t} = \mathcal{L}_{\mathcal{N}_s}g(\phi) + O(t).$$

Proof. We omit the proof here since we can apply the same arguments in Coifman and Lafon (2006) when we have Lemma 10. \Box

Lemma 8. Let \mathcal{R}_t be the operator defined in proof for Theorem 3. For any function $g(\phi)$, there exists a constant C such that when t is small enough, then

$$\|\mathcal{R}_t g\| \le C\|g\|.$$

Here, the constant C relies on curvature of \mathcal{N}_s , d_s , the reach of manifold \mathcal{N}_s and the Ricci curvature.

Proof. Recall $\mathcal{R}_t = (\mathcal{P}_{t,1} - \mathcal{H}_t)/t$. By Lemma 7 (c), we have

$$\mathcal{P}_{t,1}g(\phi_1) = \frac{\int \tilde{h}_t(\phi_1, \phi_2)g(\phi_2)d\phi_2}{\int \tilde{h}_t(\phi_1, \phi_2)d\phi_2} + O(t).$$

The O(t) comes from the residue term in Lemma 10. If we dig into the proof details in Lemma 10, we can find that $O(t^2)$ can also be written as $O(t^2g(\phi))$. Therefore, if we apply Lemma 10, we can have

$$\|\mathcal{P}_{t,1}g(\phi) - (g - t\mathcal{L}_{\mathcal{N}_s}(g))\| \le O(t^2\|g\|).$$

By Lemma 3 (a) in Dunson et al. (2021), we can have

$$\left\| \mathcal{H}_{t}g(\phi) - \int (4\pi t)^{-d_{s}/2} e^{-\frac{d_{\mathcal{N}_{s}}(\phi,\phi')^{2}}{4t}} g(\phi') d\phi' \right\| \leq O(t\|g\|)$$

By the similar arguments in Lemma 10, we can know

$$\int (4\pi t)^{-d_s/2} e^{-\frac{d_{\mathcal{N}_s}(\phi,\phi')^2}{4t}} g(\phi') d\phi' = g - t \mathcal{L}_{\mathcal{N}_s}(g) + O(t^2 g(\phi)).$$

Putting all above terms together leads to

$$\|\mathcal{R}_t g\| \le (C + O(t))\|g\|.$$

Lemma 9. Let η_l be the lth eigenfunction of $\mathcal{L}_{\mathcal{N}_s}$ such that $\|\eta_l\| = 1$. There exists a constant C such that when t is small enough,

$$\|\mathcal{R}_t \eta_l\| \le Ct(1 + \lambda_l^{d_s/2 + 5}).$$

Here, the constant C relies on κ , the C^2 norm of f_s , and the Ricci curvature.

Proof. Recall $\mathcal{R}_t = (\mathcal{P}_{t,1} - \mathcal{H}_t)/t$. By Lemma 7 (d), we have

$$\mathcal{P}_{t,1}\eta_l = \eta_l - t\lambda_l\eta_l + O(t^2)\eta_l.$$

By the definition of heat kernel, we have

$$\mathcal{H}_t \eta_l = e^{-\lambda_l t} \eta_l.$$

Therefore, we have

$$\|\mathcal{R}_t \eta_l\| \le \frac{(1 - t\lambda_l - e^{-\lambda_l t})}{t} \eta_l + O(t) \eta_l \le C t (1 + \lambda_l^2) \eta_l.$$

We can apply a similar strategy in Lemma 8 of Dunson et al. (2021) to show

$$\|\mathcal{R}_t \eta_l\| \le Ct(1 + \lambda_l^{d_s/2 + 5}).$$

Lemma 10. If we write

$$m_0 = \int_{\mathbb{R}^d} \exp(\|u\|^2) du$$
 and $m_2 = \int_{\mathbb{R}^d} u_1^2 \exp(\|u\|^2) du$,

then we have

$$G_t g(\phi) = m_0 g(\phi) - t \frac{m_2}{2} \mathcal{L}_{\mathcal{N}_s} g(\phi) + O(t^2).$$

Proof. We can rewrite $G_t g(\phi)$ as

$$G_{t}g(\phi) = \frac{1}{t^{d/2} \operatorname{Vol}^{2} \mathcal{N}_{v}} \int_{\mathcal{N}_{s}} \int_{\mathcal{M}(\phi)} \int_{\mathcal{M}(\phi')} \exp\left(-\frac{\|x-y\|^{2}}{t}\right) g(\phi') dx dy d\phi'$$

$$= \frac{1}{t^{d/2} \operatorname{Vol} \mathcal{N}_{v}} \int_{\mathcal{M}(\phi)} \int_{\mathcal{M}} \exp\left(-\frac{\|x-y\|^{2}}{t}\right) \left(\int_{\mathcal{N}_{s}} \mathbf{I}(y \in \mathcal{M}(\phi')) g(\phi') d\phi'\right) dy dx.$$

If we define

$$\tilde{g}(y) = \int_{\mathcal{N}_s} \mathbf{I}(y \in \mathcal{M}(\phi')) g(\phi') d\phi',$$

then

$$G_t g(\phi) = \frac{1}{t^{d/2} \text{Vol} \mathcal{N}_v} \int_{\mathcal{M}(\phi)} \int_{\mathcal{M}} \exp\left(-\frac{\|x - y\|^2}{t}\right) \tilde{g}(y) dy dx.$$

Different from $g(\phi)$, $\tilde{g}(x)$ is defined on \mathcal{M} . It is clear that $\tilde{g}(x) = \tilde{g}(y) = g(\phi)$ if $x, y \in \mathcal{M}(\phi)$. To evaluate $G_t g(\phi)$, it is sufficient to work on

$$F_t \tilde{g}(x) = \frac{1}{t^{d/2}} \int_{\mathcal{M}} \exp\left(-\frac{\|x - y\|^2}{t}\right) \tilde{g}(y) dy.$$

We can first reduce the integral on a small ball $\{y : ||x - y|| \le r\}$ such that the exponential map is diffeomorphism within this small ball. Outside of the ball,

$$\frac{1}{t^{d/2}} \int_{y \in \mathcal{M}: ||x-y|| > r} \exp\left(-\frac{\|x-y\|^2}{t}\right) \tilde{g}(y) dy \le C \sup_{y \in \mathcal{M}} |\tilde{g}(y)| \exp(-r^2/t) = O(t^2).$$

Hence, we have

$$F_t \tilde{g}(x) = \frac{1}{t^{d/2}} \int_{y \in \mathcal{M}: ||x-y|| \le r} \exp\left(-\frac{||x-y||^2}{t}\right) \tilde{g}(y) dy + O(t^2).$$

At $x \in \mathcal{M}$, we write $T_x\mathcal{M}$ as the tangent space of \mathcal{M} at x. Since $\mathcal{M} = T(\mathcal{N}_s \times \mathcal{N}_v)$, we can decompose the tangent space into two subspaces $T_x\mathcal{M} = V_x\mathcal{M} \oplus H_x\mathcal{M}$, where $V_x\mathcal{M}$ is vertical space (corresponds to \mathcal{N}_v) and $H_x\mathcal{M}$ is horizontal space (corresponds to \mathcal{N}_s). Let $e_1, \ldots, e_{d_s}, e_{d_s+1}, \ldots, e_d$ be a fixed orthonormal basis of $T_x\mathcal{M}$ such that e_1, \ldots, e_{d_s} corresponds to the directions of \mathcal{N}_s and e_{d_s+1}, \ldots, e_d corresponds to the directions of \mathcal{N}_v . By the exponential map $\exp_x(s)$, any point y in a small neighborhood of x has a set of normal coordinates $s = (s_1, \ldots, s_d)$. Then, the function $\tilde{g}(y)$ can be written as $\tilde{g}^*(s_1, \ldots, s_{d_s})$ since $\tilde{g}(x) = \tilde{g}(y) = g(\phi)$ if $x, y \in \mathcal{M}(\phi)$. We can change variable as in Belkin and Niyogi (2008),

$$F_t \tilde{g}(x) = \frac{1}{t^{d/2}} \int_{\tilde{B}} \exp\left(-\frac{\|x - \exp_x(s)\|^2}{t}\right) \tilde{g}^*(s) (1 + O(\|s\|^2)) ds + O(t^2),$$

where \tilde{B} is the preimage of exponential map for $\{y \in \mathcal{M} : ||x - y|| \le r\}$. By Lemma 4.3 in Belkin and Niyogi (2008), we have

$$0 \le ||s||^2 - ||\exp_x(s) - x||^2 = w(s) \le C||s||^4.$$

and

$$\exp\left(-\frac{\|\exp_x(s)-x\|^2}{t}\right) = \exp\left(-\frac{\|s\|^2-w(s)}{t}\right) = \exp\left(-\frac{\|s\|^2}{t}\right)\left(1+O\left(\frac{w(s)}{t}e^{w(s)/t}\right)\right).$$

Therefore, we have

$$F_t \tilde{g}(x) = \frac{1}{t^{d/2}} \int_{\tilde{B}} \exp\left(-\frac{\|s\|^2}{t}\right) \left(1 + O\left(\frac{w(s)}{t} e^{w(s)/t}\right)\right) \tilde{g}^*(s) (1 + O(\|s\|^2)) ds + O(t^2)$$

$$= A_t + B_t + C_t + O(t^2),$$

where

$$A_t = \frac{1}{t^{d/2}} \int_{\tilde{B}} \exp\left(-\frac{\|s\|^2}{t}\right) \tilde{g}^*(s) ds,$$

$$B_t = \frac{1}{t^{d/2}} \int_{\tilde{B}} \exp\left(-\frac{\|s\|^2}{t}\right) \tilde{g}^*(s) O(\|s\|^2) ds,$$

and

$$C_t = \frac{1}{t^{d/2}} \int_{\tilde{B}} \exp\left(-\frac{\|s\|^2}{t}\right) O\left(\frac{w(s)}{t} e^{w(s)/t}\right) \tilde{g}^*(s) (1 + O(\|s\|^2)) ds.$$

We can apply the similar arguments in Belkin and Niyogi (2008) to show that $B_t = O(t^2)$ and $C_t = O(t^2)$. We now work on A_t . The Taylor expansion for \tilde{g}^* suggests

$$\tilde{g}^*(s_1, \dots, s_{d_s}) = \tilde{g}^*(0) + \sum_{k=1}^{d_s} s_k \frac{\partial \tilde{g}^*}{\partial s_k}(0) + \frac{1}{2} \sum_{k_1=1}^{d_s} \sum_{k_2=1}^{d_s} s_{k_1} s_{k_2} \frac{\partial^2 \tilde{g}^*}{\partial s_{k_1} \partial s_{k_2}}(0) + O\left(\|s\|^3\right).$$

Therefore, we have

$$A_{t} = \frac{1}{t^{d/2}} \int_{\tilde{B}} \exp\left(-\frac{\|s\|^{2}}{t}\right) \tilde{g}^{*}(0) ds + \sum_{k=1}^{d_{s}} \frac{1}{t^{d/2}} \int_{\tilde{B}} \exp\left(-\frac{\|s\|^{2}}{t}\right) s_{k} \frac{\partial \tilde{g}^{*}}{\partial s_{k}}(0) ds$$

$$+ \frac{1}{2} \sum_{k_{1}=1}^{d_{s}} \sum_{k_{2}=1}^{d_{s}} \frac{1}{t^{d/2}} \int_{\tilde{B}} \exp\left(-\frac{\|s\|^{2}}{t}\right) s_{k_{1}} s_{k_{2}} \frac{\partial^{2} \tilde{g}^{*}}{\partial s_{k_{1}} \partial s_{k_{2}}}(0) ds + \frac{1}{t^{d/2}} \int_{\tilde{B}} \exp\left(-\frac{\|s\|^{2}}{t}\right) O\left(\|s\|^{3}\right) ds$$

$$= m_{0} \tilde{g}^{*}(0) + \frac{t}{2} m_{2} \sum_{k=1}^{d_{s}} \frac{\partial^{2} \tilde{g}^{*}}{\partial s_{k}^{2}}(0) + O(t^{2})$$

Putting A_t , B_t , and C_t together leads to

$$F_t \tilde{g}(x) = m_0 \tilde{g}^*(0) + \frac{t}{2} m_2 \sum_{k=1}^{d_s} \frac{\partial^2 \tilde{g}^*}{\partial s_k^2}(0) + O(t^2).$$

Since $\tilde{g}^*(s) = \tilde{g}(y) = g(\phi_y)$ and $\mathcal{M} = T(\mathcal{N}_s \times \mathcal{N}_v)$, we can know that

$$\sum_{k=1}^{d_s} \frac{\partial^2 \tilde{g}^*}{\partial s_k^2}(0) = -\mathcal{L}_{\mathcal{N}_s} g(\phi_x) \quad \text{and} \quad \tilde{g}^*(0) = g(\phi_x),$$

where $x \in \mathcal{M}(\phi_x)$. Plugging back to $G_t g(\phi)$ yields

$$G_t g(\phi) = m_0 g(\phi) - \frac{t}{2} m_2 \mathcal{L}_{\mathcal{N}_s} g(\phi) + O(t^2).$$