### Indexability is Not Enough for Whittle: Improved, Near-Optimal Algorithms for Restless Bandits

Abheek Ghosh University of Oxford abheek.ghosh@cs.ox.ac.uk Dheeraj Nagaraj Manish Jain Google Research {dheerajnagaraj,manishjn}@google.com Milind Tambe Google Research Harvard University milindtambe@google.com

#### ABSTRACT

We study the problem of planning restless multi-armed bandits (RMABs) with multiple actions. This is a popular model for multiagent systems with applications like multi-channel communication, monitoring and machine maintenance tasks, and healthcare. Whittle index policies, which are based on Lagrangian relaxations, are widely used in these settings due to their simplicity and nearoptimality under certain conditions. In this work, we first show that Whittle index policies can fail in simple and practically relevant RMAB settings, *even when* the RMABs are indexable. We discuss why the optimality guarantees fail and why asymptotic optimality may not translate well to practically relevant planning horizons.

We then propose an alternate planning algorithm based on the mean-field method, which can provably and efficiently obtain nearoptimal policies with a large number of arms, without the stringent structural assumptions required by the Whittle index policies. This borrows ideas from existing research with some improvements: our approach is hyper-parameter free, and we provide an improved nonasymptotic analysis which has: (a) no requirement for exogenous hyper-parameters and tighter polynomial dependence on known problem parameters; (b) high probability bounds which show that the reward of the policy is reliable; and (c) matching sub-optimality lower bounds for this algorithm with respect to the number of arms, thus demonstrating the tightness of our bounds. Our extensive experimental analysis shows that the mean-field approach matches or outperforms other baselines.

#### **KEYWORDS**

Restless Bandits; Resource Allocation; Mean-Field; Whittle Index

#### ACM Reference Format:

Abheek Ghosh, Dheeraj Nagaraj, Manish Jain, and Milind Tambe. 2023. Indexability is Not Enough for Whittle: Improved, Near-Optimal Algorithms for Restless Bandits. In Proc. of the 22nd International Conference on Autonomous Agents and Multiagent Systems (AAMAS 2023), London, United Kingdom, May 29 – June 2, 2023, IFAAMAS, 21 pages.

#### **1** INTRODUCTION

Multi-Armed Bandits have been extensively studied [23, 36, 41] and widely deployed in online decision-making. Restless multi-armed bandit (RMAB) is a specific instance of this, which deals with optimal allocation of limited resources to multiple agents/arms. Each arm corresponds to a known Markov decision process (MDP), making this a planning problem for multi-agent reinforcement learning. While this is computationally hard [31], there are index policy based approximation algorithms that utilize Lagrangian relaxations of the associated integer programming problems. These policies, called the Whittle index policies [44], are simple to implement and are asymptotically optimal under certain structural assumptions on the MDPs. RMABs have been applied across a multitude of domains like multi-channel communication [3, 17, 30, 37, 51], monitoring and machine maintenance [47], security [33], and healthcare [5, 24, 27, 34], including deployments in the field [28].

However, these index policies require assumptions like homogeneity, indexability, irreducibility, infinite-horizon average reward, and global attractor properties of certain McKean-Vlasov type flows [17, 41] associated with the Lagrange relaxations to have asymptotic optimality guarantees. These properties can be hard to even verify and practitioners often apply Whittle index policies for their applications without verification. The general argument for doing so, in the words of [41], is: ... the evidence so far is that counterexamples to the conjecture (asymptotic optimality of Whittle index policy) are rare and that the degree of sub-optimality is very small. In this work, our first contribution is to show that these assumptions cannot be taken for granted even in natural, practically relevant situations by constructing two-action RMABs where Whittle index based policies perform sub-optimally by a large margin.

The most emphasized property required for using the Whittle index policy is indexability. Even Whittle's seminal paper [44] that introduced RMABs and proposed the Whittle index policy defined the policy only for indexable RMABs. [41], among others, show that without indexability, Whittle index policy can be sub-optimal. However, all our examples *are* of indexable RMABs. Therefore, our work further shows that even with indexability, Whittle index policy can be arbitrarily bad compared to the optimal policy for some natural examples. For these examples, even intuitively, the Whittle index policy seems sub-optimal. The examples we provide are well-motivated and are inspired from practical applications of RMABs, e.g. [21, 28].

Our second contribution is to propose the mean-field planning algorithm (MFP) that works provably, reliably, and efficiently with minimal assumptions in settings with a large number of agents N. MFP is based on mean-field limits, and considers a continuum limit of a system with a large number of similarly behaving agents. This allows us to remove the combinatorial complexity and obtain analytically tractable objects like differential/difference equations (called the McKean-Vlasov type equations [17, 41]), albeit with a small approximation error. Our method first maps the problem for any finite N to a continuum limit, where linear programming based methods can be efficiently deployed to solve the problem. Then,

Proc. of the 22nd International Conference on Autonomous Agents and Multiagent Systems (AAMAS 2023), A. Ricci, W. Yeoh, N. Agmon, B. An (eds.), May 29 – June 2, 2023, London, United Kingdom. © 2023 International Foundation for Autonomous Agents and Multiagent Systems (www.ifaamas.org). All rights reserved.

it maps the solution of the continuum limit back to the finite N system to provide us with an approximately optimal solution.

Our third contribution is to provide a tight, non-asymptotic convergence of MFP to the optimal policy as a function of N. In contrast to Whittle index policies, MFP works without any of the restrictive structural assumptions on the MDPs themselves. Our algorithmic approach is similar to the algorithm proposed by [48], and our analysis shares similarities with the analysis in [39]. However, our approach does not require precision hyper-parameter tuning of those two approaches and hence is more generic. Our theoretical analysis improves upon the ones in prior works by polynomial factors of problem dependent parameters.

Our final contribution is to provide an experimental evaluation of MFP in different settings, especially ones of practical importance. Our approach performs as well as or outperforms state-of-the-art index based policies consistently in all the experiments with a large number of agents.

#### 2 RELATED WORK

*Mean-Field Limits:* Mean field limits are extensively studied in statistical physics and probability theory [7, 19, 29, 42], game theory [10, 15], networks and control theory [8, 9, 11–13, 25, 46], and reinforcement learning [1, 26, 40, 45] in order to understand the behavior of stochastic dynamical systems with multiple interacting particles or agents. Works like [7, 13, 22] consider convergence of multi-agent continuous time control systems to McKean-Vlasov equations under general conditions.

Restless Bandits and Approximation Limits: [32] shows that obtaining the exact solution to the RMAB planning problem is PSPACE-hard. This led to research on approximation algorithms for the optimal policy whenever the number of arms N is large. For the case of two action RMABs, the practically effective 'Whittle index' policy was proposed in [44], and was shown to be asymptotically optimal under certain structural assumptions in [41]. [4] extends this Lagrangian relaxation based approach to a hierarchy of relaxations culminating in the exact solution. Recent works have also extended Langrangian relaxations to consider more complex MDPs with multiple actions [14, 17, 20, 21]. In the two-action case, [39] extends the Whittle index to the non-indexable setting, but with other structural assumptions. [6, 18] consider Lagrangian relaxations for finite horizon two-action MDPs. While these policies do not require indexability, the guarantees in [6, 18] suffer from an exponential dependence on the horizon. In contrast, [49, 50] consider fluid balance policies where the relaxation allows the resource constraint to hold in expectation, but this does not allow for multiple actions.

Our main algorithm MFP is based on the algorithm proposed in [48] which does not require indexability or any other structural assumptions on the MDP. The method in [48] requires additional hyper-parameters to be carefully set in order to ensure that the constraints are satisfied and the relaxation is near-optimal as  $N \rightarrow \infty$ with an error of  $\tilde{O}(\sqrt{N})$ . We modify the sub-routine that translates the solution to the mean-field LP to a policy for the RMAB, and obtain the following four improvements: (i) Our method is hyper-parameter free, which is very attractive to the practitioner. (ii) Suppose all arms are not identical, but there are *K* clusters of arms each associated with a different MDP with |S| states. Our error bounds scale as  $\sqrt{K|S|N}$  whereas the results in [48] scale as  $\sqrt{K^4|S|^4N}$ . Consequently, when K|S| scales as  $o(\sqrt{N}) \cap \omega(N^{1/8})$ , our bounds still ensure asymptotically optimal policy unlike the prior work.<sup>1</sup> (iii) We obtain high probability confidence bounds for the random discounted reward under the mean-field policy, showing that this policy is at most  $O(\sqrt{K|S|N})$  away from the optimal expected reward with high probability. (iv) We obtain matching  $\Omega(\sqrt{N})$  lower bounds for the sub-optimality, which shows that the analysis is tight with respect to the number of arms N.

#### **3 NOTATION AND PRELIMINARIES**

We begin by describing a (Multi-Action) Restless Multi-Armed Bandit (RMAB) problem. Let *T* denote the time horizon for planning, and [1:T] (shorthanded as [T]) denote the set of positive integers  $\{1, 2, ..., T\}$ . In an RMAB, each arm  $i \in [N]$  at time  $t \in [T]$  corresponds to an MDP  $(S, A, R_{t,i}, P_{t,i})$ , where *S* is the set of states, and *A* is the set of actions. We use  $P_{t,i}(s'|s, a)$  to denote arm *i*'s transition probability from state *s* to *s'* under action *a* at time *t*. Similarly, let  $R_{t,i} : S \times A \to \mathbb{R}_{\geq 0}$  and  $C_{t,i} : S \times A \to \mathbb{R}_{\geq 0}$  denote the reward and the cost, respectively, of playing action *a* for arm *i* in state *s* at time *t*. Notice that the rewards and transitions can change with time. We assume that there is an action of cost 0 for each *t*, *i*, and *s*.<sup>2</sup>

We require that the actions must satisfy the budget constraint:  $\sum_{i \in [N]} C_{t,i}(s_{t,i}, a_{t,i}) \leq B_t \in \mathbb{R}_{\geq 0}$ . A policy  $\pi = (\pi_t)_{t \in [T]}$  recommends a joint action  $(a_{t,i})_{i \in [N]}$  as a function of the joint state  $(s_{t,i})_{i \in [N]}$  i.e.,  $\pi_t : S^N \to A^N$  for each  $t \in [T]$ . Note that, the MDPs of all agents collectively form a single, large MDP with state-space  $S^N$ . This admits a deterministic optimal policy, which maps the joint state deterministically to a single joint action  $(a_{t,i}) \in A^N$  (see [35]). Therefore, we will work with deterministic policies only.

The expected discounted reward starting from state  $s_1$  under the policy  $\pi$  is defined as  $V_{\gamma}^{\pi}(s_1) = \mathbb{E}\left[\sum_{t=1}^{T} \gamma^{t-1} \sum_{i \in [N]} R_{t,i}(s_{t,i}, \pi_t(s_t)_i) | s_1\right]$  where the next state is drawn according to  $s_{t+1,i} \sim P_{t,i}(\cdot | s_{t,i}, \pi_t(s_t)_i)$  independently for  $i \in [N]$  when conditioned on  $s_t \cdot \gamma \in [0, 1]$  is the discount factor, the actions are selected according to the policy  $\pi$ , and  $\pi_t(s_t)_i$  is the *i*-th component of  $\pi_t(s_t)$ . The planner's goal is to maximize the total expected reward.

#### 3.1 RMABs with Clusters

While known theoretical bounds require homogeneity of the arms (i.e, the associated MDPs are identical), different arms behave differently in practically relevant settings. For example, different patients might have different reactions to the same treatment, as observed in healthcare applications [27, 28]. A clustering approach, where arms are grouped into clusters is often applied in these scenarios [28]. Each arm belongs to exactly one cluster, and the MDPs associated with all arms in a given cluster are identical. This setting allows for certain aspects of the model to scale with the number of clusters and not the arms, and the model itself can be learned in a statistically

<sup>&</sup>lt;sup>1</sup>Assuming that the optimal expected reward is  $\Theta(N)$ , which is usually the case.

<sup>&</sup>lt;sup>2</sup>This is without loss of generality for t and i: all the costs and budget can always be reduced by the minimum positive cost to get a zero cost action. While this condition is with loss of generality for s, it is not limiting in practice given most RMAB applications have a default zero cost action.

efficient way from data (e.g. using collaborative filtering) without playing each arm individually multiple times.

We shall use the notation based on clusters throughout the paper, and we describe this notation in Table 1. The state of a cluster can be succinctly described as the vector of counts of arms in that given cluster and a given state, due to the homogeneity of arms (i.e, arms in a given state and a given cluster are following identical MDPs and are indistinguishable from each other in terms of reward maximization). Thus, we represent the state of the cluster as  $\hat{\mu}_t = (\hat{\mu}_{t,i}(s))_{i \in [K], s \in S}$ , and the action at time *t* as  $\hat{\alpha}_t = (\hat{\alpha}_{t,i}(s, a))_{i \in [K], s \in S, a \in A}$ . A few identities are a direct consequence of our definitions:

$$\sum_{s \in S} \widehat{\mu}_{t,i}(s) = N_i, \ \sum_{a \in A} \widehat{\alpha}_{t,i}(s,a) = \widehat{\mu}_{t,i}(s), \ \forall i \in [K], t \in [T], s \in S.$$

As an illustrative example, suppose that there are four states  $S = \{s_1, s_2, s_3, s_4\}$  and three actions  $A = \{a_1, a_2, a_3\}$ . Say, cluster *i* has 100 arms, and at time *t*, the states  $s_1, s_2$ , and  $s_3$  have 30 arms each and 10 arms are in the fourth state  $s_4$ . Then, the succinctly represented state of cluster *i* is  $\hat{\mu}_{t,i} = (30, 30, 30, 10)$ , where  $\hat{\mu}_{t,i}(s_1) = \hat{\mu}_{t,i}(s_2) = \hat{\mu}_{t,i}(s_3) = 30$  and  $\hat{\mu}_{t,i}(s_4) = 10$ . Similarly, for the 30 arms in cluster *i* and state  $s_1$ , if we take action  $a_1$  for 15 arms,  $a_2$  for 10 arms, and  $a_3$  for the remaining 5 arms, then  $\hat{\alpha}_{t,i}(s_1) = (15, 10, 5)$ .

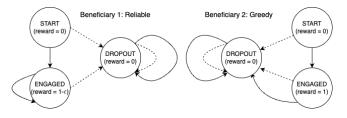
Symbol	Meaning		
S	State space, subscripted as s		
Α	Action space, subscripted as <i>a</i>		
Т	Time horizon for the RMAB, subscripted as $t$		
K	Number of clusters, subscripted as <i>i</i>		
$P_{t,i}(s' s,a)$	Transition probability from $s$ to $s'$ , given $a$ at time		
	<i>t</i> for an agent in cluster <i>i</i> for $a \in A$ , <i>s</i> , $s' \in S$		
$R_{t,i}(s,a)$	Reward in state <i>s</i> for playing action <i>a</i> for an agent		
	in cluster <i>i</i> at time <i>t</i> for $a \in A, s \in S$		
$C_{t,i}(s,a)$	Cost in state <i>s</i> for playing action <i>a</i> for an agent in		
	cluster <i>i</i> at time <i>t</i> for $a \in A$ , $s \in S$		
Ni	Number of arms in cluster $i$ , where all the $N_i$ add		
	up to N arms		
$\widehat{\mu}_{t,i}(s)$	Number of arms in cluster $i$ in state $s$ at time $t$		
$ \widehat{\mu}_{t,i}(s)  \widehat{\alpha}_{t,i}(s,a) $	Number of times the action <i>a</i> is applied to the set		
	of arms in the state $s$ and cluster $i$ in time $t$		
Y	Discount factor, $\gamma \in [0, 1]$		
T-11.	Table 1. Natation based on alustaned DMADs		

Table 1: Notation based on clustered RMABs.

#### 4 FAILURE EXAMPLES FOR INDEX POLICIES

We now provide natural examples motivated by applications in mobile health care [2, 16, 43] where the Whittle index policy performs much worse than the optimal policy (and the policy found by the mean-field method). In these domains, healthcare workers reach out to patients through mobile apps or phone calls to get them to adhere to treatment regimens. Here, the patients are modeled as arms, with their adherence with the mobile health program being represented as an MDP [21, 28]. The action space of the healthcare workers are the different modes of communication (including no outreach). The number of healthcare workers (resource) is limited and not all beneficiaries can be regularly contacted by them. Patients with similar MDPs are grouped together in clusters, similar to clustered RMABs we described in Section 3.1. We now describe three specific RMAB examples inspired from this domain, and compute the Whittle indices for them.

**Example 1.** In this example (see Figure 1), the healthcare workers make one of two actions per patient—call or no call. A patient either decides to continue to engage with the program, or not participate further (e.g. delete the application from the mobile device, or block the incoming call number). Here, we model two types of patients: (a) *greedy*: a patient that engages with the program in the first time step but does not continue in the program even after repeated attempts of healthcare workers; (b) *reliable*: a patient who is careful to engage in the beginning but will remain in the program for long periods if contacted by healthcare workers consistently. The RMAB model for this scenario has two types of arms corresponding to the *reliable* and *greedy* types of patients, three states per arm (*start, engaged,* and *dropout*), and two actions (*active,* or call and *passive,* or no call).



#### Figure 1: Example 1 - Whittle index policy is sub-optimal. (Solid arrows: active actions; dotted arrows: passive actions.)

The behavior of the arms for each type of patient is graphically shown in Figure 1. The solid lines are transitions for the *active* action (a = 1), and the dotted lines are for the *passive* action (a = 0). The nodes represent the 3 states of *start*  $s_s$ , *engaged*  $s_e$  and *dropout*  $s_d$  for the patients. For the patient of the *reliable* type, the engaged state gives a reward of  $1 - \epsilon$  and all other states give a 0 reward. For the patient of the *greedy* type, the engaged state gives a reward of 1 and all other states give a 0 reward. The transition probabilities for all transitions for both patient types are given in Table 2. The parameters for reliable arms are denoted by superscript of r and greedy by g. We initialize the RMAB to have n arms of each type (i.e. total arms N = 2n), as well as the budget B = n = N/2 for every time step. All agents start at their respective  $s_s$  state.

	Reliable Arm	Greedy Arm			
	$P^r(s_e s_s, a=1) = 1$	$P^g(s_e s_s, a=1) = 1$			
Active Action	$P^r(s_e s_e, a=1) = 1$	$P^g(s_d s_e, a=1) = 1$			
	$P^r(s_d s_d, a=1) = 1$	$P^g(s_d s_d, a=1) = 1$			
Passive Action	$P(s_d   s, a = 0) = 1 \ \forall s \in \{s_s, s_e, s_d\}$				
All other transition probabilities are 0.					
Table 9. Transition Probabilities for Example 1					

Table 2: Transition Probabilities for Example 1

The key behavior is that a *reliable* patient moves to the state  $s_d$  only after a *passive* action, whereas a *greedy* patient moves to  $s_d$ 

latest by the second time step regardless of the actions. Also, once in  $s_d$ , an agent stays there forever. So, the greedy arms give rewards for only one time-step, while the reliable arms give rewards for forever if we keep on allocating resources to them. If the discount factor  $\gamma$  is not too small, we can intuit that a good policy should allocate resources to the reliable arms. The theorem below shows that the Whittle index does not follow this observation and hence is sub-optimal. We refer to Appendix A for its proof.

THEOREM 1. The instance described in Example 1 is indexable. The ratio of optimal reward and the Whittle index policy reward is at least  $\frac{1-\epsilon}{1-\gamma}$ , which goes to  $\infty$  as  $\gamma \to 1$  for any  $0 < \epsilon < 1$  and  $0 < \gamma < 1$ .

Note that the result in Theorem 1 holds for any  $n \ge 1$  (and hence  $n \to \infty$ ), thus making the Whittle index policy asymptotically suboptimal. Example 1 is indexable (Theorem 1) but not homogeneous (i.e, different arms behave differently with respect to the same action). While homogeneity is one of the conditions required by [41] for the optimality of the Whittle index policy, *lack of homogeneity is not the reason why the Whittle index policy is sub-optimal* here. We show this by transforming this example into a homogenous RMAB by combining the reliable and greedy MDPs into a single MDP.

**Example 2.** As shown in Figure 2, consider only one type of arm with five states: *reliable-start, reliable-engaged, greedy-start, greedy-engaged*, and *dropout*, which are equivalent to the states in Example 1. That is, *reliable-start* state behaves like the *start* state of the *reliable* arm, and so on. Similarly, as in Example 1, we define there to be 2n arms (n in each of *reliable-start* and *greedy-start*) and a budget of n.<sup>3</sup>

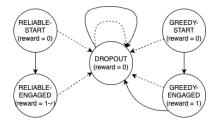


Figure 2: Example 2 - Whittle index policy is sub-optimal. (Solid arrows: active actions; dotted arrows: passive actions.)

As in Example 1, the Whittle index policy prefers the arms in the *greedy-start* state compared to the arms in the *reliable-start* state. The analysis and the results are exactly the same as for Theorem 1: Example 2 is indexable and the Whittle index policy can be arbitrarily worse compared to the optimal policy as  $\gamma \rightarrow 1$ .

Both these examples show that the Whittle index is sub-optimal for indexable and homogeneous RMABs *even as*  $N \rightarrow \infty$ . Thus, the natural question is: *what about the asymptotic optimality proof of* [41]? In addition to these conditions, [41] requires that an RMAB satisfy certain 'irreducibility' and 'global attractor' properties, and proves the optimality of Whittle index for the infinite horizon average reward. However, these conditions often go unverified by designers who implement such policies.

We now further modify Example 2 to make it irreducible<sup>4</sup> for every possible single-MDP policy (in addition to homogeneity and indexability). These properties, together with the global attractor property, guarantee that a Whittle index based policy is optimal for the *infinite horizon average reward* problem. However, most environments of practical interest are either finite time horizon or use discounted infinite horizon reward. We show in Example 3 that Whittle index based policies can be sub-optimal in such practical applications, and should be used after careful analysis and experimentation.

**Example 3.** In this example, we consider the same *state* and *rewards* as in Example 2, but modify the transition probabilities to ensure irreducibility with respect to any policy. This was not the case previously since, for example, an arm could never transition from  $s_{\rho}^{g}$  to  $s_{\rho}^{r}$ . Consider the following transition probabilities:

- $P(s_{qs}, 0, s_{qe}) = \eta_s = 1 P(s_{qs}, 0, s_d),$
- $P(s_{rs}, 0, s_{re}) = \eta_s = 1 P(s_{rs}, 0, s_d),$
- $P(s_{re}, 1, s_d) = \eta_r = 1 P(s_{re}, 0, s_{re}),$
- $P(s_d, \cdot, s_{gs}) = P(s_d, \cdot, s_{rs}) = \eta_d = (1 P(s_d, \cdot, s_d))/2,$

where  $s_d$  is the dropout state,  $s_s^q$  is greedy-start state and so on.  $\eta_s$ ,  $\eta_r$ , and  $\eta_d$  are positive constants, and are called ergodicity parameters. We set  $\eta_s = 0.05$ ,  $\eta_r = 0.1$ ,  $\eta_d = 0.1$ , and  $\epsilon = 0.01$ .

We prove the indexability of Example 3 graphically (see Figure 5a and Figure 5b in Appendix A) by plotting the difference in q-values of active and passive actions as we increase the subsidy for the passive action. Note that the MDP satisfies indexability since this plot has a negative slope and crosses the x-axis for each state at a unique point, and that the index (x-intercept) of the greedy-start state ( $s_s^r$ ) is more than the reliable-start ( $s_s^r$ ) state. While we do this for infinite horizon average reward, the same applies for discounted reward and finite horizon reward as well.

In Table 3, we show that the Whittle index is sub-optimal for either discounted reward or finite horizon for Example 3. The lower bound for the optimal reward is given by the index policy that always prefers  $s_s^r$  to  $s_s^g$ . The difference is also more significant if the ergodicity parameters are made smaller, e.g., if we set  $\eta_s = \eta_r = \eta_d = 0.01$ , then even with  $\gamma = 0.95$ , Whittle policy gets a discounted reward of 3.04 compared to at least 9.32 for the optimal policy.

Setting	Whittle	Optimal		
discounted, $\gamma = 0.95$	7.33	≥ 8.65		
discounted, $\gamma = 0.8$	1.17	≥ 1.86		
finite horizon, $T = 20$	7.41	≥ 9.11		
Table 2. Estimated normanda for Evenuela 2				

 Table 3: Estimated rewards for Example 3.

For Example 3, the Whittle index policy is sub-optimal for finite time or discounted reward because the *mixing time* (time it takes to approximately reach the stationary distribution) is large in comparison to the (effective) planning horizon *T* or  $\frac{1}{1-\gamma}$ . Whittle needs the system to be close to the stationary distribution to start acting

 $<sup>{}^{3}</sup>$ We can also modify this MDP so that every arm starts at the same initial state by adding a dummy *start* state while maintaining indexability and homogeneity. This dummy state transitions to either *reliable-start* or *greedy-start* state with probability 0.5 irrespective of the action played. After one time step, this ensures a similar initial condition as described in Example 2 for large N.

<sup>&</sup>lt;sup>4</sup>A Markov chain is irreducible if there is a non-zero probability to go from any state to any other state after sufficiently many steps.

near-optimally. As the MDP in Example 3 is irreducible for every policy, the mixing time is finite, which ensures optimality of Whittle for non-discounted infinite time reward (given other optimality conditions of [41] are also satisfied). In Appendix A.2, we show that Whittle's reward goes towards optimality if we either increase the effective horizon or decrease the mixing time for Example 3.

We have not explicitly tested for the global attractor property in our examples, which states that the McKean-Vlasov differential equation which gives the time evolution of the empirical distribution of the states as  $N \rightarrow \infty$  under the Whittle index policy converges to a unique fixed point, for every initial condition [41]. However, verifying this property is hard in general. In our numerical experiments, the system always converged to the fixed point, which makes us believe that our example satisfies the global attractor property. This further motivates the need for an algorithm whose guarantees does not require these multiple pre-conditions.

#### 5 THE MEAN-FIELD METHOD

We now propose the mean-field planning (MFP) method as an approximation technique for finding the optimal policy for an RMAB. The basic idea behind MFP is that when *N* is large, the space of empirical distributions of the states can be approximated closely by the simplex  $\Delta(S)$  (up to a quantization error of O(1/N)). When *N* is large, a 'law of large numbers' type effect shows that the evolution of the empirical measure due to a fixed policy is almost deterministic. Indeed, in MFP, we use this property to approximate the stochastic process of each cluster's state  $\hat{\mu}_t = (\hat{\mu}_{t,i}(s))_{i \in [K], s \in S}$ .

We define the mean-field MDP corresponding to the RMAB instance under consideration below and construct a linear program which solves the mean-field MDP exactly. Our MFP algorithm, described in Section 5.3, solves this linear program at each time instant and quantizes the optimal solution in order to compute a feasible action for the RMAB.

#### 5.1 The Mean-Field MDP

Given the state of the RMAB and the action taken at t = 1,  $\hat{\mu}_1$  and  $\hat{\alpha}_1$  respectively, the state of the RMAB at t = 2 is a random variable  $\hat{\mu}_2 = (\hat{\mu}_{2,i}(s'))_{i,s'}$  where  $\hat{\mu}_{2,i}(s') = \sum_{s,a} \sum_{\ell \in [\hat{\alpha}_{1,i}(s,a)]} \mathbb{I}_{\{x_\ell(s,a)=s'\}}$ ,  $x_\ell(s,a)$  is a random state in *S* picked based on the distribution  $P_{1,i}(\cdot|s,a)$ , and  $\mathbb{I}_{\{\ldots\}}$  denotes the indicator function. MFP approximates this random variable  $\hat{\mu}_2$  by the *deterministic*  $\overline{\mu}_2 = (\overline{\mu}_{2,i}(s))_{i,s}$ , where  $\overline{\mu}_{2,i}(s') = \mathbb{E}[\hat{\mu}_{2,i}(s')] = \sum_{s \in S, a \in A} P_{1,i}(s'|s, a) \hat{\alpha}_{1,i}(s, a)$ . In a similar fashion, we can approximate the random variable  $\hat{\mu}_t$  by the deterministic  $\overline{\mu}_t$  for each  $t \in [T]$ . As we shall show later, whenever the number of agents is large, the typical value of  $\hat{\mu}_2 - \overline{\mu}_2$  is  $O(\sqrt{N})$ . Similarly, a mean-field action  $\overline{\alpha}_t = (\overline{\alpha}_{t,i}(s, a))_{i,s,a}$  roughly corresponds to the expected number of arms in cluster *i* and state *s* for which we play the action *a* at time *t* and it can be fractional.

As an illustrative example of the mean-field approximation: Suppose there are two states  $S = \{s_1, s_2\}$  and two actions  $A = \{a_1, a_2\}$ . Let cluster *i* have 5 arms, and at t = 1, all the arms in cluster *i* are in state  $s_1$ , i.e.,  $\hat{\mu}_{1,i} = (5, 0)$ . For all 5 arms in cluster *i* and state  $s_1$ , say we play  $a_1$ , i.e.,  $\alpha_{1,i}(s_1, \cdot) = (5, 0)$ . Let's assume  $P_{1,i}(\cdot|s_1, a_1) = (0.3, 0.7)$ , i.e., an agent in cluster *i* and state  $s_1$  subjected to action  $a_1$  moves to state  $s_1$  w.p. (with probability) 0.3 and state  $s_2$  w.p. 0.7. The real-life state at t = 2 for cluster *i* is a random variable  $\widehat{\mu}_{2,i}$ , where  $\widehat{\mu}_{2,i} = (\ell, 5 - \ell)$  w.p.  $\binom{5}{\ell} (0.3)^{\ell} (0.7)^{5-\ell}$  for  $\ell \in [0:5]$ . On the other hand, the mean-field method makes a deterministic approximation of  $\widehat{\mu}_{2,i}$  in the form of the mean-field state  $\overline{\mu}_{2,i} = \mathbb{E}[\widehat{\mu}_{2,i}] = (1.5, 3.5)$ . Notice that  $\overline{\mu}_{2,i}$  can take fractional values although  $\widehat{\mu}_{2,i}$  can never be fractional. Similarly,  $\overline{\alpha}_{2,i}$  can also be fractional, e.g.,  $\overline{\alpha}_{2,i}(s_1, \cdot) = (1, 0.5)$  is a valid mean-field action at time 2 for this example.

Recall the original MDP defined in Section 3. The mean-field MDP is a deterministic MDP with state space  $S^{MF} = N\Delta([K] \times S) = \{Nx : x \in \Delta([K] \times S)\}$  and action space  $A^{MF} \subseteq N\Delta([K] \times S \times A)$ , with horizon *T*. Given an action  $a \in A$ , let  $P_{t,i}(\cdot|\cdot, a)$  denote the  $|S| \times |S|$  transition matrix for cluster *i* under action *a* at time *t*. Using  $R_{t,i}(\cdot, a)$  and  $C_{t,i}(\cdot, a)$  to denote the |S|-dimensional reward and cost vectors, the reward and the cost for playing  $\overline{\alpha}_{t,i}$  for cluster *i* at time *t* can be written as  $\sum_{a \in A} \overline{\alpha}_{t,i}(\cdot, a)^{\mathsf{T}} R_{t,i}(\cdot, a)$  and  $\sum_{a \in A} \overline{\alpha}_{t,i}(\cdot, a)^{\mathsf{T}} C_{t,i}(\cdot, a)$ , respectively, where  $x^{\mathsf{T}}$  denotes the transpose of a vector *x*. An action  $\overline{\alpha}_t$  is feasible at time *t* if  $\sum_{i \in [K]} \sum_{a \in A} \overline{\alpha}_{t,i}(\cdot, a)^{\mathsf{T}} C_{t,i}(\cdot, a) \leq B_t$  and  $\sum_{a \in A} \overline{\alpha}_{t,i}(\cdot, a) = \overline{\mu}_{t,i}(\cdot)$  for every  $i \in [K]$ . For all  $t \in [T-1]$ , we define the mean-field state evolution of state  $\overline{\mu}_t$  under any feasible action  $\overline{\alpha}_t$  as:

$$\overline{\mu}_{t+1,i}(\cdot)^{\intercal} = \sum_{a \in A} \overline{\alpha}_{t,i}(\cdot,a)^{\intercal} P_{t,i}(\cdot|\cdot,a).$$

#### 5.2 The Mean-Field LP

For the mean-field MDP defined above, we can find the optimal action by solving the following LP. This LP gives a mean-field action  $\overline{\alpha}$  computed using the real-life state at time t = 1,  $\hat{\mu}_1$ , which is known.

$$\max_{\overline{\alpha}_t, \overline{\mu}_t} \sum_{t, i, a} \gamma^{t-1} \overline{\alpha}_{t, i}(\cdot, a)^{\mathsf{T}} R_{t, i}(\cdot, a)$$
(1)

s.t. 
$$\overline{\mu}_{1,i} = \widehat{\mu}_{1,i}, \quad \forall i$$
 (2)

$$\overline{\mu}_{t+1,i}(\cdot)^{\mathsf{T}} = \sum_{a \in A} \overline{\alpha}_{t,i}(\cdot, a)^{\mathsf{T}} P_{t,i}(\cdot|\cdot, a), \qquad \forall t \in [T-1], \forall i \quad (3)$$

$$\sum_{i \in [K]} \sum_{a \in A} \overline{\alpha}_{t,i}(\cdot, a)^{\mathsf{T}} C_{t,i}(\cdot, a) \le B_t, \quad \forall t$$
(4)

$$\sum_{a \in A} \overline{\alpha}_{t,i}(\cdot, a) = \overline{\mu}_{t,i}(\cdot), \qquad \forall t, i$$
(5)

$$\overline{\alpha}_{t,i}(\cdot, a) \ge 0, \qquad \forall t, i, a \tag{6}$$

Equation (4) is the budget constraint whereas Equations (5) and (6) guarantee consistency. This LP is similar to the the LP given in [48] with the hyperparameters  $\epsilon$  set to 0. Next, we describe the mean-field policy computed using this LP - i.e, a policy computed for the real-world RMAB using the mean-field solution  $\overline{\alpha}$ . Note that this is different from the randomized policy computation in [48].

#### 5.3 RMAB Policy from the Mean-Field LP

We are given the initial real-life state  $\hat{\mu}_1$ . For t = 1, 2, ..., T execute the steps described below:

Solve the above LP with the initial state as μ<sub>t</sub> and the time horizon as (*T* − *t* + 1), corresponding to the MDP considered from times *t* to *T*. Let's denote the mean-field states and actions computed by solving the LP as μ<sup>(t)</sup> = (μ<sub>τ</sub><sup>(t)</sup>)<sub>τ∈[t:T]</sub>

and  $(\overline{\alpha}_{\tau}^{(t)})_{\tau \in [t:T]}$ , respectively. Notice that given an initial state at time  $t, \overline{\mu}_{t}^{(t)} = \widehat{\mu}_{t}$ .

- (2) Play the action  $\overline{\alpha}_{t}^{(t)}$ . Notice that, by construction,  $\sum_{a} \overline{\alpha}_{t,i}^{(t)}(s, a) = \overline{\mu}_{t,i}^{(t)}(s) = \widehat{\mu}_{t,i}(s)$ . But, some of the  $\overline{\alpha}_{t,i}^{(t)}(s, a)$ values may not be integers. So, we take a floor and play the action *a* for  $\lfloor \overline{\alpha}_{t,i}^{(t)}(s, a) \rfloor$  arms in cluster *i* and state *s* at time *t*. For the remaining arms (in cluster *i* and state *s* at time *t*), which is equal to  $\widehat{\mu}_{t,i}(s) - \sum_{a} \lfloor \overline{\alpha}_{t,i}^{(t)}(s, a) \rfloor$ , play the 0 cost action. This ensures that the 'rounded' action stays within the budget  $B_t$ .
- (3) After playing the action at time *t*, we get the realization of the real-life state at time *t* + 1, μ̂<sub>t+1</sub>.

Step 2 introduces a potential *rounding error* in the algorithm. However, in our experiments, we observed that the mean-field actions were generally integral. This is likely because the costs, rewards and budget in our experiments were all integers, and our optimal solution of the resulting LP may be an integral extreme point. Since this might not hold for general RMAB instances, we incorporate and bound the rounding error in our analysis.

In the algorithm above, we solve the LP for each time step, which is an accepted deployment paradigm for practitioners because it allows the algorithm to adjust its policy based on the evolution of the real-life state. If a designer prefers to solve the LP only once, then they may use an alternate algorithm we discuss in Appendix C. While this variant may have lower performance in practice, both the algorithms have similar worst-case error bounds. We refer to Appendix B.4 for such a worst-case example.

#### 6 ANALYSIS: NEAR-OPTIMALITY OF MFP

In this section, we prove that the mean-field planning (MFP) method is close to optimal if the number of arms is large compared to K|S|. Specifically, we shall show that the reward we get from the reallife process when we play actions computed using the mean-field method is close to the expected reward we can get by playing actions from an optimal real-life policy, with high probability.

#### 6.1 Intuition Behind the Proof

Lemma 6 presents a simple relaxation based argument to show that the optimal reward for the mean-field MDP is always larger than of the optimal expected reward for the RMAB. Therefore, we reduce the proof to showing that the state-evolution given by the application of the mean-field policy to the RMABs (given by  $\hat{\mu}_t$ ) 'tracks' the mean-field flow given by  $\bar{\mu}_t$ , up-to a small error. That is, we want to bound  $\|\hat{\mu}_t - \bar{\mu}_t^{(1)}\|_1$ .

To this end, we decompose the error produced in each time step into two types: (1) Rounding Error, and (2) Variance Error. Rounding error occurs since the actions proposed by the mean-field solution, given by  $\overline{\alpha}_t^{(t)}$ , need not be integers. As proposed in the algorithm, we quantize these actions so that the budget is not exceeded. We can show by a simple counting argument that this error is at-most O(K|S||A|) and independent of N.

The mean-field MDP, computed at time t, assumes that  $\overline{\mu}_{t}^{(t)}$  transitions to  $\overline{\mu}_{t+1}^{(t)}$  exactly. However, this is only true in expectation. As we show, the actual empirical state  $\widehat{\mu}_{t+1}$  is such that

 $\|\overline{\mu}_{t+1}^{(t)} - \widehat{\mu}_{t+1}\|_1 = \tilde{O}(\sqrt{K|S|N})$  with high probability due to the inherent randomness present in the system. We call this the variance error. By bounding the accumulation of these two kinds of errors, we show that the mean-field policy applied to the RMAB performs near optimally.

#### 6.2 Preliminaries

In our analysis, we shall use the Azuma-Hoeffding inequality for bounds on multinomial distributions. See Appendix B.1 for the proof.

LEMMA 1. Let  $X_1, \ldots, X_n$  be independent random vectors in  $\{e_1, \ldots, e_k\}$  (where  $e_i$  denotes the *i*-th standard basis vector in  $\mathbb{R}^k$ )

(1)  $\mathbb{E}[||\sum_{i \in [n]} (X_i - \mathbb{E}[X_i])||_1] \le \sqrt{kn}$ , and (2)  $\mathbb{P}[||\sum_{i \in [n]} (X_i - \mathbb{E}[X_i])||_1 \ge \epsilon] \le \delta$  for all  $0 < \delta < 1$ , where  $\epsilon = \sqrt{2\log(2)kn + 2n\log(\frac{1}{\delta})}.$ 

To make the analysis concise, let us introduce some additional notation. Let  $R_t(\mu_t, \alpha_t) \equiv R_t(\alpha_t) = \sum_{i,s,a} R_{t,i}(s, a)\alpha_{t,i}(s, a)$  denote the total reward at time *t* for playing an action  $\alpha_t$ . Let  $\overline{V}_{t:T}(\mu_t)$  be the optimal objective value of the mean-field LP for time *t* to *T* with  $\mu_t$  as the start state at time *t* (Section 5.3). Similarly, let  $\widehat{V}_{t:T}^{\pi}(\mu_t)$  denote the real-life reward for using any RMAB policy  $\pi$  for time [t:T] starting with state  $\mu_t$ . Note that  $\widehat{V}_{t:T}^{\pi}(\mu_t)$  is random. Let  $\widehat{V}_{t:T}(\mu_t) = \max_{\pi} \mathbb{E}[\widehat{V}_{t:T}^{\pi}(\mu_t)]$  be the maximum expected reward achieved by any RMAB policy. We shall also use the notation introduced in Section 5.3:  $\overline{\pi}$  to denote the states and actions as computed by the LPs in Section 5.3. Let  $R_{max} = \max_{t,i,s,a} R_{t,i}(s, a)$ .

#### 6.3 Analysis

As mentioned in Section 3, an RMAB is a large but finite MDP and has an optimal deterministic Markov policy. Therefore, we restrict ourselves to comparing the reward of the mean-field policy to that of deterministic Markov policies. It can also be observed from the description of the mean-field policy in Section 5.3 that it is deterministic and Markov. We shall first focus on the finite horizon non-discounted reward, where  $\gamma = 1$  and  $T < \infty$  and later extend the analysis to infinite horizon discounted rewards.

THEOREM 2. The mean-field policy  $\overline{\pi}$  has a non-discounted reward for finite time horizon T that is at most  $O(R_{max}T^2\sqrt{K|S|N})$  less than the expected reward of an optimal policy. In particular,

- (1) lower-bound for expected reward:  $\mathbb{E}[\widehat{V}_{1:T}^{\overline{\pi}}(\widehat{\mu}_1)] \ge \widehat{V}_{1:T}(\widehat{\mu}_1) \frac{T^2 R_{max}}{4} (\sqrt{K|S|N} + 5K|S||A|),$
- (2) high-probability lower-bound for reward:  $\widehat{V}_{1:T}^{\overline{\pi}}(\widehat{\mu}_1) \geq \widehat{V}_{1:T}(\widehat{\mu}_1) \frac{T^2 R_{max}}{4} (\sqrt{2 \log(2)K|S|N + 2N \log(\frac{T}{\delta})} + 5K|S||A|)$ with probability at least  $(1 - \delta)$  for every  $0 < \delta < 1$ .

PROOF. We shall prove our result using a sequence of lemmas (Lemmas 2 to 6); the proofs are given in the Appendix B.2.

First, we prove a Lipschitz condition on the objective value of the optimal solution of the mean-field LP. In particular, say  $\mu$  and  $\mu'$  are two start states such that the  $\ell_1$ -distance between  $\mu$  and  $\mu'$  is

small, we shall show the difference between the optimal objective value computed by the LP given these start states is also small.

LEMMA 2. Let  $\mu_t$  and  $\mu'_t$  be two arbitrary states at time t with  $||\mu_t - \mu'_t||_1 = \delta$ . Then the difference in the optimal objective value of the mean-field LP for time steps t to T starting from  $\mu_t$  and  $\mu'_t$  is bounded by

$$|V_{t:T}(\mu_t) - V_{t:T}(\mu_t')| \le (T - t + 1)R_{max}\delta/2$$

In the next lemma, we bound the rounding error introduced in step (2) of the mean-field policy described in Section 5.3.

LEMMA 3.  $|\widehat{V}_{1:T}^{\overline{\pi}}(\widehat{\mu}_1) - \sum_t R_t(\overline{\alpha}_t^{(t)})| \leq TK|S||A|R_{max}$  almost surely.

Next lemma connects the real-life reward for using the mean-field policy to the objective value of the mean-field LP at time t = 1.

LEMMA 4. We have the following bound: 
$$|\sum_{t} R_t(\overline{\alpha}_t^{(t)}) - \overline{V}_{1:T}(\overline{\mu}_1)| \le \sum_{t \in [2:T]} \frac{(T-t+1)R_{max} ||\overline{\mu}_t^{(t)} - \overline{\mu}_t^{(t-1)}||_1}{2}$$
.

Notice that  $\overline{\mu}_t^{(t)}$  is the state at time *t* when playing the mean-field policy and  $\overline{\mu}_t^{(t-1)}$  is the mean-field estimate of the state at time *t* as estimated by the mean-field LP at time *t* – 1. Next two lemmas bound  $||\overline{\mu}_t^{(t)} - \overline{\mu}_t^{(t-1)}||_1$ .

LEMMA 5. We have the following bounds on 
$$||\overline{\mu}_{t}^{(t)} - \overline{\mu}_{t}^{(t-1)}||_{1}$$
:  
(1)  $\mathbb{E}[||\overline{\mu}_{t}^{(t)} - \overline{\mu}_{t}^{(t-1)}||_{1}] \leq \sqrt{K|S|N} + K|S||A|,$   
(2)  $\mathbb{P}[||\overline{\mu}_{t}^{(t)} - \overline{\mu}_{t}^{(t-1)}||_{1} \geq \sqrt{2\log(2)K|S|N} + 2N\log(1/\delta) + K|S||A|] \leq \delta$ , for every  $0 < \delta < 1$ .

Next we show that the objective value of the mean-field LP at time t = 1,  $\overline{V}_{1:T}(\overline{\mu}_1)$ , upper bounds the expected reward of any real-life policy.

LEMMA 6. Let  $\widehat{\pi}$  denote any arbitrary Markov policy. The expected reward of this policy is bounded above by the objective value of the mean-field LP at time t = 1, i.e.,  $\mathbb{E}[\widehat{V}_{1:T}^{\widehat{\pi}}(\widehat{\mu}_1)] \leq \overline{V}_{1:T}(\overline{\mu}_1)$ , where  $\widehat{\mu}_1 = \overline{\mu}_1$  is an arbitrary start state.

We are now ready to prove our theorem using the lemmas given above. From Lemma 6, we know that  $\mathbb{E}[\widehat{V}_{1:T}^{\widehat{\pi}}(\widehat{\mu}_1)] \leq \overline{V}_{1:T}(\overline{\mu}_1)$ for every Markov policy  $\widehat{\pi}$ . So, the optimal expected real-life reward  $\widehat{V}_{1:T}(\widehat{\mu}_1) = \max_{\widehat{\pi}} \mathbb{E}[\widehat{V}_{1:T}^{\widehat{\pi}}(\widehat{\mu}_1)] \leq \overline{V}_{1:T}(\overline{\mu}_1)$ . Further, using Lemma 3 and Lemma 4, we have  $\overline{V}_{1:T}(\overline{\mu}_1) \leq \widehat{V}_{1:T}^{\overline{\pi}}(\widehat{\mu}_1) + \sum_{t \in [2:T]} \frac{(T-t+1)R_{max}||\overline{\mu}_t^{(t)} - \overline{\mu}_t^{(t-1)}||_1}{|1|} + TK|S||A|R_{max}$ . Putting together, the optimal real-life reward is bounded above by the reward received by the mean-field policy as follows:

$$\begin{split} \widehat{V}_{1:T}(\widehat{\mu}_1) &\leq \widehat{V}_{1:T}^{\pi}(\widehat{\mu}_1) + TK|S||A|R_{max} \\ &+ \sum_{t \in [2:T]} \frac{(T-t+1)R_{max}||\overline{\mu}_t^{(t)} - \overline{\mu}_t^{(t-1)}||_1}{2}. \end{split}$$

Using Lemma 5, we can lower-bound  $\mathbb{E}[\widehat{V}_{1:T}^{\overline{\pi}}(\widehat{\mu}_1)]$  as  $\mathbb{E}[\widehat{V}_{1:T}^{\overline{\pi}}(\widehat{\mu}_1)] \geq \widehat{V}_{1:T}(\widehat{\mu}_1) - \frac{T^2 R_{max}}{4}(5K|S||A| + \sqrt{K|S|N})$ , and with high probability bound  $\widehat{V}_{1:T}^{\overline{\pi}}(\widehat{\mu}_1)$  as  $\mathbb{P}[\widehat{V}_{1:T}^{\overline{\pi}}(\widehat{\mu}_1) \geq \widehat{V}_{1:T}(\widehat{\mu}_1) -$ 

 $\frac{T^2 R_{max}}{4} \left( 5K|S||A| + \sqrt{2\log(2)K|S|N + 2N\log(T/\delta)} \right) \right] \leq 1 - \delta, \text{ for every } 0 < \delta < 1. \square$ 

The next theorem proves the result for infinite horizon discounted reward. When the time horizon is infinite, we run the mean-field algorithm for a suitably selected truncated horizon. This proof is a modification of the proof for Theorem 2, and is given in Appendix B.3.

THEOREM 3. For the infinite horizon RMAB planning problem with discount factor  $\gamma < 1$ , the mean-field policy  $\overline{\pi}$  computed using a suitably truncated horizon has a reward that is at most  $O(R_{max}\sqrt{K|S|N}/(1-\gamma)^2)$  less than the expected reward of an optimal policy. In particular,

- $\begin{array}{ll} \text{(1) lower-bound for expected reward: } \widehat{V}_{1:\infty}(\widehat{\mu}_1) \leq \mathbb{E}[\widehat{V}_{1:\infty}^{\overline{\pi}}(\widehat{\mu}_1)] + \\ & \frac{R_{max}((2-\gamma)K|S||A|+\gamma\sqrt{K|S|N}))}{2(1-\gamma)^2} \text{ solved using a truncated horizon of } T \geq \frac{2\sqrt{N}}{\sqrt{K|S|}} + 1, \end{array}$
- (2) high-probability lower-bound for reward:  $\widehat{V}_{1:\infty}(\widehat{\mu}_1) \leq \widehat{V}_{1:\infty}^{\overline{\pi}}(\widehat{\mu}_1) + \frac{R_{max}((2-\gamma)K|S||A|+\gamma\sqrt{2\log(2)K|S|N+2N\log(N/\delta)}}{2(1-\gamma)^2}$ with probability at least  $(1-\delta)$  for every  $0 < \delta < 1$  solved using a truncated horizon of  $T \geq \frac{\sqrt{2N}}{\sqrt{\log(2)K|S|+\log(1/\delta)}} + 1$ .

We complement the error upper bounds of the mean-field algorithm proved in Theorems 2 and 3 with a tight error lower bound with respect to *N* in Theorem 4 given in Appendix B.4.

#### 7 EXPERIMENTS

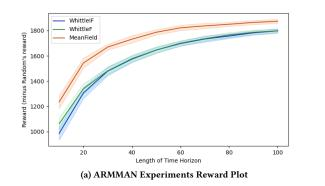
We present results of experiments in two simulation environments based on real-world use cases of RMABs: (i) maternity health-care [28], and (ii) tuberculosis healthcare [21].<sup>5</sup> Both these experiments show the effectiveness of the MFP algorithm for real-world settings of practical importance for RMABs.

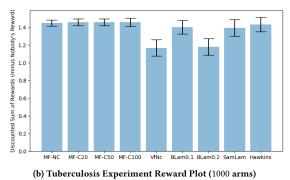
#### 7.1 Mobile Healthcare for Maternal Health

This experiment is based on the real-world data of the mMitra program of the healthcare NGO ARMMAN [2]. Under this program, healthcare workers at ARMMAN make phone calls to enrollees (beneficiaries) of the program to increase engagement and deliver targeted health information. The number of healthcare workers to make phone calls is substantially lower than the number of enrolled beneficiaries, and the healthcare workers have to continually prioritize which beneficiaries to call. [28] used RMABs to solve this resource allocation problem, modeling each beneficiary as an MDP shown in Figure 4. [28] divides the beneficiaries into 40 clusters, estimates the RMAB parameters (transition probabilities) for each cluster offline, and then uses these parameters to find a resource allocation scheme using the Whittle index policy.

The MFP algorithm is particularly suitable for the clustered data of ARMMAN. We communicated with the authors to run our MFP algorithm on this ARMMAN dataset and we present those results in Figure 3a. We compare the performance of the mean-field policy with the Whittle index policy. We use two versions of the Whittle index policy: (i) the usual infinite-horizon policy; (ii) finite-horizon

<sup>&</sup>lt;sup>5</sup>Code: https://github.com/google-research/socialgood/tree/mfp/meanfield.





**Figure 3: Experimental Results** 

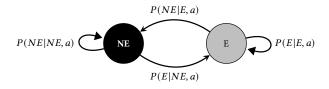


Figure 4: MDP model for ARMMAN mMitra program from [28]. *NE* implies that a beneficiary is not engaged with the program, whereas *E* implies engagement; *a* is the action.

modification of the Whittle index policy, where the infinite horizon q-values are replaced with finite horizon q-values computed by back-tracking. The transition probabilities of 96158 arms are estimated from the real historical data collected by ARMMAN using the clustering approach of [28]. We use a budget is 1000, i.e. 1000 calls per week from healthcare workers to beneficiaries. The discount factor  $\gamma$  is set to 0.95. The *y*-axis in Figure 3a is the improvement in the average reward of a policy as compared to the random policy, and the *x*-axis shows the length of the time horizon. These results are for 40 clusters and averaged over 40 runs. See Appendix D.1 for further details about the experimental environment.

Figure 3a shows that mean-field performs better than Whittle and has an additional average reward of about 200. MFP gives about 20% higher reward (i.e., number of engaged beneficiaries) per *active* action (i.e. phone call) than Whittle. We also observe that meanfield performs better than Whittle for other cluster sizes, given in Appendix D.1. Although the worst case time complexity of the mean-field algorithm depends upon the complexity of solving LPs (polynomial but not linear), we see that for our experiments the mean-field algorithm scaled linearly (see Appendix D.1 for plots). This shows that MFP may scale well for real-life instances.

#### 7.2 Tuberculosis Healthcare

We test the mean-field algorithm on a rigorous simulation environment (based on a real-world data) developed by [21] motivated by tuberculosis care in India. In this domain, a single healthcare worker manages up to 200 patients encouraging them to adhere to their 6-month TB treatment regimen. Each patient is modeled as an individual arm, with state being a tuple of (adherence level, treatment phase, day of treatment). The actions available to the healthcare worker are (i) do nothing (no cost or impact), (ii) call (moderate cost and impact), and (iii) visit (high cost and impact). We refer to [21] for a detailed description of the RMAB.

We simulate this setting for many parameter combinations. The original simulation framework by [21] did not have any clustering. We ran the mean-field algorithm as: **MF-NC**, without any clustering (K = N); **MF-C**K, with K clusters K = 20, 50, 100. We compare our algorithms with the ones in [21]: **Hawkins**, which is the multi-action extension of Whittle; **VfNc**, **SamLam** (called SampleLam in [21]), **BLam0.1**, and **BLam0.2**, which are approximations of **Hawkins** as described in [21]. Figure 3b plots the reward of these algorithms for 1000 arms and budget being 10% = 100, averaged over 25 runs (minus the reward of a policy that takes all 0 cost actions called **Nobody**). We see that MFP performs as well as others. In Appendix D.2, we repeat the experiment with smaller number of arms; again, MFP's performance is as good as the other algorithms.

Additional Experiments: We also simulated another environment proposed in [21], which is similar to the examples we show in Section 4. This simulation environment also has *greedy* and *reliable* type of agents, along with a third agent type named *easy*. In these experiments (Appendix D.3), MFP significantly outperforms the Whittle index policy.

#### 8 CONCLUSIONS

This work challenges the techniques used in practically deployed solutions to important resource allocation problems, and proposes and evaluates an alternative, provably effective method. Specifically, we demonstrate that it is important to read the fine print before applying Whittle index policies for RMABs in sensitive applications like healthcare, by constructing simple, practically relevant and indexable instances of RMABs where Whittle index policies perform poorly. We then propose and analyze the mean field planning (MFP) algorithm, which is simple, efficient, and hyper-parameter free. This method provably obtains near-optimal policies with a large number of arms *N* without any structural assumptions of the Whittle index policies. We then demonstrate via extensive experiments that MFP obtains policies that perform better than the state-of-the-art

Lagrangian relaxation based policies—policies that are currently used in practical applications in the healthcare domain.

#### ACKNOWLEDGMENTS

This work was done while AG was doing an internship at Google Research India. We thank Aditya Mate, Shresth Verma, and Jackson Killian for their help with the data and the code for the experiments.

#### REFERENCES

- Beatrice Acciaio, Julio Backhoff-Veraguas, and René Carmona. 2019. Extended mean field control problems: stochastic maximum principle and transport perspective. SIAM journal on Control and Optimization 57, 6 (2019), 3666–3693.
- [2] ARMMAN. 2019. Assessing the Impact of Mobile-based Intervention on Health Literacy among Pregnant Women in Urban India. https://armman.org/wpcontent/uploads/2019/09/Sion-Study-Abstract.pdf. Accessed: 2022-08-12.
- [3] Saeed Bagheri and Anna Scaglione. 2015. The restless multi-armed bandit formulation of the cognitive compressive sensing problem. *IEEE Transactions on Signal Processing* 63, 5 (2015), 1183–1198.
- [4] Dimitris Bertsimas and José Niño-Mora. 2000. Restless bandits, linear programming relaxations, and a primal-dual index heuristic. Operations Research 48, 1 (2000), 80-90.
- [5] Biswarup Bhattacharya. 2018. Restless bandits visiting villages: A preliminary study on distributing public health services. In Proceedings of the 1st ACM SIGCAS Conference on Computing and Sustainable Societies. ACM, New York, NY, USA, 1–8.
- [6] David B Brown and James E Smith. 2020. Index policies and performance bounds for dynamic selection problems. *Management Science* 66, 7 (2020), 3029–3050.
- [7] Amarjit Budhiraja, Paul Dupuis, and Markus Fischer. 2012. Large deviation properties of weakly interacting processes via weak convergence methods. *The Annals of Probability* 40, 1 (2012), 74–102.
- [8] Neil Cammardella, Ana Bušić, Yuting Ji, and Sean Meyn. 2019. Kullback-Leibler-Quadratic optimal control of flexible power demand. In 2019 IEEE 58th Conference on Decision and Control (CDC). IEEE, IEEE, France, 4195–4201.
- [9] Neil Cammardella, Ana Bušić, and Sean Meyn. 2020. Kullback-Leibler-Quadratic Optimal Control.
- [10] René Carmona, François Delarue, et al. 2018. Probabilistic theory of mean field games with applications I-II. Springer, New York, NY.
- [11] Yue Chen, Md Umar Hashmi, Joel Mathias, Ana Bušić, and Sean Meyn. 2018. Distributed control design for balancing the grid using flexible loads. In *Energy Markets and Responsive Grids*. Springer, New York, NY, 383–411.
- [12] Michael Chertkov, Vladimir Y Chernyak, and Deepjyoti Deka. 2018. Ensemble control of cycling energy loads: Markov decision approach. In *Energy Markets* and Responsive Grids. Springer, New York, NY, 363–382.
- [13] Massimo Fornasier and Francesco Solombrino. 2014. Mean-field optimal control. ESAIM: Control, Optimisation and Calculus of Variations 20, 4 (2014), 1123–1152.
- [14] Kevin D Glazebrook, David J Hodge, and Chris Kirkbride. 2011. General notions of indexability for queueing control and asset management. *The Annals of Applied Probability* 21, 3 (2011), 876–907.
- [15] Olivier Guéant, Jean-Michel Lasry, and Pierre-Louis Lions. 2011. Mean field games and applications. In *Paris-Princeton lectures on mathematical finance 2010*. Springer, New York, NY, 205–266.
- [16] Vida Health. 2022. Vida. https://www.vida.com/.
- [17] David J Hodge and Kevin D Glazebrook. 2015. On the asymptotic optimality of greedy index heuristics for multi-action restless bandits. Advances in Applied Probability 47, 3 (2015), 652–667.
- [18] Weici Hu and Peter Frazier. 2017. An Asymptotically Optimal Index Policy for Finite-Horizon Restless Bandits.
- [19] Leo P Kadanoff. 2009. More is the same; phase transitions and mean field theories. Journal of Statistical Physics 137, 5 (2009), 777–797.
- [20] Jackson A. Killian, Arpita Biswas, Sanket Shah, and Milind Tambe. 2021. Q-Learning Lagrange Policies for Multi-Action Restless Bandits. In Proceedings of the 27th ACM SIGKDD Conference on Knowledge Discovery & Data Mining (Virtual Event, Singapore) (KDD '21). Association for Computing Machinery, New York, NY, USA, 871–881.
- [21] Jackson A. Killian, Andrew Perrault, and Milind Tambe. 2021. Beyond "To Act or Not to Act": Fast Lagrangian Approaches to General Multi-Action Restless Bandits. In AAMAS. AAMAS, UK, 710–718.
- [22] Daniel Lacker. 2017. Limit theory for controlled McKean–Vlasov dynamics. SIAM Journal on Control and Optimization 55, 3 (2017), 1641–1672.
- [23] Tor Lattimore and Csaba Szepesvári. 2020. Bandit Algorithms. Cambridge University Press, Cambridge, Boston.
- [24] Elliot Lee, Mariel S Lavieri, and Michael Volk. 2019. Optimal screening for hepatocellular carcinoma: A restless bandit model. *Manufacturing & Service Operations Management* 21, 1 (2019), 198–212.

- [25] Jr-Shin Li. 2010. Ensemble control of finite-dimensional time-varying linear systems. *IEEE Trans. Automat. Control* 56, 2 (2010), 345–357.
- [26] Kaixiang Lin, Renyu Zhao, Zhe Xu, and Jiayu Zhou. 2018. Efficient Large-Scale Fleet Management via Multi-Agent Deep Reinforcement Learning. In Proceedings of the 24th ACM SIGKDD International Conference on Knowledge Discovery & Data Mining (London, United Kingdom) (KDD '18). Association for Computing Machinery, New York, NY, USA, 1774–1783.
- [27] Aditya Mate, Jackson Killian, Haifeng Xu, Andrew Perrault, and Milind Tambe. 2020. Collapsing Bandits and Their Application to Public Health Intervention. Advances in Neural Information Processing Systems 33 (2020), 15639–15650.
- [28] Aditya Mate, Lovish Madaan, Aparna Taneja, Neha Madhiwalla, Shresth Verma, Gargi Singh, Aparna Hegde, Pradeep Varakantham, and Milind Tambe. 2022. Field Study in Deploying Restless Multi-Armed Bandits: Assisting Non-profits in Improving Maternal and Child Health. Proceedings of the AAAI Conference on Artificial Intelligence 36 (06 2022), 12017–12025.
- [29] Sylvie Méléard. 1996. Asymptotic behaviour of some interacting particle systems; McKean-Vlasov and Boltzmann models. Springer Berlin Heidelberg, Berlin, Heidelberg, 42–95.
- [30] Navikkumar Modi, Philippe Mary, and Christophe Moy. 2019. Transfer restless multi-armed bandit policy for energy-efficient heterogeneous cellular network. EURASIP Journal on Advances in Signal Processing 2019, 1 (2019), 1–19.
- [31] Christos H Papadimitriou and John N Tsitsiklis. 1999. The Complexity of Optimal Queuing Network Control. *Mathematics of Operations Research* 24, 2 (1999), 293-305.
- [32] Christos H. Papadimitriou and John N. Tsitsiklis. 1999. The Complexity of Optimal Queuing Network Control. *Mathematics of Operations Research* 24, 2 (1999), 293–305.
- [33] Yundi Qian, Chao Zhang, Bhaskar Krishnamachari, and Milind Tambe. 2016. Restless Poachers: Handling Exploration-Exploitation Tradeoffs in Security Domains. In Proceedings of the 2016 International Conference on Autonomous Agents & Multiagent Systems (Singapore, Singapore) (AAMAS '16). International Foundation for Autonomous Agents and Multiagent Systems, Richland, SC, 123–131.
- [34] Diego Ruiz-Hernández, Jesús M Pinar-Pérez, and David Delgado-Gómez. 2020. Multi-machine preventive maintenance scheduling with imperfect interventions: A restless bandit approach. Computers & Operations Research 119 (2020), 104927.
- [35] Csaba Szepesvári. 2010. Algorithms for reinforcement learning. Synthesis lectures on artificial intelligence and machine learning 4, 1 (2010), 1–103.
- [36] William R Thompson. 1933. On the likelihood that one unknown probability exceeds another in view of the evidence of two samples. *Biometrika* 25, 3-4 (1933), 285–294.
- [37] Vishrant Tripathi and Eytan Modiano. 2019. A Whittle Index Approach to Minimizing Functions of Age of Information. In 2019 57th Annual Allerton Conference on Communication, Control, and Computing (Allerton). Allerton, Allerton, 1160– 1167.
- [38] Ramon Van Handel. 2014. Probability in high dimension. Technical Report. PRINCETON UNIV NJ.
- [39] Ina Maria Verloop. 2016. Asymptotically optimal priority policies for indexable and nonindexable restless bandits. *The Annals of Applied Probability* 26, 4 (2016), 1947–1995.
- [40] Lingxiao Wang, Zhuoran Yang, and Zhaoran Wang. 2020. Breaking the Curse of Many Agents: Provable Mean Embedding q-Iteration for Mean-Field Reinforcement Learning. In Proceedings of the 37th International Conference on Machine Learning (ICML'20). JMLR.org, Baltimore, Article 936, 12 pages.
- [41] Richard R Weber and Gideon Weiss. 1990. On an index policy for restless bandits. *Journal of applied probability* 27, 3 (1990), 637–648.
- [42] Pierre Weiss. 1907. L'hypothèse du champ moléculaire et la propriété ferromagnétique. J. Phys. Theor. Appl. 6, 1 (1907), 661–690.
- [43] Inc Welldoc. 2022. Welldoc. https://www.welldoc.com/.
- [44] Peter Whittle. 1988. Restless bandits: Activity allocation in a changing world. Journal of applied probability 25, A (1988), 287–298.
- [45] Jiachen Yang, Xiaojing Ye, Rakshit Trivedi, Huan Xu, and Hongyuan Zha. 2017. Learning Deep Mean Field Games for Modeling Large Population Behavior.
- [46] Sarath Yasodharan and Rajesh Sundaresan. 2022. Large deviations of mean-field interacting particle systems in a fast varying environment. *The Annals of Applied Probability* 32, 3 (2022), 1666–1704.
- [47] Zhe Yu, Yunjian Xu, and Lang Tong. 2018. Deadline scheduling as restless bandits. IEEE Trans. Automat. Control 63, 8 (2018), 2343–2358.
- [48] Gabriel Zayas-Caban, Stefanus Jasin, and Guihua Wang. 2019. An asymptotically optimal heuristic for general nonstationary finite-horizon restless multi-armed, multi-action bandits. Advances in Applied Probability 51, 3 (2019), 745–772.
- [49] Xiangyu Zhang and Peter I. Frazier. 2021. Restless Bandits with Many Arms: Beating the Central Limit Theorem.
- [50] Xiangyu Zhang and Peter I. Frazier. 2022. Near-optimality for infinite-horizon restless bandits with many arms.
- [51] Qing Zhao, Bhaskar Krishnamachari, and Keqin Liu. 2008. On myopic sensing for multi-channel opportunistic access: structure, optimality, and performance. IEEE Transactions on Wireless Communications 7, 12 (2008), 5431–5440.

#### A APPENDIX FOR SECTION 4

#### A.1 Omitted Proofs

PROOF OF THEOREM 1. Let us show that the RMAB given in Example 1 is indexable; we shall get the Whittle indexes as a by-product.

Let  $Q_i^{\lambda}(s, a)$  and  $V_i^{\lambda}(s)$  be the q-value and v-value, respectively, for an arm of type  $i \in \{r, g\}$  in state s and for action a, given subsidy for the passive action as  $\lambda$  (equivalently, penalty for active action  $\lambda$ ). Remember that an RMAB is indexable iff the MDP corresponding to each arm is indexable. Further, the MDP corresponding to arm iis indexable iff for every state s, there is a value of  $\lambda_i(s) \in \mathbb{R}$  such that  $Q_i^{\lambda}(s, 0) < Q_i^{\lambda}(s, 1)$  for all  $\lambda < \lambda_i(s)$  and  $Q_i^{\lambda}(s, 0) \ge Q_i^{\lambda}(s, 1)$ for all  $\lambda \ge \lambda_i(s)$ . If this indexability condition is satisfied, then this threshold value  $\lambda_i(s)$  is called the Whittle index. In other words, we prefer the active action if the subsidy  $\lambda$  is less than the Whittle index  $\lambda_i(s)$  and prefer the passive action otherwise (given such a  $\lambda_i(s)$ exists aka indexability). Also notice that  $Q_i^{\lambda_i(s)}(s, 0) = Q_i^{\lambda_i(s)}(s, 1)$ . Let us now prove indexability and compute the indexes. Let us

Let us now prove indexability and compute the indexes. Let us start with the greedy arms, as they are comparatively simpler to analyze.

*Arm of Type Greedy.* Let us start with the **dropout state**. The q-values are:

$$Q_g^{\lambda}(s_d, 0) = \lambda + \gamma V_g^{\lambda}(s_d); \quad Q_g^{\lambda}(s_d, 1) = \gamma V_g^{\lambda}(s_d). \tag{7}$$

Therefore,  $Q_g^{\lambda}(s_d, 0) < Q_g^{\lambda}(s_d, 1) \iff \lambda < 0$ . So, the dropout state is indexable with index  $\lambda_g(s_d) = 0$ . Further, for the value function, if  $\lambda < 0$ , then  $V_g^{\lambda}(s_d) = \max_a Q_g^{\lambda}(s_d, a) = Q_g^{\lambda}(s_d, 1) = \gamma V_g^{\lambda}(s_d) \implies$  $V_g^{\lambda}(s_d) = 0$ . If  $\lambda \ge 0$ , then  $V_g^{\lambda}(s_d) = \max_a Q_g^{\lambda}(s_d, a) = Q_g^{\lambda}(s_d, 0) =$  $\lambda + \gamma V_a^{\lambda}(s_d) \implies V_a^{\lambda}(s_d) = \lambda/(1-\gamma)$ .

In summary, 
$$V_g^{\lambda}(s_d) = \begin{cases} 0, & \text{if } \lambda < 0, \\ \frac{\lambda}{1-\gamma}, & \text{if } \lambda \ge 0. \end{cases}$$
 (8)

Similarly, for the **engaged state**, the q-values are

$$Q_g^{\lambda}(s_e, 0) = \lambda + 1 + \gamma V_g^{\lambda}(s_d); \text{ and } Q_g^{\lambda}(s_e, 1) = 1 + \gamma V_g^{\lambda}(s_d).$$
(9)

Again, easy to check that  $Q_g^{\lambda}(s_e, 0) < Q_g^{\lambda}(s_e, 1) \iff \lambda < 0$ . So, the engaged state is indexable with index  $\lambda_g(s_e) = 0$ .

Finally, for the start state, the q-values are

$$Q_g^{\lambda}(s_s, 0) = \lambda + \gamma V_g^{\lambda}(s_d); \quad Q_g^{\lambda}(s_s, 1) = \gamma V_g^{\lambda}(s_e). \tag{10}$$

We now need to do a case analysis for  $\lambda < 0$  and  $\lambda \ge 0$ .

- (1) First, let us look at the case when  $\lambda < 0$ . This implies  $V_g^{\lambda}(s_d) = 0$  from (8). Also,  $V_g^{\lambda}(s_e) = \max_a Q_g^{\lambda}(s_e, a) = Q_g^{\lambda}(s_e, 1) = 1 + \gamma V_g^{\lambda}(s_d) = 1$ . Therefore,  $Q_g^{\lambda}(s_s, 1) = \gamma V_g^{\lambda}(s_e) = \gamma > 0 = \gamma V_g^{\lambda}(s_d) > \lambda + \gamma V_g^{\lambda}(s_d) = Q_g^{\lambda}(s_s, 0)$ . (2) Now, let us look at the case when  $\lambda \ge 0$ . This implies that
- (2) Now, let us look at the case when  $\lambda \ge 0$ . This implies that  $V_g^{\lambda}(s_d) = \frac{\lambda}{1-\gamma}$  from (8). Also,  $V_g^{\lambda}(s_e) = Q_g^{\lambda}(s_e, 0) = \lambda + 1 + \gamma V_g^{\lambda}(s_d) = 1 + \lambda + \gamma \frac{\lambda}{1-\gamma} = 1 + \frac{\lambda}{1-\gamma}$ .

$$\begin{split} Q_g^\lambda(s_s,1) &> Q_g^\lambda(s_s,0) \Longleftrightarrow \gamma V_g^\lambda(s_e) > \lambda + \gamma V_g^\lambda(s_d) \\ &\longleftrightarrow \gamma + \gamma \frac{\lambda}{1-\gamma} > \lambda + \gamma \frac{\lambda}{1-\gamma} \Longleftrightarrow \lambda < \gamma. \end{split}$$

Combining the results for  $\lambda < 0$  and  $\lambda \ge 0$ , we get  $Q_g^{\lambda}(s_s, 1) > Q_g^{\lambda}(s_s, 0) \iff \lambda < \gamma$ . So, the start state is indexable and has an index  $\lambda_q(s_s) = \gamma$ .

So, the MDP corresponding to a greedy arm is indexable.

*Arm of Type Reliable.* Let us again start with the **dropout state**. It is easy to check that the dropout state of a reliable arm behaves in exactly the same way as a greedy arm and has the same q-values and v-value. So, we get

$$Q_r^{\lambda}(s_d, 0) = \lambda + \gamma V_r^{\lambda}(s_d); \quad Q_r^{\lambda}(s_d, 1) = \gamma V_r^{\lambda}(s_d). \tag{11}$$

$$V_r^{\lambda}(s_d) = \begin{cases} 0, & \text{if } \lambda < 0, \\ \frac{\lambda}{1-\gamma}, & \text{if } \lambda \ge 0. \end{cases}$$
(12)

Also, the dropout state is indexable with an index of  $\lambda_r(s_d) = 0$  as before.

The **engaged state** of the reliable arm behaves differently from the greedy arm. The q-values have a formula

$$Q_r^{\lambda}(s_e, 0) = \lambda + (1 - \epsilon) + \gamma V_r^{\lambda}(s_d); \quad Q_r^{\lambda}(s_e, 1) = (1 - \epsilon) + \gamma V_r^{\lambda}(s_e).$$
(13)

Notice that  $V_r^{\lambda}(s_e)$  has a lower bound of

$$V_r^{\lambda}(s_e) = \max_a Q_r^{\lambda}(s_e, a) \ge Q_r^{\lambda}(s_e, 1) = (1 - \epsilon) + \gamma V_r^{\lambda}(s_e)$$
$$\implies V_r^{\lambda}(s_e) \ge \frac{1 - \epsilon}{1 - \gamma}.$$
(14)

To prove indexability, let us again do a case analysis for  $\lambda < 0$  and  $\lambda \ge 0$ .

Combining the above two results, and also the result for  $\lambda < 0$ , we get that  $Q_r^{\lambda}(s_e, 1) > Q_r^{\lambda}(s_e, 0) \iff \lambda < \gamma(1 - \epsilon)$ . So, this state is indexable with index  $\lambda_r(s_e) = \gamma(1 - \epsilon)$ .

Let us now look at the **start state** of the reliable arm. We can write the equation for the q-values as

$$Q_r^{\lambda}(s_s, 0) = \lambda + (1 - \epsilon) + \gamma V_r^{\lambda}(s_d); \quad Q_r^{\lambda}(s_s, 1) = (1 - \epsilon) + \gamma V_r^{\lambda}(s_e).$$
(15)

Notice that the right hand side of the equations in (15) for the start state match exactly with equations in (13) for the engaged state. In other words, for every  $\lambda \in \mathbb{R}$  and  $a \in \{0, 1\}$ ,  $Q_r^{\lambda}(s_s, a) = Q_r^{\lambda}(s_e, a)$ . So, the start state is also indexable with the same index as the engaged state and equal to  $\lambda_r(s_s) = \lambda_r(s_e) = \gamma(1 - \epsilon)$ .

So, the MDP corresponding to a reliable arm is also indexable. *Overall, the RMAB is thus indexable.* 

For any  $\epsilon > 0$ , at the state state, the Whittle index for a greedy arm  $\lambda_g(s_s) = \gamma$  is strictly greater than a reliable arm  $\lambda_r(s_s) = \gamma(1 - \epsilon)$ . Therefore, the Whittle index policy prefers to play the active action for a greedy arm compared to a reliable arm when budget is limited. The discounted sum of rewards for the Whittle index policy is  $0 + n\gamma + 0 + \ldots = n\gamma$ . On the other hand, we can observe that by always playing the active action for the reliable arms, we get a discounted sum of rewards  $0 + n\gamma(1-\epsilon) + n\gamma^2(1-\epsilon) + n\gamma^3(1-\epsilon) + \ldots = \frac{n\gamma(1-\epsilon)}{1-\gamma}$ . So, the multiplicative loss in reward for the Whittle index policy is  $\frac{1-\epsilon}{1-\gamma} \to \infty$  for  $0 < \epsilon < 1$  and  $\gamma \to 1$ .

PROOF OF INDEXABILITY OF EXAMPLE 3. As described in Example 3, we prove the indexability of Example 3 graphically. We plot the difference in q-values of active and passive passive actions in Figure 5a. Figure 5b is a zoomed-in version of Figure 5a to show that the negative slope plots cross the *x*-axis at unique points and that the Whittle index (the *x*-intercepts) of the greedy-start state is more than that of the reliable-start state.

# A.2 Sub-optimality of Whittle with respect to the Mixing Time and the Horizon

In Example 3, we saw that the Whittle index policy is sub-optimal for finite time or discounted reward even though the MDP satisfied all conditions of [41]. We also mentioned that the Whittle index policy goes towards optimality as the effective horizon (*T* for finite time non-discounted reward or  $1/(1-\gamma)$  for infinite time discounted reward) increases or the mixing time decreases. Here, we provide the plots for this observation.

We compare the Whittle index policy (Whittle) with an alternate policy (Alternate). Alternate prioritizes the arms in the states in the following preference order:  $s_e^r > s_s^r > s_s^g > s_d > s_e^g$ . We plot the reward of Whittle and Alternate, and their ratio Whittle/Alternate, with respect to

- (1) The discount factor  $\gamma$ . As  $\gamma$  increases, the effective time horizon for the infinite time discounted reward,  $1/(1 \gamma)$ , also increases, so Whittle's reward gets close to optimal. Figure 6.
- (2) The horizon *T*. As the horizon *T* for finite time nondiscounted reward increases, Whittle's reward gets close to optimal. Figure 7.
- (3) The ergodic parameter η<sub>s</sub>, η<sub>r</sub>, and η<sub>d</sub> are as defined in Example 3. We set η<sub>s</sub> = η<sub>r</sub> = η<sub>d</sub> = η. As η increases, the mixing time decreases, so Whittle's reward gets close to optimal. Figure 8.

When we vary either of these parameters, we keep the other parameters fixed at  $\gamma = 0.95$  (except when we have finite horizon, then  $\gamma = 1$ ),  $T = \infty$ , and  $\eta = 0.01$ .

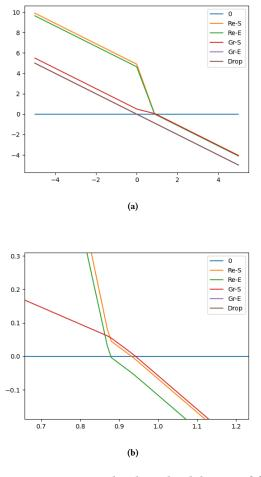


Figure 5: Figure 5a provides the indexability proof for Example 3 (with  $\epsilon = 0.01$ ,  $\eta_s = 0.05$ ,  $\eta_r = 0.1$ ,  $\eta_d = 0.1$  for non-discounted average reward). Figure 5b is a zoomed-in version of Figure 5a to see the uniqueness of the *x*-intercept. These figure are best seen in color.

#### **B** APPENDIX FOR SECTION 6

#### **B.1** Appendix for Section 6.2

LEMMA 7 (HOEFFDING LEMMA. [38] LEMMA 3.6). Let  $a \le X \le b$ almost surely for some  $a, b \in \mathbb{R}$ . Then  $\mathbb{E}[e^{\lambda(X-\mathbb{E}[X])}] \le e^{\lambda^2(b-a)^2/8}$ , *i.e.*, X is  $(b-a)^2/4$ -subgaussian.

LEMMA 8 (AZUMA-HOEFFDING. [38] LEMMA 3.7). Let  $(\mathcal{F}_k)_{k \leq n}$  be any filtration, and let  $X_1, \ldots, X_n$  be random variables that satisfy the following properties for  $k = 1, \ldots, n$ :

- (1) Martingale difference property:  $X_k$  is  $\mathcal{F}_k$ -measurable and  $\mathbb{E}[X_k | \mathcal{F}_{k-1}] = 0.$
- Conditional subgaussian property: E[e<sup>λXk</sup> | F<sub>k-1</sub>] ≤ e<sup>λ<sup>2</sup>σ<sup>2</sup>/2</sup> almost surely.

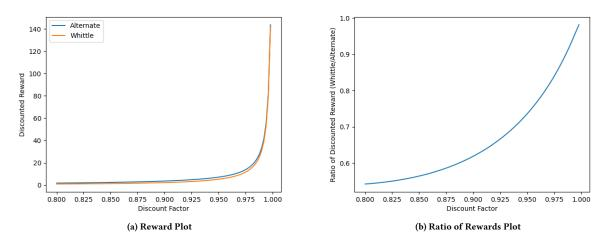


Figure 6: Reward vs Discount Factor y (Example 3).

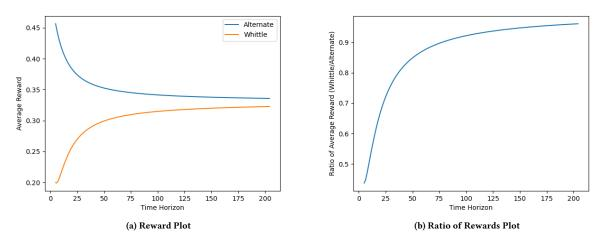


Figure 7: Reward vs Finite Time Horizon T (Example 3).

Then the sum  $\sum_{k=1}^{n} X_k$  is subgaussian with variance proxy  $\sum_{k=1}^{n} \sigma_k^2$ , which can be used to obtain, for every  $\epsilon \ge 0$ , the tail bound

$$\mathbb{P}[\sum_{k=1}^{n} X_k \ge \epsilon] \le \exp\left(-\frac{\epsilon^2}{2\sum_{k=1}^{n} \sigma_k^2}\right).$$

The same probability bound holds for  $\mathbb{P}[\sum_{k=1}^{n} X_k \leq -\epsilon]$  as well (replace  $X_k$  with  $-X_k$ ).

PROOF OF LEMMA 1. Let  $p_{ij} = \mathbb{P}[X_i = e_j]$ , and therefore,  $\mathbb{E}[\langle X_i, e_j \rangle] = p_{ij}$ .

$$\mathbb{E}[||\sum_{i\in[n]} (X_i - \mathbb{E}[X_i])||_1] = \mathbb{E}[\sum_{j=1}^{\kappa} |\sum_{i\in[n]} \langle e_j, (X_i - \mathbb{E}[X_i])\rangle|]$$

$$\leq \sum_{j=1}^{k} \sqrt{\mathbb{E}[\langle \sum_{i\in[n]} X_i - \mathbb{E}[X_i], e_j\rangle^2]}$$

$$= \sum_{j=1}^{k} \sqrt{\sum_{i\in[n]} \mathbb{E}[(\langle X_i, e_j\rangle - p_{ij})^2]}$$
(16)

$$= \sum_{j=1}^{k} \sqrt{\sum_{i \in [n]} p_{ij}(1 - p_{ij})} \le \sum_{j=1}^{k} \sqrt{\sum_{i \in [n]} p_{ij}}.$$
 (17)

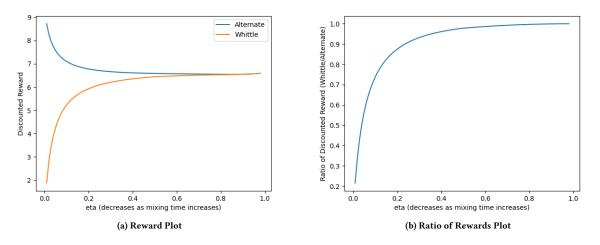


Figure 8: Reward vs Ergodic Parameter  $\eta$  (Example 3).

In the first step, we have used the definition of  $\ell_1$  norm. In the second step, we have used Jensen's inequality to bound the first moment using the second moment. In the third step, we have computed the variance of the Bernoulli random variable  $\langle X_i, e_j \rangle$ . Note that  $\sum_{j \in [k]} \sum_{i \in [n]} p_{ij} = n$ . Using the fact that  $\sum_{j=1}^k \sqrt{n_j}$  subject to the constraint  $\sum_j n_j = n$  is maximized when  $n_j = \frac{n}{k}$ , we conclude from the display above that:

$$\mathbb{E}[||\sum_{i\in[n]}(X_i-\mathbb{E}[X_i])||_1] \le \sqrt{kn}.$$

Note that since  $X_i$  is almost surely a standard basis vector, therefore we must have  $\sum_j p_{ij} = 1$  and  $\sum_j \langle X_i, e_j \rangle = 1$  almost surely. Therefore, given any arbitrary  $\alpha := (\alpha_1, \ldots, \alpha_k) \in \{-1, 1\}^k$ ,  $a_i(\alpha) \leq \sum_{j \in [k]} (\langle X_i, e_j \rangle - p_{ij}) \alpha_j \leq a_i(\alpha) + 2$  for some  $a \in \mathbb{R}$  almost surely. Therefore, applying Lemmas 7 and 8 to the random variables  $Y_i(\alpha) := \sum_{j \in [k]} (\langle X_i, e_j \rangle - p_{ij}) \alpha_j$  for  $i \in [n]$ , we conclude:

$$\mathbb{P}\left[\sum_{i \in [n]} Y_i(\alpha) \ge \epsilon\right] \le \exp(-\frac{\epsilon^2}{2n})$$

Now, observe that

$$||\sum_{i\in[n]} (X_i - \mathbb{E}[X_i])||_1 = \sup_{\alpha\in\{-1,1\}^k} \sum_{i\in[n]} Y_i(\alpha)$$

Applying the union bound, we conclude:

$$\mathbb{P}[||\sum_{i\in[n]} (X_i - \mathbb{E}[X_i])||_1 \ge \epsilon] = \mathbb{P}[\cup_{\alpha\in\{-1,1\}^k} \{\sum_{i\in[n]} Y_i(\alpha) \ge \epsilon\}]$$

$$\leq \sum_{\alpha\in\{-1,1\}^k} \mathbb{P}[\{\sum_{i\in[n]} Y_i(\alpha) \ge \epsilon\}]$$

$$\leq 2^k \exp(-\frac{\epsilon^2}{2n})$$
(18)

Taking  $\epsilon = \sqrt{2 \log(2)kn + 2n \log(\frac{1}{\delta})}$  above, concludes the statement of Lemma 1.

#### B.2 Sub-Optimality Upper Bound for Finite Horizon

PROOF OF LEMMA 2. Let us prove Lemma 2 for t = 1 given  $\mu_1$  and  $\mu'_1$ . The proof trivially generalizes to all  $t \in [T]$ .

The lemma statement, which we need to prove, says that  $||\mu_1 - \mu'_1||_1 = \delta \implies |V_{1:T}(\mu_1) - V_{1:T}(\mu'_1)| \le R_{max}T\delta/2$ . Notice that  $||\mu_1 - \mu'_1||_1 = \sum_{i,s} ||\mu_{1,i}(s) - \mu'_{1,i}(s)| = \sum_{i,s} \max(0, \mu_{1,i}(s) - \mu'_{1,i}(s)) + \sum_{i,s} \max(0, \mu'_{1,i}(s) - \mu_{1,i}(s))$ . As  $\mu_1$  and  $\mu'_1$  both sum up to the same value, the number of arms N, i.e.,  $\sum_{i,s} \mu_{1,i}(s) = \sum_{i,s} \mu'_{1,i}(s) = N$ , we can see that  $\sum_{i,s} \max(0, \mu_{1,i}(s) - \mu'_{1,i}(s)) = \sum_{i,s} \max(0, \mu'_{1,i}(s) - \mu_{1,i}(s)) = \delta/2$ .

Notice that it suffices to prove  $\sum_{i,s} \max(0, \mu_{1,i}(s) - \mu'_{1,i}(s)) = \delta/2 \implies V_{1:T}(\mu_1) - V_{1:T}(\mu'_1) \leq TR_{max}\delta/2 \iff V_{1:T}(\mu'_1) \geq V_{1:T}(\mu_1) - TR_{max}\delta/2$ . Because if we swap the variables  $\mu_1$  and  $\mu'_1$ , by symmetry, we get other side of the required inequality:  $\sum_{i,s} \max(0, \mu'_{1,i}(s) - \mu_{1,i}(s)) = \delta/2 \implies V_{1:T}(\mu'_1) - V_{1:T}(\mu_1) \leq TR_{max}\delta/2$ 

Let  $\mu = (\mu_t)_{t \in [T]}$  and  $\alpha = (\alpha_t)_{t \in [T]}$  be the optimal solution of the LP given start state  $\mu_1$ . Notice that by definition  $V_{1:T}(\mu_1) = \sum_t R_t(\alpha_t)$ . We shall construct a feasible solution  $(\mu', \alpha')$  when the start state is  $\mu'_1$  that has objective value  $\sum_t R_t(\alpha'_t) \ge V_{1:T}(\mu_1) - TR_{max}\delta/2$ , which implies that  $V_{1:T}(\mu'_1) \ge \sum_t R_t(\alpha'_t) \ge V_{1:T}(\mu_1) - TR_{max}\delta/2$ , as required.

Let us define the feasible solution  $(\mu', \alpha')$  by decomposing it into two parts:  $(\mu^A, \alpha^A)$  and  $(\mu^B, \alpha^B)$ , where  $\mu' = \mu^A + \mu^B$  and  $\alpha' = \alpha^A + \alpha^B$ . Let us first focus on  $(\mu^A, \alpha^A)$ . Let  $\mu_1^A = \min(\mu_1, \mu_1')$  (coordinate wise). Observe that by definition,  $\mu_1^A \leq_{all} \mu_1$  and  $\sum_{i,s} (\mu_{1,i}(s) - \mu_{1,s})$   $\mu_{1,i}^A(s)$  =  $\delta/2$  because:

$$\mu_{1,i}^{A}(s) = \min(\mu_{1,i}(s), \mu'_{1,i}(s))$$

$$= \mu_{1,i}(s) + \min(0, \mu'_{1,i}(s) - \mu_{1,i}(s))$$

$$= \mu_{1,i}(s) - \max(0, \mu_{1,i}(s) - \mu'_{1,i}(s))$$

$$\implies \sum_{i,s} (\mu_{1,i}(s) - \mu_{1,i}^{A}(s)) = \sum_{i,s} \max(0, \mu_{1,i}(s) - \mu'_{1,i}(s)) = \delta/2$$

We define  $\alpha_1^A$  as  $\alpha_{1,i}^A(s, a) = \alpha_{1,i}(s, a) \frac{\mu_{1,i}^A(s)}{\mu_{1,i}(s)}$ . As  $\mu_1^A \leq_{all} \mu_1$  therefore  $\alpha_1^A \leq_{all} \alpha_1$ . So, at t = 1, the total cost for playing  $\alpha_1^A$  is at most the cost for playing  $\alpha_1$ , which is at most  $B_1$ . Now, for the reward at time t = 1, as  $\sum_{i,s} (\mu_{1,i}(s) - \mu_{1,i}^A(s)) = \delta/2$ , therefore  $R_1(\alpha_1^A) \geq R_1(\alpha_1) - R_{max}\delta/2$  as shown below

$$\begin{aligned} R_{1}(\alpha_{1}^{A}) &= \sum_{i,s,a} R_{1,i}(s,a)\alpha_{1,i}^{A}(s,a) \\ &= \sum_{i,s,a} R_{1,i}(s,a)\alpha_{1,i}(s,a)\frac{\mu_{1,i}^{A}(s)}{\mu_{1,i}(s)} \\ &= \sum_{i,s,a} R_{1,i}(s,a)\alpha_{1,i}(s,a)\frac{\mu_{1,i}(s) - (\mu_{1,i}(s) - \mu_{1,i}^{A}(s))}{\mu_{1,i}(s)} \\ &= \sum_{i,s,a} R_{1,i}(s,a)\alpha_{1,i}(s,a) \\ &- \sum_{i,s,a} R_{1,i}(s,a)\alpha_{1,i}(s,a)\frac{\mu_{1,i}(s) - \mu_{1,i}^{A}(s)}{\mu_{1,i}(s)} \\ &\geq R_{1}(\alpha_{1}) - \sum_{i,s,a} R_{max}\alpha_{1,i}(s,a)\frac{\mu_{1,i}(s) - \mu_{1,i}^{A}(s)}{\mu_{1,i}(s)} \\ &= R_{1}(\alpha_{1}) - \sum_{i,s,a} R_{max}(\mu_{1,i}(s) - \mu_{1,i}^{A}(s)) \\ &= R_{1}(\alpha_{1}) - R_{max}\delta/2. \end{aligned}$$

Let us now look at time t = 2. The mean-field LP computes  $\mu_2$  from  $\alpha_1$ , and  $\mu_2^A$  from  $\alpha_1^A$ , using the linear equation (3). As  $\alpha_1^A \leq_{all} \alpha_1$ , it is easy to check from (3) that  $\mu_2^A \leq_{all} \mu_2$ . Also, as  $\sum_{i,s} (\mu_{1,i}(s) - \mu_{1,i}^A(s)) = \delta/2$ , using (3), we also have  $\sum_{i,s} (\mu_{2,i}(s) - \mu_{2,i}^A(s)) = \delta/2$  as shown below

$$\sum_{i,s'} (\mu_{2,i}(s') - \mu_{2,i}^A(s')) = \sum_{i,s,a,s'} (\alpha_{1,i}(s,a) - \alpha_{1,i}^A(s,a)) P_{1,i}(s'|s,a)$$
$$= \sum_{i,s,a} (\alpha_{1,i}(s,a) - \alpha_{1,i}^A(s,a)) = \sum_{i,s} (\mu_{1,i}(s,a) - \mu_{1,i}^A(s)) = \delta/2.$$

As we did for time t = 1, if we define  $\alpha_{2,i}^{A}(s, a) = \alpha_{2,i}(s, a) \frac{\mu_{2,i}^{A}(s)}{\mu_{2,i}(s)}$ , using  $\mu_{2}^{A} \leq_{all} \mu_{2}$  we can show that the budget constraint is satisfied, and using  $\sum_{i,s}(\mu_{2,i}(s) - \mu_{2,i}^{A}(s)) = \delta/2$  we can show that the reward lower bound of  $R_{2}(\alpha_{2}^{A}) \geq R_{2}(\alpha_{2}) - R_{max}\delta/2$  is satisfied. Repeating this process for all time steps, we can show that for every *t*, the budget constraint is satisfied  $\sum_{i,s,a} \alpha_{t,i}^{A}(s, a)C_{t,i}(s, a) \leq$  $\sum_{i,s,a} \alpha_{t,i}(s, a)C_{t,i}(s, a) \leq B_{t}$ , and the reward is lower bounded  $R_{t}(\alpha_{t}^{A}) \geq R_{t}(\alpha_{t}) - R_{max}\delta/2$ . So, the total reward for  $\alpha^{A}$  is also lower bounded as:  $\sum_{t} R_{t}(\alpha_{t}^{A}) \geq \sum_{t} R_{t}(\alpha_{t}) - TR_{max}\delta/2$ . Let us now look at  $(\mu^B, \alpha^B)$ . Let  $\mu_1^B = \mu_1 - \mu_1^A = \mu_1 - \min(\mu_1, \mu_1')$ . As per our assumptions, for every time *t*, cluster *i*, and state *s*, there is a 0 cost action; let us denote it by  $a_{t,i,s}^0$ . We set  $\alpha_{1,i}^B(s, a_{t,i,s}^0) =$  $\mu_{t,i}(s)$  and  $\alpha_{1,i}^B(s, a) = 0$  for  $a \neq a_{t,i,s}^0$ . Then, we let the system evolve as per (3) to  $\mu_2^B$ , play an  $\alpha_2^B$  similar to  $\alpha_1^B$  by selecting only the 0 cost actions, and repeat this process. The cost incurred by  $\alpha_t^B$  is 0 for each *t* (and the reward in non-negative as per our assumption on the reward function). By setting  $\mu' = \mu^A + \mu^B$  and  $\alpha' = \alpha^A + \alpha^B$ we get our required result of  $V_{1:T}(\mu_1') \geq V_{1:T}(\mu_1) - TR_{max}\delta/2$ , which completes the proof.

PROOF OF LEMMA 3. In step (2) of the mean-field policy (Section 5.3), we play the action *a* for at least  $[\overline{\alpha}_{t,i}^{(t)}(s,a)] \ge \overline{\alpha}_{t,i}^{(t)}(s,a) - 1$  arms in cluster *i* and state *s* at time *t*. So, the total reward for the mean-field policy is at least  $\sum_{t,i,s,a} (\overline{\alpha}_{t,i}^{(t)}(s,a) - 1)R_{t,i}(s,a) \ge \sum_t R_t(\overline{\alpha}_t^{(t)}) - TK|S||A|R_{max}$ . With a similar argument we can also show that the real-life reward is  $\le \sum_{t,i,s,a} [\overline{\alpha}_{t,i}^{(t)}(s,a)]R_{t,i}(s,a) + \sum_{t,i,s} |A|R_{max} \le \sum_t R_t(\overline{\alpha}_t^{(t)}) + TK|S||A|R_{max}$ .

PROOF OF LEMMA 4.  $\sum_{t} R_t(\overline{\alpha}_t^{(t)})$  can be written as

$$\sum_{t} R_t(\overline{\alpha}_t^{(t)}) = \sum_{t \in [T]} \left( R_t(\overline{\alpha}_t^{(t)}) + \sum_{\tau=t+1}^T R_\tau(\overline{\alpha}_\tau^{(t)}) - \sum_{\tau=t+1}^T R_\tau(\overline{\alpha}_\tau^{(t)}) \right)$$
$$= \sum_{t \in [T]} \left( \sum_{\tau=t}^T R_\tau(\overline{\alpha}_\tau^{(t)}) - \sum_{\tau=t+1}^T R_\tau(\overline{\alpha}_\tau^{(t)}) \right)$$

Notice that  $\sum_{\tau=t}^{T} R_{\tau}(\overline{\alpha}_{\tau}^{(t)})$  is the objective value of the mean-field LP given start state  $\overline{\mu}_{t}^{(t)}$  for the time steps [t:T], which is denoted by  $\overline{\nabla}_{t:T}(\overline{\mu}_{t}^{(t)})$ . Similarly,  $\sum_{\tau=t+1}^{T} R_{\tau}(\overline{\alpha}_{\tau}^{(t)})$  the objective value of the mean-field LP given start state  $\overline{\mu}_{t+1}^{(t)}$  for the time steps [t+1:T], which is denoted by  $\overline{\nabla}_{t+1:T}(\overline{\mu}_{t+1}^{(t)})$ . Substituting this, we get

$$\begin{split} \sum_{t} R_t(\overline{\alpha}_t^{(t)}) &= \sum_{t \in [T-1]} \left( \overline{\mathbb{V}}_{t:T}(\overline{\mu}_t^{(t)}) - \overline{\mathbb{V}}_{t+1:T}(\overline{\mu}_{t+1}^{(t)}) \right) + \overline{\mathbb{V}}_{T:T}(\overline{\mu}_T^{(T)}) \\ &= \overline{\mathbb{V}}_{1:T}(\overline{\mu}_1^{(1)}) + \sum_{t \in [2:T]} \left( \overline{\mathbb{V}}_{t:T}(\overline{\mu}_t^{(t)}) - \overline{\mathbb{V}}_{t:T}(\overline{\mu}_t^{(t-1)}) \right). \end{split}$$

Using Lemma 2, we get

$$\begin{split} |\sum_{t} R_t(\overline{\alpha}_t^{(t)}) - \overline{\mathbb{V}}_{1:T}(\overline{\mu}_1^{(1)})| &\leq \sum_{t \in [2:T]} \left| \overline{\mathbb{V}}_{t:T}(\overline{\mu}_t^{(t)}) - \overline{\mathbb{V}}_{t:T}(\overline{\mu}_t^{(t-1)}) \right| \\ &\leq \sum_{t \in [2:T]} \frac{(T-t+1)R_{max} ||\overline{\mu}_t^{(t)} - \overline{\mu}_t^{(t-1)}||_1}{2}. \end{split}$$

PROOF OF LEMMA 5. Notice that  $\overline{\mu}_t^{(t)}$  is the state at time t when playing the mean-field policy and  $\overline{\mu}_t^{(t-1)}$  is the mean-field estimate of the state at time t as estimated by the mean-field LP at time t-1. There are two reasons for  $\overline{\mu}_t^{(t)}$  to differ from  $\overline{\mu}_t^{(t-1)}$ : (i) bias due to rounding of the actions at time t-1; (ii) variance due to the randomness in transitions. As we play the action prescribed by  $\overline{\alpha}_{t-1}^{(t-1)}$  for  $\sum_{i,s,a} \lfloor \overline{\alpha}_{t-1,i}^{(t-1)}(s,a) \rfloor \geq N - K|S||A|$  arms, the bias can be at most K|S||A|.

Now, for the  $\geq N - K|S||A|$  arms for which we do take an action as recommended by  $\overline{\alpha}_{t-1}^{(t-1)}$ , the next state of the arm follows a categorical distribution (multinoulli distribution) described in Lemma 1. Formally, for an arm *j* that is in cluster  $i_j$  and state  $s_j$  at time t - 1, and for which we play the action  $a_j$  as recommended by  $\overline{\alpha}_{t-1}^{(t-1)}$ , the state of this arm at time *t* is a random variable that follows a categorical distribution with parameter  $P_{t-1,i_j}(\cdot|s_j, a_j)$ . Now, as we have  $\leq N_i$  independent samples of such type for cluster *i*, using Lemma 1, we can bound the expected value of the  $\ell_1$ -distance for a cluster *i* as:

$$\mathbb{E}[||\overline{\mu}_{t,i}^{(t)} - \overline{\mu}_{t,i}^{(t-1)}||_1] \le \sqrt{|S|N_i} + |S||A|.$$

Putting this together for all clusters, we get

$$\mathbb{E}[||\overline{\mu}_{t}^{(t)} - \overline{\mu}_{t}^{(t-1)}||_{1}] = \sum_{i} \mathbb{E}[||\overline{\mu}_{t,i}^{(t)} - \overline{\mu}_{t,i}^{(t-1)}||_{1}]$$
$$\leq K|S||A| + \sum_{i} \sqrt{|S|N_{i}} \leq K|S||A| + \sqrt{K|S|N}$$

where the last inequality is because  $\sum_i \sqrt{N_i}$  given  $\sum_i N_i = N$  is maximized when  $N_i = N/K$  for all *i*. Notice that we could have directly applied Lemma 1 to  $||\overline{\mu}_t^{(t)} - \overline{\mu}_t^{(t-1)}||_1$  by assuming that a state is a tuple  $(i, s) \in [K] \times S$ , which should give the same result. In a similar fashion, we can provide a high-probability bound for the  $\ell_1$ -distance as:

$$\mathbb{P}\left[ || \overline{\mu}_t^{(t)} - \overline{\mu}_t^{(t-1)} ||_1 \ge K|S||A| + \sqrt{2\log(2)K|S|N + 2N\log(\frac{1}{\delta})} \right] \le \delta,$$
for all  $0 < \delta < 1$ .

PROOF OF LEMMA 6. Let  $\hat{\mu}_t$  and  $\hat{\alpha}_t$  denote the (random) state and action at time t when using the policy  $\hat{\pi}$ . We show that  $(\mathbb{E}[\hat{\mu}_t], \mathbb{E}[\hat{\alpha}_t])_{t \in [T]}$  is a feasible solution of the mean-field LP with objective value  $\mathbb{E}[\hat{V}_{1:T}^{\hat{\pi}}(\hat{\mu}_1)]$ . So, the optimal objective value of the LP,  $\overline{V}_{1:T}(\overline{\mu}_1)$ , is at least as good  $\mathbb{E}[\hat{V}_{1:T}^{\hat{\pi}}(\hat{\mu}_1)]$ .

Notice that  $\hat{\alpha}_t$  satisfies the budget constraint (equation (4)) almost surely, therefore,  $\mathbb{E}[\hat{\alpha}_t]$  also satisfies the budget constraint. Also notice that the reward at time t,  $R_t(\hat{\alpha}_t)$ , is a linear function of  $\hat{\alpha}_t$ , so by linearity of expectation,  $\mathbb{E}[R_t(\hat{\alpha}_t)] = R_t(\mathbb{E}[\hat{\alpha}_t])$ . Further, given  $\hat{\alpha}_t, \hat{\mu}_{t+1}$  follows the transition probabilities  $P_t$ , and we can write its expected value  $\mathbb{E}[\hat{\mu}_{t+1}]$  using  $\mathbb{E}[\hat{\alpha}_t]$  as given in equation (3).

# B.3 Sub-Optimality Upper Bound for Infinite Horizon

PROOF OF THEOREM 3. For an infinite horizon planning problem, we solve the problem for a truncated finite horizon. Let us denote this truncated finite horizon by T. The proof follows the same sequence of steps as the proof for Theorem 2, with adjustments for the discount factor. First, we prove a Lipschitz condition, similar to Lemma 2.

LEMMA 9. Let  $\mu_t$  and  $\mu'_t$  be two arbitrary states at time t with  $||\mu_t - \mu'_t||_1 = \delta$ . Then the optimal objective value of the mean-field

policy for time steps t to T starting from  $\mu_t$  and  $\mu'_t$  is bounded by

$$|V_{t:T}(\mu_t) - V_{t:T}(\mu_t')| \le \frac{(\gamma^{t-1} - \gamma^T) R_{max} \delta}{2(1-\gamma)}$$

The proof for Lemma 9 is a trivial extension of the proof of Lemma 2, all arguments follow exactly. The only difference is that in Lemma 2 we had an error of  $R_{max}\delta/2$  for a given time step  $\tau$ , now we have a discounted value of this error  $\gamma^{\tau-1}R_{max}\delta/2$ . Summing these error terms for each time step, we get our result. The same idea extends Lemma 3 into Lemma 10 and Lemma 4 to Lemma 11 given below.

Lemma 11. We have the following bound:  $|\sum_{t \in [T]} R_t(\overline{\alpha}_t^{(t)}) - \overline{V}_{1:T}(\overline{\mu}_1)| \leq \sum_{t \in [2:T]} \frac{(\gamma^{t-1} - \gamma^T) R_{max} ||\overline{\mu}_t^{(t)} - \overline{\mu}_t^{(t-1)}||_1}{2(1-\gamma)}.$ 

Further notice that Lemma 5 and Lemma 6 hold directly as they had nothing to do with whether we were using discounted or nondiscounted reward.

*Mean-Field Expected Reward.* As we did for Theorem 2, we combine the lemmas above to get the following bound on the error incurred for the truncated time horizon [1:T]

$$\begin{split} \widehat{\mathbf{V}}_{1:T}(\widehat{\mu}_{1}) &- \mathbb{E}[\widehat{\mathbf{V}}_{1:T}^{\overline{\pi}}(\widehat{\mu}_{1})] \leq K|S||A|R_{max}\frac{1-\gamma^{T}}{1-\gamma} \\ &+ \sum_{t \in [2:T]} \frac{(\gamma^{t-1} - \gamma^{T})R_{max}(K|S||A| + \sqrt{K|S|N})}{2(1-\gamma)} \\ &\leq \frac{R_{max}((2-\gamma)K|S||A| + \gamma\sqrt{K|S|N}))}{2(1-\gamma)^{2}} \\ &- \frac{\gamma^{T}(T-1)R_{max}(K|S||A| + \sqrt{K|S|N})}{2(1-\gamma)}. \end{split}$$
(19)

If we truncate the horizon at *T*, the maximum total loss in reward for t > T is bounded above by  $NR_{max}\gamma^T/(1-\gamma)$ . If we select the truncation  $T \ge \frac{2\sqrt{N}}{\sqrt{K|S|}} + 1$ , then

$$T \ge \frac{2\sqrt{N}}{\sqrt{K|S|}} + 1 \iff (T-1)\sqrt{K|S|N} \ge 2N$$
$$\implies (T-1)(K|S||A| + \sqrt{K|S|N}) \ge 2N$$
$$\iff \frac{\gamma^T (T-1)R_{max}(K|S||A| + \sqrt{K|S|N})}{2(1-\gamma)} \ge \frac{\gamma^T R_{max}N}{1-\gamma}$$

Putting this in (19) we get

$$\widehat{\mathbf{V}}_{1:\infty}(\widehat{\mu}_1) \leq \mathbb{E}[\widehat{\mathbf{V}}_{1:\infty}^{\overline{n}}(\widehat{\mu}_1)] + \frac{R_{max}((2-\gamma)K|S||A| + \gamma\sqrt{K|S|N)})}{2(1-\gamma)^2}.$$

*High-Probability Bound for Mean-Field Reward.* The proof is combines the ideas used in the proof for expected reward above and the proof for the high-probability bound in Theorem 2. Let *T* be the truncation time. Let the probability of failure for time  $t \in [T]$  be  $\delta/T$ . By union bound, the total probability of failure is  $\delta$ .

Following the steps used to derive (19), but using the highprobability bound of Lemma 5, with probability at least  $(1 - \delta)$ , for every  $0 < \delta < 1$ , we have

$$\begin{split} \widehat{V}_{1:T}(\widehat{\mu}_{1}) &- \widehat{V}_{1:T}^{\pi}(\widehat{\mu}_{1}) \\ &\leq \frac{R_{max}((2-\gamma)K|S||A| + \gamma\sqrt{2\log(2)K|S|N + 2N\log(T/\delta)})}{2(1-\gamma)^{2}} \\ &- \frac{\gamma^{T}(T-1)R_{max}(K|S||A| + \sqrt{2\log(2)K|S|N + 2N\log(T/\delta)})}{2(1-\gamma)}. \end{split}$$

$$(20)$$

As the total loss in reward for t > T is bounded above by  $NR_{max}\gamma^T/(1 - \gamma)$ . If we select the truncation T = $\frac{\sqrt{2N}}{\sqrt{\log(2)K|S| + \log(1/\delta)}} + 1$ , then

$$\begin{split} T &\geq \frac{\sqrt{2N}}{\sqrt{\log(2)K|S| + \log(1/\delta)}} + 1 \\ &\longleftrightarrow (T-1)\sqrt{2\log(2)K|S|N + 2N\log(T/\delta)} \geq 2N \\ &\Longrightarrow (T-1)(K|S||A| + \sqrt{2\log(2)K|S|N + 2N\log(T/\delta)}) \geq 2N \\ &\longleftrightarrow \frac{\gamma^T(T-1)R_{max}(K|S||A| + \sqrt{2\log(2)K|S|N + 2N\log(T/\delta)})}{2(1-\gamma)} \\ &\geq \frac{\gamma^T R_{max}N}{1-\gamma}. \end{split}$$

Further, as  $T = \left[\frac{\sqrt{2N}}{\sqrt{\log(2)K|S| + \log(1/\delta)}}\right] + 1 \le \sqrt{2N} \le N$  for large enough N, which implies  $\log(T) \leq \log(N)$ .<sup>6</sup> Putting this in equation (20) we get

$$\begin{split} &\widehat{V}_{1:\infty}(\widehat{\mu}_1) - \widehat{V}_{1:\infty}^{\pi}(\widehat{\mu}_1) \\ &\leq \frac{R_{max}((2-\gamma)K|S||A| + \gamma\sqrt{2\log(2)K|S|N + 2N\log(N/\delta)})}{2(1-\gamma)^2}, \\ &\text{th probability at least } 1 - \delta \text{ for every } 0 < \delta < 1. \end{split}$$

with probability at least  $1 - \delta$  for every  $0 < \delta < 1$ .

#### **B.4** Sub-Optimality Lower Bound

THEOREM 4. There are RMAB instances where the mean-field algorithm has an expected reward that is  $\Omega(T\sqrt{N})$  less that the optimal expected reward.

**PROOF.** We shall prove a lower bound of  $\Omega(T\sqrt{N})$  for the suboptimality of the mean-field policy using the following example.

Example 4. Let there be only one cluster with 8 states as shown in Figure 9. The solid arrows in Figure 9 denote the active actions and the dotted arrows the passive actions; the transitions not shown lead to state s5. All the transitions are deterministic except the transitions from s<sub>2</sub> to s<sub>4</sub> and s<sub>2</sub> to s<sub>5</sub> for the passive action and s<sub>3</sub> to s<sub>4</sub> and s<sub>3</sub> to s<sub>5</sub> for the active action, each happens with probability 1/2. The reward for state  $s_6$  is 1 and for  $s_8$  is  $1-\epsilon$  for an appropriately set  $\epsilon > 0$ , all other states have reward of 0. We have N = 3n arms, 2n of which start from state  $s_1$  and n of which start from  $s_7$ .

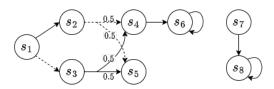


Figure 9: Example 4 - Mean-Field Sub-Optimality

For the instance described in Example 4, for  $T \ge 4$  and  $\epsilon =$  $\frac{2+(\delta/n)}{T-1}$ , where  $\delta > 0$  and  $\delta \to 0$ , we shall show that the mean-field policy (MFP) has an expected loss of reward of  $\geq (T-3)\sqrt{n/(6\pi)} - \delta$ .

Let us first focus on the case T = 4 and prove a bound of  $\Omega(\sqrt{N})$ . Later we extend the result to  $T \ge 4$ .

**Proof for** T = 4. By solving the mean-field LP, we can see that it allocates all its budget to the arms that start in state s<sub>1</sub>, because it overestimates the expected reward for doing so. In particular, the MFP estimates the following outcome:

• *t* = 1.

**State.** There are 2n arms in  $s_1$  and n arms in  $s_7$ , which is the initial state.

Action. The MFP plays active action for *n* arms (equal to the total budget) out of the 2n arms in state  $s_1$ .

t = 2.•

> **State.** The *n* arms in *s*<sub>1</sub> for which we played the active action at time t = 1 end up in state  $s_2$ , while the *n* arms in  $s_1$  for which we played the passive action end up in state s<sub>3</sub>. All the arms in state s7 end up in the dropout state s5 because we played the passive action for them at t = 1.

Action. Play the active action for the *n* arms in state *s*<sub>3</sub>.

• *t* = 3.

State. As per MFP's estimate: half of the arms in state s<sub>2</sub> end up in state *s*<sub>4</sub> and half in state *s*<sub>5</sub>; similarly, half of the arms in state s<sub>3</sub> end up in state s<sub>4</sub> and half in state s<sub>5</sub>. So, we have 0.5n + 0.5n = n arms in state  $s_4$  and 0.5n + 0.5n + n arms in state s (n of these are from the  $s_7$  that reached this dropout state at t = 2).

Action. Play the active action for the *n* arms in *s*<sub>4</sub>.

• t = 4.

State. n arms reach s<sub>6</sub> from s<sub>4</sub>. These arms give a total reward of *n*. All other arms are in the dropout state *s*<sub>5</sub>.

Action. Not relevant because the reward is homogeneous across actions and the time horizon is T = 4 (so next state does not matter).

As described above, the MFP estimates that it can get a reward of nfrom spending its budget on the arms that start from state  $s_1$ . On the other hand, if it were to select active actions for all the arms in state *s*<sub>7</sub>, it would have received a reward of  $n(1 - \epsilon)$  for time steps t = 2, 3, 4, so a total of  $3n(1-\epsilon) = 3n(1-\frac{2+(\delta/n)}{3}) = n-\delta$ . As  $\delta > 0$ , MFP prefers spending its budget on the arms in  $s_1$ . Using the same argument, we can also see that MFP would prefer to allocate all its budget to the arms in s<sub>1</sub> rather than distributing it among arms in  $s_1$  and  $s_7$ .

Now, let us estimate the expect reward of MFP. Although MFP makes a deterministic estimate that *n* arms reach state  $s_6$  at t =4, in reality the number of arms that reach state  $s_6$  is a random

 $<sup>^{6}</sup>$ If T is selected to be larger than N, which is allowed as per the theorem statement, we can do a similar analysis by bounding the loss for time  $\leq N$ , and separately (almost surely) bounding for t > N as we are doing for t > T here.

variable. Let us denote this random variable by *Z*. Notice that over the transition from t = 2 to t = 3, 2n arms (n from  $s_2$  and n from  $s_3$ ) move to state either  $s_4$  or  $s_5$  with probability 1/2 each. Let *X* be the random variable that denotes the number of arms that reach  $s_4$ . This is a binomial random variable with 2n unbiased coin tosses. Now, from t = 3 to t = 4, at most n arms can move from  $s_4$  to  $s_6$  because of the budget constraint of n. So,  $Z = \min(n, X)$  is the number of arms that reach  $s_6$  and give a reward of 1 each. Let us compute the expected value of *Z* as follows:

$$\begin{split} \mathbb{E}[Z] &= \frac{1}{2^{2n}} \sum_{i=0}^{2n} \binom{2n}{i} \min(n, i) \\ &= \frac{1}{2^{2n}} \left( \sum_{i=0}^{n} i \binom{2n}{i} + \sum_{i=n+1}^{2n} n \binom{2n}{i} \right) \\ &= \frac{1}{2^{2n}} \left( 2n \sum_{i=1}^{n} \binom{2n-1}{i-1} + \frac{n}{2} \left( -\binom{2n}{n} + \sum_{i=0}^{2n} \binom{2n}{i} \right) \right) \\ &\leq \frac{1}{2^{2n}} \left( 2n \sum_{i=0}^{n-1} \binom{2n-1}{i} + \frac{n}{2} \left( -\frac{2^{2n}}{\sqrt{\pi(n+0.5)}} + 2^{2n} \right) \right) \\ &= \frac{1}{2^{2n}} \left( n \sum_{i=0}^{2n-1} \binom{2n-1}{i} + \frac{n}{2} \left( -\frac{2^{2n}}{\sqrt{\pi(n+0.5)}} + 2^{2n} \right) \right) \\ &= \frac{1}{2^{2n}} \left( n 2^{2n} - \frac{n2^{2n}}{2\sqrt{\pi(n+0.5)}} \right) \\ &= n - \frac{n}{2\sqrt{\pi(n+0.5)}} \leq n - \sqrt{\frac{n}{6\pi}}. \end{split}$$

In the first inequality, we are upper bounding the central binomial coefficient  $\binom{2n}{n}$  by  $\frac{2^{2n}}{\sqrt{\pi(n+0.5)}}$ .<sup>7</sup> In the last inequality, we are using the fact that  $n \ge 1$ .

As discussed earlier, the policy that spends its budget on arms that start in  $s_7$  gets a reward of  $n - \delta$  (with probability 1). So, the loss of expected reward for MFP is  $\geq n - \delta - (n - \sqrt{n/(6\pi)})$ , which is  $\Omega(\sqrt{n}) = \Omega(\sqrt{N})$ , as total number of arms is  $N = 3n = \Theta(n)$ .

**Extension to**  $T \ge 4$ . The extension to  $T \ge 4$  is easy. At t = 4, we have shown that  $\le n - \sqrt{n/(6\pi)}$  arms reach state  $s_6$  (in expectation) and all other arms go to the dropout state  $s_5$ . For  $t \ge 4$ , it can be observed that MFP will continue playing the active action for these arms and get a total expected reward of  $\le (T - 3)(n - \sqrt{n/(6\pi)})$ . On the other hand, a policy that allocates budget to arms that start in  $s_7$  gets a reward of  $(T - 1)n(1 - \epsilon) = (T - 3)n - \delta$ . So, the loss in expected reward is  $\ge (T - 3)\sqrt{n/(6\pi)} - \delta = \Omega(T\sqrt{N})$ .

#### C ALTERNATE RMAB POLICY FROM THE MEAN-FIELD LP

Here, we describe an alternate mean-field policy that solves the mean-field LP only once at t = 1, in contrast to the algorithm described in Section 5.3 that solves the LP every time step.

#### C.1 Algorithm

Given the initial state  $\hat{\mu}_1 = \overline{\mu}_1$ , solve the mean-field LP given in Section 5.2 to get the estimated mean-field states  $\overline{\mu}_t$  and actions  $\overline{\alpha}_t$ for  $t \in [T]$ . For t = 1, 2, ..., T, do the following:

- (1) Given the real-life state  $\widehat{\mu}_t$  at time t, play the action a for  $\left\lfloor \overline{\alpha}_{t,i}(s,a) \frac{\min(\overline{\mu}_{t,i}(s),\widehat{\mu}_{t,i}(s))}{\overline{\mu}_{t,i}(s)} \right\rfloor$  arms in cluster i and state s. For the remaining arms in cluster i and state s, which is equal to  $\widehat{\mu}_{t,i}(s) \sum_a \left\lfloor \overline{\alpha}_{t,i}(s,a) \frac{\min(\overline{\mu}_{t,i}(s),\widehat{\mu}_{t,i}(s))}{\overline{\mu}_{t,i}(s)} \right\rfloor$  play the zero cost action.
- (2) After playing the action at time *t*, we get the realization of the real-life state at time *t* + 1, μ̂<sub>t+1</sub>.

#### C.2 Analysis (Sketch)

It is easy to check that the policy described above is a valid policy because (i) we define a valid action for all arms at each time step and (ii) the actions played at each time step have a total cost of at most the cost of  $\overline{\alpha}_t$ , which is  $\leq B_t$ , as required.

To see the near-optimality of this policy, we can use the results that we proved in Section 6. The main high-level steps of the proof are as follows:

- Given  $\hat{\mu}_1 = \overline{\mu}_1$ , we can approximate  $\mathbb{E}[||\hat{\mu}_2 \overline{\mu}_2||_1] \approx \sqrt{K|S|N}$  using Lemma 5, ignoring constant factors and lower order terms.
- As we play the action recommended by the mean-field LP for about (ignoring rounding error)  $\sum_{i,s} \min(\overline{\mu}_{t,i}(s), \widehat{\mu}_{t,i}(s)) \approx N || \widehat{\mu}_2 \overline{\mu}_2 ||_1 / 2$  arms, using ideas similar to the ones used in the proof of Lemma 5, we can show that  $\mathbb{E}[|| \widehat{\mu}_3 \overline{\mu}_3 ||_1] \approx 2\sqrt{K|S|N}$ .
- Repeating the idea, for all t, we get  $\mathbb{E}[|| \hat{\mu}_t \overline{\mu}_t ||_1] \approx (t 1)\sqrt{K|S|N}$ , ignoring constant factors and lower-order terms.
- Putting it together, we get that the reward of the policy described above is  $\approx \overline{V}_{1:T}(\overline{\mu}_1) T^2 \sqrt{K|S|N} \geq \widehat{V}_{1:T}(\widehat{\mu}_1) T^2 \sqrt{K|S|N}$ , where the last inequality is from Lemma 6.

#### **D** ADDITIONAL EXPERIMENTAL RESULTS

In this section, we provide additional results for the experiments in Section 7.1 and Section 7.2. We also describe and provide results for another simulation environment by [21].

## D.1 Mobile Healthcare for Maternity Health (Additional Plots)

The real-life data collected by [28] contains the weekly behavior of 96158 beneficiaries for about 12 weeks. For each beneficiary, the data provides the action (whether called or not-called by a healthcare worker) and the state (whether engaged or not-engaged) for every week. As done in [28], we make a Markov assumption and estimate the transition probabilities from this data, and then do clustering on passive transition probabilities (because the data is very sparse and most beneficiaries do not have any samples for active transitions).

The implementation is in Python. The mean-field LP used PuLP with CBC optimizer. Other algorithms like finite and infinite horizon Whittle were written using Numpy. For each set of hyperparameters, we averaged the rewards over 40 runs with random start states and

<sup>&</sup>lt;sup>7</sup>https://en.wikipedia.org/wiki/Central\_binomial\_coefficient

transitions. The runs were executed in parallel on a machine with 48 cores and 128 GB RAM.

Figures 10a and 10b vary the number of clusters from 40 to 100 on the *x*-axis, plot the difference in reward from the random policy on the *y*-axis, while setting T = 50 and T = 100, respectively. Both these figures show that the MFP algorithm achieves a higher reward than both the finite and the infinite versions of the Whittle index algorithm. Figure 10c plots the runtime of the MFP algorithm and the finite Whittle index algorithm with respect to varying number of clusters, keeping time horizon fixed at T = 100. It plots the number of clusters on the *x*-axis and the time in seconds on the *y*-axis. Figures 10d to 10h vary the number of clusters from 20 to 100 and plot the average runtime of the Whittle algorithm and the mean-field algorithm with respect to the length of time horizon. While MFP is slower than Whittle index, it scales linearly as the number of clusters or the time horizon grows, demonstrating its suitability for real-world practical settings.

#### D.2 Tuberculosis Healthcare (Additional Plots)

We built upon the simulation environment developed by [21].<sup>8</sup> We used the implementation for Hawkins and other algorithms in [21] using Gurobi optimizer. We added a mean-field implementation in Gurobi to this simulation environment. All our results are averaged over 25 runs, and each set of 25 runs was executed in parallel on a machine with 48 cores and 128 GB RAM.

We now provide additional results comparing mean field with the algorithms in Killian et al. [21] varying the number of arms. Figures 11a to 11e vary the number of arms from 50 to 1000. The y-axis in these plots shows the discounted sum of rewards, whereas the x-axis shows the different policies. These results show that the mean-field reward is as good as the Hawkins reward (and the reward of other policies).

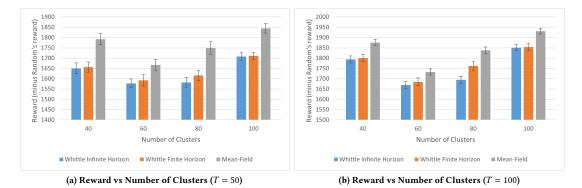
On the other hand, Figures 11f and 11g plot the time taken by the mean-field algorithms (with and without clustering) and the Hawkins algorithm versus the number of arms. Here, the *y*-axis shows the time in seconds, whereas the *x*-axis shows the number of arms. Without clustering, the time taken by the mean-field algorithm scales linearly with the number of arms. With clustering, the time taken remains (approximately) a constant as the number of arms increases. (In our experiments, the other algorithms in [21] take the following proportion of time in comparison to Hawkins: VfNc  $\approx$  3%, SampleLam  $\approx$  20%, BLam0.1  $\approx$  35%, Blam0.2  $\approx$  32%.)

#### D.3 Additional Experimental Domain

Killian et al. [21] propose another simulation environment which is similar to the examples we saw in Section 4. There are three types of agents: (1) *Greedy*: Must take increasingly expensive actions to collect increasingly high reward. Once the required action is not taken, the agent never produces reward again. This is modeled with a single chain of states, each with unit-increasing reward, reachable only by an action with unit-increasing cost. Failure to take the next action leads to a dead state. (2) *Reliable*: Must take the cheapest non-zero action every round to achieve reward 1. If the arm is not played for any round, it never produces reward again. This is modeled with a simple 2-state chain, in which the final state recurs with the proper action, otherwise it goes to a dead state. (3) *Easy*: Always gives reward of 1 regardless of action. We make the proportion of (1) and (2) equal and set the budget so that the cheapest non-zero action can be played for at most all of (1) or (2) (or some mix), but not more.

Notice that the instance described above is a generalized version of the examples in Section 4. Clearly, with large enough horizon, the optimal policy is to always play the Reliable agents since committing to the Greedy agents will eventually leave the planner only collecting reward from the Easy agents. But, as proved in Section 4, the Whittle index policy performs poorly in such settings. The Hawkins algorithm is the generalization of Whittle index policy to multiple actions. Figure 12a shows that Hawkins performs very poorly compared to the mean-field policy for an instance with 10 actions. Figure 12b shows a similar result for Hawkins with 2 actions, equivalently the Whittle index policy. The time horizon is 40, the discount factor is 0.95, and the number of arms is 50.

<sup>&</sup>lt;sup>8</sup>https://github.com/killian-34/MAMARB-Lagrange-Policies



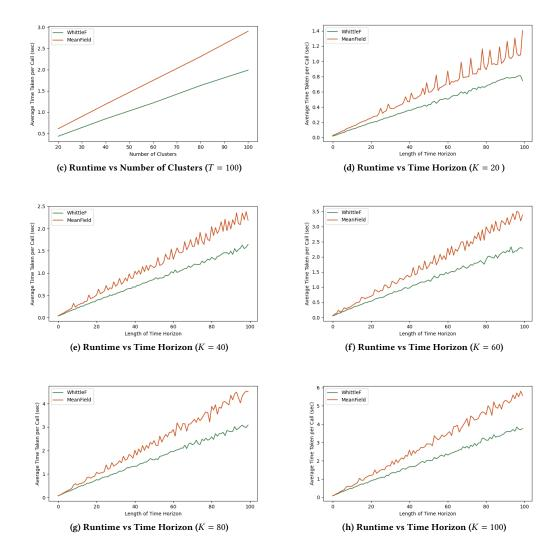
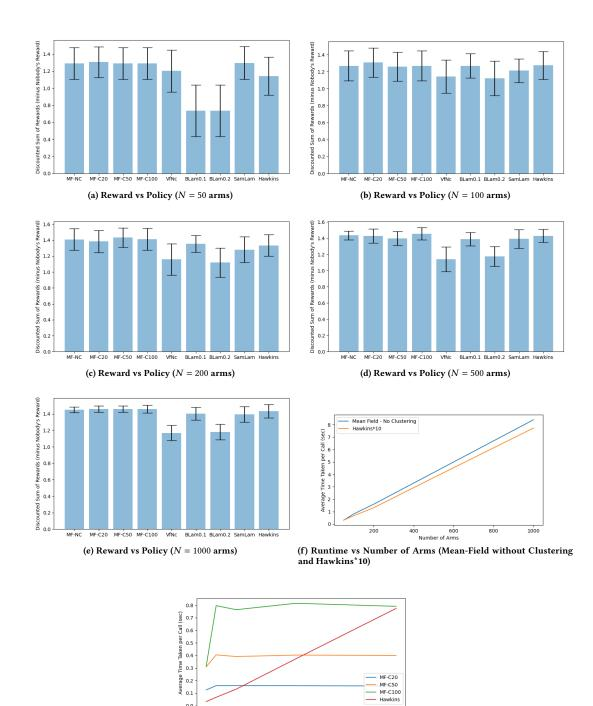


Figure 10: Additional experiments on the ARMMAN domain (plots best seen in color)



400 600 Number of Arms (g) Runtime vs Number of Arms (Mean-Field with Clustering and Hawkins\*)

1000

800

0.0

200

Figure 11: Tuberculosis Experiment: Additional Results (plots best seen in color)

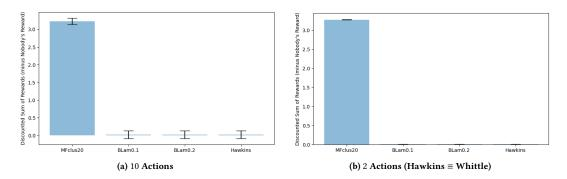


Figure 12: Greedy/Reliable/Easy Experiment from [21] - Reward vs Policy