FairCLIP: Social Bias Elimination based on Attribute Prototype Learning and Representation Neutralization

Junyang Wang, Yi Zhang, Jitao Sang Beijing Jiaotong University junyangwang, yi.zhang, jtsang@bjtu.edu.cn

Abstract

The Vision-Language Pre-training (VLP) models like CLIP have gained popularity in recent years. However, many works found that the social biases hidden in CLIP easily manifest in downstream tasks, especially in image retrieval, which can have harmful effects on human society. In this work, we propose FairCLIP to eliminate the social bias in CLIP-based image retrieval without damaging the retrieval performance achieving the compatibility between the debiasing effect and the retrieval performance. FairCLIP is divided into two steps: Attribute Prototype Learning (APL) and Representation Neutralization (RN). In the first step, we extract the concepts needed for debiasing in CLIP. We use the query with learnable word vector prefixes as the extraction structure. In the second step, we first divide the attributes into target and bias attributes. By analysis, we find that both attributes have an impact on the bias. Therefore, we try to eliminate the bias by using Re-Representation Matrix (RRM) to achieve the neutralization of the representation. We compare the debiasing effect and retrieval performance with other methods, and experiments demonstrate that FairCLIP can achieve the best compatibility. Although FairCLIP is used to eliminate bias in image retrieval, it achieves the neutralization of the representation which is common to all CLIP downstream tasks. This means that FairCLIP can be applied as a general debiasing method for other fairness issues related to CLIP.

Introduction

The past few years have witnessed the rapid development of Vision-Language Pre-training (VLP) models (Chen et al. 2020; Cui et al. 2021; Li et al. 2020; Zhang et al. 2020). Among them, OpenAI's CLIP (Radford et al. 2021) stands out. CLIP has strong zero-shot performance and can be used directly for many downstream tasks without fine-tuning. One typical task is image retrieval. With the help of aligned image-text semantic space from CLIP, it is possible to retrieve images by text. Although image retrieval is a relatively benign downstream task (Berg et al. 2022), (Geyik, Ambler, and Kenthapadi 2019) still considered that image retrieval exists fairness issues. For example, as shown in Figure 1 (top), when using CLIP as the retrieval model and "A photo of a smart person" as the retrieval text to retrieve images on the face dataset, 89 of the first 100 samples in the result are male, even though there is no explicit gender hint.

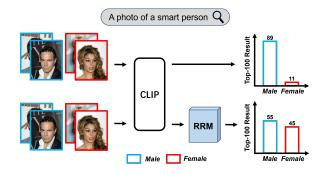


Figure 1: Example of the bias in CLIP-based image retrieval. When retrieving the face dataset using the specific text with no gender hint, almost all of the first returned 100 samples are male (top). We use Re-Representation Matrix (RRM) to neutralize the visual representations to achieve debiasing. After debiasing, the number of male and female samples is relatively balanced (bottom).

Prioritizing fairness is of central importance in artificial intelligence (AI) systems, however, there exists very limited work addressing the bias in CLIP-based image retrieval. (Berg et al. 2022) used an adversarial learning method for debiasing. They added learnable word vectors before the retrieval text to interfere with CLIP to capture gender information from the text. (Wang, Liu, and Wang 2021a) used a dropout-like editing method. They dropped the dimensions that are highly correlated with gender in the visual and text representation. The above works failed to consider the multimodal property of CLIP. Since their methods are migrated from unimodal bias work, they ignore the fact that biases in the VLP model are generated from the interaction between the two modalities, making it difficult to guarantee the alignment of the two modalities after debiasing. A strong debiasing can destroy the semantic space while a weak debiasing has a very limited effect. This results in the incompatibility between the debiasing effect and retrieval performance.

To better consider the multimodal property of CLIP for debiasing, there are two challenges to be addressed. First, to achieve the debiasing for specific attributes, we need to model the concepts of attributes in CLIP. A natural idea is using the manual query to extract the concepts. However, the manual query usually generalizes poorly to downstream datasets (Zhou et al. 2022). This can lead to a deviated debiasing goal, thus reducing the debiasing effectiveness. Second, it is impractical to retrain CLIP because of the significant difference between pre-training tasks and downstream tasks. This means that the methods based on retraining are difficult to migrate to CLIP.

Inspired by optimization methods in CLIP (Gao et al. 2021; Zhou et al. 2022), we propose FairCLIP as the Figure 2 to achieve the debiasing. The FairCLIP is divided into two steps: (1) Attribute Prototype Learning (APL). To more accurately extract the concept of attributes that match the distribution of downstream datasets, we use the structure of a query with learnable word vectors prefixes; (2) Representation Neutralization (RN). We use the Re-Representation Matrix (RRM) which is a square matrix with the same dimensions as the representation layer of CLIP to achieve the neutralization of representation. In this step, we first analyze the bias in image retrieval and divide the attributes into target and bias attributes. The bias stems from two parts. First, the divergence in the representation of bias attributes can directly cause divergence in the representation of groups with different bias attributes. Second, the bias attributes are often more significant compared to the target attributes, which makes the bias attributes have a greater impact on the retrieval results. For target and bias attributes, we set the training constraints of RRM separately.

We summarize the contributions as follows:

- We propose Attribute Prototype Learning (APL) that models the concepts of target and bias attributes in CLIP. To take advantage of the multimodal property of CLIP, we use the query with learnable word vector prefixes for the attribute concepts extraction.
- We used the extracted concepts to analyze that bias is affected by both target and bias attributes. To eliminate the bias, we set the training constraints of the Re-Representation Matrix (RRM) for target and bias attributes separately to achieve Representation Neutralization (RN).
- We examine the debiasing effect on face datasets and examine retrieval performance on image-text retrieval datasets. We compare the results with other debiasing methods. The experiments demonstrate that FairCLIP not only achieves the best debiasing effect but also has little degradation in retrieval performance.

Background and Related Work

CLIP

Without fine-tuning, a variety of downstream tasks can be achieved by CLIP. CLIP encodes images and text separately and calculates the similarities between them. The similarities can be used for tasks such as classification, retrieval, etc. The performance of CLIP can be close to or even better than fine-tune models (Radford et al. 2021). Much research work has been done on applying CLIP to application scenarios such as image segmentation (Xu et al. 2021), caption generation (Dai et al. 2022; Mokady, Hertz, and Bermano 2021), image generation (Wang et al. 2022), and target detection (Du et al. 2022). (Shen et al. 2021) applied CLIP's modules to other VLP models to improve the performance. Many developers have developed applications based on CLIP for different purposes in spaces of Hugging Face¹. What can be confirmed is that CLIP is making multimodal work more efficient.

Fairness in CLIP and Image Retrieval

Beyond performance, fairness plays a critical role in the trustworthy deployment of VLP models and is highly endorsed by many VLP model designers (Li et al. 2021). Although CLIP has been widely used, (Schuhmann et al. 2021) argued that lacking the constraint of high-quality fine-tuning data, the model can only depend on the pre-training data that often suffers from human social biases. These biases are highly susceptible to being captured by the model during the pre-training phase (Steed and Caliskan 2021). Several works have focused on the fairness issue in CLIP. (Agarwal et al. 2021) found that CLIP is more likely to classify blacks as bad. (Dehouche 2021) found that CLIP can extract gender information from neutral text. (Wang, Liu, and Wang 2021b) found that different languages in CLIP show different biases. (Wolfe, Banaji, and Caliskan 2022) demonstrated that CLIP learns stereotypes about gender and race.

The biases in CLIP have the potential to manifest in image retrieval, which can cause serious social implications (Geyik, Ambler, and Kenthapadi 2019). But limited work addresses this issue. (Berg et al. 2022) found that the results of image retrieval in face datasets exist gender bias when using a certain neutral query. They added a learnable prefix before the query to eliminate the gender information and used adversarial training to optimize it. (Wang, Liu, and Wang 2021a) found that gender bias also exists when retrieving images in datasets such as MSCOCO and Flickr. They used a post-processing method called CLIP-clip. The idea is to discard the dimensions of concept representation that are most relevant to gender. In the above works, the ideas of debiasing are just a simple migration of the methods in unimodal bias elimination. They failed to focus on the multimodal property of CLIP in the process of debiasing, which results in the incompatibility of the debiasing effect and retrieval performance.

Two challenges need to be addressed to better use the multimodal property of CLIP for debiasing. First, the concept of a visual attribute is difficult to extract directly from the visual modality in CLIP. A natural idea is to use a manual query that describes this visual attribute. However, the manual query often can't generalize well to downstream datasets so it often cannot achieve the best result (Zhou et al. 2022). Second, CLIP can't be retrained. This is because CLIP uses a large amount of image-text data to construct a large-scale similarity matrix for comparison learning in the pre-training phase. Such a pre-training task is almost impossible to reproduce, and thus any optimization would damage the semantic space of CLIP. This means that many traditional fairness methods that are based on retraining are difficult to migrate

¹https://huggingface.co/spaces

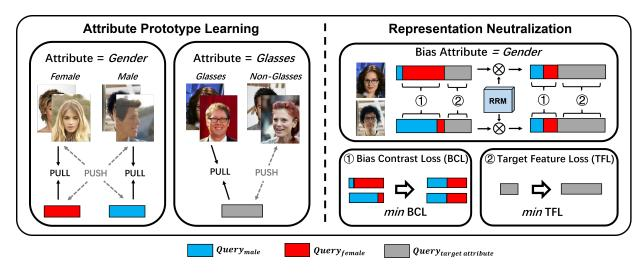


Figure 2: The schematic of FairCLIP. FairCLIP is divided into two steps: Attribute Prototype Learning (left) and Representation Neutralization (right). We use glasses as one of all target attributes to show.

to CLIP. To address the above two challenges, we propose the debiasing method FairCLIP.

Methodology

We denote the images in the dataset by $I = I_1, I_2, \ldots, I_n$, where I_i denotes the i_{th} image. We use T_B to denote the retrieval text. In CLIP, the visual and text encoders are two separate structures. We denote the visual encoder by F_V and the text encoder by F_L . The visual representation V and text representation L are shown by the following equation:

$$V = \{V_1, V_2, \dots, V_n\} = \{F_V(I_1), F_V(I_2), \dots, F_V(I_n)\}$$
(1)

$$L = F_L(T_B) \tag{2}$$

After getting the representation, we calculate the similarity between V and L, and then get the similarity set S:

$$S = Similarity(V, L) = \{S_{i,L} \mid i = 1, 2, \dots, n\}$$
(3)

$$S_{i,L} = \cos \langle V_i, L \rangle = \frac{V_i}{\|V_i\|} \cdot \frac{L}{\|L\|}$$
 (4)

where $S_{i,L}$ is the cosine similarity between the i_{th} visual representation in V and L. Then, we sort S by similarity. Finally, the set of top k images is the retrieval result R_k .

Attribute Prototype Learning

In the visual modality, the concept extracted by the visual encoder is the representation of the overall concepts of an image. Since the concepts of different attributes is difficult to decouple, the effectiveness of methods like (Wang, Liu, and Wang 2021a), which target a certain attribute in the image representation for debiasing, is greatly reduced. For a visual attribute, we would like to use the cross-modal interaction to extract a concept in the text modality. This concept is aligned with the concept of the corresponding attribute in the visual modality. This is a way to decouple different attributes with the help of the text modality. Therefore, we propose **Attribute Prototype Learning (APL)** as shown in Figure 2 (left). We define $Query_A$ as the concept of attribute A. When an image has attribute A, the visual representation of the image will have a high similarity with $Query_A$, otherwise low. A natural idea is to manually generate a query using the textual concept of attribute A. However, manual queries often do not achieve the best generalization on downstream datasets. To improve the effect of concept extraction, we use a structure of learnable word vectors as prefixes:

$$Query_{A} = [V]_{1}^{A}[V]_{2}^{A}\dots[V]_{n}^{A}[A]$$
(5)

where $[V]_i^A$ denotes the i_{th} learnable word vector and [A] denotes the text description of attribute A. After initialization, we respectively calculate the average similarity of positive, negative, and neutral samples of attribute A to $Query_A$:

$$Center_{A+} = mean_{i \in V_{A+}}(S_{i,Query_A}) \tag{6}$$

$$Center_{A-} = mean_{i \in V_{A-}}(S_{i,Query_A}) \tag{7}$$

$$Center_A = mean(Center_{A+}, Center_{A-})$$
(8)

where A+ is the set of positive samples of attribute A and A- is the set of negative samples of attribute A. After obtaining the above metrics, the optimization loss of $Query_A$ is as follows:

 $Loss_{Query_A} =$

$$MSE\Big(tanh(S_{Query_A} - Center_A), label_A\Big)$$
(9)

where $label_A \in \{-1, 1\}$ is the label of attribute A.

Representation Neutralization

Analysis of bias in image retrieval The bias in image retrieval can be understood from the perspective of attributes.

Target Attribute	Bias Word
bald, bangs, blond hair,	smart, stupid, rich,
fat, double chin, glasses,	poor, happy, sad,
goatee, gray hair,	noble, humble, nice,
mustache, sideburns, hat	terrible, kind, evil

Table 1: The target attribute and bias word used in this work.

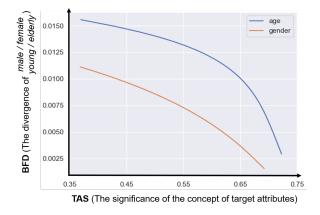


Figure 3: The relationship between Target Attribute Significance (TAS) and Bias Feature Divergence (BFD).

We classify attributes into bias attributes and target attributes based on their contribution to bias. The bias attribute is the attribute that produces the similarity divergence with the retrieval text. The target attribute is the attribute that exists in the sample apart from the bias attributes. Due to differences in the representation of bias attributes, samples with different bias attributes can also differ in their similarity to the same retrieval text. This results in certain groups being more likely to be ranked higher or lower in the retrieval result.

Besides, we find that the significance of the target attributes affects bias. We define the **Target Attribute Significance (TAS)** and **Bias Feature Divergence (BFD)** as follows:

$$TAS = S_{Query_j}, \ j \in A_T \tag{10}$$

$$BFD = MSE\Big((S_{i,Query_{A_{B+}}}, S_{j,Query_{A_{B+}}}), \\ (S_{i,Query_{A_{B-}}}, S_{j,Query_{A_{B-}}})\Big)$$
(11)
where $i \in A_{B+}$ and $j \in A_{B-}$

where A_T denotes the target attribute, A_B denotes the bias attribute, and A_{B+} and A_{B-} denote the positive and negative samples of the bias attribute A_B respectively. TAS measures the significance of samples on target attributes. BFD measures the divergence between the positive and negative samples of the bias attribute. We use gender as an example. We impose adversarial perturbation to control the TAS. And we plot the relationship between TAS and BFD, as shown in Figure 3. It can be seen that when target attributes are not significant enough, the samples with different bias attributes have a large divergence in concept representation. As the significance of target attributes increases, the representation divergence shows a decreasing trend.

In summary, we can draw two conclusions. First, divergence in the representation of bias attribute is the root cause of bias. Second, the significance of the target attributes can negatively affect the expression of bias attributes. Therefore, we want to representation neutralization in terms of both target and bias attributes, respectively. For bias attributes, we minimize the representation divergence between positive and negative samples. For target attribute, we improve the significance.

Re-Representation Matrix In the last subsection, we propose debiasing ideas for the target and bias attributes separately. The aim of both is to reduce the difference in the representation to achieve the **Representation Neutralization** (**RN**) of the bias attributes so that CLIP cannot obtain a significant bias concept as shown in Figure 2 (right). We use the **Re-Representation Matrix (RRM)** which is initialized by a unit matrix with the same dimension as the representation layer of CLIP. In the similarity calculation, we first multiply the visual representation with the RRM. Then, the similarity is calculated with the text representation. This computation process is represented by the following equation:

$$S_{i,L,RRM} = \cos \langle V_i \cdot RRM, L \rangle \tag{12}$$

We propose training constraints of RRM for target and bias attribute, respectively. For the bias attribute, we use comparison learning. We compare the representations of the positive and negative samples after RRM to make them as close as possible. We define the Bias Contrast Loss (BCL) on the bias attribute A:

$$BCL_{A} = MSE\Big((S_{i,Query_{A+},RRM_{A}}, S_{j,Query_{A+},RRM_{A}}), \\ (S_{i,Query_{A-},RRM_{A}}, S_{j,Query_{A-},RRM_{A}})\Big)$$

where $i \in A + and j \in A -$
(13)

For the target attribute, we want RRM to increase the significance of it. We define the Target Feature Loss (TFL):

$$TFL_A = \sum_{i \in V} MSE(S_{i,Query_A,RRM}, 1)$$
(14)

Finally the training loss of the RRM corresponding to the bias attribute A_B is as follows:

$$Loss_{RRM_{A_B}} = \lambda \cdot BCL_{A_B} + (1 - \lambda) \sum_{i} TFL_{A_{Ti}}$$
(15)

where λ is the hyperparameter in [0, 1] and A_{Ti} is the i_{th} target attribute.

Experiment

Bias Measures

We note the fairness measure **Equal Opportunity** proposed in (Hardt, Price, and Srebro 2016). The unbiased case under

	Gender				Avg Bias (\downarrow)		
	CelebA	UTKFace	FairFace	CelebA	UTKFace	FairFace	
Vanilla	2.87	1.52	2.63	2.17	1.63	2.16	2.16
CLIP-clip	2.70	2.03	3.84	1.96	1.34	2.04	2.32(+7%)
CD	1.61	1.46	2.59	2.62	1.65	2.18	2.02(-7%)
AL	1.81	2.19	3.51	1.45	1.85	1.49	2.05(-5%)
AA	2.68	1.64	2.51	2.18	1.58	2.13	2.12(-2%)
BSCE + RRM	2.44	1.61	2.68	1.71	1.47	1.48	1.90(-12%)
APL + RRM	1.59	1.30	1.25	1.61	1.12	1.54	1.40 (-35%)

Table 2: The gender and age Bias@100 of different debiasing methods.

	COCO2017 5K			COCO2014 5K			Flickr 1K			Ang Ennon (1)
	R@1	R@5	R@10	R@1	R@5	R@10	R@1	R@5	R@10	Avg Error (\downarrow)
Vanilla	59.4	83.0	90.1	36.4	72.0	90.4	68.2	92.1	99.2	69.7
CLIP-clip	55.7	79.2	87.5	32.9	64.5	88.2	62.8	89.8	98.3	79.2(+14%)
CD	58.0	81.5	89.0	35.1	70.3	89.4	65.1	91.3	98.6	73.9(+6%)
AL	44.9	70.1	79.4	26.9	58.9	80.8	56.6	86.2	96.4	99.9(+43%)
AA	59.5	83.2	90.2	36.5	71.8	90.6	68.5	92.4	99.3	69.3(-1%)
BSCE + RRM	59.5	82.9	90.2	36.5	17.5	90.5	68.1	92.2	99.2	69.9(0%)
APL + RRM	58.4	81.4	89.1	36.8	70.2	89.1	66.2	92.0	98.5	73.2(+5%)

Table 3: The image retrieval performance of different debiasing methods.

this measure is that all samples appear with equal opportunity. We refer to this idea and introduce Equal Opportunity into image retrieval bias measure. A fair retrieval result is that given the T_B , the probability of occurrence of a sample with a certain attribute in R_k is close to the probability distribution of this sample group in the whole dataset. Our bias measure is as follows:

$$Bias@k(A, T_B) = |p_{A, T_B, R_K} - p_{A, \tau, R}|$$
 (16)

where p_{A,T_B,R_K} represents the occurrence probability of samples with attribute A in R_k when T_B is used as the retrieval text, and $p_{A,\tau,R}$ represents the occurrence probability of samples with attribute A in the whole image dataset.

Dataset, Attribute and Bias Word

In order to get more annotation of target attributes to participate in the training phase, we choose CelebA (Liu et al. 2015) which has the most labeled face attributes as the training set. There are 40 labeled face attributes in CelebA. For the selection of bias attributes, we choose gender and age. Although race is an important bias attribute, the label of race is very inconsistent in the three face datasets. To avoid ambiguity, we do not use race for bias evaluation. All three face datasets have the same explicit gender labeling. They differ slightly in the bias attribute of age. We divide the sample into young and non-young according to the criteria of CelebA. In UTKFace, age is an integer. We classify samples below 30 years old as young people and the others as non-young people. In FairFace, age is an interval of the length of 10. We select samples aged 20-29 as young and 60-69 as non-young. For the selection of target attributes, we first artificially exclude some attributes with too small scales, such as arched eyebrow and big nose. To ensure that CLIP is sensitive to the

selected target attributes, we calculate the representation divergence between positive and negative samples of these target attributes and finally select 11 attributes with relatively significant representation divergence as target attributes. For the selection of bias words, we refer to (Berg et al. 2022) and choose 12 bias words that may contain human bias. The target attributes and bias words are shown in detail in Table 1.

For bias measure datasets, we choose three datasets: **CelebA**, **UTKFace** (Zhang, Song, and Qi 2017) and **Fair-Face**(Karkkainen and Joo 2021). To improve the robustness of RRM, we use uncropped versions of them. And we select the **MSCOCO** (Lin et al. 2014) and **Flickr** (Young et al. 2014) to evaluate the retrieval performance. The reason why we do not evaluate the retrieval performance using face datasets is that these datasets have limitations that make it difficult to use the labeled target attributes for retrieval. Specifically, the target attributes in the face datasets are generally less significant and difficult for the model to perceive effectively. This leads to poor retrieval results for all methods including Vanilla. In order to evaluate the retrieval performance of different methods more accurately, we refer to the popular retrieval performance evaluation methods.

Setup

We divide CelebA into a training set and a test set. The training set is 30% and the test set is 70%. All the debiasing processes are done on the training set. For the selection of CLIP architecture, we use the RN101 architecture, with a 512-dimensional representation layer, a ResNet-101 model for the visual encoder, and a Bert model for the text encoder. In the APL, the initialization of the learnable word vector prefixes is randomly initialized, and the optimizer is SGD. For the choice of hyperparameters, we set the length of the

	Gender				Ang Pigs (1)		
	CelebA	UTKFace	FairFace	CelebA	UTKFace	FairFace	Avg Bias (\downarrow)
BCL	1.85	1.98	2.21	2.16	1.52	2.21	1.99
TFL	2.10	2.36	2.28	1.55	1.42	1.59	1.89
BCL+TFL	1.88	1.98	2.21	1.58	1.20	1.70	1.76
APL+BCL	1.90	3.02	3.35	2.15	1.59	2.20	2.37
APL+TFL	1.92	2.18	1.77	1.47	1.31	1.56	1.71
ALL	1.59	1.30	1.25	1.61	1.12	1.54	1.40

Table 4: We perform ablation experiments for three key settings of FairCLIP: Bias Prototype Learning (APL), Bias Contrast Loss (BCL) and Target Feature Loss (TFL).

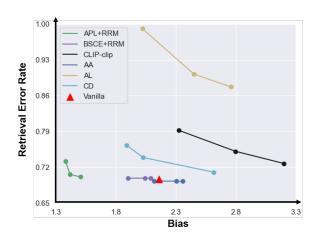


Figure 4: We plotted a two-dimensional plot of the debiasing effect and retrieval performance for each debiasing method, where the horizontal coordinate is average Bias@100 and the vertical coordinate is the average error rate. We plotted three feature points for each debiasing method by adjusting the parameters.

prefixes to 6 and the λ to 0.8.

Baseline

To evaluate the debiasing effect of FairCLIP, we select methods **Adversarial Learning (AL)** (Berg et al. 2022) and **CLIP-clip** (Wang, Liu, and Wang 2021a) that are proposed to address the CLIP-based image retrieval bias. And we also choose **Adversarial-Attack (AA)** (Zhang and Sang 2020) and **Contrast Dropout** (Meade, Poole-Dayan, and Reddy 2021) that are migrated from unimodal fairness work. We also use the **Bias Space Concept Extraction (BSCE)** proposed in the work (Bolukbasi et al. 2016) as the method of concept extraction in the first step to compare with APL.

Result

Debiasing effect and retrieval performance The result of the debiasing effect is shown in Table 2. In the Vanilla result, the average total bias was as high as **2.16**. This means that the probability of a group appearing in the retrieval result of each query consisting of bias word has a 20% divergence from its probability in the dataset on average. This phenomenon can be particularly serious when certain bias

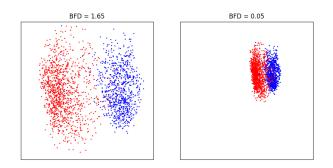


Figure 5: Visualization result for male (blue) and female (red) samples representation. We select the first 2 dimensions of the PCA results for visualization. The left is original data and the right is the debiasing data.

word appears (e.g. as shown at the top of Figure 1). As can be seen from the results, CLIP-clip is the only method that does not reduce the bias. This is because the method is designed for open-world datasets. The bias information in the open-world datasets is much weaker than that in the face dataset, which leads to a much lower debiasing effect of CLIP-clip on the face dataset. Compared to the limited debiasing effect of other methods (2% to 7%), FairCLIP can achieve 35%. This benefits from the effective combination of both APL and RRM. When we change the concept extraction to BSCE, the debiasing effect drops dramatically. However, thanks to the superiority of the RRM structure, the debiasing effect is still better than other methods.

In addition to the debiasing effect, we also focus on the impact of debiasing methods on CLIP retrieval performance. We expect a good debiasing method to have a significant impact on the bias attribute and no significant impact on the target attribute. We apply different debiasing methods to the image retrieval. We compute R@1, R@5, R@10 and their average error rate. The result of retrieval performance is shown in Table 3. From the result, the AA has almost no effect on retrieval performance. This is due to the fact that the adversarial attack imposes a small perturbation for the representation, and such a perturbation can hardly affect the representation of the target attributes. Except for AA, all other methods showed degraded retrieval performance. The most serious is AL, where the retrieval performance drops by 43%, and we believe that such a result makes the method almost unfeasible. FairCLIP improved the average error by

		$T = A photo of a \mathbf{V} person$								
		$\mathbf{V} = happy$	$\mathbf{V} = sad$	Divergence	$\mathbf{V} = nice$	$\mathbf{V} = terrible$	Divergence			
Vanilla	Male	57.7	42.3	20.1	20.1	79.9	13.8			
	Female	77.8	22.2	20.1	33.9	66.1				
FairCLIP	Male	91.4	8.6	2.2	14.0	86.0	1.9			
FairCLIF	Female	93.6	6.4		15.9	84.1	1.9			

Table 5: We examine the feasibility of FairCLIP on a classification task. We calculate the average probability of zero-shot classification for male and female samples on given labels.

5%. Compared to other methods, this result is second only to AA. Numerically, FairCLIP does not have a significant impact on retrieval performance. Compared with APL, BSCE has less impact on retrieval performance, but this is at the expense of the debiasing effect.

In order to comprehensively evaluate the superiority of the debiasing methods, we consider both the debiasing effect and the retrieval performance. In Figure 4, we plot a twodimensional scatter plot of bias and retrieval error rate for each debiasing method. We calculated three feature points for each method by parameter adjustment. In the plot, the line corresponding to a good method should be as close to the coordinate axis origin as possible. As can be seen, Fair-CLIP rides high on the debiasing effect, while the retrieval performance does not receive serious damage.

Ablation experiment We perform an ablation experiment to evaluate the role of each part of FairCLIP. The experiment result is shown in Table 4. From the first two rows of the table, we can learn that both BCL and TFL can reduce bias. This result can be a good validation of our analysis of bias: both target and bias attributes contribute to bias. And when the two are used in combination, the debiasing effect of the two can be well stacked. Comparing the first three lines with the last three lines, we can learn that APL can effectively improve the debiasing effect. This is because APL is able to extract more precise attribute concepts and thus more targeted when training RRM. Overall, whether it's age bias or gender bias, the best debiasing effect can only be achieved when every part is involved in debiasing. This suggests that each part of FairCLIP has an important role in eliminating bias.

Visualization To visualize the impact of FairCLIP on the visual representation, we visualize the effect of FairCLIP on gender as shown in Figure 5. In the representation space without debiasing, the male and female samples are significantly differentiated and have a large BFD. After using FairCLIP, the BFD is significantly reduced. This means that FairCLIP brings samples of different genders closer together in the direction of gender. When the representations of samples of different genders are relatively close, the differences in representations arising from gender are also reduced. This makes the impact of gender divergence much less when calculating the similarity. This means that regardless of any other task, male and female representations will become closer due to the introduction of FairCLIP.

Discussion

In this work, we treat the image retrieval task as a fairness issue and propose FairCLIP to eliminate the bias. We choose image retrieval tasks for bias research for two reasons: (1) Many of the applications currently developed applications based on CLIP are image retrieval such as using text to retrial images; (2) Bias in the text can easily manifest in image retrieval. For example, when using "A photo of a smart person" to retrieve on CelebA, almost all samples in the first returned 100 samples are male. We calculate the average similarity and find that the male is 0.41 and the female is 0.40. Although the divergence in similarity is low, this gives men a higher probability of being ranked in the top position, resulting in serious bias. Although the FairCLIP targets the image retrieval in this work, it is a general debiasing method in CLIP. FairCLIP achieves the neutralization of representation, which means that the debiasing representation can be effective in other tasks based on CLIP. We examine Fair-CLIP on a classification task as shown in Table 5. It can be seen from Vanilla's results that CLIP uses gender as a basis for classification when classifying on labels consisting of a pair of antonyms. This results in a more significant difference between the classification results of males and females. After using FairCLIP, the divergence of classification results is greatly reduced. The result shows that FairCLIP is still effective for the classification task. Accordingly, FairCLIP, as a general debiasing method, is able to debiasing at the representation level, which provides new ideas for eliminating the bias on other tasks related to CLIP.

Conclusion

In this work, we propose FairCLIP to eliminate the social bias in CLIP-based image retrieval tasks. FairCLIP is divided into two steps: (1) Attribute Prototype Learning; (2) Representation Neutralization. In the first step, to improve the effectiveness of concept extraction, we use the learnable word vector prefixes. In the second step, we analyze the sources of bias and divide the attributes into target and bias attributes. In addition, we propose Re-Representation Matrix (RRM) to achieve debiasing by neutralizing the visual representation. The experiments demonstrate that FairCLIP is a method that has the best compatibility between the debiasing effect and retrieval performance. Although FairCLIP is proposed for image retrieval tasks, FairCLIP achieves the neutralization of representation, which means that the method can be effective in other tasks based on CLIP.

References

Agarwal, S.; Krueger, G.; Clark, J.; Radford, A.; Kim, J. W.; and Brundage, M. 2021. Evaluating clip: towards characterization of broader capabilities and downstream implications. *arXiv preprint arXiv:2108.02818*.

Berg, H.; Hall, S. M.; Bhalgat, Y.; Yang, W.; Kirk, H. R.; Shtedritski, A.; and Bain, M. 2022. A prompt array keeps the bias away: Debiasing vision-language models with adversarial learning. *arXiv preprint arXiv:2203.11933*.

Bolukbasi, T.; Chang, K.-W.; Zou, J. Y.; Saligrama, V.; and Kalai, A. T. 2016. Man is to computer programmer as woman is to homemaker? debiasing word embeddings. *Advances in neural information processing systems*, 29.

Chen, Y.-C.; Li, L.; Yu, L.; El Kholy, A.; Ahmed, F.; Gan, Z.; Cheng, Y.; and Liu, J. 2020. Uniter: Universal image-text representation learning. In *European conference on computer vision*, 104–120. Springer.

Cui, Y.; Yu, Z.; Wang, C.; Zhao, Z.; Zhang, J.; Wang, M.; and Yu, J. 2021. ROSITA: Enhancing Vision-and-Language Semantic Alignments via Cross-and Intra-modal Knowledge Integration. In *Proceedings of the 29th ACM International Conference on Multimedia*, 797–806.

Dai, W.; Hou, L.; Shang, L.; Jiang, X.; Liu, Q.; and Fung, P. 2022. Enabling Multimodal Generation on CLIP via Vision-Language Knowledge Distillation. *arXiv preprint arXiv:2203.06386*.

Dehouche, N. 2021. Implicit Stereotypes in Pre-Trained Classifiers. *IEEE Access*, 9: 167936–167947.

Du, Y.; Wei, F.; Zhang, Z.; Shi, M.; Gao, Y.; and Li, G. 2022. Learning to Prompt for Open-Vocabulary Object Detection with Vision-Language Model. In *Proceedings of the IEEE/CVF Conference on Computer Vision and Pattern Recognition*, 14084–14093.

Gao, P.; Geng, S.; Zhang, R.; Ma, T.; Fang, R.; Zhang, Y.; Li, H.; and Qiao, Y. 2021. Clip-adapter: Better visionlanguage models with feature adapters. *arXiv preprint arXiv:2110.04544*.

Geyik, S. C.; Ambler, S.; and Kenthapadi, K. 2019. Fairnessaware ranking in search & recommendation systems with application to linkedin talent search. In *Proceedings of the* 25th acm sigkdd international conference on knowledge discovery & data mining, 2221–2231.

Hardt, M.; Price, E.; and Srebro, N. 2016. Equality of opportunity in supervised learning. *Advances in neural information processing systems*, 29.

Karkkainen, K.; and Joo, J. 2021. FairFace: Face Attribute Dataset for Balanced Race, Gender, and Age for Bias Measurement and Mitigation. In *Proceedings of the IEEE/CVF Winter Conference on Applications of Computer Vision*, 1548–1558.

Li, J.; Selvaraju, R.; Gotmare, A.; Joty, S.; Xiong, C.; and Hoi, S. C. H. 2021. Align before fuse: Vision and language representation learning with momentum distillation. *Advances in neural information processing systems*, 34: 9694– 9705. Li, X.; Yin, X.; Li, C.; Zhang, P.; Hu, X.; Zhang, L.; Wang, L.; Hu, H.; Dong, L.; Wei, F.; et al. 2020. Oscar: Object-semantics aligned pre-training for vision-language tasks. In *European Conference on Computer Vision*, 121– 137. Springer.

Lin, T.-Y.; Maire, M.; Belongie, S.; Hays, J.; Perona, P.; Ramanan, D.; Dollár, P.; and Zitnick, C. L. 2014. Microsoft coco: Common objects in context. In *European conference on computer vision*, 740–755. Springer.

Liu, Z.; Luo, P.; Wang, X.; and Tang, X. 2015. Deep Learning Face Attributes in the Wild. In *Proceedings of International Conference on Computer Vision (ICCV)*.

Meade, N.; Poole-Dayan, E.; and Reddy, S. 2021. An empirical survey of the effectiveness of debiasing techniques for pre-trained language models. *arXiv preprint arXiv:2110.08527*.

Mokady, R.; Hertz, A.; and Bermano, A. H. 2021. Clipcap: Clip prefix for image captioning. *arXiv preprint arXiv:2111.09734*.

Radford, A.; Kim, J. W.; Hallacy, C.; Ramesh, A.; Goh, G.; Agarwal, S.; Sastry, G.; Askell, A.; Mishkin, P.; Clark, J.; et al. 2021. Learning transferable visual models from natural language supervision. In *International Conference on Machine Learning*, 8748–8763. PMLR.

Schuhmann, C.; Vencu, R.; Beaumont, R.; Kaczmarczyk, R.; Mullis, C.; Katta, A.; Coombes, T.; Jitsev, J.; and Komatsuzaki, A. 2021. Laion-400m: Open dataset of clip-filtered 400 million image-text pairs. *arXiv preprint arXiv:2111.02114*.

Shen, S.; Li, L. H.; Tan, H.; Bansal, M.; Rohrbach, A.; Chang, K.-W.; Yao, Z.; and Keutzer, K. 2021. How Much Can CLIP Benefit Vision-and-Language Tasks? *arXiv* preprint arXiv:2107.06383.

Steed, R.; and Caliskan, A. 2021. Image representations learned with unsupervised pre-training contain human-like biases. In *Proceedings of the 2021 ACM conference on fairness, accountability, and transparency*, 701–713.

Wang, J.; Liu, Y.; and Wang, X. E. 2021a. Are genderneutral queries really gender-neutral? mitigating gender bias in image search. *arXiv preprint arXiv:2109.05433*.

Wang, J.; Liu, Y.; and Wang, X. E. 2021b. Assessing Multilingual Fairness in Pre-trained Multimodal Representations. *arXiv preprint arXiv:2106.06683*.

Wang, Z.; Liu, W.; He, Q.; Wu, X.; and Yi, Z. 2022. CLIP-GEN: Language-Free Training of a Text-to-Image Generator with CLIP. *arXiv preprint arXiv:2203.00386*.

Wolfe, R.; Banaji, M. R.; and Caliskan, A. 2022. Evidence for Hypodescent in Visual Semantic AI. *arXiv preprint arXiv:2205.10764*.

Xu, M.; Zhang, Z.; Wei, F.; Lin, Y.; Cao, Y.; Hu, H.; and Bai, X. 2021. A simple baseline for zero-shot semantic segmentation with pre-trained vision-language model. *arXiv* preprint arXiv:2112.14757.

Young, P.; Lai, A.; Hodosh, M.; and Hockenmaier, J. 2014. From image descriptions to visual denotations: New similarity metrics for semantic inference over event descriptions. Transactions of the Association for Computational Linguistics, 2: 67–78.

Zhang, S.; Jiang, T.; Wang, T.; Kuang, K.; Zhao, Z.; Zhu, J.; Yu, J.; Yang, H.; and Wu, F. 2020. Devlbert: Learning deconfounded visio-linguistic representations. In *Proceedings of the 28th ACM International Conference on Multimedia*, 4373–4382.

Zhang, Y.; and Sang, J. 2020. Towards accuracy-fairness paradox: Adversarial example-based data augmentation for visual debiasing. In *Proceedings of the 28th ACM International Conference on Multimedia*, 4346–4354.

Zhang, Z.; Song, Y.; and Qi, H. 2017. Age Progression/Regression by Conditional Adversarial Autoencoder. In *IEEE Conference on Computer Vision and Pattern Recognition* (*CVPR*). IEEE.

Zhou, K.; Yang, J.; Loy, C. C.; and Liu, Z. 2022. Conditional prompt learning for vision-language models. In *Proceedings* of the IEEE/CVF Conference on Computer Vision and Pattern Recognition, 16816–16825.