ComFact: A Benchmark for Linking Contextual Commonsense Knowledge

Silin Gao¹, Jena D. Hwang², Saya Kanno³, Hiromi Wakaki³, Yuki Mitsufuji³, Antoine Bosselut^{1†}

¹NLP Lab, IC, EPFL, Switzerland, ²Allen Institute for AI, WA, USA ³Sony Group Corporation, Tokyo, Japan ¹{silin.gao,antoine.bosselut}@epfl.ch, ²jenah@allenai.org, ³{saya.kanno,hiromi.wakaki,yuhki.mitsufuji}@sony.com

Abstract

Understanding rich narratives, such as dialogues and stories, often requires natural language processing systems to access relevant knowledge from commonsense knowledge graphs. However, these systems typically retrieve facts from KGs using simple heuristics that disregard the complex challenges of identifying situationally-relevant commonsense knowledge (*e.g.*, contextualization, implicitness, ambiguity).

In this work, we propose the new task of commonsense fact linking, where models are given contexts and trained to identify situationallyrelevant commonsense knowledge from KGs. Our novel benchmark, ComFact, contains ~293k in-context relevance annotations for commonsense triplets across four stylistically diverse dialogue and storytelling datasets. Experimental results confirm that heuristic fact linking approaches are imprecise knowledge extractors. Learned fact linking models demonstrate across-the-board performance improvements (~34.6% F1) over these heuristics. Furthermore, improved knowledge retrieval yielded average downstream improvements of 9.8% for a dialogue response generation task. However, fact linking models still significantly underperform humans, suggesting our benchmark is a promising testbed for research in commonsense augmentation of NLP systems.¹

1 Introduction

In conversations, stories, and other varieties of narratives, language users systematically elide information that readers (or listeners) reliably fill in with world knowledge. For example, in Figure 1, the speaker of utterance t (i.e., pink) infers that their counterpart (cyan) wants to be a doctor because they are studying medicine, even though the cyan

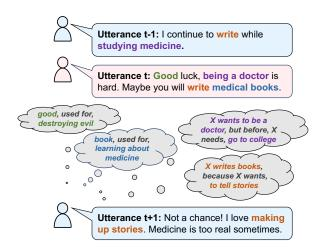


Figure 1: Commonsense fact linking in a conversation. Triples in bubbles represent linked facts. Words and phrases in green, blue, purple and orange illustrate four different linking relationships for facts (§3.4).

speaker does not explicitly mention their career goals. To reflect this ability, language understanding systems are often augmented with knowledge bases (KBs, *e.g.*, Speer et al., 2017) that allow them to access relevant background knowledge.

Considerable research has examined how to construct large databases of world knowledge for this purpose (Lenat, 1995; Suchanek et al., 2007; Speer et al., 2017; Sap et al., 2019a), as well as how to design models that can reason over relevant subsets of this knowledge to form a richer understanding of language (*e.g.*, Lin et al., 2019). However, less work examines how to retrieve these inferences (or facts) from the KB in the first place. Current methods typically rely on pattern-based heuristics (Mihaylov and Frank, 2018; Feng et al., 2020), unsupervised scoring using corpus statistics (Weissenborn et al., 2018) or neural re-rankers (Yasunaga et al., 2021), or combinations of these methods (Bauer et al., 2018).

These simple methods produce computationally tractable knowledge representations, but frequently retrieve noisy information that is irrelevant to the

[†]Corresponding author.

¹We release our data and code to the community at https://github.com/Silin159/ComFact

narrative they are constructed to represent. Recent work demonstrates that models trained with heuristically-retrieved commonsense knowledge learn simplified reasoning patterns (Wang et al., 2021) and provide false notions of interpretability (Raman et al., 2021). We posit that inadequate retrieval from large-scale knowledge resources is a key contributor to the spurious reasoning abilities learned by these systems.

Acknowledging the importance of retrieving relevant commonsense knowledge to augment models, we identify a set of challenges that commonsense knowledge retrievers must address. First, retrieved commonsense knowledge must be contextuallyrelevant, rather than generically related to the entities mentioned in the context. Second, relevant commonsense knowledge can often be implicit, e.g., in Figure 1, writing may be a leisure hobby for the cyan speaker, explaining why they "love making up stories". Finally, knowledge may be ambiguously relevant to a context. The cyan speaker in Figure 1 may write as a relaxing hobby, or be thinking of quitting medical school to pursue a career as a writer. Without knowing the rest of the conversation, both inferences are potentially valid.

To more adequately address these challenges, we introduce the new task of commonsense fact linking,² where models are given contexts and trained to identify situationally-relevant commonsense knowledge from KGs. For this task, we construct a Commonsense Fact linking dataset $(Com \mathcal{F}act)$ to benchmark the next generation of models designed to improve commonsense fact retrieval. ComFact contains ~293k contextual relevance annotations for four diverse dialogue and storytelling corpora. Our empirical analysis shows that heuristic methods over-retrieve many unrelated facts, yielding poor performance on the benchmark. Meanwhile, models trained on our resource are much more precise extractors with an average 34.6% absolute F1 boost (though they still fall short of human performance). The knowledge retriever developed on our resource also brings an average 9.8% relative improvement on a downstream dialogue response generation task. These results demonstrate that ComFact is a promising testbed for developing improved fact linkers that benefit downstream NLP applications.

2 Related Work

Commonsense Knowledge Graphs Commonsense knowledge graphs (KGs) are standard tools for providing background knowledge to models for various NLP tasks such as question answering (Talmor et al., 2019; Sap et al., 2019b) and text generation (Lin et al., 2020). ConceptNet (Liu and Singh, 2004; Speer et al., 2017), a commonly used commonsense KG, contains high-precision facts collected from crowdsourcing (Singh et al., 2002) and web ontologies (Miller, 1995; Lehmann et al., 2015), but is generally limited to taxonomic, lexical and physical relationships (Davis and Marcus, 2015; Sap et al., 2019a). ATOMIC (Sap et al., 2019a) and ANION (Jiang et al., 2021) are fully crowdsourced, and focus on representing knowledge about social interactions and events. ATOMIC $_{20}^{20}$ (Hwang et al., 2021) expands on ATOMIC by annotating additional event-centered relations and integrating the facts from ConceptNet that are not easily represented by language models, yielding a rich resource of complex entities. In this work, we construct our $\mathcal{C}om\mathcal{F}act$ dataset based on the most advanced ATOMIC $_{20}^{20}$ KG.

Commonsense Fact Linking Knowledge-intensive NLP tasks are often tackled using commonsense KGs to augment the input contexts provided by the dataset (Wang et al., 2019; Ye et al., 2019; Gajbhiye et al., 2021; Yin et al., 2022). Models for various NLP applications benefit from this fact linking, including question answering (Feng et al., 2020; Yasunaga et al., 2021; Zhang et al., 2022), dialogue modeling (Zhou et al., 2018; Wu et al., 2020) and story generation (Guan et al., 2019; Ji et al., 2020). All above works typically conduct fact linking using heuristic solutions.

Recent research explores unsupervised learning approaches for improving on the shortcomings of heuristic commonsense fact linking. Huang et al. (2021) and Zhou et al. (2022) use soft matching based on embedding similarity to link commonsense facts with implicit semantic relatedness. Guan et al. (2020) use knowledge-enhanced pretraining to implicitly incorporate commonsense facts into narrative systems, but their approach reduces the controllability and interpretability of knowledge integration. Finally, several works (Arabshahi et al., 2021; Bosselut et al., 2021; Peng et al., 2021a,b; Tu et al., 2022) use knowledge models (Bosselut et al., 2019; Da et al., 2021; West

²We follow prior naming convention for entity linking (Ling et al., 2015) and multilingual fact linking (Kolluru et al., 2021), though the task can also be viewed as information retrieval (IR) from a commonsense knowledge base.

et al., 2022) to generate commonsense facts instead of linking from knowledge graphs. However, the contextual quality of generated facts from knowledge models is also under-explored in these application scenarios. In this paper, we conduct more rigorous study on commonsense fact linking.

3 ComFact Construction

In this section, we give an overview of commonsense fact linking and its associated challenges, and describe our approach for building the ComFact dataset centered around these challenges.

3.1 Overview

Notation We are given narrative samples \mathcal{S} (e.g., a dialogue or story snippet) containing multiple statements (or utterances for dialogues) $[U_1, U_2, ..., U_T]$. For the t-th statement U_t , the collections of statements that comprise its past and future context are defined as $U_{< t} = [U_{t-k}, ..., U_{t-1}]$ and $U_{>t} = [U_{t+1}, ..., U_{t+l}]$, respectively.

A commonsense knowledge graph \mathcal{G} is made up of a set of interconnected commonsense facts, each represented as a triple containing a head entity, a tail entity, and a relation connecting them, as depicted in Figure 1. The task in this work is to identify the subset of commonsense facts from \mathcal{G} that may be relevant for understanding the situation described in the context $C_t = [U_{< t}, U_t, U_{> t}]$.

Challenges The task of commonsense fact linking poses several challenges:

- Contextualization: many facts linked using simple heuristic methods, such as string-matching, are not actually relevant to the situation described in a context. For example, in Figure 1, the facts in bubbles are all pattern-matched to the dialogue, but (good, used for, destroying evil) turns out to not be relevant to the situation when someone says good luck. Our study shows that only $\sim 25\%$ of facts linked through string matching end up being fully relevant to the context.
- *Implicitness*: some facts are linked to the context in implicit ways. For example, in Figure 1, the fact with *go to college* is implicitly linked to the phrase *studying medicine*, which makes it relevant to the context even though no direct reference to *college* is made in the dialogue, precluding it from being linked using string-matching.
- *Ambiguity*: different observers can disagree on on whether a fact is relevant to reason about a

situation, particularly if the future context of a narrative is unknown. For example, (*X writes books*, *because X wants*, *to tell stories*) in Figure 1 is relevant to the final produced utterance, but would not be if the final utterance had been about wanting to write scientific research papers instead (*n.b.*, the best use of writing skill).

While many methods have been proposed for linking facts in \mathcal{G} to C_t , these methods typically rely on rule-based heuristics or unsupervised scoring methods, which do not adequately address the unique challenges of this task. In the following sections, we present our approach for building the $Com\mathcal{F}act$ dataset that addresses the above challenges.

3.2 Fact Candidate Linking

Given $C_t = [U_{< t}, U_t, U_{> t}]$ from a natural language sample \mathcal{S} , we link an initial set of potentially relevant fact candidates from \mathcal{G} using two approaches, one designed to extract explicit relevant facts and one designed for implicitly relevant facts.

Extracting Fact Candidates Similar to prior works (e.g., Feng et al., 2020), we use surface-form pattern matching to retrieve head entities in \mathcal{G} that are explicitly linked to U_t , and collect facts that contain the retrieved head entities as candidates. In particular, we lemmatize and part-of-speech (POS) tag U_t and every head entity in \mathcal{G} . Then, we match patterns between these sources that are words that are informative parts of speech (e.g., nouns, verbs, adjectives, adverbs) or that correspond to n-grams in a master list of English idioms from Wiktionary. We retrieve head entities whose informative patterns all appear in the set of patterns from U_t .

However, pattern matching only extracts a set of fact candidates whose head entities can be explicitly recovered from the context U_t . To retrieve facts that may be semantically related to the context, but cannot be explicitly linked through patterns (e.g., paraphrased facts), we use embedding similarity matching (Zhou et al., 2022). In particular, we use Sentence-BERT (Reimers and Gurevych, 2019) to encode U_t along with every head entity in $\mathcal G$ as embedding vectors, and select the top-5 head entities whose embeddings have the highest cosine similarity with the embedding of U_t . Using this approach, we extend the sets of available candidates often retrieved by pattern matching methods and include implicit inferences in our candidate set.

³https://en.wiktionary.org/w/index.php?title= Category:English_idioms



Figure 2: Illustration of our three-round fact candidate validation

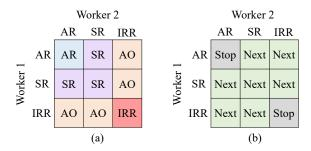


Figure 3: Summary of rules in fact candidate validation rounds. (a) Mapping from worker annotations to relevance labels: *always relevant* (AR), *sometimes relevant* (SR), *at odds* (AO) and *irrelevant* (IRR). (b) Mapping from worker annotations to action of the round: *evaluate in the next round* (Next) and *end validation* (Stop).

Filtering Fact Candidates Head entities linked via pattern and embedding matching may connect to tail entities whose semantics are far different from that of C_t (e.g., destroying evil in Figure 1). Consequently, we perform a first round of automatic filtering by pruning the tail entities of each head entity according to their similarity to C_t . Using Sentence-BERT, we encode each tail entity and C_t as embedding vectors. For each head entity, we keep its top-5 tail entities that have the highest embedding cosine similarity with that of C_t .

3.3 Crowdsourcing Relevance Judgements

We use the prior heuristics to over-sample a large initial set of knowledge (~46 facts per example context). We then devise a two-step procedure for evaluating the contextual relevance of these linked fact candidates using crowdworkers from Amazon Mechanical Turk, which we describe below.

Validating Head Entities First, we task workers with validating the relevance of head entities with respect to the context. For each head entity, we show two workers C_t and a head candidate associated with U_t , and independently ask them to judge whether the head candidate is relevant to U_t . Head candidates are labeled as: a) *relevant* with full con-

fidence if both workers identify the head entity as relevant, b) *relevant* with half confidence if only one of the workers choose relevant, or c) *irrelevant* if neither of the workers choose relevant.

Validating Fact Candidates After curating a set of relevant head entities, workers then validate the relevance of the fact candidates associated with those head entities.⁴ To evaluate contextual relevance of facts in a fine-grained manner, we define a three-round task for workers, as shown in Figure 2.

In the first round, we show two workers U_t and the set of fact candidates, and independently ask them to judge whether the fact candidate is *always* relevant, sometimes relevant, or irrelevant to U_t .⁵ In the second round, we repeat this task, but show the past context along with U_t , namely $[U_{< t}, U_t]$. In the third round, we repeat the task again, but show the full context $C_t = [U_{< t}, U_t, U_{>t}]$.

After each round, we assign or update the relevance label of a fact candidate as: a) always relevant if both workers label it always relevant, b) sometimes relevant if one or both of the workers label it sometimes instead of always relevant, c) at odds if one worker chooses always or sometimes relevant and the other chooses not relevant, d) irrelevant if both workers select not relevant (as shown in Figure 3a). In practice, we find that including more context (i.e., $U_{\le t}$ or $U_{\ge t}$) rarely changes the validation of an initially always relevant or irrelevant fact. So after each round, if a fact candidate is labeled as always relevant or irrelevant, we do not evaluate it in the next round. Otherwise, there is relevance ambiguity over a fact, and we validate it again in the next round with additional context (as shown in Figure 3b). In the second and third rounds, if a worker annotates a fact candidate as always or sometimes relevant, we ask them to justify

⁴If a head entity is deemed *irrelevant*, we assume that all fact candidates associated with it are *irrelevant* as well.

⁵From feedback, we observe that crowdworkers prefer our fine-grained annotation scheme as it allows them to express uncertainty in the judgment compared to a binary choice.

Method		PERS	SONA-A	Атоміс			MUTUAL-ATOMIC					Ro	с-Ато	MIC		MOVIE-ATOMIC				
Method	AR	SR	AO	IRR	κ	AR	SR	AO	IRR	κ	AR	SR	AO	IRR	κ	AR	SR	AO	IRR	κ
Explicit	8042 24%	772 2%	3731 11%	20940 63%	0.72	5352 32%	910 5%	4007 24%	6541 39%	0.52	8981 26%	862 2%	4449 13%	20320 59%	0.69	7352 17%	1883 5%	9578 22%	23957 56%	0.56
Implicit	2277 31%	224 3%	1076 15%	3813 51%	0.68	4206 35%	736 6%	2921 25%	4003 34%	0.49	6068 32%	653 3%	3177 17%	9234 48%	0.64	2582 22%	635 5%	2862 24%	5717 49%	0.55
Both	10319 25%	996 2%	4807 12%	24753 61%	0.71	9558 33%	1646 6%	6928 24%	10544 37%	0.51	15049 28%	1515 3%	7626 14%	29554 55%	0.67	9934 18%	2518 5%	12440 23%	29674 54%	0.56

Table 1: Relevance of fact candidates for different candidate extraction methods. **AR**: always relevant, **SR**: sometimes relevant, **AO**: at odds, **IRR**: irrelevant. κ denotes the Cohen's κ .

their selection by identifying which statement(s) in $U_{< t}$ or $U_{> t}$ make the fact relevant to the situation.

3.4 Fine-grained Contextual Relevance

The three rounds of assessment allow us to perform a fine-grained annotation of the contextual relevance of a fact candidate. For each fact candidate, we map its relatedness to $C_t = [U_{< t}, U_t, U_{> t}]$ to one of the following four link types:

- Relevant to Present Alone (RPA): the linked fact
 is directly relevant to U_t alone. For example, in
 Figure 1, the fact highlighted in blue, medical
 books are used for learning about medicine, is
 relevant to the concept of medical books mentioned in the utterance.
- Relevant to Present given the Past (RPP): the linked fact is not relevant to U_t alone, but relevant to U_t given $U_{< t}$. As shown in Figure 1, the purple fact helps interpret that *studying medicine* happens when someone *goes to college*, which is also a prerequisite of *being a doctor*.
- Relevant to Present given the Future (RPF): the linked fact is to U_t knowing $U_{< t}$ and $U_{> t}$. For example, the fact colored in orange in Figure 1 helps associate the action $Person\ X\ writes\ books$ with the reason $making\ up\ stories$.
- IRRelevant to C_t (IRR): the linked fact is not relevant to the situation described in C_t . For example, as shown in Figure 1, the fact colored in green is irrelevant to help understand the context, although it is linked to $good\ luck$ in surface form.

If a fact candidate is finally labeled as *irrelevant*, we label its link type as **IRR**. If a fact candidate is finally labeled as *at odds*, we do not label its link type since its relevance is controversial. Otherwise, we further check the earliest assessment round where the fact's final relevance label comes out: we label the fact's link type as **RPA**, **RPP**, or **RPF** if its final relevance label first comes out at the first, second or third round, respectively.

Retaining Disagreements Facing the challenge of ambiguity in relevance (potentially due to inherent uncertainty in the facts being linked; Pavlick and Kwiatkowski, 2019), we track disagreements between workers throughout our annotation pipeline, allowing us to measure the relevance controversy in commonsense fact linking. In particular, we record the disagreements of workers when: a) a head entity is *relevant with half confidence*, b) a fact candidate is *sometimes relevant*, c) a fact candidate is *at odds* in relevance. These rich annotations enable multiple modeling settings at different granularities for identifying relevant inferences, providing a rich set of potential label spaces for future work in granular fact linking.

4 ComFact Analysis

We use ATOMIC $_{20}^{20}$ (Hwang et al., 2021) as the commonsense KG for building $Com\mathcal{F}act$, which contains 1.33M complex facts covering physical objects, daily events and social interactions. ATOMIC $_{20}^{20}$ is a rich resource for building our dataset, as it covers rich knowledge types (*e.g.*, physical, social, and event knowledge), and is partially consolidated from other popular KGs including ConceptNet (Speer et al., 2017)) and ATOMIC (Sap et al., 2019a), potentially offering better generalization for fact linking with these other resources.

We sample narrative contexts from four stylistically diverse English dialogue and storytelling datasets that involve elaborate contextual inference and understanding: PERSONA-CHAT (Zhang et al., 2018), MuTual (Cui et al., 2020), ROCStories (Mostafazadeh et al., 2016) and the CMU Movie Summary Corpus (Bamman et al., 2013). The context window size is set to 5 where $U_{<t} = [U_{t-2}, U_{t-1}]$ and $U_{>t} = [U_{t+1}, U_{t+2}]$. We denote the data portions collected from the four datasets

⁶For a fact candidate, we record judgements from the round where the fact's final relevance label first comes out.

Relevance	P	ERSON	A-ATOM	IIC	MUTUAL-ATOMIC			ROC-АТОМІС				MOVIE-ATOMIC				
Treie vanice	RPA	RPP	RPF	all	RPA	RPP	RPF	all	RPA	RPP	RPF	all	RPA	RPP	RPF	all
Always	8310	1272	738	10320	6678	1728	1152	9558	12048	1562	1439	15049	6495	1681	1758	9934
	81%	12%	7%	100%	70%	18%	12%	100%	80%	10%	10%	100%	65%	17%	18%	100%
Sometimes	523	130	342	995	801	316	529	1646	734	275	506	1515	1132	262	1124	2518
	53%	13%	34%	100%	49%	19%	32%	100%	48%	18%	34%	100%	45%	10%	45%	100%
Both	8833	1402	1080	11315	7479	2044	1681	11204	12782	1837	1945	16564	7627	1943	2882	12452
	78%	12%	10%	100%	67%	18%	15%	100%	77%	11%	12%	100%	61%	16%	23%	100%

Table 2: Link type statistics of relevant facts on each data subset of ComFact.

Contex	t
obiotic a	nd healtl

 U_{t-2} : I like cooking macrobiotic and healthy food and working out at the gym.

 U_{t-1} : What is macrobiotic food? My best friend is my mother.

 U_t : Things like whole grains. I drink at bars, so I have to stay healthy.

 U_{t+1} : You should not drink a lot, it's bad for you.

 U_{t+2} : Well that is where I meet women, at bars.

So I end up drinking.

Facts

RPA: stay healthy, HasSubEvent, eat healthy foods (always relevant)

RPP: stay healthy, xNeed, exercise and eat balanced meals (always relevant)

RPF: bar, ObjectUse, take their friends to (*sometimes relevant*)

IRR: PersonX likes to drink, xAttr, thirsty
 (irrelevant)

Table 3: PERSONA-ATOMIC example annotations.

as Persona-Atomic, Mutual-Atomic, Roc-Atomic and Movie-Atomic in $Com\mathcal{F}act$.

Contextual Relevance Table 1 shows stratified statistics of the crowdsourced fact relevance annotations for the different candidate linking methods described in Sec. 3.2 (i.e., explicit pattern matching, implicit embedding matching). We observe that unsupervised fact linking methods, whether based on heuristics for explicit patterns or implicit matching mechanisms, often link irrelevant and unrelated facts, introducing noise to any resulting extracted knowledge representation. Interestingly, once irrelevant head entities were removed, implicit fact candidates retrieved using embedding similarity were more likely to be judged relevant by human annotators, compared to pattern-matched fact candidates, showing the importance of generating a rich set of potentially relevant fact candidates.

To quantitatively measure the ambiguity of linked commonsense facts' relevance, we use Cohen's κ (Cohen, 1960) to measure the agreement between workers that annotate the same facts. Most κ scores fall within the ranges that Cohen described

as "moderate" (0.4 - 0.6) or "substantial" (0.6 - 0.8) agreement. We do observe that implicitly linked fact candidates have lower κ scores in their relevance validation, likely because they are linked to the context in a less straightforward way, which may lead to more subjective relevance judgements.

Link Types Table 2 shows statistics of the fine-grained link types (§3.4) for *always* and *sometimes relevant* facts. We find that *always relevant* facts are mostly linked to the present statements alone (*i.e.*, **RPA**), while *sometimes relevant* facts are more often recognized with respect to larger context windows where the past and future statements are given (*i.e.*, **RPP**, **RPF**). Even though making up a relatively small total number, *sometimes relevant* facts may be critical inferences for imagining the future of the narrative, as they provide ambiguous hypotheses for where a narrative may be heading. In general, facts linked to the present alone occupy the largest proportion of relevant facts. §

Table 3 shows an example dialogue context from the PERSONA-ATOMIC data portion of $\mathcal{C}om\mathcal{F}act$, combined with four commonsense facts from ATOMIC $_{20}^{20}$ which are linked to the context with the four link types. As described above, the **RPP** and **RPF** linked facts require different portions of the context to be known for their relevance to the original statement U_t to become clear.

Complex Structures Even though our dataset contains annotations for *individual* linked facts, we find that complex graphical structure emerges among these annotated facts. Each narrative sample we annotate results in an average of 101 *bridge* paths where two relevant facts share the same tail entity. Such paths form potentially explanatory multi-hop reasoning chains among facts relevant to the narrative sample. We also find an average of 492 bridge paths among irrelevant facts and 143

⁷See Appendix A for more data collection details.

⁸See Appendix B for more data statistic results.

⁹See Appendix G for more data examples in ComFact.

Context	Model	Setting	PERSON	A-ATOMIC	MUTUA	L-ATOMIC	ROC-ATOMIC		MOVIE-ATOMIC	
Context	Wiodei	Setting	Acc.	F1	Acc.	F1	Acc.	F1	Acc.	F1
	Heuristic Head Linking	none	0.211 0.600	0.348 0.487	0.290 0.643	0.450 0.602	0.231 0.537	0.375 0.484	0.205 0.548	0.340 0.452
$U_{\leq t}$	LSTM DistilBERT BERT (base) BERT (large) RoBERTa (base)	direct	0.805 0.840 0.859 0.859 0.866	0.471 0.626 0.659 0.660 0.674	0.749 0.792 0.801 0.819 0.810	0.573 0.649 0.668 0.689 0.682	0.761 0.811 0.841 0.848 0.845	0.457 0.608 0.669 0.690 0.687	0.769 0.800 0.818 0.835 0.820	0.417 0.512 0.547 0.595 0.553
	RoBERTa (large)	direct pipeline	0.883 0.874	0.716 0.698	0.835 0.819	0.724 0.717	0.874 0.861	0.740 0.721	0.850 0.834	0.631 0.606
	DeBERTa (large)	direct	0.885	0.717	0.861	0.766	0.884	0.763	0.850	0.651
C_t	RoBERTa (large)	direct pipeline	0.882 0.874	0.721 0.693	0.838 0.825	0.740 0.722	0.879 0.867	0.748 0.731	0.851 0.830	0.635 0.603
	Human	none	0.936	0.921	0.934	0.941	0.962	0.952	0.933	0.902

Table 4: Fact linking results on the four data subsets of ComFact. We observe a substantial performance improvement by model-based fact linkers over heuristics typically used for fact linking. A large gap remains between the performance of best model-based fact linker (based on **DeBERTa**) and **Human** performance.

bridge paths between relevant and irrelevant facts (*i.e.*, likely invalid reasoning chains), demonstrating the importance of precisely retrieving facts to avoid spurious explanations (Raman et al., 2021).

5 Experimental Methods

We evaluate our new benchmark using various baseline classification methods based on neural language models. All LMs are individually trained and evaluated on the four ComFact datasets.

Approach Our models encode the concatenation of a narrative context with each of its fact candidates selected in Sec 3.2. The output hidden states of the language models are then input to a binary classifier, which predicts whether the fact candidate is relevant to the context. We consider two context windows $U_{\leq t} = [U_{< t}, U_t]$ and $C_t = [U_{< t}, U_t, U_{>t}]$ in our experiments.

Models We use various pretrained language models as encoders for classifying facts, particularly the BERT (Devlin et al., 2019) and RoBERTa (Liu et al., 2019) model families. We test *base* and *large* sizes of these models, as well as more light-weight DistilBERT (Sanh et al., 2019) and more advanced DeBERTa (He et al., 2020). We also test the performance of a two-layer bi-directional LSTM. We evaluate each model on: a) direct prediction, where the model is trained to directly classify the fact candidates, and b) pipeline prediction, where a first model is trained to classify head entities, and a second model classifies fact candidates associated

with relevant head entities. 10

As a baseline, we report the performance of the same **Heuristic** used to generate candidates, which predicts all fact candidates retrieved in Sec 3.2 as relevant (*i.e.*, the typical linking approach for many methods). We also include a semi-heuristic baseline **Head Linking**, which finetunes RoBERTa (large) to only classify the head entities linked in Sec 3.2, and predicts the relevance of each fact candidate as the relevance of its head. Finally, we run a **Human** study on a randomly sampled set of 200 contexts from each of the 4 test sets of ComFact, and ask crowdworkers to judge the relevance of 3 linked facts with respect to each context.

Data Preprocessing For all head entities labeled as *relevant* in Sec 3.3, (regardless of the confidence), we combine fact candidates labeled as *always* and *sometimes relevant* as positive samples, and keep fact candidates labeled as *irrelevant* as negative samples. Fact candidates labeled as *at odds* are not included in this evaluation, though we release them as part of the dataset. For head entities initially labeled as *irrelevant*, all their fact candidates are *irrelevant* too, *i.e.*, negative samples.

6 Experimental Results

We report the **Accuracy** and **F1** of fact candidate classification on ComFact in Table 4.¹¹ We find that trained fact linkers significantly outperform

¹⁰See Appendix C for more details of experimental settings.

¹¹Other unpresented results yield similar conclusions. The

¹¹Other unpresented results yield similar conclusions. The full evaluation results are included in Appendix D.

Model	Acc.	Prec.	Recall	F1
Heuristic (explicit)	0.711	0.712	0.801	0.754
Heuristic (implicit)	0.289	0.291	0.199	0.236
Heuristic	0.553	0.553	1.000^{*}	0.712
RoBERTa (large)	0.834	0.834	0.874	0.854

Table 5: Head entity linking results on PERSONA-ATOMIC under the context window $U_{\leq t} = [U_{< t}, U_t]$. *Recall should be perfect here because the fact candidates for which we crowdsource relevance annotations are drawn from this heuristic.

Context	RPA	RPP	RPF	all
$U_{\leq t}$	0.735	0.634	0.561	0.698
$\bar{C_t}$	0.749	0.653	0.651	0.720

Table 6: **Recall** of relevant facts by **RoBERTa** (**large**) on PERSONA-ATOMIC with respect to different link types and context windows, under the direct setting.

the **Heuristic** baselines, showing supervised neural classification on top of heuristically selected facts can significantly improve fact linking quality. Furthermore, the improvement over the **Head Linking** baseline demonstrates the importance of linking facts individually, rather than relying on coarsegrained entity linking. However, model-based fact linkers are still far from **Human** performance on ComFact, demonstrating that there is still considerable room for improvement. Interestingly, we find that directly predicting fact links outperforms a pipeline approach that first predicts relevant head entities and then only classifies fact candidates of relevant head entities. 12

Entity Linking Despite the error propagation, we see in Table 5 that a commonsense head entity linker trained on the PERSONA-ATOMIC dataset considerably outperforms **Heuristic** baselines for entity linking too. While the **Heuristic** model can be viewed as a **Recall** oracle¹³ in our setup, the precision score of this baseline ends up being considerably worse. For the purpose of this analysis, we also decompose the **Heuristic** baseline into its explicit and implicit components to investigate their individual entity linking performance. This decomposition corresponds to the two entity retrieval

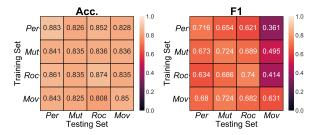


Figure 4: Fact linking results of **RoBERTa** (large) across the four data portions of ComFact: PERSONA-ATOMIC (Per), MUTUAL-ATOMIC (Mut), ROC-ATOMIC (Roc) and MOVIE-ATOMIC (Mov), under the direct setting and context window $U_{<t} = [U_{<t}, U_t]$.

methods based on explicit pattern and implicit embedding described in Section 3.2. Due to the link type imbalance (*i.e.*, more explicit entity links), we find that Heuristic (explicit) recalls more of the head entities of the corpus, but still suffers in terms of precision, as many of these entities are irrelevant to the context. Heuristic (implicit) has low precision and recall, reinforcing the challenge of identifying relevant facts that are implicit.

Contextual Prediction Commonsense fact linking may be used to identify generic inferences in KGs that help augment full contexts, or to provide inferences that could help generate future portions of a narrative. To simulate fact linking for these two settings, we run experiments for two different input contexts: C_t , where the full context is given to the fact linker, and $U_{\leq t}$, where only the present and past context is given.

As expected, our results show that models that receive the half-context window $U_{\le t}$ perform worse than those that receive the full context window C_t as input, largely due to not recovering facts associated with the future context. In Table 6, we observe a decreasing recall from **RPA** to **RPP** to **RPF** facts, showing that linking is more difficult when a commonsense fact requires a more challenging contextual relevance judgment. The performance degradation supports our contention on the temporal ambiguity of commonsense facts: without knowing the future, many possible inferences may seem relevant or irrelevant in the present. However, despite their importance, these facts that are relevant to the future (RPF) make up a small portion of the data (Table 2), so this shortcoming is not as clear in the overall reported performance.

Cross-Resource Generalization As annotating new commonsense fact links for all narrative

¹²See Appendix E for full evaluation results of fact linking sub-tasks in pipeline setting.

¹³Measuring recall in knowledge retrieval is a recurring challenge as it requires a gold set of relevant facts. In our case, we record recall with respect to a gold candidate set that our heuristics initially over-sample. We provide more discussion on this decision in Appendix C.

Model	PPL	Distinct-1/2	BLEU-1/2/3/4	METEOR	ROUGE-L	CIDEr	SkipThoughts
CEM	36.11	0.661 /2.998	0.133/0.063/0.034/0.021	0.071	0.163	0.160	0.478
CEM w/ $\mathcal{C}om\mathcal{F}act$	36.14	0.655/ 3.009	0.151/0.072/0.040/0.026	0.074	0.171	0.186	0.496

Table 7: Downstream dialogue response generation results on the EmpatheticDialogues dataset.

datasets would be too expensive, fact linkers will need to generalize to new types of contexts with minimal performance loss. Consequently, we evaluate the performance of our fact linkers across different training and testing combinations of the four $Com\mathcal{F}act$ data portions, with results for RoBERTa (large) shown in Figure 4.

Optimistically, we find that the model trained on MOVIE-ATOMIC generalizes reasonably well to the other data portions. Models trained on the other data subsets still significantly beat the heuristic baselines on all testing subsets (and many of the other baselines from Table 4), but do not transfer as robustly. In particular, MOVIE-ATOMIC poses a challenging adaption problem, likely due to the relatively longer and more complex narratives found in the MovieSummaries corpus on which MOVIE-ATOMIC is annotated. Therefore, our trained fact linkers still have room to improve before they reliably scale to open-domain narrative corpora, making $Com\mathcal{F}act$ a promising testbed for further research on developing scalable fact linkers.

However, narrative generalization may not be enough for scaling fact linkers. As other knowledge resources are available (and new ones are constructed), models trained on our data should generalize to link to new commonsense knowledge resources. While more research is needed into cross-KG fact linking, we note that since ComFact is developed with ATOMIC $_{20}^{20}$, models trained on our benchmark learn to link rich physical, event-based, and social interaction commonsense inferences. In fact, as a portion of $ATOMIC_{20}^{20}$ includes a subset of ConceptNet (Speer et al., 2017), we can stratify performance along the inferences found in Concept-Net (mainly physical relations), and see that our models actually perform better on this subset of the data than on social interactions from ATOMIC.¹⁵

Downstream Application Our resource enables the development of improved fact linking models, which will provide more contextually-relevant commonsense knowledge to downstream task systems.

To evaluate this hypothesis, we use the **CEM** model (Sabour et al., 2022) trained on the Empathetic-Dialogues dataset (Rashkin et al., 2019). CEM conditions on commonsense knowledge generated by COMET (Bosselut et al., 2019) to improve empathetic dialogue generation. Using their framework, we apply a ComFact-trained DeBERTa (large) model to filter contextually-relevant fact subsets from the knowledge generated by COMET, and use this refined knowledge as the input to the CEM model (denoted as CEM w/ ComFact). Our results in Table 7 demonstrate that CEM w/ ComFact outperforms CEM on most metrics, hinting at ComFact's potential to benefit downstream NLP tasks by enabling improved commonsense knowledge retrieval. 16

7 Conclusion

In this work, we propose a general commonsense fact linking task that addresses the challenges of identifying relevant commonsense inferences for textual contexts: contextualization, implicitness, and ambiguity. To promote research into commonsense fact linking, we construct a new, challenging benchmark, ComFact, of over 293k contextually-linked commonsense facts. Our experimental results show that the predominant heuristic methods used to select relevant commonsense facts for downstream applications perform poorly, motivating the need for new methods that can predict contextually-relevant commonsense inferences.

Acknowledgements

We thank Deniz Bayazit, Beatriz Borges, and Mete Ismayilzada for helpful discussions. We also gratefully acknowledge the support of Innosuisse under PFFS-21-29, the EPFL Science Seed Fund, the EPFL Center for Imaging, Sony Group Corporation, and the Allen Institute for AI.

Limitations

Specific limitations to this work include the fact that our dataset focuses on short context windows.

¹⁴See Appendix G for data examples in ComFact.

¹⁵See Appendix F for more analysis on knowledge graph generalization of fact linkers.

¹⁶See Appendix H for more downstream application details.

However, commonsense inferences may connect concepts across longer time windows, which may affect how well models trained on our dataset scale to longer text snippets (as hinted by the lower transfer numbers when models trained on other data subsets are evaluated on MOVIE-ATOMIC). More broadly, due to the large number of knowledge graphs, narrative corpora, and pretrained models, this work cannot include an exhaustive coverage of this cross-section. Instead, we identify a diverse subset of these resources for our study, though our datasets and methods all use English as a primary language. Finally, some of the models in this work are based on large-scale language models, e.g., BERT and RoBERTa, which require considerable resources for inference. In the long run, if neural fact linkers are to be used for large numbers of data snippets (perhaps in online settings), models that can perform faster inference will be needed.

References

- Forough Arabshahi, Jennifer Lee, Antoine Bosselut, Yejin Choi, and Tom Mitchell. 2021. Conversational multi-hop reasoning with neural commonsense knowledge and symbolic logic rules. In *Proceedings of the Conference on Empirical Methods in Natural Language Processing (EMNLP)*.
- David Bamman, Brendan O'Connor, and Noah A Smith. 2013. Learning latent personas of film characters. In *Proceedings of the 51st Annual Meeting of the Association for Computational Linguistics (Volume 1: Long Papers)*, pages 352–361.
- Satanjeev Banerjee and Alon Lavie. 2005. Meteor: An automatic metric for mt evaluation with improved correlation with human judgments. In *Proceedings* of the acl workshop on intrinsic and extrinsic evaluation measures for machine translation and/or summarization, pages 65–72.
- Lisa Bauer, Yicheng Wang, and Mohit Bansal. 2018. Commonsense for generative multi-hop question answering tasks. In *EMNLP*.
- Antoine Bosselut, Ronan Le Bras, and Yejin Choi. 2021. Dynamic neuro-symbolic knowledge graph construction for zero-shot commonsense question answering. In *Proceedings of the 35th AAAI Conference on Artificial Intelligence (AAAI)*.
- Antoine Bosselut, Hannah Rashkin, Maarten Sap, Chaitanya Malaviya, Asli Celikyilmaz, and Yejin Choi. 2019. Comet: Commonsense transformers for automatic knowledge graph construction. In *Proceedings of the 57th Annual Meeting of the Association for Computational Linguistics*, pages 4762–4779.

- Jacob Cohen. 1960. A coefficient of agreement for nominal scales. *Educational and psychological measurement*, 20(1):37–46.
- Leyang Cui, Yu Wu, Shujie Liu, Yue Zhang, and Ming Zhou. 2020. Mutual: A dataset for multi-turn dialogue reasoning. In *Proceedings of the 58th Annual Meeting of the Association for Computational Linguistics*, pages 1406–1416.
- Jeff Da, Ronan Le Bras, Ximing Lu, Yejin Choi, and Antoine Bosselut. 2021. Analyzing commonsense emergence in few-shot knowledge models. In *Proceedings of the Conference on Automated Knowledge Base Construction (AKBC)*.
- Ernest Davis and Gary Marcus. 2015. Commonsense reasoning and commonsense knowledge in artificial intelligence. *Communications of the ACM*, 58(9):92–103.
- Jacob Devlin, Ming-Wei Chang, Kenton Lee, and Kristina Toutanova. 2019. Bert: Pre-training of deep bidirectional transformers for language understanding. In *Proceedings of the 2019 Conference of the North American Chapter of the Association for Computational Linguistics: Human Language Technologies, Volume 1 (Long and Short Papers)*, pages 4171–4186.
- Yanlin Feng, Xinyue Chen, Bill Yuchen Lin, Peifeng Wang, Jun Yan, and Xiang Ren. 2020. Scalable multi-hop relational reasoning for knowledge-aware question answering. In *Proceedings of the 2020 Conference on Empirical Methods in Natural Language Processing (EMNLP)*, pages 1295–1309.
- Amit Gajbhiye, Noura Al Moubayed, and Steven Bradley. 2021. Exbert: An external knowledge enhanced bert for natural language inference. In *International Conference on Artificial Neural Networks*, pages 460–472. Springer.
- Jian Guan, Fei Huang, Zhihao Zhao, Xiaoyan Zhu, and Minlie Huang. 2020. A knowledge-enhanced pretraining model for commonsense story generation. *Transactions of the Association for Computational Linguistics*, 8:93–108.
- Jian Guan, Yansen Wang, and Minlie Huang. 2019. Story ending generation with incremental encoding and commonsense knowledge. In *Proceedings of the AAAI Conference on Artificial Intelligence*, volume 33, pages 6473–6480.
- Pengcheng He, Xiaodong Liu, Jianfeng Gao, and Weizhu Chen. 2020. Deberta: Decoding-enhanced bert with disentangled attention. In *International Conference on Learning Representations*.
- Canming Huang, Weinan He, and Yongmei Liu. 2021. Improving unsupervised commonsense reasoning using knowledge-enabled natural language inference. In *Findings of the Association for Computational Linguistics: EMNLP 2021*, pages 4875–4885.

- Jena D Hwang, Chandra Bhagavatula, Ronan Le Bras, Jeff Da, Keisuke Sakaguchi, Antoine Bosselut, and Yejin Choi. 2021. (comet-) atomic 2020: On symbolic and neural commonsense knowledge graphs. In Proceedings of the AAAI Conference on Artificial Intelligence, volume 35, pages 6384–6392.
- Haozhe Ji, Pei Ke, Shaohan Huang, Furu Wei, Xiaoyan Zhu, and Minlie Huang. 2020. Language generation with multi-hop reasoning on commonsense knowledge graph. In *Proceedings of the 2020 Conference on Empirical Methods in Natural Language Processing (EMNLP)*, pages 725–736.
- Liwei Jiang, Antoine Bosselut, Chandra Bhagavatula, and Yejin Choi. 2021. "I'm not mad": Commonsense implications of negation and contradiction. In Proceedings of the 2021 Conference of the North American Chapter of the Association for Computational Linguistics: Human Language Technologies, pages 4380–4397, Online. Association for Computational Linguistics.
- Diederik P Kingma and Jimmy Ba. 2014. Adam: A method for stochastic optimization. *arXiv preprint arXiv:1412.6980*.
- Ryan Kiros, Yukun Zhu, Russ R Salakhutdinov, Richard Zemel, Raquel Urtasun, Antonio Torralba, and Sanja Fidler. 2015. Skip-thought vectors. *Advances in neural information processing systems*, 28.
- Keshav Kolluru, Martín Rezk, Pat Verga, William Cohen, and Partha Pratim Talukdar. 2021. Multilingual fact linking. *ArXiv*, abs/2109.14364.
- Jens Lehmann, Robert Isele, Max Jakob, Anja Jentzsch, Dimitris Kontokostas, Pablo N Mendes, Sebastian Hellmann, Mohamed Morsey, Patrick Van Kleef, Sören Auer, et al. 2015. Dbpedia–a large-scale, multilingual knowledge base extracted from wikipedia. *Semantic web*, 6(2):167–195.
- Douglas B. Lenat. 1995. Cyc: a large-scale investment in knowledge infrastructure. *Commun. ACM*, 38:32–38.
- Jiwei Li, Michel Galley, Chris Brockett, Jianfeng Gao, and William B Dolan. 2016. A diversity-promoting objective function for neural conversation models. In *Proceedings of the 2016 Conference of the North American Chapter of the Association for Computational Linguistics: Human Language Technologies*, pages 110–119.
- Bill Yuchen Lin, Xinyue Chen, Jamin Chen, and Xiang Ren. 2019. Kagnet: Knowledge-aware graph networks for commonsense reasoning. In *Proceedings of the 2019 Conference on Empirical Methods in Natural Language Processing and the 9th International Joint Conference on Natural Language Processing (EMNLP-IJCNLP)*, pages 2829–2839.
- Bill Yuchen Lin, Wangchunshu Zhou, Ming Shen, Pei Zhou, Chandra Bhagavatula, Yejin Choi, and Xiang

- Ren. 2020. Commongen: A constrained text generation challenge for generative commonsense reasoning. In *Findings of the Association for Computational Linguistics: EMNLP 2020*, pages 1823–1840.
- Chin-Yew Lin. 2004. Rouge: A package for automatic evaluation of summaries. In *Text summarization branches out*, pages 74–81.
- Xiao Ling, Sameer Singh, and Daniel S. Weld. 2015. Design challenges for entity linking. *Transactions of the Association for Computational Linguistics*, 3:315–328.
- Hugo Liu and Push Singh. 2004. Conceptnet—a practical commonsense reasoning tool-kit. BT technology journal, 22(4):211–226.
- Yinhan Liu, Myle Ott, Naman Goyal, Jingfei Du, Mandar Joshi, Danqi Chen, Omer Levy, Mike Lewis, Luke Zettlemoyer, and Veselin Stoyanov. 2019. Roberta: A robustly optimized bert pretraining approach. arXiv preprint arXiv:1907.11692.
- Todor Mihaylov and Anette Frank. 2018. Knowledgeable reader: Enhancing cloze-style reading comprehension with external commonsense knowledge. In Proceedings of the 56th Annual Meeting of the Association for Computational Linguistics (Volume 1: Long Papers), pages 821–832, Melbourne, Australia. Association for Computational Linguistics.
- George A Miller. 1995. Wordnet: a lexical database for english. *Communications of the ACM*, 38(11):39–41.
- Nasrin Mostafazadeh, Nathanael Chambers, Xiaodong He, Devi Parikh, Dhruv Batra, Lucy Vanderwende, Pushmeet Kohli, and James Allen. 2016. A corpus and cloze evaluation for deeper understanding of commonsense stories. In *Proceedings of the 2016 Conference of the North American Chapter of the Association for Computational Linguistics: Human Language Technologies*, pages 839–849.
- Kishore Papineni, Salim Roukos, Todd Ward, and Wei-Jing Zhu. 2002. Bleu: a method for automatic evaluation of machine translation. In *Proceedings of the* 40th annual meeting of the Association for Computational Linguistics, pages 311–318.
- Ellie Pavlick and Tom Kwiatkowski. 2019. Inherent disagreements in human textual inferences. *Transactions of the Association for Computational Linguistics*, 7:677–694.
- Xiangyu Peng, Siyan Li, Sarah Wiegreffe, and Mark Riedl. 2021a. Inferring the reader: Guiding automated story generation with commonsense reasoning. arXiv preprint arXiv:2105.01311.
- Xiangyu Peng, Kaige Xie, Amal Alabdulkarim, Harshith Kayam, Samihan Dani, and Mark O Riedl. 2021b. Guiding neural story generation with reader models. *arXiv preprint arXiv:2112.08596*.

- Jeffrey Pennington, Richard Socher, and Christopher D Manning. 2014. Glove: Global vectors for word representation. In *Proceedings of the 2014 conference* on empirical methods in natural language processing (EMNLP), pages 1532–1543.
- Mrigank Raman, Siddhant Agarwal, Peifeng Wang, Aaron Chan, Hansen Wang, Sungchul Kim, Ryan A. Rossi, Handong Zhao, Nedim Lipka, and Xiang Ren. 2021. Learning to deceive knowledge graph augmented models via targeted perturbation. *ArXiv*, abs/2010.12872.
- Hannah Rashkin, Eric Michael Smith, Margaret Li, and Y-Lan Boureau. 2019. Towards empathetic opendomain conversation models: A new benchmark and dataset. In *Proceedings of the 57th Annual Meet*ing of the Association for Computational Linguistics, pages 5370–5381.
- Nils Reimers and Iryna Gurevych. 2019. Sentencebert: Sentence embeddings using siamese bertnetworks. In *Proceedings of the 2019 Conference on Empirical Methods in Natural Language Processing and the 9th International Joint Conference on Natural Language Processing (EMNLP-IJCNLP)*, pages 3982–3992.
- Sahand Sabour, Chujie Zheng, and Minlie Huang. 2022. Cem: Commonsense-aware empathetic response generation. In *Proceedings of the AAAI Conference on Artificial Intelligence*, volume 36, pages 11229–11237.
- Victor Sanh, Lysandre Debut, Julien Chaumond, and Thomas Wolf. 2019. Distilbert, a distilled version of bert: smaller, faster, cheaper and lighter. *arXiv* preprint arXiv:1910.01108.
- Maarten Sap, Ronan Le Bras, Emily Allaway, Chandra Bhagavatula, Nicholas Lourie, Hannah Rashkin, Brendan Roof, Noah A Smith, and Yejin Choi. 2019a. Atomic: An atlas of machine commonsense for if-then reasoning. In *Proceedings of the AAAI Conference on Artificial Intelligence*, volume 33, pages 3027–3035.
- Maarten Sap, Hannah Rashkin, Derek Chen, Ronan Le Bras, and Yejin Choi. 2019b. Social iqa: Commonsense reasoning about social interactions. In Proceedings of the 2019 Conference on Empirical Methods in Natural Language Processing and the 9th International Joint Conference on Natural Language Processing (EMNLP-IJCNLP), pages 4463–4473.
- Push Singh, Thomas Lin, Erik T Mueller, Grace Lim, Travell Perkins, and Wan Li Zhu. 2002. Open mind common sense: Knowledge acquisition from the general public. In *OTM Confederated International Conferences'' On the Move to Meaningful Internet Systems''*, pages 1223–1237. Springer.
- Robyn Speer, Joshua Chin, and Catherine Havasi. 2017. Conceptnet 5.5: An open multilingual graph of general knowledge. In *Proceedings of the AAAI Conference on Artificial Intelligence*, volume 31.

- Fabian M. Suchanek, Gjergji Kasneci, and Gerhard Weikum. 2007. Yago: a core of semantic knowledge. In *WWW '07*.
- Alon Talmor, Jonathan Herzig, Nicholas Lourie, and Jonathan Berant. 2019. Commonsenseqa: A question answering challenge targeting commonsense knowledge. In *Proceedings of the 2019 Conference of the North American Chapter of the Association for Computational Linguistics: Human Language Technologies, Volume 1 (Long and Short Papers)*, pages 4149–4158.
- Quan Tu, Yanran Li, Jianwei Cui, Bin Wang, Ji-Rong Wen, and Rui Yan. 2022. Misc: A mixed strategy-aware model integrating comet for emotional support conversation. *arXiv preprint arXiv:2203.13560*.
- Ramakrishna Vedantam, C Lawrence Zitnick, and Devi Parikh. 2015. Cider: Consensus-based image description evaluation. In *Proceedings of the IEEE conference on computer vision and pattern recognition*, pages 4566–4575.
- Kuan Wang, Yuyu Zhang, Diyi Yang, Le Song, and Tao Qin. 2021. Gnn is a counter? revisiting gnn for question answering. *ArXiv*, abs/2110.03192.
- Xiaoyan Wang, Pavan Kapanipathi, Ryan Musa, Mo Yu, Kartik Talamadupula, Ibrahim Abdelaziz, Maria Chang, Achille Fokoue, Bassem Makni, Nicholas Mattei, et al. 2019. Improving natural language inference using external knowledge in the science questions domain. In *Proceedings of the AAAI Conference on Artificial Intelligence*, volume 33, pages 7208–7215.
- Dirk Weissenborn, Tom'avs Kovcisk'y, and Chris Dyer. 2018. Dynamic integration of background knowledge in neural nlu systems. *arXiv: Computation and Language*.
- Peter West, Chandra Bhagavatula, Jack Hessel, Jena D Hwang, Liwei Jiang, Ronan Le Bras, Ximing Lu, Sean Welleck, and Yejin Choi. 2022. Symbolic knowledge distillation: from general language models to commonsense models. In *Proceedings of the 2022 Conference of the North American Chapter of the Association for Computational Linguistics: Human Language Technologies*.
- Sixing Wu, Ying Li, Dawei Zhang, Yang Zhou, and Zhonghai Wu. 2020. Diverse and informative dialogue generation with context-specific commonsense knowledge awareness. In *Proceedings of the 58th annual meeting of the association for computational linguistics*, pages 5811–5820.
- Michihiro Yasunaga, Hongyu Ren, Antoine Bosselut, Percy Liang, and Jure Leskovec. 2021. Qa-gnn: Reasoning with language models and knowledge graphs for question answering. In *Proceedings of the 2021 Conference of the North American Chapter of the Association for Computational Linguistics: Human Language Technologies*, pages 535–546.

Zhi-Xiu Ye, Qian Chen, Wen Wang, and Zhen-Hua Ling. 2019. Align, mask and select: A simple method for incorporating commonsense knowledge into language representation models. *arXiv preprint arXiv:1908.06725*.

Da Yin, Li Dong, Hao Cheng, Xiaodong Liu, Kai-Wei Chang, Furu Wei, and Jianfeng Gao. 2022. A survey of knowledge-intensive nlp with pre-trained language models. *arXiv preprint arXiv:2202.08772*.

Saizheng Zhang, Emily Dinan, Jack Urbanek, Arthur Szlam, Douwe Kiela, and Jason Weston. 2018. Personalizing dialogue agents: I have a dog, do you have pets too? In *Proceedings of the 56th Annual Meeting of the Association for Computational Linguistics (Volume 1: Long Papers)*, pages 2204–2213.

Xikun Zhang, Antoine Bosselut, Michihiro Yasunaga, Hongyu Ren, Percy Liang, Christopher D. Manning, and Jure Leskovec. 2022. Greaselm: Graph reasoning enhanced language models for question answering. In *Proceedings of the 10th International Conference for Learning Representations (ICLR)*.

Hao Zhou, Tom Young, Minlie Huang, Haizhou Zhao, Jingfang Xu, and Xiaoyan Zhu. 2018. Commonsense knowledge aware conversation generation with graph attention. In *Proceedings of the 27th International Joint Conference on Artificial Intelligence*, pages 4623–4629.

Pei Zhou, Karthik Gopalakrishnan, Behnam Hedayatnia, Seokhwan Kim, Jay Pujara, Xiang Ren, Yang Liu, and Dilek Hakkani-Tur. 2022. Think before you speak: Explicitly generating implicit commonsense knowledge for response generation. In *Proceedings of the 60th Annual Meeting of the Association for Computational Linguistics (Volume 1: Long Papers)*, pages 1237–1252.

A Data Collection Details

Dataset Selection The narrative contexts in *ComFact* are sampled from four stylistically diverse dialogue and storytelling datasets. Specifically, PERSONA-CHAT (Zhang et al., 2018) contains a rich amount of consistent chit-chat dialogues crowdsourced with additional persona profiles. Mu-Tual (Cui et al., 2020) contains more reasoning-focused dialogues from English listening comprehension exams. ROCStories (Mostafazadeh et al., 2016) and the CMU Movie Summary Corpus (Bamman et al., 2013) are commonly used storytelling datasets. All above datasets involve elaborate contextual inference and understanding.

For Persona-Chat, MuTual and ROCStories, we sample dialogues or stories which (potentially) involve the richest commonsense knowledge. In

particular, we conduct fact candidate linking (as described in Sec. 3.2) on all dialogues and stories in these datasets, and then select the dialogues and stories that have the most fact candidates. For the CMU Movie Summary Corpus, we sample movie summaries that belong to the genre of *slice of life story*, *childhood drama*, *children's* and/or *family*, which are supposed to involve more commonsense inferences, and meanwhile remove movie summaries that also belong to non-commonsensical genres, *e.g.*, *fantasy*, *supernatural*, *mystery*, etc. The total number of our sampled dialogues/stories, statements, and linked head entities and fact candidates are summarized in Table 8.

Knowledge Graph We use ATOMIC $_{20}^{20}$ (Hwang et al., 2021) as the commonsense knowledge graph for building $Com\mathcal{F}act$. This advanced knowledge graph contains 1.33M everyday inferential facts covering a rich variety of complex entities, where 0.21M facts are about physical objects, 0.20M facts are centered on daily events, and other 0.92M facts involve social interactions.

Crowdsourcing Details We also conduct worker qualifications for our crowdsourcing relevance judgements described in Sec. 3.3. Specifically, for head entity validation, we test workers with 5 narrative contexts, each with 4 linked head entities, and choose workers who can annotate 19 or more (i.e., $\geq 95\%$) head entities reasonably. For fact candidate validation, we still test workers with 5 narrative contexts, each with 4 linked fact candidates, and choose workers who can annotate 18 or more $(i.e., \geq 90\%)$ fact candidates reasonably. The number of workers that we choose as qualified for head entity and fact candidate validation are 54 and 106, respectively. For PERSONA-ATOMIC, MUTUAL-ATOMIC and ROC-ATOMIC, we pay each worker \$1.20 for every 60 annotations in the head entity validation, and \$1.00, \$1.60 and \$2.00 for every 60 annotations in the three rounds of fact candidate validation, respectively. For MOVIE-ATOMIC, which involves more complex narratives, we pay each worker \$1.80 for every 60 annotations in the head entity validation, and \$1.50, \$2.50 and \$3.50 for every 60 annotations in the three rounds of fact candidate validation, respectively. The average hourly wage for each worker is about \$25.00.

Statistic	PERSONA-ATOMIC	MUTUAL-ATOMIC	Roc-Atomic	MOVIE-ATOMIC
Dialogue/Story Samples	123	237	328	81
Statements	1740	1554	1640	1476
Linked Head Entities	17421	13088	17553	20051
Linked Fact Candidates	72003	53120	81928	86083

Table 8: Number of sampled contexts and linked fact candidates on the four data portions of ComFact. The context window size is set to 5 where past context $U_{< t} = [U_{t-2}, U_{t-1}]$ and future context $U_{> t} = [U_{t+1}, U_{t+2}]$.

Method	PE	ERSONA-	-Атомі	IC	MUTUAL-ATOMIC			С		Roc-A	гоміс		MOVIE-ATOMIC			
	RFC	RHC	IRR	κ	RFC	RHC	IRR	κ	RFC	RHC	IRR	κ	RFC	RHC	IRR	κ
Explicit	5652 54%	1846 18%	2963 28%	0.62	2233 42%	1692 32%	1393 26%	0.38	5172 55%	2143 23%	2038 22%	0.48	6932 55%	2853 22%	2892 23%	0.50
Implicit	900 13%	1066 15%	4994 72%	0.53	1281 17%	1697 22%	4792 61%	0.45	2530 31%	1587 19%	4083 50%	0.59	1481 20%	1326 18%	4567 62%	0.56
Both	6552 38%	2912 17%	7957 46%	0.66	3514 27%	3389 26%	6185 47%	0.47	7702 44%	3730 21%	6121 35%	0.57	8413 42%	4179 21%	7459 37%	0.58

Table 9: Relevance validation results of head entities with respect to different fact candidate linking methods. "RFC", "RHC" and "IRR" denote relevant with full confidence, relevant with half confidence and irrelevant, respectively. κ denotes the Cohen's κ .

B Data Statistics Details

Table 9 shows stratified statistics of the crowdsourced head entity relevance annotations for the different candidate linking methods described in Sec. 3.2 (i.e., explicit pattern matching, implicit embedding matching). For contextual relevance, we draw similar conclusions as the statistics of fact relevance annotations described in Sec. 4. While in terms of implicitness, different from the statistics of fact relevance annotations, we find that implicit head entities retrieved using embedding similarity are less likely to be relevant to the context than pattern-matched head entities. This shows that implicitly related head entities are more difficult to be retrieved than the explicitly related head entities. We also observe that relevance validation on head entities has overall lower Cohen's κ than that of fact candidates shown in Table 1. This indicates that linked head entities contain more relevance controversy compared to their fact candidates, since a head node is more vague than the whole fact it relates to, which provides less information that increases the ambiguity in relevance. Besides, the Cohen's κ ranking of explicit and implicit (and both) methods in head entity linking seems to change randomly across different data portions in ComFact. This implies that the difference of ambiguity between explicit and implicit linking narrows down as the linked object becomes simpler (i.e., from a whole fact triple to a head node in it).

We also investigate the coverage of *always* and *sometimes relevant* facts in ComFact on the rela-

tions of $ATOMIC_{20}^{20}$ knowledge graph. The statistical results are shown in Table 10, where different $ATOMIC_{20}^{20}$ relations are associated with different commonsense knowledge types. Besides the simplest knowledge of ObjectUse, we find that social interaction of "PersonX" (xNeed, xWant, xIntent, xReact, xEffect and xAttr) occupy a large proportion of relevant facts. And in general, more than half of the relevant facts are beyond simple physical knowledge, which involve more complicated daily events or social interactions. This shows that context inference and understanding widely involve complicated daily events and social knowledge, which are difficult to be retrieved by simple heuristics. This reveals the necessity of improving commonsense fact linking methods in NLP systems.

C Experimental Details

Table 11 shows our split of training, development and testing sets on the four data portions of ComFact. Note that the total number of labeled fact candidates does not match up with Table 1 because we remove at odds facts and include facts of irrelevant head entities which are not validated in crowdsourcing.

For the fact linker based on two-layer bidirectional LSTM, we use GloVe (Pennington et al., 2014) to initialize the embedding matrix, and set embedding size, hidden size and vocabulary size as 300, 300 and 10000, respectively. The LSTM encoder is combined with an MLP classifier on top of the output hidden state concate-

Туре	Relation	PERSON	A-ATOMIC	MUTUA	L-ATOMIC	Roc-A	Атоміс	MOVIE	-Атоміс
турс	Relation	Count	Percent	Count	Percent	Count	Percent	Count	Percent
	ObjectUse	3641	32.2%	4567	40.8%	4747	28.7%	3257	26.2%
	HasProperty	834	7.4%	484	4.3%	435	2.6%	535	4.3%
	CapableOf	424	3.7%	299	2.7%	391	2.4%	614	4.9%
Dl!1	AtLocation	394	3.5%	634	5.7%	375	2.3%	503	4.0%
Physical	MadeUpOf	238	2.1%	336	3.0%	131	0.8%	200	1.6%
	Desires	34	0.3%	16	0.1%	8	0.05%	31	0.2%
	NotDesires	32	0.3%	16	0.1%	5	0.03%	62	0.5%
	Total	5597	49.5%	6352	56.7%	6092	36.8%	5202	41.8%
	HasSubEvent	680	6.0%	530	4.7%	629	3.8%	374	3.0%
	HinderedBy	245	2.2%	184	1.6%	498	3.0%	358	2.9%
	xReason	72	0.6%	28	0.2%	35	0.2%	20	0.2%
Event	Causes	29	0.3%	24	0.2%	36	0.2%	75	0.6%
Event	isFilledBy	26	0.2%	25	0.2%	43	0.3%	29	0.2%
	isBefore	21	0.2%	39	0.3%	109	0.7%	94	0.8%
	isAfter	14	0.1%	27	0.2%	113	0.7%	98	0.8%
	Total	1087	9.6%	857	7.6%	1463	8.8%	1048	8.4%
	xNeed	1470	13.0%	1306	11.7%	2883	17.4%	1280	10.3%
	xWant	973	8.6%	766	6.8%	1982	12.0%	1143	9.2%
	xIntent	876	7.7%	538	4.8%	1560	9.4%	764	6.1%
	xReact	368	3.3%	253	2.3%	411	2.5%	425	3.4%
Social	xEffect	361	3.2%	329	2.9%	951	5.7%	912	7.3%
Social	xAttr	352	3.1%	360	3.2%	369	2.2%	512	4.1%
	oWant	111	1.0%	258	2.3%	430	2.6%	440	3.5%
	oEffect	64	0.6%	102	0.9%	287	1.7%	474	3.8%
	oReact	56	0.5%	83	0.7%	136	0.8%	252	2.0%
	Total	4631	40.9%	3995	35.7%	9009	54.4%	6202	49.8%
Total		11315	100.0%	11204	100.0%	16564	100.0%	12452	100.0%

Table 10: ATOMIC₂₀²⁰ relation coverage of relevant facts in ComFact.

Snlit	Split PERSONA-ATOMIC					MUTUAL-ATOMIC				Roc-A	ТОМІС		MOVIE-ATOMIC			
Spire	# N/D	# S/U	# HE	# FC	# N/D	# S/U	# HE	# FC	# N/D	# S/U	# HE	# FC	# N/D	# S/U	# HE	# FC
Train	90	1296	12789	49526	170	1147	9613	33968	235	1175	12520	53045	58	1047	14205	52690
Valid	15	194	1985	7912	33	230	1778	5896	46	230	2434	10403	11	177	2481	9307
Test	18	250	2647	9758	34	177	1697	6328	47	235	2599	10854	12	252	3365	11646
Total	123	1740	17421	67196	237	1554	13088	46192	328	1640	17553	74302	81	1476	20051	73643

Table 11: Split of narratives or dialogues (N/D) on the four data portions of ComFact, with their contained number of statements or utterances (S/U), labeled head entities (HE) and labeled fact candidates (FC).

nation of the start token "<bos>" and the end token "<eos>", where the MLP inner layer size is set as 1200. We set dropout rate as 0.5 and use Adam optimizer (Kingma and Ba, 2014) with a learning rate of $2e^{-4}$, which is selected via grid search from $\{5e^{-5}, 1e^{-4}, 2e^{-4}, 5e^{-4}, 1e^{-3}\}$. For the fact linkers based on pretrained language models, we use the default model settings on Hugging Face¹⁷. All pretrained language models are combined with a linear classifier on top of the output hidden states of the start token ("[CLS]" for BERT and DistilBERT, "<s>" for RoBERTa). Adam optimizer is still used and the learning rates are set as $2e^{-6}$ for DistilBERT, BERT (base) and RoBERTa (base), and $5e^{-7}$ for BERT (large) and RoBERTa (large), selecting via grid search from $\{1e^{-7}, 2e^{-7}, 5e^{-7}, 1e^{-6}, 2e^{-6}, 5e^{-6}, 1e^{-5}\}.$ All

models are trained using binary cross entropy loss.

On each data portion of ComFact, we train each fact linker for 20 epochs and test the performance of the fact linker from the epoch where it achieves the best F1 score on the validation set. The training and evaluation batch sizes are both set as 8 for LSTM, DistilBERT, BERT (base) and RoBERTa (base), and 2 for BERT (large) and RoBERTa (large). Model training and evaluation is performed on four NVIDIA TITAN X Pascal GPUs.

Recall Measurement Finally, we note that our F1 scores depend on a faithful measurement of recall. This measurement poses a recurring challenge in open-ended retrieval tasks as measuring recall requires approximating of the "true" number of relevant facts to a narrative context using a suitable gold set of facts. In our case, the full $ATOMIC_{20}^{20}$ KG would be the most expansive candidate set, but

¹⁷https://huggingface.co

Heuristic (explicit)	Context	Model	Setting	F	PERSONA-A	гоміс			Roc-Ato	MIC	
Heuristic (implicit) Heuristi	Context	Model	Setting	Accuracy	Precision	Recall	F1	Accuracy	Precision	Recall	F1
Heuristic Head Linking		Heuristic (explicit)		0.451	0.247	0.779	0.375			0.616	0.364
Heuristic 0.600 0.334 0.899 0.487 0.537 0.537 0.326 0.936 0.458 LSTM direct 0.805 0.549 0.413 0.471 0.761 0.450 0.464 0.457 pipeline 0.796 0.523 0.404 0.456 0.745 0.479 0.386 0.428 DistilBERT direct 0.840 0.617 0.656 0.626 0.811 0.584 0.633 0.669 pipeline 0.834 0.615 0.568 0.591 0.791 0.540 0.657 0.593 BERT (base) direct 0.859 0.672 0.647 0.659 0.841 0.646 0.693 0.669 pipeline 0.855 0.668 0.622 0.644 0.819 0.595 0.687 0.638 BERT (large) direct 0.859 0.670 0.650 0.660 0.848 0.653 0.732 0.699 pipeline 0.855 0.668 0.622 0.644 0.819 0.595 0.687 0.638 RoBERTa (base) direct 0.866 0.691 0.657 0.674 0.845 0.645 0.728 0.661 RoBERTa (large) direct 0.883 0.735 0.698 0.716 0.874 0.709 0.774 0.740 pipeline 0.874 0.706 0.690 0.698 0.861 0.673 0.776 0.721 DeBERTa (large) direct 0.869 0.702 0.664 0.682 0.871 0.699 0.781 0.731 DeBERTa (large) direct 0.885 0.743 0.693 0.717 0.884 0.637 0.793 0.706 DeBERTa (large) direct 0.889 0.702 0.664 0.682 0.871 0.699 0.781 0.731 DeBERTa (large) direct 0.888 0.691 0.702 0.664 0.682 0.871 0.699 0.781 0.735 DeBERTa (large) direct 0.888 0.691 0.702 0.664 0.682 0.871 DeBERTa (large) direct 0.889 0.704 0.683 0.661 0.672 0.848 0.637 0.793 0.706 DeBERTa (large) direct 0.888 0.691 0.702 0.664 0.682 0.871 0.699 0.781 0.731 DeBERTa (large) direct 0.888 0.691 0.702 0.664 0.682 0.871 0.699 0.781 0.730 0.706 DeBERTa (large) direct 0.888 0.691 0.691 0.692 0.884 0.691 0.693 0.700 0.702 0.704 0.704 DeBERTa (large) direct 0.881 0.615 0.369 0.461 0.766 0.491 0.365 0.419 DeBERTa (large) direct 0.882 0.606 0.600 0.616 0.791 0.537 0.703 0.609 DeBERTa (large) direct 0.882 0.606 0.600 0.616 0.791 0.537 0.703 0.609 DeBERTa (large) direct 0.882 0.606 0.600 0.616 0.791 0.537 0.703 0.609 DeBERTa (large) direct 0.882 0.606 0.600 0.616 0.791 0.537 0.703 0.609 DeBERTa (large) direct 0.882 0.606 0.600 0.600 0.600 0.600 0.600 0.600 0.600 0.600 0.600 0.600 0.600 0.600 0.600 0.600 0.600 0.600 0.600 0.600 0.600 0.600 0.600 0.600 0.600 0.600 0.600 0.600 0.60			none								
LSTM			попе								
DistilBERT		Head Linking		0.600	0.334	0.899	0.487	0.537	0.326	0.936	0.484
DistilBERT		I STM		0.805	0.549	0.413	0.471	0.761		0.464	0.457
DistriBERT		LSTW	pipeline	0.796	0.523	0.404	0.456	0.745	0.479	0.386	0.428
BERT (base)		DictilDEDT				0.636					
BERT (base) pipeline 0.855 0.668 0.622 0.644 0.819 0.595 0.687 0.638		DISUIDERI	pipeline	0.834	0.615	0.568	0.591	0.791	0.540	0.657	0.593
BERT (large) direct 0.855 0.666 0.650 0.666 0.848 0.653 0.732 0.690	17.	DEDT (hoss)	direct	0.859	0.672	0.647	0.659	0.841	0.646	0.693	0.669
RoBERTa (base) pipeline 0.856 0.673 0.620 0.645 0.828 0.606 0.728 0.661	$C \leq t$	BERT (base)	pipeline	0.855	0.668	0.622	0.644	0.819	0.595	0.687	0.638
RoBERTa (base)		DEDT (1)	direct	0.859	0.670	0.650	0.660	0.848	0.653	0.732	0.690
RoBERTa (large) pipeline 0.859 0.663 0.679 0.671 0.831 0.609 0.748 0.671 0.874 0.709 0.774 0.740 0.671 0.874 0.709 0.774 0.740 0.672 0.672 0.664 0.682 0.673 0.776 0.721 0.864 0.683 0.661 0.672 0.848 0.637 0.793 0.706 0.690 0.698 0.861 0.673 0.776 0.721 0.699 0.781 0.737 0.740 0.664 0.683 0.661 0.672 0.848 0.637 0.793 0.706 0.698 0.861 0.673 0.793 0.706 0.698 0.861 0.673 0.793 0.706 0.698 0.861 0.673 0.793 0.706 0.698 0.861 0.673 0.793 0.706 0.698 0.678 0.816 0.741 0.864 0.683 0.661 0.672 0.848 0.637 0.793 0.706 0.684 0.678 0.816 0.741 0.864 0.873 0.691 0.722 0.706 0.868 0.678 0.816 0.741 0.864 0.674 0.862 0.693 0.461 0.766 0.491 0.365 0.419 0.813 0.605 0.350 0.443 0.756 0.470 0.436 0.452 0.642 0.642 0.642 0.642 0.642 0.642 0.642 0.642 0.664 0.664 0.664 0.664 0.664 0.664 0.664 0.664 0.664 0.664 0.664 0.664 0.664 0.664 0.664 0.664 0.664 0.664 0.664 0.664 0.664 0.664 0.664 0.664 0.664 0.664 0.664 0.664 0.664 0.664 0.664 0.664 0.664 0.664 0.664 0.664 0.664 0.664 0.664 0.664 0.664 0.664 0.664 0.664 0.664 0.664 0.664 0.664 0.664 0.664 0.664 0.664 0.664 0.664 0.664 0.664 0.664 0.664 0.664 0.664 0.664 0.664 0.664 0.664 0.664 0.664 0.664 0.664 0.664 0.664 0.664 0.664 0.664 0.664 0.664 0.664 0.664 0.664 0.664 0.664 0.664 0.664 0.664 0.664 0.664 0.664 0.664 0.664 0.664 0.664 0.664 0.664 0.664 0.664 0.664 0.664 0.664 0.664 0.664 0.664 0.664 0.664 0.664 0.664 0.664 0.664 0.664 0.664 0.664 0.664 0.664 0.664 0.664 0.664 0.664 0.664 0.664 0.664 0.664 0.664 0.664 0.664 0.664 0.664 0.664 0.664 0.664 0.664 0.664 0.664 0.664 0.664		BERT (large)	pipeline	0.856	0.673	0.620	0.645	0.828	0.606	0.728	0.661
RoBERTa (large)		D. DEDE (I	direct	0.866	0.691	0.657	0.674	0.845	0.645	0.734	0.687
DeBERTa (large) pipeline 0.874 0.706 0.690 0.698 0.861 0.673 0.776 0.721		Roberta (base)	pipeline	0.859	0.663	0.679	0.671	0.831	0.609	0.748	0.671
DeBERTa (large) pipeline 0.874 0.706 0.690 0.698 0.861 0.673 0.776 0.721			direct	0.883	0.735	0.698	0.716	0.874	0.709	0.774	0.740
DeBERTa (base) pipeline 0.864 0.683 0.661 0.672 0.848 0.637 0.793 0.706		RoBERTa (large)	pipeline	0.874	0.706	0.690	0.698	0.861	0.673	0.776	0.721
DeBERTa (base) pipeline 0.864 0.683 0.661 0.672 0.848 0.637 0.793 0.706			direct	0.869	0.702	0.664	0.682	0.871	0.699	0.781	0.737
Head Linking none 0.873 0.691 0.722 0.706 0.868 0.678 0.816 0.741		DeBERTa (base)									
Head Linking none 0.873 0.691 0.722 0.706 0.868 0.678 0.816 0.741			direct	0.885	0.743	0.693	0.717	0.884	0.725	0.806	0.763
$C_t = \begin{bmatrix} \text{LSTM} & \frac{\text{direct}}{\text{pipeline}} & 0.818 & 0.615 & 0.369 & 0.461 & 0.766 & 0.491 & 0.365 & 0.419 \\ \text{pipeline} & 0.813 & 0.605 & 0.350 & 0.443 & 0.756 & 0.470 & 0.436 & 0.452 \\ \hline DistilBERT & \frac{\text{direct}}{\text{pipeline}} & 0.844 & 0.630 & 0.627 & 0.628 & 0.808 & 0.572 & 0.668 & 0.616 \\ \text{pipeline} & 0.842 & 0.633 & 0.600 & 0.616 & 0.791 & 0.537 & 0.703 & 0.609 \\ \hline BERT (base) & \frac{\text{direct}}{\text{pipeline}} & 0.862 & 0.682 & 0.651 & 0.666 & 0.845 & 0.650 & 0.716 & 0.681 \\ \text{pipeline} & 0.853 & 0.661 & 0.624 & 0.642 & 0.823 & 0.596 & 0.724 & 0.654 \\ \hline BERT (large) & \frac{\text{direct}}{\text{pipeline}} & 0.869 & 0.704 & 0.657 & 0.680 & 0.855 & 0.667 & 0.743 & 0.703 \\ \text{pipeline} & 0.854 & 0.666 & 0.622 & 0.643 & 0.833 & 0.610 & 0.767 & 0.680 \\ \hline RoBERTa (base) & \frac{\text{direct}}{\text{pipeline}} & 0.862 & 0.670 & 0.682 & 0.676 & 0.839 & 0.627 & 0.750 & 0.683 \\ \hline RoBERTa (large) & \frac{\text{direct}}{\text{pipeline}} & 0.882 & 0.721 & 0.720 & 0.721 & 0.879 & 0.720 & 0.779 & 0.748 \\ \hline DeBERTa (base) & \frac{\text{direct}}{\text{pipeline}} & 0.871 & 0.701 & 0.676 & 0.688 & 0.859 & 0.661 & 0.799 & 0.723 \\ \hline DeBERTa (base) & \frac{\text{direct}}{\text{pipeline}} & 0.864 & 0.683 & 0.660 & 0.671 & 0.884 & 0.717 & 0.826 & 0.768 \\ \hline DeBERTa (large) & \frac{\text{direct}}{\text{pipeline}} & 0.864 & 0.683 & 0.660 & 0.671 & 0.884 & 0.717 & 0.826 & 0.768 \\ \hline DeBERTa (large) & \frac{\text{direct}}{\text{pipeline}} & 0.884 & 0.734 & 0.707 & 0.720 & 0.884 & 0.717 & 0.826 & 0.768 \\ \hline DeBERTa (large) & \frac{\text{direct}}{\text{pipeline}} & 0.884 & 0.734 & 0.707 & 0.720 & 0.884 & 0.717 & 0.826 & 0.768 \\ \hline DeBERTa (large) & \frac{\text{direct}}{\text{direct}} & 0.884 & 0.734 & 0.707 & 0.720 & 0.884 & 0.717 & 0.826 & 0.768 \\ \hline DeBERTa (large) & \frac{\text{direct}}{\text{direct}} & 0.884 & 0.734 & 0.707 & 0.720 & 0.884 & 0.717 & 0.826 & 0.768 \\ \hline DeBERTa (large) & \frac{\text{direct}}{\text{direct}} & 0.884 & 0.734 & 0.707 & 0.720 & 0.884 & 0.717 & 0.826 & 0.768 \\ \hline DeBERTa (large) & \frac{\text{direct}}{\text{direct}} & 0.884 & 0.734 & 0.707 & 0.720 & 0.884 & 0.717 & 0.826 & 0.768 \\ \hline DeBERTa (large) & \frac{\text{direct}}{\text{direct}} & 0.884 & 0.734 & 0.707 & 0.720 &$		DeBERTa (large)									
$C_t = \begin{array}{ c c c c c c c c c c c c c c c c c c c$		Head Linking	none	0.595	0.330	0.892	0.482	0.543	0.328	0.931	0.485
$C_t = \begin{bmatrix} \text{pipeline} & 0.813 & 0.605 & 0.350 & 0.443 & 0.756 & 0.470 & 0.436 & 0.452 \\ \text{DistilBERT} & \frac{\text{direct}}{\text{pipeline}} & 0.844 & 0.630 & 0.627 & 0.628 & 0.808 & 0.572 & 0.668 & 0.616 \\ \text{pipeline} & 0.842 & 0.633 & 0.600 & 0.616 & 0.791 & 0.537 & 0.703 & 0.609 \\ \text{BERT (base)} & \frac{\text{direct}}{\text{pipeline}} & 0.862 & 0.682 & 0.651 & 0.666 & 0.845 & 0.650 & 0.716 & 0.681 \\ \text{pipeline} & 0.853 & 0.661 & 0.624 & 0.642 & 0.823 & 0.596 & 0.724 & 0.654 \\ \text{BERT (large)} & \frac{\text{direct}}{\text{pipeline}} & 0.869 & 0.704 & 0.657 & 0.680 & 0.855 & 0.667 & 0.743 & 0.703 \\ \text{pipeline} & 0.854 & 0.666 & 0.622 & 0.643 & 0.833 & 0.610 & 0.767 & 0.680 \\ \text{RoBERTa (base)} & \frac{\text{direct}}{\text{pipeline}} & 0.862 & 0.670 & 0.682 & 0.676 & 0.839 & 0.627 & 0.750 & 0.683 \\ \text{RoBERTa (large)} & \frac{\text{direct}}{\text{pipeline}} & 0.882 & 0.721 & 0.720 & 0.721 & 0.879 & 0.720 & 0.779 & 0.748 \\ \text{pipeline} & 0.874 & 0.716 & 0.691 & 0.703 & 0.867 & 0.687 & 0.781 & 0.731 \\ \text{DeBERTa (base)} & \frac{\text{direct}}{\text{pipeline}} & 0.871 & 0.701 & 0.676 & 0.688 & 0.859 & 0.661 & 0.799 & 0.723 \\ \text{DeBERTa (base)} & \frac{\text{direct}}{\text{pipeline}} & 0.864 & 0.683 & 0.660 & 0.671 & 0.883 & 0.644 & 0.809 & 0.718 \\ \text{DeBERTa (large)} & \frac{\text{direct}}{\text{pipeline}} & 0.884 & 0.734 & 0.707 & 0.720 & 0.884 & 0.717 & 0.826 & 0.768 \\ \text{DeBERTa (large)} & \frac{\text{direct}}{\text{pipeline}} & 0.884 & 0.734 & 0.707 & 0.720 & 0.884 & 0.717 & 0.826 & 0.768 \\ \text{DeBERTa (large)} & \frac{\text{direct}}{\text{direct}} & 0.884 & 0.734 & 0.707 & 0.720 & 0.884 & 0.717 & 0.826 & 0.768 \\ \text{DeBERTa (large)} & \frac{\text{direct}}{\text{direct}} & 0.884 & 0.734 & 0.707 & 0.720 & 0.884 & 0.717 & 0.826 & 0.768 \\ \text{DeBERTa (large)} & \frac{\text{direct}}{\text{direct}} & 0.884 & 0.734 & 0.707 & 0.720 & 0.884 & 0.717 & 0.826 & 0.768 \\ \text{DeBERTa (large)} & \frac{\text{direct}}{\text{direct}} & 0.884 & 0.734 & 0.707 & 0.720 & 0.884 & 0.717 & 0.826 & 0.768 \\ \text{DeBERTa (large)} & \frac{\text{direct}}{\text{direct}} & 0.884 & 0.734 & 0.707 & 0.720 & 0.884 & 0.717 & 0.826 & 0.768 \\ \text{DeBERTa (large)} & \frac{\text{direct}}{\text{direct}} & 0.884 & 0.734 & 0.707 & 0.720 & 0.884 & 0.$		Y COTT 4	direct	0.818	0.615	0.369	0.461	0.766	0.491	0.365	0.419
$C_t = \begin{bmatrix} DistilBERT & pipeline & 0.842 & 0.633 & 0.600 & 0.616 & 0.791 & 0.537 & 0.703 & 0.609 \\ BERT (base) & direct & 0.862 & 0.682 & 0.651 & 0.666 & 0.845 & 0.650 & 0.716 & 0.681 \\ pipeline & 0.853 & 0.661 & 0.624 & 0.642 & 0.823 & 0.596 & 0.724 & 0.654 \\ \hline BERT (large) & direct & 0.869 & 0.704 & 0.657 & 0.680 & 0.855 & 0.667 & 0.743 & 0.703 \\ pipeline & 0.854 & 0.666 & 0.622 & 0.643 & 0.833 & 0.610 & 0.767 & 0.680 \\ \hline RoBERTa (base) & direct & 0.871 & 0.703 & 0.671 & 0.687 & 0.845 & 0.642 & 0.748 & 0.691 \\ pipeline & 0.862 & 0.670 & 0.682 & 0.676 & 0.839 & 0.627 & 0.750 & 0.683 \\ \hline RoBERTa (large) & direct & 0.882 & 0.721 & 0.720 & 0.721 & 0.879 & 0.720 & 0.779 & 0.748 \\ \hline DeBERTa (base) & direct & 0.871 & 0.701 & 0.676 & 0.688 & 0.859 & 0.661 & 0.799 & 0.723 \\ \hline DeBERTa (base) & direct & 0.871 & 0.701 & 0.676 & 0.688 & 0.859 & 0.661 & 0.799 & 0.723 \\ \hline DeBERTa (base) & direct & 0.884 & 0.683 & 0.660 & 0.671 & 0.853 & 0.644 & 0.809 & 0.718 \\ \hline DeBERTa (large) & direct & 0.884 & 0.734 & 0.707 & 0.720 & 0.884 & 0.717 & 0.826 & 0.768 \\ \hline DeBERTa (large) & direct & 0.884 & 0.734 & 0.707 & 0.720 & 0.884 & 0.717 & 0.826 & 0.768 \\ \hline DeBERTa (large) & direct & 0.884 & 0.734 & 0.707 & 0.720 & 0.884 & 0.717 & 0.826 & 0.768 \\ \hline DeBERTa (large) & direct & 0.884 & 0.734 & 0.707 & 0.720 & 0.884 & 0.717 & 0.826 & 0.768 \\ \hline DeBERTa (large) & direct & 0.884 & 0.734 & 0.707 & 0.720 & 0.884 & 0.717 & 0.826 & 0.768 \\ \hline DeBERTa (large) & direct & 0.884 & 0.734 & 0.707 & 0.720 & 0.884 & 0.717 & 0.826 & 0.768 \\ \hline DeBERTa (large) & direct & 0.884 & 0.734 & 0.707 & 0.720 & 0.884 & 0.717 & 0.826 & 0.768 \\ \hline DeBERTa (large) & direct & 0.884 & 0.734 & 0.707 & 0.720 & 0.884 & 0.717 & 0.826 & 0.768 \\ \hline DeBERTa (large) & direct & 0.884 & 0.734 & 0.707 & 0.720 & 0.884 & 0.717 & 0.826 & 0.768 \\ \hline DeBERTa (large) & direct & 0.884 & 0.734 & 0.707 & 0.720 & 0.884 & 0.717 & 0.826 & 0.768 \\ \hline DeBERTa (large) & direct & 0.884 & 0.734 & 0.707 & 0.720 & 0.884 & 0.717 & 0.826 & 0.768 \\ \hline DeBERTa (large) & direct & 0.884 & 0.734 & 0.707 & 0.720 & 0$		LSTM	pipeline		0.605	0.350	0.443	0.756	0.470	0.436	0.452
$C_t = \begin{bmatrix} DistilBERT & pipeline & 0.842 & 0.633 & 0.600 & 0.616 & 0.791 & 0.537 & 0.703 & 0.609 \\ BERT (base) & direct & 0.862 & 0.682 & 0.651 & 0.666 & 0.845 & 0.650 & 0.716 & 0.681 \\ pipeline & 0.853 & 0.661 & 0.624 & 0.642 & 0.823 & 0.596 & 0.724 & 0.654 \\ \hline BERT (large) & direct & 0.869 & 0.704 & 0.657 & 0.680 & 0.855 & 0.667 & 0.743 & 0.703 \\ pipeline & 0.854 & 0.666 & 0.622 & 0.643 & 0.833 & 0.610 & 0.767 & 0.680 \\ \hline RoBERTa (base) & direct & 0.871 & 0.703 & 0.671 & 0.687 & 0.845 & 0.642 & 0.748 & 0.691 \\ pipeline & 0.862 & 0.670 & 0.682 & 0.676 & 0.839 & 0.627 & 0.750 & 0.683 \\ \hline RoBERTa (large) & direct & 0.882 & 0.721 & 0.720 & 0.721 & 0.879 & 0.720 & 0.779 & 0.748 \\ \hline DeBERTa (base) & direct & 0.871 & 0.701 & 0.676 & 0.688 & 0.859 & 0.661 & 0.799 & 0.723 \\ \hline DeBERTa (base) & direct & 0.871 & 0.701 & 0.676 & 0.688 & 0.859 & 0.661 & 0.799 & 0.723 \\ \hline DeBERTa (base) & direct & 0.884 & 0.683 & 0.660 & 0.671 & 0.853 & 0.644 & 0.809 & 0.718 \\ \hline DeBERTa (large) & direct & 0.884 & 0.734 & 0.707 & 0.720 & 0.884 & 0.717 & 0.826 & 0.768 \\ \hline DeBERTa (large) & direct & 0.884 & 0.734 & 0.707 & 0.720 & 0.884 & 0.717 & 0.826 & 0.768 \\ \hline DeBERTa (large) & direct & 0.884 & 0.734 & 0.707 & 0.720 & 0.884 & 0.717 & 0.826 & 0.768 \\ \hline DeBERTa (large) & direct & 0.884 & 0.734 & 0.707 & 0.720 & 0.884 & 0.717 & 0.826 & 0.768 \\ \hline DeBERTa (large) & direct & 0.884 & 0.734 & 0.707 & 0.720 & 0.884 & 0.717 & 0.826 & 0.768 \\ \hline DeBERTa (large) & direct & 0.884 & 0.734 & 0.707 & 0.720 & 0.884 & 0.717 & 0.826 & 0.768 \\ \hline DeBERTa (large) & direct & 0.884 & 0.734 & 0.707 & 0.720 & 0.884 & 0.717 & 0.826 & 0.768 \\ \hline DeBERTa (large) & direct & 0.884 & 0.734 & 0.707 & 0.720 & 0.884 & 0.717 & 0.826 & 0.768 \\ \hline DeBERTa (large) & direct & 0.884 & 0.734 & 0.707 & 0.720 & 0.884 & 0.717 & 0.826 & 0.768 \\ \hline DeBERTa (large) & direct & 0.884 & 0.734 & 0.707 & 0.720 & 0.884 & 0.717 & 0.826 & 0.768 \\ \hline DeBERTa (large) & direct & 0.884 & 0.734 & 0.707 & 0.720 & 0.884 & 0.717 & 0.826 & 0.768 \\ \hline DeBERTa (large) & direct & 0.884 & 0.734 & 0.707 & 0.720 & 0$			direct	0.844	0.630	0.627	0.628	0.808	0.572	0.668	0.616
$C_t = \begin{bmatrix} \text{BERT (base)} & \text{pipeline} & 0.853 & 0.661 & 0.624 & 0.642 & 0.823 & 0.596 & 0.724 & 0.654 \\ \text{BERT (large)} & \text{direct} & 0.869 & 0.704 & 0.657 & 0.680 & 0.855 & 0.667 & 0.743 & 0.703 \\ \text{pipeline} & 0.854 & 0.666 & 0.622 & 0.643 & 0.833 & 0.610 & 0.767 & 0.680 \\ \text{RoBERTa (base)} & \text{direct} & 0.871 & 0.703 & 0.671 & 0.687 & 0.845 & 0.642 & 0.748 & 0.691 \\ \text{pipeline} & 0.862 & 0.670 & 0.682 & 0.676 & 0.839 & 0.627 & 0.750 & 0.683 \\ \text{RoBERTa (large)} & \text{direct} & 0.882 & 0.721 & 0.720 & 0.721 & 0.879 & 0.720 & 0.779 & 0.748 \\ \text{pipeline} & 0.874 & 0.716 & 0.691 & 0.703 & 0.867 & 0.687 & 0.781 & 0.731 \\ \text{DeBERTa (base)} & \text{direct} & 0.871 & 0.701 & 0.676 & 0.688 & 0.859 & 0.661 & 0.799 & 0.723 \\ \text{pipeline} & 0.864 & 0.683 & 0.660 & 0.671 & 0.853 & 0.644 & 0.809 & 0.718 \\ \text{DeBERTa (large)} & \text{direct} & 0.884 & 0.734 & 0.707 & 0.720 & 0.884 & 0.717 & 0.826 & 0.768 \\ \text{DeBERTa (large)} & \text{direct} & 0.884 & 0.734 & 0.707 & 0.720 & 0.884 & 0.717 & 0.826 & 0.768 \\ \text{DeBERTa (large)} & \text{direct} & 0.884 & 0.734 & 0.707 & 0.720 & 0.884 & 0.717 & 0.826 & 0.768 \\ \text{DeBERTa (large)} & \text{direct} & 0.884 & 0.734 & 0.707 & 0.720 & 0.884 & 0.717 & 0.826 & 0.768 \\ \text{DeBERTa (large)} & \text{direct} & 0.884 & 0.734 & 0.707 & 0.720 & 0.884 & 0.717 & 0.826 & 0.768 \\ \text{DeBERTa (large)} & \text{direct} & 0.884 & 0.734 & 0.707 & 0.720 & 0.884 & 0.717 & 0.826 & 0.768 \\ \text{DeBERTa (large)} & \text{direct} & 0.884 & 0.734 & 0.707 & 0.720 & 0.884 & 0.717 & 0.826 & 0.768 \\ \text{DeBERTa (large)} & \text{direct} & 0.884 & 0.734 & 0.707 & 0.720 & 0.884 & 0.717 & 0.826 & 0.768 \\ \text{DeBERTA (large)} & \text{direct} & 0.884 & 0.734 & 0.707 & 0.720 & 0.884 & 0.717 & 0.826 & 0.768 \\ \text{DeBERTA (large)} & \text{direct} & 0.884 & 0.734 & 0.707 & 0.720 & 0.884 & 0.717 & 0.826 & 0.768 \\ \text{DeBERTA (large)} & \text{direct} & 0.884 & 0.734 & 0.707 & 0.720 & 0.884 & 0.717 & 0.826 & 0.768 \\ \text{DeBERTA (large)} & \text{direct} & 0.884 & 0.734 & 0.707 & 0.720 & 0.884 & 0.717 & 0.826 & 0.768 \\ \text{DeBERTA (large)} & \text{direct} & 0.884 & 0.734 & 0.707 & 0.720 & 0.884 & 0.717 & 0$		DistilBERT	pipeline	0.842	0.633		0.616	0.791			0.609
$C_t = \begin{bmatrix} \text{BERT (base)} & \text{pipeline} & 0.853 & 0.661 & 0.624 & 0.642 & 0.823 & 0.596 & 0.724 & 0.654 \\ \text{BERT (large)} & \text{direct} & 0.869 & 0.704 & 0.657 & 0.680 & 0.855 & 0.667 & 0.743 & 0.703 \\ \text{pipeline} & 0.854 & 0.666 & 0.622 & 0.643 & 0.833 & 0.610 & 0.767 & 0.680 \\ \text{RoBERTa (base)} & \text{direct} & 0.871 & 0.703 & 0.671 & 0.687 & 0.845 & 0.642 & 0.748 & 0.691 \\ \text{pipeline} & 0.862 & 0.670 & 0.682 & 0.676 & 0.839 & 0.627 & 0.750 & 0.683 \\ \text{RoBERTa (large)} & \text{direct} & 0.882 & 0.721 & 0.720 & 0.721 & 0.879 & 0.720 & 0.779 & 0.748 \\ \text{pipeline} & 0.874 & 0.716 & 0.691 & 0.703 & 0.867 & 0.687 & 0.781 & 0.731 \\ \text{DeBERTa (base)} & \text{direct} & 0.871 & 0.701 & 0.676 & 0.688 & 0.859 & 0.661 & 0.799 & 0.723 \\ \text{pipeline} & 0.864 & 0.683 & 0.660 & 0.671 & 0.853 & 0.644 & 0.809 & 0.718 \\ \text{DeBERTa (large)} & \text{direct} & 0.884 & 0.734 & 0.707 & 0.720 & 0.884 & 0.717 & 0.826 & 0.768 \\ \text{DeBERTa (large)} & \text{direct} & 0.884 & 0.734 & 0.707 & 0.720 & 0.884 & 0.717 & 0.826 & 0.768 \\ \text{DeBERTa (large)} & \text{direct} & 0.884 & 0.734 & 0.707 & 0.720 & 0.884 & 0.717 & 0.826 & 0.768 \\ \text{DeBERTa (large)} & \text{direct} & 0.884 & 0.734 & 0.707 & 0.720 & 0.884 & 0.717 & 0.826 & 0.768 \\ \text{DeBERTa (large)} & \text{direct} & 0.884 & 0.734 & 0.707 & 0.720 & 0.884 & 0.717 & 0.826 & 0.768 \\ \text{DeBERTa (large)} & \text{direct} & 0.884 & 0.734 & 0.707 & 0.720 & 0.884 & 0.717 & 0.826 & 0.768 \\ \text{DeBERTa (large)} & \text{direct} & 0.884 & 0.734 & 0.707 & 0.720 & 0.884 & 0.717 & 0.826 & 0.768 \\ \text{DeBERTa (large)} & \text{direct} & 0.884 & 0.734 & 0.707 & 0.720 & 0.884 & 0.717 & 0.826 & 0.768 \\ \text{DeBERTA (large)} & \text{direct} & 0.884 & 0.734 & 0.707 & 0.720 & 0.884 & 0.717 & 0.826 & 0.768 \\ \text{DeBERTA (large)} & \text{direct} & 0.884 & 0.734 & 0.707 & 0.720 & 0.884 & 0.717 & 0.826 & 0.768 \\ \text{DeBERTA (large)} & \text{direct} & 0.884 & 0.734 & 0.707 & 0.720 & 0.884 & 0.717 & 0.826 & 0.768 \\ \text{DeBERTA (large)} & \text{direct} & 0.884 & 0.734 & 0.707 & 0.720 & 0.884 & 0.717 & 0.826 & 0.768 \\ \text{DeBERTA (large)} & \text{direct} & 0.884 & 0.734 & 0.707 & 0.720 & 0.884 & 0.717 & 0$			direct	0.862	0.682	0.651	0.666	0.845	0.650	0.716	0.681
BERT (large) direct 0.869 0.704 0.657 0.680 0.853 0.667 0.743 0.703 pipeline 0.854 0.666 0.622 0.643 0.833 0.610 0.767 0.680 0.858 0.610 0.767 0.680 0.858 0.610 0.767 0.680 0.859 0.610 0.767 0.680 0.859 0.627 0.750 0.683 0.610 0.769 0.750 0.683 0.627 0.750 0.683 0.627 0.750 0.683 0.627 0.750 0.683 0.627 0.750 0.683 0.627 0.750 0.683 0.627 0.750 0.683 0.627 0.750 0.683 0.627 0.750 0.683 0.627 0.750 0.683 0.627 0.750 0.683 0.627 0.750 0.683 0.627 0.750 0.683 0.627 0.750 0.683 0.627 0.750 0.683 0.627 0.750 0.683 0.667 0.687 0.781 0.731 0.6676 0.688 0.859 0.661 0.799 0.723 0.667 0.687 0.768 0.683 0.660 0.671 0.853 0.644 0.809 0.718 0.661 0.769 0.768 0.683 0.660 0.671 0.853 0.644 0.809 0.718 0.661 0.768 0.683 0.660 0.671 0.853 0.644 0.809 0.718 0.661 0.768 0.688 0.660 0.671 0.853 0.644 0.809 0.718 0.661 0.768 0.688 0.660 0.671 0.853 0.644 0.809 0.718 0.661 0.768 0.688 0.660 0.671 0.853 0.644 0.809 0.718 0.661 0.768 0.661 0.768 0.661 0.768 0.661 0.768 0.661 0.768 0.661 0.768 0.661 0.768 0.661 0.768 0.661 0.768 0.661 0.768 0.661 0.768 0.661 0.768 0.661 0.768 0.661 0.768 0.661 0.768 0.661 0.768 0.661 0.768 0.661 0.768 0.661 0.768 0.661 0.768 0.661 0.768 0.661 0.768 0.661 0.768 0.661 0.768 0.661 0.768 0.661 0.768 0.661 0.768 0.661 0.768 0.661 0.768 0.661 0.768 0.661 0.768 0.661 0.768 0.661 0.768 0.661 0.768 0.661 0.768 0.661 0.768 0.661 0.768 0.661 0.768 0.661 0.768 0.661 0.768 0.661 0.768 0.661 0.768 0.661 0.768 0.661 0.768 0.661 0.768 0.661 0.768 0.661 0.768 0.661 0.768 0.661 0.768 0.661 0.768 0.661 0.768 0.661 0.768 0.661 0.768 0.661 0.768 0.661 0.768 0.661 0.768 0.661 0.768 0.661 0.768 0.661 0.768 0.661 0.768 0.661 0.768 0.661 0.768 0.661 0.768 0.661 0.768 0.661 0.768 0.661 0.768 0.661 0.768 0.661 0.768 0.661 0.768 0.661 0.768 0.661 0.768 0.661 0.768 0.661 0.768 0.661 0.768 0.661 0.768 0.661 0.768 0.661 0.768 0.661 0.768 0.661 0.768 0.661 0.661 0.661 0.661 0.661 0.661 0.661 0.661 0.661 0.661 0.661 0.661 0.661 0.661 0.661 0.661 0.661 0.661 0.661 0.661 0.661 0.661 0.661 0.661 0.661 0.661 0.661 0.661 0.661 0.661 0.661		BERT (base)									
RoBERTa (base) pipeline 0.854 0.666 0.622 0.643 0.833 0.610 0.767 0.680	C_t		direct	0.869	0.704	0.657	0.680	0.855	0.667	0.743	0.703
RoBERTa (base) pipeline 0.862 0.670 0.682 0.676 0.839 0.627 0.750 0.683 RoBERTa (large) direct pipeline 0.882 0.721 0.720 0.721 0.879 0.720 0.779 0.748 DeBERTa (base) direct pipeline 0.874 0.716 0.691 0.703 0.867 0.687 0.781 0.731 DeBERTa (base) direct pipeline 0.864 0.683 0.660 0.671 0.853 0.644 0.809 0.718 DeBERTa (large) direct direct 0.884 0.734 0.707 0.720 0.884 0.717 0.826 0.768		BERT (large)									
RoBERTa (base) pipeline 0.862 0.670 0.682 0.676 0.839 0.627 0.750 0.683 RoBERTa (large) direct pipeline 0.882 0.721 0.720 0.721 0.879 0.720 0.779 0.748 DeBERTa (base) direct pipeline 0.874 0.716 0.691 0.703 0.867 0.687 0.781 0.731 DeBERTa (base) direct pipeline 0.864 0.683 0.660 0.671 0.853 0.644 0.809 0.718 DeBERTa (large) direct direct 0.884 0.734 0.707 0.720 0.884 0.717 0.826 0.768			direct	0.871	0.703	0.671	0.687	0.845	0.642	0.748	0.691
DeBERTa (large) pipeline 0.874 0.716 0.691 0.703 0.867 0.687 0.781 0.731		RoBERTa (base)	pipeline								0.683
DeBERTa (large) pipeline 0.874 0.716 0.691 0.703 0.867 0.687 0.781 0.731		-	direct	0.882	0.721	0.720	0.721	0.879	0.720	0.779	0.748
DeBERTa (base) direct 0.871 0.701 0.676 0.688 0.859 0.661 0.799 0.723 pipeline 0.864 0.683 0.660 0.671 0.853 0.644 0.809 0.718 DeBERTa (base) direct 0.884 0.734 0.707 0.720 0.884 0.717 0.826 0.768		RoBERTa (large)									
DeBERTa (base) pipeline 0.864 0.683 0.660 0.671 0.853 0.644 0.809 0.718 DeBERTa (base) pipeline 0.864 0.683 0.660 0.671 0.853 0.644 0.809 0.718 DeBERTa (base) pipeline 0.884 0.734 0.707 0.720 0.884 0.717 0.826 0.768				0.871		0.676	0.688	0.859	0.661	0.799	0.723
Dependent of the control of the cont		DeBERTa (base)									
DaREPTo (lorga)			* *								
		DeBERTa (large)	pipeline	0.880	0.734	0.684	0.720	0.880	0.717	0.826	0.756

Table 12: Fact linking results on PERSONA-ATOMIC and ROC-ATOMIC.

using it as a gold set would require annotating 1M+ facts for each narrative context, which is not scalable. Instead, we record recall with respect to a concrete set of candidates that heuristics initially over-sample, ~41 facts per example context (excluding the facts which are annotated as *at odds* by crowdworkers), producing a diverse set of initial facts with which to measure recall (*i.e.*, models would not score highly on F1 simply by making few predictions). Conceptually, we also note that commonsense KGs only provide a very limited snapshot of commonsense in the world. Therefore, even the full ATOMIC²⁰₂₀ KG would not provide a complete picture of relevant commonsense knowledge for measuring recall.

D Full Results of Fact Linking

Table 12 and 13 shows the full evaluation results of our fact linking baselines on $Com\mathcal{F}act$. In terms of the comparisons between different models, between direct and pipeline settings, and between context windows $U_{\leq t}$ and C_t , we draw similar conclusions as described in Sec. 6.

E Results of Fact Linking Sub-Tasks in Pipeline Setting

Table 14 and 15 show the evaluation results of the fact linking sub-tasks in the pipeline prediction setting, including head entity linking and fact linking of head entities classified as relevant. Experiments are conducted on the PERSONA-ATOMIC and ROC-ATOMIC data portions of ComFact. For

Context	Model Heuristic (explicit) Heuristic (implicit) Heuristic Head Linking LSTM DistilBERT	none direct pipeline	0.555 0.445 0.290 0.643	0.344 0.239 0.290 0.445	Recall 0.583 0.417 1.000	F1 0.433 0.304	0.487 0.513	Precision 0.247	Recall 0.738	F1 0.370
	Heuristic (implicit) Heuristic Head Linking LSTM	direct pipeline	0.445 0.290 0.643 0.749	0.239 0.290 0.445	0.417 1.000			0.247		
	Heuristic Head Linking LSTM	direct pipeline	0.290 0.643 0.749	0.290 0.445	1.000	0.304	0.513			
	LSTM	direct pipeline	0.643	0.445				0.138	0.262	0.181
	LSTM	pipeline	0.749			0.450	0.205	0.205	1.000	0.340
		pipeline			0.931	0.602	0.548	0.301	0.912	0.452
			0.745	0.566	0.581	0.573	0.769	0.431	0.404	0.417
	DistilBERT	11 .	0.745	0.557	0.596	0.576	0.761	0.409	0.374	0.391
	DISUIDERI	direct	0.792	0.636	0.663	0.649	0.800	0.510	0.514	0.512
		pipeline	0.773	0.602	0.651	0.625	0.796	0.501	0.509	0.505
$U_{\leq t}$	DEDT (base)	direct	0.801	0.648	0.690	0.668	0.818	0.558	0.537	0.547
$C \leq t$	BERT (base)	pipeline	0.781	0.616	0.656	0.635	0.814	0.547	0.534	0.540
		direct	0.819	0.672	0.706	0.689	0.835	0.598	0.593	0.595
	BERT (large)	pipeline	0.797	0.634	0.711	0.670	0.827	0.575	0.588	0.582
	RoBERTa (base)	direct	0.810	0.663	0.703	0.682	0.820	0.561	0.546	0.553
		pipeline	0.794	0.631	0.700	0.664	0.818	0.551	0.543	0.547
	RoBERTa (large)	direct	0.835	0.702	0.748	0.724	0.850	0.635	0.628	0.631
		pipeline	0.819	0.658	0.787	0.717	0.834	0.590	0.623	0.606
	DeBERTa (base)	direct	0.836	0.694	0.779	0.734	0.820	0.562	0.551	0.556
		pipeline	0.822	0.665	0.781	0.719	0.817	0.553	0.549	0.551
	DeBERTa (large)	direct	0.861	0.751	0.781	0.766	0.850	0.621	0.683	0.651
		pipeline	0.835	0.671	0.847	0.749	0.839	0.596	0.656	0.625
	Head Linking	none	0.647	0.447	0.913	0.600	0.564	0.307	0.901	0.458
	LSTM	direct	0.755	0.577	0.585	0.581	0.772	0.437	0.393	0.414
		pipeline	0.756	0.581	0.579	0.580	0.771	0.434	0.388	0.409
	DistilBERT	direct	0.795	0.641	0.667	0.654	0.807	0.527	0.536	0.531
		pipeline	0.781	0.620	0.638	0.629	0.801	0.514	0.513	0.514
	BERT (base)	direct	0.804	0.653	0.694	0.673	0.829	0.587	0.562	0.574
_		pipeline	0.795	0.638	0.682	0.659	0.814	0.544	0.555	0.550
C_t	BERT (large)	direct	0.817	0.670	0.727	0.697	0.839	0.607	0.604	0.605
		pipeline	0.797	0.639	0.688	0.663	0.824	0.567	0.597	0.582
	RoBERTa (base)	direct	0.811	0.662	0.716	0.688	0.832	0.590	0.588	0.589
		pipeline	0.795	0.638	0.682	0.659	0.809	0.530	0.576	0.552
	RoBERTa (large)	direct	0.838	0.694	0.792	0.740	0.851	0.637	0.633	0.635
		pipeline	0.825	0.671	0.780	0.722	0.830	0.578	0.631	0.603
	DeBERTa (base)	direct	0.842	0.712	0.766	0.738	0.842	0.618	0.601	0.609
		pipeline	0.824	0.661	0.805	0.726	0.805	0.520	0.619	0.565
		direct	0.859	0.726	0.826	0.773	0.848	0.620	0.657	0.638
	DeBERTa (large)	pipeline	0.848	0.705	0.817	0.757	0.839	0.595	0.666	0.628

Table 13: Fact linking results on MUTUAL-ATOMIC and MOVIE-ATOMIC.

both sub-tasks, we find that all language models achieve overall higher evaluation results compared to their results in the direct prediction setting shown in Table 4. This shows that the pipeline prediction successfully divides the whole fact linking task into two simpler steps. However, as described in Sec. 6, this does not make the pipeline prediction finally outperforms the direct prediction, as error propagation exits between the two sub-tasks.

F Knowledge Graph Generalization

Table 16 shows the fine-grained fact linking results of RoBERTa (large) with respect to different ATOMIC²⁰₂₀ fact types. In particular, we evaluate RoBERTa (large) model (finetuned on universal training set) on different test subsets in-

cluding physical facts, event-based and social (event&social) facts, or all facts (*i.e.*, universal test set). The promising performance of RoBERTa (large) on linking physical knowledge reveals that fact linkers developed on ComFact has the potential of generalizing to other knowledge graphs, *e.g.*, ConceptNet whose physical facts make up part of the ATOMIC $_{20}^{20}$ contents. We also observe that evaluation scores of linking event&social facts are overall lower than linking physical facts. This indicates that more elaborate research is needed to make our trained fact linkers generalize to event-based and social knowledge graphs, since they typically involve more complex contents and are often linked to the context in more implicit ways.

Context	Model	Persona-Atomic				Roc-Atomic			
	Wiodei	Accuracy	Precision	Recall	F1	Accuracy	Precision	Recall	F1
	LSTM	0.683	0.767	0.612	0.681	0.704	0.752	0.795	0.773
	DistilBERT	0.787	0.779	0.856	0.816	0.764	0.780	0.875	0.825
T T	BERT (base)	0.802	0.803	0.852	0.827	0.766	0.782	0.874	0.825
$U_{\leq t}$	BERT (large)	0.794	0.796	0.845	0.820	0.772	0.782	0.888	0.832
	RoBERTa (base)	0.823	0.830	0.854	0.842	0.783	0.802	0.871	0.835
	RoBERTa (large)	0.834	0.834	0.874	0.854	0.819	0.830	0.898	0.863
	LSTM	0.688	0.759	0.638	0.693	0.703	0.744	0.809	0.775
	DistilBERT	0.794	0.783	0.867	0.823	0.758	0.771	0.879	0.821
C	BERT (base)	0.793	0.791	0.852	0.820	0.773	0.787	0.879	0.830
C_t	BERT (large)	0.797	0.804	0.837	0.820	0.780	0.792	0.885	0.836
	RoBERTa (base)	0.825	0.850	0.829	0.839	0.791	0.817	0.863	0.839
	RoBERTa (large)	0.832	0.830	0.875	0.852	0.821	0.836	0.892	0.863

Table 14: Head entity linking results on PERSONA-ATOMIC and ROC-ATOMIC, given different context windows $U_{\leq t} = [U_{< t}, U_t]$ or $C_t = [U_{< t}, U_t, U_{> t}]$.

Context	Model	Persona-Atomic				Roc-Atomic			
		Accuracy	Precision	Recall	F1	Accuracy	Precision	Recall	F1
	LSTM	0.710	0.719	0.470	0.568	0.694	0.622	0.554	0.586
	DistilBERT	0.789	0.779	0.671	0.721	0.774	0.703	0.730	0.716
T T	BERT (base)	0.813	0.810	0.705	0.754	0.811	0.746	0.783	0.764
$U_{\leq t}$	BERT (large)	0.815	0.811	0.706	0.755	0.824	0.766	0.795	0.780
	RoBERTa (base)	0.836	0.803	0.789	0.796	0.823	0.754	0.812	0.782
	RoBERTa (large)	0.846	0.845	0.760	0.800	0.853	0.803	0.827	0.815
	LSTM	0.718	0.753	0.456	0.568	0.695	0.636	0.514	0.569
C_t	DistilBERT	0.797	0.792	0.678	0.731	0.782	0.702	0.769	0.734
	BERT (base)	0.813	0.811	0.705	0.754	0.823	0.757	0.804	0.780
	BERT (large)	0.819	0.821	0.707	0.760	0.832	0.764	0.826	0.794
	RoBERTa (base)	0.833	0.794	0.796	0.795	0.832	0.763	0.829	0.795
	RoBERTa (large)	0.850	0.846	0.770	0.806	0.864	0.819	0.838	0.828

Table 15: Fact linking results of head entities classified as relevant on PERSONA-ATOMIC and ROC-ATOMIC, given given different context windows $U_{\leq t} = [U_{< t}, U_t]$ or $C_t = [U_{< t}, U_t, U_{> t}]$.

Fact Type	Acc.	Prec.	Recall	F1
physical event&social	0.888 0.879	0.775 0.691	0.753 0.639	0.764 0.664
all	0.883	0.735	0.698	0.716

Table 16: Fact linking results of **RoBERTa** (large) on PERSONA-ATOMIC with respect to different fact types, under the direct setting and window $U_{\leq t} = [U_{< t}, U_t]$.

G Data Examples

Table 17 shows examples from the four data portions of ComFact, including a piece of context from each data portion and its linked facts with different link types. As shown in examples, MOVIE-ATOMIC has more complex narrative contexts, which contains longer statements compared to the other three data portions.

H Downstream Application Details

We use the CEM (Sabour et al., 2022) model trained on the EmpatheticDialogues (Rashkin et al., 2019) dataset as our downstream framework. Em-

patheticDialogues is a large-scale multi-turn dialogue dataset containing 25K empathetic conversations between crowdworkers. The task of dialogue models on this dataset is to play the role of a listener and generate empathetic responses to a speaker. To augment empathetic response generation with commonsense knowledge, the CEM model first appends five kinds of ATOMIC (Sap et al., 2019a) relation tokens (*xReact*, *xIntent*, *xNeed*, *xEffect* and *xWant*) to each dialogue context. Based on the context and appended tokens, it then uses COMET (Bosselut et al., 2019) to generate five commonsense inferences (*i.e.*, tail entities) for each relation, whose purpose is to help the model generate more empathetic responses.

However, the commonsense inferences generated by COMET may not all be relevant to the dialogue context and helpful for generating more empathetic responses. Therefore, we train neural fact linkers on $\mathcal{C}om\mathcal{F}act$ to refine the knowledge generated by COMET. Specifically, we train a DeBERTa (large) fact linker on the union of all four data portions of $\mathcal{C}om\mathcal{F}act$. To adapt our fact linker to the CEM setting, where tail entities are generated

without given head entities, we remove the head entity of each fact out of the input when training the fact linker. We also only use the facts whose relations are one of the five CEM appended relations to build our training samples. Finally, we follow the same hyper-parameter settings suggested by CEM to train the dialogue model (i.e., we do not re-tune the model for our setting), and filter out the COMET inferences which are classified as irrelevant by our trained fact linker, resulting in ~38.5% generated facts being removed from the CEM input. For evaluation, we use the same metrics Perplexity (PPL) and Distinct-n (Li et al., 2016) from Sabour et al. (2022), and also include commonly used metrics BLEU (Papineni et al., 2002), METEOR (Banerjee and Lavie, 2005), ROUGE (Lin, 2004), CIDEr (Vedantam et al., 2015) and SkipThoughts (Kiros et al., 2015). Table 18 shows examples of our downstream dialogue response generation results.

	PERSONA-ATOMIC U_{t-2} : I like cooking macrobiotic and healthy food and working out at the gym.
	U_{t-1} : What is macrobiotic food? My best friend is my mother.
Context	U_t : Things like whole grains. I drink at bars so I have to stay healthy.
001110111	U_{t+1} : You should not drink a lot, it's bad for you.
	U_{t+2} : Well that is where I meet women, at bars. So I end up drinking.
	RPA : stay healthy, HasSubEvent, eat healthy foods (<i>always relevant</i>)
E4	RPP : stay healthy, xNeed, exercise and eat balanced meals (always relevant)
Fact	RPF : bar, ObjectUse, take their friends to (sometimes relevant)
	IRR: PersonX likes to drink, xAttr, thirsty (irrelevant)
	MUTUAL-ATOMIC
	U_{t-2} : It's \$800 in all, sir. Do you want to pay in cash?
~	U_{t-1} : Well, can I use my check please?
Context	U_t : Sorry, sir. We don't take checks. You can pay by credit card.
	U_{t+1} : OK. Here's my credit card.
	U_{t+2} : Thank you, sir. Here you go with your credit card and the receipt.
	RPA: credit, ObjectUse, pay for the food (sometimes relevant)
Fact	RPP: pay by check, HasSubEvent, know amount of check (always relevant)
	RPF: card, ObjectUse, give to clerk (always relevant)
	IRR: personal check, ObjectUse, pay someone back (irrelevant) ROC-ATOMIC
	U_{t-2} : Jamie was sleeping at a friend's house.
	U_{t-1} : It was her first time away at a friend's house.
Context	U_t : Jamie was scared and missed her home and family.
001110111	U_{t+1} : She called her mom to pick her up.
	U_{t+2} : Jamie went home to sleep in her own bed.
-	RPA : PersonX misses PersonX's parents, xNeed, to be away from the parents (<i>always relevant</i>)
E4	RPP : family, AtLocation, house (always relevant)
Fact	RPF : PersonX feels homesick, xEffect, take leave to go home (always relevant)
	IRR: PersonX misses home, xWant, to watch a movie about home (irrelevant)
	MOVIE-ATOMIC
	U_{t-2} : Fred is surprised at how real Wilma's tears are during a major scene,
	and soon learns she refuses to speak to him for forgetting pebbles.
	U_{t-1} : Fred soon starts living the play and realizes that Christmas isn't about greed, but about happiness and love. U_t : He soon apologizes to everyone he was rude to, including Wilma, who is still mad at him
Context	for his thoughtlessness, and everyone in bedrock truly has a very merry Christmas.
	U_{t+1} : But then Fred gets sick however because of the bedrock bug.
	U_{t+2} : This is further complicated when Wilma assures him that he will recover just in time
	to attend his mother-in-law's Christmas dinner.
	RPA : apologize, xIntent, made mistake (always relevant)
	RPP: PersonX rude to PersonY, oEffect, starts crying (always relevant)
Fact	RPF: PersonX tells Fred, xIntent, Fred to know (always relevant)
	IRR: Christmas, HasProperty, celebrated by Christians (irrelevant)

Table 17: Data examples in ComFact.

I could not wait to go to the concert.
What did you do?
What band is it?
Which concert?
My landlady was really understanding when I told her that I would be late with rent this month.
That is good, did you find out who did it?
That is so nice of her.
That is nice. I could get that here.
Running my first (and maybe only!) marathon felt like such a huge accomplishment!
I am sure you will do great!
That is great! Congratulations!
Wow, that is an amazing accomplishment! Congratulations!

Table 18: Examples of downstream dialogue response generation results on the EmpatheticDialogues dataset.