# Reversed Image Signal Processing and RAW Reconstruction. AIM 2022 Challenge Report

Marcos V. Conde<sup>1</sup>, Radu Timofte<sup>1</sup>, Yibin Huang, Jingyang Peng, Chang Chen,

Cheng Li, Eduardo Pérez-Pellitero, Fenglong Song, Furui Bai, Shuai Liu, Chaoyu Feng, Xiaotao Wang, Lei Lei, Yu Zhu, Chenghua Li, Yingying Jiang, Yong A, Peisong Wang, Cong Leng, Jian Cheng, Xiaoyu Liu, Zhicun Yin, Zhilu Zhang, Junyi Li, Ming Liu, Wangmeng Zuo, Jun Jiang, Jinha Kim, Yue Zhang, Beiji Zou, Zhikai Zong, Xiaoxiao Liu, Juan Marín Vega, Michael Sloth, Peter Schneider-Kamp, Richard Röttger, Furkan Kınlı, Barış Özcan, Furkan Kıraç, Li Lari, SM Nadim Uddin, Dinon Kuman Chech, and Yang, Iu Jung

Li Leyi, SM Nadim Uddin, Dipon Kumar Ghosh, and Yong Ju Jung

<sup>1</sup> Organizers. Computer Vision Lab, CAIDAS, University of Würzburg, Germany {marcos.conde-osorio,radu.timofte}@uni-wuerzburg.de https://data.vision.ee.ethz.ch/cvl/aim22/ https://github.com/mv-lab/AISP/

Abstract. Cameras capture sensor RAW images and transform them into pleasant RGB images, suitable for the human eyes, using their integrated Image Signal Processor (ISP). Numerous low-level vision tasks operate in the RAW domain (*e.g.* image denoising, white balance) due to its linear relationship with the scene irradiance, wide-range of information at 12bits, and sensor designs. Despite this, RAW image datasets are scarce and more expensive to collect than the already large and public RGB datasets. This paper introduces the AIM 2022 Challenge on Reversed Image Signal Processing and RAW Reconstruction. We aim to recover raw sensor images from the corresponding RGBs without metadata and, by doing this, "reverse" the ISP transformation. The proposed methods and benchmark establish the state-of-the-art for this low-level vision inverse problem, and generating realistic raw sensor readings can potentially benefit other tasks such as denoising and super-resolution.

Keywords: Computational Photography, Image Signal Processing, Image Synthesis, Inverse Problems, Low-level vision, RAW images

# 1 Introduction

The majority of low-level vision and computational photography tasks use RGB images obtained from the in-camera Image Signal Processor (ISP) [13] that converts the camera sensor's raw readings into perceptually pleasant RGB images, suitable for the human visual system. One of the reasons is the accessibility and amount of RGB datasets. Multiple approaches have been proposed to model the RAW to RGB transformation (*i.e.* ISP) using deep neural networks. We can highlight FlexISP [19], DeepISP [40] and PyNET [22, 25, 26].

However, the characteristics of raw camera's sensor data (e.g. linear relationship with scene irradiance at each in 12-14 bits, unprocessed signal and noise samples) are often better suited for the inverse problems that commonly arise in low-level vision tasks such as denoising, deblurring, super-resolution [2, 6, 17, 38]. Professional photographers also commonly choose to process RAW images by themselves to produce images with better visual effects [28]. Unfortunately, RAW image datasets are not as common and diverse as their RGB counterparts, therefore, CNN-based approaches might not reach their full potential. To bridge this gap, we introduce the AIM Reversed ISP Challenge and review current solutions. We can find metadata-based raw reconstruction methods for de-render or unprocess the RGB image back to its original raw values [34,35,37], these methods usually require specific metadata stored as an overhead (e.q. 64 KB). Similarly, UPI [8] proposes a generic camera ISP model composed of five canonical and invertible steps [15,28]. This simple approach can produce realistic raw sensor data for training denoising models [8]. However, it requires specific camera parameters (e.g. correction matrices, digital gains) that are generally inaccessible.

Learning-based approaches [3,13,36,45,47] attempt to learn the ISP, and how to reverse it, in an end-to-end manner. CycleISP [47] uses a 2-branch model to learn the RAW2RGB and RGB2RAW transformations. InvISP [45] models the camera ISP as an invertible function using normalizing-flows [31]. These learned methods are essentially non-interpretable black-boxes. MBISPLD [13] proposes a novel learnable, invertible and interpretable model-based ISP, based on classical designs [15,28]. In a more complex domain, Arad *et al.* proposed the the recovery of whole-scene hyperspectral (HS) information from a RGB image [5].

Despite other approaches explored how to recover RAW information [8,35–37], to the best of our knowledge, this is the first work to analyze exhaustively this novel (or at least, not so studied) inverse problem.

**Our contribution.** In this paper, we introduce the first benchmark for learned raw sensor image reconstruction. We use data from 4 different smartphone sensors and analyze 14 different learned methods (*i.e.* no metadata or prior information about the camera is required).

This challenge is one of the AIM 2022 associated challenges: reversed ISP [14], efficient learned ISP [25], super-resolution of compressed image and video [46], efficient image super-resolution [20], efficient video super-resolution [21], efficient Bokeh effect rendering [23], efficient monocular depth estimation [24], Instagram filter removal [32].

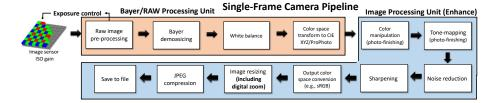


Fig. 1: Classical Image Signal Processor (ISP). Image from Delbracio et al. [15].

# 2 AIM 2022 Reversed ISP Challenge

The objectives of the AIM 2022 Reversed ISP Challenge are: (i) to propose the first challenge and benchmark for RAW image reconstruction and Reversed Image Signal Processing; (ii) to establish the state-of-the-art in this low-level vision inverse problem; (iii) to compare different contemporary solutions and analyze their drawbacks. The challenge consists on two tracks: Track 1 for the analysis of the Samsung S7 sensor (Sony IMX260); Track 2 for the analysis of the Huawei P20 Pro sensor (Sony IMX380). Both tracks are structured in the same way: participants use the provided training datasets and baseline <sup>1</sup>, and submit their results (*i.e.* generated RAW images) through an online server with a public leaderboard <sup>2</sup> where they can compare with other methods. Finalists must submit reproducible code and a detailed factsheet describing their solution. **Overview:** 80 unique participants registered at the challenge, with 11 teams competing in the final testing phase. More than 200 submissions were received.

# 2.1 Datasets

We aim to promote research and reproducibility in this area, for this reason, we select public available datasets for training and testing the methods. Moreover, we select smartphone's datasets, as these are, by design, more complex ISPs than DSLR cameras [15, 28] and therefore more challenging to model and "reverse".

- Track 1. Samsung **S7** Dataset from DeepISP [40]. Raw and processed RGB images of the 110 different scenes captured by the phone camera with normal exposure time. The images have resolution  $3024 \times 4032$  (12MP Sony IMX260). Image pairs are aligned enough to use pixel-wise metrics.
- Track 2. ETH Huawei P20 Pro Dataset (PyNET) [26]. RAW and RGB images obtained with Huawei's built-in ISP (12.3 MP Sony Exmor IMX380). The photos were captured in automatic mode, and default settings were used throughout the whole collection procedure. Original images have resolution 3840 × 5120. However, the pairs of raw sensor data and RGB have a notable misalignment (over 8px).
- SSID Dataset [1] clean RAW-RGB image pairs of the Samsung Galaxy S6 Edge phone (16MP Sony IMX240), captured under normal brightness.
- RAW-to-RAW Dataset [4]. Authors provide natural scene RAW and camera-ISP rendered RGB pairs using the Samsung Galaxy S9 (Sony IMX345).

Datasets are manually filtered. Considering the original full-resolution (FR) images, we unify RAWs to a common RGGB pattern, next, we extract nonoverlapping crops ( $504 \times 504$  in track 1,  $496 \times 496$  in track 2) and save them as 4-channel 10-bit images in .npy format. Some teams used directly FR images.

<sup>&</sup>lt;sup>1</sup> https://github.com/mv-lab/AISP/

<sup>&</sup>lt;sup>2</sup> https://codalab.lisn.upsaclay.fr/competitions/5079

### 2.2 Evaluation and Results

We use 20% of the S6 dataset [40] and P20 [26] as validation and test sets for each track. Since the provided S6 and P20 training and testing ("Test1") sets are public, we use an additional internal test set ("Test2") not disclosed until the end of the challenge. For the Track 1 (S7), the internal test contains additional images from the previously explained S9 [4] and S6 [1] datasets. For the Track 2 (P20) we use extra noisy images from [26]. This allows us to evaluate the generalization capabilities and robustness of the proposed solutions.

Table 1 represents the challenge benchmark [14]. The best 3 approaches achieve above 30dB PSNR, which denotes a great reconstruction of the original RAW readings captured by the camera sensor. Attending to "Test2", the proposed methods can generalize and produce realistic RAW data for unseen similar sensors. For instance, models trained using S7 [40] data, can produce realistic RAWs for S9 [4] and S6 [1] (previous and next-generation sensors).

Attending to the PSNR and SSIM values, we can see a clear fidelity-perception tradeoff [7] *i.e.* at the "Test2" of Track 2, the top solutions scored the same SSIM and notably different PSNR values. To explore this, we provide extensive qualitative comparisons of the proposed methods in the Appendix A.

Table 1: AIM Reversed ISP Challenge Benchmark. Teams are ranked based on their performance on <u>Test1</u> and <u>Test2</u>, an internal test set to evaluate the generalization capabilities and robustness of the proposed solutions. The methods (\*) have trained using extra data from [40], and therefore only results on the internal datasets are relevant. CycleISP [47] was reported by multiple participants

	Tra	ck 1 (Sa	amsung	S7)	Track 2 (Huawei P20)			
Team	Test1		Tes	st2	Test1		Test2	
name	$\mathrm{PSNR}\uparrow$	SSIM $\uparrow$	$\mathrm{PSNR}\uparrow$	$ SSIM\uparrow $	$ PSNR\uparrow$	SSIM $\uparrow$	$\mathrm{PSNR}\uparrow$	$ SSIM\uparrow$
NOAHTCV	31.86	0.83	32.69	0.88	38.38	0.93	35.77	0.92
MiAlgo	31.39	0.82	30.73	0.80	40.06	0.93	37.09	0.92
CASIA LCVG (*)	30.19	0.81	31.47	0.86	37.58	0.93	33.99	0.92
HIT-IIL	29.12	0.80	30.22	0.87	36.53	0.91	34.25	0.90
SenseBrains	28.36	0.80	30.08	0.86	35.47	0.92	32.63	0.91
$CS^2U$ (*)	29.13	0.79	29.95	0.84	-	-	-	-
HiImage	27.96	0.79	-	-	34.40	0.94	32.13	0.90
0noise	27.67	0.79	29.81	0.87	33.68	0.90	31.83	0.89
OzU VGL	27.89	0.79	28.83	0.83	32.72	0.87	30.69	0.86
PixelJump	28.15	0.80	-	-	-	-	-	-
CVIP	27.85	0.80	29.50	0.86	-	-	-	-
CycleISP [47]	26.75	0.78	-	-	32.70	0.85	-	-
UPI [8]	26.90	0.78	-	-	-	-	-	-
U-Net Base	26.30	0.77	-	-	30.01	0.80	-	-

In Section 3, we introduce the solutions from each team. All the proposed methods are learned-based and do not require metadata or specific camera parameters. Multiple approaches can serve as a plug-in augmentation.

# **3** Proposed Methods and Teams

The complete information about the teams can be consulted in the Appendix B.

# 3.1 NOAHTCV

Yibin Huang, Jingyang Peng, Chang Chen, Cheng Li, Eduardo Pérez-Pellitero, and Fenglong Song

This method is illustrated in Figure 2, it is based on MBISPLD [13], a modelbased interpretable approach. The only remarkable differences are (i) a modified inverse tone mapping block and (ii) LocalNet, a custom CNN added on top to improve performance in exchange of losing invertibility and efficiency. The "inverse tone mapping" is formulated as as a convex combination of several monotonic curves, parameterized in a polynomial form. Note that these curves are fixed and not learned together with the model. The "LocalNet" is designed to predict conditions for feature modulation, and can be viewed as a variant of local mapping. The output maintains fine details and inverts only tone and color. Authors emphasize in their ablation studies that this LocalNet contributes significantly to improve performance. The team adopts Half Instance Normalization (HIN) [10] as a basic component in this network. Ablation studies: The original MBIS-PLD [13] achieved 34.02dB using 0.54M parameters (8 GMACs) and a runtime of 14ms, after adding the custom inverse tone mapping and LocalNet, the model can achieve 36.20dB (improvement of 2dB) in exchange of being  $\times 10$  more complex (80 GMACs, 5.7M parameters) and  $\times 2$  slower. Authors also compare with other methods such as UPI [8], DRN [50] and ESRGAN [43]; the base method MBISPLD [13] and their proposed modification achieved the best results.

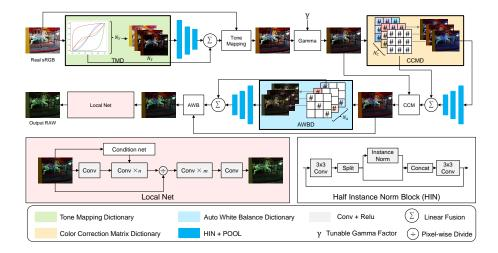


Fig. 2: NOAHTCV method overview, inspired in MBISPLD [13].

# 3.2 MiAlgo

# Furui Bai, Shuai Liu, Chaoyu Feng, Xiaotao Wang, Lei Lei

The proposed method has an end-to-end encoder-decoder structure, illustrated in Figure 3. The approach is a lightweight structure that exploits the powerful capabilities of information encoding-decoding, and therefore, it is able to handle full-resolution (FR) inputs efficiently. The UNet-like structure consists of many sampling blocks and residual groups to obtain deep features. The main components are the "residual group" [47] and the "enhanced block" [13], these can be visualized Figure 3. Authors emphasize that since many modules in the ISP are based on full-resolution (*e.g.* global tone mapping, auto white balance, and lens shading correction), FR training and testing improves performance in comparison to patch-based approaches. The method was implemented in PyTorch 1.8, and was trained roughly 13 hrs on  $4 \times V100$  GPU using FR images, L1 loss and SSIM loss, and batch size 1. Authors correct misalignments and black leve of RAW images. We must highlight that the method is able to **process 4K images in 18ms** in a single V100 GPU. Moreover, it generalizes successfully to noisy inputs and other unseen sensors (see Table 1). The code will be open-sourced.

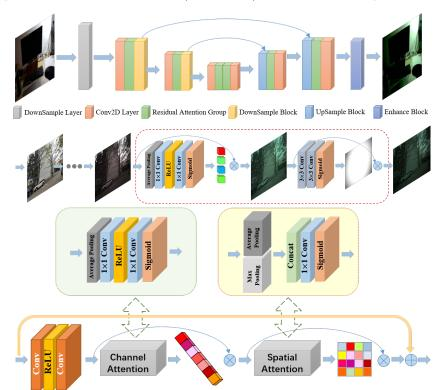


Fig. 3: "Fast and Accurate Network for Reversed ISP" by MiAlgo team. From top to bottom: general framework, enhanced block, residual group.

# 3.3 CASIA LCVG

## Yu Zhu, Chenghua Li, Cong Leng, Jian Cheng

The team proposes a new reversed ISP network (RISPNet) [16] to achieve efficient RGB to RAW mapping. This is a novel encoder-decoder network with a third-order attention (TOA) module. Since attention [42, 44] facilitates the complex trade-off between achieving spatial detail and high level contextual information, it can help to recover high dynamic range RAW and thus making the whole recovery process a more manageable step. The architecture of RISPNet is illustrated in Figure 4, it consists of multi-scale hierarchical design incorporating the basic RISPblock, which is a residual attention block combining layer normalization, depth-wise convolutions and channel-spatial attention [9, 44].

We must note that the team uses the DeepISP S7 dataset [40], besides the proposed challenge dataset, this implies that **the results are not accurate** for this method, since they have potentially trained with extra validation data, nevertheless this should not affect the results in the "Test2" sets or "Track2".

The method was implemented in Pytorch 1.10, and was trained roughly 2 days on  $8 \times A100$  GPU using cropped images, AdamW, L1 loss and batch size 32. For data augmentation, the team uses horizontal and vertical flips.

The model is relatively efficient, it can process a 504px RGBs in 219ms using self-ensembles (*i.e.* fuse 8 inputs obtained by flip and rotate operations), which improves their performance by 0.2dB. Note that this model has 464M parameters, and therefore, it is only suitable for offline RAW synthesis.

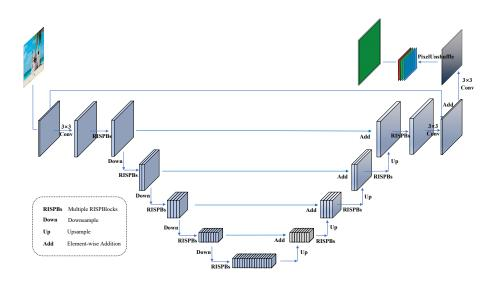


Fig. 4: RISPNet by CASIA LCVG.

# 3.4 HIT-IIL

Xiaoyu Liu, Zhicun Yin, Zhilu Zhang, Junyi Li, Ming Liu, Wangmeng Zuo

The team's solution is "Learning Reverse ISP with Inaccurately Aligned Supervision", inspired by their previous work [51]. In order to decrease the burden of the Reverse ISP Network, they take advantage of the traditional inverse tone mapping and gamma expansion [8, 13]. The pipeline of the method is shown in Figure 5. Note that the team adapts the solution for each track. At Track 1, since the misalignment is small, they use a 9M parameters model (LiteISP 8.88M, GCM 0.04M). Considering the spatial misalignment of inputs (RGBs) and targets (RAWs), they adopt a pre-trained PWC-Net [41] to warp the target RAW images aligned with RGB inputs. GCM [51] is also applied to diminish the effect of color inconsistency in the image alignment. However, since GCM alone is not enough to handle the issue satisfactorily, they use the color histogram to match the GCM output with sRGB images for better color mapping. Based on this framework, they also adopt Spectral Normalization Layer (SN) to improve model's stability and Test-time Local Converter [12] to alleviate the inconsistency of image sizes between training and testing. By doing this, they can effectively improve performance. At Track 2, due to the lens shading effect and strong misalignment, they use larger patches of 1536px randomly sampled from the FR image to train the model. Moreover they replace LiteISPNet [51] with NAFNet [9] as RevISPNet (see Figure 5), this increases model's complexity to 116M parameters. The method was implemented in PyTorch and trained using  $2 \times V100$  GPU for 5 days using cropped images, AdamW and batch size 6. Flip and rotation  $\times 8$  data augmentation is used during training. The inference is done using FR images and self-ensembles to improve color inconsistency. The authors emphasize that general FR inference is better than patch-based.

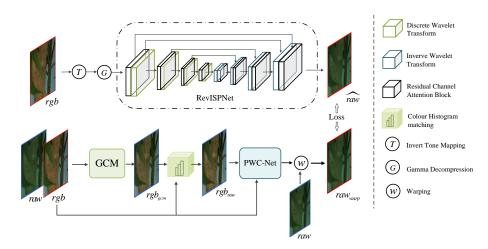


Fig. 5: Solution from HIT-IIL team, based on LiteISPNet [51] and NAFNet [9].

# 3.5 CS<sup>2</sup>U

## Yue Zhang, Beiji Zou

The team proposes "Learned Reverse ISP with soft supervision" [53], an efficient network and a new loss function for the reversed ISP learning. They propose an encoder-decoder architecture called **SSDNet** inspired by the Transformer [9,42] architecture and is straightforward. The method is illustrated in Figure 6. They exploit the unique property of RAW data, i.e. high dynamic range (HDR), by suggesting to relax the supervision to a multivariate Gaussian distribution in order to learn images that are reasonable for a given supervision. Equipped with the above two components, the method achieves an effective RGB to RAW mapping. We must note that the team uses the DeepISP S7 dataset [40], besides the proposed challenge dataset, this implies that **the results are not accurate** for this method, since they have potentially trained with extra validation data, nevertheless this should not affect the results in the "Test2" sets or "Track2".

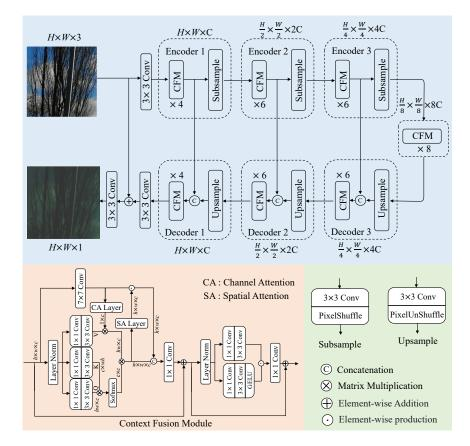


Fig. 6: SSDNet by CS<sup>2</sup>U team.

### 3.6 SenseBrains

#### Jun Jiang, Jinha Kim

The team proposes "OEMask-ReverseNet" [27], a multi-step refinement process integrating an overexposure mask. The key points are: instead of mapping RGB to RAW (Bayer pattern), the pipeline trains from RGB to demosaiced RAW [17]; the multi-step process [8] of this reverse ISP has greatly enhanced the performance of the baseline U-Net; the refinement pipeline can enhance other "reverse ISPs". The method is illustrated in Figure 8: (i) unprocess the input RGB [8] and obtain the demosaiced output [17]; (ii) using two independent U-Net [39] networks (U-Net(OE), U-Net(NOE)), estimate an overexposure mask; (iii) apply the mask to the previously obtained demosaiced RGB and finally mosaic it in a 4-channel (RGGB) RAW. They also propose a network to refine the predicted RAWs in the YUV space. The team implemented the method in Pytorch and trained using a combination of LPIPS [49], MS-SSIM-L1 and L2 loss.

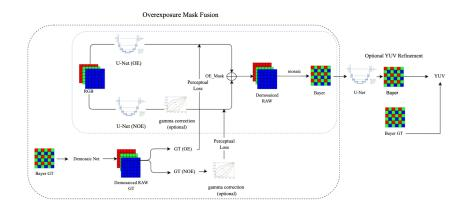


Fig. 7: "OEMask ReverseNet" by SenseBrains team.

#### 3.7 HiImage

### Zhikai Zong, Xiaoxiao Liu

Team HiImage proposed "Receptive Field Dense UNet" based on the baseline UNet [39]. The method is illustrated in Figure 8. The authors augmented the Receptive Field Dense (RFD) block [50] with a channel attention module [44]. In the first stage training, the network was trained to minimize L1 loss using Adam optimizer, learning rate 1e-4, and 256px patches as input. The model has 11M parameters, however, due to the dense connections the number of GFLOPs is high, running time is 200ms per patch in a GPU.

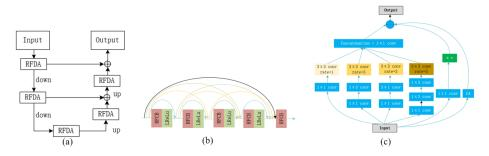


Fig. 8: "Receptive Field Dense UNet" by HiImage team.

## 3.8 Onoise

# Juan Marín Vega, Michael Sloth, Peter Schneider-Kamp, Richard Röttger

The team introduces RISP, a Reversed ISP network for RGB to RAW mapping. Authors combine model-based [13] approaches and custom layers for an end-toend RGB o RAW mapping network. In particular, they utilize Tone Mapping and Lens Correction layers from MBISPLD [13], and combine it with a custom Color Shift and a Mosaicing Layer. The method is illustrated in Figure 9. The tone mapping, color shift and lens shading are applied by a point-wise multiplication. The mosaicing layer produces an output of  $\frac{h}{2} \frac{w}{2}$  with a 2x2 convolution with stride 2. The method is implemented using Pytorch. The network was trained using Adam for 200 epochs and learning rate 1e - 4, and  $250 \times 250$  patches. Authors use a combination of the L1 and VGG19 losses. We must highlight that this model is the **smallest among the proposed ones**, the model has only 0.17M parameters, it is fast and able to process 4K images under a second. Based on internal experiments, authors emphasize that there is no clear benefit in using a computationally heavy network as CycleISP [47] in comparison to lighter or model-based approaches [13]. The code will be open-sourced.

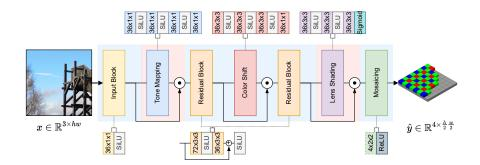


Fig. 9: "RISP" approach by Onoise team.

# 3.9 OzU VGL

# Furkan Kınlı, Barış Özcan, Furkan Kıraç

The team proposes "Reversed ISP by Reverse Style Transfer" [33]. Based on their previous work [29,30], they propose to model the non-linear operations required to reverse the ISP pipeline as the style factor by using reverse style transferring strategy. The architecture has an encoder-decoder structure as illustrated in Figure 10. Authors assume the final sRGB output image has additional injected style information on top of the RAW image, and this additional information can be removed by adaptive feature normalization. Moreover, they employ a waveletbased discriminator network, which provides a discriminative regularization to the final RAW output of the main network. This architecture has 86.3M parameters, mostly due to the style projectors for each residual block. This method was implemented in PyTorch and trained for 52 epochs using patches, Adam with the learning rate of 1e - 4. The code will be open-sourced.

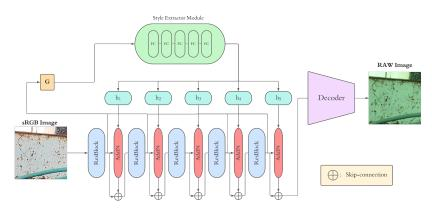


Fig. 10: "Reversed ISP by Reverse Style Transfer" approach by OzU VGL.

# 3.10 PixelJump

#### Li Leyi

The proposed solution was focused on aligned image pairs (Track 1). The mapping between RAW and sRGB is divided into two parts: pixel-independent mapping (e.g. white balance, color space transformation) and local-dependent mapping (e.g. local engancement). The proposed method implemented the **pixellevel** mapping as "backend" using global colour mapping module proposed in [11] to learn the pixel-independent mapping between RAW and sRGB. Then, the **local enhancement** module (encoder-decoder [52] and ResNet structure [18]) is added to deal with the local-dependent mapping. Ultimately, the outputs of these three modules were fused by a set of learned weights from the weight predictor inspired by [48]. The method is implemented in PyTorch and trained using  $8 \times RTX 3090$  GPU, and batch size 2; it processes a patch in 40ms on GPU.

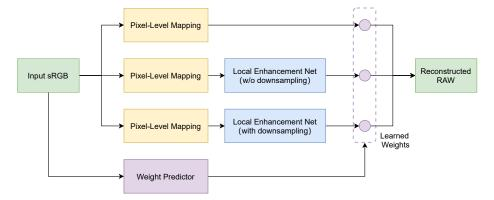


Fig. 11: PixelJump method overview.

# 3.11 CVIP

## SM Nadim Uddin, Dipon Kumar Ghosh, Yong Ju Jung

The team proposes "Reverse ISP Estimation using Recurrent Dense Channel-Spatial Attention". This method is illustrated in Figure 12. Authors compare their method directly with CycleISP [47] and improve considerably (+5dB). The method was implemented in PyTorch 1.8 and trained for 2 days using a RTX 3090 GPU. MAD and SSIM were used as loss functions. The method has only 2.8M parameters (724 GFLOP) and it can unprocess a 252px RGB in 10ms (using GPU). This method can generalize to unseen sensors as shown in Table 1, however, authors detected a bias towards indoor images.

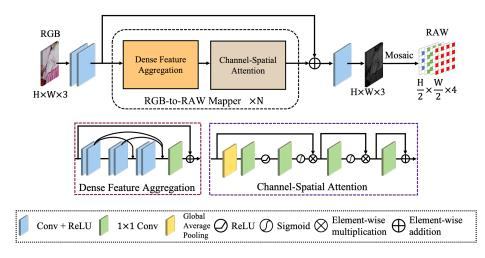


Fig. 12: CVIP method overview.

Table 2: Team information summary. "Input" refers to the input image size used during training, most teams used the provided patches (*i.e.* 504px or 496px). ED indicates the use of "Extra Datasets" besides the provided challenge datasets. ENS indicates if the solution is an "Ensemble" of multiple models. FR indicates if the model can process "Full-Resolution" images (*i.e.* 3024  $\times$  4032)

Team	Input	Epochs	ED	ENS	$\mathbf{FR}$	# Params. (M)	Runtime (ms)	GPU
NOAHTCV	(504, 504)	500	X	X	1	5.6	25	V100
MiAlgo	(3024, 4032)	3000	X	X	1	4.5	18	V100
CASIA LCVG	(504, 504)	300K it.	1	1	1	464	219	A100
$CS^2U$	(504, 504)	276K it.	1	1	1	105	1300	3090
HIT-IIL	(1536, 1536)	1000	X	X	1	9/116	19818 (cpu)	V100
SenseBrains	(504, 504)	220	X	1	1	69	50	V100
PixelJump	(504, 504)	400	X	1	1	6.64	40	3090
HiImage	(256, 256)	600	X	X	1	11	200	3090
OzU VGL	(496, 496)	52	X	X	1	86	6	2080
CVIP	(504, 504)	75	X	X	1	2.8	400	3090
Onoise	(504, 504)	200	X	X	1	0.17	19	Q6000

# 4 Conclusions

The AIM 2022 Reversed ISP Challenge promotes a novel direction of research aiming at solving the availability of RAW image datasets by leveraging the abundant and diverse RGB counterparts. To the best of our knowledge, this is the first work that analyzes how to recover raw sensor data from the processed RGBs (*i.e.* reverse the ISP transformations) using real smartphones and learned methods, and evaluating the quality of the unprocessed synthetic RAW images. The proposed task is essentially an ill-posed inverse problem, learning an approach to approximate inverse functions of real-world ISPs have implicit **limitations**, for instance the quantization of the 14-bit RAW image to the 8-bit RGB image lead to inevitable information lost. The presented methods and benchmark gauge the state-of-the-art in RAW image reconstruction. As we can see in Table 2, most methods can unprocess full-resolution RGBs under 1s on GPU.

We believe this problem and the proposed solutions can have a positive impact in multiple low-level vision tasks that operate in the RAW domain such as denoising, demosaicing, hdr or super-resolution. For **reproducibility** purposes, we provide more information and the code of many top solutions at: https://github.com/mv-lab/AISP/tree/main/aim22-reverseisp

# Acknowledgments

This work was supported by the Humboldt Foundation. We thank the sponsors of the AIM and Mobile AI 2022 workshops and challenges: AI Witchlabs, MediaTek, Huawei, Reality Labs, OPPO, Synaptics, Raspberry Pi, ETH Zürich (Computer Vision Lab) and University of Würzburg (Computer Vision Lab). We also thank Andrey Ignatov and Eli Schwartz for their datasets used in this challenge.

# References

- Abdelhamed, A., Lin, S., Brown, M.S.: A high-quality denoising dataset for smartphone cameras. In: Proceedings of the IEEE Conference on Computer Vision and Pattern Recognition. pp. 1692–1700 (2018) 3, 4
- Abdelhamed, A., Timofte, R., Brown, M.S.: Ntire 2019 challenge on real image denoising: Methods and results. In: Proceedings of the IEEE/CVF Conference on Computer Vision and Pattern Recognition Workshops. pp. 0–0 (2019) 2
- Afifi, M., Abdelhamed, A., Abuolaim, A., Punnappurath, A., Brown, M.S.: Cie xyz net: Unprocessing images for low-level computer vision tasks. IEEE Transactions on Pattern Analysis and Machine Intelligence (2021) 2
- 4. Afifi, M., Abuolaim, A.: Semi-supervised raw-to-raw mapping. arXiv preprint arXiv:2106.13883 (2021) 3, 4
- Arad, B., Timofte, R., Ben-Shahar, O., Lin, Y.T., Finlayson, G.D.: Ntire 2020 challenge on spectral reconstruction from an rgb image. In: Proceedings of the IEEE/CVF Conference on Computer Vision and Pattern Recognition Workshops. pp. 446–447 (2020) 2
- Bhat, G., Danelljan, M., Timofte, R.: Ntire 2021 challenge on burst superresolution: Methods and results. In: Proceedings of the IEEE/CVF Conference on Computer Vision and Pattern Recognition. pp. 613–626 (2021) 2
- Blau, Y., Michaeli, T.: The perception-distortion tradeoff. In: Proceedings of the IEEE conference on computer vision and pattern recognition. pp. 6228–6237 (2018) 4, 19
- Brooks, T., Mildenhall, B., Xue, T., Chen, J., Sharlet, D., Barron, J.T.: Unprocessing images for learned raw denoising. In: Proceedings of the IEEE/CVF Conference on Computer Vision and Pattern Recognition. pp. 11036–11045 (2019) 2, 4, 5, 8, 10
- Chen, L., Chu, X., Zhang, X., Sun, J.: Simple baselines for image restoration. arXiv preprint arXiv:2204.04676 (2022) 7, 8, 9
- Chen, L., Lu, X., Zhang, J., Chu, X., Chen, C.: Hinet: Half instance normalization network for image restoration. In: Proceedings of the IEEE/CVF Conference on Computer Vision and Pattern Recognition. pp. 182–192 (2021) 5
- Chen, X., Zhang, Z., Ren, J.S., Tian, L., Qiao, Y., Dong, C.: A new journey from sdrtv to hdrtv. In: Proceedings of the IEEE/CVF International Conference on Computer Vision. pp. 4500–4509 (2021) 12
- Chu, X., Chen, L., Chen, C., Lu, X.: Improving image restoration by revisiting global information aggregation. arXiv preprint arXiv:2112.04491 (2021) 8
- Conde, M.V., McDonagh, S., Maggioni, M., Leonardis, A., Pérez-Pellitero, E.: Model-based image signal processors via learnable dictionaries. In: Proceedings of the AAAI Conference on Artificial Intelligence. vol. 36, pp. 481–489 (2022) 1, 2, 5, 6, 8, 11
- Conde, M.V., Timofte, R., et al.: Reversed Image Signal Processing and RAW Reconstruction. AIM 2022 Challenge Report. In: Proceedings of the European Conference on Computer Vision (ECCV) Workshops (2022) 2, 4
- Delbracio, M., Kelly, D., Brown, M.S., Milanfar, P.: Mobile computational photography: A tour. arXiv preprint arXiv:2102.09000 (2021) 2, 3
- Dong, X., Zhu, Y., Li, C., Wang, P., Cheng, J.: RISPNet: A network for reversed image signal processing. In: Proceedings of the European Conference on Computer Vision (ECCV) Workshops (2022) 7

- 16 Conde and Timofte et al.
- Gharbi, M., Chaurasia, G., Paris, S., Durand, F.: Deep joint demosaicking and denoising. ACM Transactions on Graphics (ToG) 35(6), 1–12 (2016) 2, 10
- He, K., Zhang, X., Ren, S., Sun, J.: Identity mappings in deep residual networks. In: European conference on computer vision. pp. 630–645. Springer (2016) 12
- Heide, F., Steinberger, M., Tsai, Y.T., Rouf, M., Pajak, D., Reddy, D., Gallo, O., Liu, J., Heidrich, W., Egiazarian, K., et al.: Flexisp: A flexible camera image processing framework. ACM Transactions on Graphics (ToG) 33(6), 1–13 (2014)
- Ignatov, A., Timofte, R., Denna, M., Younes, A., et al.: Efficient and accurate quantized image super-resolution on mobile npus, mobile ai & aim 2022 challenge: Report. In: Proceedings of the European Conference on Computer Vision (ECCV) Workshops (2022) 2
- Ignatov, A., Timofte, R., Kuo, H.K., Lee, M., Xu, Y.S., et al.: Real-time video super-resolution on mobile npus with deep learning, mobile ai & aim 2022 challenge: Report. In: Proceedings of the European Conference on Computer Vision (ECCV) Workshops (2022) 2
- Ignatov, A., Timofte, R., Zhang, Z., Liu, M., Wang, H., Zuo, W., Zhang, J., Zhang, R., Peng, Z., Ren, S., et al.: Aim 2020 challenge on learned image signal processing pipeline. In: European Conference on Computer Vision. pp. 152–170. Springer (2020) 1
- 23. Ignatov, A., Timofte, R., et al.: Efficient bokeh effect rendering on mobile gpus with deep learning, mobile ai & aim 2022 challenge: Report. In: Proceedings of the European Conference on Computer Vision (ECCV) Workshops (2022) 2
- Ignatov, A., Timofte, R., et al.: Efficient single-image depth estimation on mobile devices, mobile ai & aim 2022 challenge: Report. In: Proceedings of the European Conference on Computer Vision (ECCV) Workshops (2022) 2
- Ignatov, A., Timofte, R., et al.: Learned smartphone isp on mobile gpus with deep learning, mobile ai & aim 2022 challenge: Report. In: Proceedings of the European Conference on Computer Vision (ECCV) Workshops (2022) 1, 2
- Ignatov, A., Van Gool, L., Timofte, R.: Replacing mobile camera isp with a single deep learning model. In: Proceedings of the IEEE/CVF Conference on Computer Vision and Pattern Recognition (CVPR) Workshops (June 2020) 1, 3, 4
- Jiang, J., Kim, J., Gu, J.: Overexposure mask fusion: Generalizable reverse isp multi-step refinement. In: Proceedings of the European Conference on Computer Vision (ECCV) Workshops (2022) 10
- Karaimer, H.C., Brown, M.S.: A software platform for manipulating the camera imaging pipeline. In: European Conference on Computer Vision. pp. 429–444. Springer (2016) 2, 3
- Kınlı, F., Özcan, B., Kıraç, F.: Patch-wise contrastive style learning for instagram filter removal. In: Proceedings of the IEEE/CVF Conference on Computer Vision and Pattern Recognition (CVPR) Workshops. pp. 578–588 (June 2022) 12
- Kinli, F., Ozcan, B., Kirac, F.: Instagram filter removal on fashionable images. In: Proceedings of the IEEE/CVF Conference on Computer Vision and Pattern Recognition (CVPR) Workshops. pp. 736–745 (June 2021) 12
- Kobyzev, I., Prince, S.J., Brubaker, M.A.: Normalizing flows: An introduction and review of current methods. IEEE transactions on pattern analysis and machine intelligence 43(11), 3964–3979 (2020) 2
- Kınlı, F.O., Menteş, S., Özcan, B., Kirac, F., Timofte, R., et al.: Aim 2022 challenge on instagram filter removal: Methods and results. In: Proceedings of the European Conference on Computer Vision (ECCV) Workshops (2022) 2

- Kınlı, F.O., Özcan, B., Kirac, F.: Reversing image signal processors by reverse style transferring. In: Proceedings of the European Conference on Computer Vision (ECCV) Workshops (2022) 12
- Nam, S., Punnappurath, A., Brubaker, M.A., Brown, M.S.: Learning srgb-to-rawrgb de-rendering with content-aware metadata. In: Proceedings of the IEEE/CVF Conference on Computer Vision and Pattern Recognition (CVPR). pp. 17704– 17713 (June 2022) 2
- 35. Nguyen, R.M.H., Brown, M.S.: Raw image reconstruction using a self-contained srgb-jpeg image with only 64 kb overhead. In: Proceedings of the IEEE Conference on Computer Vision and Pattern Recognition (CVPR) (June 2016) 2
- Punnappurath, A., Brown, M.S.: Learning raw image reconstruction-aware deep image compressors. IEEE transactions on pattern analysis and machine intelligence 42(4), 1013–1019 (2019) 2
- Punnappurath, A., Brown, M.S.: Spatially aware metadata for raw reconstruction. In: Proceedings of the IEEE/CVF Winter Conference on Applications of Computer Vision. pp. 218–226 (2021) 2
- Qian, G., Wang, Y., Dong, C., Ren, J.S., Heidrich, W., Ghanem, B., Gu, J.: Rethinking the pipeline of demosaicing, denoising and super-resolution. arXiv preprint arXiv:1905.02538 (2019) 2
- Ronneberger, O., Fischer, P., Brox, T.: U-net: Convolutional networks for biomedical image segmentation. In: International Conference on Medical image computing and computer-assisted intervention. pp. 234–241. Springer (2015) 10
- Schwartz, E., Giryes, R., Bronstein, A.M.: Deepisp: Toward learning an end-to-end image processing pipeline. IEEE Transactions on Image Processing 28(2), 912–923 (2018) 1, 3, 4, 7, 9
- 41. Sun, D., Yang, X., Liu, M.Y., Kautz, J.: Pwc-net: Cnns for optical flow using pyramid, warping, and cost volume. In: Proceedings of the IEEE conference on computer vision and pattern recognition. pp. 8934–8943 (2018) 8
- Vaswani, A., Shazeer, N., Parmar, N., Uszkoreit, J., Jones, L., Gomez, A.N., Kaiser, L., Polosukhin, I.: Attention is all you need. Advances in neural information processing systems **30** (2017) 7, 9
- Wang, X., Yu, K., Wu, S., Gu, J., Liu, Y., Dong, C., Qiao, Y., Change Loy, C.: Esrgan: Enhanced super-resolution generative adversarial networks. In: Proceedings of the European conference on computer vision (ECCV) workshops. pp. 0–0 (2018) 5
- 44. Woo, S., Park, J., Lee, J.Y., Kweon, I.S.: Cbam: Convolutional block attention module. In: Proceedings of the European conference on computer vision (ECCV). pp. 3–19 (2018) 7, 10
- Xing, Y., Qian, Z., Chen, Q.: Invertible image signal processing. In: Proceedings of the IEEE/CVF Conference on Computer Vision and Pattern Recognition. pp. 6287–6296 (2021) 2
- 46. Yang, R., Timofte, R., et al.: Aim 2022 challenge on super-resolution of compressed image and video: Dataset, methods and results. In: Proceedings of the European Conference on Computer Vision (ECCV) Workshops (2022) 2
- 47. Zamir, S.W., Arora, A., Khan, S., Hayat, M., Khan, F.S., Yang, M.H., Shao, L.: Cycleisp: Real image restoration via improved data synthesis. In: Proceedings of the IEEE/CVF Conference on Computer Vision and Pattern Recognition. pp. 2696– 2705 (2020) 2, 4, 6, 11, 13
- Zeng, H., Cai, J., Li, L., Cao, Z., Zhang, L.: Learning image-adaptive 3d lookup tables for high performance photo enhancement in real-time. IEEE Transactions on Pattern Analysis and Machine Intelligence (2020) 12

- 18 Conde and Timofte et al.
- Zhang, R., Isola, P., Efros, A.A., Shechtman, E., Wang, O.: The unreasonable effectiveness of deep features as a perceptual metric. In: Proceedings of the IEEE conference on computer vision and pattern recognition. pp. 586–595 (2018) 10
- Zhang, Y., Tian, Y., Kong, Y., Zhong, B., Fu, Y.: Residual dense network for image super-resolution. In: Proceedings of the IEEE conference on computer vision and pattern recognition. pp. 2472–2481 (2018) 5, 10
- Zhang, Z., Wang, H., Liu, M., Wang, R., Zhang, J., Zuo, W.: Learning raw-to-srgb mappings with inaccurately aligned supervision. In: Proceedings of the IEEE/CVF International Conference on Computer Vision. pp. 4348–4358 (2021) 8
- Zhu, Y., Guo, Z., Liang, T., He, X., Li, C., Leng, C., Jiang, B., Zhang, Y., Cheng, J.: Eednet: enhanced encoder-decoder network for autoisp. In: European Conference on Computer Vision. pp. 171–184. Springer (2020) 12
- 53. Zou, B., Zhang, Y.: Learned reverse isp with soft supervision. In: Proceedings of the European Conference on Computer Vision (ECCV) Workshops (2022) 9

# A Appendix 1: Qualitative Results

As we pointed out in Section 2.2, we find a clear fidelity-perception tradeoff [7] in the solutions, *i.e.* some methods achieve high PSNR values, yet the generated RAW images do no look realistic. In this report, due to the visualization and space constraints, we only include samples from the best 8 ranked teams in Table 1. We provide dditional qualitative comparisons including all the teams, and supplementary material at:

https://github.com/mv-lab/AISP/tree/main/aim22-reverseisp

The following figures 13 14 15 16 show a complete comparison between the most competitive methods in Track 1 and 2. Overall, the RAW reconstruction quality is high, however, we can appreciate clear colour and texture differences between the methods. Note that the RAW images are visualized using a simple green-average demosaic, tone mapping and gamma operators. Moreover, in the case of the Track 2 (P20) images are strongly misaligned.



Ground-truth RGB



Ground-truth RAW

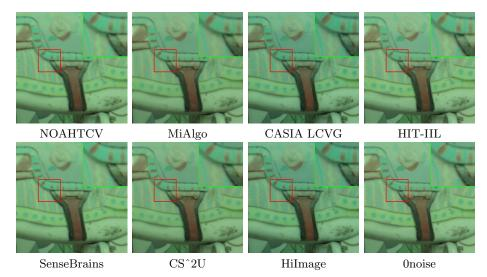




Fig. 13: Qualitative Comparison on the Track 1 (S7). We can appreciate that most methods recover accurately colors, yet struggle at recovering light intensity.



Ground-truth RGB-RAW Scene 1



NOAHTCV



SenseBrains



MiAlgo

HiImage

CASIA LCVG



HIT-IIL





Fig. 14: Qualitative Comparison of the best methods on the Track 1 (S7). As we can see, these methods can recover detailed RAW images without artifacts.

#### AIM 2022 Reversed ISP Challenge $% \mathcal{A}$ 21



Ground-truth RGB-RAW Scene 3



Ground-truth RGB-RAW Scene 4





SenseBrains



MiAlgo

HiImage

CASIA LCVG

0noise

HIT-IIL




Fig. 15: Qualitative Comparison on the Track 2 (P20). Details and intensities are recovered even for these non-aligned images (*i.e.* slightly overexposed sky).



Ground-truth RGB-RAW Scene 5

Ground-truth RGB-RAW Scene 6




Fig. 16: Qualitative Comparison of the top performing methods on Track 2 (P20). In these challenging non-aligned samples we can appreciate clear differences between methods, many cannot recover high-frequencies and produce blur artifacts.

# **B** Appendix 2: Teams and affiliations

# NOAHTCV

Members: Yibin Huang, Jingyang Peng, Chang Chen, Cheng Li, Eduardo Pérez-Pellitero, and Fenglong Song Affiliations: Huawei Noah's Ark Lab Contact: songfenglong@huawei.com

# MiAlgo

Members: Furui Bai, Shuai Liu, Chaoyu Feng, Xiaotao Wang, Lei Lei Affiliations: Xiaomi Inc., China Contact: baifurui@xiaomi.com

# CASIA LCVG

Members: Yu Zhu, Chenghua Li, Yingying Jiang, Yong A, Peisong Wang, Cong Leng, Jian ChengAffiliations: Institute of Automation, Chinese Academy of Sciences; MAICRO; AiRiA Contact: zhuyu.cv@gmail.com

## HIT-IIL

Members: Xiaoyu Liu, Zhicun Yin, Zhilu Zhang, Junyi Li, Ming Liu, Wangmeng Zuo Affiliations: Harbin Institute of Technology, China Contact: liuxiaoyu1104@gmail.com

#### **SenseBrains**

Members: Jun Jiang, Jinha Kim Affiliations: SenseBrain Technology Contact: jinhakim@sensebrain.site, jinhakim@mit.edu

# $\mathbf{C}\mathbf{S}^{2}\mathbf{U}$

Members: Yue Zhang, Beiji Zou Affiliations: School of Computer Science and Engineering, Central South University; Hunan Engineering Research Center of Machine Vision and Intelligent Medicine. Contact: yuezhang@csu.edu.cn

# HiImage

Members: Zhikai Zong, Xiaoxiao Liu Affiliations: Qingdao Hi-image Technologies Co.,Ltd (Hisense Visual Technology Co.,Ltd.) Contact: zzksdu@163.com

### **Onoise**

Members: Juan Marín Vega, Michael Sloth, Peter Schneider-Kamp, Richard Röttger Affiliations: University of Southern Denmark, Esoft Systems Contact: marin@imada.sdu.dk

# OzU VGL

Members: Furkan Kınlı, Barış Özcan, Furkan Kıraç Affiliations: Özyeğin University Contact: furkan.kinli@ozyegin.edu.tr

## PixelJump

Members: Li Leyi Affiliations: Zhejiang University Contact: lileyi@zju.edu.cn

# CVIP

Members: SM Nadim Uddin, Dipon Kumar Ghosh, Yong Ju Jung Affiliations: Computer Vision and Image Processing (CVIP) Lab, School of Computing, Gachon University. Contact: smnadimuddin@gmail.com