RecipeMind: Guiding Ingredient Choices from Food Pairing to Recipe Completion using Cascaded Set Transformer

Mogan Gim * Korea University Seoul, Korea akim@korea.ac.kr Donghee Choi * Korea University Seoul, Korea choidonghee@korea.ac.kr Kana Maruyama Sony AI Tokyo, Japan Kana.Maruyama@sony.com Jihun Choi© Sony AI Tokyo, Japan Jihun.A.Choi@sony.com

Hajung Kim Korea University Seoul, Korea hajungk@korea.ac.kr Donghyeon Park [†][©] Sejong University Seoul, Korea parkdh@sejong.ac.kr Jaewoo Kang [†]© Korea University Seoul, Korea kangj@korea.ac.kr

ABSTRACT

We propose a computational approach for recipe ideation, a downstream task that helps users select and gather ingredients for creating dishes. To perform this task, we developed RecipeMind, a food affinity score prediction model that quantifies the suitability of adding an ingredient to set of other ingredients. We constructed a large-scale dataset containing ingredient co-occurrence based scores to train and evaluate RecipeMind on food affinity score prediction. Deployed in recipe ideation, RecipeMind helps the user expand an initial set of ingredients by suggesting additional ingredients. Experiments and qualitative analysis show RecipeMind's potential in fulfilling its assistive role in cuisine domain.

CCS CONCEPTS

• Computing methodologies \rightarrow Knowledge representation and reasoning; • Applied computing;

KEYWORDS

Recipe Ideation, Computational Cooking, Ingredient Set Expansion, Food Affinity Score, Cascaded Set Transformer, Recipe Context

ACM Reference Format:

Mogan Gim *[•], Donghee Choi *[•], Kana Maruyama[•], Jihun Choi[•], Hajung Kim[•], Donghyeon Park [†], and Jaewoo Kang [†], 2022. *RecipeMind*: Guiding Ingredient Choices from Food Pairing to Recipe Completion using Cascaded Set Transformer. In *Proceedings of the 31st ACM International Conference on Information and Knowledge Management (CIKM '22), October 17–21, 2022, Atlanta, GA, USA.* ACM, New York, NY, USA, 11 pages. https://doi.org/10. 1145/3511808.3557092

CIKM '22, October 17–21, 2022, Atlanta, GA, USA

© 2022 Association for Computing Machinery. ACM ISBN 978-1-4503-9236-5/22/10...\$15.00 https://doi.org/10.1145/3511808.3557092

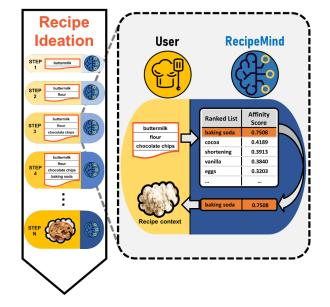


Figure 1: Overview of Recipe Ideation. RecipeMind guides the user's choices from *food pairing* (Step 1) shown on left side in Recipe Ideation) to *recipe completion* (Step N). In the middle of ideation (Step 3), RecipeMind recommends adding baking soda to current set based on its score predictions.

1 INTRODUCTION

Professional chefs and home cooks have pursued to create new dishes and formulate novel recipe ideas which are important tasks in culinary domain. Some recipe ideas derive from existing dishes while others are created from novel ingredient combinations. As a recipe comprises a set of ingredients and sequence of cooking instructions, one may want to brainstorm a recipe starting with a set of few ingredients and consecutively expanding it with additional ones. As illustrated in Figure 1 starting with **buttermilk**, we define these consecutive steps of selecting ingredients (**flour, chocolate chips, baking soda**) as *recipe ideation*, gradually leading to recipe completion (*Chocolate Chip Cookies*).

^{*} Equal Contributors.

[†] Corresponding authors.

Permission to make digital or hard copies of all or part of this work for personal or classroom use is granted without fee provided that copies are not made or distributed for profit or commercial advantage and that copies bear this notice and the full citation on the first page. Copyrights for components of this work owned by others than ACM must be honored. Abstracting with credit is permitted. To copy otherwise, or republish, to post on servers or to redistribute to lists, requires prior specific permission and/or a fee. Request permissions from permissions@acm.org.

Recipe ideation is challenging due to vast space of cooking possibilities and complexity for flavor yet important for creative cooking in culinary domain [44]. As multiple ingredients used for cooking a dish form recipe context [38], choosing the right ingredient requires comprehensive understanding in culinary aspects such as aroma or flavor [13]. A systematic approach towards recipe ideation would involve initiating with the most basic recipe idea consisting few ingredients and iteratively updating it with new additional ingredients that goes well with its overall recipe context.

Computational approaches for assisting recipe ideation process have recently become necessary to solve these issues in culinary domain [21]. For instance, Kitchenette predicts food pairing scores [40] and RecipeBowl retrieves the best ingredient given a nearly completed recipe [24] which are deemed as earliest and latest stage of recipe ideation respectively. A more versatile computational approach deployable in *any* stages of recipe ideation may be desirable.

In this work, RecipeMind performs the ideation task by quantifying the suitability of adding an ingredient to set of other ingredients. Henceforth, we make the following definitions and formulate the objective of recipe ideation task prior to introducing our proposed model RecipeMind.

- *Ingredient Space* U: A union space containing available ingredients for recipe ideation.
- *Ingredient Set* S: An finite subset $S \in U$ containing ingredients. In addition, S_n is a *n*-sized ingredient set where $|S_n| = n$ and $n \ge 1$.
- Additional Ingredient i_a: A single ingredient to be added to current ingredient set where i_a ∈ U.
- Food Affinity Score y: A score that quantifies the suitability of adding i_a to \mathbb{S}_n resulting $\mathbb{S}_{n+1} = \mathbb{S}_n \cup \{i_a\}$ where $y \in \mathbb{R}$.

PROBLEM 1 (RECIPE IDEATION TASK). We define the objective of **Recipe Ideation Task** as finite steps of sequential ingredient set expansion. Each step involves expanding the ingredient set \mathbb{S}_n by adding another ingredient i_a which results in $\mathbb{S}_{n+1} = \mathbb{S}_n \cup \{i_a\}$.

To solve the above problem, we introduce the following two tasks.

TASK 1 (FOOD AFFINITY SCORE PREDICTION). Given an ingredient set \mathbb{S}_n and additional ingredient i_a , RecipeMind f predicts the food affinity score between \mathbb{S}_n and $\{i_a\}$ through modeling $y = f(\mathbb{S}, i_a)$.

TASK 2 (ADDITIONAL INGREDIENT RECOMMENDATION). Given an ingredient set \mathbb{S}_n , all possible ingredients $i \in \mathbb{U} - \mathbb{S}_n$ and RecipeMind f, the recommended ingredient i_a to be added to \mathbb{S}_n is based on the top-ranked affinity score predictions made by RecipeMind.

$$i_a = \arg\max f(\mathbb{S}_n, i) \tag{1}$$

To train our RecipeMind model, we constructed a large-scale dataset where each data instance is defined as (S_n , i_a , y). The data instances were built from the ingredient subset co-occurrences in the Reciptor dataset containing 507,834 recipes and 2,391 ingredients deemed as Ingredient Space U [27]. The food affinity scores were calculated based on *Significant PMI based on Document Count* and were applied to our recipe ideation task [15, 16].

We adopted the Set Transformer framework when developing the model architecture of RecipeMind [26]. To help RecipeMind jointly learn cross-relational features between ingredients in S_n and i_a , we developed Cascaded Set Transformer using *Pooling by Multihead Cross-Attention (PMX)*.

We evaluated RecipeMind's food affinity score prediction through baseline and ablation experiments with expanding ingredient subsets including unseen sizes in training set. We further analyzed the recommendation results and attention heatmaps after deploying RecipeMind in example recipe ideation scenarios to explore its understanding in recipe contexts.

As shown in Figure 1, RecipeMind encompasses from food pairing to recipe completion as it chooses the most suitable ingredient choices given *any* number of ingredients in current set. To the best of our knowledge, this work is the first attempt to introduce a data-driven approach that assists ingredient choices at *any* stage in recipe ideation. The major contributions of our work can be summarized as follows,

- We formulated a downstream task called recipe ideation which features and food affinity score prediction and additional ingredient recommendation.
- We created a large-scale dataset that contains affinity scores for each pair of *n*-sized ingredient set and additional ingredient.
- We developed RecipeMind utilizing Cascaded Set Transformers using Pooling by Multihead Cross-Attention.
- We empirically demonstrated RecipeMind's robustness in expanding set sizes through experiments and analyzed its understanding in recipe contexts throughout recipe ideation scenarios ¹.

2 RELATED WORKS

2.1 Representation Learning for Recipes

Previous works that have introduced various deep learning approaches for improved representation learning of cooking recipes. Cross-modal or multimodal approaches incorporating recipe texts with images have been introduced where some focused on improving representation learning on recipes [6, 8, 32, 33, 37, 48, 50, 53, 54]. Others utilized these features to improve recipe retrieval tasks [7, 9, 29, 58]. Few works have attempted to apply cross-modal feature learning to recipe numeracy tasks such as predicting calories [28] or food ingredient amounts [18].

Meanwhile, as recipes can be expressed as sets of ingredient, recent works have proposed set representation learning methods to effectively learn recipe-related contextual features [24, 27]. Our work also proposes to apply set representation learning to recipe ideation since it is crucial to understand various recipe context and determine the optimal ingredient to be added for the next step.

2.2 Previous Approaches related to Recipe Ideation

One of the downstream tasks related to our work is food pairing which can be deemed as the fundamental form of recipe ideation. Computational methods for food pairing have been introduced including Kitchenette. These methods utilize statistical co-occurrences

¹The source code and demo web page for RecipeMind are open for public access. (https://github.com/dmis-lab/RecipeMind , https://recipemind.korea.ac.kr)

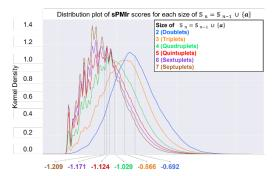


Figure 2: Distribution of *sPMIr* scores for each size of $S_n = S_{n-1} \cup \{i_a\}$ where $n \ge 2$. The mean values of *sPMIr*-based affinity scores are shown in the x-axis for each size of ingredient subset. As *n* increases, the statistic mean of food affinity scores shifts toward negative while the overall distribution becomes non-normal.

or chemical similarities of ingredient pairs [1, 39, 40]. Another downstream task related to our work is recipe completion [14, 17, 24]. These methods optimized data-driven models to predict ingredients given partial or nearly completed recipes. Our work encompasses both tasks as recipe ideation aims to guide users' choices on ingredient additions given different ingredient sets.

Other works have suggested approaches for generating recipes containing cooking instructions and/or ingredients. Various generative models using different modalities of queries such as food images, cooking videos and texts have been developed [19, 22, 43, 52, 57]. Recently, a system for recipe editing considering dietary constraints was introduced [10]. While recipe ideation and generation have common traits such as creativeness, RecipeMind guides users' ingredient choices step by step based on its predicted food affinity scores for all expanding sizes of ingredient sets.

3 DATASET

3.1 Obtaining n-sized Ingredient Subsets from Reciptor Dataset

Table 1 shows the dataset statistics involving *n*-sized ingredient subsets obtained from the Reciptor dataset. We extracted *n*-sized ingredient subsets from the Reciptor dataset containing 507,834 recipes which was originally used by Reciptor [27]. We adopted Kitchenette's approach by removing ingredients whose occurrence count does not exceed 20 [40]. As a result, we obtained 2,391 unique ingredients and used them to generate *n*-sized subsets based on their co-occurrence statistics in the Reciptor dataset [27].

While the number of possible 2-sized subsets (doublets) in our dataset is $\binom{2391}{2} = 2,857,245$, we adopted Kitchenette's approach by selecting doublets exceeding 5 occurrences in the dataset and obtained 236,297. The same criteria was applied to obtaining 3 and 4-sized subsets which resulted in a total of 1,226,767 among $\binom{2391}{3}$ and 1,952,345 among $\binom{2391}{4}$ possible subsets. Furthermore, we obtained all available 5,6 and 7-sized ingredient subsets for only testing purposes. Right side of Table 1 shows the obtained numbers of *n*-sized ingredient subsets.

CIKM '22, October 17-21, 2022, Atlanta, GA, USA

3.2 Constructing Data Instances

For each *n*-sized ingredient subset obtained from the Reciptor dataset, we firstly split each *n*-sized ingredient set S_n into a pair of S_{n-1} and its additional ingredient i_a where the total number of combinations is *n*. Therefore, the total number of data instances built from ingredient doublets, triplets and quadruplets is 236, 297 × 2, 1, 226, 767 × 3 and 1, 952, 345 × 4 respectively. The doublet-based data instances are identical to ingredient pairings as the input ingredient set is a singleton. Left side of Table 1 shows the actual numbers of data instances contained in our dataset.

3.3 Generating sPMIr-based Food Affinity Scores

We generated the affinity scores for each data instances consisting a ingredient set and its additional ingredient. Kitchenette used *Normalized Point-wise Mutual Information* (NPMI) [5, 40, 49] to formulated food pairing scores. The scores represent the co-occurrence between two different ingredients and intuitively determine whether each ingredient pair is suitable or not.

In this work, we adopted Damani's *Significant PMI based on Document Count* (sPMId) score, an improved version of PMI considering statistical significance [15, 16]. The formulation of the sPMId score between words **x**, **y** is mathematically expressed as,

where $n(\mathbf{x})$ is the number of documents that contain \mathbf{x} at least once, N is the total number of documents and δ is the parameter varying between 0 and 1. Prior to applying the sPMId-based score formulation to our task, we substituted words with ingredient subsets of varying sizes.

We propose a modified approach compatible with ingredient subsets used in the Reciptor dataset [27]. The modifications are the following,

- The documents used to calculate occurrences are the recipes which contain a full list of ingredients used for cooking.
- Given two disjoint ingredient subsets X and Y (|X ∩ Y| = 0), a co-occurrence measure is defined based on their union's occurrence (X ∪ Y).
- As our task involves adding one ingredient to current to a *N*sized ingredient set, we introduced *Significant PMI based on Recipe Count* (sPMIr) to formulate affinity scores for training RecipeMind using the above modifications.

The calculation of a sPMIr-based affinity score when adding an ingredient i_a to *n*-sized ingredient set S_n is expressed as,

$$sPMIr(\mathbb{S}, i_a) = \log \frac{r(\mathbb{S}_{\ltimes} \cup \{i_a\})}{\frac{r(\mathbb{S}_n)r(\{i_a\})}{R} + \sqrt{\max(r(\mathbb{S}_n), r(\{i_a\}))} * \sqrt{\frac{\ln\delta}{-2.0}}}$$
(3)

where $r(\mathbf{X})$ is the number of recipes that used ingredient set \mathbf{X} at least once, R is the total number of recipes, δ is set as 0.2 and $|\mathbb{S}_n \cap \{i_a\}| = 0$ since our task involves adding new ingredients. Unlike the pairing scores originally used in Kitchenette [40], the food affinity scores are not bounded since they are not normalized.

Ingred. Subset Size	Number of	Number of	Numb	er of Data Ir	istances (S_{n-}	1, <i>i</i> a, y)
$\mathbf{n} \left(\mathbb{S}_n = \mathbb{S}_{n-1} \cup \{i_a\} \right)$	Possible Subsets $\binom{2391}{n}$	Obtained Subsets \mathbb{S}_n	Total	Training	Validation	Test
$2\left(\mathbb{S}_2 = \mathbb{S}_1 \cup \{i_a\}\right)$	2.86e06	236,297	472,594	378,074	23,630	70,890
$3(\mathbb{S}_3=\mathbb{S}_2\cup\{i_a\})$	2.28e09	1,226,767	3,680,301	2,944,239	184,017	552,045
$4 (\mathbb{S}_4 = \mathbb{S}_3 \cup \{i_a\})$	1.36e12	1,952,345	7,809,380	6,247,504	390,472	1,171,404
$5 (\mathbb{S}_5 = \mathbb{S}_4 \cup \{i_a\})$	6.48e14	1,567,562	7,837,810	0	0	7,837,810
$6 (\mathbb{S}_6 = \mathbb{S}_5 \cup \{i_a\})$	2.57e17	897,874	5,387,244	0	0	5,387,244
$7 (\mathbb{S}_7 = \mathbb{S}_6 \cup \{i_a\})$	8.78e19	439,348	3,075,436	0	0	3,075,436

Table 1: Statistics of RecipeMind dataset. The filtered 2391 ingredients were used to obtain *n*-sized ingredient subsets S_n used in the 507,834 recipes from the original Reciptor dataset. Only subsets whose ingredient co-occurrence count exceeds 5 were used. The obtained *n*-sized subsets were used to construct data instances for training RecipeMind where each consists a (n - 1)-sized ingredient set S_{n-1} , its additional ingredient i_a and calculated food affinity score y. The data instances based on S_2 , S_3 , S_4 were used for training, validation and testing while the remaining ones based on S_5 , S_6 , S_7 were only used for testing.

Ingredient Set Expansion	Ingredient Set S_n [#]	Additional Ingredient <i>i</i> _a [#]	sPMIr for $\mathbb{S}_{n+1} = \mathbb{S}_n \cup \{i_a\}$ [#]	
		baking soda [31840]	0.6887 [7510]	
		vanilla [29857]	0.6810 [6941]	
Adding baking soda	flour, eggs [20205]	nuts [5375]	0.6521 [1393]	
to flour, eggs	noui, eggs [20205]	romaine lettuce [2009]	-1.5531 [6]	
		red wine vinegar [6999] -1.5546 [12]		
		cucumbers [4196]	-1.5869 [6]	
		nuts [5375]	0.7582 [941]	
		vanilla [29857]		
Adding nuts	flour, eggs, baking soda [7510]	buttermilk [8217]		
to flour, eggs, baking soda	nour, eggs, baking soda [7510]	parmesan cheese [29226]		
		garlic powder [21429]	-1.8993 [6]	
		garlic cloves [65879]	-2.1562 [9]	
Adding i_a to S_3	flour eggs nuts [1393]	baking soda [31840]	0.5669 [941]	
given a fixed set S_4	flour nuts baking soda [1443]	eggs [77046]	0.3849 [941]	
flour, eggs, baking soda, nuts	eggs nuts baking soda [1249]	flour [56501]	0.3155 [941]	

Table 2: Examples of data instances from RecipeMind dataset with calculated scores and occurrence counts ([#]) in original dataset. The first two merged rows show ingredient set expansion examples based on calculated food affinity scores (sPMIr) where each example has a list of 3 highest- and lowest-scoring ingredients. For example, given *flour* and *eggs*, adding *baking soda* gives the highest score (0.6887) while adding *cucumbers* gives the lowest (-1.5869). The last merged row shows sPMIr scores being calculated differently based on the selected additional ingredient within ingredient set (*flour, eggs, baking soda, nuts*).

3.4 Preliminary Analysis on Generated Food Affinity Scores

Figure 2 shows the distribution of sPMIr scores for each size of $\mathbb{S}_{n+1} = \mathbb{S}_n \cup \{i_a\}$ where $n \ge 1$. The sPMIr-based food affinity scores calculated based on ingredient doublets (n = 2) and triplets (n = 3) show normal distributional behavior. However, the distribution tends to become skewed towards negative as the size increases. The shifting distribution of affinity scores may pose challenges to RecipeMind's generalization in expanding sets.

Table 2 shows the calculated sPMIr-based affinity scores for example ingredient combinations actually used in the Reciptor dataset. Given an ingredient set **flour** and **eggs**, the top scoring additional ingredients are **baking soda**, **vanilla** and **nuts**. These three ingredients are known to be popularly used with **flour** and **eggs** in baking recipes [41, 47].

Higher co-occurrence counts between S_n and i_a have the tendency to result in higher affinity scores. For example, while **nuts**, **red wine vinegar** and **cucumbers** have similar occurrences in the dataset, adding **nuts** yields the highest affinity score among them due to its co-occurrence with **flour** and **eggs**. The same applies to adding **vanilla** compared to **parmesan cheese**, **garlic cloves** given **flour**, **eggs** and **baking soda**. Moreover, adding relatively unpopular ingredients may be compensated with higher scores as long as their co-occurrence with current set of ingredients is relatively higher. For instance, while adding **vanilla** yields a higher affinity score than **nuts**, an expanded set added with **baking soda** yields an opposite order of affinity scores. While **nuts** have been used less than **vanilla** fourfold, their co-occurrence with **flour**, **eggs** and **baking soda** is rewarded by sPMIr-based score formulation.

The pairing scores for \mathbb{S}_2 are symmetric (i.e. adding **x** to {**y**} and vice versa results the same score). However, different combinations of $(\mathbb{S}_n, i_a), n > 2$ resulted in different food affinity scores as shown in the last 3 rows of table 2. These characteristics presented the necessity of understanding the inter-relational features between recipe context of \mathbb{S}_n and i_a .

Inferring the missing relations between \mathbb{S}_n and i_a from $\mathbb{S}_{n+1} = \mathbb{S}_n \cup \{i_a\}$ is important in recipe ideation. We performed *ingredient* subset-based data split for partitioning the *n*-sized ingredients subsets (n = 2, 3, 4) into training, validation and test purposes (8:0.5:1.5). The validation data instances were used for searching the optimal hyper-parameters for RecipeMind. We ensured that data instances ($\mathbb{S}_{n-1}, i_a, \mathbf{y}$) in different partitions do not share the same ingredient subset \mathbb{S}_n . The remaining ingredient subsets (n = 5, 6, 7) were used for only testing purposes.

Encoder Modules using Cascaded Transformer Additional Ingredient Set S Ingredient {a₀} •••• 000 ••• 000 ••• SAB1 PMX1 S₁ a₁ SAB2 PMX2 S₂ a_2 SAB3 PMX3 S₃ a_3 Sum Pooling 00 ••• 00 $\mathbf{S}_{\mathbf{C}}$ Concatenate MLP Affinity Score y Affinity Scoring Module

Figure 3: Model Archtitecture of RecipeMind. S₀, a_0 is the set of *n* ingredients n and its additional ingredient i_a both

set of *n* ingredients n and its additional ingredient i_a both encoded ingredient-wise by a shared MLP. S_l and a_l are intermediate encoded representations while S_C and a_C are final contextual representations used to predict a food affinity score.

4 MODEL ARCHITECTURE OF RECIPEMIND

4.1 Overview

RecipeMind $(f(\mathbb{S}_n, a_i) = y)$ takes a *n*-sized ingredient set \mathbb{S}_n and an additional ingredient i_a as input to predict the food affinity score of the updated (n + 1)-sized set $\mathbb{S}_n \cup \{i_a\}$. It consists of three modules which are the Ingredient Set encoder, Additional Ingredient encoder and Affinity Scoring module. Figure 3 shows an overall description for RecipeMind's model architecture.

Prior to introducing the model architecture of RecipeMind, we refer to Kitchenette built on Siamese Neural Networks which predicts food pairing scores [40]. One of the main justifications for this model design choice is the homogeneity of two inputs (*ingredients*). Meanwhile, Reciptor and RecipeBowl employed Set Transformers effective representation learning of recipes [24, 27] where both models handle *ingredient sets*.

As the additional ingredient i_a can be deemed as a 1-sized *ingre*dient set, we may merge two model design choices. However, we propose an alternative approach by using *Cascaded Set Transformers* with Pooling by Multihead Cross-Attention.

4.2 Ingredient Set Encoder Module

The initial word-based representations of ingredients in *n*-sized set S_n are encoded to S_0 by a 2-layered element-wise multi-layer perceptron (MLP) shared in both encoder modules. We used 300-dimensional FlavorGraph embeddings previously trained based on chemical relationships between food ingredients and flavor compounds [39]. The dimension sizes for the encoded ingredients are uniformly set to h = 128.

The shared MLP that takes both representations $\mathbb{S}_{n+1} = \mathbb{S}_n \cup \{a_i\}$ ingredient-wise as input is mathematically expressed as,

$$\mathbf{H} = \sigma(\text{Dropout}(\text{Linear}_{shared1}(\mathbb{S}_{n+1}))) \tag{4}$$

$$\mathbb{S}_0 \cup \{\mathbf{a}_0\} = \sigma(\operatorname{Dropout}(\operatorname{Linear}_{shared2}(\mathbf{H}))) \tag{5}$$

where $\mathbf{S}_0 \in \mathbb{R}^{n \times 128}$ and $\mathbf{a}_0 \in \mathbb{R}^{128}$ are the *n* 128-dimensional encoded ingredient embeddings in the current set and 128-dimensional additional ingredient embedding. The weights and bias in Linear_{shared1} and Linear_{shared2} are $W_{shared1} \in \mathbb{R}^{300 \times 128}$, $b_{shared1} \in \mathbb{R}^{128}$ and $W_{shared2} \in \mathbb{R}^{128 \times 128}$, $b_{shared2} \in \mathbb{R}^{128}$ respectively. σ is the Rectified Linear Unit (ReLU) activation function while Dropout is dropout layer with probability of 0.025.

The encoded ingredients in current set are propagated through 3 stacked Set Attention Blocks (SAB) followed by Sum Pooling [26]. Each successive SAB uses self-attention mechanism to encode higher order ingredient-ingredient relations and form recipe context based on the set of ingredients [24].

The Ingredient Set encoder in RecipeMind taking an *n*-sized encoded ingredient set S_n as input is mathematically expressed as

$$\mathbf{S}_0 = \mathrm{MLP}_{shared}(\mathbb{S}_n) \tag{6}$$

$$S_l = SAB_l(S_{l-1})(l = 1, 2, 3)$$
 (7)

$$\mathbf{S}_C = \mathrm{SumPool}(\mathbf{S}_3) \tag{8}$$

 $S_l \in \mathbb{R}^{n \times 128}$ is a set of *n* 128-dimensional ingredient embbedings encoded by the *l*th SAB (**SAB**_{*l*}). $\mathbb{S}_C \in \mathbb{R}^{128}$ is a 128-dimensional contextualized embedding for the current ingredient set. SumPool is a permutation-invariant sum pooling operator.

Each SAB is defined as a Multihead Attention Block (MAB) using the same elements as query, key and value [26, 51] and applies self-attention to a set of elements. The SABs followed by the Sum Pooling operator of the Recipe Idea Encoding Layer are mathematically expressed as,

$$\mathbf{SAB}_{l}(\mathbf{S}_{l-1}) = \mathrm{MAB}_{l}(\mathbf{S}_{l-1}, \mathbf{S}_{l-1})$$
(9)

$$MAB(\mathbf{X}, \mathbf{Y}) = LayerNorm(\mathbf{H} + RFF_1(\mathbf{X}))$$
(10)

$$\mathbf{H} = \text{LayerNorm}(\mathbf{X} + \text{RFF}_2(\text{MultiAttn}(\mathbf{X}, \mathbf{Y}, \mathbf{Y})))$$
(11)

SAB_l is the *l*th Set Attention Block, MAB_l is the *l*th Multihead Attention Block, LayerNorm is layer-wise normalization [3] and RFF is row-wise feedforward layer consisting three consecutive MLPs without Dropout layer and using ReLU as non-linear activation function. MultiAttn is an attention mechanism module with 8 heads [51] where the attention weights in each head given query vectors $\mathbf{Q} \in \mathbb{R}^{n_q \times 128}$, key vectors $\mathbf{K} \in \mathbb{R}^{n_k \times 128}$ and value vectors $\mathbf{V} \in \mathbb{R}^{n_k \times 128}$ are calculated.

CIKM '22, October 17-21, 2022, Atlanta, GA, USA

CIKM '22, October 17-21, 2022, Atlanta, GA, USA

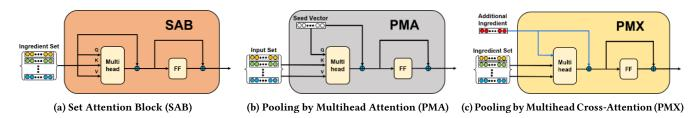


Figure 4: Attention blocks used in Set Transformer framework and RecipeMind. The SAB (a) encodes the ingredients using self-attention. The PMA (b) aggregates the set of elements using trainable seed vector. The PMX (c) used in RecipeMind's Cascaded Transformer encodes the additional ingredient based on its cross-attention against set of ingredients.

The aggregation of ingredient-wise representations S_3 from the last SAB is mathematically expressed as follows,

$$\mathbf{S}_C = \mathrm{SumPool}(\mathbf{S}_3) \tag{12}$$

.....

$$SumPool(S_3) = \sum_{j=0}^{|S_3|} i_j$$
(13)

where SumPool is a permutation-invariant Sum Pooling operator that performs element-wise summation of the ingredient representations $i_j \in S_3$.

4.3 Additional Ingredient Encoder Module

The authors of Set Transformer framework introduced Pooling by Multihead Attention (PMA) as illustrated in Figure 4b [26]. In this block, element-wise representations in set are aggregated by attending them to a single trainable seed vector. Adopting the methods proposed in PercieverIO and PICASO [23, 56], we devised Pooling by Multihead Cross-Attention (PMX) to improve representation learning on i_a in different recipe contexts. As shown in Figure 4c, PMX is a variant of PMA where a set of items is aggregated based on multihead attention applied on another item instead of the seed vector [26].

The additional ingredient is refined through the shared MLP and 3 successive PMX blocks where each intermediate representation a_l from the *l*th *PMX* block and its corresponding set from the *l*th SAB in Ingredient Set encoder is fed to the next l + 1th PMX layer. We denote this as *Cascaded Set Transformer* since Ingredient Set and Additional Ingredient encoder are jointly connected.

The Additional Ingredient Encoder module taking the additional ingredient i_a as input is mathematically expressed as,

$$\mathbf{a}_0 = \mathrm{MLP}_{shared}(\{i_a\}) \tag{14}$$

$$\mathbf{a}_{l} = \mathbf{PMX}_{l}(\mathbf{a}_{l-1}, \mathbf{S}_{l-1})(l = 1, 2, 3)$$
 (15)

$$\mathbf{a}_C = \mathbf{a}_3 \tag{16}$$

 $\mathbf{a}_l \in \mathbb{R}^{128}$ is a 128-dimensional ingredient embedding encoded by the *l*th PMX block (**PMX**_{*l*}) based on cross-attention between \mathbf{a}_{l-1} and \mathbf{S}_{l-1} . $\mathbf{a}_C \in \mathbb{R}^{128}$ is a 128-dimensional contextualized embedding for the additional ingredient.

The *l*th *PMX*_{*l*} block that calculates cross-attention between S_{l-1} and \mathbf{a}_{l-1} , and outputs the refined representation \mathbf{a}_l is mathematically expressed as,

$$PMX_{l}(\mathbf{a}_{l-1}, \mathbf{S}_{l-1}) = MAB_{l}(\mathbf{a}_{l-1}, \mathbf{S}_{l-1})$$
(17)

where the MAB_l is *l*th Multihead Attention Block that computes the attention weights using a_{l-1} as query vector and S_{l-1} as key and value vectors.

4.4 Affinity Scoring Module

The Affinity Scoring module concatenates the final contextual representations vector-wise from both sides of encoding layers (S_C , a_C) to predict the ideation score \hat{y} of adding an ingredient to current recipe idea and is mathematically expressed as follows,

$$\hat{y} = \text{MLP}_{score}(\mathbf{S}_C \oplus \mathbf{a}_C) \tag{18}$$

⊕ is vector-wise concatenation between two contextualized embeddings. MLP_{score} is a 2-layered MLP for predicting the food affinity score where only the intermediate layer uses Dropout and ReLU as non-linear activation. The weights, bias in the first and second linear layer of MLP_{score} are $W_{score1} \in \mathbb{R}^{256 \times 128}$, $b_{score1} \in \mathbb{R}^{128}$ and $W_{score2} \in \mathbb{R}^{128 \times 1}$, $b_{score2} \in \mathbb{R}^1$ respectively.

4.5 Model Training

We used root mean squared error as loss objective for training RecipeMind on predicting the food affinity score **y** for given \mathbb{S}_n and a_i . The optimizer used in the training process is Adam [25] where the learning rate and weight decay is set to 1e-4, 1e-5 respectively. All RecipeMind and its ablations were trained to a maximum of 30 epochs with batch size of 1024 and early stopping.

5 EXPERIMENTS AND ANALYSIS

5.1 Model Baseline and Ablations

We conducted experiments to evaluate and compare our proposed RecipeMind's performance on affinity score prediction with other baselines and ablations. We firstly made naive predictions based on the statistic mean or median of all affinity scores in training set.

Since food affinity score prediction is a newly formulated task, we borrowed the architecture used in Kitchenette, Reciptor and RecipeBowl [24, 27, 40]. As Kitchenette can only predict affinity scores when adding an ingredient to a 1-sized ingredient set ($|S_1 \cup \{i_a\}| = 2$), we only trained and tested it on data instances only based on doublets. In context of RecipeMind, both the Ingredient Set and Additional Encoder Module have weight-sharing MLPs while the Ideation Scoring Module has Wide-and-Deep layer [11].

For comparison involving larger ingredient sets, we replaced the weight-sharing MLPs with the weight-sharing Set Transformers used in Reciptor and RecipeBowl. Unlike Kitchenette, the Affinity

Mogan Gim et al

Expanding Ingredient Set		2	3	4	5	6	7
sing	mean value (-0.9661)	0.473	0.4029	0.3868	0.3998	0.4076	0.4088
Naïve Guessing	median value (-0.9830)	0.4829	0.4073	0.3843	0.3935	0.3994	0.3991
Naïv	RecipeMind	0.2285 (0.0030)	0.1560 (0.0019)	0.1338 (0.0012)	0.1307 (0.0036)	0.1493 (0.0116)	0.1821 (0.0249)
dels	Reciptor (Li et al.)	0.2285 (0.0031)	0.1662 (0.0011)	0.1443 (0.0008)	0.4830 (0.0743)	0.6810 (0.0443)	0.8837 (0.0781)
Baseline Models	RecipeBowl (Kim et al.)	0.2413 (0.0033)	0.1782 (0.0021)	0.1566 (0.0023)	0.4626 (0.1060)	0.6469 (0.0530)	0.8646 (0.0776)
Base	Kitchenette (Park et al.)	0.2247 (0.0017)					

(a) Evaluation results of main experiments using RMSE J.

Expanding Ingredient Set		2	3	4	5	6	7
sing	mean value (-0.9661)						
Naïve Guessing	median value (-0.9830)						
Naïv	RecipeMind	0.8048 (0.0060)	0.9170 (0.0023)	0.9374 (0.0014)	0.9384 (0.0023)	0.9207 (0.0069)	0.8819 (0.0160)
dels	Reciptor (Li et al.)	0.8047 (0.0059)	0.9055 (0.0013)	0.9260 (0.0010)	0.7044 (0.0789)	0.6543 (0.0273)	0.4848 (0.0332)
Baseline Models	RecipeBowl (Kim et al.)	0.7790 (0.0066)	0.8901 (0.0027)	0.9120 (0.0028)	0.6900 (0.0922)	0.6314 (0.0291)	0.4640 (0.0528)
Base	Kitchenette (Park et al.)	0.6631 (0.0032)					

(b) Evaluation results of main experiments using PCORR↑.

3

5

7

6

2

Expanding Ingredient Set		2	3	4	5	6	7
der	RecipeMind	0.2285 (0.0030)	0.1560 (0.0019)	0.1338 (0.0012)	0.1307 (0.0036)	0.1493 (0.0116)	0.1821 (0.0249)
ions on	RecipeMind w/o	0.2346	0.1698	0.1473	0.1423	0.1578	0.1859
Set Encoder	Cascaded PMX	(0.0034)	(0.0027)	(0.0020)	(0.0022)	(0.0056)	(0.0112)
Ablations	Rep the Set	0.2502	0.1837	0.1653	0.1729	0.2437	0.3558
ngredient Set	(Skianis et al.)	(0.0007)	(0.0010)	(0.0020)	(0.0083)	(0.0426)	(0.0910)
lngr	Deep Sets	0.2670	0.1945	0.1715	0.1653	0.1825	0.2153
	(Zaheer et al.)	(0.0035)	(0.0012)	(0.0009)	(0.0017)	(0.0087)	(0.0213)
s on	PMA	0.2434	0.1582	0.1344	0.3345	0.5625	0.7439
Method	(Lee et al.)	(0.0293)	(0.0031)	(0.0021)	(0.0421)	(0.0653)	(0.0865)
Ablations of	Mean Pooling	0.3098	0.2758	0.1333	0.4173	0.6221	0.8112
Pooling M		(0.0479)	(0.0023)	(0.0011)	(0.1330)	(0.0219)	(0.0272)
Abl	Max Pooling	0.2298	0.1588	0.1353	0.2399	0.3829	0.5082
Set Po		(0.0023)	(0.0010)	(0.0004)	(0.0696)	(0.0655)	(0.0579)

Figure 5: Evaluation results of baseline experiments. The columns represent the expanded set size <i>n</i> after adding an ingredient
$(S_n = S_{n-1} \cup \{i_a\})$ while colored ones indicate unseen ingredient set sizes. Darker colors in cells indicate better results.

Expanding

.8819 .0160)
.8493 .0136)
.7645 .0486)
.8097 .0186)
.6197 .0351)
.6103 .0150)
.6719 .0508)
).).).).

(a) Evaluation results of ablation experiments using RMSE $\downarrow.$

(b) Evaluation results of ablation experiments using PCORR $\uparrow.$

Figure 6: Evaluation results of ablation experiments.

Scoring Module has the same structure as RecipeMind's. These baseline models along with RecipeMind were trained and tested on data instances based on 2,3,4-sized subsets ($|\mathbb{S} \cup \{i_a\}| = 2, 3, 4$). Furthermore, we performed zero-shot testing on unseen ingredient set sizes ($|\mathbb{S} \cup \{i_a\}| = 5, 6, 7$).

The models for our baseline experiment are summarized as the following,

- Naive guessing by statistics (mean, median)
- Kitchenette
- Reciptor: Previously used for recipe representation learning, this set transformer consists 2 Induced Set Attention Blocks (ISABs) using 4 attention heads in their MABs followed by Pooling by Multihead Attention using 2 seed vectors [27]. We denote this as Reciptor for brevity.
- RecipeBowl: Previously used for recipe completion task, this set transformer consists 1 ISAB using 2 attention heads followed by Pooling by Multihead Attention using 1 seed vector [24]. We denote this as RecipeBowl for brevity.

We also conducted ablation experiments on RecipeMind's Encoder module and Set Pooling method in Ingredient Set Encoder module. The model ablations for RecipeMind's Encoder Modules are the following,

- - PMX, + weight-sharing SABs: We performed this experiment to assess the benefits of using larger weight-sharing Set Transformers. Note that RecipeMind's Set Transformer is larger than Reciptor's or Recipebowl's. We denote this as RecipeMind w/o Cascaded PMX for brevity.
- - PMX, SAB, + Rep the Set: We replaced the Set Transformer related blocks with Rep the Set [45]. Since the original implementation of Rep the Set incurs heavily computational costs, we used an approximated version of it instead. We denote this as Rep the Set for brevity.
- - PMX, SAB: We performed this experiment to verify employing deeper permutation-invariant models. This ablated model aligns with Deep Sets [55] as it only uses MLP for encoding elements. We denote this as Deep Sets for brevity.

CIKM '22, October 17-21, 2022, Atlanta, GA, USA

Step	Ingredient Set	Top 3 Recommendations by RecipeMind				
1	carrots, onions	celery	bay leaves	potatoes		
2	+ celery	potatoes	bay leaves	cabbage		
3	+ potatoes	cabbage	beef stew meat	bouillon		
4	+ cabbage	cabbage heads	tzatziki	canning salt		
5	+ cabbage heads	bouillon	tzatziki	stout beer		
6	+ bouillon	seitan	stout beer	chicken tenderloins		
7	+ seitan	chicken tenderloins	string beans	tzatziki		
8	+ chicken tenderloins	tzatziki	string beans	ditalini		

Figure 7: Ingredient recommendations yielded by RecipeMind starting with carrots and onions. Top 3 recommendations are based on their predicted food affinity scores when being added to current ingredient set. Red colors indicate the initial set of ingredients given to RecipeMind and first step. The final set of ingredients implicate RecipeMind has formed recipe context related to soups and stews.

Step	Ingredient Set	Top 3 Recommendations by RecipeMind				
1	buttermilk, flour	baking soda	vanilla	baking powder		
2	+ baking soda	baking powder	vanilla	cocoa		
3	+ baking powder	eggs	vanilla	shortening		
4	+ eggs	vanilla	cocoa	shortening		
5	+ vanilla	cocoa	shortening	sour milk		
6	+ cocoa	sour milk	Crisco	vanilla flavoring		
7	+ sour milk	baking chocolate	apple jelly	cherry juice		
8	+ baking chocolate	cherry juice	candied fruit	apple jelly		

Figure 8: Ingredient recommendations yielded by RecipeMind starting with buttermilk and flour. The final set of ingredients implicate RecipeMind has formed recipe context related to bakery products such as cakes.

5.2 Experimental Results on Food Affinity Score Prediction

All experiments were conducted on the same training-validationtest split on data instances. We trained and tested the model with different random seeds 5 times and calculated the mean and standard deviation of evaluation metrics which are root mean squared error (RMSE) and Pearson's correlation (PCORR).

Figure 5 shows the evaluation results of baseline experiments. As shown in Figure 5 RecipeMind outperformed in almost all expanding sizes of ingredient sets in both RMSE and PCORR while Kitchenette achieved the best RMSE among other models given $|\mathbb{S}_{n-1} \cup \{i_a\}| = 2$. While Reciptor and RecipeBowl achieved results for $|\mathbb{S}_{n-1} \cup \{i_a\}| = 2, 3, 4$ sub par with RecipeMind, they failed to demonstrate generalization in unseen set sizes $|\mathbb{S}_n \cup \{i_a\}| = 5, 6, 7,$ falling far behind the naive guessing baselines.

The ablation results shown in Figure 6 further support our design choices for RecipeMind's Encoder Modules and Set Pooling in its Ingredient Set Encoder module. Comparing with ablations on Set Encoder modules, RecipeMind using Cascaded Set Transformers

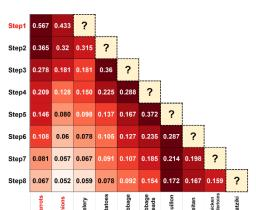


Figure 9: Attention weights extracted from RecipeMind's ideation scenario (Figure 7).

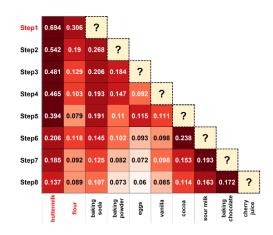


Figure 10: Attention weights extracted from RecipeMind's ideation scenario (Figure 8).

with PMX showed better results than other Encoder ablations. Comparing with ablations on Set Pooling methods, while PMA or Max Pooling showed similar performance when $|\mathbb{S}_{n-1} \cup \{i_a\}| = 2, 3, 4$, both ablations failed to generalize when $|\mathbb{S}_{n-1} \cup \{i_a\}| = 5, 6, 7$ which supports our choice of Sum Pooling. Overall, the baseline and ablation evaluative results show RecipeMind's predictability of food affinity scores in expanding ingredient set sizes including unseen ones (n = 5, 6, 7) in the training dataset.

5.3 Qualitative Analysis on RecipeMind

5.3.1 Methods

Throughout recipe ideation, recipe context may change continuously due to different ingredient choices and combinatory features in set of ingredients. To investigate this, we deployed RecipeMind in two recipe ideation scenarios where (**carrots**, **onions**) and (**butter** -**milk**, **flour**) are given as initial set of ingredients \mathbb{S}_2 . In each set expansion step of ideation scenario, RecipeMind predicts food affinity scores for all available ingredients $i \in \mathbb{U} - \mathbb{S}_n$ being added to \mathbb{S}_n . The highest scoring ingredient is selected and added to current set

Mogan Gim et al

 $(i_a = \arg \max_i f(\mathbb{S}_n, i), \mathbb{S}_{n+1} = \mathbb{S}_n \cup \{i_a\})$. We repeated this step 8 times yielding a total of 10 ingredients.

Figures 7 and 8 show the top 3 ingredient recommendations for each step of set expansion in RecipeMind's ideation scenario. For example in Figure 7 at Step 1, RecipeMind given **carrots** and **onions** predicted the highest food affinity score for **celery**. Subsequently, **celery** is added to current set which is given to RecipeMind for retrieving another ranked list of ingredient recommendations (**potatoes, bay leaves, cabbage**) at Step 2.

Figures 9 and 10 show the cross-attention weights represented in heatmaps. The attention weights between *n*-sized current ingredient set \mathbb{S}_n and additional ingredient i_a were extracted from RecipeMind's last PMX block and averaged head-wise [12, 42]. The *p*th row and *q*th column represent the *p*th ingredient set expansion step and *q*th ingredient in current set respectively. For example at Step 1, when top-scoring **celery** was added to current set of **carrots** and **onions**, the cross-attention weights of these two ingredients were calculated as 0.567 and 0.432 respectively. At Step 2, when top-scoring **potatoes** was added, the cross-attention weights were calculated as 0.365, 0.32 for **carrots** and **onions** respectively and 0.315 for the previously added **celery**. The cell colors represent the ingredient's rank of attention weight (i.e the higher, the darker).

5.3.2 Case Study 1: Narrowing Recipe Context

In the first ideation scenario shown in Figures 7 and 9, RecipeMind was given an initial set of two vegetables **carrots** and **onions** which are used in a variety of dishes such *soups & stews*, *salads* or *beef* recipes [31, 34, 46]. The attention weights in less skewed distribution from Step 1 (0.567, 0.433) to Step 2 (0.365, 0.320, 0.315) show that RecipeMind hasn't fully determined one of the 3 recipe contexts.

From Step 3 to Step 5, while the top 3 recommendations are diverse in ingredient categories, RecipeMind predicted higher affinity scores for adding vegetable ingredients. Previously added ingredients **potatoes** (0.360), **cabbage** (0.288), **cabbage heads** (0.372) were consecutively assigned with highest attention weights. We speculated that RecipeMind focused on common ingredient characteristics in determining food affinities and narrowed its recipe context to either *soups & stews* or *salads*.

After being added to the ingredient set at Step 6, **bouillon** which is the core ingredient of soups [20], has remained dominantly attentive throughout the rest of ideation (0.287, 0.214, 0.172). Follow-up additions **seitan** and **chicken tenderloins** are possible ingredient alternatives for cooking *soups & stews* dishes [2?]. As RecipeMind has further narrowed down its recipe context to *soups & stews*, we expect future ingredient additions to be highly relevant to it.

5.3.3 Case Study 2: Main and Supportive Recipe Context

In the first ideation scenario shown in Figures 8 and 10, RecipeMind was given initial set of **buttermilk** and **flour** as they are essential ingredients for *bakery* recipes [4, 35]. From Step 1 to Step 5, RecipeMind suggested more essential ingredients (**baking soda**, **baking powder**, **eggs**, **vanilla**) while maintaining its main *bakery* recipe context based on **buttermilk**.

Throughout ideation, the attention weights assigned to **butter-milk** did not relatively decay as much as the initial ingredients in first scenario (0.694, 0.542, ..., 0.185, 0.137). The top 3 recommendations from Step 6 to Step 8 were mostly supportive ingredients such

as **cherry juice** (beverage) and **apple jelly** (sweet sauces). Moreover, the previously added ingredients **cocoa** (0.238), **sour milk** (0.193), **baking chocolate** (0.172) were consecutively assigned with highest attention weights, implicating their own supportive recipe context. Merging these two recipe contexts will likely lead to chocolate cake recipes [?] served with **cherry juice** recommended at Step 8.

5.3.4 Summary

We deployed RecipeMind in two recipe ideation scenarios to examine its ingredient set expansion process and interpret the calculated cross-attention weights. Our analysis demonstrate different ingredient choices in recipe ideation lead to different recipe contexts and completion. The attention weights from each the two ideation scenarios show different changes in RecipeMind's understanding of recipe context. However, we speculate that RecipeMind is open to vast possibilities of recipe ideation and its completion depending on users' choices on ingredients.

6 CONCLUSION AND FUTURE WORK

We devised a computational approach for recipe ideation by proposing two tasks; food affinity score prediction and additional ingredient recommendation. We implemented RecipeMind using the Cascaded Set Transformer to help it jointly learn features between current ingredient set and its additional ingredient. We then trained it on our constructed dataset containing food affinity scores. Experimental results including ablations demonstrate RecipeMind's robustness in predicting affinity scores for expanding ingredient sets. Qualitative analysis provides insight in how RecipeMind understands recipe context in set of ingredients.

While our definition of recipe ideation is confined to adding ingredients to current set, we may expand this into combining two *n*, *m*-sized ingredient sets, creating different combinations of recipe context and deriving novel recipe ideas in the end. Since the food affinity scores are mainly based on co-occurrence statistics, our next step is improving RecipeMind with other important food-related aspects such as nutrition and flavor chemistry. We plan to add nutrition constraints for addressing health benefits and incorporate prior knowledge on flavor chemistry to enhance RecipeMind's robustness.

Our work is part of a collaboration with Sony AI and their Gastronomy Flagship Project, and the aim is to deploy RecipeMind in food-related applications in order to interactively help chefs create delicious, healthy and sustainable dishes by uncovering vast new opportunities in ingredient combination. We expect RecipeMind to benefit the cuisine domain and accelerate food industry development in the future.

ACKNOWLEDGEMENTS

This research was supported by the National Research Foundation of Korea (NRF-2020R1A2C3010638), the MSIT(Ministry of Science and ICT), Korea, under the ICT Creative Consilience program(IITP-2021-2020-0-01819) supervised by the IITP(Institute for Information & Communications Technology Planning & Evaluation) and Sony AI (https://ai.sony) CIKM '22, October 17-21, 2022, Atlanta, GA, USA

REFERENCES

- Yong-Yeol Ahn, Sebastian E Ahnert, James P Bagrow, and Albert-László Barabási. 2011. Flavor network and the principles of food pairing. *Scientific reports* 1 (2011), 196.
- [2] Nava Atlas. 2020. "Beefy" Vegan Seitan Stew with Potatoes and Carrots. https: //theveganatlas.com/beefy-vegan-seitan-stew-with-potatoes-carrots. Accessed: 2022-05-17.
- [3] Jimmy Lei Ba, Jamie Ryan Kiros, and Geoffrey E Hinton. 2016. Layer normalization. arXiv preprint arXiv:1607.06450 (2016).
- [4] B Bilgin, O Daglioglu, and M Konyali. 2006. Functionality of bread made with pasteurized whey and/or buttermilk. *Italian journal of food science* 18, 3 (2006).
- [5] Gerlof Bouma. 2009. Normalized (pointwise) mutual information in collocation extraction. *Proceedings of GSCL* 30 (2009), 31–40.
- [6] Micael Carvalho, Rémi Cadène, David Picard, Laure Soulier, Nicolas Thome, and Matthieu Cord. 2018. Cross-modal retrieval in the cooking context: Learning semantic text-image embeddings. In *The 41st International ACM SIGIR Conference* on Research & Development in Information Retrieval. 35–44.
- [7] Jingjing Chen, Lei Pang, and Chong-Wah Ngo. 2017. Cross-modal recipe retrieval: How to cook this dish?. In International Conference on Multimedia Modeling. Springer, 588–600.
- [8] Jingjing Chen, Bin Zhu, Chong-Wah Ngo, Tat-Seng Chua, and Yu-Gang Jiang. 2020. A study of multi-task and region-wise deep learning for food ingredient recognition. *IEEE Transactions on Image Processing* 30 (2020), 1514–1526.
- [9] Jing Jing Chen, Chong-Wah Ngo, Fu-Li Feng, and Tat-Seng Chua. 2018. Deep understanding of cooking procedure for cross-modal recipe retrieval. In Proceedings of the 26th ACM international conference on Multimedia. 1020–1028.
- [10] Meng Chen, Xiaoyi Jia, Elizabeth Gorbonos, Chinh T Hoang, Xiaohui Yu, and Yang Liu. 2020. Eating healthier: Exploring nutrition information for healthier recipe recommendation. *Information Processing & Management* 57, 6 (2020), 102051.
- [11] Heng-Tze Cheng, Levent Koc, Jeremiah Harmsen, Tal Shaked, Tushar Chandra, Hrishi Aradhye, Glen Anderson, Greg Corrado, Wei Chai, Mustafa Ispir, et al. 2016. Wide & deep learning for recommender systems. In *Proceedings of the 1st* workshop on deep learning for recommender systems. 7–10.
- [12] Kevin Clark, Urvashi Khandelwal, Omer Levy, and Christopher D Manning. 2019. What does bert look at? an analysis of bert's attention. arXiv preprint arXiv:1906.04341 (2019).
- [13] Peter Coucquyt. 2020. The Art and Science of Foodpairing. Firefly Books.
- [14] Paula Fermín Cueto, Meeke Roet, and Agnieszka Słowik. 2019. Completing partial recipes using item-based collaborative filtering to recommend ingredients. arXiv preprint arXiv:1907.12380 (2019).
- [15] Om P Damani. 2013. Improving pointwise mutual information (pmi) by incorporating significant co-occurrence. arXiv preprint arXiv:1307.0596 (2013).
- [16] Om P Damani and Shweta Ghonge. 2013. Appropriately incorporating statistical significance in PMI. In Proceedings of the 2013 Conference on Empirical Methods in Natural Language Processing. 163–169.
- [17] Marlies De Clercq, Michiel Stock, Bernard De Baets, and Willem Waegeman. 2016. Data-driven recipe completion using machine learning methods. *Trends in Food Science & Technology* 49 (2016), 1–13.
- [18] Takumi Ege and Keiji Yanai. 2018. Image-based food calorie estimation using recipe information. *IEICE TRANSACTIONS on Information and Systems* 101, 5 (2018), 1333–1341.
- [19] Tatsuki Fujii, Ryohei Orihara, Yuichi Sei, Yasuyuki Tahara, and Akihiko Ohsuga. 2020. Generating Cooking Recipes from Cooking Videos Using Deep Learning Considering Previous Process with Video Encoding. In Proceedings of the 3rd International Conference on Applications of Intelligent Systems. 1–5.
- 20] Wayne Gisslen. 2015. Essentials of professional cooking. John Wiley & Sons.
- [21] Mansi Goel and Ganesh Bagler. 2022. Computational gastronomy: A data science approach to food. Journal of Biosciences 47, 1 (2022), 1–10.
- [22] Helena H. Lee, Ke Shu, Palakorn Achananuparp, Philips Kokoh Prasetyo, Yue Liu, Ee-Peng Lim, and Lav R Varshney. 2020. RecipeGPT: Generative pre-training based cooking recipe generation and evaluation system. In *Companion Proceedings* of the Web Conference 2020. 181–184.
- [23] Andrew Jaegle, Felix Gimeno, Andy Brock, Oriol Vinyals, Andrew Zisserman, and Joao Carreira. 2021. Perceiver: General perception with iterative attention. In International Conference on Machine Learning. PMLR, 4651–4664.
- [24] Keonwoo Kim, Donghyeon Park, Michael Spranger, Kana Maruyama, and Jaewoo Kang. 2021. RecipeBowl: A Cooking Recommender for Ingredients and Recipes Using Set Transformer. *IEEE Access* 9 (2021), 143623–143633.
- [25] Diederik P Kingma and Jimmy Ba. 2014. Adam: A method for stochastic optimization. arXiv preprint arXiv:1412.6980 (2014).
- [26] Juho Lee, Yoonho Lee, Jungtaek Kim, Adam Kosiorek, Seungjin Choi, and Yee Whye Teh. 2019. Set transformer: A framework for attention-based permutation-invariant neural networks. In *International Conference on Machine Learning*. PMLR, 3744–3753.
- [27] Diya Li and Mohammed J Zaki. 2020. Reciptor: An effective pretrained model for recipe representation learning. In Proceedings of the 26th ACM SIGKDD International Conference on Knowledge Discovery & Data Mining. 1719–1727.

- [28] Jiatong Li, Ricardo Guerrero, and Vladimir Pavlovic. 2019. Deep cooking: Predicting relative food ingredient amounts from images. In Proceedings of the 5th International Workshop on Multimedia Assisted Dietary Management. 2–6.
- [29] Lin Li, Ming Li, Zichen Zan, Qing Xie, and Jianquan Liu. 2021. Multi-Subspace Implicit Alignment for Cross-Modal Retrieval on Cooking Recipes and Food Images. Association for Computing Machinery, New York, NY, USA, 3211–3215. https: //doi.org/10.1145/3459637.3482149
- [36]]chococake Blair Lornagan. [n. d.]. One Bowl Buttermilk Chocolate Cake. https: //www.theseasonedmom.com/one-bowl-buttermilk-chocolate-cake/. Accessed: 2022-05-17.
- [31] Deborah Madison. 2013. Vegetable Literacy: Cooking and Gardening with Twelve Families from the Edible Plant Kingdom, with over 300 Deliciously Simple Recipes [A Cookbook]. Ten Speed Press.
- [32] Javier Marin, Aritro Biswas, Ferda Ofli, Nicholas Hynes, Amaia Salvador, Yusuf Aytar, Ingmar Weber, and Antonio Torralba. 2018. Recipe1M: A Dataset for Learning Cross-Modal Embeddings for Cooking Recipes and Food Images. arXiv preprint arXiv:1810.06553 (2018).
- [33] Javier Marin, Aritro Biswas, Ferda Ofli, Nicholas Hynes, Amaia Salvador, Yusuf Aytar, Ingmar Weber, and Antonio Torralba. 2019. Recipe1m+: A dataset for learning cross-modal embeddings for cooking recipes and food images. *IEEE transactions on pattern analysis and machine intelligence* 43, 1 (2019), 187-203.
- [34] Michelle Mitchell, Nigel P Brunton, and Martin G Wilkinson. 2011. Impact of salt reduction on the instrumental and sensory flavor profile of vegetable soup. Food research international 44, 4 (2011), 1036–1043.
- [35] MK Mostafa, AS Hamed, YH Foda, et al. 1980. Enrichment of wheat flour with dry skim-milk and dry buttermilk and its effect on the baking quality. *Egyptian Journal of Food Science* 8, 1/2 (1980), 33–39.
- [36]]chickentenderloin Food Network. [n.d.]. Quick Chick and Noodle Soup. https://www.foodnetwork.com/recipes/rachael-ray/quick-chick-andnoodle-soup-recipe-1911660. Accessed: 2022-05-17.
- [37] Mei Nonaka, Kohei Otake, and Takashi Namatame. 2021. Evaluation of Cooking Recipes Using Their Texts and Images. In International Conference on Human-Computer Interaction. Springer, 312–322.
- [38] Luciano DS Pacifico, Larissa FS Britto, and Teresa B Ludermir. 2021. Ingredient Substitute Recommendation Based on Collaborative Filtering and Recipe Context for Automatic Allergy-Safe Recipe Generation. In Proceedings of the Brazilian Symposium on Multimedia and the Web. 97–104.
- [39] Donghyeon Park, Keonwoo Kim, Seoyoon Kim, Michael Spranger, and Jaewoo Kang. 2021. FlavorGraph: a large-scale food-chemical graph for generating food representations and recommending food pairings. *Scientific Reports* 11 (2021).
- [40] Donghyeon Park, Keonwoo Kim, Yonggyu Park, Jungwoon Shin, and Jaewoo Kang. 2019. Kitchenette: Predicting and ranking food ingredient pairings using siamese neural networks. In 28th International Joint Conference on Artificial Intelligence, IJCAI 2019. International Joint Conferences on Artificial Intelligence, 5930–5936.
- [41] Ruth Petermann. 2022. Desserts. Technical Report. Oklahoma Cooperative Extension Service.
- [42] Alessandro Raganato, Jörg Tiedemann, et al. 2018. An analysis of encoder representations in transformer-based machine translation. In Proceedings of the 2018 EMNLP Workshop BlackboxNLP: Analyzing and Interpreting Neural Networks for NLP. The Association for Computational Linguistics.
- [43] Amaia Salvador, Michal Drozdzal, Xavier Giró-i Nieto, and Adriana Romero. 2019. Inverse cooking: Recipe generation from food images. In Proceedings of the IEEE/CVF Conference on Computer Vision and Pattern Recognition. 10453–10462.
- [44] Nik Sharma. 2020. The Flavor Equation: The Science of Great Cooking Explained in More Than 100 Essential Recipes. Chronicle Books.
- [45] Konstantinos Skianis, Giannis Nikolentzos, Stratis Limnios, and Michalis Vazirgiannis. 2020. Rep the set: Neural networks for learning set representations. In International conference on artificial intelligence and statistics. PMLR, 1410–1420.
- [46] Joanne Smith. 2021. Beef. In *Cuisine, Texas*. University of Texas Press, 135–145.
 [47] Joanne Smith. 2021. Desserts and Puddings. In *Cuisine, Texas*. University of Texas
- [47] Joanne Smith. 2021. Desserts and Puddings. In *Cuisine, Texas*. University of Texas Press, 247–258.
- [48] Yu Sugiyama and Keiji Yanai. 2021. Cross-Modal Recipe Embeddings by Disentangling Recipe Contents and Dish Styles. In Proceedings of the 29th ACM International Conference on Multimedia. 2501–2509.
- [49] Chun-Yuen Teng, Yu-Ru Lin, and Lada A Adamic. 2012. Recipe recommendation using ingredient networks. In Proceedings of the 4th Annual ACM Web Science Conference. 298–307.
- [50] Yijun Tian, Chuxu Zhang, Ronald Metoyer, and Nitesh V Chawla. 2021. Recipe representation learning with networks. In Proceedings of the 30th ACM International Conference on Information & Knowledge Management. 1824–1833.
- [51] Ashish Vaswani, Noam Shazeer, Niki Parmar, Jakob Uszkoreit, Llion Jones, Aidan N Gomez, Łukasz Kaiser, and Illia Polosukhin. 2017. Attention is all you need. In Advances in neural information processing systems. 5998–6008.
- [52] Hao Wang, Guosheng Lin, Steven CH Hoi, and Chunyan Miao. 2020. Structureaware generation network for recipe generation from images. In European Conference on Computer Vision. Springer, 359–374.

CIKM '22, October 17-21, 2022, Atlanta, GA, USA

- [53] Zhongwei Xie, Ling Liu, Lin Li, and Luo Zhong. 2021. Learning Joint Embedding with Modality Alignments for Cross-Modal Retrieval of Recipes and Food Images. In Proceedings of the 30th ACM International Conference on Information & Knowledge Management. 2221–2230.
- [54] Semih Yagcioglu, Aykut Erdem, Erkut Erdem, and Nazli Ikizler-Cinbis. 2018. RecipeQA: A challenge dataset for multimodal comprehension of cooking recipes. arXiv preprint arXiv:1809.00812 (2018).
- [55] Manzil Zaheer, Satwik Kottur, Siamak Ravanbakhsh, Barnabás Póczos, Ruslan Salakhutdinov, and Alexander J Smola. 2017. Deep sets. corr abs/1703.06114

(2017). arXiv preprint arXiv:1703.06114 (2017).

- [56] Samira Zare and Hien Van Nguyen. 2021. PICASO: Permutation-Invariant Cascaded Attentional Set Operator. arXiv preprint arXiv:2107.08305 (2021).
- [57] Mengyang Zhang, Guohui Tian, Ying Zhang, and Peng Duan. 2021. Reinforcement learning for logic recipe generation: Bridging gaps from images to plans. *IEEE Transactions on Multimedia* (2021).
- [58] Bin Zhu, Chong-Wah Ngo, Jingjing Chen, and Yanbin Hao. 2019. R2gan: Crossmodal recipe retrieval with generative adversarial network. In Proceedings of the IEEE/CVF Conference on Computer Vision and Pattern Recognition. 11477–11486.