Rethinking Value Function Learning for Generalization in Reinforcement Learning

Seungyong Moon^{1,2}, **JunYeong Lee**^{1,2}, **Hyun Oh Song**^{1,2,3*} ¹Seoul National University, ²Neural Processing Research Center, ³DeepMetrics

{symoon11,mascheroni99,hyunoh}@mllab.snu.ac.kr

Abstract

Our work focuses on training RL agents on multiple visually diverse environments to improve observational generalization performance. In prior methods, policy and value networks are separately optimized using a disjoint network architecture to avoid interference and obtain a more accurate value function. We identify that a value network in the multi-environment setting is more challenging to optimize and prone to memorizing the training data than in the conventional single-environment setting. In addition, we find that appropriate regularization on the value network is necessary to improve both training and test performance. To this end, we propose Delayed-Critic Policy Gradient (DCPG), a policy gradient algorithm that implicitly penalizes value estimates by optimizing the value network less frequently with more training data than the policy network. This can be implemented using a single unified network architecture. Furthermore, we introduce a simple self-supervised task that learns the forward and inverse dynamics of environments using a single discriminator, which can be jointly optimized with the value network. Our proposed algorithms significantly improve observational generalization performance and sample efficiency on the Procgen Benchmark.

1 Introduction

In recent years, deep reinforcement learning (RL) has achieved remarkable success in various domains, such as robotic controls and games [31, 21, 37]. To apply RL algorithms to more practical scenarios, such as autonomous vehicles or healthcare systems, they should be robust against the non-stationarity of real-world environments and capable of performing well on unseen situations during deployment. However, current state-of-the-art RL algorithms often fail to generalize to unseen test environments with visual variations, even if they achieve high performance in their training environments [16, 46, 9]. This problem is referred to as *observational overfitting* [41].

Training RL agents on a finite number of visually diverse environments and testing them on unseen environments is the standard protocol for evaluating observational generalization in RL [10]. Several methods have attempted to improve generalization in this framework by adopting the regularization techniques that originate from supervised learning or training robust state representations via self-supervised learning [9, 22, 35, 30]. However, these methods have mainly focused on developing new auxiliary objectives on the existing RL algorithms intended for the conventional single-environment setting such as PPO [39]. Some recent works have investigated the interference between policy and value function optimization arising from the multiple training environments and proposed new training schemes that decouple the policy and value network training with a separate network architecture to obtain an accurate value function [11, 34].

^{*}Corresponding author

³⁶th Conference on Neural Information Processing Systems (NeurIPS 2022).

In this paper, we argue that learning an accurate value function on multiple training environments is more challenging than on a single training environment and requires sufficient regularization. We demonstrate that a value network trained on multiple environments is more likely to memorize the training data and cannot generalize to unvisited states within the training environments, which can be detrimental to not only training performance but also test performance on unseen environments. In addition, we find that regularization techniques that penalize large estimates of the value network, originally developed for preventing memorization in the single-environment setting, are also beneficial for improving both training and test performance in the multi-environment setting. However, this benefit comes at the cost of premature convergence, which hinders further performance enhancement.

To address this, we propose a new model-free policy gradient algorithm named *Delayed-Critic Policy Gradient* (DCPG), which trains the value network with lower update frequency but with more training data than the policy network. We find that the value network with delayed updates suffers less from the memorization problem and significantly improves training and test performance. In addition, we demonstrate that it provides better state representations to the policy network using a single unified network architecture, unlike the prior methods. Moreover, we introduce a simple self-supervised task that learns the forward and inverse dynamics of environments using a single discriminator on top of DCPG. Our algorithms achieve state-of-the-art observational generalization performance and sample efficiency compared to prior model-free methods on the Procgen benchmark [10].

2 Preliminaries

2.1 Observational Generalization in RL

We consider a collection of environments \mathcal{M} formulated as Markov Decision Processes (MDPs). Each environment $m \in \mathcal{M}$ is described as a tuple $(\mathcal{S}_m, \mathcal{A}, T_m, r_m, \rho_m, \gamma)$, where \mathcal{S}_m is the image-based state space, \mathcal{A} is the action space shared across all environments, $T_m : \mathcal{S}_m \times \mathcal{A} \to \mathcal{P}(\mathcal{S}_m)$ is the transition function, $r_m : \mathcal{S}_m \times \mathcal{A} \to \mathbb{R}$ is the reward function, ρ_m is the initial state distribution, and $\gamma \in [0, 1]$ is the discount factor. We assume that the state space has visual variations between different environments. While the transition and reward functions are defined as specific to an environment, we assume that they exhibit some common structures across all environments. A policy $\pi : \mathcal{S} \to \mathcal{P}(\mathcal{A})$ is trained on a finite number of training environments $\mathcal{M}_{train} = \{m_i\}_{i=1}^n$, where \mathcal{S} is the set of all possible states in \mathcal{M} . Our goal is to learn a generalizable policy that maximizes the expected return on unseen test environments $\mathcal{M}_{test} = \mathcal{M} \setminus \mathcal{M}_{train}$.

In this paper, we utilize the Procgen benchmark as a testbed for observational generalization [10]. It is a collection of 16 video games with high diversity comparable to the ALE benchmark [5]. Each game consists of procedurally generated environment instances with visually different layouts, backgrounds, and game entities (*e.g.*, the spawn locations and times for enemies), also called levels. The standard evaluation protocol on the Procgen benchmark is to train a policy on a finite set of training levels and evaluate its performance on held-out test levels [10].

2.2 Proximal Policy Optimization

Proximal Policy Optimization (PPO) is a powerful model-free policy gradient algorithm that learns a policy π_{θ} and value function V_{ϕ} parameterized by deep neural networks [39]. For training, PPO first collects trajectories τ using the old policy network $\pi_{\theta_{old}}$ right before the update. Then, the policy network is trained with the collected trajectories for several epochs to maximize the following clipped surrogate policy objective J_{π} designed to constrain the size of policy update:

$$J_{\pi}(\theta) = \mathbb{E}_{s_t, a_t \sim \tau} \left[\min \left(\frac{\pi_{\theta}(a_t \mid s_t)}{\pi_{\theta_{\text{old}}}(a_t \mid s_t)} \hat{A}_t, \ \operatorname{clip} \left(\frac{\pi_{\theta}(a_t \mid s_t)}{\pi_{\theta_{\text{old}}}(a_t \mid s_t)}, 1 - \epsilon, 1 + \epsilon \right) \hat{A}_t \right) \right],$$

where A_t is an estimate of the advantage function at timestep t. Concurrently, the value network is trained with the collected trajectories to minimize the following value objective J_V :

$$J_V(\phi) = \mathbb{E}_{s_t \sim \tau} \left[\frac{1}{2} \left(V_\phi(s_t) - \hat{R}_t \right)^2 \right],$$

where $\hat{R}_t = \hat{A}_t + V_{\phi}(s_t)$ is the value function target. It is used to compute the advantage estimates via generalized advantage estimator (GAE) [38].

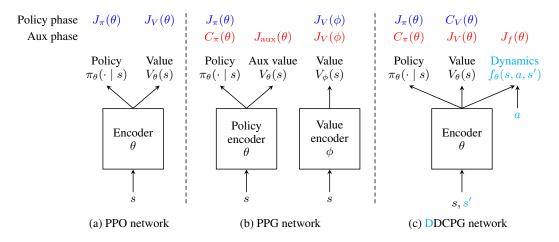


Figure 1: Network architectures for PPO, PPG, and DDCPG. The objectives J_{π} , J_V , J_{aux} , and J_f denote the policy, value, auxiliary value, and dynamics objectives, respectively. The regularizers C_{π} and C_V denote the policy and value regularizers, respectively. The blue and red terms represent optimization problems during the policy and auxiliary phases, respectively.

In practice, the policy and value networks are jointly optimized with shared parameters (*i.e.*, $\theta = \phi$), especially in image-based RL [14, 44]. For example, they can be implemented using a shared encoder followed by separate linear heads, as shown in Figure 1a. Sharing parameters is advantageous in that representations learned by each objective can be beneficial to the other. It also reduces memory costs and accelerates training time. However, a shared network architecture complicates the optimization as a single encoder should be optimized over multiple objectives whose gradients may have varying scales and directions. It also constrains the policy and value networks to be optimized under the same training hyperparameter setting, such as batch size and the number of epochs, severely limiting the flexibility of PPO.

2.3 Phasic Policy Gradient

Phasic Policy Gradient (PPG) is an algorithm built upon PPO that significantly improves observational generalization by addressing the problems of sharing parameters [11]. More specifically, PPG employs separate encoders for the policy and value networks, as shown in Figure 1b. In addition, it introduces an auxiliary value head V_{θ} on top of the policy encoder in order to distill useful representations from the value network into the encoder. For training, PPG alternates between policy and auxiliary phases. During the policy phase, which is repeated N_{π} times, the policy and value networks are trained with newly-collected trajectories to optimize the policy and value objectives from PPO, respectively. Then, all states and value function targets in the trajectories are stored in a buffer \mathcal{B} . During the auxiliary phase, the auxiliary value head and the policy network are jointly trained with all data in the buffer to optimize the following auxiliary value objective J_{aux} and policy regularizer C_{π} :

$$J_{\text{aux}}(\theta) = \mathbb{E}_{s_t \sim \mathcal{B}} \left[\frac{1}{2} \left(V_{\theta}(s_t) - \hat{R}_t \right)^2 \right], \ C_{\pi}(\theta) = \mathbb{E}_{s_t \sim \mathcal{B}} \left[D_{\text{KL}}(\pi_{\theta_{\text{old}}}(\cdot \mid s_t) \parallel \pi_{\theta}(\cdot \mid s_t)) \right]$$

where $\pi_{\theta_{\text{old}}}$ is the policy network right before the auxiliary phase and D_{KL} denotes the KL divergence. In other words, the value network is distilled into the policy encoder while maintaining the outputs of the policy network unchanged. Moreover, the value network is additionally trained with all data in the buffer to optimize the value objective from PPO to obtain a more accurate value function. It is worth noting that the training data size in the auxiliary phase is N_{π} times larger than the policy phase. It has been claimed that the distillation of a better-trained value network with a separate architecture and the additional training for a more accurate value network can improve observational generalization performance and sample efficiency [11].

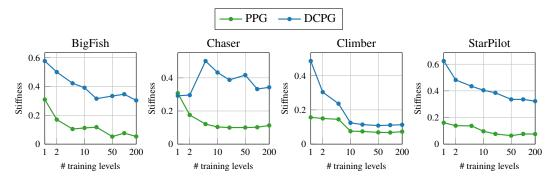


Figure 2: Average stiffness of value networks for PPG and DCPG on 4 Procgen games while varying the number of training levels.

3 Motivation

3.1 Difficulty of Training Value Network on Multiple Training Environments

We begin by investigating the difficulty of obtaining an accurate value network across multiple training environments. Indeed, learning a value network that better approximates the true value function on the given training environments can result in improved training performance [42]. However, even in a simple setting where an agent is trained on a single environment, it has been shown that a value network is likely to memorize the training data and unable to extrapolate well to unseen states even in the same training environment [26, 23, 12, 17]. This problem can be exacerbated when the number of training environments increases. Intuitively, given the fixed number of environment steps, the value network will be provided fewer training samples per environment and rely more on memorization.

To corroborate this claim, we measure the stiffness of the value network between states (s, s') while varying the number of training environments [18, 6], which is defined by

$$\rho(s,s') = \frac{\nabla_{\phi} J_V(\phi;s)^{\mathsf{T}} \nabla_{\phi} J_V(\phi;s')}{\|\nabla_{\phi} J_V(\phi;s)\|_2 \|\nabla_{\phi} J_V(\phi;s')\|_2}$$

Low stiffness indicates that updating the network parameters toward minimizing the value objective for one state will have a negative effect on the minimization of the value objective for other states [6]. That is, the value network is less able to adjust its parameter to predict the true value function across different states and instead tends to memorize only the states it has encountered. More specifically, we train PPG agents on the Procgen games while increasing the number of training levels from 0 to 200 and compute the average stiffness across all state pairs in a mini-batch of size 2^{14} (=16,384) throughout training. The detailed experimental settings and results can be found in Appendix A.

The green lines in Figure 2 show that the stiffness of the value network decreases as the number of training environments increases, as expected. It implies that the value network trained on multiple environments is more likely to memorize the training data and cannot accurately predict the values of unvisited states from the training environments. This memorization problem brings us to train a value network with sufficient regularization.

3.2 Training Value Network with Explicit Regularization

Next, we examine the effectiveness of value network regularization in the multi-environment setting. We consider applying two existing regularization techniques developed to prevent the memorization problem in the single-environment setting, especially when training data is limited. The first method is discount regularization (DR), which trains a myopic value network with a lower discount factor γ' [33]. The second method is activation regularization (AR), which optimizes a value network with L_2 penalty on its outputs:

$$J_V^{\text{reg}}(\phi) = \mathbb{E}_{s_t \sim \tau} \left[\frac{1}{2} \left(V_\phi(s_t) - \hat{R}_t \right)^2 + \frac{\alpha}{2} V_\phi(s_t)^2 \right],$$

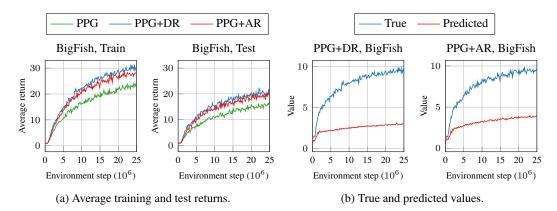


Figure 3: (a) Training and test performance curves of PPG, PPG+DR, and PPG+AR on BigFish. (b) True and predicted values measured at the initial states of training environments for PPG+DR and PPG+AR on BigFish. The mean is computed over 10 different runs.

where $\alpha > 0$ is the regularization coefficient [3]. We train PPG agents with each of these two methods using 200 training levels on the Procgen games. We reduce the discount factor from $\gamma = 0.999$ to $\gamma' = 0.995$ for PPG+DR and use $\alpha = 0.05$ for PPG+AR. We measure the average training and test returns to evaluate the training performance and its transferability to unseen test environments.

As shown in Figure 3a, the value network regularization improves the training and test performance of PPG on BigFish to some extent. It implies that explicitly suppressing the value network also helps to mitigate memorization in the multi-environment setting. We also observe that these regularization methods improve the training and test performance across all Procgen games on average. The detailed experimental setting and results can be found in Appendix B.

Despite its effectiveness, explicit value network regularization can lead to a suboptimal solution as the number of environment steps increases. Figure 3b shows the true and predicted values measured at the initial states of the training environments for PPG+DR and PPG+AR on BigFish. The predicted values with explicit regularization reach a plateau too quickly, suggesting that excessive regularization later hinders the value network from learning an accurate value function. This motivates us to develop a more flexible regularization method that boosts training and test performance while allowing the value network to converge to true values.

4 Delayed-Critic Policy Gradient

In this section, we present a novel model-free policy gradient algorithm called *Delayed-Critic Policy Gradient* (DCPG), which effectively addresses the memorization problem of the value network in a simple and flexible manner. The key idea is that the value network should be optimized with a larger amount of training data to avoid memorizing a small number of recently visited states, based on the stiffness analysis in Section 3.1. Furthermore, the value network should be optimized with a delay compared to the policy network to implicitly suppress the value estimate, based on the regularization analysis in Section 3.2.

4.1 Algorithm

DCPG follows a similar procedure to PPG by alternating policy and auxiliary phases. Still, it employs a shared network architecture in the same way as PPO and does not require any additional auxiliary head, as shown in Figure 1c. During the policy phase, which occurs more frequently but with less training data than the auxiliary phase, the policy network is trained with newly-collected trajectories to optimize the policy objective from PPO. In contrast, the value network is constrained to preserve its outputs by optimizing the following value regularizer C_V :

$$C_V(\theta) = \mathbb{E}_{s_t \sim \tau} \left[\frac{1}{2} \left(V_{\theta}(s_t) - V_{\theta_{\text{old}}}(s_t) \right)^2 \right],$$

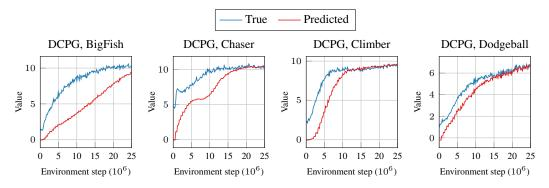


Figure 4: True and predicted values measured at the initial states of training environments for DCPG agents on 4 Procgen games. The mean is computed over 10 different runs.

where $V_{\theta_{\text{old}}}$ is the old value network right before the policy phase. Then, all states and value function targets in the trajectories are stored in a buffer.

During the auxiliary phase, the value network is trained with a larger number of data in the buffer to optimize the value objective from PPO. In contrast, the policy network is constrained to preserve its outputs by optimizing the policy regularizer. Note that since the value network shares the same encoder as the policy network, optimizing the value objective directly plays the role of representation learning for the policy network. Thus, unlike PPG, DCPG does not require an additional auxiliary head for feature distillation. The overall procedure of DCPG can be found in Algorithm 1.

Algorithm 1 Dynamics-aware Delayed-Critic Policy Gradient (DDCPG)	
Require: Policy network π_{θ} , value network V_{θ} , dynamics discriminator f_{θ}	
1: for phase = $1, 2,$ do	
2: Initialize buffer \mathcal{B}	
3: for iter = 1, 2,, N_{π} do	Policy phase
4: Sample trajectories τ using π_{θ} and compute value function target \hat{R}_t for each sta	ate $s_t \in \tau$
5: for epoch = $1, 2,, E_{\pi}$ do	
6: Optimize policy objective $J_{\pi}(\theta)$ and value regularizer $C_V(\theta)$ with τ	
7: end for	
8: Add (s_t, a_t, \hat{R}_t) to \mathcal{B}	
9: end for	
10: for iter = $1, 2,, E_{aux}$ do	▷ Auxiliary phase
11: Optimize value objective $J_V(\theta)$, dynamics objective $J_f(\theta)$, and policy regularized	ter $C_{\pi}(\theta)$ with \mathcal{B}
12: end for	
13: end for	

4.2 Value Network Analysis of Delayed Critic Update

The delayed critic update in DCPG can function as implicit regularization of the value network. Since the policy improvement is not immediately reflected in the value network, it encourages smaller value estimates than the true values. To validate this claim, we train DCPG agents using 200 training levels on the Procgen games and measure the true and predicted values at the initial states of the training levels. Figure 4 shows the value estimates are kept lower than the true values at the early stage of training but recover the true values as training progresses. More results can be found in Appendix C.

We also evaluate the effectiveness of the delayed critic update in mitigating the memorization problem by measuring the stiffness of the value network as done in Section 3.1. The blue lines in Figure 2 show that DCPG has higher stiffness than PPG, implying that the value network of DCPG is more robust against memorization. We conclude that the delayed critic update serves as an effective regularizer for the value network. More results can be found in Appendix A.

4.3 Learning Forward and Inverse Dynamics with Single Discriminator

In the context of multi-task learning, learning an auxiliary task can operate as a good regularizer that prevents memorization in the main task [36]. Motivated by this, we consider learning an auxiliary task using the representations from the encoder and jointly learning the value network with the auxiliary objective. Suppose the buffer \mathcal{B} used in the auxiliary phase contains a transition tuple (s_t, a_t, s_{t+1}) . Since the transition function from each environment is assumed to have the same underlying structure, it is natural to train a neural network that models the forward dynamics of environments in the latent space of the encoder. Concretely, a dynamics head f_{θ} takes the embedding of the current state s_t and the current action a_t as inputs and predicts the embedding of the next state s_t . However, it is well known that a forward dynamics model using a neural network tends to overfit a small number of training data and make poor predictions on unseen states [8]. To address this, we consider learning the forward dynamics by training a discriminator that determines whether the next state is valid, given the current state and action:

$$f_{\theta}(s_t, a_t, s_{t+1}) = 1, \ f_{\theta}(s_t, a_t, \hat{s}_{t+1}) = 0, \ \hat{s}_{t+1} \in \mathcal{B} \setminus \{s_{t+1}\}.$$

Such a discriminator might discard information about the action to distinguish whether a transition is valid. For example, the discriminator can predict the valid transition by using only the proximity of the current and next states (see Appendix F for more details). To avoid this, we train the discriminator to jointly distinguish whether the current action is valid, given the current and next states (*i.e.*, inverse dynamics):

$$f_{\theta}(s_t, a_t, s_{t+1}) = 1, \ f_{\theta}(s_t, \hat{a}_t, s_{t+1}) = 0, \ \hat{a}_t \in \mathcal{B} \setminus \{a_t\}$$

Finally, we optimize the following dynamics objective during the auxiliary phase:

$$J_f(\theta) = \mathbb{E}_{s_t, a_t, s_{t+1} \sim \mathcal{B}} \Big[\log \left(f_\theta(s_t, a_t, s_{t+1}) \right) + \log \left(1 - f_\theta(s_t, a_t, \hat{s}_{t+1}) \right) \\ + \eta \log \left(1 - f_\theta(s_t, \hat{a}_t, s_{t+1}) \right) \Big],$$

where $\hat{s}_{t+1} \sim \mathcal{U}(\mathcal{B} \setminus \{s_{t+1}\})$, $\hat{a}_t \sim \mathcal{U}(\mathcal{B} \setminus \{a_t\})$, and $\eta > 0$ is the coefficient for the inverse dynamics. We name the resulting algorithm *Dynamics-aware Delayed-Critic Policy Gradient* (DDCPG). The network architecture and algorithm for DDCPG are shown in Figure 1c and Algorithm 1, respectively (the differences with DCPG are marked in cyan).

5 Experiments

5.1 Experimental Settings

We evaluate the observational generalization performance of our methods on the Procgen benchmark. We use the "easy" difficulty mode, which most prior works have focused on. We train agents on 200 training levels generated by seeds from 0 to 200 for 25M environment steps and test them on held-out test levels, following the practice in Cobbe et al. [10]. We measure the average return of 100 test episodes and report its mean and standard deviation over 10 runs with different initialization.

We compare our methods with PPO and 4 other baselines that use PPO as the backbone algorithm: UCB-DrAC, PLR, PPG, and DAAC [35, 24, 11, 34]. UCB-DrAC is a data augmentation algorithm for training policy and value networks to be robust against various transformations. PLR is a sampling algorithm for the procedural generation that selects the next training level based on its future learning potential. PPG is the previous state-of-the-art method on the Procgen benchmark. DAAC is motivated by PPG and distills the advantage function into the policy network instead. For each method, we use the same set of hyperparameters across all games, following the standard protocol in the ALE and Procgen benchmarks [31, 10]. For our methods, we use the same hyperparameter setting as PPG for a fair comparison. To compare the performance of each method with a single score, we calculate the PPO-normalized score averaged over all Procgen games, which is computed by dividing the average return of each method by PPO, following the practice in Jiang et al. [24], Raileanu et al. [35]. For the implementation details and hyperparameters, please refer to Appendix D. The code can be found at https://github.com/snu-mllab/DCPG.

5.2 Observational Generalization Performance on Procgen Benchmark

Table 1 shows the average test returns of each method on all 16 Procgen games. DCPG significantly outperforms all the baselines, yielding a 24%p improvement on average compared to the previous

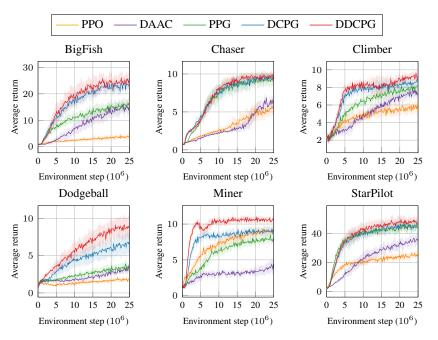


Figure 5: Test performance curves of each method on 6 Procgen games. Each agent is trained on 200 training levels for 25M environment steps and evaluated on 100 unseen test levels. The mean and standard deviation are computed over 10 different runs.

Environment	PPO	UCB-DrAC	PLR	DAAC ²	PPG	DCPG	DDCPG
BigFish	3.4 ± 1.0	6.6 ± 2.5	10.8 ± 2.5	15.3 ± 3.0	16.4 ± 2.0	23.1 ± 2.3	25.9 ± 2.3
BossFight	7.4 ± 0.7	7.2 ± 1.0	8.8 ± 0.7	9.5 ± 0.8	10.4 ± 0.6	10.2 ± 0.4	10.6 ± 0.5
CaveFlyer	5.2 ± 0.6	4.4 ± 0.8	6.3 ± 0.7	5.1 ± 0.6	7.7 ± 0.7	6.3 ± 0.4	6.0 ± 0.3
Chaser	5.5 ± 0.8	6.7 ± 0.5	7.5 ± 0.8	6.3 ± 0.8	8.9 ± 0.9	9.7 ± 0.4	9.9 ± 0.6
Climber	5.5 ± 0.6	6.2 ± 0.6	6.4 ± 0.5	7.4 ± 0.5	8.1 ± 0.4	8.5 ± 0.7	9.3 ± 0.7
CoinRun	8.8 ± 0.3	8.6 ± 0.4	8.9 ± 0.3	9.3 ± 0.2	8.9 ± 0.3	8.5 ± 0.4	8.4 ± 0.3
Dodgeball	1.9 ± 0.3	4.5 ± 1.4	2.2 ± 0.4	3.2 ± 0.5	3.6 ± 0.7	6.7 ± 0.4	9.0 ± 1.6
FruitBot	27.5 ± 1.5	26.9 ± 1.7	27.7 ± 1.3	28.5 ± 1.4	29.1 ± 1.0	29.0 ± 1.2	28.8 ± 0.6
Heist	2.6 ± 0.6	3.4 ± 1.0	3.1 ± 0.6	3.0 ± 0.5	2.8 ± 0.5	3.3 ± 0.5	4.4 ± 0.8
Jumper	5.7 ± 0.4	5.6 ± 0.4	5.9 ± 0.4	5.8 ± 0.4	6.0 ± 0.4	6.2 ± 0.5	6.4 ± 0.4
Leaper	5.6 ± 1.5	3.6 ± 0.7	7.3 ± 0.2	8.2 ± 1.1	7.2 ± 2.4	6.9 ± 1.7	6.8 ± 1.5
Maze	5.3 ± 0.7	5.7 ± 1.1	5.6 ± 0.5	5.6 ± 0.6	5.3 ± 0.4	5.7 ± 0.7	6.5 ± 0.6
Miner	9.2 ± 0.6	10.1 ± 0.7	9.4 ± 0.7	4.4 ± 1.1	7.6 ± 0.7	9.1 ± 0.8	10.6 ± 0.5
Ninja	5.7 ± 0.5	5.7 ± 0.5	7.1 ± 0.5	6.7 ± 0.7	6.7 ± 0.4	6.3 ± 0.6	6.6 ± 0.5
Plunder	5.0 ± 0.5	8.1 ± 1.5	8.7 ± 1.3	5.6 ± 0.6	13.7 ± 1.7	13.7 ± 1.3	12.9 ± 2.5
StarPilot	25.8 ± 2.0	27.0 ± 3.2	24.9 ± 3.6	35.9 ± 3.3	44.8 ± 2.6	46.1 ± 2.1	46.6 ± 4.1
PPO-norm score (%)	100.0 ± 3.1	120.7 ± 10.7	130.0 ± 6.0	136.7 ± 7.6	160.3 ± 6.3	$\textbf{184.5} \pm \textbf{5.2}$	$\textbf{202.2} \pm \textbf{10.2}$

Table 1: Average test returns of each method on all 16 Procgen games. Each agent is trained on 200 training levels for 25M environment steps and evaluated on 100 unseen test levels. The mean and standard deviation are computed over 10 different runs.

state-of-the-art PPG. Adding dynamics learning to DCPG can further improve the test performance with an 18%p increase in the PPO-normalized score. We also provide the average training returns on all Procgen games in Appendix E, showing that our methods achieve better sample efficiency in the multi-environment setting. Furthermore, we evaluate the performance of our methods using the Min-Max normalized score and report mean, median, and interquartile mean (IQM) scores in Appendix G, following the recent practice in Agarwal et al. [2]. We observe that the performance improvements of our methods are statistically significant for all the metrics we consider.

Figure 5 shows the test performance curves of each method on 6 Procgen games throughout training. Our methods achieve superior final test performance and acquire generalization ability with fewer environment interactions. For example, our methods reach the final performance of PPG using only

²Results reported in the original paper use a different hyperparameter setting for each game.

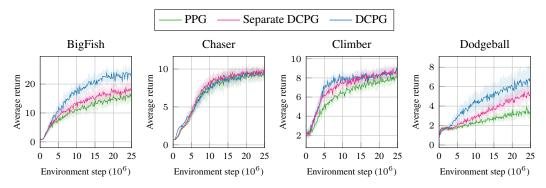


Figure 6: Test performance curves of PPG, Separate DCPG, and DCPG on 4 Procgen games. Each agent is trained on 200 training levels for 25M environment steps and evaluated on 100 unseen test levels. The mean and standard deviation are computed over 10 different runs.

20% of total environment steps on BigFish and Climber and 10% on Dodgeball and Miner. More experimental results can be found in Appendix E.

5.3 Ablation Study for Delayed Critic Update

The delayed critic update not only alleviates the memorization problem but also provides better state representations for generalization to the policy network. To validate this, we train DCPG agents with an additional value network V_{ϕ} using a separate encoder (Separate DCPG). The separate value network V_{ϕ} is aggressively optimized in the same way as PPG and only used for calculating advantages in the policy objective. The original value network V_{θ} is only used for learning representations for the policy network with delayed updates. Figure 6 shows that Separate DCPG achieves better test performance than PPG, implying that the delayed critic update produces more generalizable representations. For the detailed experimental settings and results, please refer to Appendix F.

5.4 Ablation Study for Dynamics Learning

We conduct an ablation study to show the effectiveness of training forward and inverse dynamics using a single discriminator. We train DCPG agents with only forward dynamics learning (DCPG+F) and only inverse dynamics learning (DCPG+I). In addition, we train DCPG agents with forward and inverse dynamics learning using two separate discriminators (DCPG+FI). Table 2 shows that DDCPG, which jointly optimizes the forward and inverse dynamics with a single discriminator, achieves better test performance than the other methods with dynamics learning. Note that inverse dynamics provides performance gain only when jointly trained with forward dynamics using a single discriminator. We provide the detailed experimental settings and results in Appendix F.

Table 2: PPO-normalized score of each method with dynamics learning on all 16 Procgen games. Each agent is trained on 200 training levels for 25M environment steps and evaluated on 100 unseen test levels. The mean and standard deviation are computed over 10 different runs.

DCPG	DCPG+F	DCPG+I	DCPG+FI	DDCPG
PPO-norm score (%)184.5 \pm 5.2	195.9 ± 7.7	185.5 ± 6.5	194.6 ± 6.2	$\textbf{202.2} \pm \textbf{10.2}$

6 Related Works

Observational generalization in RL One prominent approach for improving observational generalization in model-free RL is to employ regularization techniques developed for supervised learning, such as batch normalization, weight regularization, and information bottleneck [16, 9, 22]. Several works adopt data augmentation strategies commonly used in computer vision to address the generalization problem [28, 43]. For example, UCB-DrAC proposes a method that automatically finds an effective augmentation and introduces new regularization terms to learn robust state representations

under various image transformations [35]. Recently, it has been shown that MuZero Reanalyse, the state-of-the-art model-based RL algorithm, achieves better observational generalization performance than model-free approaches, though it requires a larger network architecture [4].

Another line of work uses self-supervised learning to learn invariant representations that can generalize to unseen environments. Some methods attempt to learn state representations that capture long-term behavior proximity between states using bisimulation or policy similarity metrics to discard irrelevant information for generalization [45, 1, 30]. The idea of learning dynamics as a self-supervised task, originally developed for sample efficiency, has also been used to improve observational generalization [20, 40]. DIM learns a state representation that can predict the representations of successive timesteps using self-supervised learning [29]. It has also been tested that predicting future state representations conditioned on the current state and action improves the generalization performance of MuZero [4]. Our work aims to enhance dynamics learning further by jointly modeling the forward and inverse dynamics objectives using a single discriminator.

PPG is most closely related to our work, which proposes a better training algorithm to improve both observational generalization and sample efficiency in the multi-environment setting [11]. It trains the policy and value networks independently using a separate architecture and different levels of sample reuse to avoid interference and obtain a better-trained value network. DAAC also uses decoupled policy and value networks for a more accurate value function but distills the advantage function into the policy encoder under the assumption that it is less prone to overfitting to environment-specific features than the value function [34]. In contrast, we focus on regularizing the value network while obtaining better representation, which distinguishes our work from the prior methods.

Learning value networks with regularization Discount regularization is one common regularization method to mitigate overfitting in the value network [7]. A lower discount factor can lead to better performance in approximated dynamic programming when the approximation error is large [33]. It is also helpful for preventing overfitting when dealing with limited data in POMDPs [19]. Activation regularization penalizes the outputs of the value network and has a regularization effect similar to that of discount regularization [3]. It has been shown that activation regularization is equivalent to discount regularization in batch TD learning and also effective in online RL [3].

7 Conclusion

We have investigated the difficulty of learning an accurate value network in the multi-environment setting and shown that suppressing the value network with appropriate regularization can be helpful to improve both the training and test performance. Based on this observation, we propose Delayed-Critic Policy Gradient (DCPG), where the value network is implicitly regularized to have lower predicted values at the early stage of training with delayed updates compared to the policy network. We find that the delayed value update prevents the memorization of training data and produces more generalizable representations that can be extended to unseen test environments. Furthermore, we introduce a simple self-supervised task that jointly learns forward and inverse dynamics using a single discriminator, which can be easily combined with DCPG. Our algorithms exhibit state-of-the-art performance in observational generalization on the challenging Procgen benchmark.

Acknowledgements

This work was supported in part by Samsung Advanced Institute of Technology, Samsung Electronics Co., Ltd., Institute of Information & Communications Technology Planning & Evaluation (IITP) grant funded by the Korea government (MSIT) (No. 2019-0-01371, Development of brain-inspired AI with human-like intelligence, No. 2020-0-00882, (SW STAR LAB) Development of deployable learning intelligence via self-sustainable and trustworthy machine learning, and No. 2022-0-00480, Development of Training and Inference Methods for Goal-Oriented Artificial Intelligence Agents), and a grant of the Korea Health Technology R&D Project through the Korea Health Industry Development Institute (KHIDI), funded by the Ministry of Health & Welfare, Republic of Korea (grant number: HI21C1074). This material is based upon work supported by the Air Force Office of Scientific Research under award number FA2386-22-1-4010. Hyun Oh Song is the corresponding author.

References

- Rishabh Agarwal, Marlos C. Machado, Pablo Samuel Castro, and Marc G Bellemare. Contrastive behavioral similarity embeddings for generalization in reinforcement learning. In *ICLR*, 2021.
- [2] Rishabh Agarwal, Max Schwarzer, Pablo Samuel Castro, Aaron C Courville, and Marc Bellemare. Deep reinforcement learning at the edge of the statistical precipice. In *NeurIPS*, 2021.
- [3] Ron Amit, Ron Meir, and Kamil Ciosek. Discount factor as a regularizer in reinforcement learning. In *ICML*, 2020.
- [4] Ankesh Anand, Jacob C Walker, Yazhe Li, Eszter Vértes, Julian Schrittwieser, Sherjil Ozair, Theophane Weber, and Jessica B Hamrick. Procedural generalization by planning with selfsupervised world models. In *ICLR*, 2022.
- [5] Marc G Bellemare, Yavar Naddaf, Joel Veness, and Michael Bowling. The arcade learning environment: An evaluation platform for general agents. *Journal of Artificial Intelligence Research*, 47:253–279, 2013.
- [6] Emmanuel Bengio, Joelle Pineau, and Doina Precup. Interference and generalization in temporal difference learning. In *ICML*, 2020.
- [7] D. P. Bertsekas and J. N. Tsitsiklis. *Neuro-dynamic programming*. Athena Scientific, Belmont, MA, 1996.
- [8] Kurtland Chua, Roberto Calandra, Rowan McAllister, and Sergey Levine. Deep reinforcement learning in a handful of trials using probabilistic dynamics models. In *NeurIPS*, 2018.
- [9] Karl Cobbe, Oleg Klimov, Chris Hesse, Taehoon Kim, and John Schulman. Quantifying generalization in reinforcement learning. In *ICML*, 2019.
- [10] Karl Cobbe, Chris Hesse, Jacob Hilton, and John Schulman. Leveraging procedural generation to benchmark reinforcement learning. In *ICML*, 2020.
- [11] Karl W Cobbe, Jacob Hilton, Oleg Klimov, and John Schulman. Phasic policy gradient. In *ICML*, 2021.
- [12] Will Dabney, André Barreto, Mark Rowland, Robert Dadashi, John Quan, Marc G Bellemare, and David Silver. The value-improvement path: Towards better representations for reinforcement learning. In AAAI, 2021.
- [13] Felix Dangel, Frederik Kunstner, and Philipp Hennig. BackPACK: Packing more into backprop. In *ICLR*, 2020.
- [14] Prafulla Dhariwal, Christopher Hesse, Oleg Klimov, Alex Nichol, Matthias Plappert, Alec Radford, John Schulman, Szymon Sidor, Yuhuai Wu, and Peter Zhokhov. Openai baselines. https://github.com/openai/baselines, 2017.
- [15] Lasse Espeholt, Hubert Soyer, Remi Munos, Karen Simonyan, Vlad Mnih, Tom Ward, Yotam Doron, Vlad Firoiu, Tim Harley, Iain Dunning, et al. Impala: Scalable distributed deep-rl with importance weighted actor-learner architectures. In *ICML*, 2018.
- [16] Jesse Farebrother, Marlos C Machado, and Michael Bowling. Generalization and regularization in dqn. *arXiv preprint arXiv:1810.00123*, 2018.
- [17] Yannis Flet-Berliac, reda ouhamma, odalric-ambrym maillard, and Philippe Preux. Learning value functions in deep policy gradients using residual variance. In *ICLR*, 2021.
- [18] Stanislav Fort, Paweł Krzysztof Nowak, Stanislaw Jastrzebski, and Srini Narayanan. Stiffness: A new perspective on generalization in neural networks. arXiv preprint arXiv:1901.09491, 2019.
- [19] Vincent François-Lavet, Guillaume Rabusseau, Joelle Pineau, Damien Ernst, and Raphael Fonteneau. On overfitting and asymptotic bias in batch reinforcement learning with partial observability. *Journal of Artificial Intelligence Research*, 65:1–30, 2019.

- [20] Carles Gelada, Saurabh Kumar, Jacob Buckman, Ofir Nachum, and Marc G Bellemare. Deepmdp: Learning continuous latent space models for representation learning. In *ICML*, 2019.
- [21] Tuomas Haarnoja, Aurick Zhou, Pieter Abbeel, and Sergey Levine. Soft actor-critic: Off-policy maximum entropy deep reinforcement learning with a stochastic actor. In *ICML*, 2018.
- [22] Maximilian Igl, Kamil Ciosek, Yingzhen Li, Sebastian Tschiatschek, Cheng Zhang, Sam Devlin, and Katja Hofmann. Generalization in reinforcement learning with selective noise injection and information bottleneck. In *NeurIPS*, 2019.
- [23] Andrew Ilyas, Logan Engstrom, Shibani Santurkar, Dimitris Tsipras, Firdaus Janoos, Larry Rudolph, and Aleksander Madry. A closer look at deep policy gradients. In *ICLR*, 2020.
- [24] Minqi Jiang, Edward Grefenstette, and Tim Rocktäschel. Prioritized level replay. In *ICML*, 2021.
- [25] Diederik P Kingma and Jimmy Ba. Adam: A method for stochastic optimization. *arXiv preprint arXiv:1412.6980*, 2014.
- [26] J Zico Kolter and Andrew Y Ng. Regularization and feature selection in least-squares temporal difference learning. In *ICML*, 2009.
- [27] Ilya Kostrikov. Pytorch implementations of reinforcement learning algorithms. https://github.com/ikostrikov/pytorch-a2c-ppo-acktr-gail, 2018.
- [28] Misha Laskin, Kimin Lee, Adam Stooke, Lerrel Pinto, Pieter Abbeel, and Aravind Srinivas. Reinforcement learning with augmented data. In *NeurIPS*, 2020.
- [29] Bogdan Mazoure, Remi Tachet des Combes, Thang Long Doan, Philip Bachman, and R Devon Hjelm. Deep reinforcement and infomax learning. In *NeurIPS*, 2020.
- [30] Bogdan Mazoure, Ahmed M Ahmed, R Devon Hjelm, Andrey Kolobov, and Patrick MacAlpine. Cross-trajectory representation learning for zero-shot generalization in RL. In *ICLR*, 2022.
- [31] Volodymyr Mnih, Koray Kavukcuoglu, David Silver, Andrei A Rusu, Joel Veness, Marc G Bellemare, Alex Graves, Martin Riedmiller, Andreas K Fidjeland, Georg Ostrovski, et al. Human-level control through deep reinforcement learning. *nature*, 518(7540):529–533, 2015.
- [32] Adam Paszke, Sam Gross, Francisco Massa, Adam Lerer, James Bradbury, Gregory Chanan, Trevor Killeen, Zeming Lin, Natalia Gimelshein, Luca Antiga, et al. Pytorch: An imperative style, high-performance deep learning library. In *NeurIPS*, 2019.
- [33] Marek Petrik and Bruno Scherrer. Biasing approximate dynamic programming with a lower discount factor. In *NeurIPS*, 2008.
- [34] Roberta Raileanu and Rob Fergus. Decoupling value and policy for generalization in reinforcement learning. In *ICML*, 2021.
- [35] Roberta Raileanu, Maxwell Goldstein, Denis Yarats, Ilya Kostrikov, and Rob Fergus. Automatic data augmentation for generalization in reinforcement learning. In *NeurIPS*, 2021.
- [36] Sebastian Ruder. An overview of multi-task learning in deep neural networks. *arXiv preprint arXiv:1706.05098*, 2017.
- [37] Julian Schrittwieser, Ioannis Antonoglou, Thomas Hubert, Karen Simonyan, Laurent Sifre, Simon Schmitt, Arthur Guez, Edward Lockhart, Demis Hassabis, Thore Graepel, et al. Mastering atari, go, chess and shogi by planning with a learned model. *Nature*, 588(7839):604–609, 2020.
- [38] John Schulman, Philipp Moritz, Sergey Levine, Michael Jordan, and Pieter Abbeel. Highdimensional continuous control using generalized advantage estimation. In *ICLR*, 2016.
- [39] John Schulman, Filip Wolski, Prafulla Dhariwal, Alec Radford, and Oleg Klimov. Proximal policy optimization algorithms. arXiv preprint arXiv:1707.06347, 2017.

- [40] Max Schwarzer, Ankesh Anand, Rishab Goel, R Devon Hjelm, Aaron Courville, and Philip Bachman. Data-efficient reinforcement learning with self-predictive representations. In *ICLR*, 2021.
- [41] Xingyou Song, Yiding Jiang, Stephen Tu, Yilun Du, and Behnam Neyshabur. Observational overfitting in reinforcement learning. In *ICLR*, 2020.
- [42] Richard S Sutton, David McAllester, Satinder Singh, and Yishay Mansour. Policy gradient methods for reinforcement learning with function approximation. In *NeurIPS*, 1999.
- [43] Denis Yarats, Ilya Kostrikov, and Rob Fergus. Image augmentation is all you need: Regularizing deep reinforcement learning from pixels. In *ICLR*, 2021.
- [44] Denis Yarats, Amy Zhang, Ilya Kostrikov, Brandon Amos, Joelle Pineau, and Rob Fergus. Improving sample efficiency in model-free reinforcement learning from images. In AAAI, 2021.
- [45] Amy Zhang, Rowan Thomas McAllister, Roberto Calandra, Yarin Gal, and Sergey Levine. Learning invariant representations for reinforcement learning without reconstruction. In *ICLR*, 2021.
- [46] Chiyuan Zhang, Oriol Vinyals, Remi Munos, and Samy Bengio. A study on overfitting in deep reinforcement learning. arXiv preprint arXiv:1804.06893, 2018.

Checklist

- 1. For all authors...
 - (a) Do the main claims made in the abstract and introduction accurately reflect the paper's contributions and scope? [Yes] We clearly reflect the main claims in Section 3 and Section 4.
 - (b) Did you describe the limitations of your work? [N/A]
 - (c) Did you discuss any potential negative societal impacts of your work? [N/A]
 - (d) Have you read the ethics review guidelines and ensured that your paper conforms to them? [Yes] We have read the ethics review guidelines and checked our paper has no conflict.
- 2. If you are including theoretical results...
 - (a) Did you state the full set of assumptions of all theoretical results? [N/A]
 - (b) Did you include complete proofs of all theoretical results? [N/A]
- 3. If you ran experiments...
 - (a) Did you include the code, data, and instructions needed to reproduce the main experimental results (either in the supplemental material or as a URL)? [Yes] We provide the code for reproducing the main results in the supplementary material.
 - (b) Did you specify all the training details (e.g., data splits, hyperparameters, how they were chosen)? [Yes] We provide the implementation details and hyperparameters of all baselines and our methods in the supplementary material.
 - (c) Did you report error bars (e.g., with respect to the random seed after running experiments multiple times)? [Yes] We conduct experiments over 10 training seeds and report mean and standard deviation.
 - (d) Did you include the total amount of compute and the type of resources used (e.g., type of GPUs, internal cluster, or cloud provider)? [Yes] We describe the computational resource in the supplementary material.
- 4. If you are using existing assets (e.g., code, data, models) or curating/releasing new assets...
 - (a) If your work uses existing assets, did you cite the creators? [Yes] We cite the benchmark used for our experiments.
 - (b) Did you mention the license of the assets? [N/A]
 - (c) Did you include any new assets either in the supplemental material or as a URL? [N/A]

- (d) Did you discuss whether and how consent was obtained from people whose data you're using/curating? [N/A]
- (e) Did you discuss whether the data you are using/curating contains personally identifiable information or offensive content? [N/A]
- 5. If you used crowdsourcing or conducted research with human subjects...
 - (a) Did you include the full text of instructions given to participants and screenshots, if applicable? [N/A]
 - (b) Did you describe any potential participant risks, with links to Institutional Review Board (IRB) approvals, if applicable? [N/A]
 - (c) Did you include the estimated hourly wage paid to participants and the total amount spent on participant compensation? [N/A]

A Stiffness Analysis

To quantify how much the number of training environments affects the memorization of the value network, we train PPG agents using the training levels of seeds from 0 to n for 8M environment steps on all 16 Procgen games and measure the stiffness of the value network between states while varying the number of training environments $n \in \{1, 2, 5, 10, 20, 50, 100, 200\}$. Throughout the training, we sample trajectories from the training levels, which consist of 2^{14} (=16,384) states, and compute the individual gradient of the value objective for each state using BackPACK [13]. Then, we calculate the mean stiffness of the value network across all state pairs and report its average computed over all training epochs.

The green lines in Figure 7 demonstrate that the stiffness decreases as the number of training levels increases in most of the Procgen games. This implies that a value network trained on more training environments is more likely to memorize training data and cannot extrapolate values of unseen states from the training environments.

We also conduct stiffness experiments for DCPG agents under the same experimental setting as PPG to evaluate how the delayed critic update mitigates the memorization problem. The blue lines in Figure 7 show that DCPG achieves higher stiffness than PPG for all n in 12 of 16 Procgen games. This suggests that the delayed critic update effectively alleviates the memorization problem.

B Training Value Function with Explicit Regularization

We train PPG agents with discount regularization (PPG+DR) and activation regularization (PPG+AR) using 200 training levels for 25M environment steps on all 16 Procgen games and report the PPO-normalized training and test scores. For PPG+DR, we sweep the new discount factor γ' in a range of $\{0.98, 0.99, 0.995\}$ and find $\gamma' = 0.995$ performs best. For PPG+AR, we sweep the regularization coefficient α within $\{0.01, 0.05, 0.1\}$ and find $\alpha = 0.05$ works best. Table 3 shows that PPG+DR and PPG+AR improve both the training and test scores of PPG by 10%p.

Table 3: PPO-normalized training and test scores of PPG, PPG+DR, and PPG+AR. Each agent is trained on 200 training levels for 25M environment steps. The mean and standard deviation are computed over 10 different runs.

	PPG	PPG+DR	PPG+AR
PPO-norm train score (%) PPO-norm test score (%)			

C Value Network Analysis of Delayed Critic Update

To verify whether the delayed critic update acts as a value network regularizer, we train DCPG agents using 200 training levels for 25M environment steps on all 16 games of Procgen and compare the true and predicted values for the initial states of the training levels. More specifically, we collect 100 training episodes throughout the training and evaluate the value network prediction for the initial state of each trajectory. We estimate the true value of each initial state by computing the discounted return of the corresponding trajectory. We also conduct the same experiments with PPG+DR and PPG+AR for comparison with explicit value function regularization.

The red curves in Figure 8 show that the value network of DCPG consistently underestimates the true values when the number of environment steps is small. In addition, the value predictions of DCPG become less biased as training progresses and reach the true values in most games. It implies that the delayed value update can serve as implicit regularization that slowly diminishes in strength, which can be beneficial both in the early and late stages of training. In contrast, the value network trained with discount and activation regularization fails to make unbiased predictions even at the end of the training, as shown in Figures 9 and 10.

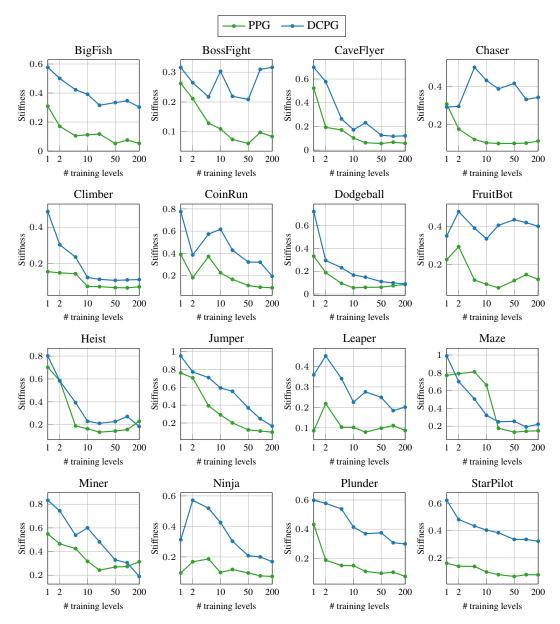


Figure 7: Average stiffness of value networks for PPG and DCPG on all 16 Procgen games while varying the number of training levels. Each agent is trained for 8M environment steps.

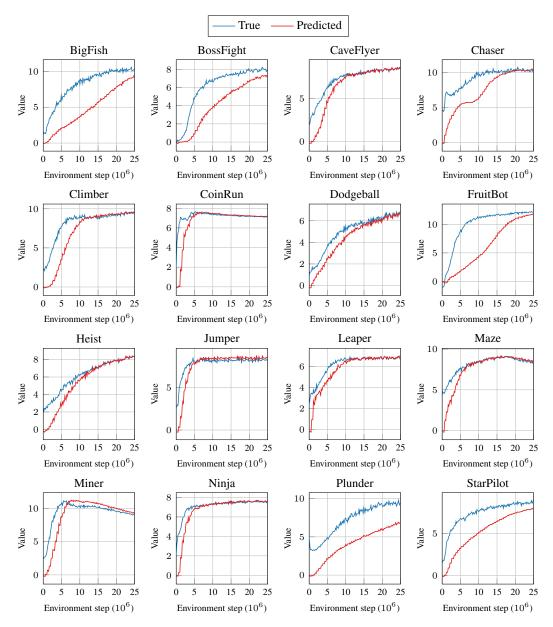


Figure 8: True and predicted values measured at the initial states of training environments for DCPG on all 16 Procgen games. The mean is computed over 10 different runs.

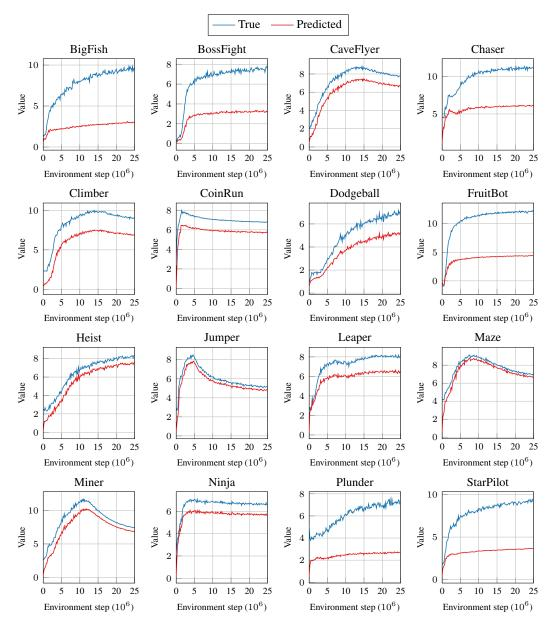


Figure 9: True and predicted values measured at the initial states of training environments for PPG with discount regularization (PPG+DR) on all 16 Procgen games. The mean is computed over 10 different runs.

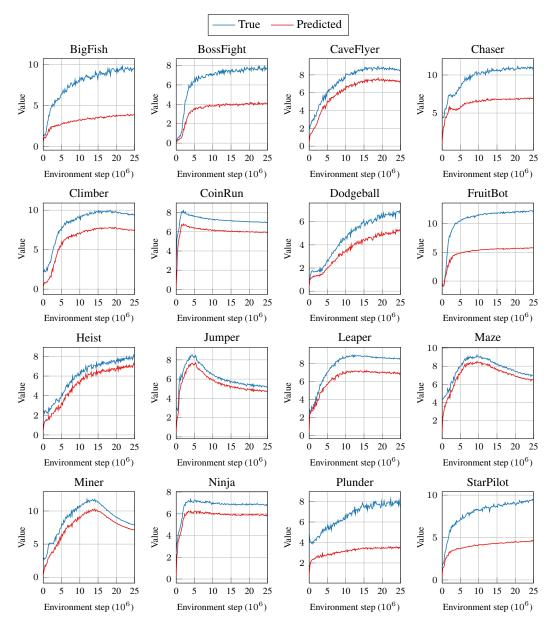


Figure 10: True and predicted values measured at the initial states of training environments for PPG with activation regularization (PPG+AR) on all 16 Procgen games. The mean is computed over 10 different runs.

D Implementation Details & Hyperparameters

For all experiments, we implement policy and value networks using the ResNet architecture proposed in IMPALA [15] and train the networks using Adam optimizer [25], following the standard practice in the prior works [10, 11]. We conduct all experiments using Intel Xeon Gold 5220R CPU, 64GB RAM, and NVIDIA RTX 2080 Ti GPU. We use PyTorch as a deep learning framework [32].

PPO We use the implementation of PPO by Kostrikov [27]. Unless otherwise specified, we use the same hyperparameter setting provided in Cobbe et al. [10] to reproduce PPO and PPO-based methods. The values of the hyperparameters used are shown in Table 4.

Hyperparameter	Value
Discount factor (γ)	0.999
GAE smoothing parameter (λ)	0.95
# timesteps per rollout	256
# epochs per rollout	3
# minibatches per epoch	8
Entropy bonus	0.01
PPO clip range (ϵ)	0.2
Reward normalization?	Yes
Learning rate	5e-4
# workers	1
# environments per worker	64
Total timesteps	25M
LSTM?	No
Frame stack?	No

Table 4: PPO hyperparameters.

UCB-DrAC We use the official implementation by the authors³. We use the best hyperparameter setting provided in the original paper. More specifically, we use regularization coefficient $\alpha_r = 0.1$, exploration coefficient c = 0.1, and sliding window size K = 10 for all Proceen games.

PLR We reproduce the reported results of PLR using the implementation released by the authors⁴. We use the recommended hyperparameter setting presented in the original paper and use L_1 value loss as the scoring function, rank prioritization, temperature $\beta = 0.1$, and staleness coefficient $\rho = 0.1$ for all Procgen games.

PPG We build PPG on top of the implementation of PPO. For PPO hyperparameters, we use the default hyperparameter setting in Table 4, except for the number of PPO epochs. For PPG-specific hyperparameters, we use the best hyperparameter setting provided in Cobbe et al. [11]. The values of the PPG-specific hyperparameter are shown in Table 5. The policy regularizer coefficient β_{π} denotes the weight for the policy regularizer C_{π} when jointly optimized with the auxiliary objective J_{aux} . We also provide the pseudocode of PPG in Algorithm 2.

DAAC For DAAC and IDAAC, which adds an auxiliary regularizer to the DAAC policy network, we use the official code released by the authors⁵. We find that some hyperparameters should be set differently for each Procgen game to reproduce the results reported in the original paper. For a fair comparison with other methods, we use the same set of hyperparameters for all Procgen games with the best overall performance provided by the authors. More specifically, we use $E_{\pi} = 1$, $E_V = 9$, $N_{\pi} = 1$, $\alpha_a = 0.25$, and $\alpha_i = 0.001$. We also find that the performance of DAAC is better than IDAAC when using a single set of hyperparameters, as shown in Table 6. Therefore, we compare our methods with DAAC.

³https://github.com/rraileanu/auto-drac

⁴https://github.com/facebookresearch/level-replay

⁵https://github.com/rraileanu/idaac

Algorithm 2 Phasic Policy Gradient (PPG)

Require: Policy network π_{θ} , value network V_{ϕ} , auxiliary value head V_{θ}	
1: for phase = $1, 2,$ do	
2: Initialize buffer \mathcal{B}	
3: for iter = $1, 2,, N_{\pi}$ do \triangleright	Policy phase
4: Sample trajectories τ using π_{θ} and compute value function target \hat{R}_t for each state s_t	$\in \tau$
5: for epoch = $1, 2,, E_{\pi}$ do	
6: Optimize policy objective $J_{\pi}(\theta)$ and value objective $J_{V}(\phi)$ with τ	
7: end for	
8: Add (s_t, \hat{R}_t) to \mathcal{B}	
9: end for	
	xiliary phase
11: Optimize value objective $J_V(\phi)$, auxiliary objective $J_{aux}(\theta)$, and policy regularizer C	$\mathcal{L}_{\pi}(\theta)$ with \mathcal{B}
12: end for	
13: end for	

Table 5: PPG-specific hyperparameters.				
Hyperparameter	Value			
# policy phases per auxiliary phase (N_{π})	32			
# policy epochs (E_{π})	1			
# value epochs (E_V)	1			
# auxiliary epochs (E_{aux})	6			
Policy regularizer coefficient (β_{π})	1.0			
# minibatches per auxiliary epoch per N_{π}	16			

T 11 5 DDG

Table 6: PPO-normalized train and test scores of DAAC and IDAAC. Each agent is trained on 200 training levels for 25M environment steps. The mean and standard deviation are computed over 10 different runs.

	DAAC	IDAAC
PPO-norm train score (%) PPO-norm test score (%)	$ \begin{vmatrix} 104.4 \pm 4.1 \\ 136.7 \pm 7.6 \end{vmatrix} $	$\begin{array}{c} 99.7 \pm 5.4 \\ 129.9 \pm 7.8 \end{array}$

DCPG We build DCPG on top of the implementation of PPG. DCPG introduces one additional hyperparameter compared to PPG, named the value regularizer coefficient. The value regularizer coefficient β_V denotes the weight for the value regularizer C_V when jointly optimized with the policy objective J_{π} . We use the default hyperparameter setting in Table 5 for PPG hyperparameters. We set the value regularizer coefficient to $\beta_V = 1.0$ without any hyperparameter tuning.

DDCPG We implement the discriminator for the dynamics learning using a fully-connected layer of hidden sizes [256, 256] with ReLU activation. DDCPG introduces two additional hyperparameters compared to DCPG. First, the dynamics objective coefficient β_f denotes the weight of the dynamics objective J_f when jointly optimized with the value objective J_V and the policy regularizer C_{π} . We set the dynamics objective coefficient to $\beta_f = 1.0$ without any hyperparameter tuning. Second, the inverse dynamics coefficient η is the hyperparameter that controls the strength of the inverse dynamics learning relative to the forward dynamics learning. We sweep the inverse dynamics coefficient within a range of $\eta \in \{0.5, 1.0\}$ and choose $\eta = 0.5$. We use the same hyperparameter setting as DCPG for the other hyperparameters.

E More Results on Procgen Benchmark

The training and test performance curves of DCPG, DDCPG, and baseline methods for all 16 Procgen games are shown in Figures 11 and 12, respectively. The results of UCB-DrAC and PLR are omitted in the figures for better visibility. The average training returns of DCPG, DDCPG, and all baselines are presented in Table 7. Our methods also achieve better training performance and sample efficiency than all baselines.

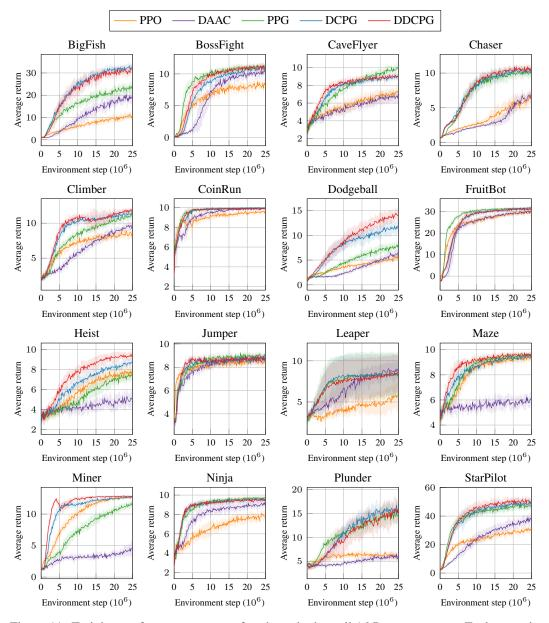


Figure 11: Training performance curves of each method on all 16 Procgen games. Each agent is trained on 200 training levels for 25M environment steps and evaluated on the same training levels. The mean and standard deviation are computed over 10 different runs.

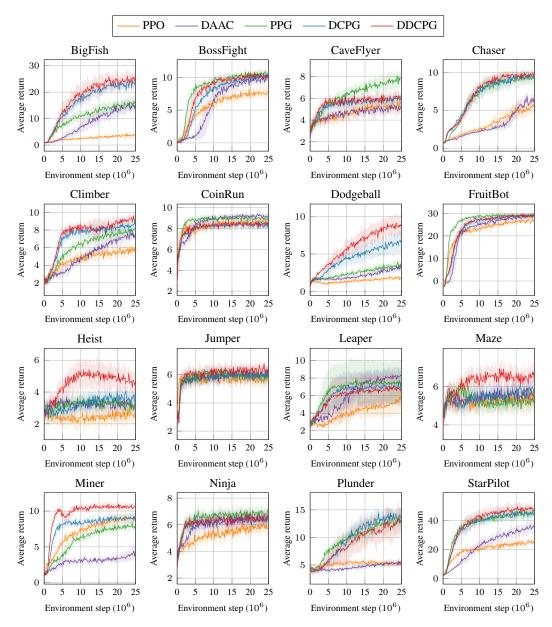


Figure 12: Test performance curves of each method on all 16 Procgen games. Each agent is trained on 200 training levels for 25M environment steps and evaluated on 100 unseen test levels. The mean and standard deviation are computed over 10 different runs.

Environment	PPO	UCB-DrAC	PLR	DAAC	PPG	DCPG	DDCPG
BigFish	11.0 ± 1.7	12.2 ± 3.1	13.6 ± 3.0	18.4 ± 3.3	24.1 ± 1.6	32.8 ± 2.0	31.8 ± 2.1
BossFight	7.9 ± 0.7	8.2 ± 0.7	8.8 ± 0.7	9.9 ± 0.7	11.1 ± 0.3	10.7 ± 0.6	11.0 ± 0.5
CaveFlyer	7.1 ± 0.9	6.0 ± 0.9	7.3 ± 0.5	6.8 ± 0.8	10.0 ± 0.5	9.0 ± 0.5	9.0 ± 0.3
Chaser	6.4 ± 0.8	7.3 ± 0.7	8.0 ± 0.6	6.4 ± 1.0	10.0 ± 0.7	10.4 ± 0.6	10.6 ± 0.5
Climber	8.4 ± 0.5	8.4 ± 0.6	8.6 ± 0.6	9.3 ± 0.6	10.9 ± 0.4	11.3 ± 0.5	11.9 ± 0.4
CoinRun	9.6 ± 0.1	9.5 ± 0.2	9.4 ± 0.3	9.9 ± 0.1	10.0 ± 0.1	9.9 ± 0.1	9.9 ± 0.1
Dodgeball	5.5 ± 0.7	8.0 ± 1.2	5.1 ± 0.8	6.4 ± 0.9	7.9 ± 0.7	11.9 ± 1.4	14.1 ± 1.1
FruitBot	29.9 ± 0.5	29.1 ± 1.3	28.3 ± 1.3	29.8 ± 1.1	31.9 ± 0.4	31.9 ± 0.4	31.1 ± 0.8
Heist	7.6 ± 0.6	7.2 ± 0.6	8.0 ± 0.5	4.9 ± 0.8	7.4 ± 0.6	8.6 ± 0.4	9.4 ± 0.4
Jumper	8.7 ± 0.3	8.4 ± 0.5	8.6 ± 0.3	8.8 ± 0.3	9.1 ± 0.3	8.6 ± 0.4	8.9 ± 0.3
Leaper	5.8 ± 1.5	3.6 ± 1.1	7.0 ± 0.6	8.8 ± 1.0	8.2 ± 2.9	8.4 ± 2.3	8.4 ± 2.3
Maze	9.3 ± 0.3	8.5 ± 0.5	9.2 ± 0.4	5.7 ± 0.4	9.5 ± 0.3	9.6 ± 0.2	9.7 ± 0.2
Miner	12.8 ± 0.2	12.4 ± 0.3	11.4 ± 0.6	4.7 ± 0.7	11.6 ± 0.4	12.7 ± 0.1	12.8 ± 0.1
Ninja	7.8 ± 0.4	7.5 ± 1.0	8.2 ± 0.4	9.0 ± 0.2	9.8 ± 0.2	9.6 ± 0.1	9.6 ± 0.2
Plunder	6.2 ± 0.7	9.2 ± 1.3	11.0 ± 1.1	5.9 ± 0.6	14.5 ± 2.1	15.7 ± 1.8	16.0 ± 2.3
StarPilot	29.9 ± 3.6	30.2 ± 2.4	26.3 ± 3.2	39.0 ± 2.5	48.4 ± 3.4	50.5 ± 1.8	50.8 ± 4.0
PPO-norm score (%)	$\mid 100.0 \pm 2.5$	102.6 ± 3.4	107.9 ± 3.5	104.4 ± 4.1	136.7 ± 4.4	$\textbf{148.9} \pm \textbf{4.3}$	$\textbf{152.7} \pm \textbf{4.4}$

Table 7: Average training returns of each method on all 16 Procgen games. Each agent is trained on 200 training levels for 25M environment steps and evaluated on the same training levels. The mean and standard deviation are computed over 10 different runs.

F Ablation Studies

F.1 Delayed Critic Update

To disentangle the effect of the delayed critic update on learning generalizable representations for the policy network, we introduce a variant of DCPG that employs an additional value network V_{ϕ} with a separate encoder, namely Separate DCPG. The separate value network V_{ϕ} is trained in the same way as PPG without any delayed update and used only for policy optimization. The original value network V_{θ} is trained with the delayed update and used only for learning representation for the policy network.

Algorithm 3 describes the detailed procedure of Separate DCPG (differences with DCPG are marked in cyan). Note that we compute two bootstrapped value function targets $\hat{R}_{t,\theta}$ and $\hat{R}_{t,\phi}$ for each state s_t using the original value network V_{θ} and the separate value network V_{ϕ} , respectively. Each value function target is stored in a buffer \mathcal{B} and used to train the corresponding value network during the auxiliary phase.

Require: Policy network π_{θ} , value network V_{θ} , separate value network V_{ϕ} 1: for phase = 1, 2,, do2: Initialize buffer \mathcal{B} 3: for iter = 1, 2,, N_{π} do4: Sample trajectories τ using π_{θ} 5: Compute value function targets $\hat{R}_{t,\theta}$ and $\hat{R}_{t,\phi}$ for each state $s_t \in \tau$ 6: for epoch = 1, 2,, E_{π} do7: Optimize policy objective $J_{\pi}(\theta)$ and value regularizer $C_V(\theta)$ with τ 8: Optimize value objective $J_V(\phi)$ with τ 9: end for10: Add $(s_t, \hat{R}_{t,\theta}, \hat{R}_{t,\phi})$ to \mathcal{B} 11: end for12: for iter = 1, 2,, E_{aux} do13: Optimize value objective $J_V(\theta)$ and policy regularizer $C_{\pi}(\theta)$ with \mathcal{B} 14: Optimize value objective $J_V(\phi)$ with \mathcal{B} 15: end for16: end for	Algorithm 3 Separate Delayed-Critic Policy Gradient (Separate DCPG)	
2:Initialize buffer \mathcal{B} > Policy phase3:for iter = 1, 2,, N_{π} do> Policy phase4:Sample trajectories τ using π_{θ} > Policy phase5:Compute value function targets $\hat{R}_{t,\theta}$ and $\hat{R}_{t,\phi}$ for each state $s_t \in \tau$ >6:for epoch = 1, 2,, E_{π} do>7:Optimize policy objective $J_{\pi}(\theta)$ and value regularizer $C_V(\theta)$ with τ 8:Optimize value objective $J_V(\phi)$ with τ 9:end for10:Add $(s_t, \hat{R}_{t,\theta}, \hat{R}_{t,\phi})$ to \mathcal{B} 11:end for12:for iter = 1, 2,, E_{aux} do13:Optimize value objective $J_V(\theta)$ and policy regularizer $C_{\pi}(\theta)$ with \mathcal{B} 14:Optimize value objective $J_V(\phi)$ with \mathcal{B} 15:end for	Require: Policy network π_{θ} , value network V_{θ} , separate value network V_{ϕ}	
3:for iter = 1, 2,, N_{π} do \triangleright Policy phase4:Sample trajectories τ using π_{θ} \triangleright Policy phase5:Compute value function targets $\hat{R}_{t,\theta}$ and $\hat{R}_{t,\phi}$ for each state $s_t \in \tau$ ϵ 6:for epoch = 1, 2,, E_{π} do \circ 7:Optimize policy objective $J_{\pi}(\theta)$ and value regularizer $C_V(\theta)$ with τ 8:Optimize value objective $J_V(\phi)$ with τ 9:end for10:Add $(s_t, \hat{R}_{t,\theta}, \hat{R}_{t,\phi})$ to \mathcal{B} 11:end for12:for iter = 1, 2,, E_{aux} do13:Optimize value objective $J_V(\theta)$ and policy regularizer $C_{\pi}(\theta)$ with \mathcal{B} 14:Optimize value objective $J_V(\phi)$ with \mathcal{B} 15:end for	1: for phase = $1, 2,$ do	
4: Sample trajectories τ using π_{θ} 5: Compute value function targets $\hat{R}_{t,\theta}$ and $\hat{R}_{t,\phi}$ for each state $s_t \in \tau$ 6: for epoch = 1, 2,, E_{π} do 7: Optimize policy objective $J_{\pi}(\theta)$ and value regularizer $C_V(\theta)$ with τ 8: Optimize value objective $J_V(\phi)$ with τ 9: end for 10: Add $(s_t, \hat{R}_{t,\theta}, \hat{R}_{t,\phi})$ to \mathcal{B} 11: end for 12: for iter = 1, 2,, E_{aux} do \triangleright Auxiliary phase 13: Optimize value objective $J_V(\phi)$ with \mathcal{B} 14: Optimize value objective $J_V(\phi)$ with \mathcal{B}	2: Initialize buffer \mathcal{B}	
5: Compute value function targets $\hat{R}_{t,\theta}$ and $\hat{R}_{t,\phi}$ for each state $s_t \in \tau$ 6: for epoch = 1, 2,, E_{π} do 7: Optimize policy objective $J_{\pi}(\theta)$ and value regularizer $C_V(\theta)$ with τ 8: Optimize value objective $J_V(\phi)$ with τ 9: end for 10: Add $(s_t, \hat{R}_{t,\theta}, \hat{R}_{t,\phi})$ to \mathcal{B} 11: end for 12: for iter = 1, 2,, E_{aux} do 13: Optimize value objective $J_V(\theta)$ and policy regularizer $C_{\pi}(\theta)$ with \mathcal{B} 14: Optimize value objective $J_V(\phi)$ with \mathcal{B} 15: end for	3: for iter = $1, 2,, N_{\pi}$ do	Policy phase
6: for epoch = 1, 2,, E_{π} do 7: Optimize policy objective $J_{\pi}(\theta)$ and value regularizer $C_{V}(\theta)$ with τ 8: Optimize value objective $J_{V}(\phi)$ with τ 9: end for 10: Add $(s_{t}, \hat{R}_{t,\theta}, \hat{R}_{t,\phi})$ to \mathcal{B} 11: end for 12: for iter = 1, 2,, E_{aux} do \triangleright Auxiliary phase 13: Optimize value objective $J_{V}(\theta)$ and policy regularizer $C_{\pi}(\theta)$ with \mathcal{B} 14: Optimize value objective $J_{V}(\phi)$ with \mathcal{B} 15: end for	4: Sample trajectories τ using π_{θ}	
7: Optimize policy objective $J_{\pi}(\theta)$ and value regularizer $C_V(\theta)$ with τ 8: Optimize value objective $J_V(\phi)$ with τ 9: end for 10: Add $(s_t, \hat{R}_{t,\theta}, \hat{R}_{t,\phi})$ to \mathcal{B} 11: end for 12: for iter = 1, 2,, E_{aux} do 13: Optimize value objective $J_V(\theta)$ and policy regularizer $C_{\pi}(\theta)$ with \mathcal{B} 14: Optimize value objective $J_V(\phi)$ with \mathcal{B} 15: end for	5: Compute value function targets $\hat{R}_{t,\theta}$ and $\hat{R}_{t,\phi}$ for each state $s_t \in \tau$	
7: Optimize policy objective $J_{\pi}(\theta)$ and value regularizer $C_V(\theta)$ with τ 8: Optimize value objective $J_V(\phi)$ with τ 9: end for 10: Add $(s_t, \hat{R}_{t,\theta}, \hat{R}_{t,\phi})$ to \mathcal{B} 11: end for 12: for iter = 1, 2,, E_{aux} do 13: Optimize value objective $J_V(\theta)$ and policy regularizer $C_{\pi}(\theta)$ with \mathcal{B} 14: Optimize value objective $J_V(\phi)$ with \mathcal{B} 15: end for		
9: end for 10: Add $(s_t, \hat{R}_{t,\theta}, \hat{R}_{t,\phi})$ to \mathcal{B} 11: end for 12: for iter = 1, 2,, E_{aux} do 13: Optimize value objective $J_V(\theta)$ and policy regularizer $C_{\pi}(\theta)$ with \mathcal{B} 14: Optimize value objective $J_V(\phi)$ with \mathcal{B} 15: end for		
10: Add $(s_t, \hat{R}_{t,\theta}, \hat{R}_{t,\phi})$ to \mathcal{B} 11: end for 12: for iter = 1, 2,, E_{aux} do \triangleright Auxiliary phase 13: Optimize value objective $J_V(\theta)$ and policy regularizer $C_{\pi}(\theta)$ with \mathcal{B} 14: Optimize value objective $J_V(\phi)$ with \mathcal{B} 15: end for	8: Optimize value objective $J_V(\phi)$ with τ	
11:end for12:for iter = 1, 2,, E_{aux} do13:Optimize value objective $J_V(\theta)$ and policy regularizer $C_{\pi}(\theta)$ with \mathcal{B} 14:Optimize value objective $J_V(\phi)$ with \mathcal{B} 15:end for		
12:for iter = $1, 2, \ldots, E_{aux}$ do \triangleright Auxiliary phase13:Optimize value objective $J_V(\theta)$ and policy regularizer $C_{\pi}(\theta)$ with \mathcal{B} 14:Optimize value objective $J_V(\phi)$ with \mathcal{B} 15:end for	10: Add $(s_t, \hat{R}_{t,\theta}, \hat{R}_{t,\phi})$ to \mathcal{B}	
13: Optimize value objective $J_V(\theta)$ and policy regularizer $C_{\pi}(\theta)$ with \mathcal{B} 14: Optimize value objective $J_V(\phi)$ with \mathcal{B} 15: end for	11: end for	
14: Optimize value objective $J_V(\phi)$ with \mathcal{B} 15: end for	12: for iter = $1, 2,, E_{aux}$ do	Auxiliary phase
15: end for	13: Optimize value objective $J_V(\theta)$ and policy regularizer $C_{\pi}(\theta)$ with \mathcal{B}	
	14: Optimize value objective $J_V(\phi)$ with \mathcal{B}	
16: end for	15: end for	
	16: end for	

Figures 13 and 14 demonstrate the training and test performance curves of PPG, Separate DCPG, and DCPG. We find that Separate DCPG achieves better or comparable performance in most games. This implies that the value network with delayed updates can provide better representations that generalize

well to both the training and test environments than those without delayed updates. We also provide the PPO-normalized training and test scores of PPG, Separate DCPG, and DCPG in Table 8.

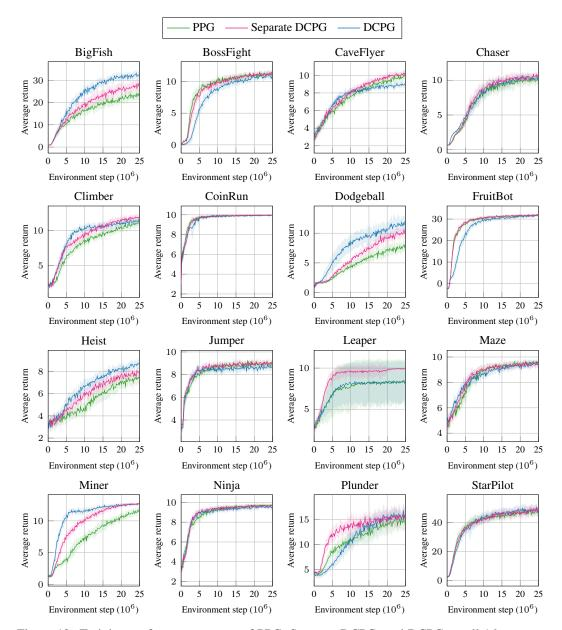


Figure 13: Training performance curves of PPG, Separate DCPG, and DCPG on all 16 procgen games. Each agent is trained on 200 training levels for 25M environment steps and evaluated on the same training levels. The mean and standard deviation are computed over 10 different runs.

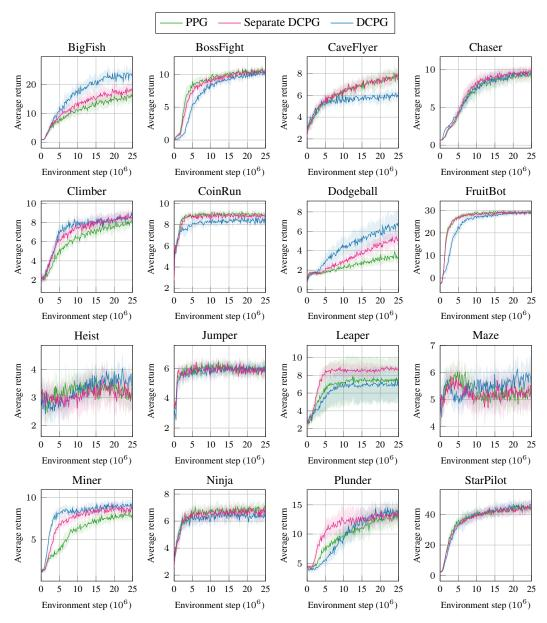


Figure 14: Test performance curves of PPG, Separate DCPG, and DCPG on all 16 procgen games. Each agent is trained on 200 training levels for 25M environment steps and evaluated on 100 unseen test levels. The mean and standard deviation are computed over 10 different runs.

Table 8: PPO-normalized training and test scores of PPG, Separate DCPG, and DCPG on all 16 Procgen games. Each agent is trained on 200 training levels for 25M environment steps. The mean and standard deviation are computed over 10 different runs.

	PPG	Separate DCPG	DCPG
PPO-norm train score (%) PPO-norm test score (%)	$\begin{array}{c} 136.7 \pm 4.4 \\ 160.3 \pm 6.3 \end{array}$	$\begin{array}{c} 147.5 \pm 1.9 \\ 174.4 \pm 4.9 \end{array}$	$\begin{array}{c} 152.7 \pm 4.4 \\ 184.5 \pm 5.2 \end{array}$

F.2 Dynamics Learning

To demonstrate the effectiveness of learning forward and inverse dynamics with a single discriminator, we conduct experiments for DCPG with forward dynamics learning (DCPG+F), inverse dynamics learning (DCPG+I), and forward and inverse dynamics learning using two separate discriminators (DCPG+FI). The dynamics objective J_f of each algorithm is defined as follows:

$$J_f(\theta) = \mathbb{E}_{s_t, a_t, s_{t+1} \sim \mathcal{B}} \left[\log \left(f_\theta\left(s_t, a_t, s_{t+1}\right) \right) + \log \left(1 - f_\theta\left(s_t, a_t, \hat{s}_{t+1}\right) \right) \right]$$
(DCPG+F)

$$J_f(\theta) = \mathbb{E}_{s_t, a_t, s_{t+1} \sim \mathcal{B}} \left[\log \left(f_\theta \left(s_t, a_t, s_{t+1} \right) \right) + \log \left(1 - f_\theta \left(s_t, \hat{a}_t, s_{t+1} \right) \right) \right]$$
(DCPG+I)
$$L(\theta) = \mathbb{E}_{s_t, a_t, s_{t+1} \sim \mathcal{B}} \left[\log \left(f_\theta \left(s_t, a_t, s_{t+1} \right) \right) + \log \left(1 - f_\theta \left(s_t, \hat{a}_t, s_{t+1} \right) \right) \right]$$

$$J_{f}(\theta) = \mathbb{E}_{s_{t}, a_{t}, s_{t+1} \sim \mathcal{B}} \left[\log \left(f_{\theta} \left(s_{t}, a_{t}, s_{t+1} \right) \right) + \log \left(1 - f_{\theta} \left(s_{t}, a_{t}, \hat{s}_{t+1} \right) \right) \right] \\ + \eta \mathbb{E}_{s_{t}, a_{t}, s_{t+1} \sim \mathcal{B}} \left[\log \left(\tilde{f}_{\theta} \left(s_{t}, a_{t}, s_{t+1} \right) \right) + \log \left(1 - \tilde{f}_{\theta} \left(s_{t}, \hat{a}_{t}, s_{t+1} \right) \right) \right]. \quad (\text{DCPG+FI})$$

Note that we use an additional discriminator \tilde{f} for inverse dynamics in DCPG+FI. For each algorithm, we train agents using 200 training levels for 25M environment steps on 16 Procgen games. We set the dynamics objective coefficient to $\beta_f = 1.0$ without any hyperparameter tuning. For DCPG+FI, we sweep the inverse dynamics coefficient within a range of $\eta \in \{0.5, 1.0\}$ and choose $\eta = 1.0$. Table 9 shows the PPO-normalized training and test scores of each algorithm.

Table 9: PPO-normalized training and test scores of DCPG and DCPG with dynamics learning on all 16 Procgen games. Each agent is trained on 200 training levels for 25M environment steps. The mean and standard deviation are computed over 10 different runs.

	DCPG	DCPG+F	DCPG+I	DCPG+FI	DDCPG
PPO-norm train score (%) PPO-norm test score (%)	$\begin{array}{c} 148.9 \pm 4.3 \\ 184.5 \pm 5.2 \end{array}$	$\begin{array}{c} 150.6 \pm 3.1 \\ 195.9 \pm 7.7 \end{array}$	$\begin{array}{c} 149.1 \pm 3.4 \\ 185.5 \pm 6.5 \end{array}$	$\begin{array}{c} 150.5 \pm 2.5 \\ 194.6 \pm 6.2 \end{array}$	$\begin{array}{c} 152.7 \pm 4.4 \\ 202.2 \pm 10.2 \end{array}$

Our intuition of jointly learning forward and inverse dynamics using a single discriminator is that naively learning the forward dynamics will discard action information and capture only the proximity of two consecutive states in the latent space, not the dynamics. Also, additional training of the inverse dynamics with a separate discriminator cannot completely resolve this problem.

To validate this, we train three types of DCPG agents with dynamics learning, DCPG+F, DCPG+FI, and DDCPG on BigFish and count the number of OOD actions that the forward dynamics discriminator determines to be valid given a transition (s_t, a_t, s_{t+1}) from the training environments, *i.e.*, $\sum_{\hat{a}_t \neq a_t} \mathbbm{1}[f(s_t, \hat{a}_t, s_{t+1}) > 0.5]$. Note that there are 9 different actions (8 directional moves and 1 do nothing) in BigFish. Table 10 shows that the discriminators of DCPG+F and DCPG+FI determine multiple OOD actions to be valid, implying that it does not fully utilize the action information.

Table 10: The number of OOD actions classified as valid for DCPG+F, DCPG+FI, and DDCPG on BigFish. Each agent is trained on 200 training levels for 25M environment steps.

D OD O		D D G D G
DCPG-	+F DCPG+FI	DDCPG
# OOD actions (\downarrow) 7.05 ± 1.	47 2.49 ± 1.38	0.74 ± 0.75

Furthermore, we train PPG agents with our proposed dynamics learning (named DPPG) to check whether the effect of the delayed critic update and the dynamics learning are complementary. Table 11 shows that dynamics learning is also helpful to PPG, while the extent of performance improvement is smaller than DCPG. It implies that the effects of the delayed value update and the dynamics learning are synergistic.

Table 11: PPO-normalized test scores of PPG, DPPG, DCPG, and DDCPG on all 16 Procgen games. Each agent is trained on 200 training levels for 25M environment steps. The mean and standard deviation are computed over 10 different runs.

	PPG	DPPG	DCPG	DDCPG
PPO-norm score (%)	160.3 ± 6.3	171.7 ± 4.9	184.5 ± 5.2	202.2 ± 10.2

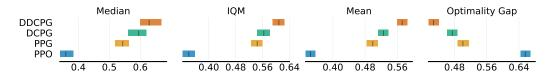


Figure 15: Median/IQM/Mean of Min-Max normalized scores with 95% confidence intervals for PPO, PPG, DCPG, and DDCPG on all 16 Procgen games. Each statistic is computed over 10 seeds.

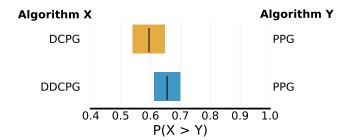


Figure 16: Probability of improvement of DCPG and DDCPG compared to PPG on all 16 Procgen games. Each statistic is computed over 10 seeds.

G Evaluation using RLiable [2]

We also evaluated our experimental results by normalizing the average returns based on the possible minimum and maximum scores for each game and analyzing the min-max normalized scores using the RLiable library⁶. Figure 15 reports the Median, IQM, and Mean scores of PPO, PPG, and our methods, showing that the performance improvements of our methods are statistically significant in terms of all evaluation metrics. Figure 16 describes the probability of improvement plots comparing our methods to PPG, showing that our methods are likely to improve upon PPG.

⁶https://github.com/google-research/rliable