# Efficient Diffusion Models for Vision: A Survey

1

Anwaar Ulhaq, Member, IEEE, and Naveed Akhtar, Member, IEEE

#### Abstract

Diffusion Models (DMs) have demonstrated state-of-the-art performance in content generation without requiring adversarial training. These models are trained using a two-step process. First, a forward - *diffusion* - process gradually adds noise to a datum (usually an image). Then, a backward - *reverse diffusion* - process gradually removes the noise to turn it into a sample of the target distribution being modelled.. DMs are inspired by non-equilibrium thermodynamics and have inherent high computational complexity. Due to the frequent function evaluations and gradient calculations in high-dimensional spaces, these models incur considerable computational overhead during both training and inference stages. This can not only preclude the democratization of diffusion-based modelling, but also hinder the adaption of diffusion models in real-life applications. Not to mention, the efficiency of computational models is fast becoming a significant concern due to excessive energy consumption and environmental scares. These factors have led to multiple contributions in the literature that focus on devising computationally efficient DMs. In this review, we present the most recent advances in diffusion models for vision, specifically focusing on the important design aspects that affect the computational efficiency of DMs. In particular, we emphasize the recently proposed design choices that have led to more efficient DMs. Unlike the other recent reviews, which discuss diffusion models from a broader perspective, this survey is aimed at pushing this research direction forward by highlighting the design strategies in the literature that are resulting in practicable models for the research community. We also provide a future outlook of diffusion models in the vision domain from their computational efficiency viewpoint.

#### Index Terms

Diffusion models, Generative models, Text-to-image, Text-to-video, Image synthesis.

#### I. INTRODUCTION

DEEP generative modelling has emerged as one of the most exciting computational tools that is even challenging human creativity [1].

In the last decade, Generative Adversarial Networks (GANs) [106], [107] have received a lot of attention due to their high quality sample generation. However, diffusion models [2], [3], [4] have recently emerged as an even more powerful generative technique, threatening the reign of GANs in the synthetic data generation.

Diffusion models are becoming increasingly popular due to their superior training stability compared to GANs, and their ability to generate higher quality samples. They address several well-known limitations of GANs, such as mode collapse, the burden of adversarial learning, and issues with convergence [5]. Diffusion models employ a distinct training method from GANs, wherein the training data is contaminated with Gaussian noise, and the model learns to recover the original data from the noisy version. These models are advantageous in terms of scalability and parallelizability, making them even more appealing. Their training process applies small modifications to the original data and rectifies those. This is used for learning the underlying data distribution that can generate samples with high degree of realism. Diffusion models have been able to strongly influenced the current state-of-the-art in image generation, achieving remarkable results [6], [8].

Due to their amazing generative abilities, diffusion models are quickly finding applications in both low- and high-level vision tasks, including but not limited to image denoising [108], [79], inpainting [118], image super-resolution [116], [117], [119], semantic segmentation [109], [110], [112], image-to-image translation [4] etc. Hence, unsurprisingly, since the seminal advancement of diffusion probabilistic models [9] over the original proposal of diffusion modelling [48], there has been a continuous rise in the number of research papers appearing in this direction, and new exciting models are emerging everyday. In particular, diffusion modelling has gained a considerable social media hype after DALL-E [8], Imagen [120], and Stable [85] models that enabled high quality text-to-image generation. This hype has recently been fuelled further by the text-to-video generation techniques, where the videos appear considerably sophisticated [101], [122]. Figure 1 provides statistics and a timeline overview of the recent literature on diffusion models to show their popularity, particularly in the vision community.

Diffusion models belong to a category of probabilistic models that require excessive computational resources to model unobserved data details. Their training process requires evaluating models that follow iterative estimations and gradient computations. The computational cost becomes particularly huge while dealing with high dimensional data like images and videos [10]. For instance, a high-end diffusion model training in [12] takes 150-1000 V100 GPU days. Moreover, since the inference stage also requires repeated evaluations of the noisy input space, this stage is also computationally demanding. In [12], 5 days of A100 GPU are required to produce 50k samples. Rombach et al. [85] rightly noted that the huge computational requirements to train effective diffusion models present a critical bottleneck in terms of democratizing this technology because the research community generally lacks such resources. It is evident that the most exciting results using diffusion models are first achieved by e.g., Meta AI [101] and Google Research [122] who have an enormous computational power at their disposal. It is also notable that evaluating an already trained model has a considerable associated time and memory cost because the

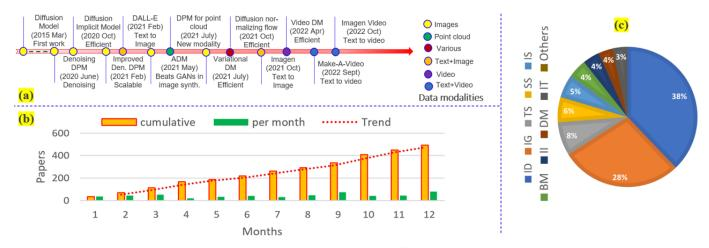


Fig. 1: (a) Timeline of notable developments (non-exhaustive) in diffusion modelling. (b) The number of per-month and accumulative papers in diffusion models in the last 12 months based on Google Scholar search. (c) The proportion of research papers in terms of main application areas for diffusion models. The applications include Image Denoising (ID), Image Generation (IG), Time Series (TS), Semantic Segmentation (SS), Image Super-resolution (IS), BIG-bench Machine learning (BM), Image Inpainting (II), Decision Making (DM), and Image-to-image Translation (IT).

model may need to run for multiple steps (e.g., 25-1000) to generate a sample [11]. This is a potential hindrance in the practical applications of diffusion models, especially in the resource constrained environments.

In the contemporary era of large-scale data, early works on diffusion models focused on high-quality sample generation, largely disregarding the computational cost [9], [12], [13]. However, after achieving reasonable quality milestones, the more recent works have also started to consider computational efficiency, e.g., [85], [114], [62]. In particular, to address the genuine drawback of a slow generation process at the inference stage, new trends are setting up, focusing on efficiency gains. In this review article, we collectively term the diffusion models evolved under the computational efficiency perspective, efficient diffusion models. These are the emerging models that are more valuable to the research community because they demand accessible computational resources. Whereas progress is being consistently made in terms of improving the computational efficiency, diffusion models are still far slower than GANs in terms of sample generation [14], [15]. We review the existing works concerned with efficiency without sacrificing the high quality of sample generation. Moreover, we discuss the trade-offs between the model speed and sampling quality.

Why model efficiency is critical? Diffusion models have been able to produce an astonishing quality of images and videos, virtually requiring no effort on their users' part - see Fig. 2. This foretells a widespread use of these models in the daily-life applications in the future. However, the creative abilities of diffusion models do not come for free. High-quality generative modeling is energy-intensive. Training a sophisticated AI model needs time, money, and power [16], [17], leaving behind a significant carbon footprint. To put things into a perspective, OpenAI trained GPT-3 model [18] On 45 terabytes of data. NVIDIA trained the final version of MegatronLM, a language model comparable to but smaller than GPT-3, using 512 V100 GPUs for nine days. A single V100 GPU may consume up to 300 Watts of power. If we estimate the power consumption with a conservative estimate of 250 Watts, 512 V100 GPUs utilise 128,000 Watts or 128 kilo-Watts (kW) [19]. Running for nine days requires 27,648 kWh of energy for the MegatronLM. The average home consumes 10,649 kWh per year as per the US Energy Information Administration. Implying, training MegatronLM required nearly as much energy as three houses use in a year. Among the currently most hyped diffusion models (due to their ability to perform text-to-image task), e.g., DALL-E [8], Imagen [120], and Stable [85], Stable is by far the most efficient because its diffusion process is mainly carried out in a lower dimension latent space. However, even the training of this model requires an energy equivalent to burning nearly 7,000 kgs of coal<sup>1</sup>. Not to mention, the text-to-image diffusion models already rely on language models such as GPT-3 mentioned above. Other diffusion models, especially for the more complex tasks, e.g. text-to-video, are expected to require orders of magnitude more energy<sup>2</sup>. Hence, due to the fast growing popularity of these models, it is critical to focus on more efficient schemes.

Motivation and uniqueness of this survey: Since the diffusion models have recently received a significant attention of the research community, the literature is experiencing a large influx of contributions in this direction. This has also led to review articles surfacing recently. Among them, Yang et al. [3] reviewed the broad direction of diffusion modelling from the methods and applications viewpoint, and Cao et al. [2] also discussed diffusion models more broadly. More related to our review is [4], which focuses on the diffusion model in the vision domain. On one hand, all these reviews already surfaced before this direction fully matured. For instance, the breakthrough of high quality text-to-video generation with diffusion models [101],

<sup>&</sup>lt;sup>1</sup>Computed with https://mlco2.github.io/impact/#compute

<sup>&</sup>lt;sup>2</sup>The carbon footprint calculations are not possible from the details provided in the original papers.




Fig. 2: State-of-the-art diffusion models are able to generate excellent quality samples for different tasks with minimal effort on their user's part. This portends a large-scale use of these models in the future in the applications ranging from research to entertainment. The shown images are cropped from the original works.

[122] is actually achieved after the appearance of all these surveys. On the other hand, none of these surveys focuses on computational efficiency of the models, which is the central aspect in pushing this research direction forward. Hence, these surveys leave a clear open gap. We aim at addressing that by highlighting the underlying schemes of the techniques that are improving the computational efficiency of diffusion models. Our comprehensive review of the existing methods from this pragmatic perspective is expected to advance this research direction in the ways not covered by the reviews appeared during the preparation of this article.

The rest of the article is organised as follows: Section II provides an overview of diffusion models with a brief discussion on three representative architectures. Section III provides a description of design choices and discusses how these choices lead to computation-efficient designs. In Section V compares representative works w.r.t quality and efficiency trade-off. Section VI discusses future work directions, followed by a conclusion.

## II. AN OVERVIEW OF DIFFUSION MODELS

Probabilistic diffusion models are designed to learn how to invert a process that progressively corrupts the structure of the training data by introducing noise at varying levels of granularity. Their training process includes a forward process (or diffusion process), in which complex data (generally an image) is progressively corrupted, and a reverse process (or reverse diffusion process), in which noise is transformed back into a sample from the target distribution. Here, we describe three models in particular due to their high influence on efficient diffusion modelling. It includes Denoising Diffusion Probabilistic Model (DDPM) [9], Latent Diffusion Model (LDM) [11] and Feature Pyramid Latent Diffusion Model [20].

#### A. The Baseline: Denoising Diffusion Probabilistic Model (DDPM):

# Here's the corrected version with the formula and LaTeX symbols:

Suppose we have an original data point sampled from a real data distribution  $\mathbf{x}_0 \sim q(\mathbf{x})$ . We can define a forward diffusion process where we gradually add a small amount of Gaussian noise to the samples, resulting in a series of noisy samples  $\mathbf{x}_1, \ldots, \mathbf{x}_T$ . The step size of the process of noise addition is controlled by the variance schedule  $\beta_t \in (0, 1)t = 1^T$  of the distribution. Mathematically,

$$q(\mathbf{x}t|\mathbf{x}t-1) = \mathcal{N}(\mathbf{x}t; \sqrt{1-\beta_t}\mathbf{x}t-1, \beta_t \mathbf{I}), \ q(\mathbf{x}_{1:T}|\mathbf{x}0) = \prod t = 1^T q(\mathbf{x}t|\mathbf{x}t-1)$$
(1)

The actual learning process of a diffusion model occurs in the reverse direction. The model is trained to denoise the progressively corrupted samples. Here, the model is a neural network that approximates the conditional probabilities to reverse the diffusion process.

$$p_{\theta}(\mathbf{x}0:T) = p(\mathbf{x}T) \prod t = \mathbf{1}^{T} p\theta(\mathbf{x}t-1|\mathbf{x}t), \ p\theta(\mathbf{x}t-1|\mathbf{x}t) = \mathcal{N}(\mathbf{x}t-1;\boldsymbol{\mu}_{\theta}(\mathbf{x}t,t),\boldsymbol{\Sigma}\theta(\mathbf{x}_{t},t))$$
(2)

In the above equation,  $\theta$  denotes the neural network's parameters. Sohl-Dickstein et al. [48] has noted that when  $\beta_t$  in the variance schedule is small enough, then the conditional probability  $p_{\theta}(\mathbf{x}_{t-1}|\mathbf{x}_t)$  is well-approximated as a Gaussian distribution.

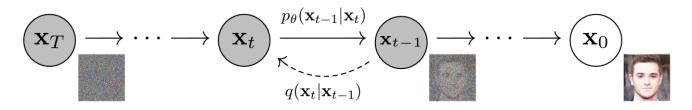


Fig. 3: The directed graphical model illustrates processes involved in a diffusion model. The original sample  $x_0$  gets gradually corrupted with a Markov process to look like noise  $x_T$ . The model learns to denoise the corrupted image at every step by learning the conditional probability  $p_{\theta}(x_{t-1}|x_t)$ . Image taken from [9].

This entails that the underlying neural network can directly learn to predict the mean and variance parameters of this distribution. In DDPM, the forward or diffusion process imitates a Markov chain that follows the variance schedule to gradually add Gaussian noise to the data. Hence, the reverse Markov transitions that maximize the probability of the training data are used to train the diffusion model. The model training in practice is similar to reducing the variational upper bound on the negative log probability. Because this is similar to VAE, we may apply the variational lower bound to optimize the negative log-likelihood.

Here's the corrected version with the proper formatting for the formula and LaTeX symbols:

Let 
$$L_{\text{VLB}} = \mathbb{E}q(\mathbf{x}0:T) \left[ \log \frac{q(\mathbf{x}1:T|\mathbf{x}0)}{p\theta(\mathbf{x}0:T)} \right] \ge -\mathbb{E}_{q(\mathbf{x}0)} \log p\theta(\mathbf{x}_0)$$
 (3)

To make each component in the equation analytically computable, the objective may be reformulated as a mixture of many KL-divergence and entropy terms. Let us label each component of the variational lower bound loss separately.

$$L_{\text{VLB}} = L_T + L_{T-1} + \dots + L_0$$
  
where  $L_T = D_{\text{KL}}(q(\mathbf{x}T|\mathbf{x}0) \parallel p\theta(\mathbf{x}T))$   
 $L_t = D\text{KL}(q(\mathbf{x}t|\mathbf{x}t+1,\mathbf{x}0) \parallel p\theta(\mathbf{x}t|\mathbf{x}t+1))$  for  $1 \le t \le T-1$   
 $L_0 = -\log p\theta(\mathbf{x}_0|\mathbf{x}_1)$  (4)

Since every KL term in  $L_{VLB}$  (excluding  $L_0$ ) compares two Gaussian distributions, they can be calculated in closed form. In the reverse diffusion process, a neural network is trained to approximate the conditioned probability distributions.

As  $x_t$  is available as input at the training time, the Gaussian noise term can be reparameterized as

Thus 
$$\mathbf{x}t - 1 = \mathcal{N}(\mathbf{x}t - 1; \frac{1}{\sqrt{\alpha_t}} \left( \mathbf{x}_t - \frac{1 - \alpha_t}{\sqrt{1 - \bar{\alpha}t}} \boldsymbol{\epsilon} \boldsymbol{\theta}(\mathbf{x}t, t) \right), \boldsymbol{\Sigma} \boldsymbol{\theta}(\mathbf{x}_t, t))$$
 (5)

Empirically, training the diffusion model works better with a simplified objective that ignores the weighting term.

$$L_t = \mathbb{E}_{t \sim [1,T], \mathbf{x}_0, \boldsymbol{\epsilon}_t} \left[ |\boldsymbol{\epsilon}t - \boldsymbol{\epsilon}\theta(\mathbf{x}t, t)|^2 \right] = \mathbb{E}t \sim [1,T], \mathbf{x}_0, \boldsymbol{\epsilon}_t \left[ |\boldsymbol{\epsilon}t - \boldsymbol{\epsilon}\theta(\sqrt{\bar{\alpha}_t}\mathbf{x}_0 + \sqrt{1 - \bar{\alpha}_t}\boldsymbol{\epsilon}_t, t)|^2 \right]$$
(6)

The final simple objective is  $L = L_t + C$ , where C is a constant not depending on  $\theta$ .

**Model Efficiency**: Leaving aside the training process, it is very time consuming to generate a sample from DDPM by following the Markov chain of the reverse diffusion process, as T can be up to a few thousand steps. For example, it takes around 20 hours to sample 50k images of size  $32 \times 32$  from a DDPM using an NVIDIA 2080 Ti GPU. To put this number into a perspective, it takes less than a minute to do so from a GAN using the same hardware specifications.

## B. Latent Diffusion Model (LDM):

A defining attribute of Latent Diffusion Model (LDM) [11] is that it performs the diffusion process in the latent space rather than the pixel space. This lowers the training costs and and also improves the inference speed. The central idea is driven by the fact that majority of the image bits only contribute to refine the perceptual details and that the semantic and conceptual composition of the image persists even after extreme compression. With generative modelling, the LDM loosely decomposes perceptual compression and semantic compression by first cutting out the pixel-level redundancy with autoencoder and then manipulating/generating semantic ideas with the diffusion process on the learnt latent.

An autoencoder model, say  $\mathcal{E}$ , is used in the perceptual compression process. It compresses the input image  $\mathbf{x} \in \mathbb{R}^{H \times W \times 3}$  to a smaller 2D latent vector

 $\mathbf{z} = \mathcal{E}(\mathbf{x}) \in \mathbb{R}^{h \times w \times c}$  using the downsampling rate  $f = H/h = W/w = 2^m, m \in \mathbb{N}$ . Then, a decoder  $\mathcal{D}$  reconstructs the image from the latent vector as  $\tilde{\mathbf{x}} = \mathcal{D}(\mathbf{z})$ .

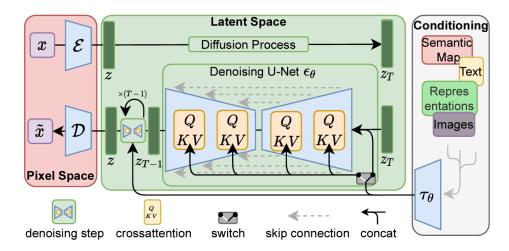


Fig. 4: The architecture of the latent diffusion model (LDM) that is considered a revolutionary work that has been employed in stable diffusion and turned the direction of research towards efficient discussion models in general. (Source:[11])

The neural backbone of the LDM is realized as a time-conditional UNet. The model has the ability to build the underlying UNet primarily from 2D convolutional layers and further focus the objective on the perceptually most relevant bits using the reweighted bound, which reads for LDM as

$$L_{\text{LDM}} = \mathbb{E}_{t \sim [1,T], \mathbf{x}_0, \boldsymbol{\epsilon}_t} \Big[ |\boldsymbol{\epsilon}t - \boldsymbol{\epsilon}\theta(\mathbf{z}_t, t)|^2 \Big]$$
(7)

For LDM, the diffusion and denoising processes take place on the latent vector z. The denoising model is a conditioned U-Net that is supplemented with a cross-attention mechanism to manage flexible conditioning information for image production (e.g., class labels, semantic maps, blurred variants of an image). The design is akin to fusing representations of various modalities into a model with a cross-attention mechanism. Each kind of conditioning information is associated with a domain-specific encoder

 $\tau_{\theta}$ , which projects the conditioning input to an intermediate representation  $\tau_{\theta}(y) \in \mathbb{R}^{M \times d_{\tau}}$  that can be mapped to the intermediate UNet layers using cross-attention implemented as

Attention(
$$\mathbf{Q}, \mathbf{K}, \mathbf{V}$$
) = softmax $\left(\frac{\mathbf{Q}\mathbf{K}^{\top}}{\sqrt{d}}\right) \cdot \mathbf{V}$  (8)

where,

$$\mathbf{Q} = \mathbf{W}_Q^{(i)} \cdot \varphi_i(\mathbf{z}_i), \quad \mathbf{K} = \mathbf{W} K^{(i)} \cdot \tau \theta(y), \quad \mathbf{V} = \mathbf{W} V^{(i)} \cdot \tau \theta(y)$$
(9)

In the above,  $\varphi_i(\mathbf{z}i) \in \mathbb{R}^{N \times d\epsilon^i}$  is a flattened representation and

$$\mathbf{W}Q^{(i)} \in \mathbb{R}^{d \times d\epsilon^{i}}, \quad \mathbf{W}_{K}^{(i)}, \mathbf{W}V^{(i)} \in \mathbb{R}^{d \times d\tau}$$
(10)

are learnable weight matrices

#### C. Feature Pyramid Latent Diffusion Model (Frido):

Frido [20] decomposes the input image into scale-independent quantized features and then obtains the output result through a coarse-to-fine gating. In short, this techniques first uses multi-scale MS-VQGAN [111] to encode the input image into a latent space, and then uses a feature pyramid UNet to perform denoising in the latent space. The MS-VQGAN encodes the input image into N-scale latent variables, similar to an image pyramid. However, it is done in the latent space. The low-level latent variables retain the lower-level visual details, while the high-level latent variables are able to maintain the high-level shapes and structures. The decoder decodes the obtained hidden variables of all scales into the output image. The size of the pyramid of this hidden variable also decreases with the number of layers, and each layer size is half of the previous layer size. Overall, this leads to maintaining both high-level semantic information and low-level details.

Given an image  $x_0$ , the encoder  $\mathcal{E}$  first produces a latent feature map set of N scales

$$Z = \mathcal{E}(x_0) = \left\{ \mathbf{z}^1, \mathbf{z}^2, \dots, \mathbf{z}^N \right\}$$

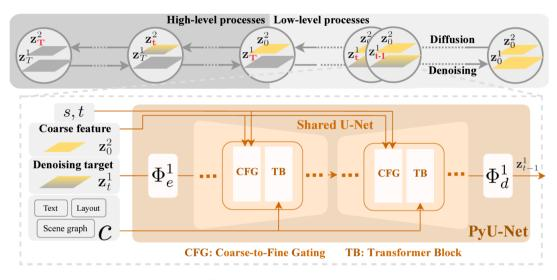


Fig. 5: The architecture of the Feature Pyramid Diffusion Model (Frido) encodes an image into multi-scale feature maps z to improve the efficiency of diffusion models. (Source:[20])

Next, comes the diffusion process in the latent space. This process is sequentially performed on different scales, and for each scale, T step are required. Then, the diffusion operation of adding noise first destroys the details of the image, then the high-level shape, and finally the structure of the entire image.

Similar to the denoising process, information progressively flows from high-resolution (coarse) features to low-resolution (fine) features. Building upon the widely known U-Net architecture, the authors propose a feature pyramid UNet (PyU-Net) [20] to achieve multi-scale denoising.

Coarse-to-fine gating is added to allow low-level denoising to utilize existing high-level information. For more effective training, it uses a teacher forcing trick, which maintains the training efficiency while preventing overfitting, and enables UNet to obtain information on the current scale level and time step. Finally, another level-specific projection decodes the UNet output to predict the noise added on the latent z with the following objective.

$$L_{Frido} = \mathbb{E}_{z_0^n, \epsilon, t} \left[ ||\epsilon - \epsilon_\theta(\mathbf{z}_t^n, \mathbf{z}_t^{n+1:N}, t)||^2 \right].$$
(11)

## III. STRATEGIES FOR EFFICIENT DIFFUSION MODELS

Diffusion models learn the underlying distribution of the training data. Hence, their generation process requires distribution sampling. One of the major shortcomings of the diffusion models is that their sampling process is inefficient, which renders data generation very slow. Diffusion models must rely on a long Markov chain of the diffusion steps to generate samples, which is expensive in terms of both time and computing resources. The current literature has witnessed multiple efforts to accelerate the data generation with diffusion models. We divide the major strategies in that regard into two broad categories, namely; Efficient Design Strategies (EDS) and Efficient Process Strategies (EPS). The former recommend modifications to the design of the baseline diffusion model for efficiency, whereas the latter suggest ways to improve the efficiency of the diffusion models or speed up the sampling process. We infer these strategies based on the existing literature. It is anticipated that further strategies will emerge in the future research due to the criticality of the issue.

#### A. Efficient Design Strategies (EDS)

These strategies mainly pertain to the architectural design of the diffusion models. We provide a brief description of each strategy with the help of representative works from the literature below. A summary of the representative works from the reviewed literature is also provided in Table I.

1) Classifier Guidance: Classifier guidance is a recently developed strategy for balancing mode coverage and sample fidelity in post-training conditional diffusion models. It works in the same way that low-temperature sampling or truncation is used in other forms of generative models. An example is a work by Nichol et al. [46], where initially, the classifier undergoes training using images that have been corrupted by noise. Subsequently, when performing the diffusion sampling process, the classifier's gradients are utilized to steer the sample towards the intended classification label.

Classifier guidance provides a trade-off. On one hand, it enhances adherence to the conditioning signal and improves the overall sample quality. On the other, it can also incur high computational cost for high quality samples. The efficiency aspect of classifier guidance is better understood when the computational requirements of sample generation for a specific objective

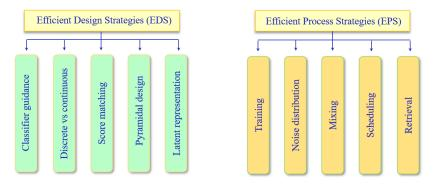


Fig. 6: The influencing strategies for efficient diffusion models can be divided into two categories: Efficient Design Strategies (EDS), which recommend modifications to the design of baseline diffusion models, and Efficient Process Strategies (EPS), which suggest ways to improve the efficiency of diffusion models or speed up the sampling process.

Architecture	Model	Citation	Strategy
Guided	ADM	[12]	Classifier guidance and upsampling
Not-Guided	CFDG	[21]	Classifier-free guidance
Guided	SDEDIT	[22]	Stochastic Differential Editing
Guided	VDM	[23]	Reconstruction-guided sampling
Guided	SDG	[24]	Semantic Diffusion Guidance
Not-Guided	Make-A-Scene	[25]	Classifier-free guidance
Not-Guided	VQ-Diffusion	[26]	DiscreteClassifier-free Guidance
Discrete	DDPM	[9]	Discrete data
Continuous	DP stride	[27]	Continuous Time Affine Diffusion Processes
Continuous	FastDPM	[28]	Continuous diffusion steps
Continuous	DSB	[29]	Diffusion Schrödinger Bridge
Discrete	VQ-Diffusion	[26]	Discrete Classifier-free Guidance
Score Network	BDDM	[30]	score and scedulng network
Score Network	CLD	[31]	Score matching objective
Score Network	GGDM	[34]	Sample quality scores.
SDE	DSB	[29]	Diffusion Schrödinger Bridge
Score Network	ScoreFlow	[35]	Inproving likelihood of Scores
SDE	EMSDE	[37]	Adaptive step sizes
Pyramidal	CDM	[38]	Cascading pipelines
Pyramidal	Frido	[20]	Pyramid diffusion
Pyramidal	PDDPM	[39]	Pyramidal reverse sampling
Non-Pyramidal	Blur diffusion	[40]	Frequency Diffusion at variable speeds
Non-Pyramidal	NWDM	[41]	Frequency domain diffusion
Latent	ILVR	[42]	Iterative Latent Variable Refinement
Latent	LDM	[11]	latent space
Latent	latent DDIM	[43]	Semantic latent interpolation
Latent	INDM	[44]	Linear diffusion on the latent space
Pixel	DDPM	[9]	image upsampling and downsampling
Pixel	DDIM	[45]	image upsampling and downsampling

TABLE I: Representative works on Efficient design strategies (EDS) with mention of the model, architectural approach, citation and strategy used in the existing literature. These strategies are based on the architecture of diffusion models.

are considered in the absence of any guidance. While classifier guidance help improving the quality metrics, as expected from truncation or low-temperature sampling, it is nonetheless reliant on the gradients from an image classifier. Addressing that, the classifier-free guidance [21] achieves the same effect without relying on such gradients. Classifier-free guidance is an alternative method of modifying gradients but without a classifier. However, it does come at the cost of reducing the sample diversity for the diffusion model.

2) Discrete vs Continuous Design: Diffusion is a continuous process that can be characterized by a stochastic differential equation. The probability flow ODE (diffusion ODE) is a continuous-time differential equation [47]. Denoising diffusion probabilistic models (DDPMs) [9] have shown impressive results in image and waveform generation in continuous state spaces.

Denoising diffusion models have produced both remarkable log-likelihood scores on numerous common picture datasets and high-quality image production in continuous situations. Many datasets are discrete, but for the convenience of modeling, they are frequently embedded in a continuous space and modeled continuously.

Structured corruption processes appropriate for text data, using similarity between tokens to enable gradual corruption and denoising. Diffusion models with discrete state spaces were first introduced by Sohl-Dickstein et al.[48] who considered a diffusion process over binary random variables. Considered a simple 2×2 transition matrix for binary random variables.

Process	Model	Citation	Strategy
Training	FSDM	[52]	Conditioned on a small class set
Training	VDM	[23]	Joint training from image and video
Training	MMDM	[53]	Argmax Flows and Multinomial Diffusion
Training	P2	[54]	Perception PrioritizedWeighting
Training	DDRM	[55]	Pre-trained demonising diffusion
Noise Ditribution	DGM	[56]	noise from Gamma distribution
Noise Ditribution	GGDM	[34]	Differentiable Diffusion Sampler Search
Noise Ditribution	NEDM	[57]	Noise Schedule Adjustments
Noise Ditribution	CCDF	[58]	Non Gaussian initialisation
Noise Ditribution	Cold Diffusion	[59]	Deterministic noise degradation
Noise Ditribution	BDDM	[30]	Non-isotropic noise
Noise Ditribution	GDDIM	[60]	Mixture Gaussian, Gamma Distribution
Mixing	DiVAE	[61]	Input image embedding
Mixing	FastDPM	[28]	Unified framework
Mixing	DiffFlow	[62]	Normalizing flow and diffusion
Mixing	MMDM	[53]	Argmax Flows Multinomial Diffusion
Mixing	LDM+DDIM	[63]	Latent Implicit Diffusion
Mixing	Diffusion-GAN	[64]	Gaussian mixture distribution
Scheduling	DP stride	[27]	Learning time schedule by optimization
Scheduling	Bit Diffusion	[65]	Asymmetric Time Intervals
Scheduling	DiffusionTimes	[66]	Trade off on diffusion time
Scheduling	ProgressiveDistillation	[67]	Deterministic diffusion sampler
Scheduling	ES-DDPM	[68]	Early Diffusion Stoppage
Scheduling	CMDE	[69]	Multiscale diffusion
Scheduling	FHDM	[71]	Termination at a random first hitting time
Scheduling	IDSD	[72]	Stochastic sampling
Retreival	KNN-Diffusion	[73]	KNN adapted training
Retreival	RDM	[74]	Database subset conditioning
Retreival	RDM	[75]	Informative samples Conditioning

**TABLE II:** Representative works on Efficient process strategies (EPS) with mention of the model, process, citation and the strategy used in the existing literature. These strategies target the improvement of the diffusion process itself.

Hoogeboom et al. [49] later extended this to categorical variables, proposing a transition matrix.

This, however, can lead to tough modeling concerns such as "de-quantization" blockages, weird gradient issues, and difficulties understanding log-likelihood metrics. All of these concerns are avoided by representing discrete data separately. Instead of transitioning uniformly to any other state, for ordinal data, discrete models imitate a continuous space diffusion model by using a discretized, truncated Gaussian distribution.

In terms of efficient design, discrete diffusion design is preferable as it helps reduce the number of samples. Diffusion models with discrete state spaces were first introduced by Sohl-Dickstein et al. [48], who considered a diffusion process over binary random variables.

Even though diffusion models have been presented in both discrete and continuous state spaces, much current work has concentrated on Gaussian diffusion processes that operate in continuous state spaces (e.g. for real-valued image and waveform data).

*3) Score Matching Networks or SDEs Design:* The score network may be used to create an ODE ("scoring-based diffusion ODE") for evaluating precise probability [31], [50]. They simulate the distribution of data by matching a parameterized score network with first-order data score functions. The gradient of the log-likelihood concerning the random variable x is defined as the score.

$$\nabla_{\mathbf{x}} \log p_{\theta}(\mathbf{x}) = -\nabla_{\mathbf{x}} f_{\theta}(\mathbf{x}). \tag{12}$$

The purpose of score-matching is to reduce the difference between *ptextdata* and *ptextdata* by optimizing the Fisher divergence. It has been used in medical applications such as low-dose computed tomography (LDCT), resulting in a low signal-to-noise ratio (SNR) and potential impairment of diagnostic performance. The Diffusion Probability Model for Conditional Noise Reduction (DDPM) has been shown to improve LDCT noise reduction performance with encouraging results at high computational efficiency. Especially considering the high sampling cost of the original DDPM model, the fast ordinary differential equation (ODE) solver can be scaled for greatly improved sampling efficiency. Experiments [51] show that accelerated DDPM can achieve 20X speedup without degrading image quality.

A stochastic differential equation (SDE) [22] is a differential equation where one or more of the terms is a stochastic process, resulting in a solution, which is itself a stochastic process.

Diffusion ODE can be seen as a semi-linear form by which the discretization errors are reduced. DPM-solver accomplished the SOTA within 50 steps on CIFAR-10 [96], and it can generate high-quality images) with ten steps, which is an extensive upgrade.

Compared to traditional diffusion methods with discrete steps, numerical formulations of differential equations achieve more efficient sampling with advanced solvers. Inspired by Score SDE and Probability Flow (Diffusion), ODE.

4) Pyramidal or non-Pyramidal Design: Pyramidal approaches to training the diffusion model such that it can understand the different scales of the input by giving coordinate information as a condition. These models concatenate an input image and coordinate the values of each pixel. Then, random resizing to the target resolution is applied to the merged input. The resized coordinate values are encoded with the sinusoidal wave, expanded to high dimensional space, and act as conditions when training. Benefiting from the UNet-like model structure [61], the cost function is kelp invariant to all different resolutions so that the optimization can be performed with only a single network. The multi-scale score function, the sampling speed, which is the most critical disadvantage of the diffusion models, can also be made much faster compared to a single full DDPM by a reverse sampling process.

Therefore, the pyramidal or multiscale approach provides better efficiency to diffusion models.

5) Pixel or Latent Representation-based Design: The majority of a digital image's bits correspond to insignificant information. While DMs allow for the suppression of semantically meaningless information by minimizing the responsible loss term, gradients (during training) and the neural network backbone (during training and inference) must still be evaluated on all pixels, resulting in redundant computations and unnecessarily expensive optimization and inference.

The model class Latent Diffusion Models (LDMs) provide efficient image generation from the latent space with a single network pass. LDMs work in the learned latent space, which exhibits better-scaling properties concerning the spatial dimensionality.

Therefore, latent models are efficient compared to pixel-based designs.

## B. Efficient Process Strategies (EPS)

These strategies target the improvement of the diffusion process itself. Table 2 includes some representative work in each process category that is included. A brief description of each category and its influence on the efficiency of diffusion models are discussed below:

1) Training Strategy: To enhance sampling speed, several strategies focus on modifying the pattern of training and noise schedule. However, re-training models require more processing and increase the risk of unstable training. Fortunately, there is a family of approaches known as training-free sampling that directly augments the sample algorithm using a pre-trained model. The purpose of advanced training-free sampling is to offer an efficient sampling method for learning from a pre-trained model in fewer steps and with improved accuracy. Analytical approaches, implicit sampler, differential equation solver sampler, and dynamic programming adjustment are the three types.

By using a memory technique, dynamic programming may traverse all options to discover the optimal solution in a relatively short amount of time. In comparison to previous efficient sampling approaches, dynamic programming methods discover the optimal sample path rather than constructing strong steps that decrease error more rapidly.

2) Noise Distribution Strategy: Unlike DDPM [9], which defines noise scale as a constant, research into the effect of noise scale learning has received a lot of interest [57], because noise schedule learning also counts during diffusion and sampling. Each sample step may be seen as a random walk on the direct line heading to the preceding distribution, demonstrating that noise reduction may help the sampling operation. The random walk of random noise is guided by noise learning in both the diffusion and sampling processes, resulting in more efficient reconstruction.

The underlying noise distribution of the diffusion process is Gaussian noise in most known approaches. Fitting distributions with more degrees of freedom, on the other hand, may increase the performance of such generative models. Other noise distribution forms for the diffusion process are being researched. The Denoising Diffusion Gamma Model (DDGM) [56] demonstrates that noise from the Gamma distribution improves picture and voice creation.

The sample obtained from random noise will be tweaked anew in each sampling step to get closer to the original distribution. However, sampling with diffusion models requires too many steps, resulting in a time-consuming condition [79].

3) The Mixing or Unifying Strategy: Mixed-Modeling entails incorporating another form of the generative model into the diffusion model pipeline to make use of others' high sampling speed, such as adversarial training networks and autoregressive encoders, as well as high expressiveness, such as normalizing flow [80], [62], [64]. Thus, extracting all of the strengths by combining two or more models with a specified pattern results in a possible upgrade known as Mixed-modeling.

The goal of diffusion scheme learning is to investigate the influence of different diffusion patterns on model speed. Truncating both the diffusion and sampling processes, resulting in shorter sampling time, is advantageous for lowering sampling time while enhancing producing quality. The main goal behind truncating patterns is to generate less dispersed data using various generative models such as GAN [81] and VAE [82].

By gradually distilling knowledge from one sample model to another, a diffusion model may be enhanced [83]. Before being taught to create one-step samples as near to teacher models as possible, student models re-weight from teacher models in each distillation step. As a consequence, student models can cut the number of sample steps in half during each distillation operation.

The acceleration approach for generalized diffusion aids in the solution of a wide range of models and provides insights into effective sampling mechanisms. Other related research establishes the relationship between the diffusion model and denoising score matching, which may be considered one sort of unification.

4) Scheduling Strategy: Improving the training schedule entails updating classic training methods such as the diffusion scheme, noise scheme, and data distribution scheme, all of which are independent of sampling.

When solving the diffusion SDE, decreasing the discretization step size helps speed up the sampling operation. Such techniques, however, would result in discretization mistakes and significantly impact model performance [62]. As a result, several strategies for optimizing the discretization scheme with a time to minimize sampling steps while maintaining excellent sample quality have been devised.

To create a prediction, the Markov process only uses the sample from the previous phase, which restricts the use of plentiful earlier data. In contrast, the transition kernel of the Non-Markovian process may rely on more samples and use more information from these samples. As a result, it can create accurate predictions with a high step size, which speeds up the sampling method.

Alternatively, by just performing certain phases of the reverse process to obtain samples, one might trade sample quality for sampling speed. Some sampling can be accomplished by pausing or truncating the forward and reverse processes early on or by retraining student networks and bypassing partial phases through knowledge distillation.

Diffusion sampling may be accomplished in a few steps with the use of strong conditioned conditions. Early Stop (ES) DDPM produced implicit distribution by producing previous data with VAE, which learned the latent space [68].

As previously stated, it generally takes the same number of steps for the generative process as it does for the diffusion process to reconstruct the original data distribution in DDPM [9]. However, the diffusion model has the so-called decoupling property in that it does not require the same number of steps for diffusing and sampling. The implicit sampling approach, which is based on the generative implicit model, includes deterministic diffusion and jump-step sampling. Surprisingly, implicit models do not require re-training since the forward's diffusion probability density is constant at all times. DDIM[45] uses continuous process formulation to tackle the jump-step acceleration problem.

5) *Retrieval Strategy:* During training, RDMs [74], [75] obtain a collection of closest neighbors from an external database, and the diffusion model is conditioned on these informative samples. Retrieval-augmentation works by looking for photos that are similar to the prompt you offer and then letting the model view them during creation.

During training, the diffusion model is fed comparable visual characteristics obtained via CLIP and from the vicinity of each training instance. By using CLIP's combined image-text embedding space [84], the model delivers very competitive performance on tasks for which it has not been explicitly trained, such as class-conditional or text-image synthesis, and may be conditioned on both text and picture embeddings improving its performance. Retrieval-Augmented Diffusion Models [85] are recently used for the text-guided synthesis of artistic images efficiently.

Retrieval-Augmented Text-to-Image Generator (Re-Imagen), [88] is a generative model that uses the extracted information to produce highly faithful images even for rare or invisible entities. At a text message, Re-Imagen accesses an external multimodal knowledge base to retrieve the relevant pairs (image, text) and uses them as references to generate the image.

#### IV. COMPARATIVE PERFORMANCE AND DISCUSSION

In this section, we discuss performance of different techniques, while considering the dimension of computational requirements. We also build towards the future work directions to lead new research in this exciting area. As noted earlier, the research focus to date has been mainly on increasing the quality of the generated samples with diffusion models. Stable diffusion [11] is one of the major works that changes the course of this direction by particularly focusing on the efficiency aspect. Before providing the discussion, below we mention the common quality and efficiency metrics used in the literature to benchmark diffusion model performance.

#### A. Quality measures

Largely agnostic to computational efficiency, these metrics fully focus on measuring the quality of the samples generated by the models. It is noteworthy that whereas these metrics are generally accepted to provide appropriate quantification of the visual quality of images, qualitative assessment with human visual system can still be considered the gold standard for the generated samples.

1) Inception Score (IS): The inception score was initially proposed by Salimans et al. [113] to measure visual quality of generated images. To compute the score, a pre-trained model - commonly Inception-v3 - is used to classify the generated images. The marginal distribution of the image classes is computed by averaging the predicted probabilities for each class over all the generated images. Then, conditional distribution of the image classes is computed. The inception score measures the exponential of the KL divergence between the marginal and conditional distributions. The underlying rationale behind this metric is that high quality generated images should have both high class probability and diversity. Although the inception score can be beneficial in evaluating various generative models, it has limitations, which does not make it a widely agreed-upon evaluation metric in generative modeling [89].

TABLE III: Summary of five top performing conditional image synthesis techniques for ImageNet  $256 \times 256$  dataset. Diffusion models are currently providing the state-of-the-art results, outperforming other techniques, e.g., GANs and Implicit Neural Representation (INR). However, their model sizes and computational requirements are overwhelmingly large in comparison.

		Technique			•	Model size		Train time	Comment
MDT-XL/2 [102]	2023	Diffusion	1.79	283.01	-	675.8 M	8 x Nvidia A100	33 hr for MDT-S	3x faster than MDT/DiT [70]
. L		Diffusion			2.1M	451M	-	-	$3.4 \times$ faster convergence than baseline
DiT-XL/2 [70]	2022	Diffusion	2.27	278.24	7M	675M	JAX TPU v3-256 pods	5.7 sec/itr	Uses diffusion transformers
S-GAN-XL [115]	2022	GAN	2.3		0.07 sec	166.3M	4 x Nvidia V100	-	High speed inference
Poly-INR [95]	2023	INR	2.86	-	0.05 sec	46M	Nvidia-RTX-6000	-	Much smaller model and fast inference

2) Frechet Inception Distance (FID): Inception Score has multiple notable limitations. Its effectiveness depends on a specific dataset, i.e., ImageNet, with 1000 classes and a pre-trained model that incorporates certain random elements such as initial weights and code structure. Consequently, there can be a bias resulting from the ImageNet model, leading to inaccurate results [92]. Additionally, the sample batch size used in the calculation is often much smaller than 1000 classes, which can result in unreliable statistics. Considering this, Frechet Inception Distance (FID) [91] is also used to quantify the generated image quality. The FID is calculated by first using a pre-trained model to extract features from both the real and generated images. The distance between the multivariate Gaussian distributions of the real and generated image features is then computed using the Frechet distance. The resulting FID score represents the difference between the real and generated image sets in terms of their visual appearance. The FID has become a popular evaluation metric for generative models, as it has been shown to correlate well with human perception of image quality.

3) Negative Log Likelihood (NLL): The negative log likelihood (NLL) is a widely used loss function for training generative models, including GANs and Variational Autoencoders (VAEs). Although NLL is not truly a standalone evaluation metric, it can be utilized as an indirect indicator to evaluate the quality of generated images. To utilize NLL for this purpose, the NLL of generated images can be calculated and compared to the same measure of the real images. The assumption is that a well-performing generative model should generate images that have negative log likelihood comparable to those of real images. However, relying solely on NLL for evaluating the quality of generated images is not adequate, as generative models can generate images with low NLLs but poor visual quality. In such cases, the model may have learned to memorize the training data, without generating diverse or realistic images. It is noted that we discuss NLL here for the sake of providing a more comprehensive picture. In the results discussed below, we do not include NLL scores because FID and IS are already considered more reliable than NLL scores.

#### B. Efficiency measures

As compared to the quality metrics, efficiency metrics disregard the generated image quality and fully focus on the computational aspects. We briefly review some popular efficiency measures below.

1) Sampling time/steps: Fast sampling is one the major efficiency target of the diffusion models alongside the generated image quality. Samples generated per second is often used to quantify the model efficiency. Additionally, the measure of the number of steps taken by the model in generating these samples is also used in reporting model efficiency. Similarly, the steps taken for model training provide an estimate of training computational requirements. Normally, training and sampling steps are kept in similar ranges for optimal test time performance. Less number of steps generally imply higher efficiency.

2) Hardware requirements: Modern High-Performance Computing (HPC) data centers are key to address the heavy computational workload which is required for training diffusion models. As NVIDIA V100 and A100 GPUs are being increasingly used by the HPC clusters, many works report the efficiency of diffusion models in terms of V100 or A100 operation days.

3) Model size: Often described in terms of number of model parameters, model size is also an important metric from the computational perspective. However, it is often hard to directly relate it to sample generation efficiency as less parameters do no necessarily mean fewer computations. A larger model size does have a larger memory footprint though, which indirectly affects the efficiency.

## C. Comparative performance

As compared to the quality metrics, efficiency metrics are not standardized per se. We find that the existing works are often unclear about the efficiency metrics. On the other hand, standard benchmarking with the quality metrics, especially FID scores is currently the norm. To provide an estimate of the performance of the existing methods while considering the efficiency aspect in mind, we collate the results of the most recent diffusion model techniques for the fundamental task of image synthesis.

In Tables III, IV and V, we respectively summarize the details of the top performing state-of-the-art image synthesis/generation techniques for the popular benchmarks of ImageNet  $256 \times 256$  [98], Celeb-A [7] and CIFAR-10 [96]. Synthesizing images is the most fundamental task for generative visual models. Hence, it provides a clear picture of the generative abilities of the underlying techniques. In the tables, we report the top performing methods based on the FID score. We do not restrict the methods to pertain to diffusion models only. It can be seen that for all the datasets, diffusion model based techniques have

Method	Year	Technique	FID	Steps/time	Model size	Hardware	Train time	Comment
DDPM-IP [86]	2023	Diffusion	1.31	1000	295M	16 x Nvidia V100	5 days	Enhances DDPM with input perturbation
STDDPM-G++ [103]	2022	Diffusion	1.34	1000	-	Nvidia V100	-	Fine-tunes pretrained models
Diffusion StyleGAN2 [64]	2022	Diff.+GAN	1.69	-	-	4 or 8 Nvidia V100	-	Has diffusion discriminator and generator
INDM [44]	2022	Diffusion	1.75	-	-	P40(96Gb) 4 or 8	4+5 days	Combines normalizing flow and diffusion
Soft Diffusion [97]	2022	Diffusion	1.85	-	-	16 x v2-TPUs	6 iterations/sec	Assumes diffusion operator is known

TABLE IV: Summary of five top performing conditional image synthesis techniques for CelebA  $64 \times 64$  dataset.

TABLE V: Summary of five top performing image synthesis techniques for CIFAR-10.

Method	Year	Technique	FID	Model size	Hardware	Comment
EDM-G++ [103]	2022	Diffusion	1.64		Nvidia V100	Conditional generation
PFGM++ [87]	2023	Diffusion	1.74	-	4 or 8 Nvidia V100	Unifies Poisson Flow Gen. Models with Diffusion
EDM-G++ [103]	2022	Diffusion	1.77	-	Nvidia V100	Unconditional generation
StyleGAN-XL [115]	2022	GAN	1.85	166.3M	4 x Nvidia V100	Very high speed generation because of GAN
STF [77]	2023	Diffusion	1.90	-	2 x Nvidia A100	Unconditional generation

now established the state-of-the-art results. It is becoming increasingly rare to encounter GAN-based methods to outperform diffusion-based techniques in terms of quantitative metrics.

The critical aspect for the diffusion-based techniques relates to their computational requirements. It can be seen that the diffusion techniques not only demand high-end resources, but also many days of training (in general) on such resources. Moreover, the model sizes of diffusion methods are often quite large. Comparatively, GAN-based methods and other techniques, e.g., Implicit Neural Modeling (INM) [95] have much smaller models and resource requirements - see Table III. Due to the high-end resource demand, diffusion modeling research is still more restricted to the research labs that have access to HPC facilities. Despite a large interest of the research community in diffusion models, this bottleneck still hinders the true democratization of diffusion models. A potential direction to overcome this hurdle can be in the form of organizing public challenges to benchmark efficiency of the diffusion models. Or encourage resource-limited image synthesis. This is currently an open gap, which is likely to attract the attention of the community once the results on quality metrics start to saturate.

Similar to the fundamental task of image generation, image inpainting is also a natural application of generative modeling, among many others. It has recently attracted significant attention, partially thanks to the rise of generative image synthesis models [46], [42], [93], [94]. Most inpainting solutions perform well on object removal or texture synthesis, while semantic generation is still difficult to achieve. To facilitate image inpainting research, NTIRE 2022 [93] Image Inpainting Challenge was introduced with the target to develop solutions that can achieve a robust performance across different and challenging masks while generating compelling semantic images. As noted in the challenge report [93], the winner of track-2 of the challenge also relies on the Latent Diffusion Model [11]. It can be easily anticipated that in the near future, diffusion models will be able to completely replace techniques such as GANs in image synthesis related tasks, provided that their computational demands remains in check.

#### D. Further discussion

As noted earlier, Latent Diffusion Model [11] is one of the pioneering works that conscientiously accounts for the efficiency aspect. To find the impact of LDM on the emerging trends in the literature, we use a bibliographic network. This network provides an insight into the impact of LDM on the emerging literature. This, in turn identifies the response of the research community to account for the computational aspects of diffusion models. For the bibliographic network, we use a clustering approach. In the cluster analysis, the number of sub-problems is set by the resolution. The greater the value of this parameter, the more clusters will be created. We use a small number of clusters to focus on the most representative works in terms of relevance and impact, which resulted in four major clusters based on 50 representative papers. Figure 7 displays these clusters, and Table VI lists representative papers in each cluster for reference.

## V. EMERGING AND FUTURE DIRECTIONS

Diffusion models in computer vision are gaining large attention due to their popularity, usability, and creativity. This is particularly evident after the efficient utilization of computing resources by LDM [11] and the availability of stable diffusion in open source. The impact of stable diffusion can be considered transformative. Nonetheless, the scientific literature is also witnessing new research endeavors directed towards other challenges on a regular basis. Emerging and prospective research directions in this domain are briefly outlined below.

• Adversarial manipulation of deep learning models is currently a highly active research direction [121]. With the impressive generative abilities of diffusion models, it is likely that these model will attract a significant attention of the research community from the adversarial perspective. We can anticipate that this manipulation will not only be limited to cause these models to generate unexpected outputs, but also reveal details of the training data. Considering the downstream

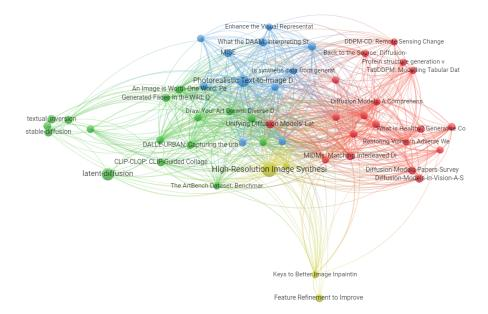


Fig. 7: Visualization of Bibliometric Networks for assessing the impact of latent diffusion models" It shows the top 50 papers in terms of their relevance and impact on the topic and with each other. Each cluster provides a distinct theme and is represented by the same color dots. Mutual connections in the network are based on their term similarities.

Cluster	Representative paper title
Yellow	High-Resolution Image Synthesis with Latent Diffusion Models
Green	Text-Guided Synthesis of Artistic Images with Retrieval-Augmented Diffusion Models
Blue	What the DAAM: Interpreting Stable Diffusion Using Cross Attention
Red	Unifying Diffusion Models' Latent Space, with Applications to Cycle Diffusion and Guidance

TABLE VI: Representative paper titles from the bibiliometric network in Fig. 7.

applications of diffusion models in public domains, training data privacy preservation is expected to be tested thoroughly by the attackers with adversarial manipulation.

- Due to impressive generative abilities of the diffusion model, it can be expected that this technology will be exploited for DeepFakes. Hence, identification of generated vs real images in the context of diffusion models is also a potential venue that is likely to be explored thoroughly in the future.
- It is known that adversarial inputs can be cleaned via denoising process [90], since diffusion models are inherently based on denoising, it can be anticipated that their role in developing adversarial defenses can become significant in the future.
- From the viewpoint of efficiency, it can be anticipated that interpretability and explainability of diffusion models can come into play. If the actual underlying model details are well-interpreted, it can lead to efficient diffusion model designs. An interpretability method called DAAM [32] is already introduced to produce pixel-level attribution maps based on upscaling and aggregating cross-attention activations in the latent denoising subnetwork.
- Another emerging direction is the development of few-shot diffusion models, which present a framework for few-shot generation leveraging conditional DDPMs. These models can be trained to adapt the generative process conditioned on a small set of images from a given class. An approach like DreamBooth [99] can provide "personalization" of text-to-image diffusion models (specializing them to users' needs) on a similar concept. Given as input just a few images of a subject, such models can fine-tune a pre-trained text-to-image model such that it learns to bind a unique identifier with that specific subject. By leveraging the semantic prior embedded in the model with a class-specific prior preservation loss, these models enable synthesizing the subject in diverse scenes, poses, views, and lighting conditions that do not appear in the reference images. CycleDiffusion is introduced by [33] that shows that large-scale text-to-image diffusion models can be used as zero-shot image-to-image editors. It can guide pre-trained diffusion models and GANs by controlling the latent codes in a unified plug-and-play formulation, based on energy-based models.
- In the past, most text-to-image models were developed as propriety applications. However, the coming of stable diffusion open source has initiated another trend that will help evolve diffusion research.
- Another emerging research direction is innovative architectures for video diffusion models [100], [3] which is a natural extension of the image architectures. These architectures may use joint training from image and video data to generate long and higher-resolution videos. Generation of video without text-video data can introduce efficient designs [101].
- Diffusion models are also promising candidates in many other applications. Hence, we can expect their appearance in

a wide range of applications. For instance, Motion Diffusion Model [104] is a carefully tuned classifier-free generative diffusion-based model introduced for the human motion domain. The model is based on a transformer and combines knowledge from the motion generation literature. It is a generic approach that allows different conditioning modes and different generation tasks. Similar work is Motiondiffuse [105] which is text-driven human motion generation with a diffusion model. Such methods indicate a future trend to generate complex nature of visual data with diffusion models.

#### VI. CONCLUSION

This review article presents recent advances in diffusion models and discusses key design aspects that have a direct impact on their computational efficiency. The article specifically focuses on design choices that have led to efficient diffusion models, in contrast to previous works that generally categorized diffusion models. Currently, diffusion models heavily rely on highend computational resources, but it is expected that future models will address computational efficiency to enable wider use of diffusion models due to their impressive generative abilities. The article includes a brief comparative analysis of the top performing existing approaches in image synthesis, demonstrating that diffusion models have surpassed GANs as the top performers. However, the success of diffusion models is currently heavily dependent on high computational requirements.

#### REFERENCES

- [1] L. Regenwetter, A. H. Nobari, and F. Ahmed, "Deep generative models in engineering design: A review," *Journal of Mechanical Design*, vol. 144, no. 7, p. 071704, 2022.
- [2] H. Cao, C. Tan, Z. Gao, G. Chen, P.-A. Heng, and S. Z. Li, "A survey on generative diffusion model," arXiv preprint arXiv:2209.02646, 2022.
- [3] L. Yang, Z. Zhang, and S. Hong, "Diffusion models: A comprehensive survey of methods and applications," arXiv preprint arXiv:2209.00796, 2022.
- [4] F.-A. Croitoru, V. Hondru, R. T. Ionescu, and M. Shah, "Diffusion models in vision: A survey," arXiv preprint arXiv:2209.04747, 2022.
- [5] H. Alqahtani, M. Kavakli-Thorne, G. Kumar, and F. SBSSTC, "An analysis of evaluation metrics of gans," in International Conference on Information Technology and Applications (ICITA), vol. 7, 2019.
- [6] A. Borji, "Generated faces in the wild: Quantitative comparison of stable diffusion, midjourney and dall-e 2," 2022.
- [7] Z. Liu, P. Luo, X. Wang, and X. Tang, "Deep learning face attributes in the wild". In Proceedings of the IEEE international conference on computer vision (pp. 3730-3738), 2015.
- [8] A. Ramesh, P. Dhariwal, A. Nichol, C. Chu, and M. Chen, "Hierarchical text-conditional image generation with clip latents," arXiv preprint arXiv:2204.06125, 2022.
- [9] J. Ho, A. Jain, and P. Abbeel, "Denoising diffusion probabilistic models," Advances in Neural Information Processing Systems, vol. 33, pp. 6840–6851, 2020.
- [10] H. Zheng, P. He, W. Chen, and M. Zhou, "Truncated diffusion probabilistic models," arXiv preprint arXiv:2202.09671, 2022.
- [11] R. Rombach, A. Blattmann, D. Lorenz, P. Esser, and B. Ommer, "High-resolution image synthesis with latent diffusion models," in *Proceedings of the IEEE/CVF Conference on Computer Vision and Pattern Recognition*, 2022, pp. 10684–10695.
- [12] P. Dhariwal and A. Nichol, "Diffusion models beat gans on image synthesis," Advances in Neural Information Processing Systems, vol. 34, pp. 8780–8794, 2021.
- [13] R. San-Roman, E. Nachmani, and L. Wolf, "Noise estimation for generative diffusion models," arXiv preprint arXiv:2104.02600, 2021.
- [14] X. Yang, S.-M. Shih, Y. Fu, X. Zhao, and S. Ji, "Your vit is secretly a hybrid discriminative-generative diffusion model," *arXiv preprint arXiv:2208.07791*, 2022.
- [15] B. Jing, G. Corso, R. Berlinghieri, and T. Jaakkola, "Subspace diffusion generative models," arXiv preprint arXiv:2205.01490, 2022.
- [16] J. Dodge, T. Prewitt, R. Tachet des Combes, E. Odmark, R. Schwartz, E. Strubell, A. S. Luccioni, N. A. Smith, N. DeCario, and W. Buchanan, "Measuring the carbon intensity of ai in cloud instances," in 2022 ACM Conference on Fairness, Accountability, and Transparency, 2022, pp. 1877–1894.
- [17] J. M. Haut, S. Bernabé, M. E. Paoletti, R. Fernandez-Beltran, A. Plaza, and J. Plaza, "Low-high-power consumption architectures for deep-learning models applied to hyperspectral image classification," *IEEE Geoscience and Remote Sensing Letters*, vol. 16, no. 5, pp. 776–780, 2018.
- [18] L. Floridi and M. Chiriatti, "Gpt-3: Its nature, scope, limits, and consequences," Minds and Machines, vol. 30, no. 4, pp. 681-694, 2020.
- [19] R. Xu, F. Han, and Q. Ta, "Deep learning at scale on nvidia v100 accelerators," in 2018 IEEE/ACM Performance Modeling, Benchmarking and Simulation of High Performance Computer Systems (PMBS). IEEE, 2018, pp. 23–32.
- [20] W.-C. Fan, Y.-C. Chen, D. Chen, Y. Cheng, L. Yuan, and Y.-C. F. Wang, "Frido: Feature pyramid diffusion for complex scene image synthesis," arXiv preprint arXiv:2208.13753, 2022.
- [21] J. Ho and T. Salimans, "Classifier-free diffusion guidance," arXiv preprint arXiv:2207.12598, 2022.
- [22] C. Meng, Y. He, Y. Song, J. Song, J. Wu, J.-Y. Zhu, and S. Ermon, "Sdedit: Guided image synthesis and editing with stochastic differential equations," in *International Conference on Learning Representations*, 2021.
- [23] J. Ho, T. Salimans, A. Gritsenko, W. Chan, M. Norouzi, and D. J. Fleet, "Video diffusion models," arXiv preprint arXiv:2204.03458, 2022.
- [24] X. Liu, D. H. Park, S. Azadi, G. Zhang, A. Chopikyan, Y. Hu, H. Shi, A. Rohrbach, and T. Darrell, "More control for free! image synthesis with semantic diffusion guidance," arXiv preprint arXiv:2112.05744, 2021.
- [25] O. Gafni, A. Polyak, O. Ashual, S. Sheynin, D. Parikh, and Y. Taigman, "Make-a-scene: Scene-based text-to-image generation with human priors," arXiv preprint arXiv:2203.13131, 2022.
- [26] Z. Tang, S. Gu, J. Bao, D. Chen, and F. Wen, "Improved vector quantized diffusion models," arXiv preprint arXiv:2205.16007, 2022.
- [27] D. Watson, J. Ho, M. Norouzi, and W. Chan, "Learning to efficiently sample from diffusion probabilistic models," arXiv preprint arXiv:2106.03802, 2021.
- [28] Z. Kong and W. Ping, "On fast sampling of diffusion probabilistic models," arXiv preprint arXiv:2106.00132, 2021.
- [29] V. De Bortoli, J. Thornton, J. Heng, and A. Doucet, "Diffusion schrödinger bridge with applications to score-based generative modeling," Advances in Neural Information Processing Systems, vol. 34, pp. 17695–17709, 2021.
- [30] M. W. Lam, J. Wang, R. Huang, D. Su, and D. Yu, "Bilateral denoising diffusion models," arXiv preprint arXiv:2108.11514, 2021.
- [31] T. Dockhorn, A. Vahdat, and K. Kreis, "Score-based generative modeling with critically-damped langevin diffusion," arXiv preprint arXiv:2112.07068, 2021.
- [32] R. Tang, A. Pandey, Z. Jiang, G. Yang, and K. Kumar, "What the DAAM: Interpreting Stable Diffusion Using Cross Attention," arXiv preprint arXiv:2210.04885, 2022.
- [33] C. Wu, D. Fernando, "Unifying Diffusion Models' Latent Space, with Applications to CycleDiffusion and Guidance," arXiv preprint arXiv:2210.05559, 2022.
- [34] D. Watson, W. Chan, J. Ho, and M. Norouzi, "Learning fast samplers for diffusion models by differentiating through sample quality," in *International Conference on Learning Representations*, 2021.

- [35] Y. Song, C. Durkan, I. Murray, and S. Ermon, "Maximum likelihood training of score-based diffusion models," Advances in Neural Information Processing Systems, vol. 34, pp. 1415–1428, 2021.
- [36] D. Kim, B. Na, S. Kwon, D. Lee, W. Kang, I. Moon, "Maximum likelihood training of implicit nonlinear diffusion models", arXiv preprint arXiv:2205.13699, 2022.
- [37] A. Jolicoeur-Martineau, K. Li, R. Piché-Taillefer, T. Kachman, and I. Mitliagkas, "Gotta go fast when generating data with score-based models," arXiv preprint arXiv:2105.14080, 2021.
- [38] J. Ho, C. Saharia, W. Chan, D. J. Fleet, M. Norouzi, and T. Salimans, "Cascaded diffusion models for high fidelity image generation." J. Mach. Learn. Res., vol. 23, pp. 47–1, 2022.
- [39] D. Ryu and J. C. Ye, "Pyramidal denoising diffusion probabilistic models," arXiv preprint arXiv:2208.01864, 2022.
- [40] S. Lee, H. Chung, J. Kim, and J. C. Ye, "Progressive deblurring of diffusion models for coarse-to-fine image synthesis," arXiv preprint arXiv:2207.11192, 2022.
- [41] K.-H. Hui, R. Li, J. Hu, and C.-W. Fu, "Neural wavelet-domain diffusion for 3d shape generation," arXiv preprint arXiv:2209.08725, 2022.
- [42] J. Choi, S. Kim, Y. Jeong, Y. Gwon, and S. Yoon, "Ilvr: Conditioning method for denoising diffusion probabilistic models," arXiv preprint arXiv:2108.02938, 2021.
- [43] K. Preechakul, N. Chatthee, S. Wizadwongsa, and S. Suwajanakorn, "Diffusion autoencoders: Toward a meaningful and decodable representation," in Proceedings of the IEEE/CVF Conference on Computer Vision and Pattern Recognition, 2022, pp. 10619–10629.
- [44] D. Kim, B. Na, S. J. Kwon, D. Lee, W. Kang, and I.-C. Moon, "Maximum likelihood training of implicit nonlinear diffusion models," arXiv preprint arXiv:2205.13699, 2022.
- [45] Q. Zhang, M. Tao, and Y. Chen, "gddim: Generalized denoising diffusion implicit models," arXiv preprint arXiv:2206.05564, 2022.
- [46] A. Nichol, P. Dhariwal, A. Ramesh, P. Shyam, P. Mishkin, B. McGrew, I. Sutskever, and M. Chen, "Glide: Towards photorealistic image generation and editing with text-guided diffusion models," arXiv preprint arXiv:2112.10741, 2021.
- [47] A. Vahdat, K. Kreis, and J. Kautz, "Score-based generative modeling in latent space," Advances in Neural Information Processing Systems, vol. 34, pp. 11 287–11 302, 2021.
- [48] J. Sohl-Dickstein, E. Weiss, N. Maheswaranathan, and S. Ganguli, "Deep unsupervised learning using nonequilibrium thermodynamics," in *International Conference on Machine Learning*. PMLR, 2015, pp. 2256–2265.
- [49] E. Hoogeboom, A. A. Gritsenko, J. Bastings, B. Poole, R. v. d. Berg, and T. Salimans, "Autoregressive diffusion models," arXiv preprint arXiv:2110.02037, 2021.
- [50] V. De Bortoli, J. Thornton, J. Heng, and A. Doucet, "Diffusion schrödinger bridge with applications to score-based generative modeling," Advances in Neural Information Processing Systems, vol. 34, pp. 17695–17709, 2021.
- [51] W. Xia, Q. Lyu, and G. Wang, "Low-dose ct using denoising diffusion probabilistic model for 20x speedup," arXiv preprint arXiv:2209.15136, 2022.
- [52] G. Giannone, D. Nielsen, and O. Winther, "Few-shot diffusion models," arXiv preprint arXiv:2205.15463, 2022.
- [53] E. Hoogeboom, D. Nielsen, P. Jaini, P. Forré, and M. Welling, "Argmax flows and multinomial diffusion: Learning categorical distributions," Advances in Neural Information Processing Systems, vol. 34, pp. 12454–12465, 2021.
- [54] J. Choi, J. Lee, C. Shin, S. Kim, H. Kim, and S. Yoon, "Perception prioritized training of diffusion models," in *Proceedings of the IEEE/CVF Conference on Computer Vision and Pattern Recognition*, 2022, pp. 11472–11481.
- [55] B. Kawar, M. Elad, S. Ermon, and J. Song, "Denoising diffusion restoration models," arXiv preprint arXiv:2201.11793, 2022.
- [56] E. Nachmani, R. S. Roman, and L. Wolf, "Denoising diffusion gamma models," arXiv preprint arXiv:2110.05948, 2021.
- [57] R. San-Roman, E. Nachmani, and L. Wolf, "Noise estimation for generative diffusion models," arXiv preprint arXiv:2104.02600, 2021.
- [58] H. Chung, B. Sim, and J. C. Ye, "Come-closer-diffuse-faster: Accelerating conditional diffusion models for inverse problems through stochastic contraction," in *Proceedings of the IEEE/CVF Conference on Computer Vision and Pattern Recognition*, 2022, pp. 12413–12422.
- [59] A. Bansal, E. Borgnia, H.-M. Chu, J. S. Li, H. Kazemi, F. Huang, M. Goldblum, J. Geiping, and T. Goldstein, "Cold diffusion: Inverting arbitrary image transforms without noise," arXiv preprint arXiv:2208.09392, 2022.
- [60] E. Nachmani, R. S. Roman, and L. Wolf, "Non gaussian denoising diffusion models," arXiv preprint arXiv:2106.07582, 2021.
- [61] J. Shi, C. Wu, J. Liang, X. Liu, and N. Duan, "Divae: Photorealistic images synthesis with denoising diffusion decoder," arXiv preprint arXiv:2206.00386, 2022.
- [62] Q. Zhang and Y. Chen, "Diffusion normalizing flow," Advances in Neural Information Processing Systems, vol. 34, pp. 16280–16291, 2021.
- [63] W. H. Pinaya, P.-D. Tudosiu, J. Dafflon, P. F. da Costa, V. Fernandez, P. Nachev, S. Ourselin, and M. J. Cardoso, "Brain imaging generation with latent diffusion models," arXiv preprint arXiv:2209.07162, 2022.
- [64] Z. Wang, H. Zheng, P. He, W. Chen, and M. Zhou, "Diffusion-gan: Training gans with diffusion," arXiv preprint arXiv:2206.02262, 2022.
- [65] T. Chen, R. Zhang, and G. Hinton, "Analog bits: Generating discrete data using diffusion models with self-conditioning," *arXiv preprint arXiv:2208.04202*, 2022.
- [66] G. Franzese, S. Rossi, L. Yang, A. Finamore, D. Rossi, M. Filippone, and P. Michiardi, "How much is enough? a study on diffusion times in score-based generative models," arXiv preprint arXiv:2206.05173, 2022.
- [67] T. Salimans and J. Ho, "Progressive distillation for fast sampling of diffusion models," arXiv preprint arXiv:2202.00512, 2022.
- [68] Z. Lyu, X. Xu, C. Yang, D. Lin, and B. Dai, "Accelerating diffusion models via early stop of the diffusion process," arXiv preprint arXiv:2205.12524, 2022.
- [69] G. Batzolis, J. Stanczuk, C.-B. Schönlieb, and C. Etmann, "Non-uniform diffusion models," arXiv preprint arXiv:2207.09786, 2022.
- [70] W. Peebles and S. Xie. "Scalable diffusion models with transformers". arXiv preprint arXiv:2212.09748, 2022.
- [71] M. Ye, L. Wu, and Q. Liu, "First hitting diffusion models," arXiv preprint arXiv:2209.01170, 2022.
- [72] T. Karras, M. Aittala, T. Aila, and S. Laine, "Elucidating the design space of diffusion-based generative models," *arXiv preprint arXiv:2206.00364*, 2022.
   [73] O. Ashual, S. Sheynin, A. Polyak, U. Singer, O. Gafni, E. Nachmani, and Y. Taigman, "Knn-diffusion: Image generation via large-scale retrieval," *arXiv*
- preprint arXiv:2204.02849, 2022.
- [74] A. Blattmann, R. Rombach, K. Oktay, and B. Ommer, "Retrieval-augmented diffusion models," arXiv preprint arXiv:2204.11824, 2022.
- [75] R. Rombach, A. Blattmann, and B. Ommer, "Text-guided synthesis of artistic images with retrieval-augmented diffusion models," arXiv preprint arXiv:2207.13038, 2022.
- [76] Y. Abouelnaga, O. S. Ali, H. Rady, and M. Moustafa, "Cifar-10: Knn-based ensemble of classifiers," in 2016 International Conference on Computational Science and Computational Intelligence (CSCI). IEEE, 2016, pp. 1192–1195.
- [77] Y. Xu, S. Tong, and T. Jaakkola, "Stable Target Field for Reduced Variance Score Estimation in Diffusion Models". arXiv preprint arXiv:2302.00670, 2023.
- [78] T. Hang, S. Gu, C. Li, J. Bao, D. Chen, H. Hu, X. Geng, B. Guo, "Efficient Diffusion Training via Min-SNR Weighting Strategy." arXiv preprint arXiv:2303.09556, 2023.
- [79] A. Q. Nichol and P. Dhariwal, "Improved denoising diffusion probabilistic models," in *International Conference on Machine Learning*. PMLR, 2021, pp. 8162–8171.
- [80] E. Hoogeboom, A. A. Gritsenko, J. Bastings, B. Poole, R. v. d. Berg, and T. Salimans, "Autoregressive diffusion models," arXiv preprint arXiv:2110.02037, 2021.
- [81] Z. Pan, W. Yu, X. Yi, A. Khan, F. Yuan, and Y. Zheng, "Recent progress on generative adversarial networks (gans): A survey," *IEEE Access*, vol. 7, pp. 36 322–36 333, 2019.

- [82] A. Razavi, A. Van den Oord, and O. Vinyals, "Generating diverse high-fidelity images with vq-vae-2," Advances in neural information processing systems, vol. 32, 2019.
- [83] E. Luhman and T. Luhman, "Knowledge distillation in iterative generative models for improved sampling speed," arXiv preprint arXiv:2101.02388, 2021.
- [84] S. Shen, L. H. Li, H. Tan, M. Bansal, A. Rohrbach, K.-W. Chang, Z. Yao, and K. Keutzer, "How much can clip benefit vision-and-language tasks?" arXiv preprint arXiv:2107.06383, 2021.
- [85] R. Rombach, A. Blattmann, and B. Ommer, "Text-guided synthesis of artistic images with retrieval-augmented diffusion models," arXiv preprint arXiv:2207.13038, 2022.
- [86] M. Ning, E. Sangineto, A. Porrello, S. Calderara, and R. Cucchiara, "Input Perturbation Reduces Exposure Bias in Diffusion Models", arXiv preprint arXiv:2301.11706, 2023.
- [87] Y. Xu, Z. Liu, Y. Tian, S. Tong, M. Tegmark, and T. Jaakkola, "Pfgm++: Unlocking the potential of physics-inspired generative models", arXiv preprint arXiv:2302.04265, 2023.
- [88] W. Chen, H. Hu, C. Saharia, and W. W. Cohen, "Re-imagen: Retrieval-augmented text-to-image generator," arXiv preprint arXiv:2209.14491, 2022.
- [89] S. Barratt and R. Sharma, "A note on the inception score," arXiv preprint arXiv:1801.01973, 2018.
- [90] N. Akhtar, J. Liu and A. Mian, "Defense against universal adversarial perturbations". In Proceedings of the IEEE Conference on Computer Vision and Pattern Recognition (pp. 3389-3398), 2018.
- [91] M. Heusel, H. Ramsauer, T. Unterthiner, B. Nessler, and S. Hochreiter, "Gans trained by a two time-scale update rule converge to a local Nash equilibrium". Advances in neural information processing systems, 30, 2017.
- [92] T. Kynkäänniemi, T. Karras, M. Aittala, T. Aila, and J. Lehtinen, "The role of imagenet classes in fr\'echet inception distance," arXiv preprint arXiv:2203.06026, 2022.
- [93] A. Romero, A. Castillo, J. Abril-Nova, R. Timofte, R. Das, S. Hira, Z. Pan, M. Zhang, B. Li, D. He, et al., "Ntire 2022 image inpainting challenge: Report," in Proceedings of the IEEE/CVF Conference on Computer Vision and Pattern Recognition, 2022, pp. 1150–1182.
- [94] C. Saharia, W. Chan, H. Chang, C. Lee, J. Ho, T. Salimans, D. Fleet, and M. Norouzi, "Palette: Image-to-image diffusion models," in ACM SIGGRAPH 2022 Conference Proceedings, 2022, pp. 1–10.
- [95] R. Singh, A. Shukla, and P. Turaga, "Polynomial Implicit Neural Representations For Large Diverse Datasets." arXiv preprint arXiv:2303.1142, 2023.
- [96] A. Krizhevsky, and G. Hinton, "Learning multiple layers of features from tiny images", 2009.
- [97] G. Daras, M. Delbracio, H. Talebi, A. Dimakis, and P. Milanfar, "Soft diffusion: Score matching for general corruptions," arXiv preprint arXiv:2209.05442, 2022.
- [98] J. Deng, W. Dong, R. Socher, L. Li, K. Li, L. Fei-Fei L, "Imagenet: A large-scale hierarchical image database", In: 2009 IEEE conference on computer vision and pattern recognition. 2009. p. 248–55.
- [99] N. Ruiz, Y. Li, V. Jampani, Y. Pritch, M. Rubinstein, and K. Aberman, "Dreambooth: Fine tuning text-to-image diffusion models for subject-driven generation," arXiv preprint arXiv:2208.12242, 2022.
- [100] J. Ho, T. Salimans, A. Gritsenko, W. Chan, M. Norouzi, and D. J. Fleet, "Video diffusion models," arXiv preprint arXiv:2204.03458, 2022.
- [101] U. Singer, A. Polyak, T. Hayes, X. Yin, J. An, S. Zhang, Q. Hu, H. Yang, O. Ashual, O. Gafni, et al., "Make-a-video: Text-to-video generation without text-video data," arXiv preprint arXiv:2209.14792, 2022.
- [102] S. Gao, P. Zhou, M. Cheng, and S. Yan, "Masked Diffusion Transformer is a Strong Image Synthesizer", arXiv preprint arXiv:2303.14389, 2023.
- [103] D. Kim, Y. Kim, W. Kang, I. Moon, "Refining Generative Process with Discriminator Guidance in Score-based Diffusion Models", arXiv preprint arXiv:2211.17091, 2022.
- [104] G. Tevet, S. Raab, B. Gordon, Y. Shafir, A. H. Bermano, and D. Cohen-Or, "Human motion diffusion model," arXiv preprint arXiv:2209.14916, 2022.
- [105] M. Zhang, Z. Cai, L. Pan, F. Hong, X. Guo, L. Yang, and Z. Liu, "Motiondiffuse: Text-driven human motion generation with diffusion model," arXiv preprint arXiv:2208.15001, 2022.
- [106] A. Brock, J. Donahue, K. Simonyan, K., "Large scale GAN training for high fidelity natural image synthesis". arXiv preprint arXiv:1809.11096. 2018.
- [107] I. Goodfellow, J. Pouget-Abadie, M. Mirza, B. Xu, D. Warde-Farley, S. Ozair, A. Courville, A. and Bengio, Y.. "Generative adversarial networks". Communications of the ACM, 63(11), pp.139-144, 2020.
   [108] Ho, J., Jain, A. and Abbeel, P., 2020. Denoising diffusion probabilistic models. Advances in Neural Information Processing Systems, 33, pp.6840-6851.
- [109] D. Baranchuk, I. Rubachev, A. Voynov, V. Khrulkov, and A. Babenko, "Label-Efficient Semantic Segmentation with Diffusion Models," in Proceedings of ICLR, 2022.
- [110] A. Graikos, N. Malkin, N. Jojic, and D. Samaras, "Diffusion models as plug-and-play priors," arXiv preprint arXiv:2206.09012, 2022.
- [111] P. Esser, R. Rombach, and B. Ommer, "Taming transformers for high-resolution image synthesis". In Proceedings of the IEEE/CVF conference on computer vision and pattern recognition (pp. 12873-12883). 2021.
- [112] J. Wolleb, R. Sandkuhler, F. Bieder, P. Valmaggia, and P. C. Cattin, " "Diffusion Models for Implicit Image Segmentation Ensembles," in Proceedings of MIDL, 2022.
- [113] T. Salimans, I. Goodfellow, W. Zaremba, V. Cheung, A. Radford, and X. Chen, "Improved techniques for training GANS". Advances in neural information processing systems, 29, 2016.
- [114] J. Song, C. Meng, and S. Ermon, "Denoising Diffusion Implicit Models," in Proceedings of ICLR, 2021.
- [115] A. Sauer, K. Schwarz, and A. Geiger, "Stylegan-xl: Scaling stylegan to large diverse datasets", In ACM SIGGRAPH 2022 conference proceedings, 2022 [116] Li, H., Yang, Y., Chang, M., Chen, S., Feng, H., Xu, Z., Li, Q. and Chen, Y., 2022. Srdiff: Single image super-resolution with diffusion probabilistic models. Neurocomputing, 479, pp.47-59.
- [117] G. Batzolis, J. Stanczuk, C.-B. Schonlieb, and C. Etmann, "Conditional image generation with score-based diffusion models," arXiv preprint arXiv:2111.13606, 2021.
- [118] P. Esser, R. Rombach, A. Blattmann, and B. Ommer, "ImageBART: Bidirectional Context with Multinomial Diffusion for Autoregressive Image Synthesis," in Proceedings of NeurIPS, vol. 34, pp. 3518–3532, 2021.
- [119] Lugmayr, A., Danelljan, M., Romero, A., Yu, F., Timofte, R. and Van Gool, L., 2022. Repaint: Inpainting using denoising diffusion probabilistic models. In Proceedings of the IEEE/CVF Conference on Computer Vision and Pattern Recognition (pp. 11461-11471).
- [120] C. Saharia, W. Chan, S. Saxena, L. Li, J. Whang, E. Denton, S. K. S. Ghasemipour, B. K. Ayan, S. S. Mahdavi, R. G. Lopes, et al., "Photorealistic Text-to-Image Diffusion Models with Deep Language Understanding," arXiv preprint arXiv:2205.11487, 2022.
- [121] N. Akhtar, A. Mian, N. Kardan, N. and M. Shah, "Advances in adversarial attacks and defenses in computer vision: A survey". IEEE Access, 9, pp. 155161-155196, 2021.
- [122] Ho, J., Chan, W., Saharia, C., Whang, J., Gao, R., Gritsenko, A., Kingma, D.P., Poole, B., Norouzi, M., Fleet, D.J. and Salimans, T., 2022. Imagen Video: High Definition Video Generation with Diffusion Models. arXiv preprint arXiv:2210.02303.



Anwaar Ulhaq holds a PhD (Artificial Intelligence) from Monash University, Australia. He is working as a senior lecturer (AI) at the school of computing, Mathematics, and Engineering at Charles Sturt University, Australia. He has developed national and international recognition in computer vision and image processing. His research has been featured 16 times in national and international news venues, including ABC News and IFIP (UNESCO). He is an active member of IEEE, ACS and the Australian Academy of Sciences. As Deputy Leader of the Machine Vision and Digital Health Research Group (MaViDH), he provides leadership in Artificial Intelligence research and leverages his leadership vision and strategy to promote AI research by mentoring junior researchers in AI and supervising HDR students devising plans to increase research impact.



Naveed Akhtar is a Senior Research Fellow at the University of Western Australia (UWA). He received his PhD in Computer Science from UWA and Master degree from Hochschule Bonn-Rhein-Sieg, Germany. He is a recipient of the prestigious fellowship by the Australian Office of National Intelligence. He is also a finalist of the Western Australia's Early Career Scientist of the Year 2021 and Universal Scientific Education and Research Network top 10 young scientist in Formal Sciences for 2021. He is an ACM Distinguished Speaker and serves an Associate Editor of IEEE Transactions on Neural Network and Learning Systems. He has also served as an Associate Editor for IEEE Access and Guest Editor of Neural Computing and Applications and Remote Sensing journals. His research is regularly published in the prestigious sources of computer vision, including IEEE Trans. Pattern Analysis and Machine Intelligence, IEEE Conf. on Computer Vision and Pattern Recognition (CVPR) and European Conference on Computer Vision (ECCV). He also served as an Area Chair for CVPR'22 and ECCV'22.