A Reinforcement Learning Approach to Estimating Long-term Treatment Effects

Ziyang Tang Yiheng Duan Stephanie Zhang Lihong Li Amazon

Abstract

Randomized experiments (a.k.a. A/B tests) are a powerful tool for estimating treatment effects, to inform decisions making in business, healthcare and other applications. In many problems, the treatment has a lasting effect that evolves over time. A limitation with randomized experiments is that they do not easily extend to measure long-term effects, since running long experiments is time-consuming and expensive. In this paper, we take a reinforcement learning (RL) approach that estimates the average reward in a Markov process. Motivated by real-world scenarios where the observed state transition is nonstationary, we develop a new algorithm for a class of nonstationary problems, and demonstrate promising results in two synthetic datasets and one online store dataset.

1 Introduction

Randomized experiments (a.k.a. A/B tests) are a powerful tool for estimating treatment effects, to inform decisions making in business, healthcare and other applications. In an experiment, units like customers or patients are randomly split into a treatment bucket and a control bucket. For example, in a rideshare app, drivers in the control and treatment buckets are matched to customers in different ways (e.g., with different spatial ranges or different ranking functions). After we expose customers to one of these options for a period of time, usually a few days or weeks, we can record the corresponding customer engagements, and run a statistical hypothesis test on the engagement data to detect if there is a statistically significant difference in customer preference of treatment over control. The result will inform whether the app should launch the treatment or control.

While this method has been widely successful (e.g., in online applications (Kohavi et al., 2020)), it typically measures treatment effect *during* the short experiment window. However, in many problems, a treatment has a lasting effect that evolves over time. For example, a treatment that increases installation of a mobile app may result in a drop of short-term profit due to promotional benefits like discounts. But the installation allows the customer to benefit from the app, which will increase future engagements and profit in the long term. A limitation with standard randomized experiments is that they do not easily extend to measure long-term effects. We can run a long experiment for months or years to measure the long-term impacts, which however is time-consuming and expensive. We can also design proxy signals that are believed to correlate with long-term engagements (Kohavi et al., 2009), but finding a reliable proxy is challenging in practice. Another solution is the surrogacy method that estimates *delayed* treatment impacts from surrogate changes during the experiment (Athey et al., 2019). However, it does not estimate long-term impacts resulting from long-term treatment exposure, but rather from short-term exposure during the experiment.

In this paper, we take a reinforcement learning (RL) approach, inspired by infinite-horizon off-policy evaluation (OPE) (Liu et al., 2018; Nachum et al., 2019a; Xie et al., 2019; Kallus & Uehara, 2020; Uehara et al., 2020; Chandak et al., 2021). Here, the long-term treatment effect can be framed as the difference in average long-term reward of control and treatment policies. A standard RL approach uses transitions observed during a (short) experiment to predict long-term rewards. Motivated by real-world scenarios where the observed state transitions are nonstationary, we consider a class of nonstationary problems, where the observation consists of two additive terms: an endogenous term that follows a stationary Markov process, and an exogenous term that is time-varying but independent of the policy. Based on this assumption, we develop a new algorithm to jointly estimate long-term reward and the exogenous variables.

Our contributions are threefold. First, it is a novel application of RL to estimate long-term treatment effects, which is challenging for standard randomized experiments. Second, we develop an estimator for a class of nonstationary problems that are motivated by real-world scenarios, and give a preliminary theoretical analysis. Third, we demonstrate promising results in two synthetic datasets and one online store dataset.

2 Background

2.1 Long-Term Treatment Effects

Let π_0 and π_1 be the control and treatment policies, used to serve individual in respective buckets. In the rideshare example, a policy may decide how to match a driver to a nearby request. During the experiment, each individual (the driver) is randomly assigned to one of the policy groups, and we observe a sequence of behavior features of that individual under the influence of the assigned policy. We use variable $D \in \{0, 1\}$ to denote the random assignment of an individual to one of the policies. The observed features are denoted as a sequence of random variable in \mathbb{R}^d

$$O_0, O_1, \ldots, O_t, \ldots,$$

where the subscript t indicates time step in the sequence. A time step may be one day or one week, depending on the application. Feature O_t consists of information like number of pickup orders. We are interested in estimating the difference in average long-term reward between treatment and control policies:

$$\Delta = \mathbb{E}\left[\sum_{t=0}^{\infty} \gamma^t R_t | D = 1\right] - \mathbb{E}\left[\sum_{t=0}^{\infty} \gamma^t R_t | D = 0\right],\tag{1}$$

where \mathbb{E} averages over individuals and their stochastic sequence of engagements, and $\gamma \in (0, 1)$ is the discounted factor. The discounted factor γ is a hyper-parameter specified by the decision maker to indicate how much they value future reward over the present. The closer γ is to 1, the greater weight future rewards carry in the discounted sum.

Suppose we have run a randomized experiment with the two policies for a short period of T steps. In the experiment, a set of n individuals are randomly split and exposed to one of the two policies π_0 and π_1 . We denote by $d_j \in \{0, 1\}$ the policy assignment of individual j, and \mathcal{I}_i the index set of individuals assigned to π_i , i.e., $j \in \mathcal{I}_i$ iff $d_j = i$. The in-experiment trajectory of individual j is:

$$\tau_j = \{o_{j,0}, o_{j,1}, \dots, o_{j,T}\}.$$

The in-experiment dataset is the collection of all individual data as $\mathcal{D}_n = \{(\tau_j, d_j)\}_{j=1}^n$. Our goal is to find an estimator $\hat{\Delta}(\mathcal{D}_n) \approx \Delta$.

2.2 Estimation under Stationary Markovian Dynamics

Inspired by recent advances in off-policy evaluation (OPE) (e.g. Liu et al., 2018; Nachum et al., 2019b), the simplest assumption is a fully observed Markov Process that the observation in each time step can fully predict the future distribution under a stationary dynamic kernel. In this paper, we assume the dynamic kernel and reward function are both linear for simplicity, following the setting in Parr et al. (2008).

Assumption 2.1. (*Linear Dynamics*) there is a matrix M_i such that

$$\mathbb{E}[O_{t+1}|O_t = o, D = i] = M_i o, \ \forall t \in \mathbb{N}, i \in \{0, 1\}.$$
(2)

Remark 2.2. Unlike standard RL, we don't have an explicit action for a policy. The difference between the control and treatment policy is revealed by different transition matrix M.

Assumption 2.3. (*Linear Reward*) *There is a coefficient vector* $\theta_r \in \mathbb{R}^d$ *such that*

$$r(O_t) = \theta_r^\top O_t, \,\forall t \in \mathbb{N}.$$
(3)

Remark 2.4. The reward signal may be one of the observed features. For example, if we are interested in customer rating, and rating is one of the observe features, then θ_r is just a one-hot vector with 1 in the corresponding coordinate. When the reward is complex with unknown coefficient, we can use ordinary least-squares to estimate the coefficient θ_r .

Proposition 2.5. Under Assumption 2.1 and 2.3, if the spectral norm of M_i is smaller than $\frac{1}{\gamma}$, then the expected long-term reward of policy π_i , $v(\pi_i) := \mathbb{E}[\sum_{t=0}^{\infty} \gamma^t R_t | D = i]$, can be obtained by:

$$v(\pi_i) = \theta_r^\top (I - \gamma M_i)^{-1} \bar{O}_0^{(i)}, \text{ where } \bar{O}_0^{(i)} := \mathbb{E}[O_0 | D = i].$$
(4)

The only remaining step is to estimate $\bar{O}_0^{(i)}$ and M_i . The former can be directly estimated from the Monte Carlo average of the experimental data: $\hat{O}_0^{(i)} = \frac{1}{n_i} \sum_{j \in \mathcal{I}_i} o_{0,j}$, where $n_i = |\mathcal{I}_i|$ is the number of individuals assigned to policy π_i . To estimate the latter, we may use ordinary least-squares on observed transitions:

$$\hat{M}_i = \left(\sum_{j \in \mathcal{I}_i} \sum_{t=0}^{T-1} o_{j,t+1} o_{j,t}^\top\right) \left(\sum_{j \in \mathcal{I}_i} \sum_{t=0}^{T-1} o_{j,t} o_{j,t}^\top\right)^{-1}.$$
(5)

The detailed derivation can be found in (Parr et al., 2008). Once we get the estimated value of $\hat{v}_i \approx v(\pi_i)$, the long term impact in Eq. (1) can be estimated as:

$$\Delta = \hat{v}_1 - \hat{v}_0.$$

Remark 2.6. Although this a model-based estimator, it is equivalent to other OPE estimator in general under linear Markovian assumption (e.g., Nachum et al., 2019b; Duan et al., 2020; Miyaguchi, 2021) and it enjoys similar statistical guarantees as other OPE estimators.

3 Our Method

In Section 2.2, we assumed the observation O_t follows a stationary Markov process, and derived a modelbased closed-form solution based on linear reward Assumption 2.3. In reality, this model assumption has two major limitations. First, real-world environments are non-stationary. For example, in a hotel reservation system, seasonality heavily influences the prediction of the future booking count. Our stationary assumption does not capture those seasonal changes, resulting in poorly learned models and inaccurate predictions of long-term treatment effects. Second, in practice, we are unable to ensure that observed features fully capture the dynamics. OPE methods based on stationary and full observability assumptions are unlikely to work robustly in complex, real-life scenarios.

Figure 1 illustrates nonstationarity in data from an online store (see Section 5 for more details). The figure shows how the weekly average of a business metric changes in a span of 5 months, for two policies (C for control, and T4 for treatment). Such highly non-stationary data, es-

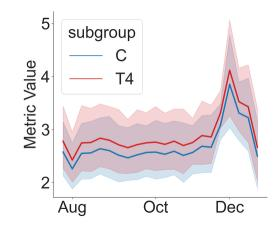


Figure 1: An example of non-stationarity. The weekly average metric value is highly non-stationary during holiday season.

pecially during special seasons towards the right end of the plot, are common. However, the difference of the two policy groups remains much more stable. This is expected as both policies are affected by the same exogenous affects (seasonal variations in this example).

Figure 1 motivates a relaxed model assumption (Section 3.1), by introducing a non-stationary exogenous component on top of a stationary hidden state S_t . Our new assumption is that the observation O_t can be decomposed additively into two parts: an endogenous part still follows a stationary Markovian dynamic for each policy group (treatment or control); and an exogenous part which is time-varying and shared across all policy groups. Based on the new assumption we propose an alternating minimization algorithm that jointly estimates both transition dynamics and exogenous variables.

3.1 Nonstationary Model Relaxation

We assume there is an exogenous noise vector z_t for each time step t, to represent the linear additive exogenous noise in the uncontrollable outside world such as seasonal effect, which applies uniformly to every individual under each treatment bucket. We relax Assumption 2.1 as the following:

Assumption 3.1. (Linear Additive Exogenous Noise) the observational feature O_t is the sum of the endogenous hidden features and the time-varying exogenous noise z_t .

$$O_t = S_t + z_t, \ \forall t \in \mathbb{N}.$$

where z_t does not depend on policy or any individual in the experiments and S_t follows the linear Markovian kernel with transition matrix M_i :

$$\mathbb{E}[S_{t+1}|S_t = s, D = i] = M_i s, \ \forall t \in \mathbb{N}, i \in \{0, 1\}.$$
(6)

Remark 3.2 (Explanation of the Linear Additive Model). Our linear additive model is inspired by the parallel trend assumption in the Difference-in-Difference (DID) estimator (Lechner et al., 2011). In real-world environments, it is impossible to capture all the covariates that may effect the dynamics. The linear

additive exogenous noise z_t can be seen as the drive from the outside that is both unobserved and uncontrol. For example, in an intelligent agriculture system, the highly non-stationary weather condition can be seen as exogenous which we cannot control, but the amount of water and fertilizer that affect the growth of the plant can be seen as the hidden state that is controlled by a pre-defined stationary policy. And we add up those two factors as the features (e.g., the condition of the crop) we observed in the real world.

From Assumption 3.1 and linear reward assumption in 2.3, the closed form of $v(\pi_i)$ can be rewritten as:

Proposition 3.3. Under Assumption 3.1 and 2.3, and suppose $v(z_{\infty}) := \sum_{t=0}^{\infty} \gamma^t z_t < \infty$. Suppose the spectral norm of M_i is smaller than $\frac{1}{\gamma}$, the expected long-term reward can be obtained by:

$$v(\pi_i) = \theta_r^\top (I - \gamma M_i)^{-1} \bar{S}_0^{(i)} + v(z_\infty), \text{ where } \bar{S}_0^{(i)} = \mathbb{E}[S_0 | D = i].$$
(7)

The long-term reward in Eq. (7) contains $v(z_{\infty})$, which depends on the unknown exogenous noise sequence outside of the experimental window and thus is unpredictable. However, the long term treatment effect, $\Delta(\pi_1, \pi_0) = v(\pi_1) - v(\pi_0)$, cancels out the dependency on that exogenous term $v(z_{\infty})$. For simplicity, we redefine $v(\pi_i) = \theta_r^{\top} (I - \gamma M_i)^{-1} \overline{S}_0^{(i)}$ without the term of $v(z_{\infty})$. Therefore, the only thing we need to estimate is $\overline{S}_0^{(i)}$ and M_i . Once we have the access of z_0 , we can estimate $\overline{S}_0^{(i)}$ similarly as Monte Carlo sample: $\hat{S}_0 = \frac{1}{n_i} \sum_{j \in \mathcal{I}_i} o_{0,j} - \hat{z}_0$. The next question is how to estimate in-experiment exogenous variable z_t and the transition kernels of the underlying Markov Process.

3.2 Optimization Framework

We propose to optimize $\{z_t\}_{1 \le t \le T}$ and $\{M_0, M_1\}$ jointly under a single loss function, with the same spirit of reducing the reconstruction loss of each transition pair similar to the model-based approach.

For each individual j in treatment group i, Assumption 3.1 implies that at time step t + 1, the observation $o_{j,t+1}$ can be written as:

$$o_{j,t+1} - z_{t+1} = M_i(o_{j,t} - z_t) + \varepsilon_{j,t}, \ \forall j \in \mathcal{I}_i, \ 1 \le t \le T - 1,$$

$$(8)$$

where $\varepsilon_{j,t}$ is a noise term with zero mean, so that $M_i(o_{j,t} - z_t) = \mathbb{E}[S_{t+1}|S_t = o_{j,t} - z_t, D = i]$.

Inspired by Eq. (8), given observation history \mathcal{D}_n , in order to minimize the empirical reconstruct risk by each transition pair $(o_{j,t}, o_{j,t+1})$, we construct the following loss function

$$\mathcal{L}(M_0, M_1, \{z_t\}_{1 \le t \le T}; \mathcal{D}_n) = \sum_{i=0}^{1} \sum_{j \in \mathcal{I}_i} \sum_{t=0}^{T-1} \|o_{j,t+1} - z_{t+1} - M_i(o_{j,t} - z_t)\|_2^2.$$
(9)

To simplify the notation, Eq. (9) can be rewritten as a vectorized form

$$\mathcal{L}(M_0, M_1, z; \mathcal{D}_n) = \sum_{i=0}^{1} \sum_{j \in \mathcal{I}_i} \|A_i(o_j - z)\|_2^2,$$
(10)

where $o_j = \begin{pmatrix} o_{j,0} \\ o_{j,1} \\ \dots \\ o_{j,T} \end{pmatrix}$, and $z = \begin{pmatrix} z_0 \\ z_1 \\ \dots \\ z_T \end{pmatrix}$ are column vector aggregate over the experiment time horizon,

Algorithm 1 Estimating Long-Term Effect Under Non-stationary Dynamics

Input: In-experiment training Data $\mathcal{D}_n = \{(\tau_j, d_j)\}_{j=1}^n$, where $\tau_i = (o_{j,0}, o_{j,1}, \dots, o_{j,T})$ is the inexperiment observation features for individual $j, d_j \in \{0, 1\}$ is the indicator of which policy group individual j is assigned to.

Initialize the estimation of exogenous noise $\hat{z} = 0$.

Optimization:

while not convergent do

Update M_i as the ordinary least square solution given the current \hat{z} :

$$\hat{M}_{i} = \left(\sum_{j \in \mathcal{I}_{i}} \sum_{t=1}^{T-1} (o_{j,t+1} - \hat{z}_{t+1}) (o_{j,t} - \hat{z}_{t})^{\top}\right) \left(\sum_{j \in \mathcal{I}_{i}} \sum_{t=1}^{T-1} (o_{j,t} - \hat{z}_{t}) (o_{j,t} - \hat{z}_{t})^{\top}\right)^{-1}.$$

Update \hat{z} according to Eq. (12):

$$\hat{z} = (n_0 G_0 + n_1 G_1)^{-1} (\sum_{i=0}^{1} \sum_{j \in \mathcal{I}_i} G_i o_j).$$

end while

Evaluation:

Compute $\hat{v}_i = \theta_r^{\top} (I - \gamma \hat{M}_i)^{-1} \left(\hat{O}_0^{(i)} - \hat{z}_0 \right)$, where $\hat{O}_0^{(i)} = \frac{1}{n_i} \sum_{j \in \mathcal{I}_i} o_{0,j}$. Output the long-term impact estimation as $\hat{\Delta} = \hat{v}_1 - \hat{v}_0$.

and A_i is a $dT \times d(T+1)$ matrix constructing by a block matrix M_i :

$$A_{i} = \begin{bmatrix} -M_{i} & I & \dots & & \\ 0 & -M_{i} & \dots & & \\ & & \dots & & \\ & & \dots & I & 0 \\ & & & \dots & -M_{i} & I \end{bmatrix}_{dT \times d(T+1)}$$
(11)

3.3 Alternating Minimization

To reconstruct M_i and z, we apply alternating minimization on the loss function $\mathcal{L}(M_0, M_1, z; \mathcal{D}_n)$ in Eq. (10). By looking at the zero-gradient point of the loss function, under proper non-degenerate assumption (see Appendix for details), we have:

Proposition 3.4. Suppose $(n_0G_0 + n_1G_1)$ is nonsingular, the minimizer of z given M_i is a closed-form solution in the followings:

$$\arg\min_{z} \mathcal{L}(M_0, M_1, z; \mathcal{D}_n) = (n_0 G_0 + n_1 G_1)^{-1} (\sum_{i=0}^{1} \sum_{j \in \mathcal{I}_i} G_i o_j),$$
(12)

where $G_i = A_i^{\top} A_i$.

The minimizer of M_i given z is similar to Eq. (5), except that we subtract the exogenous part z_t from the observation:

$$\arg\min_{M_0,M_1} \mathcal{L}(M_0, M_1, z; \mathcal{D}_n) \\ := \left(\sum_{j \in \mathcal{I}_i} \sum_{t=1}^{T-1} (o_{j,t+1} - \hat{z}_{t+1}) (o_{j,t} - \hat{z}_t)^\top \right) \left(\sum_{j \in \mathcal{I}_i} \sum_{t=1}^{T-1} (o_{j,t} - \hat{z}_t) (o_{j,t} - \hat{z}_t)^\top \right)^{-1}.$$
(13)

The final optimization process is summarized in Algorithm 1.

3.4 Theoretical Analysis

We give a preliminary theoretical analysis in this section to give readers some insights on how good our estimator is once a partial oracle information is given. We will extend our analysis to quantify the error of the estimator at the convergence state of alternating minimization in future work.

To simplify our analysis, we first assume we get access to the true transition matrix M_i , and our goal is to quantify the error between $\hat{v}(\pi_i)$ and the true policy value $v(\pi_i)$ for each policy π_i .

Proposition 3.5. Suppose we have bounded noise and matrices under Assumption A.1 and Assumption A.2, and suppose $n_0 = n_1 = \frac{n}{2}$ is equally divided. When we get access of the oracle transition matrix $M_i = M_i^*$, $i \in \{0, 1\}$, let $\hat{z} = \arg \min_z \mathcal{L}(M_0^*, M_1^*, z; \mathcal{D}_n)$. If we plugin \hat{z} in the estimation of $\hat{v}(\pi_i)$, we will have

$$|\hat{v}(\pi_i) - v(\pi_i)| = \mathcal{O}(\frac{1}{\sqrt{n}}),$$

with probability at least $1 - \delta$.

In the second analysis we assume that we get an accurate z. In this case, the estimation of \hat{M} reduces to the stationary assumption case in Assumption 2.1 where the hidden state variable $s_t = o_t - z_t$ is fully recovered. We follow the analysis (e.g., Duan et al., 2020; Miyaguchi, 2021) of linear MDP to characterize the error.

Proposition 3.6 (Proposition 11 in Miyaguchi (2021)). Suppose we get access to the oracle exogenous noise z during the experimental period, let $\hat{M}_i = \arg \min_{M_i} \mathcal{L}(\{M_i\}, z^*; \mathcal{D}_n)$ in Eq. (13). Under the assumption in Proposition 11 in Miyaguchi (2021), with the plugin estimator \hat{v} with \hat{M}_i , we have:

$$|\hat{v}(\pi_i) - v(\pi_i)| = \mathcal{O}(n^{-\frac{1}{2d+2}}),$$

with probability at least $1 - \delta$.

3.5 Practical Considerations

Regularize the Transition Dynamic Matrices. Degenerated case may happen during the alternating minimization when either 1) the spectral norm is too large, i.e. $||M_i||_2 \ge \frac{1}{\gamma}$, leading the long-term operator $(I - \gamma M_i)^{-1} = \sum_{t=0}^{\infty} \gamma^t M_i^t$ diverges in Eq. (7), or 2) the matrix inversion calculation of M_i in Eq. (13) is not well-defined. To avoid those scenarios and stabilize the computation procedure, we add a regularization term of M_i as $\lambda_i ||M_i - I_d||_2^2$ in our experiment. The intuition is that the transition matrix should be close to identity matrix as in practice the treatment policy typically deviates from the control policy in an incremental manner.

After adding the regularization, the closed-form minimizer of M_i of the regularized loss function becomes:

$$M_{i} = \left(\lambda_{i}I_{d} + \sum_{j \in \mathcal{I}_{i}} \sum_{t=1}^{T-1} (o_{j,t+1} - z_{t+1})(o_{j,t} - z_{t})^{\top}\right) \left(\lambda_{i}I_{d} + \sum_{j \in \mathcal{I}_{i}} \sum_{t=1}^{T-1} (o_{j,t} - z_{t})(o_{j,t} - z_{t})^{\top}\right)^{-1}$$

Regularize the Exogenous Variable. There is a challenge in deriving the closed-form z in Eq. (12) where $n_0G_0 + n_1G_1$ can be degenerated or nearly degenerated. By definition, G_i is always singular. Moreover, if there is no control of the minimal eigenvalue of $(n_0G_0 + n_1G_1)$, e.g. close to zero, the update step on z is uncontrolled and the variance of noise can be magnified in the direction of the minimal eigenvector. Therefore it is crucial to regularize z.

To tackle the possible degenerated circumstances, one natural idea is to include regularization of the ℓ_2 norm of z, where the regularized loss function can be written as:

$$\mathcal{L}_{\lambda}(z, M_0, M_1; \mathcal{D}) = \mathcal{L}(z, M_0, M_1; \mathcal{D}) + \lambda_z \|z\|_2^2.$$
(14)

Its corresponding minimizer of \hat{z} can be written as:

$$\hat{z} = (\lambda I + n_0 G_0 + n_1 G_1)^{-1} (\sum_{i=0}^{1} \sum_{j \in \mathcal{I}_i} G_i o_j),$$

where I is the identity matrix of dimension $d \times (T + 1)$. It is worth mentioning that when the regularization parameter λ increases to infinity, z will go to 0, and the solution reduces to the stationary case in Assumption 2.1.

Extend to Multiple Treatment Policies The optimization framework can be easily extend to multiple treatment policies case. Suppose we have k different treatment policies $\pi_1, \pi_2, \dots, \pi_k$ and let π_0 be the control policy, the closed form solution for \hat{z} under multiple dataset of different treatment groups can be derived as

$$\hat{z}_{\lambda} = (\lambda I + \sum_{i=0}^{k} n_i G_i)^{-1} (\sum_{i=0}^{k} \sum_{j \in \mathcal{I}_i} G_i o_j)$$

And the closed-form update for M_i stays the same. The final estimation of the treatment effect for policy π_i is $\hat{\Delta} = \hat{v}_i - \hat{v}_0$.

4 Related Work

Estimating long-term treatment effects The surrogate index method (Athey et al., 2019, 2020) shares a similar goal of estimating treatment effects beyond the experiment period. They make a different assumption that the long-term effect is independent of the treatment conditioned on the surrogate index measured during the experiment. More importantly, this method does not estimate long-term impacts resulting from long-term treatment exposure (our focus in this work), but rather from short-term exposure during the experiment.

Our method draws inspirations from off-policy evaluation(OPE) and related areas, whose goal is to estimate the long-term policy value, usually from a offline dataset collected under different policies. Most early work focuses on the family of inverse propensity score estimators that are prone to high variance in long-horizon

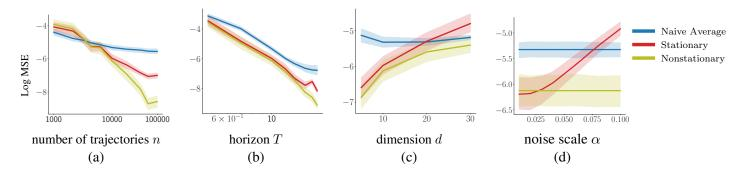


Figure 2: Results of Synthetic Environment. We vary parameters in the simulation to compare the logarithmic MSE of various estimators: (a) number of trajectories; (b) horizon; (c) observation feature dimension; (d) scale of the exogeneous noise.

problems (e.g., Precup et al., 2000; Murphy et al., 2001; Jiang & Li, 2016). Recently, there are growing interests in long- and even infinite-horizon settings (Liu et al., 2018; Nachum et al., 2019a; Xie et al., 2019; Tang et al., 2020; Uehara et al., 2020; Dai et al., 2020; Chandak et al., 2021). These methods either rely on the stationarity assumption that is violated in many applications, or consider the general nonstationary Markov decision process (Kallus & Uehara, 2020) that does not leverage domain-specific assumptions.

RL in nonstationary or confounded environments Our model is a special case of Partially Observable Markov Decision Process (POMDP) (Åström, 1965; Kaelbling et al., 1998). OPE in general POMDPs remains challenging, unless various assumptions are made (e.g., Tennenholtz et al., 2020; Bennett et al., 2021; Shi et al., 2022). Most assumptions are on the causal relation of the logged data, such as relation between state, action and confounded variable. In contrast, we make an assumption motivated by real-world data, which allows our estimator to cancel out exogenous variables from observations.

Our assumption is also related to MDP with Exogenous Variables (e.g., Dietterich et al., 2018; Chitnis & Lozano-Pérez, 2020), and Dynamics Parameter MDP (DPMDP) or Hidden Paramter MDP (HiP-MDP) (Al-Shedivat et al., 2017; Xie et al., 2020). For exogenous variable, they assume observation features can be partitioned into two groups, where the exogenous group is not affected by the action and the endogenous group evolve as in a typical MDP. The major challenge is infer the right partition. Several recent works (e.g Misra et al., 2020; Du et al., 2019; Efroni et al., 2021) combine exogenous variable with rich observation in RL. This is different from our assumption where we assume the observation is a *sum* of both parts, which is a more natural assumption in applications like e-commerce. For DPMDP and Hip-MDP, they assume a meta task variable which is non-stationary and changed across time but the task variable dynamic can be captured by a sequential model. Our assumption can be viewed as a linear special case but our focus is not to better characterize the system but is to remove the exogenous part for better predictions.

5 Experiments

We evaluate our methods in three problems: a synthetic dataset, a dataset from the Type-1 Diabete RL simulator (Xie, 2019), and a real-world dataset from an online store. The ground truth Δ is computed either from a true simulator or using the average of the real experimental data under a long time period. We compare our methods based on plug-in estimator of the stationary solution in Eq. (4), its non-stationary

variant in Algorithm 1, and an *Naive Average* baseline. The baseline directly uses the short-term reward average as the estimate of the long-term effect.

5.1 Synthetic Simulation

The synthetic environment generates 4 randomized matrix M_i for policies $\{\pi_i\}_{i=0}^3$ and a trajectory of randomized exogenous noise $\{z_t\}_{t=0}^T$. See details of the synthetic dynamic in Appendix B. The randomized sequence follows the non-stationary dynamics with a parameter α controlling the scale of the exogenous noise: $o_{j,t} = s_{j,t} + \alpha z_t$, $\forall j, t$. We collect *n* trajectories for each policy until t = T (w/ varying *T*). We vary the parameters of the generating sequences: number *n* of trajectories, horizon *T*, data dimension *d*, and scale α of the exogenous noise. We plot the logarithmic Mean Square Error (MSE) for each method in Figure 2. The result shows that our estimator method (the green line) clearly outperforms all other baselines. Moreover, Figure 2(d) shows the increase of the scale of the exogenous noise does not affect estimation accuracy of our method.

5.2 Type-1 Diabete Simulator

This environment is modified based on an open-source implementation¹ of the FDA approved Type-1 Diabetes simulator (T1DMS) (Man et al., 2014). The environment simulates two-day behavior in an in-silico patient's life. Consumption of a meal increases the blood-glucose level in the body. If the level is too high, the patient suffers from hyperglycemia. If the level is too low, the patient suffers from hypoglycemia. The goal is to control the blood glucose level by regulating the insulin dosage to minimize the risk associated with both hyperglycemia and hypoglycemia.

We modify the Bagal and Bolus (BB) policy (Bastani, 2014) (control policy) in the codebase and set two glucose target levels and different noise levels as our two treatment policies. We collect information in the first 12-hour of all the three policies with 5000 randomized patients in each policy group and use those information to predict the long-term effect. The observation feature is 2-dimensional: glucose level (CGM) and the amount of insulin injection. The non-stationarity comes from the time and amount of the consumption of a meal, which is time varying, but otherwise shared by all patients. We average a 2-day simulation window over random 250,000 patients as ground truth treatment effect between policy groups.

Similar to the synthetic simulator, we vary the number of patients and the experimental period. Figure 3 shows that the non-stationary method performs better in the prediction accuracy compared to stationary method in both predictions of CGM and the amount of insulin injection. Even though the simulator is non-linear, our simple linear additive exogenous noise assumption still captures the small local changes well, which is approximately linear.

5.3 Data from an Online Store

We test our methods under 4 long-running experiments in an online store with a total of 7 different treatment policies (some experiments have more than 1 treatment). Each experiment has 1 control policy. We evaluate 4 business metrics related to customer purchases in the store (Metrics 1-4), and use d = 17 features. All the experiments lasted for 12 weeks. We treat the first 5 weeks as the experiment window, and use data in those weeks to estimate long-term impacts of the 4 metrics. The trailing 7-week average of the metrics are used

¹https://github.com/jxx123/simglucose

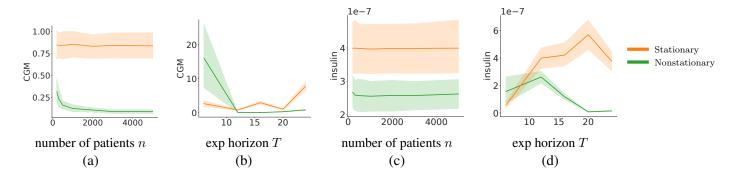


Figure 3: Results of Type-1 Diabete Environment. We vary two parameters in the simulation, the number of patients and the in-experiment horizon, to compare the performance for different methods under two different evaluation metrics.

	Metric 1	Metric 2	Metric 3	Metric 4
Naive Average	133.61%	66.09%	106.85%	37.99%
Stationary	174.77%	48.03%	98.31%	110.58%
Non-stationary	64.68%	62.00%	48.04%	67.57%

Table 1: Results in the online store dataset. The reported numbers are the median of MAPE over 7 different treatment policies. Columns correspond to business metrics of interest.

as ground true to evaluate accuracy of various estimators. Table 1 reports the median of the Mean Absolute Percentage Error (MAPE) of the estimators; See full results in Appendix B.

Given the high cost in such long-running experiments, we cannot collect more data points for comparison, and for computing statistical significance. That said, there is good evidence from the reported number that our method produces better predictions of long-term treatment effects than Naive Average. Furthermore, our method improves on the stationary baseline, suggesting the practical relevance of our nonstationary assumtion, and effectiveness of the proposed estimator.

6 Conclusions

In this paper we study how to estimate the long-term treatment effect by using only the in-experimental data in the non-stationary environment. We propose a novel non-stationary RL model and an algorithm to make prediction. A major limitation is the linear assumption in both the dynamics model and the additive exogenous part. Once the real world model includes a highly non-linear part, the prediction can be biased. Future direction includes further relax our model to non-linear case to better capture the real world environment.

References

- Maruan Al-Shedivat, Trapit Bansal, Yuri Burda, Ilya Sutskever, Igor Mordatch, and Pieter Abbeel. Continuous adaptation via meta-learning in nonstationary and competitive environments. *arXiv preprint arXiv:1710.03641*, 2017.
- Karl Johan Åström. Optimal control of markov processes with incomplete state information. *Journal of mathematical analysis and applications*, 10(1):174–205, 1965.
- Susan Athey, Raj Chetty, Guido W Imbens, and Hyunseung Kang. The surrogate index: Combining shortterm proxies to estimate long-term treatment effects more rapidly and precisely. Technical report, National Bureau of Economic Research, 2019.
- Susan Athey, Raj Chetty, and Guido Imbens. Combining experimental and observational data to estimate treatment effects on long term outcomes. *arXiv preprint arXiv:2006.09676*, 2020.
- Meysam Bastani. *Model-free intelligent diabetes management using machine learning*. PhD thesis, University of Alberta, 2014.
- Andrew Bennett, Nathan Kallus, Lihong Li, and Ali Mousavi. Off-policy evaluation in infinite-horizon reinforcement learning with latent confounders. In *The 24th International Conference on Artificial Intelligence and Statistics, AISTATS 2021, April 13-15, 2021, Virtual Event*, volume 130 of *Proceedings of Machine Learning Research*, pp. 1999–2007. PMLR, 2021.
- Yash Chandak, Scott Niekum, Bruno C. da Silva, Erik G. Learned-Miller, Emma Brunskill, and Philip S. Thomas. Universal off-policy evaluation. In Advances in Neural Information Processing Systems 34: Annual Conference on Neural Information Processing Systems 2021, NeurIPS 2021, December 6-14, 2021, virtual, pp. 27475–27490, 2021.
- Rohan Chitnis and Tomás Lozano-Pérez. Learning compact models for planning with exogenous processes. In *Conference on Robot Learning*, pp. 813–822. PMLR, 2020.
- Bo Dai, Ofir Nachum, Yinlam Chow, Lihong Li, Csaba Szepesvári, and Dale Schuurmans. CoinDICE: Off-policy confidence interval estimation. In Advances in Neural Information Processing Systems 33: Annual Conference on Neural Information Processing Systems 2020, NeurIPS 2020, December 6-12, 2020, virtual, 2020.
- Thomas Dietterich, George Trimponias, and Zhitang Chen. Discovering and removing exogenous state variables and rewards for reinforcement learning. In *International Conference on Machine Learning*, pp. 1262–1270. PMLR, 2018.
- Simon Du, Akshay Krishnamurthy, Nan Jiang, Alekh Agarwal, Miroslav Dudik, and John Langford. Provably efficient RL with rich observations via latent state decoding. In *International Conference on Machine Learning*, pp. 1665–1674. PMLR, 2019.
- Yaqi Duan, Zeyu Jia, and Mengdi Wang. Minimax-optimal off-policy evaluation with linear function approximation. In *International Conference on Machine Learning*, pp. 2701–2709. PMLR, 2020.
- Yonathan Efroni, Dipendra Misra, Akshay Krishnamurthy, Alekh Agarwal, and John Langford. Provable rl with exogenous distractors via multistep inverse dynamics. *arXiv preprint arXiv:2110.08847*, 2021.

- Nan Jiang and Lihong Li. Doubly robust off-policy evaluation for reinforcement learning. In *Proceedings* of the 33rd International Conference on Machine Learning, pp. 652–661, 2016.
- Chi Jin, Praneeth Netrapalli, Rong Ge, Sham M Kakade, and Michael I Jordan. A short note on concentration inequalities for random vectors with subgaussian norm. *arXiv preprint arXiv:1902.03736*, 2019.
- Leslie Pack Kaelbling, Michael L. Littman, and Anthony R. Cassandra. Planning and acting in partially observable stochastic domains. *Artificial Intelligence*, 101(1–2):99–134, 1998.
- Nathan Kallus and Masatoshi Uehara. Double reinforcement learning for efficient and robust off-policy evaluation. In *Proceedings of the 37th International Conference on Machine Learning*, pp. 5078–5088, 2020.
- Ron Kohavi, Diane Tang, and Ya Xu. Trustworthy Online Controlled Experiments: A Practical Guide to A/B Testing. Cambridge University Press, 2020.
- Ronny Kohavi, Thomas Crook, Roger Longbotham, Brian Frasca, Randy Henne, Juan Lavista Ferres, and Tamir Melamed. Online experimentation at microsoft. *Data Mining Case Studies*, 11(2009):39, 2009.
- Michael Lechner et al. The estimation of causal effects by difference-in-difference methods. *Foundations* and *Trends*® in *Econometrics*, 4(3):165–224, 2011.
- Qiang Liu, Lihong Li, Ziyang Tang, and Dengyong Zhou. Breaking the curse of horizon: Infinite-horizon off-policy estimation. In *Advances in Neural Information Processing Systems 31 (NIPS-18)*, pp. 5361–5371, 2018.
- Chiara Dalla Man, Francesco Micheletto, Dayu Lv, Marc Breton, Boris Kovatchev, and Claudio Cobelli. The UVA/PADOVA type 1 diabetes simulator: New features. *Journal of Diabetes Science and Technology*, 8 (1):26–34, 2014.
- Dipendra Misra, Mikael Henaff, Akshay Krishnamurthy, and John Langford. Kinematic state abstraction and provably efficient rich-observation reinforcement learning. In *International conference on machine learning*, pp. 6961–6971. PMLR, 2020.
- Kohei Miyaguchi. Asymptotically exact error characterization of offline policy evaluation with misspecified linear models. In Advances in Neural Information Processing Systems 34: Annual Conference on Neural Information Processing Systems 2021, NeurIPS 2021, December 6-14, 2021, virtual, pp. 28573–28584, 2021.
- Susan A. Murphy, Mark van der Laan, and James M. Robins. Marginal mean models for dynamic regimes. *Journal of the American Statistical Association*, 96(456):1410–1423, 2001.
- Ofir Nachum, Yinlam Chow, Bo Dai, and Lihong Li. Dualdice: Behavior-agnostic estimation of discounted stationary distribution corrections. In Advances in Neural Information Processing Systems 32: Annual Conference on Neural Information Processing Systems 2019, NeurIPS 2019, December 8-14, 2019, Vancouver, BC, Canada, pp. 2315–2325, 2019a.
- Ofir Nachum, Yinlam Chow, Bo Dai, and Lihong Li. DualDICE: Behavior-agnostic estimation of discounted stationary distribution corrections. In *Advances in Neural Information Processing Systems*, pp. 2318–2328, 2019b.

- Ronald Parr, Lihong Li, Gavin Taylor, Christopher Painter-Wakefield, and Michael L Littman. An analysis of linear models, linear value-function approximation, and feature selection for reinforcement learning. In *Proceedings of the 25th international conference on Machine learning*, pp. 752–759, 2008.
- Doina Precup, Richard S. Sutton, and Satinder P. Singh. Eligibility traces for off-policy policy evaluation. In *Proceedings of the 17th International Conference on Machine Learning*, pp. 759–766, 2000.
- Chengchun Shi, Masatoshi Uehara, Jiawei Huang, and Nan Jiang. A minimax learning approach to offpolicy evaluation in confounded partially observable Markov decision processes. In *Proceedings of the 39th International Conference on Machine Learning*, pp. 20057–20094, 2022.
- Ziyang Tang, Yihao Feng, Lihong Li, Dengyong Zhou, and Qiang Liu. Doubly robust bias reduction in infinite horizon off-policy estimation. In *Proceedings of the 8th International Conference on Learning Representations*, 2020.
- Guy Tennenholtz, Uri Shalit, and Shie Mannor. Off-policy evaluation in partially observable environments. In The Thirty-Fourth AAAI Conference on Artificial Intelligence, AAAI 2020, The Thirty-Second Innovative Applications of Artificial Intelligence Conference, IAAI 2020, The Tenth AAAI Symposium on Educational Advances in Artificial Intelligence, EAAI 2020, New York, NY, USA, February 7-12, 2020, pp. 10276–10283. AAAI Press, 2020.
- Masatoshi Uehara, Jiawei Huang, and Nan Jiang. Minimax weight and q-function learning for off-policy evaluation. In *International Conference on Machine Learning*, pp. 9659–9668. PMLR, 2020.
- Annie Xie, James Harrison, and Chelsea Finn. Deep reinforcement learning amidst lifelong non-stationarity. *arXiv preprint arXiv:2006.10701*, 2020.
- Jinyu Xie. Simglucose v0.2.1 (2018), 2019. URL https://github.com/jxx123/simglucose.
- Tengyang Xie, Yifei Ma, and Yu-Xiang Wang. Towards optimal off-policy evaluation for reinforcement learning with marginalized importance sampling. In Advances in Neural Information Processing Systems 32: Annual Conference on Neural Information Processing Systems 2019, NeurIPS 2019, December 8-14, 2019, Vancouver, BC, Canada, pp. 9665–9675, 2019.

Appendix

A Proof

In this section, we provide detailed proof for the theorem in the main text, as a self-contained section, we briefly introduce the notation as below, and adopt the regularized, multiple policy groups settings in the appendix:

- *n*: number of total individuals.
- \mathcal{I}_i : the index set for policy π_i ; $n_i = |\mathcal{I}_i|$ as the number of individual in under policy π_i .
- k total number of different policy group.
- \mathcal{D}_n : dataset for *n* individuals in the experimental period.

In the appendix, we denote the ground truth dynamic M_i^* and the ground truth exogenous noise z^* with a star * to distinguish the variables M_i and z during optimization process.

A.1 Assumptions

The dynamic assumption of our linear additive exogenous noise assumption in Assumption 3.1 can be rewritten as the following equation:

$$M_i^*(o_{j,t} - z_t^*) = (o_{j,t+1} - z_{t+1}^*) + \varepsilon_{j,t}, \ \forall j \in \mathcal{I}_i, 0 \le t \le T - 1.$$
(15)

where $\varepsilon_{j,t}$ is a zero-mean noise. Let $\varepsilon_j = \begin{pmatrix} \varepsilon_{j,0} \\ \varepsilon_{j,1} \\ \\ \vdots \\ \varepsilon_{j,T-1} \end{pmatrix} \in \mathbb{R}^{d \times T}, \{\varepsilon_j\}_{1 \le j \le n}$ forms a martingale: $\mathbb{E}[\varepsilon_j | \mathcal{F}_{j-1}] = 0, \qquad (16)$

where the filtration $\mathcal{F}_j = \{o_1, ..., o_{j-1}\}$ is the information up to the first j - 1 individuals.

We make addition bounded assumption on the zero-mean noise term for the proof:

Assumption A.1 (Bounded Noise assumption). Let $\varepsilon_j = M_i^*(o_{j,t} - z_t^*) - (o_{j,t+1} - z_{t+1}^*)$, $j \in \mathcal{I}_i$ be the residual of the transition under the true transition matrix M_i^* , we have

$$\|\varepsilon_j\|_2 \le C_{\varepsilon}, \,\forall j,\tag{17}$$

where C_{ε} is a uniform constant independent of policy assignment.

For the empirical covariance matrix in the middle step of the calculation, we assume they are all bounded.

Assumption A.2 (Bounded Norm for Matrices). We make the following assumptions on matrices

- 1. $||M_i^*|| \le C_{M_i} < \frac{1}{\gamma}, \forall i.$
- 2. $\|(\Lambda_n^*/n)^{-1}\| \le C_{\Lambda}$.

A.2 Loss function and Alternating Minimization

Our loss function can be written as:

$$\mathcal{L}(\{M_i\}_{1 \le i \le k}, z; \mathcal{D}_n) = \sum_{i=1}^k \sum_{j \in \mathcal{I}_i} \|A_i(z - o_j)\|_2^2 + \lambda_z \|z\|_2^2 + \sum_{i=1}^k \lambda_i \|M_i - I_d\|_F^2.$$
(18)

Lemma A.3. Fix $\{M_i\}$, denote $G_i = A_i^{\top} A_i$ where A_i is defined in Eq. (11), the minimization of $z = \arg \min_z \mathcal{L}(\{M_i\}_{1 \le i \le k}, z; \mathcal{D}_n)$ is

$$z(\{M_i\}) = \left(\lambda_z I_{d \times (T+1)} + \sum_{i=1}^k n_i G_i\right)^{-1} \left(\sum_{i=1}^k \sum_{j \in \mathcal{I}_i} G_i o_j\right).$$
 (19)

Proof. By taking the gradient of the loss function, we will have:

$$\begin{split} 0 = &\nabla_z \mathcal{L}(\{M_i\}_{1 \leq i \leq k}, z; \mathcal{D}_n) \\ = &2\sum_{i=1}^k \sum_{j \in \mathcal{I}_i} G_i(z - o_j) + 2\lambda_z z \end{split}$$

which implies

$$z(\{M_i\}) = \left(\lambda_z I_{d\times(T+1)} + \sum_{i=1}^k n_i G_i\right)^{-1} \left(\sum_{i=1}^k \sum_{j\in\mathcal{I}_i} G_i o_j\right).$$

Here, $G_i = A_i^{\top} A_i$ is semi-definite, so the inversion of the large matrix in the right side of the expression always exists.

Similarly we can get the minimizer of M_i fixing z.

Lemma A.4. By fixing z, the minimizer of M_i can be written as

$$M_{i}(z) = \left(\lambda_{i}I_{d} + \sum_{j \in \mathcal{I}_{i}} \sum_{t=1}^{T-1} (o_{j,t+1} - z_{t+1})(o_{j,t} - z_{t})^{\top}\right) \left(\lambda_{i}I_{d} + \sum_{j \in \mathcal{I}_{i}} \sum_{t=1}^{T-1} (o_{j,t} - z_{t})(o_{j,t} - z_{t})^{\top}\right)^{-1}.$$
(20)

Proof. The proof is similarly applied by looking at the zero gradient of M_i .

If we set $\lambda_i = 0$ and z = 0, the minimization reduces back to estimation of \hat{M} in Eq. (5).

A.3 Error Analysis

Lemma A.5. Let M_i^* be the true dynamic of the underlying state, we have:

$$z(\{M_i^*\}) - z^* = -\lambda_z (\Lambda_n^*)^{-1} z^* + (\Lambda_n^*)^{-1} \left(\sum_{i=1}^k \sum_{j \in \mathcal{I}_i} A_i^\top \varepsilon_j \right),$$
(21)

where $\Lambda_n^* = \lambda_z I_{d \times T} + \sum_{i=1}^k n_i G_i^*$.

Proof. By expand the definition of $z(\{M_i^*\}, we have:$

$$z(\{M_i^*\}) = (\Lambda_n^*)^{-1} \left(\sum_{i=1}^k \sum_{j \in \mathcal{I}_i} G_i o_j \right)$$

$$= (\Lambda_n^*)^{-1} \left(\sum_{i=1}^k \sum_{j \in \mathcal{I}_i} A_i^\top (A_i o_j) \right)$$

$$= (\Lambda_n^*)^{-1} \left(\sum_{i=1}^k \sum_{j \in \mathcal{I}_i} A_i^\top (A_i z^* + \varepsilon_j) \right)$$

$$= (\Lambda_n^*)^{-1} \left(\Lambda_n^* z^* - \lambda_z z^* + \sum_{i=1}^k \sum_{j \in \mathcal{I}_i} A_i^\top \varepsilon_j) \right)$$

$$= z^* - \lambda_z (\Lambda_n^*)^{-1} z^* + (\Lambda_n^*)^{-1} \left(\sum_{i=1}^k \sum_{j \in \mathcal{I}_i} A_i^\top \varepsilon_j) \right)$$

Lemma A.6. Let z^* be the true exogenous noise, we have:

$$M_{i}(z^{*}) - M_{i}^{*} = \left(\lambda_{i}(I_{d} - M_{i}^{*}) + \sum_{j \in \mathcal{I}_{i}} \sum_{t=1}^{T-1} \varepsilon_{j,t}(o_{j,t} - z_{t}^{*})^{\top}\right) (\lambda_{i}I_{d} + \Sigma_{n}^{*})^{-1},$$
(22)

where $\Sigma_n^* = \sum_{j \in \mathcal{I}_i} \sum_{t=1}^{T-1} (o_{j,t} - z_t^*) (o_{j,t} - z_t^*)^\top$ is the empirical covariace matrix.

Proof. By expand the definition of $M_i(z^*)$, we have:

$$M_{i}(z^{*}) = \left(\lambda_{i}I_{d} + \sum_{j\in\mathcal{I}_{i}}\sum_{t=1}^{T-1}(o_{j,t+1} - z_{t+1}^{*})(o_{j,t} - z_{t}^{*})^{\top}\right)\left(\lambda_{i}I_{d} + \sum_{j\in\mathcal{I}_{i}}\sum_{t=1}^{T-1}(o_{j,t} - z_{t}^{*})(o_{j,t} - z_{t}^{*})^{\top}\right)^{-1}$$
(23)

$$= \left(\lambda_{i}I_{d} + \sum_{j\in\mathcal{I}_{i}}\sum_{t=1}^{T-1} \left(\varepsilon_{j,t} + M_{i}^{*}(o_{j,t} - z_{t}^{*})\right)\left(o_{j,t} - z_{t}^{*}\right)^{\top}\right)\left(\lambda_{i}I_{d} + \Sigma_{n}^{*}\right)^{-1}$$
(24)

$$=M_{i}^{*} + \left(\lambda_{i}(I_{d} - M_{i}^{*}) + \sum_{j \in \mathcal{I}_{i}} \sum_{t=1}^{T-1} \varepsilon_{j,t}(o_{j,t} - z_{t}^{*})^{\top}\right) (\lambda_{i}I_{d} + \Sigma_{n}^{*})^{-1}$$
(25)

A.4 Proof of Proposition 2.5

Proof. By induction, it is not hard to prove that

$$\mathbb{E}[O_t|O_0 = o, D = i] = M_i^t o.$$

Sum up all condition on O_0 , we have:

$$\mathbb{E}[O_t|D=i] = M_i^t \mathbb{E}[O_0].$$

By the definition of long-term discounted reward G, we have:

$$v(\pi_i) = \mathbb{E}\left[\sum_{t=0}^{\infty} \gamma^t R_t | D = i\right]$$
$$= \sum_{t=0}^{\infty} \gamma^t \mathbb{E}[\theta_r^\top O_t | D = i]$$
$$= \theta_r^\top \sum_{t=0}^{\infty} \gamma^t M_i^t \mathbb{E}[O_0]$$
$$= \theta_r^\top (I - \gamma M_i)^{-1} \mathbb{E}[O_0]$$

,

where the last equation holds when $\|M_i\| < rac{1}{\gamma}.$

A.5 **Proof of Proposition 3.5**

Proof. From Lemma A.5, suppose $\lambda_z = 0$ and $(\Lambda_n^*)^{-1}$ exists, we have:

$$z - z^* = (\Lambda_n^*)^{-1} \left(\sum_{i=0}^1 \sum_{j \in \mathcal{I}_i} A_i^\top \varepsilon_j \right).$$

Consider $\hat{v}(\pi_0)$ if we plugin \hat{z} and the true dynamic $M_0^*,$ the error between \hat{v} and v is

$$\begin{split} \hat{v}(\pi_0) - v(\pi_0) = & \theta_r^\top (I - \gamma M_0^*)^{-1} (z_0 - z_0^*) \\ := & \beta_r^\top (z_0 - z_0^*) \\ = & (\beta_r^\top, 0, \dots, 0) (z_0 - z_0^*) \\ = & \tilde{\beta}_r^\top (z_0 - z_0^*), \end{split}$$

where $\beta_r = (I - \gamma M_0^*)^{-T} \theta_r$, and $\tilde{\beta}_r$ is the extended vector of β_r if we fill the other vector value at other time step as 0.

Expand the difference $(z_0 - z_0^*)$ we have:

$$\begin{aligned} \hat{v}(\pi_0) - v(\pi_0) &= \tilde{\beta}_r^\top (z_0 - z_0^*) \\ &= \sum_{i=0}^1 \tilde{\beta}_r^\top (\Lambda_n^*)^{-1} A_i^\top (\sum_{j \in \mathcal{I}_i} \varepsilon_j) \\ &= \sum_{i=0}^1 \tilde{\beta}_r^\top (\frac{\Lambda_n^*}{n})^{-1} A_i^\top (\frac{\sum_{j \in \mathcal{I}_i} \varepsilon_j}{n}) \\ &\leq \|\tilde{\beta}_r\| \sum_{i=0}^1 \| (\frac{\Lambda_n^*}{n})^{-1} A_i \| \| \frac{\sum_{j \in \mathcal{I}_i} \varepsilon_j}{n} \|. \end{aligned}$$

18	
----	--

By Assumption A.1 and Assumption A.2, the norm of $\tilde{\beta}_r$ is the same as β_r , which is bounded by $\|\beta_r\| \le \frac{1}{1-\gamma C_{M_i}} \|\theta_r\|$. The matrix norm in the middle factor is bounded because of Assumption A.2. Finally, by vector concentration inequality, since ε_j is norm-subGaussian (Jin et al., 2019), there exist a constant *c* that with probability at least $1 - \delta$:

$$\left\|\frac{\sum_{j\in\mathcal{I}_i}\varepsilon_j}{n}\right\| \le c\sqrt{\frac{\log(2dT/\delta)}{n}}$$

In sum, the error is bounded by $\mathcal{O}(\frac{1}{\sqrt{n}})$ with probability at least $1 - \delta$, and the constant depends on $C_{\varepsilon}, C_{M_i}, C_{\Lambda}$ and the norm of $\|\theta_r\|$.

A.6 **Proof of Proposition 3.6**

Proof. Since we get access to the ground true z^* , the remaining problem is by changing the state as $s_{j,t} = o_{j,t} - z_t^*$ and reduce the problem back to standard MDP. The detailed proof can refer to Proposition 11 in Miyaguchi (2021).

B Experiments Details

B.1 Synthetic Simulation

The synthetic environment generates 4 randomized matrix M_i for policies $\{\pi_i\}_{i=0}^3$, where each entry of M_i is a positive number randomly sample from a uniform distribution between (0, 1). We normalize each row so that it sums up to 1, and we set $M_i = 0.5I + 0.5M_i$ as our final transition matrix. The 0.5I part ensures each matrix is not too far away from each other.

We generate a set of i.i.d. random vector $\eta_t \sim \mathcal{N}(0, 1.5I)$ and set $z_{t+1} = z_t + \eta_t$ recursively. And we let $\tilde{z}_t = \alpha_t * z_t$ as the final exogenous noise, where $\alpha_t = e^{\beta_t}$ and $\beta_t \sim \mathcal{N}(0, 0.5I)$, *i.i.d.*.

All the parameters $(z_t \text{ and } M_i)$ of the dynamic are fixed once generated, and we use the dynamic to generate our observation for each individual, following

$$s_{t+1} = M_i s_t + \varepsilon_t$$
, and $o_t = s_t + \alpha z_t$, $\forall t$

where ε_t is independently drawn from a standard normal distribution, and α control the level of exogenous noise.

B.2 Policy construction in Type-1 Diabete Simulator

The Bagal and Bolus policy is a parametrized policy based on the amount of insulin that a person with diabetes is instructed to inject prior to eating a meal (Bastani, 2014)

$$injection = \frac{\text{current blood glucose} - \text{target blood glucose}}{\text{CF}} + \frac{\text{meal size}}{\text{CR}},$$

where CF and CR are parameter based on patients information such as body weights, which is already specified in the simulator.

We set our two treatment policies with target blood glucose level at 145 and 130 (compared to control: 140). And we increase the noise in the insulin pump simulator in both the treatment policies.

B.3 Full results for all the online store experiments.

	Metric 1	Metric 2	Metric 3	Metric 4
Naive Average	122.47%	93.61%	51.20%	25.28%
Stationary	174.77%	454.87%	61.71%	110.58%
Non-stationary	94.56%	12.54%	26.79%	67.57%

Table 2: Experiment # 1

		Metric 1	Metric 2	Metric 3	Metric 4
Treatment 1	Naive Average	41.91%	66.09%	3139.91%	431.44%
	Stationary	51.60%	48.03%	4471.33%	275.49%
	Non-stationary	64.68%	48.28%	770.27 %	13.59%
Treatment 2	Naive Average	236.13%	43.44%	106.85%	122.65%
	Stationary	150.97%	12.07 %	98.31%	199.95%
	Non-stationary	10.69%	62.00%	48.04%	109.96%

Table 3: Experiment # 2

	Metric 1	Metric 2	Metric 3	Metric 4
Naive Average	396.54%	79.88 %	192.84%	17.21%
Stationary	697.59%	123.43%	364.49%	6.73%
Non-stationary	98.37%	81.86%	30.65%	12.89%

Table 4: Experiment # 3

		Metric 1	Metric 2	Metric 3	Metric 4
Treatment 1	Naive Average	8078.75%	43.18%	208.55%	2438.43%
	Stationary	7386.81%	7.20%	154.66%	1889.47%
	Non-stationary	2328.03%	114.34%	25.18%	102.84%
Treatment 2	Naive Average	126.70%	138.98%	38.60%	37.99 %
	Stationary	172.57%	12.01%	10.44%	46.60%
	Non-stationary	29.92%	72.62%	54.16%	69.75%
Treatment 3	Naive Average	133.61%	45.67%	50.87%	17.01%
	Stationary	258.88%	88.77%	27.11%	12.89%
	Non-stationary	24.58%	34.89%	74.14%	66.32%

Table 5: Experiment # 4