A Multi-dimensional Evaluation of Tokenizer-free Multilingual Pretrained Models

Jimin Sun^{1,2} Patrick Fernandes¹ Xinyi Wang¹ Graham Neubig¹

¹Language Technologies Institute, Carnegie Mellon University ²Kakao Enterprise {jimins2,pfernand,xinyiw1,gneubig}@cs.cmu.edu

Abstract

Recent work on tokenizer-free multilingual pretrained models show promising results in improving cross-lingual transfer and reducing engineering overhead (Clark et al., 2022; Xue et al., 2022). However, these works mainly focus on reporting accuracy on a limited set of tasks and data settings, placing less emphasis on other important factors when tuning and deploying the models in practice, such as memory usage, inference speed, and finetuning data robustness. We attempt to fill this gap by performing a comprehensive empirical comparison of multilingual tokenizer-free and subword-based models considering these various dimensions. Surprisingly, we find that subword-based models might still be the most practical choice in many settings, achieving better performance for lower inference latency and memory usage. Based on these results, we encourage future work in tokenizer-free methods to consider these factors when designing and evaluating new models.

1 Introduction

Several recent results (Clark et al., 2022; Xue et al., 2022) have excited the research community with the possibility of "tokenizer-free" models, character-level and byte-level models, as an alternative to more traditional subword-based models. We, the authors of this paper, were also initially excited by these results - the possibility of eschewing the two-step processing pipeline of subword segmentation and subword-based models would reduce the corresponding difficulties in cross-lingual transfer (Hu et al., 2020; Maronikolakis et al., 2021; Rust et al., 2021; Wang et al., 2021) or domain adaptation (Sato et al., 2020; Liu et al., 2021) due to inconsistent subword units. However, upon several attempts to apply tokenizer-free methods, our excitement was tempered upon realization of a number of practical difficulties in applying these methods. This paper is a chronicle of some of the concerns

we uncovered; we highlight some challenges with applying these models and propose best practices for future results reporting in this area.

Specifically, we perform experiments fine-tuning pretrained multilingual models, evaluating them with respect to (1) robustness to fine-tuning data settings, (2) data efficiency, and (3) inference time and memory consumption. Based on these multiple dimensions, we come to the somewhat surprising conclusion that subword-based models might still be the most practical choice in most settings, as they are comparably robust to various fine-tuning data settings with a relatively low inference cost.

2 Tokenizer-free Multilingual Models

While multilingual pretrained models (Devlin et al., 2019: Lample and Conneau, 2019: Liu et al., 2020; Chi et al., 2021; Xue et al., 2021) have led to impressive performance for low-resource languages through cross-lingual transfer, the standard word representation in these models relies on subword segmentation (Sennrich et al., 2016; Kudo, 2018). In a multilingual setting, subword tokenization can be sub-optimal as supporting hundreds of languages with various scripts and vocabulary causes segmentation mismatch between languages and over-segmentation in the lower-resourced languages (Wang et al., 2020; Ebrahimi and Kann, 2021). To alleviate this problem, recent works propose to remove the preprocessing step of subword segmentation by directly using characters or bytes as lexical units (Clark et al., 2022; Xue et al., 2022). Tab. 1 presents an overview of the different tokenizer-free multilingual models with comparable subword models. Next, we briefly describe the two tokenizer-free models we consider in this work.

CANINE (Clark et al., 2022) is a character-level encoder-only model comparable with mBERT (Devlin et al., 2019). CANINE operates on charac-

Model	Params	Architecture	Enc.	Dec.	Tokenization	Downsample?	Pretrained corpus	Languages
mBERT CANINE		Enc-only Enc-only	12 12	-	Subword Character	×	Wikipedia Wikipedia	104 104
mT5 (Small) ByT5 (Small)		Enc-dec Enc-dec	8 12	8 4	Subword UTF-8 bytes	x x	mC4 mC4	101 101

Table 1: Configuration of the pre-trained models used for experiments. From left to right: number of parameters, architecture, encoder depth, decoder depth, tokenization scheme, whether downsampling was used to reduce computation, pretrained corpus, number of languages covered during pretraining

ter sequences and is pretrained using the masked language modeling (MLM) objective. To compensate for the loss of computational efficiency due to increased sequence length, CANINE relies on convolution layers to down-sample the character sequence before feeding the representations to the transformer layers.

The two model variants of CANINE – CANINE-S and CANINE-C – have the same architecture but slightly different pretraining strategies using subwords or characters. Our experiments found similar performance for both variants, so we only show the performance of CANINE-S, leaving the results for CANINE-C in § B.1.

ByT5 (Xue et al., 2022) is an encoder-decoder transformer model similar to the mT5 (Xue et al., 2021) model. Both ByT5 and mT5 are pretrained on the multilingual Common Crawl (mC4) corpus¹ using the span reconstruction objective proposed by Raffel et al. (2020). ByT5 operates on the raw UTF-8 bytes of the input without any downsampling, leading to a longer sequence length while having a much smaller vocabulary size than mT5.

To keep the parameter count fixed between mT5 and ByT5, Xue et al. (2022) allocate the parameters saved from the embedding layer in ByT5 to additional encoder layers. Although a reasonable design choice, our results in § 4 show that ByT5 suffers from a much higher inference cost due to a deeper encoder and longer sequence lengths in both the input and output.²

Discussion One significant advantage of multilingual pretrained models is that once the pretraining is complete, we can fine-tune the model to a variety of tasks and languages under different resource settings. In this context, it is also essential to consider the inference cost of the fine-tuned models. To this end, we conduct a multi-dimensional evaluation focusing on three aspects: robustness to fine-tuning data settings (§ 4.1), data efficiency (§ 4.2), and inference cost (§ 4.3) to provide a better understanding of the practical applicability of tokenizer-free models.

3 Experimental settings

We evaluate mBERT, CANINE, mT5, and ByT5 on three tasks adopted from the XTREME benchmark (Hu et al., 2020).

3.1 Tasks

XNLI The Cross-lingual Natural Language Inference (Conneau et al., 2018) is a sequence-level classification task in which the model predicts whether the hypothesis sentence is an entailment, contradiction, or neutral given the premise sentence. The task is provided in 15 languages.

NER Named Entity Recognition (NER) is a structured prediction task. We use the WikiAnn dataset (Pan et al., 2017), which covers 282 languages. We select 20 languages (listed in Tab. 3) based on linguistic diversity and the languages available in the other two tasks we consider. We use the train, dev, and test splits from Rahimi et al. (2019).

TyDi QA-GoldP The Typologically Diverse Question Answering (Clark et al., 2020) dataset is an extractive question answering benchmark in 11 languages. We use the gold passage version of the task (GoldP), which covers nine languages.

3.2 Details of Hardware and Measurements

We use a single Tesla V100 (32GB) GPU for all experiments regarding inference cost measurements. To obtain the peak GPU memory and inference latency, we randomly select 100 samples from the English test set for each task and measure the average cost of predicting one example at a time.

¹https://www.tensorflow.org/datasets/catalog/ c4#c4multilingual

²We mainly consider the ByT5 small model to keep inference cost relatively constant and fit the model in the hardware that we easily have access to.

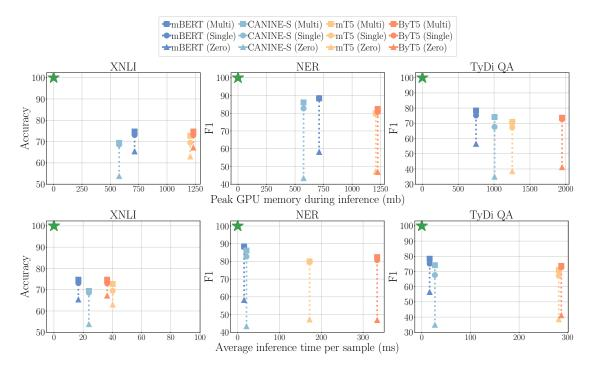


Figure 1: Average XNLI, NER, TyDi QA performance across languages when each model is fine-tuned with multilingual data (mBERT: ■, CANINE-S: ■, mT5: ■, ByT5: ■), single-language data (mBERT: ●, CANINE-S: ●, mT5: ●, ByT5: ●), or zero-shot transferred from English (mBERT: ▲, CANINE-S: ▲, mT5: ▲, ByT5: ▲). The x-axis indicates the corresponding inference cost criteria (Top row: Peak GPU memory, Bottom row: Inference latency) in each task. We additionally use ★ to mark the direction of the ideal cost and performance.

4 A Multi-dimensional Evaluation

In Fig. 1, We plot the performance of the models fine-tuned using three different data settings: 1) ZERO: the model is fine-tuned with English training data and then evaluated on the multilingual test set; 2) SINGLE: the model is fine-tuned individually on the task data in each language; 3) MULTI: the model is jointly fine-tuned on the task data in all languages. The locations of the models on the x-axis are arranged from left to right based on increasing latency and memory cost during inference.

Models located closer to the upper left corner of each plot are preferred because they achieve better performance on the test set while incurring lower inference costs. Interestingly, our multi-dimensional evaluation reveals that mBERT generally has the best performance and efficiency under most settings. Next, we discuss each evaluation dimension in detail.

4.1 Robustness to fine-tuning data settings

In Fig. 1, we plot the three performance numbers obtained under different fine-tuning data settings (MULTI, SINGLE, ZERO) for each model. Overall, mBERT achieves the best accuracy for almost all three settings. Since MULTI typically leads to the best performance, while ZERO has the lowest performance, the length of the vertical line connecting the two points indicates how much the model performance fluctuates with different data settings. We find that CANINE generally has a larger performance gap under multiple data settings than mBERT, indicating that it is less robust to various fine-tuning settings.

For mT5 and ByT5, we find that the two models perform similarly in terms of performance robustness. However, for downstream task scores, ByT5 significantly outperforms mT5 in most tasks and fine-tuning settings. We note that mT5-small might be somewhat penalized as most parameters are allocated on the embedding layer (85% for mT5-Small vs 0.3% for ByT5-Small). Also, given that the tasks concerned are not generation-heavy tasks, the extra depth on the encoder side (12 layers in ByT5-Small vs 8 layers in mT5-Small) might have favored ByT5 over mT5. However, when comparing the two encoder-decoder based models to mBERT, mBERT still achieves the best performance and robustness in all tasks and settings with the exception of XNLI Zero-shot.

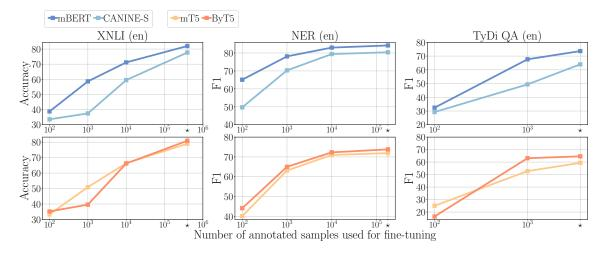


Figure 2: Performance of models fine-tuned with different numbers of labeled samples in the three tasks in English. The top row compares mBERT to the CANINE-S model, while the bottom row compares mT5 to ByT5. We also denote the full dataset size with \star on the x-axis.

4.2 Fine-tuning data efficiency

To further investigate how robustly each model performs under different resource conditions within a single language, we fine-tune the model with various task dataset sizes in English and present the results in Fig. 2.3 Compared to mBERT, the performance of CANINE seems to degrade significantly as the amount of fine-tuning data decreases, particularly for XNLI and NER. To explain this phenomenon, we hypothesize that character-level models have the additional burden of learning to compose characters into semantically meaningful units, making it more difficult to generalize given a smaller amount of fine-tuning data. For mT5 and ByT5, we find that the two models perform comparably in smaller fine-tuning datasets while on larger fine-tuning data, ByT5 consistently outperforms mT5 on all three tasks.⁴

Finally, we observe that mBERT achieves the best performance on almost all tasks when the dataset is small, which is surprising, as we expect mT5/ByT5 models to generalize better in low-resource settings given their much larger pretraining corpus.

4.3 Inference cost

Another key concern in utilizing pretrained models for downstream applications is the inference cost, such as memory consumption and latency. In the first row of Fig. 1, we visualize the models' performance to their peak GPU memory consumption. We see that the encoder-only models, mBERT and CANINE, require much less memory than the mT5 and ByT5 models. CANINE generally does not incur a higher memory cost than mBERT, as it has fewer parameters. However, ByT5 is more memory intensive compared to mT5, particularly for the TyDi QA task, as the task consists of relatively longer sequences, which is especially problematic for ByT5 as it has a much deeper encoder.

The plots in the second row of Fig. 1 show the results based on the inference latency. mBERT has a slight advantage over CANINE, but the two models are generally comparable. However, mT5 and ByT5 have much lower inference speeds than mBERT. Because ByT5 has a smaller vocabulary, its inference speed is not much worse than mT5, despite having a deeper encoder and longer sequences to generate. In fact, ByT5 has a faster inference speed than mT5 for XNLI because the models only need to predict a single token.

In general, we find that mBERT and CANINE are both very accessible and efficient to use, whereas ByT5 would require more effort in tuning the batch size to fit into the GPU memory.

5 Conclusion

In this paper, we present a multi-dimensional evaluation of tokenizer-free multilingual pretrained models focusing on their robustness against finetuning data settings, data efficiency, and inference cost. Surprisingly, we find that mBERT might be the most practical choice so far, considering all

³While we initially considered four languages (Arabic, English, Russian, Swahili) chosen based on the pretraining corpus size, we include other language results in § B.2 as they tend to exhibit similar performance trends.

⁴We suspect ByT5 matches/surpasses the performance of mT5 in many situations due to the extra depth in the encoder.

the abovementioned factors. Despite our findings, tokenizer-free models still have a significant advantage in reducing engineering efforts and potentially increasing robustness to noisy and multilingual data. We believe more work should be done in developing *efficient* tokenizer-free models that are *robust* in various fine-tuning settings. Based on these results, we encourage the community to consider these criteria of practical applicability when developing and evaluating tokenizer-free pretrained models.

6 Limitations

This paper mainly covers three NLP tasks, focusing on the smaller-sized multilingual pretrained models. In future work, it would be interesting to run the multi-dimensional evaluation we suggest on a broader set of tasks and models. Although our results show that subword models are a more practical choice in some tasks, we note that other tasks or datasets may exist where tokenizer-free methods achieve better relative performance. For instance, tokenizer-free models have been reported to excel in word-level tasks, and noisy environments (Xue et al., 2022), and the conclusions we reached may be different in such settings. Moreover, we did not explore more complicated generation tasks like translation or summarization, where the difficulty in decoding and longer decode horizons could paint a different picture in a multi-dimensional evaluation.

Ethics Statement

We hope our results encourage the community to consider the practical concerns of running large language models (LLMs) and designing tokenizer-free pretrained models. As the state-of-the-art LLMs are becoming more computationally extensive, it has become increasingly difficult for researchers and practitioners with less resources to utilize these models for downstream applications. We hope our multi-dimensional analysis can help researchers and practitioners with less computational resources decide which model to use in practice.

Acknowledgements

We acknowledge Kakao Enterprise for providing the compute resources for this work. Additionally, we would like to thank Jon Clark for answering questions related to the CANINE model. This work was supported in part by grant #2040926 from the National Science Foundation as well as the CMU-Portugal MAIA project.

References

- Zewen Chi, Li Dong, Furu Wei, Nan Yang, Saksham Singhal, Wenhui Wang, Xia Song, Xian-Ling Mao, Heyan Huang, and M. Zhou. 2021. Infoxlm: An information-theoretic framework for cross-lingual language model pre-training. In *NAACL*.
- Jonathan H. Clark, Dan Garrette, Iulia Turc, and John Wieting. 2022. Canine: Pre-training an Efficient Tokenization-Free Encoder for Language Representation. *Transactions of the Association for Computational Linguistics*, 10:73–91.
- Jonathan H. Clark, Jennimaria Palomaki, Vitaly Nikolaev, Eunsol Choi, Dan Garrette, Michael Collins, and Tom Kwiatkowski. 2020. Tydi QA: A benchmark for information-seeking question answering in typologically diverse languages. *Trans. Assoc. Comput. Linguistics*, 8:454–470.
- Alexis Conneau, Ruty Rinott, Guillaume Lample, Adina Williams, Samuel R. Bowman, Holger Schwenk, and Veselin Stoyanov. 2018. XNLI: evaluating cross-lingual sentence representations. In Proceedings of the 2018 Conference on Empirical Methods in Natural Language Processing, Brussels, Belgium, October 31 - November 4, 2018, pages 2475–2485. Association for Computational Linguistics.
- Jacob Devlin, Ming-Wei Chang, Kenton Lee, and Kristina Toutanova. 2019. BERT: Pre-training of deep bidirectional transformers for language understanding. In *Proceedings of the 2019 Conference of the North*, Stroudsburg, PA, USA. Association for Computational Linguistics.
- Abteen Ebrahimi and Katharina Kann. 2021. How to adapt your pretrained multilingual model to 1600 languages. In Proceedings of the 59th Annual Meeting of the Association for Computational Linguistics and the 11th International Joint Conference on Natural Language Processing (Volume 1: Long Papers), pages 4555–4567, Online. Association for Computational Linguistics.
- Junjie Hu, Sebastian Ruder, Aditya Siddhant, Graham Neubig, Orhan Firat, and Melvin Johnson. 2020. XTREME: A massively multilingual multitask benchmark for evaluating cross-lingual generalisation. In Proceedings of the 37th International Conference on Machine Learning, volume 119 of Proceedings of Machine Learning Research, pages 4411–4421. PMLR.
- Taku Kudo. 2018. Subword regularization: Improving neural network translation models with multiple subword candidates. In *Proceedings of the 56th Annual Meeting of the Association for Computational Linguistics (Volume 1: Long Papers)*, pages 66–75, Melbourne, Australia. Association for Computational Linguistics.
- Guillaume Lample and Alexis Conneau. 2019. Crosslingual language model pretraining. In *NeurIPS*.

- Xin Liu, Baosong Yang, Dayiheng Liu, Haibo Zhang, Weihua Luo, Min Zhang, Haiying Zhang, and Jinsong Su. 2021. Bridging subword gaps in pretrainfinetune paradigm for natural language generation. In Proceedings of the 59th Annual Meeting of the Association for Computational Linguistics and the 11th International Joint Conference on Natural Language Processing (Volume 1: Long Papers), pages 6001–6011, Online. Association for Computational Linguistics.
- Yinhan Liu, Jiatao Gu, Naman Goyal, Xian Li, Sergey Edunov, Marjan Ghazvininejad, Mike Lewis, and Luke Zettlemoyer. 2020. Multilingual denoising pre-training for neural machine translation. *Transactions of the Association for Computational Linguistics*, 8:726–742.
- Antonis Maronikolakis, Philipp Dufter, and Hinrich Schütze. 2021. Wine is not v i n. on the compatibility of tokenizations across languages. In *Findings* of the Association for Computational Linguistics: EMNLP 2021, pages 2382–2399, Punta Cana, Dominican Republic. Association for Computational Linguistics.
- Xiaoman Pan, Boliang Zhang, Jonathan May, Joel Nothman, Kevin Knight, and Heng Ji. 2017. Crosslingual name tagging and linking for 282 languages. In Proceedings of the 55th Annual Meeting of the Association for Computational Linguistics, ACL 2017, Vancouver, Canada, July 30 - August 4, Volume 1: Long Papers, pages 1946–1958. Association for Computational Linguistics.
- Colin Raffel, Noam Shazeer, Adam Roberts, Katherine Lee, Sharan Narang, Michael Matena, Yanqi Zhou, Wei Li, and Peter J. Liu. 2020. Exploring the limits of transfer learning with a unified text-totext transformer. *Journal of Machine Learning Research*, 21(140):1–67.
- Afshin Rahimi, Yuan Li, and Trevor Cohn. 2019. Massively multilingual transfer for NER. In Proceedings of the 57th Conference of the Association for Computational Linguistics, ACL 2019, Florence, Italy, July 28- August 2, 2019, Volume 1: Long Papers, pages 151–164. Association for Computational Linguistics.
- Phillip Rust, Jonas Pfeiffer, Ivan Vulić, Sebastian Ruder, and Iryna Gurevych. 2021. How good is your tokenizer? on the monolingual performance of multilingual language models. In Proceedings of the 59th Annual Meeting of the Association for Computational Linguistics and the 11th International Joint Conference on Natural Language Processing (Volume 1: Long Papers), pages 3118–3135, Online. Association for Computational Linguistics.
- Shoetsu Sato, Jin Sakuma, Naoki Yoshinaga, Masashi Toyoda, and Masaru Kitsuregawa. 2020. Vocabulary adaptation for domain adaptation in neural machine

translation. In *Findings of the Association for Computational Linguistics: EMNLP 2020*, pages 4269– 4279, Online. Association for Computational Linguistics.

- Rico Sennrich, Barry Haddow, and Alexandra Birch. 2016. Neural machine translation of rare words with subword units. In Proceedings of the 54th Annual Meeting of the Association for Computational Linguistics (Volume 1: Long Papers), pages 1715– 1725, Berlin, Germany. Association for Computational Linguistics.
- Xinyi Wang, Sebastian Ruder, and Graham Neubig. 2021. Multi-view subword regularization. In *Proceedings of the 2021 Conference of the North American Chapter of the Association for Computational Linguistics: Human Language Technologies*, pages 473–482, Online. Association for Computational Linguistics.
- Zihan Wang, Karthikeyan K, Stephen Mayhew, and Dan Roth. 2020. Extending multilingual BERT to low-resource languages. In *Findings of the Association for Computational Linguistics: EMNLP 2020*, pages 2649–2656, Online. Association for Computational Linguistics.
- Linting Xue, Aditya Barua, Noah Constant, Rami Al-Rfou, Sharan Narang, Mihir Kale, Adam Roberts, and Colin Raffel. 2022. ByT5: Towards a Token-Free Future with Pre-trained Byte-to-Byte Models. *Transactions of the Association for Computational Linguistics*, 10:291–306.
- Linting Xue, Noah Constant, Adam Roberts, Mihir Kale, Rami Al-Rfou, Aditya Siddhant, Aditya Barua, and Colin Raffel. 2021. mt5: A massively multilingual pre-trained text-to-text transformer. In *NAACL*.

A Tasks

For all tasks and models, we refer to the original papers' codebase for hyperparameters.⁵⁶⁷

XNLI For encoder-only models, the first token ([CLS]) is used to map the sentence representation to the label distribution. For encoder-decoder models, we generate the index of the label (e.g., '0') directly.

NER For encoder-decoder models, we follow the input-output format (e.g., input: 'tag: rick and morty are cool .', output: 'PER: rick \$\$ PER: morty') specified in the mT5 model's original codebase.

B Per language results

B.1 Main experiments (Zero, Single, Multi)

XNLI: Tab. 2, NER: Tab. 3, TyDiQA-GoldP: Tab. 4

B.2 Single language fine-tuning robustness Fig. 3

⁶https://github.com/google-research/ multilingual-t5

⁵https://github.com/google-research/language/ tree/master/language/canine

^{&#}x27;https://github.com/google-research/byt5

Model	en	ar	bg	de	el	es	fr	hi	ru	sw	th	tr	ur	vi	zh	avg
Zero-shot (en)																
mBERT	82.0	64.1	67.5	70.4	65.5	73.7	72.8	59.3	67.4	50.2	53.2	60.2	57.5	68.7	68.1	65.4
CANINE-S	77.7	50.1	60.1	62.4	53.7	67.6	66.0	43.7	60.7	40.4	39.6	47.9	41.1	53.1	43.2	53.8
CANINE-C	77.1	53.1	61.4	63.5	58.3	68.5	66.4	47.7	63.3	41.0	39.2	48.8	44.4	53.4	39.1	55.0
mT5-Small	79.0	61.3	66.0	64.4	67.4	65.9	62.4	59.7	66.6	52.2	64.1	57.9	56.4	57.3	63.9	63.0
ByT5-Small	80.9	65.9	70.2	71.2	67.7	76.5	75.0	58.6	67.9	62.4	58.4	63.6	55.6	69.5	64.9	67.2
Single-language																
mBERT	82.0	70.6	76.2	76.6	75.1	77.7	77.4	67.0	74.8	66.3	65.7	72.5	62.9	75.9	76.4	73.1
CANINE-S	77.7	65.8	70.6	72.4	68.6	73.8	73.4	61.2	69.7	61.5	59.9	66.6	58.0	67.4	57.2	66.9
CANINE-C	77.1	66.2	71.1	72.0	69.8	72.8	72.6	62.3	68.6	60.8	57.1	65.7	58.2	67.3	60.0	66.8
mT5-Small	79.0	65.4	69.9	72.0	73.6	73.1	74.8	65.2	70.3	63.2	69.7	67.6	58.9	69.2	71.0	69.5
ByT5-Small	80.9	72.9	75.4	75.8	75.1	77.7	76.4	68.3	73.4	67.5	70.0	72.6	63.0	72.7	72.5	73.0
Multilingual																
mBERT	83.5	73.2	77.7	77.5	75.7	79.8	78.6	70.1	76.4	68.1	67.2	73.8	64.4	76.5	77.9	74.7
CANINE-S	79.1	69.7	75.0	74.9	72.5	76.3	75.3	65.2	73.0	65.0	62.3	68.9	64.1	71.3	65.6	70.5
CANINE-C	78.0	68.5	73.7	74.1	72.9	75.7	74.9	63.8	71.7	64.4	57.7	67.9	62.6	69.7	58.7	69.0
mT5-Small	79.9	70.3	74.7	74.9	74.4	76.5	75.5	67.7	73.7	68.1	71.2	71.9	65.4	72.4	73.2	72.7
ByT5-Small	81.0	73.3	77.8	76.5	76.5	78.5	77.2	70.0	75.6	71.3	71.4	73.6	68.3	75.7	74.1	74.7

Table 2: XNLI Performance (Accuracy)

Model	en	ar	bn	de	el	es	fi	fr	hi	id	ja	ko	ru	sw	ta	te	th	tr	ur	zh	avg
Zero-shot (en)																					
mBERT	84.2	41.7	68.2	78.2	71.4	71.8	77.3	78.0	64.5	51.6	29.2	59.7	65.6	71.4	51.0	50.4	0.4	73.9	33.3	43.1	58.2
CANINE-S	80.8	29.6	49.6	70.7	63.5	66.4	66.7	74.1	41.1	47.3	0.5	29.3	57.7	59.8	28.4	19.7	0.1	55.8	22.0	5.4	43.4
CANINE-C	81.1	38.3	56.9	70.9	66.4	64.8	68.0	73.5	43.4	46.6	1.8	28.7	61.7	58.9	36.9	21.6	0.2	58.9	29.8	8.1	45.8
mT5-Small	71.9	32.9	56.6	67.1	42.3	70.0	65.1	75.3	56.2	45.3	25.5	23.9	36.9	49.0	38.0	35.9	3.6	58.7	58.7	31.3	47.2
ByT5-Small	73.8	45.9	61.5	70.7	67.7	79.4	67.1	77.4	57.1	46.2	31.3	26.2	46.7	60.2	31.9	27.9	9.6	23.3	1.3	32.8	46.9
Single-language																					
mBERT	84.2	89.6	96.1	90.3	91.4	92.5	92.2	91.2	91.2	93.6	74.4	88.8	89.4	90.0	86.5	80.4	76.2	93.2	95.7	83.1	88.5
CANINE-S	80.8	84.9	92.9	88.0	88.6	89.7	89.1	88.9	84.9	90.9	63.3	81.6	86.5	87.7	81.0	49.9	70.5	90.9	91.0	73.2	82.7
CANINE-C	81.1	85.1	93.5	87.5	89.1	89.8	88.4	88.4	84.3	90.6	60.2	79.5	87.3	86.5	79.6	43.0	74.0	90.6	92.4	68.9	82.0
mT5-Small	71.9	86.5	86.6	83.7	83.8	88.0	87.8	86.7	85.5	85.3	65.9	80.2	64.0	71.0	82.6	74.5	64.6	86.3	93.0	75.1	80.1
ByT5-Small	73.8	85.3	88.3	82.4	87.6	86.6	86.4	84.7	83.0	84.5	69.9	83.2	62.6	84.5	80.3	69.1	74.5	83.4	90.5	73.2	80.7
Multilingual																					
mBERT	85.4	89.6	95.9	89.8	91.3	92.9	92.0	91.2	89.3	93.4	74.9	88.1	89.2	90.9	86.0	80.6	76.5	93.1	95.5	82.3	88.4
CANINE-S	84.1	88.0	94.7	89.3	90.7	92.1	91.1	90.9	85.8	92.8	69.3	83.8	88.8	89.6	81.7	71.3	76.2	92.4	94.0	75.7	86.1
CANINE-C	84.1	87.8	95.6	89.2	91.1	92.5	90.7	90.9	88.2	92.6	67.9	81.5	88.9	90.0	81.6	69.5	77.7	92.0	93.7	72.1	85.9
mT5-Small	72.5	86.8	84.5	84.8	83.4	88.7	88.3	87.7	83.6	87.2	70.1	83.1	64.8	72.3	82.3	69.8	67.8	86.9	92.4	76.5	80.7
ByT5-Small	73.5	87.7	88.4	86.1	88.7	90.3	89.9	89.3	84.7	87.3	70.3	83.8	66.3	84.3	81.8	78.0	72.6	88.6	92.6	76.5	83.0

Table 3: NER Performance (F1)

Model	en	ar	bn	fi	id	ko	ru	SW	te	avg
Zero-shot (en)										
mBERT	73.64	60.11	45.1	57.63	63.78	52.16	57.52	56.51	42.15	56.51
CANINE-S	64.78	44.85	20.13	39.73	43.78	13.67	44.49	30.64	31.59	37.07
CANINE-C	63.96	42.19	22.05	43.13	36.87	17.44	42.02	33.3	30.51	36.83
mT5-Small	59.39	43.25	22.51	44.27	48.7	22.05	44.85	33.08	28.77	38.54
ByT5-Small	64.58	56.4	15.86	51.91	55.85	22.21	54.11	35.44	31.43	43.09
Single-language										
mBERT	73.64	79.86	70.78	76.08	79.93	62.76	72.48	79.81	81.21	75.17
CANINE-S	64.78	79.2	55.81	70.13	70.0	49.53	67.15	71.26	81.75	67.73
CANINE-C	63.96	77.79	50.92	67.28	66.26	49.84	66.49	71.39	82.78	66.3
mT5-Small	59.39	73.07	67.92	65.33	73.65	54.93	66.13	71.49	80.93	68.09
ByT5-Small	64.58	75.82	69.91	71.98	80.55	58.65	71.09	78.81	85.39	72.97
Multilingual										
mBERT	76.02	81.49	72.86	80.41	84.87	67.09	74.45	82.42	83.52	78.13
CANINE-S	71.55	80.53	67.24	75.42	78.44	61.25	71.75	77.43	83.53	74.13
CANINE-C	71.56	80.74	62.6	74.21	76.28	65.79	72.66	79.71	84.43	74.22
mT5-Small	64.39	75.34	76.89	70.01	76.73	59.24	67.86	76.62	81.35	72.05
ByT5-Small	69.42	75.86	70.9	74.52	79.78	60.62	73.01	80.32	85.93	74.48

Table 4: TyDi QA-GoldP Performance (F1)

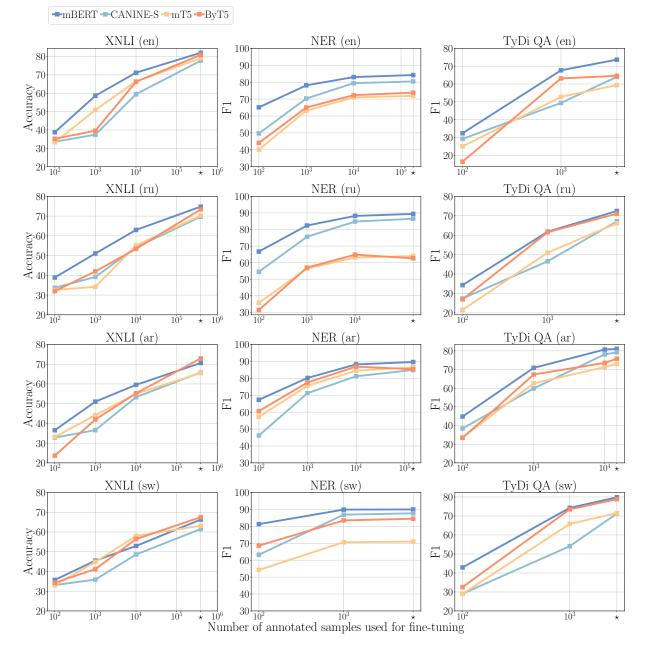


Figure 3: Performance of models fine-tuned with different numbers of labeled samples in the three tasks in English (en), Russian (ru), Arabic (ar), and Swahili (sw). We also denote the full dataset size with \star on the x-axis.