Feature-Proxy Transformer for Few-Shot Segmentation

Jian-Wei Zhang¹*, Yifan Sun², Yi Yang³, Wei Chen^{1†} ¹ State Key Lab of CAD&CG, Zhejiang University, Hangzhou, China ² Baidu Research ³ CCAI. College of Computer Science and Technology, Zhejiang University

{zjw.cs, yangyics, chenvis}@zju.edu.cn, sunyf15@tsinghua.org.cn

Abstract

Few-shot segmentation (FSS) aims at performing semantic segmentation on novel classes given a few annotated support samples. With a rethink of recent advances, we find that the current FSS framework has deviated far from the supervised segmentation framework: Given the deep features, FSS methods typically use an intricate decoder to perform sophisticated pixel-wise matching, while the supervised segmentation methods use a simple linear classification head. Due to the intricacy of the decoder and its matching pipeline, it is not easy to follow such an FSS framework. This paper revives the straightforward framework of "feature extractor + linear classification head" and proposes a novel Feature-Proxy Transformer (FPTrans) method, in which the "proxy" is the vector representing a semantic class in the linear classification head. FPTrans has two keypoints for learning discriminative features and representative proxies: 1) To better utilize the limited support samples, the feature extractor makes the query interact with the support features from bottom to top layers using a novel prompting strategy. 2) FP-Trans uses multiple local background proxies (instead of a single one) because the background is not homogeneous and may contain some novel foreground regions. These two keypoints are easily integrated into the vision transformer backbone with the prompting mechanism in the transformer. Given the learned features and proxies, FPTrans directly compares their cosine similarity for segmentation. Although the framework is straightforward, we show that FPTrans achieves competitive FSS accuracy on par with state-of-the-art decoder-based methods.¹

1 Introduction

Few-shot learning is of significant value for semantic segmentation. It is because the semantic segmentation task requires pixel-wise annotation, which is notoriously cumbersome and expensive [11, 31, 29]. Therefore, learning from very few samples for semantic segmentation has attracted significant research interest, yielding a popular topic, *i.e.*, few-shot semantic segmentation (FSS). Formally, FSS aims at performing semantic segmentation on novel classes given only a few (*e.g.*, one or five) densely-annotated samples (called *support* images) [6].

With a rethink of recent advances in FSS, we find current FSS methods usually require an intricate decoder, deviating far from the plain supervised segmentation framework. More concretely, state-of-the-art FSS methods adopt the "feature extractor + (intricate) decoder" framework (Fig. 1 (a), (b) and

^{*}Work done during an internship at Baidu Research.

[†]Corresponding author.

¹Code is available at https://github.com/Jarvis73/FPTrans.

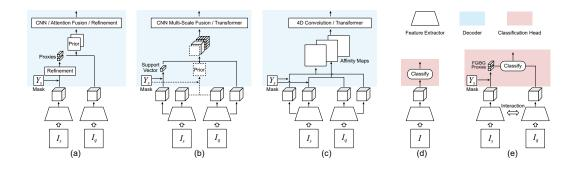


Figure 1: Comparison between the "feature extractor + intricate decoder" (a, b and c) and the plain "feature extractor + linear classification head" framework (d and e). (a) The decoder refines the prior maps (raw segmentation) for final prediction (*e.g.*, FWB [39], CWT [37], SCL [63]). (b) The decoder concatenates the support prototype and the query features and then further feeds them into the CNN or transformer (*e.g.*, PFENet [48], ASGNet [28], CyCTR [66]). (c) The decoder conducts pixel-to-pixel matching from query to support and then applies 4D convolution or transformer to discover the patterns within the matching score maps (*e.g.*, HSNet [38], VAT [20]). (d) The plain framework of "feature extractor + linear classification head" in supervised segmentation. (*e*) The proposed FPTrans revives the plain framework and makes only one necessary modification (*i.e.*, the proxies are extracted from the support images on the fly).

(c)), while the supervised segmentation methods usually adopt the "feature extractor + (simple) linear classification head" framework (Fig. 1 (d)). In FSS frameworks, the decoders perform sophisticated matching and can be summarized into three types (Fig. 1 (a), (b), and (c)), as detailed in the related works in Section2.1. Arguably, the intricacy of the decoder and its sophisticated matching pipeline makes the FSS framework hard to follow. Under this background, we think it is valuable to explore a relatively straightforward FSS framework.

This paper revives the plain framework of "feature extractor + linear classification head" for FSS and proposes a novel Feature-Proxy Transformer (FPTrans) method. The term "proxy" denotes the vector representing a foreground class or the background in the linear classification head. We note that in Fig. 1 (d), given the extracted feature maps, the supervised segmentation methods simply feed them into a linear classification head to perform pixel-wise prediction. FPTrans adapts this straightforward framework to the FSS task with only one modification: instead of fixing the already-learned proxies in the classification head (Fig. 1 (d)), FPTrans uses support feature maps and the support mask to generate the proxies on the fly. This modification is necessary for recognizing novel classes and is consistent with some earlier FSS methods [43, 52].

To tackle two FSS challenges (*i.e.*, generalization to novel classes and very few support samples) under this simple framework, FPTrans has two keypoints for learning discriminative features and representative proxies, respectively. **1**) To better utilize the limited support samples, the feature extractor makes the query interact with the support features from the bottom to top layers. Consequently, the support sample provides extra information/clues for extracting the query features and is thus beneficial. **2**) To promote generalization to novel classes, FPTrans uses multiple local background proxies instead of a single global proxy for representing the background. This design is important because, during base training, the background is not homogeneous and may contain some novel foreground classes. Consequently, it avoids confusing novel classes with the background of the base data and thus benefits generalization to novel classes.

We implement the above two keypoints with a novel prompting strategy. While using the prompt to condition a transformer for different tasks [30, 24, 53] or different domains [14] is a common practice, our prompting strategy is significantly different and has two novel functions, *i.e.*, 1) prompting for different (foreground or background) proxies and, 2) acting as the intermediate for query-support interaction. Specifically, FPTrans simultaneously prepends multiple prompts at the input layer, with one prompt for the foreground and the other prompts for the background. These prompts are fed into the transformer and finally become the foreground proxy and local background proxies, respectively. During their flow from the input layer to the output layer, the hidden states of prompts in all the hidden layers are shared by the query and support for cross-attention (query-prompt attention

and support-prompt attention). Therefore, it significantly reduces the interaction complexity from $O(N^2)$ to O(N) (N is the number of pixels on the feature maps). Since the prompting and attention mechanism are critical for these two keypoints, we use the transformer backbone as a natural choice.

We conduct extensive experiments and show that FPTrans achieves accuracy on par with the decoderbased FSS methods. For example, on PASCAL- 5^i [6] with one support sample, FPTrans achieves 68.81% mIoU, setting a new state of the art. With its simple framework and competitive accuracy, we hope FPTrans can serve as a strong baseline for FSS.

To sum up, our main contributions are summarized as follows: (i) We revive the plain "feature extractor + linear classification head" framework for FSS. We hope the correspondingly-proposed method FPTrans can serve as a simple and strong FSS baseline. (ii) We integrate two keypoints into FPTrans, *i.e.*, learning discriminative features through query-support interaction and learning representative local background proxies. These two keypoints rely on a novel prompting strategy of the transformer backbone and correspondingly tackle two FSS challenges, *i.e.*, very few support samples and generalization to novel classes. (iii) We conduct extensive experiments to validate the effectiveness of FPTrans. Experimental results show that FPTrans with a plain framework achieves competitive accuracy, compared with state-of-the-art FSS methods with intricate decoders.

2 Related Work

2.1 Recent Progress on Few-Shot Segmentation

Early FSS methods directly generate class-specific classifier weights and biases [43, 42, 47] or apply the prototype learning [46, 9, 52, 44]. The recent state-of-the-art methods shift to the decoder-based framework and can be categorized into three types according to the decoder structure. 1) Some recent methods [39, 33, 37, 63] (Fig. 1(a)) generate prior maps based on query features and support features. They further use CNN or transformer to refine the prior maps (which may be viewed as raw segmentation) into the final segmentation output. 2) Some methods [68, 65, 48, 28, 66, 56, 57, 58, 64] (Fig. 1(b)) concatenate the support prototype vector and the query features and then feed the concatenated feature maps into a subsequential CNN or transformer for prediction. 3) Some methods focus on exploring fine-grained knowledge and calculating the pixel-to-pixel matching scores between support and query features to derive affinity maps [22, 51, 60, 12, 66, 61, 37] (Fig. 1(c)). Some further apply 4D convolution or transformer [38, 20] to discover the latent patterns within the affinity maps. Besides, latent information is also investigated to enhance the model [40, 69, 26, 59, 54, 35].

In contrast, this paper abandons the intricate decoder and revives the plain framework of "feature extractor + linear classification head". We show that this simple framework can also achieve promising FSS results. We note that a recent work [3] also uses the plain framework during training. However, they rely on transductive inference during testing to mitigate the gap between the inconsistent training and testing schemes. Compared with [3], the proposed FPTrans maintains its simplicity for testing and achieves superior FSS accuracy.

2.2 Backbone for Few-Shot Segmentation

Previous FSS methods usually adopt CNNs (*e.g.*, VGG [45], ResNet [18]) as the backbone (*i.e.*, feature extractor) and typically fix the pretrained backbone parameters [65, 48, 66, 63, 54, 37, 28, 38, 20]. However, fixing the backbone is prone to a side-effect, *i.e.*, insufficient adaptation to the segmentation training data. Some recent methods finetune the CNN backbone along with FSS training with sophisticated techniques (*e.g.*, model ensemble or transductive inference [27, 3]) to tackle the problem of insufficient adaptation.

In contrast, this paper adopts the vision transformer [10, 19, 55, 36] as the backbone because we rely on the attention mechanism and a novel prompting technique for query-support interaction. Moreover, the proposed FPTrans benefits from fine-tuning the backbone parameters without bells and whistles. We note that using the transformer backbone does NOT necessarily improve FSS, because the ablation studies (in Table 5) show that replacing the CNN backbone with a transformer does NOT bring improvements to the decoder-based FSS methods [48, 66]. Therefore, we attribute the superiority of our method mainly to the two unique keypoints in FPTrans.

3 Methods

3.1 Problem Formulation

Few-shot segmentation aims at tackling the semantic segmentation problem on novel classes under a low data regime. Specifically, FSS usually provides a training set with categories C_{train} and a testing set with novel categories C_{test} ($C_{train} \cap C_{test} = \emptyset$). The mainstream setting [65, 66, 48] adopts the episodic training and testing scheme: Each episode corresponds to a single class c ($c \in C_{train}$ during training and $c \in C_{test}$ during testing), and provides a query sample $\{I_q, Y_q\}$ and K support samples $\{I_s^{(k)}, Y_s^{(k)}\}_{k=1}^K$ (I is the image and Y is the label). The superscript k will be omitted unless necessary. Within each episode, the model is expected to use $\{I_s, Y_s\}$ and I_q to predict the query label. In this paper, we follow this popular episodic training and testing scheme.

3.2 Preliminaries on Vision Transformer and Prompt Learning

The proposed FPTrans uses the vision transformer as its backbone and integrates a novel prompting strategy. Therefore, we first revisit the vision transformer and the prompting mechanism.

Vision Transformer [10](ViT) is designed for computer vision tasks based on transformer [50] which is originally designed for sequential data [8, 4, 34]. It is composed of a patch embedding module, a transformer encoder, and an MLP head. Given an RGB image as the input, ViT first reshape it into N patches $\{\mathbf{a}_p \in \mathbb{R}^{3 \times P \times P} | p = 1, 2, ..., N\}$ (P is the patch size) and then projects the flattened image patches into C-Dimensional embeddings by $\mathbf{x}_p = \text{Embed}(\mathbf{a}_p) \in \mathbb{R}^C$, p = 1, 2, ..., N. We denote the collection of these embedding tokens as $\mathbf{X}^0 = \{\mathbf{x}_p\}_{p=1}^N \in \mathbb{R}^{N \times C}$. ViT has L stacked transformer blocks, each one of which consists of a Multiheaded Self-Attention module and an MLP module (See supplementary Section A for details). Given \mathbf{X}^0 (the collection of embedding tokens), ViT concatenates it with a classification token $\mathbf{x}_{cls}^0 \in \mathbb{R}^C$ and then inputs them into the stacked transformer blocks, which is formulated as:

$$[\mathbf{x}_{cls}^{l}, \mathbf{X}^{l}] = B_{l}([\mathbf{x}_{cls}^{l-1}, \mathbf{X}^{l-1}]), \qquad l = 1, 2, \dots, L,$$
(1)

where \mathbf{x}_{cls}^{l} and \mathbf{X}^{l} are the outputs of the *l*-th block B_{l} , and $[\cdot, \cdot]$ is the concatenate operation.

Prompting was first introduced in NLP tasks to identify different tasks by inserting a few hint words into input sentences [13, 25, 5, 32]. More generally, prompting techniques can efficiently condition the transformer to different tasks [30, 15, 21, 17, 53] or domains [14] without changing any other parameters of the transformer. To this end, prompting techniques typically prepend some prompt tokens \mathbf{P}^0 to the input layer. Correspondingly, Eqn (1) transforms into $[\mathbf{x}_{cls}^l, \mathbf{X}^l, \mathbf{P}^l] = B_l([\mathbf{x}_{cls}^{l-1}, \mathbf{x}^{l-1}, \mathbf{P}^{l-1}])$. It can be seen that changing the prompt simultaneously changes the mapping function of the transformer, even if all the transformer blocks B_l remain unchanged.

Our prompting strategy in FPTrans is significantly different from the prior prompting techniques. In contrast to the popular prompting for different tasks or different domains, FPTrans prepends multiple prompts to simultaneously activate multiple different proxies (*i.e.*, the foreground and local background proxies), as well as to facilitate efficient query-support interactions. Moreover, in prior works, the prompts in the hidden layers are dependent on a single input sample. In contrast, in FPTrans, the prompts in the hidden layers are shared by the query and support images through a synchronization procedure. We will illustrate these points in the following section.

3.3 Feature-Proxy Transformer

3.3.1 Overview

The proposed Feature-Proxy Transformer (FPTrans) consists of three major steps, *i.e.*, 1) prompt generation, 2) feature and proxy extraction, and 3) training the classification head and inference, as illustrated in Figure 2. The prompts are extracted from the support images within a (training or testing) episode and contain a foreground prompt and multiple local background prompts (Section 3.3.2). Afterward, FPTrans concatenates these prompts with the image patch tokens and forwards them into the stacked transformer blocks to extract both the features and proxies (Section 3.3.3). Different from the popular prompting technique, FPTrans shares the hidden states of the prompt tokens for the query and its support images, using a prompt synchronization operation. It facilitates efficient feature

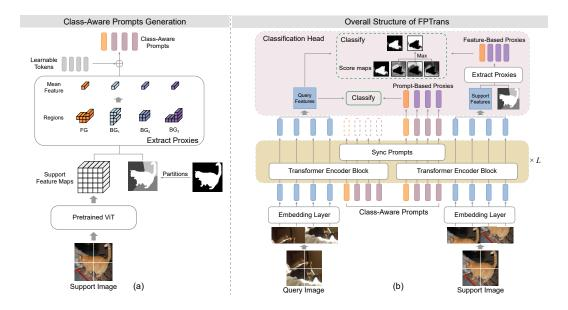


Figure 2: Overview of the proposed Feature-Proxy Transformer (FPTrans). (a) Given a support image, we generate a foreground prompt and multiple local background prompts. Each prompt consists of multiple tokens. (b) The feature extractor consists of L transformer blocks. It takes patch tokens from the query and support images, as well as the prompts as its input. After every transformer block, FPTrans synchronizes the prompt tokens from the query and support interactions. The classification head uses two types of proxies (the feature-based and the prompt-based proxies) for training and uses the feature-based proxies for inference.

interactions between support and query features. Finally, given the extracted features and proxies, we elaborate on how to use them for training the classification head and for inference in Section 3.3.4.

3.3.2 Prompt Generation

Prompt generation is illustrated in Fig. 2 (a). Within each episode, FPTrans uses the support image(s) to extract class-aware prompts and share them for the support and query images. The prompts are class-aware because we respectively extract prompts from the foreground and background.

To this end, we first use a pretrained plain vision transformer (Eqn. (1)) to extract deep features from the support image and get $\mathbf{F}_s^* \in \mathbb{R}^{C \times H \times W}$, in which H and W are the feature height and width, and the subscript s indicates the "support". Afterward, we use the support mask to crop out the foreground regions and background regions from \mathbf{F}_s^* . While the foreground regions are cropped out as a whole, the background regions are cropped and partitioned into multiple (S) local regions, because the background is likely not to be homogeneous. To this end, we employ a Voronoi-based method [1] to partition the background into S regions (See supplementary Section B.1 for details).

According to the background partition results, we generate S local masks for the background, *i.e.*, $\{B_n\}_{n=1}^S$ with $B_n \in \{0,1\}^{H \times W}$. A partition example of S = 3 is illustrated in Fig. 2(a). Consequently, we calculate the mean feature of the foreground $\mathbf{u}_f^* \in \mathbb{R}^C$ and the local mean feature of background $\mathbf{u}_n^* \in \mathbb{R}^C$ by masked average pooling:

$$\mathbf{u}_{f}^{*} = \frac{1}{|\tilde{Y}_{s}|} \sum_{i=1}^{HW} \mathbf{F}_{s,i}^{*} \tilde{Y}_{s,i}, \quad \mathbf{u}_{n}^{*} = \frac{1}{|B_{n}|} \sum_{i=1}^{HW} \mathbf{F}_{s,i}^{*} B_{n,i}, \qquad n = 1, \dots, S,$$
(2)

where $\tilde{Y}_s \in \{0,1\}^{H \times W}$ is the down-sampled foreground mask of the support image.

Based on the mean features, we further expand each C-dimensional mean feature vector $(\mathbf{u}_f^* \in \mathbb{R}^C)$ and $\mathbf{u}_n^* \in \mathbb{R}^C$) into a corresponding $G \times C$ token and then add it with extra learnable tokens by:

$$\mathbf{p}_f = \mathcal{E}(\mathbf{u}_f^*) + \mathbf{z}_f, \quad \mathbf{p}_n = \mathcal{E}(\mathbf{u}_n^*) + \mathbf{z}_n, \qquad n = 1, \dots, S,$$
(3)

where \mathcal{E} is the expansion from *C*-dimensional vector to $G \times C$ -dimensional token, and $\mathbf{z}_f, \mathbf{z}_n \in \mathcal{R}^{G \times C}$ are the learnable tokens. Adding these learnable tokens makes prompts gain extra diversity and become more discriminative [62]. See supplementary Section B.2 for more details on this prompt augmentation technique. Consequently, after the expansion and augmentation, we get a foreground prompt token $\mathbf{p}_f \in \mathcal{R}^{G \times C}$ and *S* local background prompt tokens $\mathbf{p}_n \in \mathcal{R}^{G \times C}(n = 1, 2, \dots, S)$.

3.3.3 Feature and Proxy Extraction

Feature Extraction. The process for extracting features is illustrated in Fig. 2(b). Without loss of generality, we take the 1-shot setting as the example for clarity. (See supplementary Section C for K-shot settings) Within each episode, a query image I_q and a support image I_s are split into N patches and then flattened as $\{\mathbf{a}_{q,p}\}_{p=1}^N$ and $\{\mathbf{a}_{s,p}\}_{p=1}^N$, respectively. An embedding layer projects these patches into query and support patch tokens, *i.e.*, $\mathbf{X}_q^0 \in \mathbb{R}^{N \times C}$ and $\mathbf{X}_s^0 \in \mathbb{R}^{N \times C}$. We recall that in Section 3.3.2, we already get multiple prompt tokens, *i.e.*, $\mathbf{P}^0 = [\mathbf{p}_f, \mathbf{p}_0, \mathbf{p}_1, \cdots, \mathbf{p}_S]$. The patch tokens from a single image and the prompt tokens are concatenated as the query input and support input, *i.e.*, $[\mathbf{X}_q^0, \mathbf{P}^0]$ and $[\mathbf{X}_s^0, \mathbf{P}^0]$. The query and support inputs are processed by the transformer blocks, which are formulated by:

$$[\mathbf{X}_q^l, \mathbf{P}_q^l] = B_l([\mathbf{X}_q^{l-1}, \mathbf{P}^{l-1}]), \tag{4}$$

$$[\mathbf{X}_{s}^{l}, \mathbf{P}_{s}^{l}] = B_{l}([\mathbf{X}_{s}^{l-1}, \mathbf{P}^{l-1}]),$$
(5)

$$\mathbf{P}^{l} = (\mathbf{P}_{q}^{l} + \mathbf{P}_{s}^{l})/2, \tag{6}$$

where $l = 1, 2, \dots, L$ enumerates all the transformer blocks.

There is a novel and unique **prompt synchronization** (Eqn. (6)) in FPTrans. Specifically, Eqn. (6) averages the query and support prompt tokens after every transformer block. It makes the synced prompt token \mathbf{P}_l absorb information from both the query and support patch tokens. Therefore, in the subsequential (l + 1)-th block, the synced prompt token \mathbf{P}_l passes the support information to the query tokens $[\mathbf{X}_q^{l+1}, \mathbf{P}_q^{l+1}]$ and vice versa. In a word, this simple prompt synchronization facilitates efficient interaction between query and support features.

Proxy Extraction. As the results of Eqn. (4) to Eqn. (6), the feature extractor outputs support features \mathbf{X}_{s}^{L} , query features \mathbf{X}_{q}^{L} , as well as the deep states of prompts \mathbf{P}^{L} . FPTrans uses the support features \mathbf{X}_{s}^{L} and the deep states of prompts \mathbf{P}^{L} to extract two types of proxies, *i.e.*, the feature-based proxies and the prompt-based proxies, respectively.

• Feature-based proxies. FPTrans uses the downsampled foreground mask \tilde{Y}_s and the partitioned background masks B_n (which are already provided in Section 3.3.2) to extract the feature-based proxies by: $\mathbf{u}_f = \frac{1}{|\tilde{Y}_s|} \sum_i \mathbf{F}_{s,i} \tilde{Y}_{s,i}$, $\mathbf{u}_n = \frac{1}{|B_n|} \sum_i \mathbf{F}_{s,i} B_{n,i}$ $n = 1, \dots, S$.

• *Prompt-based proxies*. Moreover, FPTrans uses the deep states of prompts \mathbf{P}^L to get the promptbased proxies by: $\mathbf{v}_f = \frac{1}{G} \sum_{j=1}^G \mathbf{p}_{f,j}^L$ and $\mathbf{v}_n = \frac{1}{G} \sum_{j=1}^G \mathbf{p}_{n,j}^L$.

These two types of proxies are both used for training FPTrans. In contrast, during testing, FPTrans only uses feature-based proxies.

3.3.4 Training and Inference

FPTrans uses two classification losses (one for the feature-based proxies and the other for the prompt-based proxies) and a pairwise loss for training.

Classification losses. Since segmentation can be viewed as a pixel-wise classification problem, FPTrans directly compares the similarity of each query feature vector $(\mathbf{F}_{q,i})$ and the proxies for linear classification. We elaborate on the classification loss with the feature-based proxy (and the process with the prompt-based proxies is similar). The predicted probability of $\mathbf{F}_{q,i}$ belonging to the foreground is formulated as:

$$\mathcal{P}(\mathbf{F}_{q,i}) = \frac{\exp(\operatorname{sim}(\mathbf{F}_{q,i}, \mathbf{u}_f)/\tau)}{\exp\left(\operatorname{sim}(\mathbf{F}_{q,i}, \mathbf{u}_f)/\tau\right) + \max_n\left(\exp\left(\operatorname{sim}(\mathbf{F}_{q,i}, \mathbf{u}_n/\tau)\right)\right)}, \quad n = 1, 2, \cdots, S$$
(7)

where $sim(\cdot, \cdot)$ is the cosine similarity between two vectors, τ is a temperate coefficient. The max operation is critical because it facilitates comparing a feature to its closest background proxy.

Backbone	Method	1-shot					5-shot				
Durnoone	1.100100	S 0	S 1	S2	S 3	Mean	S0	S 1	S2	S 3	Mean
	RPMM [58]	55.2	66.9	52.6	50.7	56.3	56.3	67.3	54.5	51.0	57.3
	PFENet [48]	61.7	69.5	55.4	56.3	60.8	63.1	70.7	55.8	57.9	61.9
Res-50	CyCTR [66]	67.8	72.8	58.0	58.0	64.2	71.1	73.2	60.5	57.5	65.6
	HSNet [38]	64.3	70.7	60.3	60.5	64.0	70.3	73.2	67.4	67.1	69.5
	BAM [27]	69.0	73.6	67.6	61.1	67.8	70.6	75.1	70.8	67.2	70.9
	DAN [51]	54.7	68.6	57.8	51.6	58.2	57.9	69.0	60.1	54.9	60.5
	RePRI [3]	59.6	68.6	62.2	47.2	59.4	66.2	71.4	67.0	57.7	65.6
Res-101	PFENet [48]	60.5	69.4	54.4	55.9	60.1	62.8	70.4	54.9	57.6	61.4
	CyCTR [66]	69.3	72.7	56.5	58.6	64.3	73.5	74.0	58.6	60.2	66.6
	HSNet [38]	67.3	72.3	62.0	63.1	66.2	71.8	74.4	67.0	68.3	70.4
V:T D/16	Baseline	62.9	69.1	62.2	53.0	61.8	70.5	76.0	74.2	65.5	71.5
ViT-B/16	FPTrans	67.1	69.8	65.6	56.4	64.7	73.5	75.7	77.4	68.3	73.7
DaiT D/16	Baseline	68.2	69.4	61.7	60.5	64.9	75.3	78.1	76.1	73.7	75.8
DeiT-B/16	FPTrans	72.3	70.6	68.3	64.1	68.8	76.7	79.0	81.0	75.1	78.0

Table 1: Comparison with state-of-the-art methods on PASCAL- 5^i . We report 1-shot and 5-shot results using the mean IoU (%).

Given the predicted probability and the ground-truth label, FPTrans uses the standard cross-entropy loss \mathcal{L}_{ce} for supervising the pixel-wise classification. In parallel to \mathcal{L}_{ce} , FPTrans uses the prompt-based proxies in a similar procedure and derives another classification loss \mathcal{L}'_{ce} .

Pairwise loss. In addition to the classification losses, FPTrans further employs a pairwise loss to pull close all the foreground features from the query and support samples, as well as to push the foreground and background features far away from each other. The pairwise loss is formulated as:

$$\mathcal{L}_{pair} = \frac{1}{Z} \sum_{(Y_{q,i}+Y_{s,j}) \ge 1} \text{BCE}(\sigma(\text{sim}(\mathbf{F}_{q,i},\mathbf{F}_{s,j})/\tau), \mathbf{1}[Y_{q,i}=Y_{s,j}]),$$
(8)

where $Z = |(Y_{q,i} + Y_{s,j}) \ge 1|$ is the normalization factor and BCE is the binary cross-entropy loss. σ is a Sigmoid layer and $\mathbf{1}[\cdot]$ is the indicator function. If two features both belong to the background $((Y_{q,i} + Y_{s,j}) = 0)$, this pairwise loss function will NOT pull them close. Ablation studies show that pulling two foreground features close substantially improves FSS (Table 4) while pulling two background features actually compromises the FSS accuracy, as evidenced in the supplementary Section E.2.

Overall, FPTrans sums all the three losses for training:

$$\mathcal{L} = \mathcal{L}_{ce} + \mathcal{L}_{ce}' + \lambda \mathcal{L}_{pair},\tag{9}$$

where λ is a hyperparameter. For inference, FPTrans simply uses the query feature and the featurebased proxies for the final prediction (Eqn. (7))

4 Experiments

4.1 Implementation Details

Datasets and Metrics. We use two popular FSS benchmarks PASCAL-5^{*i*} [43] and COCO-20^{*i*} [48] for evaluation. PASCAL-5^{*i*} combines PASCAL VOC 2012 [11] and SBD [16], and includes 20 classes. Following prior works [48, 27], we split the dataset into four splits with each split 15 classes for training and 5 classes for testing. COCO-20^{*i*} is constructed with COCO 2014 [31] and includes 80 classes. It is divided into 4 splits with each split 60 classes for training and 20 classes for testing. To compare with previous methods, we report mean IoU (mIoU) averaged on test classes [48, 66, 27].

Training Details. All the images are resized and cropped to 480×480 and augmented following [48]. We evaluate the proposed method on two vision transformer backbones, ViT-B/16 [10] and DeiT-B/16 [49]. These two backbones are both pretrained on Imagenet-1k [7]. The cross-entropy

Backbone Method				1-shot					5-shot		
		S 0	S 1	S2	S 3	Mean	S 0	S 1	S2	S 3	Mean
Res-50	RePRI [3]	32.0	38.7	32.7	33.1	34.1	39.3	45.4	39.7	41.8	41.6
	HSNet [38]	36.3	43.1	38.7	38.7	39.2	43.3	51.3	48.2	45.0	46.9
	BAM [53]	43.4	50.6	47.5	43.4	46.2	49.3	54.2	51.6	49.6	51.2
Res-101	DAN [51] PFENet [48] HSNet [38]	34.3 37.2	- 33.0 44.1	- 32.3 42.4	- 30.1 41.3	24.4 32.4 41.2	- 38.5 45.9	- 38.6 53.0	- 38.2 51.8	- 34.3 47.1	29.6 37.4 49.5
ViT-B/16	Baseline	37.3	39.6	41.5	35.3	38.4	48.2	53.5	52.9	48.8	50.8
	FPTrans	39.7	44.1	44.4	39.7	42.0	49.9	56.5	55.4	53.2	53.8
DeiT-B/16	Baseline	41.8	45.4	48.8	40.3	44.1	53.9	60.1	58.9	54.4	56.8
	FPTrans	44.4	48.9	50.6	44.0	47.0	54.2	62.5	61.3	57.6	58.9

Table 2: Comparison with state-of-the-art methods on $COCO-20^i$. We report 1-shot and 5-shot results using the mean IoU (%).

domain shift from COCO- 20^i to PASCAL- 5^i .

				pan
Method	Backbone	COCO- 1-shot	→PASCAL 5-shot	bac
PFENet [48] RePRI [3]	Res-50	61.1 63.2	63.4 67.7	
HSNet [38]	Res-101	64.1	70.3	
FPTrans	ViT-B/16 DeiT-B/16	67.6 69.7	76.9 79.3	

Table 3: Evaluation (Mean IoU (%)) under the Table 4: Ablation studies. "Pair Loss", "Prompts" and "Proxies" control using (or not using) the pairwise loss, the prompts, and the multiple local kground proxies, respectively.

Pair Loss	Prompts	Proxies	PASCAL	COCC
			61.8	38.4
\checkmark			62.9	38.8
\checkmark	\checkmark		63.9	41.5
\checkmark		\checkmark	64.0	40.3
\checkmark	\checkmark	\checkmark	64.7	42.0

losses are optimized with boundary-enhanced weight maps introduced by [67]. We use the SGD optimizer with a momentum of 0.9, a weight decay of 5e-5, and a constant learning rate of 1e-3. Using 4 A100 GPUs, we train 60 epochs with ViT and 30 epochs with DeiT backbone, using a batch size 4 for PASCAL-5^{*i*} and 16 for $COCO-20^{i}$ (batch size 8 in 5-shot due to the memory limitation). When we generate the local background prompts (and the feature-based proxies), the background of each support image is partitioned into 5 local parts, *i.e.*, S = 5. Each prompt consists of 12 tokens, *i.e.*, G = 12. The weight factor λ for balancing the classification loss and pairwise loss (Eqn. (9)) is set as 2e-2 for PASCAL-5^{*i*} and 1e-4 for COCO-20^{*i*}. Our baseline is implemented as the plain vision transformer.

4.2 Comparison with State-of-the-Art Methods

Main results. Table 1 evaluates the proposed FPTrans on PASCAL-5^{*i*}, from which we draw two observations as follows:

First, FPTrans consistently improves the baseline on two backbones. For example, when using the ViT-B/16 as its baseline, FPTrans surpasses the baseline by +2.9% and +2.2% mIoU on 1-shot and 5-shot settings, respectively. We note that compared with the baseline, FPTrans has three major differences, *i.e.*, query-support interactions to better utilize the limited support samples, multiple local background proxies to promote novel-class generalization, and an additional pairwise loss function to pull close foreground features. Ablation studies in Table 4 confirm these advantages as the main reasons that improve the baseline.

Second, comparing FPTrans against state-of-the-art methods, we find that FPTrans achieves competitive FSS accuracy. Under the 1-shot setting, FPTrans on DeiT-B/16 surpasses the most competitive BAM [27] by 1.0% mIoU. Under the 5-shot setting, the superiority of FPTrans is even larger, *i.e.*, +2.8% based on ViT-B/16 and +7.1% based on DeiT-B/16.

Table 5: Performance (Mean IoU (%)) of pre- Table 6: Results (Mean IoU (%)) of the different vious methods with transformer backbones. number of background proxies S with the proposed Experiments are conducted on PASCAL-5^{*i*}. methods (Ours) or mixture model (Mix.) [58].

Method	Res-50	Res-101	ViT	DeiT	S		1	3	5	7	
PFENet [48] CyCTR [66]					PASCAL-5 ⁱ	Ours Mix.	63.9 -	64.4 64.2	64.7 64.1	64.4 -	
Baseline FPTrans	-	-		64.9 68.8	COCO-20 ⁱ	Ours Mix.	41.5 -	41.9 40.9	42.0 40.6	41.7 -	

Table 2 summarizes the results on $COCO-20^i$. The major observations are consistent as on PASCAL- 5^i . FPTrans on ViT-B/16 and DeiT-B/16 both surpass the prior state of the art by a clear margin, setting a new state of the art.

Domain shift scenario. Few-shot learning has been studied under a domain shift scenario [23]. Therefore, we also evaluate the proposed FPTrans on the domain shift scenario for semantic segmentation, where the base training data and the testing data have a significant domain gap. We use COCO- 20^i for training and use PASCAL- 5^i for testing, following previous works [3, 38] for comparison. The training classes (in $COCO-20^i$) and the novel testing classes (in $PASCAL-5^i$) are not overlapped. We summarize the average results on 4 COCO-trained models in Table 3. FPTrans outperforms HSNet [38] by +5.6% and +9.0% on the 1-shot and 5-shot settings, respectively. It confirms the effectiveness of FPTrans under the domain shift scenario.

4.3 Ablation Study

To better understand the proposed methods, we conduct ablation studies on FPTrans components. Experiments are conducted with a ViT-B/16 backbone on the 1-shot setting unless specified otherwise.

Ablations on some major components. We recall that FPTrans has multiple keypoints / important designs, *i.e.*, an additional pairwise loss for training, a novel prompting strategy, and multiple local proxies. The corresponding ablations are shown in Table 4, from which we draw three observations. First, the pairwise loss improves the baseline by +1.1% gains on PASCAL-5^{*i*} and +0.4% on COCO- 20^i . Second, adding prompts further brings +1.0% and +2.7% gains while adding multiple background proxies further brings +1.1% and +1.5% gains on PASCAL-5^{*i*} and COCO-20^{*i*}, respectively. Third, compared with the baseline, the full FPTrans equipped with all the three components achieves overall improvements of +2.9% and 3.6% on PASCAL-5^{*i*} and COCO-20^{*i*}, respectively.

Transformer backbone for decoder-based method. Based on two competitive decoder-based methods PFENet [48] and CyCTR [66], we replace their CNN backbones with the ViT-B/16 and DeiT-B/16 backbones, as shown in Table 5. We observe that these two methods undergo considerable accuracy decreases after the backbone replacement. It suggests that replacing the CNN backbone with a transformer does not necessarily improve FSS, although the transformer backbone fits our plain FSS framework.

Investigation of the local background proxies. We investigate the local background proxies by varying their numbers Sin Table 6. It is observed that using 5 background proxies achieves the highest accuracy on both PASCAL-5ⁱ and COCO-20ⁱ for our method. Moreover, we compare our method with another multi-proxy method ("Mix.") proposed in RPMM [58]. RPMM online trains mixture models to generate multiple background proxies. In contrast, our approach for achieving multiple background is relatively simple (by partitioning




Figure 3: Visualization of predicted score maps. Each background proxy focus on the partial background.

the background) and superior (e.g., +0.6% gains on PASCAL-5^{*i*} and +1.4% gains on COCO-20^{*i*} when S = 5. We infer that our partition-based background proxies are more representative because it considers a realistic factor, *i.e.*, the far-away regions of the background are likely to be inhomogeneous to each other. Fig. 3 visualizes the activation maps of different proxies (one foreground proxy and three local background proxies). It confirms that the local background proxies well accommodate the inhomogeneous background.

5 Conclusion

This paper revives the plain framework "feature extractor + linear classification head" and correspondingly proposes a novel Feature-Proxy Transformer (FPTrans) for few-shot segmentation. During feature extraction, FPTrans makes the query interact with support features in all the transformer blocks, therefore well utilizing the limited support samples. During proxy extraction, FPTrans encodes the complex background into multiple local background proxies, therefore improving the generalization towards novel classes. Given the discriminative features and the representative proxies, FPTrans directly uses a linear classification head to compare their cosine similarity and achieves state-of-the-art performance. With its simplicity and competitive accuracy, we hope FPTrans can serve as a strong baseline for few-shot segmentation.

Limitations and future works. Currently, FPTrans relies on a pretrained model for generating prompts, which consumes extra computation resources. However, we find that FPTrans is robust to the model for extracting the prompts (see supplementary Section F for details) to some extent. Therefore, we will seek more lightweight prompt-generating models in future works.

Acknowledgements

The work of the authors was supported by the National Natural Science Foundation of China (No. 62132017), and the Fundamental Research Funds for the Central Universities (No. 226-2022-00087).

References

- [1] Franz Aurenhammer. Voronoi diagrams—a survey of a fundamental geometric data structure. *ACM Comput. Surv.*, 23(3):345–405, September 1991.
- [2] Alexei Baevski and Michael Auli. Adaptive input representations for neural language modeling. In 7th International Conference on Learning Representations, ICLR 2019, New Orleans, LA, USA, May 6-9, 2019. OpenReview.net, 2019.
- [3] Malik Boudiaf, Hoel Kervadec, Ziko Imtiaz Masud, Pablo Piantanida, Ismail Ben Ayed, and Jose Dolz. Few-Shot Segmentation Without Meta-Learning: A Good Transductive Inference Is All You Need? In *CVPR*, pages 13979–13988, 2021.
- [4] Tom Brown, Benjamin Mann, Nick Ryder, Melanie Subbiah, Jared D. Kaplan, Prafulla Dhariwal, Arvind Neelakantan, Pranav Shyam, Girish Sastry, Amanda Askell, Sandhini Agarwal, Ariel Herbert-Voss, Gretchen Krueger, Tom Henighan, Rewon Child, Aditya Ramesh, Daniel Ziegler, Jeffrey Wu, Clemens Winter, Chris Hesse, Mark Chen, Eric Sigler, Mateusz Litwin, Scott Gray, Benjamin Chess, Jack Clark, Christopher Berner, Sam McCandlish, Alec Radford, Ilya Sutskever, and Dario Amodei. Language Models are Few-Shot Learners. Advances in Neural Information Processing Systems, 33, 2020.
- [5] Tom Brown, Benjamin Mann, Nick Ryder, Melanie Subbiah, Jared D. Kaplan, Prafulla Dhariwal, Arvind Neelakantan, Pranav Shyam, Girish Sastry, Amanda Askell, Sandhini Agarwal, Ariel Herbert-Voss, Gretchen Krueger, Tom Henighan, Rewon Child, Aditya Ramesh, Daniel Ziegler, Jeffrey Wu, Clemens Winter, Chris Hesse, Mark Chen, Eric Sigler, Mateusz Litwin, Scott Gray, Benjamin Chess, Jack Clark, Christopher Berner, Sam McCandlish, Alec Radford, Ilya Sutskever, and Dario Amodei. Language Models are Few-Shot Learners. Advances in Neural Information Processing Systems, 33, 2020.
- [6] Sergi Caelles, Kevis-Kokitsi Maninis, Jordi Pont-Tuset, Laura Leal-Taixe, Daniel Cremers, and Luc Van Gool. One-Shot Video Object Segmentation. In *Proceedings of the IEEE Conference on Computer Vision and Pattern Recognition*, pages 221–230, 2017.
- [7] J. Deng, W. Dong, R. Socher, L. Li, Kai Li, and Li Fei-Fei. ImageNet: A large-scale hierarchical image database. In 2009 IEEE Conference on Computer Vision and Pattern Recognition, pages 248–255, June 2009.

- [8] Jacob Devlin, Ming-Wei Chang, Kenton Lee, and Kristina Toutanova. BERT: Pre-training of Deep Bidirectional Transformers for Language Understanding. In Proceedings of the 2019 Conference of the North American Chapter of the Association for Computational Linguistics: Human Language Technologies, Volume 1 (Long and Short Papers), pages 4171–4186. Association for Computational Linguistics, June 2019.
- [9] Nanqing Dong and Eric Xing. Few-shot semantic segmentation with prototype learning. In *BMVC*, volume 1, page 6, 2018.
- [10] Alexey Dosovitskiy, Lucas Beyer, Alexander Kolesnikov, Dirk Weissenborn, Xiaohua Zhai, Thomas Unterthiner, Mostafa Dehghani, Matthias Minderer, Georg Heigold, Sylvain Gelly, Jakob Uszkoreit, and Neil Houlsby. An Image is Worth 16x16 Words: Transformers for Image Recognition at Scale. arXiv:2010.11929 [cs], June 2021.
- [11] Mark Everingham and John Winn. The pascal visual object classes challenge 2012 (voc2012) development kit. *Pattern Anal. Stat. Model. Comput. Learn., Tech. Rep*, 2007:1–45, 2012.
- [12] Siddhartha Gairola, Mayur Hemani, Balaji Krishnamurthy, and Ayush Chopra. SimPropNet: Improved Similarity Propagation for Few-shot Image Segmentation. In *IJCAI*, volume 1, pages 573–579, July 2020.
- [13] Tianyu Gao, Adam Fisch, and Danqi Chen. Making pre-trained language models better few-shot learners. In Proceedings of the 59th Annual Meeting of the Association for Computational Linguistics and the 11th International Joint Conference on Natural Language Processing (Volume 1: Long Papers), pages 3816–3830, Online, August 2021. Association for Computational Linguistics.
- [14] Chunjiang Ge, Rui Huang, Mixue Xie, Zihang Lai, Shiji Song, Shuang Li, and Gao Huang. Domain Adaptation via Prompt Learning. *arXiv:2202.06687 [cs]*, February 2022.
- [15] Yuxian Gu, Xu Han, Zhiyuan Liu, and Minlie Huang. PPT: Pre-trained Prompt Tuning for Few-shot Learning. *arXiv:2109.04332 [cs]*, March 2022.
- [16] Bharath Hariharan, Pablo Arbeláez, Ross Girshick, and Jitendra Malik. Simultaneous Detection and Segmentation. In David Fleet, Tomas Pajdla, Bernt Schiele, and Tinne Tuytelaars, editors, *Computer Vision* – *ECCV 2014*, Lecture Notes in Computer Science, pages 297–312, Cham, 2014. Springer International Publishing.
- [17] Junxian He, Chunting Zhou, Xuezhe Ma, Taylor Berg-Kirkpatrick, and Graham Neubig. Towards a Unified View of Parameter-Efficient Transfer Learning. *arXiv:2110.04366 [cs]*, February 2022.
- [18] Kaiming He, Xiangyu Zhang, Shaoqing Ren, and Jian Sun. Deep residual learning for image recognition. In CVPR, pages 770–778, 2016.
- [19] Olivier J. Hénaff, Aravind Srinivas, Jeffrey De Fauw, Ali Razavi, Carl Doersch, S. M. Ali Eslami, and Aaron van den Oord. Data-Efficient Image Recognition with Contrastive Predictive Coding. arXiv:1905.09272 [cs], July 2020.
- [20] Sunghwan Hong, Seokju Cho, Jisu Nam, and Seungryong Kim. Cost Aggregation Is All You Need for Few-Shot Segmentation. arXiv:2112.11685 [cs], December 2021.
- [21] Neil Houlsby, Andrei Giurgiu, Stanislaw Jastrzebski, Bruna Morrone, Quentin De Laroussilhe, Andrea Gesmundo, Mona Attariyan, and Sylvain Gelly. Parameter-Efficient Transfer Learning for NLP. In Proceedings of the 36th International Conference on Machine Learning, pages 2790–2799. PMLR, May 2019.
- [22] Tao Hu, Pengwan Yang, Chiliang Zhang, Gang Yu, Yadong Mu, and Cees G. M. Snoek. Attention-Based Multi-Context Guiding for Few-Shot Semantic Segmentation. AAAI, 33:8441–8448, July 2019.
- [23] Zhengdong Hu, Yifan Sun, and Yi Yang. Switch to generalize: Domain-switch learning for cross-domain few-shot classification. In *International Conference on Learning Representations*, 2022.
- [24] Menglin Jia, Luming Tang, Bor-Chun Chen, Claire Cardie, Serge Belongie, Bharath Hariharan, and Ser-Nam Lim. Visual Prompt Tuning. *arXiv:2203.12119 [cs]*, March 2022.
- [25] Zhengbao Jiang, Frank F. Xu, Jun Araki, and Graham Neubig. How Can We Know What Language Models Know? *Transactions of the Association for Computational Linguistics*, 8:423–438, July 2020.
- [26] Siddhesh Khandelwal, Raghav Goyal, and Leonid Sigal. UniT: Unified Knowledge Transfer for Any-Shot Object Detection and Segmentation. In *CVPR*, pages 5951–5961, 2021.
- [27] Chunbo Lang, Gong Cheng, Binfei Tu, and Junwei Han. Learning What Not to Segment: A New Perspective on Few-Shot Segmentation. *CVPR*, March 2022.
- [28] Gen Li, Varun Jampani, Laura Sevilla-Lara, Deqing Sun, Jonghyun Kim, and Joongkyu Kim. Adaptive Prototype Learning and Allocation for Few-Shot Segmentation. In *CVPR*, pages 8334–8343, 2021.
- [29] Xiang Li, Tianhan Wei, Yau Pun Chen, Yu-Wing Tai, and Chi-Keung Tang. FSS-1000: A 1000-Class Dataset for Few-Shot Segmentation. CVPR, April 2020.

- [30] Xiang Lisa Li and Percy Liang. Prefix-Tuning: Optimizing Continuous Prompts for Generation. arXiv:2101.00190 [cs], January 2021.
- [31] Tsung-Yi Lin, Michael Maire, Serge Belongie, James Hays, Pietro Perona, Deva Ramanan, Piotr Dollár, and C. Lawrence Zitnick. Microsoft COCO: Common Objects in Context. In David Fleet, Tomas Pajdla, Bernt Schiele, and Tinne Tuytelaars, editors, *Computer Vision – ECCV 2014*, Lecture Notes in Computer Science, pages 740–755, Cham, 2014. Springer International Publishing.
- [32] Pengfei Liu, Weizhe Yuan, Jinlan Fu, Zhengbao Jiang, Hiroaki Hayashi, and Graham Neubig. Pretrain, Prompt, and Predict: A Systematic Survey of Prompting Methods in Natural Language Processing. arXiv:2107.13586 [cs], July 2021.
- [33] Weide Liu, Chi Zhang, Guosheng Lin, and Fayao Liu. CRNet: Cross-Reference Networks for Few-Shot Segmentation. In CVPR, pages 4165–4173, 2020.
- [34] Yijing Liu, Qinxian Liu, Jian-Wei Zhang, Haozhe Feng, Zhongwei Wang, Zihan Zhou, and Wei Chen. Multivariate Time-Series Forecasting with Temporal Polynomial Graph Neural Networks. In *NeurIPS*, 2022.
- [35] Yongfei Liu, Xiangyi Zhang, Songyang Zhang, and Xuming He. Part-Aware Prototype Network for Few-Shot Semantic Segmentation. In Andrea Vedaldi, Horst Bischof, Thomas Brox, and Jan-Michael Frahm, editors, *Computer Vision – ECCV 2020*, Lecture Notes in Computer Science, pages 142–158, Cham, 2020. Springer International Publishing.
- [36] Ze Liu, Yutong Lin, Yue Cao, Han Hu, Yixuan Wei, Zheng Zhang, Stephen Lin, and Baining Guo. Swin Transformer: Hierarchical Vision Transformer Using Shifted Windows. In CVPR, pages 10012–10022, 2021.
- [37] Zhihe Lu, Sen He, Xiatian Zhu, Li Zhang, Yi-Zhe Song, and Tao Xiang. Simpler Is Better: Few-Shot Semantic Segmentation With Classifier Weight Transformer. In *ICCV*, pages 8741–8750, 2021.
- [38] Juhong Min, Dahyun Kang, and Minsu Cho. Hypercorrelation Squeeze for Few-Shot Segmentation. In ICCV, pages 6941–6952, 2021.
- [39] Khoi Nguyen and Sinisa Todorovic. Feature weighting and boosting for few-shot segmentation. In *The IEEE International Conference on Computer Vision (ICCV)*, October 2019.
- [40] Ayyappa Kumar Pambala, Titir Dutta, and Soma Biswas. SML: Semantic Meta-learning for Few-shot Semantic Segmentation. arXiv:2009.06680 [cs], September 2020.
- [41] Adam Paszke, Sam Gross, Soumith Chintala, Gregory Chanan, Edward Yang, Zachary DeVito, Zeming Lin, Alban Desmaison, Luca Antiga, and Adam Lerer. Automatic differentiation in PyTorch. In NIPS-W, 2017.
- [42] Kate Rakelly, Evan Shelhamer, Trevor Darrell, Alyosha Efros, and Sergey Levine. Conditional networks for few-shot semantic segmentation. *ICLR 2018 Workshop*, 2018.
- [43] Amirreza Shaban, Shray Bansal, Zhen Liu, Irfan Essa, and Byron Boots. One-shot learning for semantic segmentation. *BMVC*, 2017.
- [44] Mennatullah Siam, Boris N. Oreshkin, and Martin Jagersand. AMP: Adaptive masked proxies for few-shot segmentation. In *The IEEE International Conference on Computer Vision (ICCV)*, October 2019.
- [45] Karen Simonyan and Andrew Zisserman. Very Deep Convolutional Networks for Large-Scale Image Recognition. In 3rd International Conference on Learning Representations, ICLR 2015, San Diego, CA, USA, May 7-9, 2015, Conference Track Proceedings, 2015.
- [46] Jake Snell, Kevin Swersky, and Richard Zemel. Prototypical Networks for Few-shot Learning. In I. Guyon, U. V. Luxburg, S. Bengio, H. Wallach, R. Fergus, S. Vishwanathan, and R. Garnett, editors, Advances in Neural Information Processing Systems 30, pages 4077–4087. Curran Associates, Inc., 2017.
- [47] Pinzhuo Tian, Zhangkai Wu, Lei Qi, Lei Wang, Yinghuan Shi, and Yang Gao. Differentiable Meta-learning Model for Few-shot Semantic Segmentation. *Proceedings of the AAAI Conference on Artificial Intelligence*, 34(7):12087–12094, November 2019.
- [48] Zhuotao Tian, Hengshuang Zhao, Michelle Shu, Zhicheng Yang, Ruiyu Li, and Jiaya Jia. Prior Guided Feature Enrichment Network for Few-Shot Segmentation. *IEEE Trans. Pattern Anal. Mach. Intell.*, pages 1–1, 2020.
- [49] Hugo Touvron, Matthieu Cord, Matthijs Douze, Francisco Massa, Alexandre Sablayrolles, and Herve Jegou. Training data-efficient image transformers & distillation through attention. In *Proceedings of the 38th International Conference on Machine Learning*, pages 10347–10357. PMLR, July 2021.
- [50] Ashish Vaswani, Noam Shazeer, Niki Parmar, Jakob Uszkoreit, Llion Jones, Aidan N. Gomez, Łukasz Kaiser, and Illia Polosukhin. Attention is all you need. In *NeurIPS*, pages 5998–6008, 2017.

- [51] Haochen Wang, Xudong Zhang, Yutao Hu, Yandan Yang, Xianbin Cao, and Xiantong Zhen. Few-Shot Semantic Segmentation with Democratic Attention Networks. In Andrea Vedaldi, Horst Bischof, Thomas Brox, and Jan-Michael Frahm, editors, *ECCV*, Lecture Notes in Computer Science, pages 730–746, Cham, 2020. Springer International Publishing.
- [52] Kaixin Wang, Jun Hao Liew, Yingtian Zou, Daquan Zhou, and Jiashi Feng. PANet: Few-shot image semantic segmentation with prototype alignment. In *The IEEE International Conference on Computer Vision (ICCV)*, October 2019.
- [53] Zifeng Wang, Zizhao Zhang, Chen-Yu Lee, Han Zhang, Ruoxi Sun, Xiaoqi Ren, Guolong Su, Vincent Perot, Jennifer Dy, and Tomas Pfister. Learning to Prompt for Continual Learning. CVPR, March 2022.
- [54] Zhonghua Wu, Xiangxi Shi, Guosheng Lin, and Jianfei Cai. Learning Meta-Class Memory for Few-Shot Semantic Segmentation. In *ICCV*, pages 517–526, 2021.
- [55] Enze Xie, Wenhai Wang, Zhiding Yu, Anima Anandkumar, Jose M. Alvarez, and Ping Luo. Seg-Former: Simple and Efficient Design for Semantic Segmentation with Transformers. *NeurIPS 2021* arXiv:2105.15203 [cs], June 2021.
- [56] Guo-Sen Xie, Jie Liu, Huan Xiong, and Ling Shao. Scale-Aware Graph Neural Network for Few-Shot Semantic Segmentation. In CVPR, pages 5475–5484, 2021.
- [57] Guo-Sen Xie, Huan Xiong, Jie Liu, Yazhou Yao, and Ling Shao. Few-Shot Semantic Segmentation With Cyclic Memory Network. In *ICCV*, pages 7293–7302, 2021.
- [58] Boyu Yang, Chang Liu, Bohao Li, Jianbin Jiao, and Qixiang Ye. Prototype Mixture Models for Few-Shot Semantic Segmentation. In Andrea Vedaldi, Horst Bischof, Thomas Brox, and Jan-Michael Frahm, editors, *ECCV*, volume 12353, pages 763–778. Springer International Publishing, Cham, 2020.
- [59] Lihe Yang, Wei Zhuo, Lei Qi, Yinghuan Shi, and Yang Gao. Mining Latent Classes for Few-Shot Segmentation. In *ICCV*, pages 8721–8730, 2021.
- [60] Xianghui Yang, Bairun Wang, Kaige Chen, Xinchi Zhou, Shuai Yi, Wanli Ouyang, and Luping Zhou. BriNet: Towards Bridging the Intra-class and Inter-class Gaps in One-Shot Segmentation. arXiv:2008.06226 [cs], August 2020.
- [61] Yuwei Yang, Fanman Meng, Hongliang Li, Qingbo Wu, Xiaolong Xu, and Shuai Chen. A New Local Transformation Module for Few-shot Segmentation. *arXiv:1910.05886 [cs]*, November 2019.
- [62] Zongxin Yang, Yunchao Wei, and Yi Yang. Associating Objects with Transformers for Video Object Segmentation. In *NeurIPS*, 2021.
- [63] Bingfeng Zhang, Jimin Xiao, and Terry Qin. Self-Guided and Cross-Guided Learning for Few-Shot Segmentation. In CVPR, pages 8312–8321, 2021.
- [64] Chi Zhang, Guosheng Lin, Fayao Liu, Jiushuang Guo, Qingyao Wu, and Rui Yao. Pyramid graph networks with connection attentions for region-based one-shot semantic segmentation. In *The IEEE International Conference on Computer Vision (ICCV)*, October 2019.
- [65] Chi Zhang, Guosheng Lin, Fayao Liu, Rui Yao, and Chunhua Shen. CANet: Class-agnostic segmentation networks with iterative refinement and attentive few-shot learning. In *The IEEE Conference on Computer Vision and Pattern Recognition (CVPR)*, June 2019.
- [66] Gengwei Zhang, Guoliang Kang, Yi Yang, and Yunchao Wei. Few-shot segmentation via cycle-consistent transformer. *NeruIPS*, 34, 2021.
- [67] Jian-Wei Zhang, Lei Lv, Yawei Luo, Hao-Zhe Feng, Yi Yang, and Wei Chen. Prior-Enhanced Few-Shot Segmentation with Meta-Prototypes. *arXiv:2106.00572 [cs]*, June 2021.
- [68] X. Zhang, Y. Wei, Y. Yang, and T. S. Huang. SG-One: Similarity Guidance Network for One-Shot Semantic Segmentation. *IEEE Transactions on Cybernetics*, 50(9):3855–3865, September 2020.
- [69] Yinan Zhao, Brian Price, Scott Cohen, and Danna Gurari. Objectness-Aware One-Shot Semantic Segmentation. arXiv:2004.02945 [cs], April 2020.

Checklist

- 1. For all authors...
 - (a) Do the main claims made in the abstract and introduction accurately reflect the paper's contributions and scope? [Yes]
 - (b) Did you describe the limitations of your work? [Yes] See Section 5 and supplementary.
 - (c) Did you discuss any potential negative societal impacts of your work? [Yes] See Section 5.

- (d) Have you read the ethics review guidelines and ensured that your paper conforms to them? [Yes]
- 2. If you are including theoretical results...
 - (a) Did you state the full set of assumptions of all theoretical results? [N/A]
 - (b) Did you include complete proofs of all theoretical results? [N/A]
- 3. If you ran experiments...
 - (a) Did you include the code, data, and instructions needed to reproduce the main experimental results (either in the supplemental material or as a URL)? [Yes] See the supplementary.
 - (b) Did you specify all the training details (e.g., data splits, hyperparameters, how they were chosen)? [Yes] See Section 4.1 and Section 4.3.
 - (c) Did you report error bars (e.g., with respect to the random seed after running experiments multiple times)? [Yes] See the supplementary.
 - (d) Did you include the total amount of compute and the type of resources used (e.g., type of GPUs, internal cluster, or cloud provider)? [Yes] See Section 4.1.
- 4. If you are using existing assets (e.g., code, data, models) or curating/releasing new assets...
 - (a) If your work uses existing assets, did you cite the creators? [Yes] See Section 4.1.
 - (b) Did you mention the license of the assets? [Yes] See the supplementary.
 - (c) Did you include any new assets either in the supplemental material or as a URL? [N/A]
 - (d) Did you discuss whether and how consent was obtained from people whose data you're using/curating? [N/A]
 - (e) Did you discuss whether the data you are using/curating contains personally identifiable information or offensive content? [Yes] See the supplementary.
- 5. If you used crowdsourcing or conducted research with human subjects...
 - (a) Did you include the full text of instructions given to participants and screenshots, if applicable? [N/A]
 - (b) Did you describe any potential participant risks, with links to Institutional Review Board (IRB) approvals, if applicable? [N/A]
 - (c) Did you include the estimated hourly wage paid to participants and the total amount spent on participant compensation? [N/A]

A A Detailed Revisit to Vision Transformer

Vision transformer (ViT) [10] derived from Transformer [50] is designed for computer vision tasks. It consists of an embedding module, a sequence of stacked transformer blocks, and an MLP head. Specifically, given an RGB image *I*, ViT first crops and reshapes it into a series of image patches $\{\mathbf{a}_p \in \mathbb{R}^{3 \times P \times P}\}_{p=1}^{N}$ (*P* is the patch size), and then projects them into *C*-dimensional embeddings:

$$\mathbf{x}_p = \mathtt{Embed}(\mathbf{a}_p), \qquad p = 1, 2, \dots, N. \tag{10}$$

We denote the collection of embeddings as $\mathbf{X} = {\{\mathbf{x}_p\}_{p=1}^N}$.

In each transformer block B_l , the layer inputs are processed by a Multiheaded Self-Attention (MSA) module and a multilayer perceptron (MLP) module with extra residual connections. More concretely, given a sequence of input tokens $\mathbf{X} \in \mathbb{R}^{N \times C}$, a self-attention layer corresponds to three matrices: queries $\mathbf{Q} = \mathbf{X}\mathbf{W}^Q$, keys $\mathbf{K} = \mathbf{X}\mathbf{W}^K$ and values $\mathbf{V} = \mathbf{X}\mathbf{W}^V$, where \mathbf{W}^Q , $\mathbf{W}^K \in \mathbb{R}^{C \times d_k}$, and $\mathbf{W}^V \in \mathbb{R}^{C \times d_v}$ are projection weights. With \mathbf{Q} , \mathbf{K} and \mathbf{V} , self-attention can be formulated as follows:

Attention(
$$\mathbf{Q}, \mathbf{K}, \mathbf{V}$$
) = Softmax($\frac{\mathbf{Q}\mathbf{K}^{\top}}{\sqrt{d_k}}$) \mathbf{V} . (11)

MSA is constructed based on Attention by split the channels of \mathbf{Q} , \mathbf{K} and \mathbf{V} into h groups with each group a part of queries, keys, and values \mathbf{Q}_i , $\mathbf{K}_i \in \mathbb{R}^{N \times \frac{d_k}{h}}$, $\mathbf{V}_i \in \mathbb{R}^{N \times \frac{d_v}{h}}$. Therefore, MSA concatenates the attentions results of each group by:

$$MSA(\mathbf{Q}, \mathbf{K}, \mathbf{V}) = [head_1, head_2, \cdots, head_h] \mathbf{W}^O,$$
(12)

where head_i = Attention($\mathbf{Q}_i, \mathbf{K}_i, \mathbf{V}_i$), and $[\cdot, \cdot]$ is the concatenate operation. $\mathbf{W}^O \in \mathbb{R}^{d_v \times C}$ is the projection weights for layer outputs.

With the MSA module and MLP module (a two-layer MLP), the ViT can be formulated as:

$$\mathbf{X}_0 = [\mathbf{x}_{cls}, \mathbf{X}_{img}] + \mathbf{E}_{pos},\tag{13}$$

$$\mathbf{X}_{l}' = \mathrm{MSA}(\mathrm{LN}(\mathbf{X}_{l-1})) + \mathbf{X}_{l-1}, \qquad l = 1, 2, \dots, L, \tag{14}$$

$$\mathbf{X}_{l} = \mathsf{MLP}(\mathsf{LN}(\mathbf{X}_{l}')) + \mathbf{X}_{l}', \qquad l = 1, 2, \dots, L,$$
(15)

$$\mathbf{y} = \mathsf{MLP}_{\mathsf{Head}}(\mathsf{LN}(\mathbf{X}_{L}^{0})), \tag{16}$$

where $\mathbf{E}_{pos} \in \mathbb{R}^{(N+1)\times C}$ is the position embedding and LN is the layer normalization [2]. MLP_Head is a linear classifier and \mathbf{X}_{L}^{0} is the deep state of the class token \mathbf{x}_{cls} . We note that Eqn. (14) and Eqn. (15) comprise the transformer block B_{l} .

B Details for Prompt Generation

As illustrated in Section 3.3.2 in the manuscript, we generate a set of prompts from each support image, including a foreground prompt and multiple local background prompts. Generating these local background prompts requires partitioning the background into several local parts. Moreover, we use an augmentation method and derive multiple prompt tokens from each generated prompt. The augmented prompt tokens are then concatenated with the patch tokens and are fed into the transformer blocks. Here we provide some important details for the prompt generation procedure in the proposed FPTrans, *i.e.*, the Voronoi-Based Background partition, and the prompt augmentation.

B.1 Voronoi-Based Background Partition

FPTrans adopts a Voronoi-based method [1] to partition the background into multiple regions. The partition method consists of three steps:

Step 1: We collect all the background positions into a position set $\mathcal{B} = \{t = (i, j) | Y_{s,t} = 0, i = 1, 2, ..., W, j = 1, 2, ..., H\}$, where Y_s is the support mask, and H and W are the height and width, respectively. An empty point list \mathcal{T} is initialized.

Step 2: We select S dispersed points from the position set \mathcal{B} . Specifically, a seed t_1 is first randomly sampled from \mathcal{B} and appended into \mathcal{T} . Then, we select from \mathcal{B} the next seed point t_2 satisfying:

$$t_{2} = \arg\max_{t \in \mathcal{B}} \min_{t' \in \mathcal{T}} ||t - t'||_{2}^{2},$$
(17)

which is the farthest point to all the points in \mathcal{T} . t_2 is appended into \mathcal{T} . Repeating Eqn. (17), we can finally select S points dispersed in the background.

Step 3: Given these S dispersed points $\mathcal{T} = \{t_1, t_2, \dots, t_S\}$ as the seeds, we assign the neighboring pixels of each seed into the same part according to the Voronoi diagram and correspondingly derive S local parts. Concretely, for each background pixel $t \in \mathcal{B}$, we assign a label m_t as follows:

$$m_t = \arg\min_{n \in \{1, 2, \dots, S\}} \|t - t_n\|_2^2.$$
(18)

Therefore, the background is divided into S regions formulated as $\mathcal{B}_n = \{t \in \mathcal{B} | m_t = n\}, n = 1, 2, ..., S$. The point sets \mathcal{B}_n are further transferred into binary masks as $B_n = \{0, 1\}^{H \times W}$ for the subsequent masked average pooling as stated in the Section 3.3.2 of the main manuscript.

B.2 Prompt Augmentation

With the downsampled support foreground mask \tilde{Y}_s and background partitions B_n , n = 1, 2, ..., S, we calculate the foreground and multiple background mean features by masked average pooling:

$$\mathbf{u}_{f}^{*} = \frac{1}{|\tilde{Y}_{s}|} \sum_{i=1}^{H \times W} \mathbf{F}_{s,i}^{*} \tilde{Y}_{s,i}, \quad \mathbf{u}_{n}^{*} = \frac{1}{|B_{n}|} \sum_{i=1}^{H \times W} \mathbf{F}_{s,i}^{*} B_{s,i}, \quad n = 1, 2, \dots, S,$$
(19)

where \mathbf{F}_s^* is the support features extracted by a pretrained ViT. Inspired by the multiple-object tracking within a single framework [62], in which different objects are represented by various identifications (*i.e.*, learnable vectors) for simultaneously tracking, we add extra learnable tokens to the mean features for more discriminative prompts. Specifically, we first expand *C*-dimensional mean features (\mathbf{u}_f and \mathbf{u}_n) into a corresponding token $\mathcal{E}(\mathbf{u}_f), \mathcal{E}(\mathbf{u}_n) \in \mathbb{R}^{G \times C}$ (by repeating each mean feature *G* times). Then, a group of learnable tokens is added to obtain the final prompts:

$$\mathbf{p}_f = \mathcal{E}(\mathbf{u}_f^*) + \mathbf{z}_f, \quad \mathbf{p}_n = \mathcal{E}(\mathbf{u}_n^*) + \mathbf{z}_n, \quad n = 1, 2, \dots, S.$$
(20)

We note that in different episodes, \mathbf{u}_f^* and \mathbf{u}_n^* represent diverse foreground and background classes, which implies that \mathbf{z}_f and \mathbf{z}_n should not be bound to specific classes. To this end, we initialize a learnable token pool $\mathcal{W} = {\mathbf{z} | \mathbf{z} \in \mathbb{R}^{G \times C}}$ with size $|\mathcal{W}| = D$. In each episode, S + 1 learnable tokens are randomly sampled ${\mathbf{z}_f, \mathbf{z}_1, \mathbf{z}_2, \dots, \mathbf{z}_S} \subset \mathcal{W}$ and used for constructing prompts using Eqn. (20). In this way, these tokens are optimized (by gradient back-propagation from foreground and background prompts) to be diverse from each other, which in turn enhances the discrimination of prompts.

C Details for K-Shot Setting

FPTrans can be naturally extended to the K-shot setting when K > 1.

Specifically, for the **prompt generation** (the process of **feature-based proxy extraction** is similar), we calculate a foreground mean feature and S background mean features for each support sample by:

$$\mathbf{u}_{f}^{(k)} = \frac{1}{|\tilde{Y}_{s}^{(k)}|} \sum_{i=1}^{HW} \mathbf{F}_{s,i}^{(k)} \tilde{Y}_{s,i}^{(k)}, \quad k = 1, \dots, K$$
(21)

$$\mathbf{u}_{n}^{(k)} = \frac{1}{|B_{n}^{(k)}|} \sum_{i=1}^{HW} \mathbf{F}_{s,i}^{(k)} B_{n,i}^{(k)}, \quad k = 1, \dots, K, \quad n = 1, \dots, S,$$
(22)

where $\mathbf{F}_{s}^{(k)}$ is the support feature, $\tilde{Y}_{s}^{(k)} \in \{0,1\}^{H \times W}$ is the down-sampled foreground mask, and $\{B_{n}^{(k)}\}_{n=1}^{S}$ are background partitions. The final foreground mean feature (or proxy) is calculated by taking the average on $\{\mathbf{u}_{f}^{(k)}\}_{k=1}^{K}$ following prior methods [48, 66]:

$$\mathbf{u}_f = \frac{1}{K} \sum_{k=1}^K \mathbf{u}_f^{(k)}.$$
(23)

The $K \times S$ background mean features (or proxies) are kept because the backgrounds among support images are also likely to be inhomogeneous, which gives \mathbf{u}_n , $n = 1, 2, \dots, KS$.

For the **feature extraction**, K support samples are individually processed and the prompt synchronization is applied to the K + 1 prompts, which is formulated by:

$$[\mathbf{X}_q^l, \mathbf{P}_q^l] = B_l([\mathbf{X}_q^{l-1}, \mathbf{P}^{l-1}]),$$
(24)

$$[\mathbf{X}_{s}^{l,(k)}, \mathbf{P}_{s}^{l,(k)}] = B_{l}([\mathbf{X}_{s}^{l-1,(k)}, \mathbf{P}^{l-1}]), \quad k = 1, 2, \dots, K$$
(25)

$$\mathbf{P}^{l} = \frac{1}{K+1} \left(\mathbf{P}_{q}^{l} + \sum_{k=1}^{K} \mathbf{P}_{s}^{l,(k)} \right),$$
(26)

where $l = 1, 2, \dots, L$ enumerates all the transformer blocks.

D Detailed Experimeantal Settings

D.1 Datasets

PASCAL-5ⁱ is built from PASCAL VOC 2012 [11] (See the website for details.) and SBD [16](See the website for details.). We make the dataset splits following [48], as shown in Table 7.

Table 7: Detailed splits of PASCAL- 5^i

Split	Test classes
PASCAL-50	aeroplane, bicycle, bird, boat, bottle
PASCAL-5 ¹	bus, car, cat, chair, cow
PASCAL-5 ²	diningtable, dog, horse, motorbike, person
PASCAL-5 ³	potted plant, sheep, sofa, train, tv/monitor

 $COCO-20^i$ is built from COCO 2014 [31] (Licenses of all the images are contained in the annotation file. See the website for details.). We make the dataset splits following [48], as shown in Table 8.

Split	Test classes
COCO-20 ⁰	Person, Airplane, Boat, Park meter, Dog, Elephant, Backpack, Suitcase, Sports ball, Skateboard, W. glass, Spoon, Sandwich, Hot dog, Chair, D. table, Mouse, Microwave, Fridge, Scissors
COCO-20 ¹	Bicycle, Bus, T.light, Bench, Horse, Bear, Umbrella, Frisbee, Kite, Surfboard, Cup, Bowl, Orange, Pizza, Couch, Toilet, Remote, Oven, Book, Teddy
COCO-20 ²	Car, Train, Fire H., Bird, Sheep, Zebra, Handbag, Skis, B. bat, T. racket, Fork, Banana, Broccoli, Donut, P. plant, TV, Keyboard, Toaster, Clock, Hairdrier
COCO-20 ³	Motorcycle, Truck, Stop, Cat, Cow, Giraffe, Tie, Snowboard, B. glove, Bottle, Knife, Apple, Carrot, Cake, Bed, Laptop, Cellphone, Sink, Vase, Toothbrush

Table 8:	Detailed splits	s of COCO- 20^i

COCO-20^{*i*} \rightarrow **PASCAL-5**^{*i*} For the domain shift setting, we make the dataset splits following [3], as shown in Table 9.

The construction method of PASCAL- 5^i and COCO- 20^i follows previous work [48]. We do not find personally identifiable information or offensive content in the two datasets.

Table 9: Detailed splits of COCO- $20^i \rightarrow PASCAL-5^i$

Split	PASCAL-5 ^{<i>i</i>} Test classes
COCO-20 ⁰	Airplane, Boat, Chair, D. table, Dog, Person
COCO-20 ¹	Horse, Sofa, Bicycle, Bus
COCO-20 ²	Bird, Car, P.plant, Sheep, Train, TV
COCO-20 ³	Bottle, Cat, Cow, Motorcycle

D.2 Implementation Details

We implement FPTrans on vision transformer backbones (*i.e.*, ViT [10], DeiT [49]) and a proxy-based classification head. Our experiments are based on ViT-B/16 and DeiT-B/16 (both are pretrained on ImageNet-1K [7] with size 224 and finetuned with size 384). We also report the results of two smaller variants, DeiT-S/16 and DeiT-T/16 (pretrained with size 224) in Fig. 4. To enlarge the size of feature maps, we append a residual upsampling layer after the backbone in the baseline and FPTrans. Specifically, given the output of the final transformer block, we reshape it back to 2D feature maps $\mathbf{X}_L \in \mathbb{R}^{C \times H \times W}$, and upsample the feature maps by:

$$\mathbf{X}_{L}' = \operatorname{Resize}(\mathbf{X}_{L}) + g(\mathbf{X}_{L}), \tag{27}$$

where Resize is a linear interpolation operation, and $g(\cdot)$ is a bottleneck layer implemented by "Conv-ReLU-DeConv-ReLU-Conv", where "Conv" is the 1×1 convolutional layer and "DeConv" is the 2×2 deconvolutional layer. The hidden channels are set as 256 by default. We observe that a strong pairwise loss (*i.e.*, a large λ) leads to over-penalization. Therefore, we experimentally set λ to 2e-2 for PASCAL-5^{*i*} and smaller 1e-4 for a larger dataset COCO-20^{*i*}.

D.3 Algorithm

The pseudo-code of FPTrans is presented as below. The PyTorch [41] and PaddlePaddle² implementation will be publicly available.

E More Experimental Results

E.1 Detailed Main Results

See Table 13 and Table 14.

E.2 Ablation Studies

Ablations on the transformer blocks. Previous methods [52, 65, 48] use mid-level features because high-level features are prone to lack of details. We inspect different feature levels on various transformer backbones as shown in Fig. 4. We observe that FPTrans prefers mid-level features to top-level features, which is consistent with that of CNN-based methods [65, 48]. For example, ViT-B/16 achieves the best results with 10 transformer blocks, while the three DeiT variants (DeiT-B/16, DeiT-S/16, and DeiT-T/16) achieve the best results with 11 blocks. Moreover, The smaller DeiT-S/16 backbone even outperforms the ViT-B/16 backbone, and the smallest DeiT-T/16 backbone with 11 blocks achieves 59.70% mIoU on par with some ResNet-101 methods, *e.g.*, RePRI [3] (59.4%) and PFENet (60.1%). For COCO- 20^i , we find that DeiT-B/16 with 12 transformer blocks gives the best performance.

Ablations on prompt augmentation. The ablation studies of prompts are listed in Table 10. From the results in the table, we have two observations.

• #2 (using only the learnable prompts) and #3 (using only the extracted prompts) actually decreases and increases the accuracy over #1 (baseline), respectively.

²https://github.com/PaddlePaddle/Paddle

Algorithm 1 Algorithm of FPTrans (Single training step, 1-shot setting)

Require: A training episodes (I_s, Y_s, I_q, Y_q) 1: $\{\mathbf{a}_{q,p}\}_{p=1}^{N}, \{\mathbf{a}_{s,p}\}_{p=1}^{N} \leftarrow I_{q}, I_{s}$ ▷ Reshape images into image patches 2: $\mathbf{X}_q \leftarrow \text{Embed}(\{\mathbf{a}_{q,p}\}_{p=1}^N), \mathbf{X}_s \leftarrow \text{Embed}(\{\mathbf{a}_{s,p}\}_{p=1}^N) \Rightarrow \text{Project image patches into embedding}$ 3: $[\mathbf{x}_{cls}, \mathbf{X}_q] \leftarrow \mathbf{X}_q, [\mathbf{x}_{cls}, \mathbf{X}_s] \leftarrow \mathbf{X}_s \Rightarrow \text{Concatenate the class token}$ 4: $[\mathbf{x}_0, \mathbf{X}_q^0] \leftarrow [\mathbf{x}_{cls}, \mathbf{X}_q] + \mathbf{E}_{pos}, [\mathbf{x}^0, \mathbf{X}_s^0] \leftarrow [\mathbf{x}_{cls}, \mathbf{X}_s] + \mathbf{E}_{pos} \Rightarrow \text{Add the positional embedding}$ 5: $\mathbf{P}^0 \leftarrow \mathsf{PROMPTGENERATION}([\mathbf{x}_{cls}, \mathbf{X}_s])$ ▷ Prompt generation 6: l = 1 $\begin{aligned} & \mathbf{x}_{q}^{l}, \mathbf{X}_{q}^{l}, \mathbf{P}_{q}^{l} \} \leftarrow B_{l}([\mathbf{x}^{l-1}, \mathbf{X}_{q}^{l-1}, \mathbf{P}^{l-1}]) \\ & [\mathbf{x}_{q}^{l}, \mathbf{X}_{q}^{l}, \mathbf{P}_{s}^{l}] \leftarrow B_{l}([\mathbf{x}^{l-1}, \mathbf{X}_{s}^{l-1}, \mathbf{P}^{l-1}]) \\ & [\mathbf{x}_{s}^{l}, \mathbf{X}_{s}^{l}, \mathbf{P}_{s}^{l}] \leftarrow B_{l}([\mathbf{x}^{l-1}, \mathbf{X}_{s}^{l-1}, \mathbf{P}^{l-1}]) \\ & \mathbf{x}^{l} \leftarrow (\mathbf{x}_{q}^{l} + \mathbf{x}_{s}^{l})/2 \\ & \mathbf{P}^{l} \leftarrow (\mathbf{P}_{q}^{l} + \mathbf{P}_{s}^{l})/2 \\ & l \leftarrow l+1 \end{aligned}$ 7: while $l \leq L$ do 8: 9: 10: 11: 12: 13: end while 14: $\mathbf{F}_q \leftarrow \texttt{Resize}(\mathbf{X}_q^L) + g(\mathbf{X}_q^L), \mathbf{F}_s \leftarrow \texttt{Resize}(\mathbf{X}_s^L) + g(\mathbf{X}_s^L) \qquad \triangleright \text{ Upsample features}$ 15: $[\mathbf{p}_f^L, \{\mathbf{p}_n^L\}_{n=1}^S] \leftarrow \mathbf{P}^L + g(\mathbf{P}^L) \qquad \triangleright \text{ Project prompt states into the feature space}$ 16: $\mathbf{u} := [\mathbf{u}_f, {\{\mathbf{u}_n\}_{n=1}^S}] \leftarrow \text{PROXYGENERATION}(\mathbf{F}_s, Y_s) \quad \triangleright \text{ Feature-based proxy generation}$ 17: $\mathbf{v} := [\mathbf{v}_f, {\{\mathbf{v}_n\}_{n=1}^S}] \leftarrow [\frac{1}{G} \sum_{j=1}^G \mathbf{p}_{f,j}^L, {\{\frac{1}{G} \sum_{j=1}^G \mathbf{p}_{n,j}^L\}_{n=1}^S}] \triangleright \text{Prompt-based proxy generation}$ 18: $\mathcal{P}(\mathbf{F}_{q,i}, \mathbf{u}) \leftarrow \frac{\exp(\sin(\mathbf{F}_{q,i}, \mathbf{u}_f)/\tau)}{\exp(\sin(\mathbf{F}_{q,i}, \mathbf{u}_f)/\tau) + \max_n(\exp(\sin(\mathbf{F}_{q,i}, \mathbf{u}_n/\tau)))}$ ▷ Compute probability 19: $\mathcal{L}_{ce} \leftarrow -\sum_{i=1}^{H \times W} (Y_{q,i} \log \mathcal{P}(\mathbf{F}_{q,i}, \mathbf{u}) + (1 - Y_{q,i}) \log(1 - \mathcal{P}(\mathbf{F}_{q,i}, \mathbf{u})))$ \triangleright Feature-proxy based classification loss 20: $\mathcal{L}'_{ce} \leftarrow -\sum_{i=1}^{H \times W} (Y_{q,i} \log \mathcal{P}(\mathbf{F}_{q,i}, \mathbf{v}) + (1 - Y_{q,i}) \log(1 - \mathcal{P}(\mathbf{F}_{q,i}, \mathbf{v})))$ \triangleright Prompt-proxy based Classification loss 21: $\mathcal{L}_{pair} = \frac{1}{Z} \sum_{(Y_{q,i}+Y_{s,j})>1} \text{BCE}(\sigma(\text{sim}(\mathbf{F}_{q,i}, \mathbf{F}_{s,j})/\tau), \mathbf{1}[Y_{q,i} = Y_{s,j}]),$ ▷ Pairwise loss 22: $\mathcal{L} \leftarrow \mathcal{L}_{ce} + \mathcal{L}_{ce}' + \lambda \mathcal{L}_{pair}$

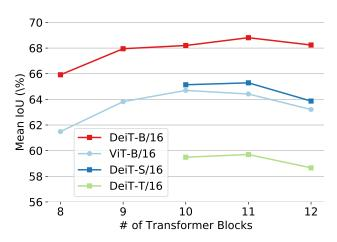


Figure 4: Results with different levels of feature and various backbones on the 1-shot setting. Experiments are conducted on PASCAL- 5^{i} .

• Comparing #4 against #3, we observe that adding the learnable prompts brings further improvement.

Therefore, in our manuscript, we consider the learnable prompts as a prompt augmentation approach (which should not be used alone).

Table 10: Ablation studies of the prompting strategy. "Extracted prompts" indicate the foreground and background mean vectors extracted in the prompt generation step. "Learned prompts" indicate the extra added learnable vectors. We conduct experiments with ViT-B/16 on the 1-shot setting.

#	Extracted prompts	Learnable prompts	PASCAL-5 ⁱ	$COCO-20^i$
1			64.0	40.3
2		\checkmark	63.5	39.2
3	\checkmark		64.3	41.4
4	\checkmark	\checkmark	64.7	42.0

Ablations on the pairwise loss. We recall that the pairwise loss for training FPTrans does NOT pull close background features. The motivation for this design is that we consider the background is not homogeneous. We conduct experiments to show that enforcing within-class compactness on background features actually compromises FPTrans, as shown in Table 11. It is observed that adding the pulling-close to the background features decreases the segmentation accuracy (-0.7% IoU with 50% background pairs, and -0.9% mIoU with all the background pairs).

Table 11: Results of using the background-background pairs in the pairwise loss. We conduct experiments with ViT-B/16 on the 1-shot setting, and report results on PASCAL- 5^{i} .

Using background-background pairs (percent)	Mean IoU
100%	63.8
50%	64.0
0%	64.7

E.3 Qualitative Results

As presented in Fig. 5, we display some qualitative comparisons of FPTrans with the baseline and two previous methods PFENet [48] and BAM [27].

F Analysis on Computational Cost

Although FPTrans achieves promising results with a simple framework, it relies on a pretrained model for generating prompts, which consumes extra computational resources. However, the computational cost for generating the prompts is comparable compared with previous methods.

We add the comparison of the parameter size and FLOPs in Table 12. For a fair comparison, we fix the input size as 480×480 . We observe that the proposed **FPTrans is actually relatively efficient**, considering its superiority in FSS accuracy. For example, FPTrans with the DeiT-S/16 backbone has 41 Mb parameters and only 80.7 GFLOPs. It is faster than all the competing CNN methods and yet achieves competitive accuracy. Moreover, FPTrans with DeiT-B/16 backbone is superior to the SOTA method BAM w.r.t. both the accuracy (mIoU) and speed (FLOPs).

Moreover, the computational cost for generating the prompts has the potential to be reduced, because we find that FPTrans is robust to the model for extracting the prompts to some extent. Specifically, when replacing the pretrained ViT with the trained backbone of FPTrans (on PASCAL- 5^i), the generated prompts can still produce almost the same results. In this way, we only need to save a copy of FPTrans, instead of saving both the pretrained ViT and FPTrans for inference. In future works, we will seek more lightweight prompt-generating models to further reduce the computational cost. Since FPTrans only consists of a transformer backbone and a linear classification head, the quantitative computational cost of FPTrans can be directly referred to as vision transformer [10, 49].

Backbone	Method	Params (M)	GFLOPs	Mean-IoU (%)
	PFENet [48]	34	231.2	60.8
ResNet-50	CyCTR [66]	37	244.7	64.2
Resinet-30	HSNet [38]	28	95.9	64.0
	BAM [27]	52	302.2	67.8
	PFENet [48]	53	367.9	60.1
ResNet-101	CyCTR [66]	59	381.1	64.3
Resilet-101	HSNet [38]	47	145.0	66.2
	BAM*	71	438.9	67.5
ViT-B/16		145	247.2	64.7
DeiT-T/16	FPTrans	11	26.7	59.7
DeiT-S/16	FF ITANS	41	80.7	65.3
DeiT-B/16		159	271.8	68.8

Table 12: Comparison of FPTrans with SOTA methods on the number of parameters and computation cost. * denotes that the mean IoU is from our experiments.




Figure 5: Qualitative comparisons of FPTrans with the baseline and previous methods, PFENet [48] and BAM [27].

s under	
m seeds	
tion averaged on three random seed	
aged on thre	
iveraged	
d deviation averag	
(%) and standa	
U (%)	
mean Ic	
port the	
. We rel	
PASCAL-5 ⁱ	
s on PAS	
nethod	
the-art r	
state-of-	
parison with sta	tings.
mparisc	shot set
13: Co	and 5-
Table	1-shot

Backhone Method	Method			1-shot					5-shot		
		SO	S1	S2	S3	Mean	SO	S1	S2	S3	Mean
	RPMM [58]	55.2	6.99	52.6	50.7	56.3	56.3	67.3	54.5	51.0	57.3
	PPNet [35]	47.8	58.8	53.8	45.6	51.5	58.4	67.8	64.9	56.7	62.0
0 <i>3</i> -	PFENet [48]	61.7	69.5	55.4	56.3	60.8	63.1	70.7	55.8	57.9	61.9
NC-SAN	CyCTR [66]	67.8	72.8	58.0	58.0	64.2	71.1	73.2	60.5	57.5	65.6
	HSNet [38]	64.3	70.7	60.3	60.5	64.0	70.3	73.2	67.4	67.1	69.5
	BAM [27]	69.0	73.6	67.6	61.1	67.8	70.6	75.1	70.8	67.2	70.9
	FWB [39]	51.3	64.5	56.7	52.2	56.2	54.9	67.4	62.2	55.3	59.9
	DAN [51]	54.7	68.6	57.8	51.6	58.2	57.9	69.0	60.1	54.9	60.5
Do: 101	RePRI [3]	59.6	68.6	62.2	47.2	59.4	66.2	71.4	67.0	57.7	65.6
NCS-101	PFENet [48]	60.5	69.4	54.4	55.9	60.1	62.8	70.4	54.9	57.6	61.4
	CyCTR [66]	69.3	72.7	56.5	58.6	64.3	73.5	74.0	58.6	60.2	66.6
	HSNet [38]	67.3	72.3	62.0	63.1	66.2	71.8	74.4	67.0	68.3	70.4
717 D/16	Baseline	62.9 ± 0.36	$69.1{\scriptstyle\pm0.06}$	62.2 ± 0.55	53.0 ± 0.30	$61.8{\scriptstyle\pm0.07}$	70.5 ± 1.09	76.0 ± 0.32	74.2 ± 0.46	65.5 ± 1.24	71.5 ± 0.77
01/0-11	FPTrans	$67.1 {\pm 0.47}$	69.8 ±0.03	65.6 ±0.14	56.4 ±0.75	64.7 ±0.29	73.5 ± 0.12	75.7 ± 0.04	77.4 ± 0.15	68.3 ± 0.19	73.7 ± 0.08
Do:T D/16	Baseline	68.2 ± 0.34	$69.4_{\pm0.38}$	$61.7_{\pm 1.06}$	$60.5 {\pm 0.66}$	$64.9_{\pm0.11}$	$75.3 {\pm} 0.19$	$78.1 {\pm} 0.12$	$76.1{\scriptstyle\pm0.55}$	$73.7 {\pm} 0.76$	75.8 ± 0.11
D01/G-112/10	FPTrans	72.3 ± 0.49	70.6 ± 0.34	68.3 ± 0.47	64.1 +0.49	68.8+0 33	76.7±0 36	70.0 ± 0.02	81 0±0 so	75 1±0 31	78 0+0 14

Backhone Method	Method			1-shot					5-shot		
		SO	S1	S2	S3	Mean	SO	S1	S2	S3	Mean
	RePRI [3]	32.0	38.7	32.7	33.1	34.1	39.3	45.4	39.7	41.8	41.6
Res-50	HSNet [38]	36.3	43.1	38.7	38.7	39.2	43.3	51.3	48.2	45.0	46.9
	BAM [53]	43.4	50.6	47.5	43.4	46.2	49.3	54.2	51.6	49.6	51.2
	DAN [51]		I	I	I	24.4	I	I	I		29.6
Res-101	PFENet [48]	34.3	33.0	32.3	30.1	32.4	38.5	38.6	38.2	34.3	37.4
	HSNet [38]	37.2	44.1	42.4	41.3	41.2	45.9	53.0	51.8	47.1	49.5
711 D 11 6	Baseline	37.3 ± 0.31	39.6 ± 0.20	41.5 ± 0.30	35.3 ± 0.35	$38.4 {\pm 0.15}$	$48.2{\scriptstyle\pm0.36}$	53.5 ± 0.16	$52.9_{\pm 0.16}$	$48.8{\scriptstyle\pm0.15}$	50.8 ± 0.20
01/0-11	FPTrans	$39.7_{\pm 0.24}$	$44.1_{\pm0.17}$	44.4 ±0.23	$39.7_{\pm0.30}$	42.0 ± 0.06	$49.9_{\pm 0.29}$	56.5 ±0.05	55.4 ±0.08	53.2 ± 0.34	53.8 ± 0.13
Do:T D/16	Baseline	$41.8{\pm}0.55$	$45.4 {\pm} 0.75$	$48.8{\scriptstyle\pm0.19}$	$40.3 {\pm} 0.58$	44.1 ± 0.47	53.9 ± 0.53	$60.1{\scriptstyle\pm0.75}$	$58.9{\scriptstyle\pm0.55}$	54.4 ± 0.80	56.8 ± 0.64
DCII-D/10	FPTrans	$44.4_{\pm 0.27}$	$48.9_{\pm 0.37}$	$50.6_{\pm 0.16}$	$44.0_{\pm0.36}$	$47.0_{\pm 0.11}$	54.2 ± 0.36	62.5 ± 0.20	61.3 ± 0.20	57.6 ± 0.27	58.9 ± 0.06

under 1-shot	
andom seeds ı	
leviation averaged on three random seeds under 1-shot	,
deviation averaged or	
Ц	
t the mean IoU (%) and standa	
e repor	
s on COCO- 20^i . W	
he-art method	
with state-of-t	
I: Comparison	not settings.
Table 14	and $5-st$