# Self-supervised video pretraining yields human-aligned visual representations

Nikhil Parthasarathy<sup>†</sup> S. M. Ali Eslami João Carreira Olivier J. Hénaff Google DeepMind

# Abstract

Humans learn powerful representations of objects and scenes by observing how they evolve over time. Yet, outside of specific tasks that require explicit temporal understanding, static image pretraining remains the dominant paradigm for learning visual foundation models. We question this mismatch, and ask whether video pretraining can yield visual representations that bear the hallmarks of human perception: generalisation across tasks, robustness to perturbations, and consistency with human judgements. To that end we propose a novel procedure for curating videos, and develop a contrastive framework which learns from the complex transformations therein. This simple paradigm for distilling knowledge from videos, called VITO, yields general representations that far outperform prior video pretraining methods on image understanding tasks, and image pretraining methods on video understanding tasks. Moreover, VITO representations are significantly more robust to natural and synthetic deformations than image-, video-, and adversarially-trained ones. Finally, VITO's predictions are strongly aligned with human judgements, surpassing models that were specifically trained for that purpose. Together, these results suggest that video pretraining could be a simple way of learning unified, robust, and human-aligned representations of the visual world.

# 1 Introduction

With the explosion of recent AI breakthroughs, humans now interact with and depend on the outputs of these models at an unprecedented rate. It is therefore increasingly important that these models be aligned with human abilities, judgements, and preferences. In the context of computer vision systems, human alignment can be quantified with accurate generalization across a wide range of tasks [1–3], robustness to various input deformations [4], and consistency with human perceptual judgements [5]. While each of these challenges has been tackled separately, progress along one axis has often come at the expense of the others. For example, gains in robustness [6] or temporal understanding [7–9] have thus far come at the cost of spatial understanding, and scaling the model and dataset size, while improving task-generality and robustness [10, 11], can be detrimental for their consistency with human perception [11, 12].

In this work we question this trend, and ask whether improvements to all aspects of human alignment can be made with the appropriate pretraining methodology. Specifically, humans and animals have long been thought to learn from the dynamic evolution of natural scenes [13–15] and we hypothesize that artificial visual systems will be more aligned by appropriately leveraging natural video pretraining. In particular, while many current self-supervised methods [16–19] learn representations that are invariant to synthetic augmentations that capture important image priors such as scale-, color-, and translation-invariance, these represent a small part of the complex (and signal-rich) changes in pose, viewpoint, and motion that are captured from natural videos. Predicting the evolution of videos is also a natural means of learning intuitive physics and model-based reasoning [20–22].

<sup>&</sup>lt;sup>†</sup>Current affiliation: NYU Center for Neural Science, work done while interning at DeepMind.

Practically, we develop a self-supervised contrastive framework which learns to locate the most stable and distinctive elements in temporally displaced video frames, and maximizes their invariance. Secondly, we find the statistics of standard video datasets to have a detrimental effect on the quality of the resulting representations, as measured by their performance on canonical scene understanding tasks. We therefore introduce a simple, yet powerful video curation procedure—VideoNet—which aligns their class distribution with that of ImageNet, and which redresses the imbalance between image and video learning. In concert, this paradigm constitues a new methodology for distilling the knowledge of videos into visual representations: VITO.

VITO yields task-general representations that perform well across both spatial and temporal understanding tasks. Particularly, VITO shows large gains over prior video pretraining efforts in scene understanding tasks, while achieving similarly large performance gains over image pretraining on video understanding tasks. Furthermore, VITO significantly outperforms the default ImageNet pretraining as well as adversarial pretraining on image classification tasks subject to natural distribution shifts. Finally, we find that even without a significant expansion in model size, VITO is not only task-general and robust in performance, but also quantitatively captures multiple aspects of human perceptual judgements, surpassing models specifically trained for that purpose.

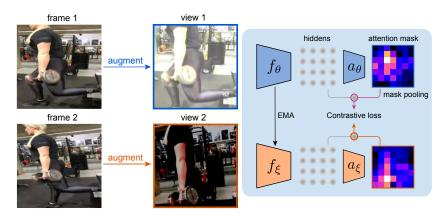
# 2 Related work

**Learning general visual representations from videos.** Many prior works have considered selfsupervised representation learning for capturing spatio-temporal invariances, beginning with methods that leveraged temporal coherence, optical flow, and object tracking [23–31]. More recently, many successful approaches have leveraged contrastive learning, masked autoencoding, and other selfsupervised pretext tasks to learn strong video representations [32–38]. However, most of these methods employ specialized video architectures and only transfer to video-based tasks such as action recognition and motion segmentation.

Yet natural motion-induced deformations are powerful learning signals that should allow for learning better *image* representations as well. Indeed, human infants can form complex understanding of objects and shape within months, specifically driven by their observations of how they move [39, 40]. Given this inspiration, some works have demonstrated that self-supervised contrastive learning in videos can lead to aspects of efficient human learning and robust recognition [41–43]. In computer vision, cycle-consistency [44, 45] and optical flow [46, 47] have been used to learn correspondences between temporally ordered image patches. The most similar works to ours utilize video-based contrastive learning [7–9] to improve performance on temporal understanding tasks, however they do so at the cost of spatial scene understanding.

**Robustness to distribution shifts.** As standard benchmarks have been progressively saturated [48], the community has turned to measuring robustness to adversarial attacks [49], corruptions [50], and out-of-distribution datasets [4, 51–53]. We focus on a subset of these benchmarks that are as "natural" as possible, to evaluate generalization with respect to shifts that are most likely to appear in the real world. While there have been many efforts to specifically encourage regularize models for these kinds of robustness [54–57], we instead investigate the complementary question of whether image and video pretraining differ in this respect.

**Human-aligned representations.** Most recent progress in achieving more behaviorally-matched representations has been by scaling existing approaches. Indeed, recent examples [10, 11, 58] show that as data and model sizes grow by orders of magnitude, generality and robustness of representations tend to emerge. Moreover some aspects of human perception such as an increased shape-bias and consistency with human perceptual behavior [11, 59] can be captured reasonably well by certain large models. However this scaling property tends to be brittle, with some large-scale models displaying significantly worse consistency with human perception [11, 12]. Additionally, more recent work on alignment has found that scaling and architecture are not as important for alignment on specific benchmarks, in comparison to the training dataset and objective function [60]. Therefore, while scaling may continue to lead to task-performance gains, it is unclear whether only scaling image-based pretraining will close the gap with general human behavior. We therefore explore the complementary and potentially synergistic question of whether video pretraining can improve the task-generality, robustness, and behavioral similarity of learned visual representations.



**Figure 1:** Learning to attend to related video content. Each augmented frame is encoded by the network f as a spatial array of hidden vectors. The attention module a takes as input features from one view and produces a mask that isolates features that are likely to be predictive of the other, temporally-displaced view. The attention-gated features are pooled accordingly, and both the feature extractor and attention module are trained to satisfy the contrastive objective. Subscripts  $\theta$  and  $\xi$  refer to online and target (EMA) networks respectively.

# 3 Method

We pretrain image representations using video datasets, then transfer them to a range of downstream tasks that test image, video, and robust understanding. We adopt the ResNet-50 architecture for our initial exploration, then validate our results with Swin transformers (see Sec. B.4).

## 3.1 Self-supervised pretraining

Our method for distilling videos into image representations, VITO, builds robust visual representations by learning to track stable and distinctive content in videos while they evolve over time.

**Natural video pipeline.** The key to our method is to distill the natural transformations present in videos into image-based representations. Given a video-clip, we sample frames according to a distribution  $\mathcal{T}$  and further transform each frame with image-based augmentations:

$$\boldsymbol{v}^1 \sim \mathcal{A}_1(\boldsymbol{x}_1) \qquad \boldsymbol{v}^2 \sim \mathcal{A}_2(\boldsymbol{x}_2) \qquad \boldsymbol{x}_1, \boldsymbol{x}_2 \sim \mathcal{T}(\{\boldsymbol{x}_t\}_{t=1,\dots,T})$$
(1)

where the distribution  $\mathcal{T}$  samples frames uniformly from a video clip of length T = 2.56s and the image transformations  $\mathcal{A}_l$  include random cropping, flipping, blurring, and point-wise color transformations [61], see appendices A.1 and B.2, and Figure B.3 for an ablation.

We note that video frames (or even uncurated image data) typically differ from the statistics of (object centered) ImageNet images, with more variable viewpoints and a larger field-of-view that can cover multiple objects in complex scenes. As a result, the aggressive random cropping from [61] (whose smallest crops cover only 8% of the original image) can result in "positive" pairs with very different semantic content (e.g. entirely different objects). We therefore suggest and empirically validate that larger crop sizes (e.g. increasing the minimum crop size to 40%) are beneficial when learning from real-world video frames (see Figure B.2).

**Multi-scale contrastive attention pooling.** Standard contrastive frameworks use global average pooling of hidden vectors to obtain a single representation of each view. It has been shown that using dense contrastive losses can lead to significant improvements [62–65], but these methods require establishing correspondences across views. Whereas correspondences can easily be obtained from static images, when temporal deformations are introduced they require some form of object or point tracking [46]. Furthermore, with the larger field-of-view of video frames, correspondence learning becomes an increasingly difficult task. In this work, we propose a more general, adaptive method for learning correspondences at multiple scales. Our method learns what features should be attended to in order to solve the contrastive learning problem across temporally displaced views.

As shown in Figure 1, given a view  $v^l$  the feature extractor outputs a spatial map of feature vectors  $h_{\theta}^{l,s} \in \mathcal{R}^{h \times w \times c}$  at a given scale *s*, where different scales correspond to the outputs of different blocks

of a ResNet for example. At each scale, we introduce a 2-layer attention MLP  $a_{\theta}^{s}$  which outputs a mask  $m^{l,s} = \operatorname{softmax}(a_{\theta}(h_{\theta}^{l,s}))$  that we use to spatially weight and pool hidden vectors:

$$\hat{\boldsymbol{h}}_{\theta}^{l,s} = \sum_{i,j} \boldsymbol{m}^{l,s}[i,j] \, \boldsymbol{h}_{\theta}^{l,s}[i,j] \tag{2}$$

which we we concatenate and transform with the two-layer MLP projector:  $\mathbf{z}_{\theta}^{l} = g_{\theta}(\hat{\mathbf{h}}_{\theta}^{l})$  where  $\hat{\mathbf{h}}_{\theta}^{l} = [\hat{\mathbf{h}}_{\theta}^{l,s}, s \in 1...S]$ . In our experiments, we find that for the canonical ResNet-50 architecture, attending over the outputs of the last two ResNet blocks (i.e. S = 2) is optimal given our evaluations. These hidden vectors are then transformed with a standard two-layer MLP  $g_{\theta}$ , yielding projections  $\mathbf{z}_{\theta}^{l} = g_{\theta}(\hat{\mathbf{h}}_{\theta}^{l})$ . We enforce invariance across views using the standard InfoNCE loss [66], encoding targets with slowly-varying *target* networks  $f_{\xi}$  and  $g_{\xi}$  that are exponential moving averages of the online network [61]

$$\mathcal{L}^{ij}(\theta;\xi) = -\log \frac{\exp(\boldsymbol{z}_{\theta}^{i} \cdot \boldsymbol{z}_{\xi}^{j})}{\exp(\boldsymbol{z}_{\theta}^{i} \cdot \boldsymbol{z}_{\xi}^{j}) + \sum_{n} \exp(\boldsymbol{z}_{\theta}^{i} \cdot \boldsymbol{z}_{\xi}^{n})}.$$
(3)

 $\{z_{\xi}^{n}\}_{n}$  are *negative* features computed from frames from other videos in the batch. The final, multi-view loss is evaluated for all pairs  $\mathcal{L}(\theta;\xi) = \sum_{i\neq j} \mathcal{L}^{ij}(\theta;\xi)$ .

# 3.2 Addressing dataset domain mismatch

We began investigating the potential for learning general representations from videos, using standard datasets including Kinetics, AudioSet, and YouTube-8M. However, Kinetics is quite small and is limited in scope to human actions. On the other-hand, AudioSet and YouTube-8M are noisy and have very imbalanced class distributions. Additionally, prior work has shown that even self-supervised methods are quite sensitive to the pretraining distribution [67]. Yet over the last decade, it has been shown that ImageNet can be used for learning image representations that transfer well to many downstream tasks. As a result, we hypothesized that collecting a minimally-curated video dataset matched to the rough properties of ImageNet would be beneficial for learning a more general visual model from videos.

To test of this hypothesis, we developed a data curation pipeline—*VideoNet*—to filter online videos such that our training data more closely matches the distribution of ImageNet categories. For each of the 1,000 ImageNet categories, we retrieved 5,000 video clips whose title included the category's name or a synonym. We then filtered these videos by applying an image classifier (pretrained ResNet50 on ImageNet) to verify that the videos contained the intended object category. We classified the first 100 frames of each video and discarded videos for which the query category was not equal to the ResNet's top-1 prediction for any of the frames. We also discarded videos of less than 10s in length.

While the VideoNet procedure is close in conceptualization to the method used to create the R2V2 dataset proposed by Gordon et al. [7], it differs in a few ways. First, we utilize full video clips that allow us to uniformly sample frames at any time point rather than the fixed sampling of frames that are 5s apart in R2V2. Second, by using the ImageNet classifier to filter videos, we can reduce mismatch with the ImageNet distribution that can arise from incorrect tagging and noisy labeling of online videos. This is verified by the fact that only 1.18M of the 5M retrieved videos met our filtering criteria. We also note that the use of classification-based filtering is just one method of curation. While we demonstrate in Sec. 4.3, that this curation does provide large benefits in the context of video pre-training compared with existing datasets, there is still great potential to make improvements by utilizing larger target datasets (such as ImageNet-22K) and utilizing alternative curation strategies such as the nearest-neighbor retrieval proposed by [10] in creating the LVD-142M image dataset.

# 4 Results

Humans are able to solve a range of visual tasks that require complex spatial and temporal reasoning, including generalizing to noisy or out-of-distribution (OOD) scenarios. Therefore, we first benchmark VITO against image and video pretrained models on a variety of tasks to demonstrate sufficient generality and robustness in task performance. We then assess whether VITO not only captures these task-based properties, but also displays strong quantitative alignment with human behavior.

#### 4.1 VITO generalizes across diverse visual tasks

We present in Table 1 the transfer performance of VITO compared to strong supervised and selfsupervised baselines on dense scene understanding (semantic segmentation and object detection), video understanding (video segmentation and action recognition), and out-of-distribution (OOD) object recognition. On every benchmark, VITO either outperforms or is competitive with the best baselines *for that specific task*.

		Scene Und	erstanding	ling Video Understanding		OOD Recognition	
Pretraining	Dataset	ADE20K (mIoU)	COCO (mAP)	DAVIS $(\mathcal{J}\&\mathcal{F}$ mean)	UCF101 (top-1)	IN-A (top-1)	IN-Vid (pm0/ pm10)
Random	-	27.9	39.0	-	-	-	-
Standard image p	retraining						
Supervised	ImageNet	33.5	44.2	66.1	83.4	2.2	67.7/52.4
BYOL [61]	ImageNet	38.8	43.7	66.6	85.6	-	-
MoCLR [68]	ImageNet	39.2	43.9	65.5	85.5	3.7	64.7/50.0
DINO [19]	ImageNet	39.0	44.3	65.3	85.4	5.0	65.2/52.0
Robust image pret	training						
Stylized-IN [56]	SIN+IN	-	-	-	83.3	2.0	68.4/51.7
L2-Robust [54]	ImageNet	-	-	-	83.7	2.1	65.2/51.6
Video pretraining							
VIVI [69]	YT8M	34.2	41.3	-	-	0.5	57.9/36.5
MMV-VA [70]	AS + HT	32.5	41.3	-	-	-	-
VINCE [7]	R2V2	35.7	42.4	66.1	-	-	-
VFS [8]	K400	31.4	41.6	67.8	-	-	-
CycleCon [9]	R2V2	35.6	42.8	-	82.8	0.4	50.4/30.1
VITO	VideoNet	<b>39.4</b>	44.0	68.2	87.4	5.4	70.6/57.2

**Table 1:** VITO representations generalize to a variety of tasks in both image and video modalities, surpassing models specialized for each task. For external models, we finetune publicly available checkpoints.

**Scene understanding.** We first note that VITO provides large gains over all prior video pretraining methods on scene understanding and robust object recognition. We further validate these comparisons on three additional benchmarks and find that VITO strongly outperforms the prior work across all 5 datasets (PASCAL/ADE20K/COCO/LVIS/IN-1K, see Table B.3). For example, VITO improves over VIVI [69] by 2-10%, highlighting the importance of data curation and our contrastive formulation. VITO improves over VINCE [7] by 1-12%, highlighting the importance of fine-grained temporal deformations. Finally, VITO improves even over MMV [70] by 2-15%, despite their use of large-scale text supervision, highlighting the relevance of video-only learning.

Compared with the best supervised and self-supervised image-pretraining methods VITO achieves competitive performance on these same benchmarks (Table 1 and Table B.3). To our knowledge, VITO is the first video pretrained method to close the gap with ImageNet pretraining on large-scale scene understanding benchmarks such as these.

**Video understanding.** We next ask whether this increased spatial understanding come at the cost of traditional benefits of video pretraining on video tasks. We find that this is not the case, evaluating on DAVIS segmentation and UCF-101 action recognition. On DAVIS, which tests the ability to segment an object over its dynamic temporal evolution, VITO features capture fine-grained temporal deformations of objects far better than ImageNet pretraining methods, as well as the best video pretraining methods (See Table B.4 for additional comparisons). On UCF-101, which tests the ability to classify global spatio-temporal features, we find that a simple average pooling of VITO frame representations again outperforms all image pretraining and prior frame-based video pretraining significantly. VITO even outperforms a number of recent methods that use specialized video architectures (See Table B.5). While VITO under-performs relative to the best video models, we note that these methods either cannot be tested or under-perform on spatial understanding. Additionally, as shown in Table B.5 and Sec. A.5, simple learned temporal pooling strategies on top of VITO representations further close the gap with the best video architectures.

#### Object recognition under distribution shifts.

A key feature of human perception is being able to generalize under distribution shifts away from the training data. The standard ImageNet benchmark does not test this, as the validation set is drawn from a similar distribution as the train set. We hypothesize that while ImageNet pretraining can lead to strong performance in-distribution, pretraining on videos can endow models with better generalization capabilities.

We thus evaluate on a suite of benchmarks designed to test distributional robustness [4]. To test recognition under *natural* shifts we evaluate on the ImageNet-Vid-Robust and ImageNet-A benchmarks (Table 1). ImageNet-Vid-Robust tests generalization of image classifiers to natural deformations over time. The anchor frame is identified as the cleanest frame capturing the

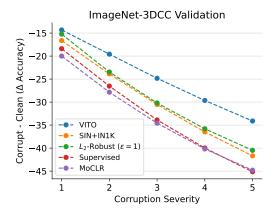


Figure 2: ImageNet-3DCC validation accuracy for different levels of corruption severity.

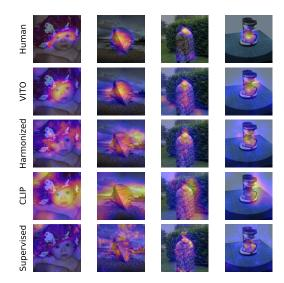
object, and as time evolves, recognition becomes more difficult. We see that VITO surpasses all models on the anchor frame accuracy (+3% relative to supervised ImageNet training for *pm0*), but more importantly, the accuracy gap grows for the largest temporal displacement (+5% for *pm10*). ImageNet-A on the other hand contains ImageNet-like images that systematically fool ImageNet classifiers (i.e. 'natural adversarial examples'). On this dataset, while performance is very low across all models, VITO again shows more robustness. For additional comparison, we also evaluate two models (SIN-IN and L2-Robust ( $\epsilon = 1$ )) which are models trained specifically for robustness (to shape-bias and adversarial attacks respectively). While SIN-IN yields modest improvements on ImageNet-Vid-Robust, neither method approaches the gains in robustness afforded by VITO.

Finally, we evaluate robustness on the ImageNet-3DCC dataset, which contains naturalistic and synthetic corruptions applied to clean images from the ImageNet validation set [53]. To test robustness to conditions of real-world deployment, we choose the subset of corruptions designed with 3D models to be consistent with scene geometry. These include things like fog, near/far focus, motion blur, etc. and have 5 different severity levels per image. In Fig. 2 we plot the difference in accuracy between clean (ImageNet val) and corrupted accuracy across severity levels. This " $\Delta$ -accuracy" provides a measure of how robust a model is as distortion levels increase. We see that across all corruption strengths, VITO shows increased robustness gap grows significantly at the highest corruption levels, demonstrating the generality of this effect (+10% relative to supervised ImageNet training). While the robust training methods outperform supervised and MoCLR models, VITO remains significantly more robust, demonstrating that learning from video deformations may endow a more general form of robustness than that provided by either style-transfer or adversarial images.

#### 4.2 Measuring explicit human-alignment

Given that VITO representations display strong generalization across many tasks and robustness to distribution shifts, two signatures of human perceptual intelligence, we now directly ask whether they align with human perceptual representations.

**Visual saliency via contrastive attention.** We start by comparing VITO's learned attention masks to human saliency data from the ClickMe dataset [71], as well as saliency maps obtained from a collection of ResNet-50 models. For the supervised and MoCLR ResNets we use standard gradientbased saliency as in [72]. Since our model contains two attention maps at two scales of the ResNet, we upsample both maps to the image size and simply average them to obtain a single map. We compare our attention maps additionally to those obtained from the modified CLIP ResNet [58], which also utilizes attention-pooling in the final layer but is trained for image-language alignment (the canonical approach for training state-of-the-art visual language models). Because the CLIP pooling uses multi-head attention, we upsample these maps and average them across heads. Finally, we also compare to the gradient-based saliency maps from a "harmonized" model explicitly trained to align with human saliency ([72]).



Method	Trained for alignment	Human Alignment
MoCLR [68]	X	21.4
Supervised	×	34.4
CLIP [58]	×	41.8
Harmonized [72]	$\checkmark$	45.5
VITO	×	47.7

**Figure 3:** Example human saliency maps from the ClickMe dataset [71] and ResNet-50 models. Gradient-based saliency is shown for Supervised and Harmonized [72]. Attention maps are shown for CLIP and VITO model. We use multi-head attention pool weights for CLIP and average of weights from last 2 attention pooling scales in VITO.

**Table 2:** Quantitative comparison between gradient-based saliency maps (from Supervised, MoCLR, CLIP-RN50 (attention-map), and Harmonized networks), VITO attention weights, with human saliency maps using a correlation based alignment score from [71]

Qualitatively, VITO saliency maps appear significantly more aligned with human perception maps than the supervised and CLIP ResNets (Figure 3). Surprisingly, VITO appears more aligned than the Harmonized saliency maps across the 4 examples. Quantitatively (using Spearman rank correlation) VITO outperforms the supervised, MoCLR, and CLIP models by a large margin, and even surpasses the Harmonized model which has been specifically trained for this purpose (Table 2).

This result suggests that as opposed to image-based objectives or image-language alignment, human perception of feature importance across the visual scene can be better explained as a consequence of learning what to attend to in the context of self-supervised video-based learning. We hypothesize that these attention masks could underlie the formation of high-level concepts via "semantic binding", which we investigate in Figure B.1 and Section B.1.

**Human error consistency in shape-biased tasks**. Based on this result relating to object saliency, we hypothesize that VITO may be capturing global object shape features better than traditional deep networks which have been shown to heavily rely on textural cues for classification [56].

Method	accuracy diff. $\downarrow$	obs. consistency $\uparrow$	ceiled error consistency $\uparrow$
Image pretraining			
Supervised	0.215	0.511	0.329
MoCLR [68]	0.190	0.536	0.335
SIN+IN1K [56]	0.203	0.527	0.330
L2-Robust [54]	0.178	0.544	0.389
Video pretraining			
R3M [73]	0.392	0.359	0.054
VITO	0.157	0.564	0.422

**Table 3:** Accuracy difference and consistency with human judgments on stimuli that are biased to requiring global-shape understanding (instead of texture) for recognition/discrimination. VITO surpasses other models in all benchmarks, including those that are trained specifically to be robust (SIN+IN1K, and L2-robust).

To evaluate this quantitatively, we used a subset of the dataset proposed in [59] to test both the accuracy and consistency with human judgments of model classifications of stimuli that require shape-cues for effective discrimination (Table 3). Specifically, these stimuli are categorized into 4 groups: edge drawings, cue-conflict / stylized (mixing of shapes with contradictory textures through

style-transfer), variable low-pass filtering (to remove high-frequency local content), uniform noise (corrupts local texture features). Based on the original methodology proposed in [5], we report the accuracy difference (from human accuracy), the raw consistency with human judgments, and ceiled error consistency (method from [5]).

We compare to supervised and MoCLR ResNets as well as the robust training methods cited earlier. We also compare to another video pre-training method, R3M, which is based on time-contrastive learning and video-language alignment on the Ego4D dataset [73]. We choose this particular model for comparison because recent work [74] has shown that it is both human- and neurally-aligned representations of dynamic, object-centric scenes. For all networks, we train linear classifiers on the ImageNet validation set and evaluate on the modified shape-biased stimuli. Compared with all other models, VITO achieves stronger robustness to shape-biasing transformations (lower accuracy difference relative to original images). Furthermore, VITO makes predictions more consistent with human judgements in terms of per-trial classification behavior. This is particularly surprising as VITO even outperforms the adversarially-trained robust model without requiring any explicit robust training procedure. We note that although the R3M model is also learned from video data with a time-contrastive objective, it performs quite poorly in this evaluation of human alignment. Because the images used to collect the human judgments are modified versions of those from the ImageNet validation set, we hypothesize that this performance can be attributed to the poor transfer of the Ego4D dataset to the diverse classes present in ImageNet (contrarily to VideoNet). Indeed, the R3M model only achieves 13% accuracy on the clean ImageNet validation set (see Table B.3).

In summary, VITO captures aspects of how humans process shape-information that cannot be captured by other strong visual models. Understanding more about this effect and what aspects of learning from videos lead to this remain interesting opportunities for future work.

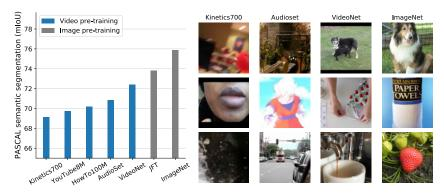
# 4.3 Ablations

To understand more about how the components of VITO training contribute to its performance, we vary the different aspects of our paradigm in isolation: our method for data curation (VideoNet), multi-scale attention pooling, and details of the input data (spatial crop size and the temporal sampling scheme). Finally, we provide a brief exploration demonstrating that our method scales well to larger architectures. We explore most ablations on an example benchmark (PASCAL segmentation), and our scaling study using all scene understanding benchmarks.

Effect of pretraining data. To demonstrate the effect of the pretraining data distribution on transfer performance, we pretrain a baseline MoCLR model (using 2 views) on a variety of image and video datasets, where we initially treat video datasets as collections of individual frames. We train each model for 300 ImageNet-equivalent epochs, referred to hereafter as "epochs" (i.e. 1 epoch = learning from 1.28M examples, irrespective of the dataset), such that each model benefits from the same amount of computation. Figure 4 (left) shows their transfer performance on PASCAL semantic segmentation. As expected, ImageNet pretraining works very well, but pretraining on standard video datasets results in a substantial drop in performance (e.g. -6.8% or -5% mIoU from pretraining on Kinetics700 or AudioSet). This performance gap between video and image pretraining can be attributed to a combination of increased complexity and field-of-view of video frames and domain mismatch between the dataset categories (Figure 4, right). Consistent with this, training on JFT [75], an uncurated dataset with a heavy-tailed class distribution, also results in a loss in performance. Notably, this is despite the much larger size of JFT (300M images). We find that applying the same baseline pretraining to frames from our curated video dataset performs better than existing large-scale video datasets like Audioset (+1.6% mIoU), but still underperforms image pretraining on JFT and ImageNet (Figure 4). This demonstrates the importance of aligning the distribution of video frames with that of common image datasets. We therefore use VideoNet as our primary pretraining dataset for the rest of the study.

In Sec B.3 we disentangle the power of our method and dataset by confirming that each independently have strong effects: MoCLR trained on VideoNet, and VITO trained on standard datasets (Audioset or YT8M) also outperform all prior work (including models trained on much larger image datasets like JFT-300M).

**Multi-scale attention pooling.** We decompose the proposed multi-scale contrastive attention pooling to isolate the effects of multi-scale learning from those of attention pooling (Figure B.2, right). While



**Figure 4:** Impact of pretraining data's spatial content on representation quality. Left: transfer performance of models pretrained on single frames from image datasets (grey bars) or individual videos (blue bars). Right: example frames from different video and image datasets.

we find only modest gains from adding attention pooling to a single-scale version of the model (+0.2% mIoU), we find that the 2-scale model (without attention pooling) improves over the single scale model more robustly (+0.6% mIoU). Interestingly, we find that the combination of the 2-scale model with attention pooling has a synergistic effect (+1% mIoU) over the single-scale attention model), highlighting the importance of handling the variability in scales present in natural videos.

**Spatial and temporal augmentation parameters.** We first validate in Figure B.2 (left) our hypothesis that increasing the minimum crop-scale in the random-resized crop operation during training leads to models that generalize better to fine-grained tasks like semantic segmentation. Specifically, we find that a minimum crop scale of 0.4 (as opposed to the traditional 0.08) results in the best transfer performance (+1.7% mIoU). Note that this conclusion differs slightly from that of [37] who find more aggressive cropping to be beneficial for action recognition.

Next, to study the effect of different temporal sampling schemes, for each training example, we sample 3 views using marginal sampling of each frame from the video clip of length T = 2.56 seconds. This length determines the distribution of time differences between any pair of frames, and thus the time-scale over which the contrastive model learns invariances. We verify our choice by varying the total length of clips. While going to longer time-scales T = 3.2s does not hurt performance much, we find a significant improvement over using shorter clips (e.g. T = 1.28s, +1.0% mIoU; Figure B.2, center). This suggests that invariance to the rich temporal deformations present in video clips is indeed a beneficial criterion for learning fine-grained spatial representations.

**Scaling model architectures.** We briefly demonstrate that VITO scales to more recent larger architectures. Specifically, we show preliminary results that VITO achieves highly competitive performance on four scene understanding benchmarks using the Swin-S transformer architecture [76]. In Sec. B.4, we show that performance improves dramatically over the ResNet-50 architecture and is competitive with a strong, specialized ImageNet pretrained baseline for fine-grained scene understanding (DetCon [65]).

# 5 Discussion

**Summary.** We propose VITO, a simple method for distilling videos into visual representations. The key features of our method include improved dataset curation, adapting augmentation pipelines to appropriately handle video frames, and using attention-guided contrastive learning. With these components, VITO surpasses both prior video pretraining in spatial understanding, and image pretraining on temporal understanding and robustness. In addition to these hallmarks of human perception, VITO explicitly aligns with aspects of human saliency and image recognition behavior that are not captured by other high-performance representation learning techniques. In sum, despite the many successes in video representation learning, our results suggest that there is a great untapped potential in video pretraining as a paradigm for learning general, human-aligned visual representations.

**Limitations and Future Work.** We believe this work can be a foundation for future video pretraining efforts, as our approach is powerful, yet simple and extensible. However, we recognize that this

demonstration is mostly limited to a single contrastive learning framework and ResNet-50 architecture. We leave for future work, the validation and exploration of similar analyses with larger models and other self-supervised training objectives (such as MAEs and self-distillations methods like DINO). Additionally, while we have shown the benefits of a surprisingly simple attention module for learning correspondences in video data, there are more powerful attentional architectures we can leverage along with scaling dataset size as in [10]. We have started these experiments with our exploration of Swin transformer architectures.

# References

- Mark Everingham, SM Ali Eslami, Luc Van Gool, Christopher KI Williams, John Winn, and Andrew Zisserman. The pascal visual object classes challenge: A retrospective. *International journal of computer vision*, 111(1):98–136, 2015.
- [2] Bolei Zhou, Hang Zhao, Xavier Puig, Sanja Fidler, Adela Barriuso, and Antonio Torralba. Scene parsing through ade20k dataset. In *Proceedings of the IEEE conference on computer vision and pattern recognition*, pages 633–641, 2017.
- [3] Khurram Soomro, Amir Roshan Zamir, and Mubarak Shah. Ucf101: A dataset of 101 human actions classes from videos in the wild. *arXiv preprint arXiv:1212.0402*, 2012.
- [4] Rohan Taori, Achal Dave, Vaishaal Shankar, Nicholas Carlini, Benjamin Recht, and Ludwig Schmidt. Measuring robustness to natural distribution shifts in image classification. Advances in Neural Information Processing Systems, 33:18583–18599, 2020.
- [5] Robert Geirhos, Kristof Meding, and Felix A Wichmann. Beyond accuracy: quantifying trial-by-trial behaviour of cnns and humans by measuring error consistency. *Advances in Neural Information Processing Systems*, 33:13890–13902, 2020.
- [6] Ian J Goodfellow, Jonathon Shlens, and Christian Szegedy. Explaining and harnessing adversarial examples. arXiv preprint arXiv:1412.6572, 2014.
- [7] Daniel Gordon, Kiana Ehsani, Dieter Fox, and Ali Farhadi. Watching the world go by: Representation learning from unlabeled videos. *arXiv preprint arXiv:2003.07990*, 2020.
- [8] Jiarui Xu and Xiaolong Wang. Rethinking self-supervised correspondence learning: A video frame-level similarity perspective. In *Proceedings of the IEEE/CVF International Conference on Computer Vision*, pages 10075–10085, 2021.
- Haiping Wu and Xiaolong Wang. Contrastive learning of image representations with cross-video cycleconsistency. In *Proceedings of the IEEE/CVF International Conference on Computer Vision*, pages 10149–10159, 2021.
- [10] Maxime Oquab, Timothée Darcet, Théo Moutakanni, Huy Vo, Marc Szafraniec, Vasil Khalidov, Pierre Fernandez, Daniel Haziza, Francisco Massa, Alaaeldin El-Nouby, et al. Dinov2: Learning robust visual features without supervision. arXiv preprint arXiv:2304.07193, 2023.
- [11] Mostafa Dehghani, Josip Djolonga, Basil Mustafa, Piotr Padlewski, Jonathan Heek, Justin Gilmer, Andreas Steiner, Mathilde Caron, Robert Geirhos, Ibrahim Alabdulmohsin, et al. Scaling vision transformers to 22 billion parameters. arXiv preprint arXiv:2302.05442, 2023.
- [12] Manoj Kumar, Neil Houlsby, Nal Kalchbrenner, and Ekin Dogus Cubuk. Do better imagenet classifiers assess perceptual similarity better? *Transactions of Machine Learning Research*, 2022.
- [13] Horace B Barlow et al. Possible principles underlying the transformation of sensory messages. *Sensory communication*, 1(01):217–233, 1961.
- [14] Rajesh PN Rao and Dana H Ballard. Predictive coding in the visual cortex: a functional interpretation of some extra-classical receptive-field effects. *Nature neuroscience*, 2(1):79, 1999.
- [15] Stephanie E Palmer, Olivier Marre, Michael J Berry, and William Bialek. Predictive information in a sensory population. *Proceedings of the National Academy of Sciences*, 112(22):6908–6913, 2015.
- [16] Kaiming He, Haoqi Fan, Yuxin Wu, Saining Xie, and Ross Girshick. Momentum contrast for unsupervised visual representation learning. In *Proceedings of the IEEE/CVF Conference on Computer Vision and Pattern Recognition*, pages 9729–9738, 2020.

- [17] Olivier J Hénaff, Aravind Srinivas, Jeffrey De Fauw, Ali Razavi, Carl Doersch, SM Eslami, and Aaron van den Oord. Data-efficient image recognition with contrastive predictive coding. arXiv preprint arXiv:1905.09272, 2019.
- [18] Ting Chen, Simon Kornblith, Mohammad Norouzi, and Geoffrey Hinton. A simple framework for contrastive learning of visual representations. In *International conference on machine learning*, pages 1597–1607. PMLR, 2020.
- [19] Mathilde Caron, Hugo Touvron, Ishan Misra, Hervé Jégou, Julien Mairal, Piotr Bojanowski, and Armand Joulin. Emerging properties in self-supervised vision transformers. In *Proceedings of the IEEE/CVF International Conference on Computer Vision*, pages 9650–9660, 2021.
- [20] Olivier J Hénaff, Robbe LT Goris, and Eero P Simoncelli. Perceptual straightening of natural videos. *Nature neuroscience*, 22(6):984–991, 2019.
- [21] Peter W Battaglia, Jessica B Hamrick, and Joshua B Tenenbaum. Simulation as an engine of physical scene understanding. *Proceedings of the National Academy of Sciences*, 110(45):18327–18332, 2013.
- [22] Olivier J Hénaff, Yoon Bai, Julie A Charlton, Ian Nauhaus, Eero P Simoncelli, and Robbe LT Goris. Primary visual cortex straightens natural video trajectories. *Nature communications*, 12(1):5982, 2021.
- [23] Laurenz Wiskott and Terrence J Sejnowski. Slow feature analysis: Unsupervised learning of invariances. *Neural computation*, 14(4):715–770, 2002.
- [24] Jarmo Hurri and Aapo Hyvärinen. Simple-cell-like receptive fields maximize temporal coherence in natural video. *Neural Computation*, 15(3):663–691, 2003.
- [25] Pulkit Agrawal, Joao Carreira, and Jitendra Malik. Learning to see by moving. In ICCV, 2015.
- [26] Xiaolong Wang and Abhinav Gupta. Unsupervised learning of visual representations using videos. In Proceedings of the IEEE international conference on computer vision, pages 2794–2802, 2015.
- [27] Deepak Pathak, Ross Girshick, Piotr Dollár, Trevor Darrell, and Bharath Hariharan. Learning features by watching objects move. In *Proceedings of the IEEE conference on computer vision and pattern recognition*, pages 2701–2710, 2017.
- [28] Ross Goroshin, Joan Bruna, Jonathan Tompson, David Eigen, and Yann LeCun. Unsupervised learning of spatiotemporally coherent metrics. In *Proceedings of the IEEE international conference on computer* vision, pages 4086–4093, 2015.
- [29] Ishan Misra, C Lawrence Zitnick, and Martial Hebert. Shuffle and learn: unsupervised learning using temporal order verification. In *European conference on computer vision*, pages 527–544. Springer, 2016.
- [30] Nitish Srivastava, Elman Mansimov, and Ruslan Salakhudinov. Unsupervised learning of video representations using lstms. In *International conference on machine learning*, pages 843–852. PMLR, 2015.
- [31] Tejas D Kulkarni, Ankush Gupta, Catalin Ionescu, Sebastian Borgeaud, Malcolm Reynolds, Andrew Zisserman, and Volodymyr Mnih. Unsupervised learning of object keypoints for perception and control. Advances in neural information processing systems, 32, 2019.
- [32] Pierre Sermanet, Corey Lynch, Yevgen Chebotar, Jasmine Hsu, Eric Jang, Stefan Schaal, Sergey Levine, and Google Brain. Time-contrastive networks: Self-supervised learning from video. In 2018 IEEE International Conference on Robotics and Automation (ICRA), pages 1134–1141. IEEE, 2018.
- [33] Adrià Recasens, Pauline Luc, Jean-Baptiste Alayrac, Luyu Wang, Ross Hemsley, Florian Strub, Corentin Tallec, Mateusz Malinowski, Viorica Patraucean, Florent Altché, Michal Valko, Jean-Bastien Grill, Aäron van den Oord, and Andrew Zisserman. Broaden your views for self-supervised video learning. In Int. Conf. Comput. Vis., 2021.
- [34] Rui Qian, Tianjian Meng, Boqing Gong, Ming-Hsuan Yang, Huisheng Wang, Serge Belongie, and Yin Cui. Spatiotemporal contrastive video representation learning. In *Proceedings of the IEEE/CVF Conference on Computer Vision and Pattern Recognition*, pages 6964–6974, 2021.
- [35] Ishan Dave, Rohit Gupta, Mamshad Nayeem Rizve, and Mubarak Shah. Tclr: Temporal contrastive learning for video representation. *Computer Vision and Image Understanding*, 219:103406, 2022.
- [36] Michael Dorkenwald, Fanyi Xiao, Biagio Brattoli, Joseph Tighe, and Davide Modolo. Scvrl: Shuffled contrastive video representation learning. In *Proceedings of the IEEE/CVF Conference on Computer Vision* and Pattern Recognition, pages 4132–4141, 2022.

- [37] Christoph Feichtenhofer, Haoqi Fan, Bo Xiong, Ross Girshick, and Kaiming He. A large-scale study on unsupervised spatiotemporal representation learning. In *Proceedings of the IEEE/CVF Conference on Computer Vision and Pattern Recognition*, pages 3299–3309, 2021.
- [38] Christoph Feichtenhofer, Haoqi Fan, Yanghao Li, and Kaiming He. Masked autoencoders as spatiotemporal learners. arXiv preprint arXiv:2205.09113, 2022.
- [39] Elizabeth S Spelke and Katherine D Kinzler. Core knowledge. Developmental science, 10(1):89–96, 2007.
- [40] Elizabeth S Spelke. Principles of object perception. Cognitive science, 14(1):29–56, 1990.
- [41] Emin Orhan, Vaibhav Gupta, and Brenden M Lake. Self-supervised learning through the eyes of a child. *Advances in Neural Information Processing Systems*, 33:9960–9971, 2020.
- [42] Chengxu Zhuang, Ziyu Xiang, Yoon Bai, Xiaoxuan Jia, Nicholas Turk-Browne, Kenneth Norman, James J DiCarlo, and Dan Yamins. How well do unsupervised learning algorithms model human real-time and life-long learning? Advances in Neural Information Processing Systems, 35:22628–22642, 2022.
- [43] Nathan Kong and Anthony Norcia. Are models trained on temporally-continuous data streams more adversarially robust? In SVRHM 2021 Workshop@ NeurIPS, 2021.
- [44] Allan Jabri, Andrew Owens, and Alexei Efros. Space-time correspondence as a contrastive random walk. *Advances in neural information processing systems*, 33, 2020.
- [45] Zhangxing Bian, Allan Jabri, Alexei A Efros, and Andrew Owens. Learning pixel trajectories with multiscale contrastive random walks. In *Proceedings of the IEEE/CVF Conference on Computer Vision* and Pattern Recognition, pages 6508–6519, 2022.
- [46] Yash Sharma, Yi Zhu, Chris Russell, and Thomas Brox. Pixel-level correspondence for self-supervised learning from video. arXiv preprint arXiv:2207.03866, 2022.
- [47] Yuwen Xiong, Mengye Ren, Wenyuan Zeng, and Raquel Urtasun. Self-supervised representation learning from flow equivariance. In *Proceedings of the IEEE/CVF International Conference on Computer Vision*, pages 10191–10200, 2021.
- [48] Lucas Beyer, Olivier J Hénaff, Alexander Kolesnikov, Xiaohua Zhai, and Aäron van den Oord. Are we done with imagenet? arXiv preprint arXiv:2006.07159, 2020.
- [49] Nicholas Carlini, Anish Athalye, Nicolas Papernot, Wieland Brendel, Jonas Rauber, Dimitris Tsipras, Ian Goodfellow, Aleksander Madry, and Alexey Kurakin. On evaluating adversarial robustness. arXiv preprint arXiv:1902.06705, 2019.
- [50] Dan Hendrycks and Thomas Dietterich. Benchmarking neural network robustness to common corruptions and perturbations. arXiv preprint arXiv:1903.12261, 2019.
- [51] Dan Hendrycks, Kevin Zhao, Steven Basart, Jacob Steinhardt, and Dawn Song. Natural adversarial examples. In Proceedings of the IEEE/CVF Conference on Computer Vision and Pattern Recognition, pages 15262–15271, 2021.
- [52] Vaishaal Shankar, Achal Dave, Rebecca Roelofs, Deva Ramanan, Benjamin Recht, and Ludwig Schmidt. Do image classifiers generalize across time? In *Proceedings of the IEEE/CVF International Conference on Computer Vision*, pages 9661–9669, 2021.
- [53] Oguzhan Fatih Kar, Teresa Yeo, and Amir Zamir. 3d common corruptions for object recognition. In *ICML* 2022 Shift Happens Workshop.
- [54] Aleksander Madry, Aleksandar Makelov, Ludwig Schmidt, Dimitris Tsipras, and Adrian Vladu. Towards deep learning models resistant to adversarial attacks. *arXiv preprint arXiv:1706.06083*, 2017.
- [55] Evgenia Rusak, Lukas Schott, Roland S Zimmermann, Julian Bitterwolf, Oliver Bringmann, Matthias Bethge, and Wieland Brendel. A simple way to make neural networks robust against diverse image corruptions. In *Computer Vision–ECCV 2020: 16th European Conference, Glasgow, UK, August 23–28, 2020, Proceedings, Part III 16*, pages 53–69. Springer, 2020.
- [56] Robert Geirhos, Patricia Rubisch, Claudio Michaelis, Matthias Bethge, Felix A Wichmann, and Wieland Brendel. Imagenet-trained cnns are biased towards texture; increasing shape bias improves accuracy and robustness. arXiv preprint arXiv:1811.12231, 2018.

- [57] Qizhe Xie, Minh-Thang Luong, Eduard Hovy, and Quoc V Le. Self-training with noisy student improves imagenet classification. In *Proceedings of the IEEE/CVF conference on computer vision and pattern* recognition, pages 10687–10698, 2020.
- [58] Alec Radford, Jong Wook Kim, Chris Hallacy, Aditya Ramesh, Gabriel Goh, Sandhini Agarwal, Girish Sastry, Amanda Askell, Pamela Mishkin, Jack Clark, et al. Learning transferable visual models from natural language supervision. In *International conference on machine learning*, pages 8748–8763. PMLR, 2021.
- [59] Robert Geirhos, Kantharaju Narayanappa, Benjamin Mitzkus, Tizian Thieringer, Matthias Bethge, Felix A Wichmann, and Wieland Brendel. Partial success in closing the gap between human and machine vision. Advances in Neural Information Processing Systems, 34:23885–23899, 2021.
- [60] Lukas Muttenthaler, Jonas Dippel, Lorenz Linhardt, Robert A Vandermeulen, and Simon Kornblith. Human alignment of neural network representations. arXiv preprint arXiv:2211.01201, 2022.
- [61] Jean-Bastien Grill, Florian Strub, Florent Altché, Corentin Tallec, Pierre Richemond, Elena Buchatskaya, Carl Doersch, Bernardo Avila Pires, Zhaohan Guo, Mohammad Gheshlaghi Azar, et al. Bootstrap your own latent-a new approach to self-supervised learning. *Advances in Neural Information Processing Systems*, 33, 2020.
- [62] Xinlong Wang, Rufeng Zhang, Chunhua Shen, Tao Kong, and Lei Li. Dense contrastive learning for self-supervised visual pre-training. In *Proceedings of the IEEE/CVF Conference on Computer Vision and Pattern Recognition*, pages 3024–3033, 2021.
- [63] Zhenda Xie, Yutong Lin, Zheng Zhang, Yue Cao, Stephen Lin, and Han Hu. Propagate yourself: Exploring pixel-level consistency for unsupervised visual representation learning. In *Proceedings of the IEEE/CVF Conference on Computer Vision and Pattern Recognition*, pages 16684–16693, 2021.
- [64] Yutong Bai, Xinlei Chen, Alexander Kirillov, Alan Yuille, and Alexander C Berg. Point-level region contrast for object detection pre-training. In *Proceedings of the IEEE/CVF Conference on Computer Vision and Pattern Recognition*, pages 16061–16070, 2022.
- [65] Olivier J Hénaff, Skanda Koppula, Jean-Baptiste Alayrac, Aaron van den Oord, Oriol Vinyals, and João Carreira. Efficient visual pretraining with contrastive detection. In *ICCV*, 2021.
- [66] Aaron van den Oord, Yazhe Li, and Oriol Vinyals. Representation learning with contrastive predictive coding. *arXiv preprint arXiv:1807.03748*, 2018.
- [67] Yonglong Tian, Dilip Krishnan, and Phillip Isola. Contrastive multiview coding. In Computer Vision–ECCV 2020: 16th European Conference, Glasgow, UK, August 23–28, 2020, Proceedings, Part XI 16, pages 776–794. Springer, 2020.
- [68] Yonglong Tian, Olivier J Henaff, and Aäron van den Oord. Divide and contrast: Self-supervised learning from uncurated data. In *Proceedings of the IEEE/CVF International Conference on Computer Vision*, pages 10063–10074, 2021.
- [69] Michael Tschannen, Josip Djolonga, Marvin Ritter, Aravindh Mahendran, Neil Houlsby, Sylvain Gelly, and Mario Lucic. Self-supervised learning of video-induced visual invariances. In Proceedings of the IEEE/CVF Conference on Computer Vision and Pattern Recognition, pages 13806–13815, 2020.
- [70] Jean-Baptiste Alayrac, Adria Recasens, Rosalia Schneider, Relja Arandjelović, Jason Ramapuram, Jeffrey De Fauw, Lucas Smaira, Sander Dieleman, and Andrew Zisserman. Self-supervised multimodal versatile networks. Advances in Neural Information Processing Systems, 33:25–37, 2020.
- [71] Drew Linsley, Dan Shiebler, Sven Eberhardt, and Thomas Serre. Learning what and where to attend. *arXiv* preprint arXiv:1805.08819, 2018.
- [72] Thomas Fel, Ivan Felipe, Drew Linsley, and Thomas Serre. Harmonizing the object recognition strategies of deep neural networks with humans. *arXiv preprint arXiv:2211.04533*, 2022.
- [73] Suraj Nair, Aravind Rajeswaran, Vikash Kumar, Chelsea Finn, and Abhinav Gupta. R3m: A universal visual representation for robot manipulation. *arXiv preprint arXiv:2203.12601*, 2022.
- [74] Aran Nayebi, Rishi Rajalingham, Mehrdad Jazayeri, and Guangyu Robert Yang. Neural foundations of mental simulation: Future prediction of latent representations on dynamic scenes. arXiv preprint arXiv:2305.11772, 2023.

- [75] Chen Sun, Abhinav Shrivastava, Saurabh Singh, and Abhinav Gupta. Revisiting unreasonable effectiveness of data in deep learning era. In *Proceedings of the IEEE international conference on computer vision*, pages 843–852, 2017.
- [76] Ze Liu, Yutong Lin, Yue Cao, Han Hu, Yixuan Wei, Zheng Zhang, Stephen Lin, and Baining Guo. Swin transformer: Hierarchical vision transformer using shifted windows. In *Proceedings of the IEEE/CVF International Conference on Computer Vision*, pages 10012–10022, 2021.
- [77] Yang You, Igor Gitman, and Boris Ginsburg. Large batch training of convolutional networks. arXiv preprint arXiv:1708.03888, 2017.
- [78] Jonathan Long, Evan Shelhamer, and Trevor Darrell. Fully convolutional networks for semantic segmentation. In *Proceedings of the IEEE conference on computer vision and pattern recognition*, pages 3431–3440, 2015.
- [79] Tete Xiao, Yingcheng Liu, Bolei Zhou, Yuning Jiang, and Jian Sun. Unified perceptual parsing for scene understanding. In *Proceedings of the European conference on computer vision (ECCV)*, pages 418–434, 2018.
- [80] Olivier J Hénaff, Skanda Koppula, Evan Shelhamer, Daniel Zoran, Andrew Jaegle, Andrew Zisserman, João Carreira, and Relja Arandjelović. Object discovery and representation networks. arXiv preprint arXiv:2203.08777, 2022.
- [81] Zhi Tian, Chunhua Shen, Hao Chen, and Tong He. FCOS: Fully convolutional one-stage object detection. In Int. Conf. Comput. Vis., 2019.
- [82] Shengkai Wu, Xiaoping Li, and Xinggang Wang. IoU-aware single-stage object detector for accurate localization. *Image and Vision Computing*, 2020.
- [83] Shifeng Zhang, Cheng Chi, Yongqiang Yao, Zhen Lei, and Stan Z. Li. Bridging the gap between anchorbased and anchor-free detection via adaptive training sample selection. In *IEEE Conf. Comput. Vis. Pattern Recog.*, 2020.
- [84] Chengjian Feng, Yujie Zhong, Yu Gao, Matthew R Scott, and Weilin Huang. TOOD: Task-aligned one-stage object detection. In *Int. Conf. Comput. Vis.*, 2021.
- [85] Ilya Loshchilov and Frank Hutter. Decoupled weight decay regularization. In *Int. Conf. Learn. Represent.*, 2019.
- [86] Pedro Morgado, Nuno Vasconcelos, and Ishan Misra. Audio-visual instance discrimination with crossmodal agreement. In *Proceedings of the IEEE/CVF Conference on Computer Vision and Pattern Recognition*, pages 12475–12486, 2021.
- [87] Xiaolong Wang, Allan Jabri, and Alexei A Efros. Learning correspondence from the cycle-consistency of time. In *Proceedings of the IEEE/CVF Conference on Computer Vision and Pattern Recognition*, pages 2566–2576, 2019.
- [88] Xueting Li, Sifei Liu, Shalini De Mello, Xiaolong Wang, Jan Kautz, and Ming-Hsuan Yang. Joint-task self-supervised learning for temporal correspondence. *Advances in Neural Information Processing Systems*, 32, 2019.
- [89] Jinpeng Wang, Yuting Gao, Ke Li, Yiqi Lin, Andy J Ma, Hao Cheng, Pai Peng, Feiyue Huang, Rongrong Ji, and Xing Sun. Removing the background by adding the background: Towards background robust self-supervised video representation learning. In *Proceedings of the IEEE/CVF Conference on Computer Vision and Pattern Recognition*, pages 11804–11813, 2021.
- [90] Tian Pan, Yibing Song, Tianyu Yang, Wenhao Jiang, and Wei Liu. Videomoco: Contrastive video representation learning with temporally adversarial examples. In *Proceedings of the IEEE/CVF Conference* on Computer Vision and Pattern Recognition, pages 11205–11214, 2021.
- [91] Simon Jenni, Givi Meishvili, and Paolo Favaro. Video representation learning by recognizing temporal transformations. In *European Conference on Computer Vision*, pages 425–442. Springer, 2020.
- [92] Ceyuan Yang, Yinghao Xu, Bo Dai, and Bolei Zhou. Video representation learning with visual tempo consistency. *arXiv preprint arXiv:2006.15489*, 2020.
- [93] Tengda Han, Weidi Xie, and Andrew Zisserman. Self-supervised co-training for video representation learning. *Advances in Neural Information Processing Systems*, 33:5679–5690, 2020.

- [94] Joao Carreira and Andrew Zisserman. Quo vadis, action recognition? a new model and the kinetics dataset. In proceedings of the IEEE Conference on Computer Vision and Pattern Recognition, pages 6299–6308, 2017.
- [95] Hsin-Ying Lee, Jia-Bin Huang, Maneesh Singh, and Ming-Hsuan Yang. Unsupervised representation learning by sorting sequences. In *Proceedings of the IEEE international conference on computer vision*, pages 667–676, 2017.
- [96] Joshua Knights, Ben Harwood, Daniel Ward, Anthony Vanderkop, Olivia Mackenzie-Ross, and Peyman Moghadam. Temporally coherent embeddings for self-supervised video representation learning. In 2020 25th International Conference on Pattern Recognition (ICPR), pages 8914–8921. IEEE, 2021.

# **A** Implementation details

#### A.1 Self-supervised learning

**Data pre-processing.** Each frame is randomly augmented by composing the following operations, each applied with a given probability:

- 1. random cropping: a random patch of the image is selected, whose area is uniformly sampled in  $[s \cdot A, A]$ , where A is the area of the original image, and whose aspect ratio is logarithmically sampled in [3/4, 4/3]. s is a scale hyper-parameter set to 0.08 when learning from ImageNet, and 0.4 when learning from videos. Regardless, the patch is then resized to 224 ×224 pixels using bicubic interpolation;
- 2. horizontal flipping;
- 3. color jittering: the brightness, contrast, saturation and hue are shifted by a uniformly distributed offset;
- 4. color dropping: the RGB image is replaced by its grey-scale values;
- 5. gaussian blurring with a  $23 \times 23$  square kernel and a standard deviation uniformly sampled from [0.1, 2.0];
- 6. solarization: a point-wise color transformation  $x \mapsto x \cdot \mathbb{1}_{x < 0.5} + (1 x) \cdot \mathbb{1}_{x \ge 0.5}$  with pixels x in [0, 1].

The augmented frames  $v^1$  and  $v^2$  result from augmentations sampled from distributions  $A_1$  and  $A_2$  respectively. These distributions apply the primitives described above with different probabilities, and different magnitudes. The following table specifies these parameters for the BYOL framework [61], which we adopt without modification. When learning from three views, we use the distribution  $A_1$  to generate the third view.

$\mathcal{A}_1$	$\mathcal{A}_2$
1.0	C
0.:	5
0.3	8
0.2	2
0.4	4
0.4	4
0.2	2
0.	1
1.0	0.1
0.0	0.2

**Optimization.** We pretrain ResNet-50 using the LARS optimizer [77] with a batch size of 4096 split across 128 Cloud TPU v3 workers. We adopt the optimization details of BYOL, scaling the learning rate linearly with the batch size and decaying it according to a cosine schedule. The base learning rate is 0.3 and the weight decay is  $10^{-6}$ .

#### A.2 Transfer to PASCAL and ADE20K semantic segmentation

**Architecture.** We evaluate ResNet models by attaching a fully-convolutional network (FCN, Long et al. [78]) and fine-tuning end-to-end, following He et al. [16]. When evaluating Swin transformers we instead use the UperNet segmentation architecture [79].

**Data pre-processing.** During training, images are randomly flipped and scaled by a factor in [0.5, 2.0]. Training and testing are performed with  $512 \times 512$ -resolution images. When fine-tuning on ADE20K, we additionally use photometric transformations from the mmseg<sup>†</sup> codebase.

**Optimization.** We fine-tune for 45 epochs on the PASCAL train\_aug2012 set or 60 epochs on the ADE20K train set. We use stochastic gradient descent with a batch size of 16 and weight decay of 0.005. The learning rate is initially set to 0.04 and decayed exponentially with a factor of  $0.9^n$  where n is the iteration number. When fine-tuning external models, we sweep over the base learning rate and weight decay and report their performance given the optimal configuration. In all cases we report mIoU on the val set averaged across 5 runs.

<sup>&</sup>lt;sup>†</sup>https://github.com/open-mmlab/mmsegmentation

#### A.3 Transfer to COCO and LVIS object detection

**Architecture.** We evaluate both ResNet and Swin transformers using the FCOS<sup>\*</sup> architecture, following Hénaff et al. [80]. FCOS<sup>\*</sup> is the implementation of a single-stage detector based on FCOS [81], and improved with the collection of techniques from Wu et al. [82], Zhang et al. [83], and Feng et al. [84], full details can be found in Hénaff et al. [80].

**Data pre-processing.** The target resolution is  $800 \times 1024$ . During testing, an image is resized by a factor s while preserving the aspect ratio, such that it is tightly contained inside the target resolution, and then padded. When fine-tuning, the image is rescaled by a factor of  $u \cdot s$  where u is uniformly sampled in [0.8, 1.25], and is then cropped or padded to the target resolution.

**Optimization** The network is fine-tuned for 30 epochs on the COCO train2017 set or the LVIS v1\_train set. We use AdamW [85] with weight decay  $10^{-4}$ , base learning rate of  $10^{-3}$ , and batch size 128 split across 16 workers. The learning rate rises linearly for  $\frac{1}{4}$  of an epoch, and is dropped twice by a factor of 10, after  $\frac{2}{3}$  and  $\frac{8}{9}$  of the total training time. We report mAP on the COCO val2017 set and the LVIS v1\_val set, averaged across 5 runs.

## A.4 Transfer to DAVIS video segmentation

As a further test of scene understanding, we assess whether learned representations can continue to recognize parts of an object as they evolve over time. Video object segmentation, specifically in its semi-supervised setting, captures this ability, which we evaluate on the DAVIS'17 benchmark. Having evaluated a learned representation on a video independently across frames, we segment these features with nearest neighbor matching from frame to frame, given a segmentation of the first frame. In this way, the segmentation is propagated according to the similarity of the representation across space and time. We reuse the segmentation procedure from Xu and Wang [8] without modification, and report region ( $\mathcal{J}$ ) and boundary quality ( $\mathcal{F}$ ).

# A.5 Transfer to UCF-101 action recognition


We evaluate action recognition classification on the UCF101 dataset [3]. We follow the procedure for finetuning used in [9] which is based on [86]. We utilize clips of 2 seconds in length at 12fps. Each frame is processed by the ResNet-50 backbone. Clip representations are obtained by one of three methods for temporal integration:

- 1. Average pooling is the standard baseline, producing a 2048-d vector output for a clip which is then fed to and one fully connected  $(2048 \times 101)$  layer for predicting the action class.
- 2. MS avg-pool: we pool the block3 representations (1024-d) over the two subclips of 1s each that make up the larger clip. This is done because the features at this scale have smaller receptive fields and are selective for less complex content. Then we concatenate the two (1024-d) vectors with the average pooled feature from the block4 output to get a single 4096-d vector for each clip that again is fed through a fully-connected layer to predict the action class. By concatenating the two subclip representations, the fully-connected layer can in fact compute complex temporal relationships such as differences etc. along with the final layer's invariant representation that is pooled for the full clip.
- 3. MS temp-attn: We perform the same methodology as above for integrating multiple scales, but replace the average pooling over time with an attention pooling layer. Given representations for an L-frame clip z ∈ ℝ<sup>B×C×L</sup> at a given scale, we compute temporal attention weights w<sub>t</sub> ∈ ℝ<sup>L</sup> where w = f(z). We choose f to be tanh(Wz) where W ∈ ℝ<sup>C×1</sup> is a linear weighting of channels. Finally the pooled representation v = ∑<sub>L</sub> w<sub>t</sub> ⋅ z

We show results using method 1 in the main text and demonstrate the improvements from methods 2 and 3 in Appendix Table B.5. 10 clips are sampled from each video and the predictions of the clips are averaged for the final results. We fine-tune for 16 epochs using the ADAM optimizer with a multi-step LR decay schedule at epochs 6, 10, and 14. The initial learning rate is set to 0.0001. The implementation is adopted from https://github.com/facebookresearch/AVID-CMA.

## A.6 Transfer to ImageNet classification

For all models we freeze the ResNet-50 encoder (which outputs 2048-d embeddings). We then train a linear head to classify the 1000 categories in the ImageNet training set using the standard split. To train the classifier, we use the SGD optimizer with nesterov momentum and momentum parameter equal to 0.9. We use weight-decay of 0 and sweep the learning rate for each model in the range [0.4, 0.3, 0.2, 0.1, 0.05] and pick the best classifier based on ImageNet validation accuracy.



**Figure B.1:** Example augmented frames with overlaid (resized) learned attention masks. Attention is computed from the output of the final block of the VITO trained ResNet-50. Crucially, the attention masks are computed independently, such that the attention module can only use spatial cues.

# A.7 Transfer to out-of-distribution evaluations

For all OOD evaluations, we evaluate on datasets that utilize all (or subsets) of the ImageNet validation set. Therefore, for these evaluations we use the pre-trained encoder and linear classifier (trained as in Sec A.6). We freeze the encoder and linear classification head and evaluate task performance on images from either the ImageNet-A, ImageNet-vid-robust, and Imagenet-3DCC datasets. For ImageNet-A and ImageNet-vid-robust, we use the evaluation code and method from [4].

For ImageNet-3DCC, we do not use the entire corruption set because we wanted to specifically test models under the more natural 3-d corruptions. As is described in [53], the dataset can be broken down into two sets of corruptions: 3-d informed corruptions (using a depth model to generate natural corruptions informed by 3-d information) and standard 2-d noise and artifacts (like in ImageNet-C). For our experiments, we chose to evaluate specifically on the 3-d corruptions, which were found to induce larger robustness effects for evaluating standard networks [53]. Nevertheless, we found similar results when evaluating robustness to 2-d noise and artifacts. All images from the following classes of corruptions were used for evaluation: far focus, near focus, fog, flash, xy motion blur, z motion blur, view jitter.

#### A.8 Alignment with human saliency

Human saliency measurements are obtained from the ClickMe dataset. Alignment is measured as the Spearman rank correlation between model and human saliency averaged over the dataset, normalized by inter-rater alignment of humans.

# A.9 Human error consistency evaluation

We evaluate accuracy and human error consistency on shape-bias datasets using the code from https://github. com/bethgelab/model-vs-human/tree/master. We choose the subset of images that remove textural cues in different ways (forcing humans and models to utilize global shape during discrimination): edge drawings, cue-conflict stimuli, graded low-pass filtering, and uniform gaussian noise. We report three metrics from [59]:

- 1. Accuracy difference: measure of human vs model classification accuracy on each OOD dataset and then averaged.
- 2. Observed consistency: measures the fraction of samples for which humans and a model get the same sample either both right or both wrong.
- 3. Error consistency: Score that measures whether there is above-chance consistency. This is important because e.g. two decision makers with 95% accuracy each will have at least 90% observed consistency, even if their 5% errors occur on non-overlapping subsets of the test data (intuitively, they both get most images correct and thus observed overlap is high). Error consistency indicates whether the observed consistency is larger than what could have been expected given two independent binomial decision makers with matched accuracy [5].

The mathematical details on each of these metrics are provided in [5].

# **B** Additional results

#### **B.1** Semantic binding with contrastive attention pooling

The ablation study demonstrated that multi-scale attention improves the performance of VITO in semantic segmentation. To probe why this may be, we visualize and interpret the learned attention masks (Figure B.1). For simplicity, we only visualize the masks from the coarsest scale (output feature map), but the interpretation naturally extends to the multi-scale version as these masks are learned with independent attention modules.

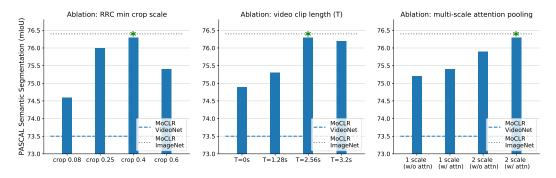
Because the attention masks are not computed jointly across each view, for a given video frame, the attention module must marginalize over the training data to make a statistical prediction—what should be attended to in the first view in order to minimize the contrastive loss across possible second views? Specifically, the attention must focus on content that is most likely to be stable across time while still being discriminative (or unique) relative to other frames from other videos. Different examples appear to trade-off these criteria differently, yet systematically. For example, in the third column of Figure B.1 even though the animated characters on the right side of both frames may be discriminative content, the attention module has learned to focus on the static picture on the left as it is the content that is most likely to be stable across time. For this pair of frames the prediction is correct—the attention disregards content that is changing too abruptly—despite not having access to motion cues. On the other hand, the example in the fourth column demonstrates a scenario where the model has attended to stable, but primarily discriminative content (the bird) rather than the background, which is also very stable but most likely less unique relative to other videos.

Even beyond the ability to localize stable, yet discriminative content, it seems that our method also enables "semantic binding" of visually different, but semantically related features. This can be seen in the first pair of frames, as the model has learned to associate an arm or elbow (in the first frame) with the dumbbell (in the second frame), demonstrating an understanding that these two semantically related concepts co-occur and thus are predictive of one another given the right embedding.

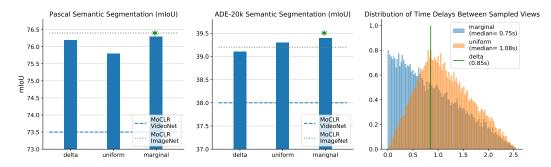
Binding co-occuring features appears as an intuitive explanation for why these representations would perform well on semantic segmentation. It is particularly interesting that training end-to-end with a standard contrastive loss can produce complex behavior reminiscent of the DINO approach [19] even though we use a single, two-layer MLP attention module as opposed to large-scale transformer architectures which use attention throughout the network.

# **B.2** Ablating the components of VITO

In Figure B.2 we demonstrate on an example scene understanding task (PASCAL) how VITO is impacted by crop-scale, clip length, and the type of attention pooling used (or not used). In Figure B.3 we additionally do a deeper analysis of the temporal sampling scheme and demonstrate that our choice performs best across tasks and is arguably the most natural.



**Figure B.2:** Effects of crop scale, natural augmentations, and multi-scale attention on representation quality. All ablations are performed relative to VITO's configuration (denoted by a green asterisk) which uses 2-scale attention pooling, a less aggressive crop scale of 40%, and natural augmentations uniformly sampled in a window of length T = 2.56s. We also compare to our baseline MoCLR model trained on single frames, either from ImageNet (dotted gray line) or VideoNet (dashed blue line). All models are evaluated by transferring to PASCAL semantic segmentation.



**Figure B.3:** Ablating different temporal sampling schemes. *Delta* refers to fixed time sampling between frames as in Gordon et al. [7]. *Uniform* refers to chunking time into non-overlapping blocks and uniformly sampling within each chunk as in Xu and Wang [8]. *Marginal* sampling (ours) refers to simple uniform sampling from the full video clip of length T = 2.56s. First two panels show that marginal sampling is best overall across transfer to PASCAL and ADE20K. Third panel shows the distribution of absolute time-differences between any two pairs of frames under each sampling scheme (assuming 3 views are sampled per clip). Our marginal sampling scheme is arguably the most natural as the mode of the distribution is at 0, meaning that it is not biased to over-represent any specific time difference (similarly to the random-resized crop operation in space).

#### **B.3** Dataset and method ablations

In Table B.1 we show that both our learning objective VITO and choice of dataset, VideoNet, are important for achieving top performance. However, these results also show that we can outpeform exisiting video pretraining even when using standard datasets like Audioset and YT8M. In addition, by comparing to MoCLR trained on JFT-300M, we demonstrate the benefits of our method are not the result of simply having more frames of training data.

			Semantic segmentation		Object d	etection
Pretraining	Dataset	Epochs	PASCAL	ADE20K	COCO	LVIS
MoCLR	VideoNet	200	72.8	37.5	42.6	24.6
VITO	YT8M	200	71.8	37.8	42.7	24.6
VITO	AudioSet	200	73.6	38.5	43.2	25.0
VITO	VideoNet	200	75.5	39.2	43.6	25.6
MoCLR	JFT-300M	200	74.3	38.7	43.2	25.4

**Table B.1:** VITO dataset and method ablations. We compare the baseline method MoCLR trained on VideoNet to demonstrate the impact of our methodology. VITO on VideoNet performs significantly better due to the methodological improvements (attention pooling, adaptation of spatial and temporal augmentations). We also evaluate VITO on traiditonal video datasets such as YT8M and AudioSet. We note that these numbers still greatly outperform prior video pretraining (See Table B.3. However the imapct of the VideoNet dataset is clear as the best model is VITO trained on VideoNet. Finally, we show that VideoNet *does not* simply provide benefits due to increased number of total frames vs. ImageNet. In fact, MoCLR trained on JFT-300M has an order of magnitude more frames and yet still underforms.

#### **B.4** Scaling architectures

Here we demonstrate that VITO scales effectively to more powerful Swin transformer architectures. Results on scene understanding benchmarks improve greatly over ResNet-50 models and are competitive with specialized fine-grained scene understanding models from recent literature [65]. See Table. B.2

			Semantic segmentation		Object detection	
Pretraining	Dataset	Backbone	PASCAL	ADE20K	COCO	LVIS
VITO	VideoNet	R50	76.3	39.4	44.0	25.7
MoCLR	VideoNet	Swin-S	78.6	43.7	48.4	32.7
VITO	VideoNet	Swin-S	81.3	46.1	49.8	33.5
Detcon <sub>B</sub>	ImageNet	Swin-S	81.4	46.1	50.4	33.1

**Table B.2:** VITO scales to larger model architectures (Swin-S), improving performance compared to the ResNet-50 baseline and remaining competitive with a strong ImageNet pretrained baseline (Detcon) from Hénaff et al. [65].

## B.5 Comparisons on additional scene understanding tasks

VITO outperforms all prior video pretraining (of image representations) on scene understanding tasks. In addition to the evaluations in the main text, we add PASCAL segmentation, LVIS object detection, ImageNet-1K classification. VITO remains highly competitive with the best ImageNet pretraining on these tasks. (See Table B.3).

		Semantic	segmentation	Objec	t detection	Classification
Video Pretraining	Dataset	PASCAL	ADE20K	COCO	LVIS	IN-1K
Random Init		53.0	27.9	39.0	21.1	-
Methods pretraining of	on video dataset	s				
R3M [73]	-	-	-	-	-	13.3
VFS [8]	K400	63.9	31.4	41.6	23.2	-
VIVI [69]	YT8M	65.8	34.2	41.3	23.2	62.6
VINCE [7]	R2V2	69.0	35.7	42.4	24.4	54.4
CycleContrast [9]	R2V2	69.2	35.6	42.8	24.5	55.6
MMV TSM [70]	AS + HT	70.6	32.5	41.3	24.2	51.4
VITO	VideoNet	76.3	39.4	44.0	25.7	66.2
Methods pretraining of	on ImageNet					
Supervised	ImageNet	71.3	33.5	44.2	25.2	76.1
BYOL [61]	ImageNet	76.1	38.8	43.7	25.5	-
MoCLR [68]	ImageNet	76.4	39.2	43.9	25.8	71.4
DINO [19]	ImageNet	76.1	39.0	44.3	26.4	75.3

 Table B.3: Image and pretraining evaluated on object-detection, semantic segmentation, and ImageNet-1K classification.

# B.6 Comparison to image pretraining on video-based tasks

Here we demonstrate more thoroughly that compared with image pretraining methods (image backbones), we perform significantly better on video-level tasks. On both DAVIS segmentation (Table B.4) and UCF-101 action recognition (Table B.5), VITO outperforms strong ImageNet trained baselines and methods pretrained on video datasets.

Pretraining	Dataset	$\mathcal{J}_m$	$\mathcal{F}_m$			
ImageNet pretraining						
Supervised	ImageNet	63.7	68.4			
MoCo [16]	ImageNet	63.2	67.6			
$DetCon_B$ [65]	ImageNet	63.1	66.4			
MoCLR [68]	ImageNet	63.1	67.8			
BYOL [61]	ImageNet	63.8	69.4			
Video pretraining	,					
VINCE [7]	Kinetics	63.4	67.8			
TimeCycle [87]	VLOG	41.9	39.4			
UVC [88]	Kinetics	54.5	58.1			
CRW [44]	K400	64.8	70.2			
VFS [8]	K400	65.3	70.2			
VITO	VideoNet	65.5	70.8			

**Table B.4:** VITO significantly outperforms all image-pretraining baselines on DAVIS 2017 video segmentation. VITO also outperforms many recent successful video pretraining methods.

Pretraining	Dataset	Backbone	Top-1
Video architectures			
Supervised [89]	ImageNet	I3D	67.1
VideoMoCo [90]	K400	R(2+1)D	78.7
Temporal-ssl [91]	K400	R(2+1)D	81.6
VTHCL [92]	K400	3D-R50	82.1
CoCLR [93]	K400	S3D	87.9
CVRL [34]	K400	3D-R50	92.9
ρ-BYOL [37]	K400	3D-R50	95.5
Supervised [94]	K400	I3D	95.1
Image architectures			
OPN [95]	UCF101	VGG-M	59.8
TCE [96]	K400	R50	71.2
CycleContrast [9]	R2V2	R50	82.1
MoCLR [68]	ImageNet	R50	85.5
BYOL [61]	ImageNet	R50	85.6
VITO (avgpool)	VideoNet	R50	87.4
VITO (MS-avgpool)	VideoNet	R50	88.5
VITO (MS-attnpool)	VideoNet	R50	89.4

**Table B.5:** VITO outperforms all image representations when finetuning for UCF101 action recognition, using temporally-pooled frame-level representations. VITO's performance is even competitive with many video architectures.