EduQG: A Multi-format Multiple Choice Dataset for the Educational Domain

Amir Hadifar, Semere Kiros Bitew, Johannes Deleu, Chris Develder Senior Member, IEEE, and Thomas Demeester

Abstract—We introduce a high-quality dataset that contains 3,397 samples comprising (i) multiple choice questions, (ii) answers (including distractors), and (iii) their source documents, from the educational domain. Each question is phrased in two forms, normal and cloze. Correct answers are linked to source documents with sentence-level annotations. Thus, our versatile dataset can be used for both question and distractor generation, as well as to explore new challenges such as question format conversion. Furthermore, 903 questions are accompanied by their cognitive complexity level as per Bloom's taxonomy. All questions have been generated by educational experts rather than crowd workers to ensure they are maintaining educational and learning standards. Our analysis and experiments suggest distinguishable differences between our dataset and commonly used ones for question generation for educational purposes. We believe this new dataset can serve as a valuable resource for research and evaluation in the educational domain. The dataset and baselines will be released to support further research in question generation.¹

Index Terms-Ouestion generation, multiple choice question, natural language processing, online learning.

I. INTRODUCTION

FROM the time of Socrates to the present day, ques-tions have been used as an effective tions have been used as an effective teaching technique to facilitate and evaluate comprehension. However, devising high-quality questions has always been challenging and timeconsuming due to the extensive human domain knowledge required and the extra effort needed to adapt it to individuals. [1] pointed out that even professional test developers do not manage to write more than three or four good Multiple Choice Questions (MCQs) per day. Moreover, correction is laborintensive in a large group setting and may result in delayed feedback to students, especially when multiple graders are involved [2]. Consequently, researchers proposed automatic approaches to facilitate more efficient question construction and correction.

For the construction of questions, researchers developed Question Generation (QG) systems. The input of QG systems typically comprise sentences, paragraphs, documents, tables, or images, from which a set of questions is generated. These systems have been used in various ways for educational purposes, such as dialog systems (e.g., [3] suggested a dialog system for novice programmers to help them plan and learn the tacit knowledge of programming) and reading tutor systems

The authors are with the Text-to-Knowledge (T2K) team at University-imec, IDLab. Ghent amir.hadifar, Belgium. (e-mail: firstname.lastname@ugent.be)

¹https://github.com/hadifar/ - upon acceptance.

A paragraph in a chapter: Physical power-to work the fields, build villages, process raw materials—is a necessity for maintaining a society. During the sixteenth and seventeenth centuries, humans could derive power only from the wind, water, animals, or other humans. Everywhere in the Americas, a crushing demand for labor bedeviled Europeans because there were not enough colonists to perform the work necessary to keep the colonies going. Spain granted encomiendas-legal rights to native labor—to conquistadors who could prove their service to the crown. This system reflected the Spanish view of colonization: the king rewarded successful conquistadors who expanded the empire. Some native peoples who had sided with the conquistadors, like the Tlaxcalan, also gained encomiendas; Malintzin, the Nahua woman who helped Cortés defeat the Mexica, was granted one.

Normal: How could Spaniards obtain encomiendas?

Cloze: Spaniards could obtain encomiendas .

Options: Options by serving the Spanish crown Solution by buying them from other Spaniards by buying them from native chiefs 🗴 by inheriting them

Fig. 1. Example entry of EduQG. For each entry two formats of the same question has provided (Normal and Cloze), in addition to the answer-key and sentence-level annotation.

(e.g., [4] presented a QG system that was designed to help children in grades 1-3 to better understand a text).

For more efficient question correction, MCQs were devised. An MCQ contains a stem (i.e., the question itself), the true answer, as well as distractors. The correction process today is quite straightforward, e.g., using optical mark recognition machines or similar computer vision solutions. As a result, the challenging part that remains to be solved is MCQ generation. The conventional approach to creating an MCQ is to employ a Distractor Generation (DG) model on top of a QG model. To generate distractors, a DG system receives the question, true answer, and possibly source document text [5].

Although automatic MCO generation systems have been around for a while, most publicly available datasets do not suffice to build systems of sufficient quality for student assessment in the educational domain. Existing MCQ datasets were mainly designed for Question Answering (QA) and

created by crowdworkers rather than teachers or educational experts [6]. Teachers' questions typically serve formative and summative assessment needs [7] rather than merely evaluating students' recall skills. Moreover, to achieve trust and adoption by educators, MCQs need to be properly grounded in the source documents — most current MCQ datasets lack such fine- or coarse-grained annotation of source texts.

In this work, we construct a new educational question generation (QG) dataset, EduQG (§III), that contains 3,397 multiple choice questions (analyzed in detail in §IV). The EduQG dataset can be used to finetune existing QG models, as well as benchmarking QG for education (§V provides baseline models and their performance). As illustrated in Fig. 1, in each MCQ sample the question is phrased both as a normal question and a cloze form (i.e., fill-the-blank) thereof. This multi-format schema is not only valuable from the natural language processing perspective (cf. the link between the cloze form and masked language models) but also for educational purposes [8]–[13]. For example, some studies showed that cloze format questions are preferable to other formats for assessing specific types of knowledge such as reading comprehension and grammar [12], [13]. [9] analyzed test scores for 8 million students and discovered that boys tend to outperform girls on MCQs while girls performed significantly better on open-ended questions. Also, it was shown that varying formats in assessments induce different approaches to problem-solving and learning [8].

Additionally, we annotated the key sentence(s) in the source text (highlighted in Fig. 1), required to answer the question. Or, inversely, a QG system could in theory generate the question from that key sentence in the context of the source text. Besides, 903 of the questions are accompanied by their cognitive complexity level according to Bloom's taxonomy [14], which facilitates performance analysis of QG and DG models in function of these question types of varying complexity.

II. RELATED WORK

An early notion of QG goes back to the 70s when researchers altered a declarative sentence into an interrogative one by a set of syntactic transformations [15]. They improved this idea by using more sophisticated feature engineering or handcrafted templates. For example, [16] used a constituency parser to produce syntactic trees and a set of transformation rules to create questions. Similarly, [17] included name-entity recognition, and keyword extraction to enhance this syntacticstyle transformation. Some researchers suggested templatebased methods where pre-defined templates are used to generate questions [18], [19]. For instance, [19] constructed 50 question templates and utilized a semantic-role-labeling and dependency parser to find the corresponding template for a given input sentence to form a question. While some researchers partially created their own QG dataset [20], thanks to the syntactic nature of the methods, these datasets were mainly used for evaluation purposes rather than training question transformation objectives.

In recent years, there has been a significant shift to sequence-to-sequence models in which a model generates a set of questions given a text segment. As these models depend greatly on training data, having access to a suitable training set is critical. However, due to the unavailability of largescale training datasets designed for QG and because of the duality of the QG task with QA [21], researchers have adopted the available QA datasets for training QG models. [22], [23]. In the next section (§II-A), we will overview some general purpose QA datasets and then in §II-B will look into existing datasets in the educational domain.

A. Non-Educational question datasets

There is a sizeable body of works (see, e.g., [24], [25] and the references therein) that focus on QA and QG. The majority of QA datasets are centered around one of these two aspects: (i) *information-seeking* where the questioner did not know the answer e.g., the questioner submit a query in a search engine to find the answer (ii) *knowledge-probing* where the questioner intended to test knowledge of another person or machine e.g., the questioner is a teacher and answerer is a student.

Two famous examples in the *information-seeking* category are NaturalQ [26] and MS-Marco [27] where questions are generated by internet-users and paired with relevant document(s). Although these datasets have been used for QG, they are less suitable for the educational setting due to noise and format (users practically never posed a question in multiplechoice or cloze format). The second category, knowledgeprobing, is more popular among QG researchers with the famous examples of SQuAD [28] and HotpotQA [29]. While the two previously mentioned datasets rely on Wikipedia as a source of information, some relevant researches exist in other domains such NewsQA [30] which is a QA dataset on news articles, QUASAR-S [31] which is a collection of cloze questions constructed from definitions of software entity tags, or SWAG [32] which is a collection of MCQs, generated from video captions.

Both categories have been utilized for the task of QG, and results suggest that both appear promising for factoid QG. However, their limitations for the educational domain were recently pointed out [6]. These datasets are mainly proposed for testing machines rather than humans, generated by crowdworkers rather than teachers, heavily focusing on name entities and mostly targeting recalling skills. Moreover, their domain was based on Wikipedia or news articles rather than educational textbooks, which is quite different in terms of technical vocabulary, abstract nouns, complex sentences, and ordinary words used in non-typical ways [33].

B. Educational question datasets

The above-mentioned limitations tried to address in different ways in the recent past. Researchers proposed datasets that originated from materials written by educators to test students. For example, RACE-C [34] and CLOTH [35] introduced multiple-choice reading comprehension datasets, collected from English examinations. ReClor [36] is multi-choice reading comprehension questions and extracted the data from standardized graduate admission examinations (e.g., GMAT). SciQ [37], TabMCQ [38] and OpenBookQA [39] obtained MCQs from scientific contents, but the questions were written by crowdworkers. It is simply not possible to write a good MCQ in a short limited time [1], [40] which is the case in crowdsourcing annotations (e.g., TabMCQ questions were created in approximately 70 seconds as reported by authors). Moreover, SciQ distractors are generated automatically followed by a post-filtering by crowdworkers that makes it less plausible for student's assessment.

ARC [41] and TQA [42] are collections of MCQs for students. Both datasets only provide question-specific (i.e., answer-key) annotations, and the lack of explicit alignment with course content (e.g., on the sentence or paragraph level), hinders their usage for QG. Similarly, LearningQ [6] introduced a collection of questions where obtained from online teaching platforms. Although this collection contains a large pool of question-document pairs, the absence of fine-grained and coarse-grained answer excerpts only allows for answer-agnostic QG explorations. Closely related to our work, although more narrow in scope (biology questions only) and size (585 questions in total), is ProcessBank [43] which offers a collection of binary choice questions.

The comparison between EduQG and some popular datasets is summarized in Table I. We divided the table in educational vs. non-educational and compared them regarding: (i) source of creation (*creator*) and question format (*normal* or *cloze*), (ii) its answer type, categorized as Multiple-Choice (MC) and/or *extractive* (denoting that spans or entire sentences are considered as answer), and (iii) the *type* and *domain* of their *source text* (e.g., paragraphs vs. entire documents, originating from texbooks or Wikipedia articles).

III. EDUQG DEVELOPMENT

To develop our EduQG dataset, we chose to work with educational texts and related questions from Openstax,² which offers free textbooks and questions that have been developed and peer-reviewed by educators. We crawled all English contents³ using Openstax's public API, which resulted in a set of 43,578 questions that we then further filtered. Indeed, since we aimed for questions that do not require mathematical reasoning, we excluded⁴ topics such as physics, statistics, and algebra. We further kept only multiple choice questions (MCQs), which is a common strategy in educational datasets (see Table I): well-designed MCQs allow measuring diverse types of knowledge, skills, and competences [1], [44]. Our final EduQG dataset thus amounts to 5,018 questions, which are related to 13 books (283 chapters) and comprise 3,493 *normal* plain text questions and 1,525 in *cloze* form.

We further enriched this crawled question set with (i) grounding passages that support the correct answer (detailed in §III-A), (ii) cloze forms of the plain text questions and vice versa (see §III-B), and (iii) Bloom's taxonomy complexity levels (see §III-C). For (i)–(ii), we employed trained annotators.⁵

A. Answer Selection

To support the development of either answer selection, or question generation models, we collected for each question annotations of the grounding passage(s) in the source texts. To this end, we facilitated the annotators with the automated retrieval of paragraphs from the considered chapter, to allow them to quickly select the correct passage from a list of suggestions rather than having to go through the full text. This was implemented in a web platform, with multiple stages:⁶ (i) we list the question, and the paragraphs of the corresponding chapter, which the annotator can choose to view either in original order or as ranked by BM25 [45] (using as a query the concatenation of question and correct answer); (ii) then the annotator selects a paragraph that fully/partially contains information leading to the correct answer; (iii) for a selected paragraph, the annotator subsequently selects one or more (and no more than strictly needed) sentences comprising the answer information; (iv) we repeat steps (ii)-(iii) to allow the annotator to indicate multiple supporting passages (for at most 15 min per question).

We further applied a new post-processing step to check the questions that were flagged by the annotators as problematic, and filter them away if necessary. The latter questions mainly fall into four categories: 1) arithmetic questions (e.g., requiring mathematical reasoning) 2) non-factoid questions (e.g., requiring a complex answer such as opinion) 3) media-related questions (e.g., requiring a plot to answer the question). 4) un-answerable questions (e.g., annotators could not find the answer in the given time). The retained collection after post-processing contains 3,397 MCQs, of which 1,356 are in *cloze* form and 2,041 in *normal* form.

To measure annotation agreement we randomly sampled 125 questions and assigned them to two annotators.

For the higher level annotation (i.e., support/partial vs. nosupport), annotators display an agreement of 90.4% of the paragraphs, with a Kappa score of 0.8. For the finer level annotation (i.e., sentence selection), annotators fully agreed on selecting the same set of sentences for 42.9% of the paragraphs, while agreement on at least one common sentence between two selections (i.e., full or partial agreement) is 76.3%. For 23.7% of paragraphs we found no agreement between annotators. We hypothesize that this is due to the fact that frequently multiple distinct (sets of) sentences in a chapter allow answering the same question. It should be noted that calculating Kappa scores for comparing the sentence selection appeared less straightforward, and therefore we decided to only report the agreement percentage instead.

B. Question Generation

In the second phase of the annotation process, we further enriched the dataset. For each question, we created a semantically identical but structurally different counterpart. More specifically, we hired two linguistic experts to write a *cloze* formulation of a given MCQ from its *normal* formulation. This conversion not only renders the dataset more homogeneous; it

²https://openstax.org

³Available under a Creative Commons License.

⁴Appendix A lists all Openstax books that we retained.

 $^{^{5}}$ We hired two master's students in linguistics with prior experience in annotation projects, compensated at 13.5 EUR/h.

⁶Further details and screenshots of the annotation interface are provided in Appendix B.

		question		answer		source text		
	Dataset	creator	normal	cloze	MC	extractive	type	domain
al	SQuAD	crowd	1	-	-	1	paragraph	Wikipedia
Non-educational	HotpotQA	crowd	✓	-	-	1	paragraph	Wikipedia
ıcat	NaturalQ	crowd	✓	-	-	1	document	Wikipedia
edu	NewsQA	crowd	✓	-	-	1	document	News
-uo	SWAG	crowd	✓	-	1	-	-	Video captions
Z	QUASAR-S	auto	-	1	-	\checkmark	paragraph	Stackoverflow
	CLOTH	educator	-	1	1	1	paragraph	Standardized tests
	RACE-C	educator	_[1]	1	1	1	paragraph	Standardized tests
Educational	ReClor	educator	✓	-	1	-	paragraph	Standardized tests
	LearningQ	educator	✓	-	-	-	document	Online courses
	ARC	educator	✓	-	1	-	-	textbook
	OpenBookQA	crowd	✓	-	1	1	paragraph	textbook
Ed	TQA	educator	✓	-	1	-	document	textbook
	SciQ	crowd	✓	-	1	$\checkmark^{[2]}$	paragraph	textbook
	ProcessBank	educator	1	-	1	1	paragraph	textbook
	EduQG (Ours)	educator	1	1	1	1	document	textbook

[1] If questions are either *normal* or *cloze* form, the majority is chosen as representative of a column.

[2] SciQ provides answers in the form of paragraphs rather than spans or sentences.

TABLE I: Qualitative comparison of datasets.

also gives us the opportunity to tackle the new task of question format conversion (see §V-C), with potential practical value for e-assessment systems. The experts converted a *normal* MCQ to its corresponding *cloze* formulation by considering two rules: i) The gap is replaceable by all candidate answers, which then leads to a grammatically correct and meaningful sentence. ii) No information is added or left out, compared to the original question. Therefore, we asked them to use the same phrases, tenses, etc., as much as possible. The same annotation process was repeated for the opposite direction. We showed each *cloze* MCQ to the experts, asking them to convert it to the *normal* formulation. This step added 1,356 new *normal* MCQs and 2,041 new *cloze* formulations, which can be considered equally educationally valuable as their original teacher-generated counterparts.

C. Bloom's Taxonomy Labels

The Openstax's API offers access to the revised Bloom taxonomy [14] for some questions. The Bloom taxonomy is one of the most recognized cognitive schemes for classifying questions into different levels of complexity, and it is widely used in the development of test items in the educational community [46], [47]. It categorizes questions into six increasing levels of complexity: Remember, Understand, Apply, Analyze, Evaluate, and Create. Lower levels (e.g., Remember) are suitable for assessing students' preparation and comprehension or for reviewing and summarizing content, while higher levels (e.g., Create) encourage students to think critically and to solve problems [1]. Among all retained questions after filtering the dataset (see §III-A) we were able to further enrich 903 questions with the Bloom's taxonomy label. The distribution of questions among the different levels is as follows: 660 in Remember, 114 in Understand, 110 in Apply, and 19 in Analysis. No questions for the last two categories (Evaluate and *Create*) were found, likely due to the fact that we dropped mathematical questions, hypothetical, and opinion-based questions. Although this might seem as a limitation in our study, it is important to note these two categories are less prevalent in current-day factoid-based QG.

D. EduQG Statistics

Table III-D presents some statistics of EduQG. The first four rows shows the statistics of entry pairs (normal and cloze), distractors, chapters, and courses in EduQG. The next row (5) counts the questions of the types 'none-of-theabove' (NOTA) or 'all-of-the-Above' (AOTA). We brought this feature up because, in addition to answer's length, it plays an important role in the focusability of MCQs (An MCQ should be answerable without looking at the response options). Although the focusability has received almost no attention from the QG community, it has its own place in educational and teaching research [48]. Rows 6 to 8 present the average number of words in answers, questions, and chapters. Rows 9-13 list the number of questions per Bloom label.

IV. DATA ANALYSIS

We analyze EduQG in terms of four criteria: the minimum required sentences count, question-context overlap, answercontext overlap, as well as Bloom's labels, and compare it with SQuAD (Table IV). We chose to use SQuAD not only because it is the most commonly used dataset for QG but also one of the very few datasets where questions and grounding answers are aligned. None of the educational datasets (to our knowledge) provide such a feature. This alignment limits the variability in generated questions and therefore leads to more accurate automatic evaluation metrics, when comparing with the teachers' questions.

Feature	Statistic	
1. # (normal, cloze) pairs	3397	
2. # of distractors	10172	
3. # of chapters	241	
4. # of courses	12	
5. # of NOTA and AOTA	92	
6. Avg. length of answers	4.1	
7. Avg. length of questions	12.3	
8. Avg. length of chapters	12641.5	
9. # of pairs w Bloom's taxonomy	903	
10. <i>Remember</i>	660	
11. Understand	114	
12. Apply	110	
13. Analysis	19	

TABLE II: Statistics of EduQG.

The Minimum required sentences count, denoted by MRS-count in the table, is one of the factors that affect the difficulty of QG and we define the minimum required sentences as the smallest set of reference sentence(s) in the available course material that allow a human to answer the considered question⁷. We assume it corresponds to the sentences selected by the annotators within the grounding paragraphs (see §III-A). The number of MRS (i.e., MRScount) varies from a single sentence to multiple ones. The questions that rely on multiple sentences appear more thoughtprovoking to create, compared to the single-sentence ones. In our collection, answering 37.6 percent of the questions relies on a single sentence, and 62.4 percent on multiple one. In SQuAD, all answers are short spans literally mentioned in a single sentence, which means its MRS-count is 100 percent for single cases (see Table IV).

The Answer-Context overlap is quantified as the percentage of questions for which the answer literally appears in the MRS. Higher values indicate students may more easily select the correct answer through memorization. We calculated the lexical match in two ways: *exact* vs. *normalized* (the latter referring to lowercasing, stopword and punctuation removal, stemming, on both answer and MRS). As shown in the table (indicated by Ans-MRS), 38.1 percent of the answers exactly appeared on the MRS in our dataset, and this number increases to 53.9 when we apply the normalization. For SQuAD, this number is 100 percent since by construction, all answers are literally mentioned in the MRS.

The **Question-Context overlap** is measured as well, assuming that real-world educational questions typically transcend a simple syntactic transformation of a declarative sentence [49]. The third block in the table (denoted by Que-MRS) presents the results for different levels of *normalized* word overlap (with the same normalization steps as for the normalized Ans-MRS) between the question and MRS (i.e., the number of words they have in common after normalization). For example, 14.5 percent of questions in our dataset have at most one word in common ($0 \le overlap \le 1$), compared to is 12.1 percent in SQuAD. Although the gap might seem negligible, we should

consider that 62.4 percent of the questions in EduQG rely on multiple sentences. The results for high-overlapping cases (e.g., 5 < overlap) also indicate a slightly higher tendency of crowdworkers to reuse the same words from the context compared to the educators.

Bloom's labels can be a valid proxy to estimate the cognitive level required to answer the question. Therefore this factor can directly contribute to the OG difficulty [50]. Not only from the QG perspective but also for learning purposes that is important, since teachers usually combine a mixture of easy and difficult questions to differentiate between weaker or stronger students in the subject. Therefore a suitable educational dataset should be representative of the variant cognitive levels. As presented in the table, most questions (73.1%, according to the subset of Bloom-labeled questions) in our dataset fall into the Remember category, and the rest goes into the next three levels. Although that seems out of balance at a first glance, it is in line with literature indicating that about 70 percent of asked questions are shallow, and the rest are deep and high-level ones [51]. For SQuAD, all question reside in the first level as stated in [6].

Property	Туре	EduQG	SQuAD 100	
MRS-count	Single	37.6		
	Multiple	62.4	0.0	
Ans-MRS	Exact	38.1	100	
	Normalized	53.9	100	
Que-MRS	$0 \leq overlap \leq 1$	14.5	12.1	
	$2 \leq overlap \leq 3$	45.8	41.1	
	$4 \leq overlap \leq 5$	27.0	31.8	
	$5 \stackrel{-}{<} overlap$	12.7	15.0	
Bloom's	Remember	73.1	100	
label	Understand	12.6	0.0	
	Apply	12.2	0.0	
	Analyze	2.1	0.0	

TABLE III: The comparison between our collection and SQuAD with regarding four criteria: Minimum required sentences (MRS), Answer-Context overlap (Ans-MRS), Question-Context overlap (Que-MRS) and Bloom's labels. The MRS stands for the minimum number of sentence(s) needed to answer a question.

V. MCQ EXPERIMENTS

We focus our experiments on the creation of MCQ (although the EduQG dataset could be used for QA as well). We cover the tasks of question generation (§V-A), distractor generation (§V-B), and question format conversion (§V-C). instructors to switch formats at wish.

For all experiments, we sampled 20% of chapters along with their questions for testing. We preferred the chapter-level split over randomly sampling questions to avoid unwanted and indirect knowledge transfer across questions in the chapter. This division leads to 671 questions for testing and 2,726 for training. Among 671 questions in the test-set, 176 questions have Bloom's taxonomy labels that are distributed as follows: 136 in *Remember*, 18 in *Understand*, 18 in *Apply*, and 4 in *Analyze*. For all generation models, we adopt simple but

⁷We do not take into account background knowledge, common reasoning, etc., that the annotators relied on to judge answerability in combination with the selected questions.

strong baselines by finetuning the 'base' version of T5 [52] on the target tasks. Further details about the experimental setting and hyperparameters are reported in the appendix (§C). For the evaluation, we employed standard metrics to evaluate the results: BLEU [53], ROUGE_l [54], METEOR [55], token-level F1-score [28], and Exact Match (EM).

A. Question Generation

We first investigate the potential of finetuning T5 [52] for educational QG. Three fine-tuned versions are evaluated on the EduQG test-set: (i) T5 finetuned on SQuAD, (ii) T5 finetuned on EduQG, (iii) and T5 multi-stage finetuned, first on SQuAD and then on EduQG (SQuAD \rightarrow EduQG). For all variations, we finetuned T5 in an answer-aware mode where the model not only receives the context but also the target answer as an input to generate the question. Although leaving out the answer may seem more appealing, it could lead to unanswerable questions [56].

The first block in Table V-A presents our QG results. The numbers are in line with earlier studies that reported multi-stage finetuning is beneficial and in-domain finetuning (denoted by EduQG) can boost the performance [57], [58]. In particular, the multi-stage finetuning (SQuAD \rightarrow EduQG) consistently outperforms the two other variants on all evaluation metrics (e.g., by 6.86 and 0.79 BLEU points over SQuAD and EduQG respectivly). Importantly, in-domain finetuning on EduQG is superior to finetuning on the much larger SQuAD dataset. This confirms the complementary value for QG of the new EduQG dataset for the educational domain.

We followed this conventional paradigm to evaluate the quality of generated questions since other techniques, such as asking teachers to review the quality of generated questions or connecting question quality to student performance, are not reproducible. Alternatively, asking crowdworkers to rate the quality of questions would lead to potential new biases [59]. Another possible assessment technique is to replace human responses with an artificial crowd of question-answering models. The validity of such an approach would however be extremely reliant on the type of questions and the specific domain.

B. Distractor Generation

We next look into the automatic generation of distractors. We follow the same paradigm as in VA to build our baselines. Different variants of T5 devised to generate distractors include: (i) T5 finetuned on RACE [60], (ii) T5 finetuned on EduQG, and (iii) T5 multi-stage finetuned, first on RACE and then EduQG (RACE \rightarrow EduQG). We used parallel decoding, i.e., with all required distractors per question generated in a single decoding step as a [SEP]-separated list. Note that for the reported baselines, we did not evaluate diversity (or lack thereof) of the generated distractors. The results reported in the second block of Table V-A are averaged metrics for the different generated distractors, each time evaluated against the entire set of ground truth distractors.

As for the QG task, multi-stage finetuning allows improving upon in-domain finetuning. In-domain finetuning, in turn, is superior to the RACE-only model, even though the latter has access to much more training data.

C. Question Format Conversion

The multi-format property of EduQG invites new prediction tasks, and in particular Format Conversion (FC), i.e., the automatic conversion between question formats, in particular from *normal* to *cloze* or vice versa. On the one hand, this task is a desirable feature for developers of educational tests. On the other hand, it could be useful for evaluating masked language models [61] and it could support the creation of more challenging datasets [62].

Again, we propose different strategies to finetune T5 for this task, with results reported in the third block of Table V-A. First, we finetuned T5 in a single-prompt fashion, based on one input format, and converting into the other (e.g., 'cloze \rightarrow normal'). Next, in a multiple-prompt experiment, we finetuned conversion in both directions simultaneously. Test results are reported separately (with the underlined format indicating the evaluation format, as in 'cloze \leftrightarrow normal' for evaluation on the normal format of the test instances), to allow for comparison with the corresponding single-prompt experiment. The multiple-prompt model slightly but consistently outperforms single-prompt finetuning on all evaluation metrics (see generated samples in the appendix §D).

D. Question Complexity

We further investigated the baseline models in terms of the question complexity. We selected the best-performing models in previous experiments for QG, DG, and FC, and evaluate their performance on the Bloom-annotated subset of the test questions. As can be seen from Fig. 2, increasing levels of difficulty do not necessarily lead to decreased performance for all metrics. For example, the BLEU score for QG as well as DG seems to increase rather than decrease in going from level 1 (*remember*) to level 2 (*understand*). There is a clear decrease in level 4 (*analyze*), though, indicating that the model struggles to compete with human generated questions and distractors of that level. We also notice that the format conversion results are rather indifferent to the difficulty levels, with high scores for all evaluation metrics.

VI. CONCLUSIONS

In this paper we introduced EduQG, a new dataset for educational QG based on a collection of OpenStax textbooks, whereby course contents and questions are generated by educational experts. The dataset offers 3,397 high-quality multiple-choice questions, each phrased in a *cloze* as well as *normal* form, and its corresponding answer is linked to the relevant chapter text. Moreover, 903 questions are linked to their cognitive complexity according to Bloom's taxonomy. We analyzed the data and provided baseline results for question generation, distractor generation, and question format conversion, with clear added value w.r.t. out-of-domain datasets such as RACE and SQuAD. We hope EduQG will stimulate the development of more advanced teacher-assistant models.

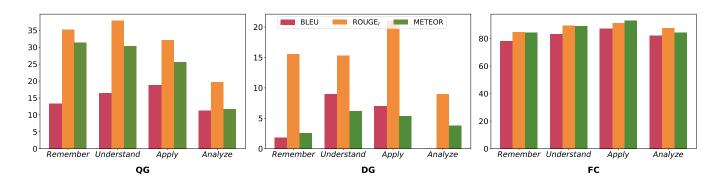


Fig. 2. The performance of our models on Question Generation (QG), Distractor Generation (DG), and Format Conversion (FC) for different levels of Bloom's taxonomy.

Experiment	Model	BLEU	\mathbf{ROUGE}_l	METEOR	EM	F1
QG	SQuAD	8.55	24.78	20.08	0.0	25.81
	EduQG	14.62	33.38	28.70	0.45	35.12
	SQuAD→EduQG	15.41	34.26	29.65	0.75	36.29
DG	RACE	10.88	27.50	18.10	7.28	21.45
	EduQG	17.71	32.53	20.39	9.32	24.33
	RACE→EduQG	17.73	34.13	21.54	10.48	25.74
FC	cloze→ <u>normal</u>	80.01	86.25	86.71	40.39	89.46
	cloze↔ <u>normal</u>	80.26	86.38	86.95	40.69	89.71
	normal→ <u>cloze</u>	79.97	90.05	87.20	52.46	93.05
	normal↔ <u>cloze</u>	80.24	90.36	87.36	53.80	93.17

TABLE IV: MCQ experiments evaluated on the EduQG test set. For question generation (QG) and distractor generation (DG), we finetuned T5 in various ways including out-of-domain finetuning (e.g., on SQuAD or RACE), in-domain finetuning (e.g., EduQG), and multi-stage finetuning (e.g., SQuAD \rightarrow EduQG or RACE \rightarrow EduQG). For the format conversion (FC) experiment, two strategies are employed: single-prompt, with T5 finetuned in one direction (e.g., cloze \rightarrow normal), and multi-prompt with T5 finetuned in both directions but tested on the targeted (underlined) format (e.g., cloze \leftrightarrow normal indicates evaluation on the normal format of the test instances).

ACKNOWLEDGMENT

This work was funded by VLAIO ('Flanders Innovation & Entrepreneurship') in Flanders, Belgium, through the *imec-icon* project AIDA ('AI-Driven e-Assessment'). We would like to thank the partners Televic Education and WeZooz Academy for contributing data and use cases.

APPENDIX A

LIST OF STUDY BOOKS

The following is a list of the books we used as data source for EduQG:

- 1) American Government. https://openstax.org/details/boo ks/american-government-2e
- Anatomy and Physiology. https://openstax.org/details/b ooks/anatomy-and-physiology
- 3) Biology. https://openstax.org/details/books/biology-2e
- Business ethics. https://openstax.org/details/books/busin ess-ethics
- 5) Business Law i Essentials. https://openstax.org/details/b ooks/business-law-i-essentials
- Intellectual Property. https://openstax.org/details/books/i ntroduction-intellectual-property
- Introduction to Sociology. https://openstax.org/details/b ooks/introduction-sociology-2e

- Microbiology. https://openstax.org/details/books/microbiology
- Financial Accounting. https://openstax.org/details/books /principles-financial-accounting
- Managerial Accounting. https://openstax.org/details/boo ks/principles-managerial-accounting
- Psychology. https://openstax.org/details/books/psycholog y-2e
- U.S. History. https://openstax.org/details/books/us-histor y

APPENDIX B

ANNOTATION PLATFORM

In this section we provide some screenshots of the annotation platform. Figure 3 shows the first stage in the platform. The question, the options (answer in boldface), and a list of paragraphs shown to the annotator. For each paragraph, three button are designed (Support, Partial-support, No-support). In case of any issues, the annotator can submit it in the infobox (in right side of the figure). The Fig. 4 depicts the second stage of annotation. The annotator enters to the answer selection process after choosing (Support or Partial-support). The selected paragraph along with the question and options is shown to the annotator and they should select the relevant sentence(s) that answer the question.

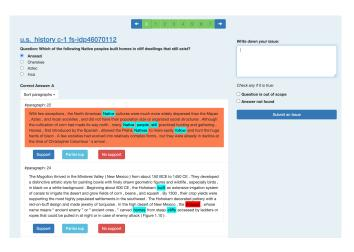


Fig. 3. A screenshot of the first stage in our annotation platform. A question, a list of options and aligned paragraphs is shown to the annotator. The annotator should select the label among: support, partial-sup, or no-support.

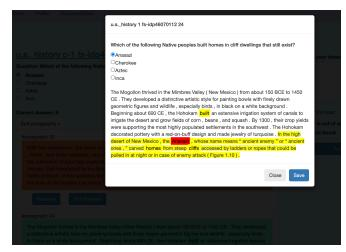


Fig. 4. A screenshot of the second stage in our annotation platform. After selecting the paragraph label, the question, the options and the paragraph itself is shown to the annotator for sentence selection. The annotator should select relevant sentence(s) that supports answering the question.

APPENDIX C Hyperparameters

All experiments were run with one V100 GPU with full precision (FP32) training. T5 was finetuned from pretrained 'base' version with the following hyperparameter settings:

batch-size = 8 total-epochs = 10 max-source-length = 512 max-target-length = 48 optimizer = AdamW weight-decay = 0.1 adam-epsilon = 1e-08 max-grad-norm = 1.0 Ir-scheduler = linear learning-rate = 5e-05 warmup-steps = 500 gradient-accumulation-steps = 4

APPENDIX D EXAMPLE PREDICTIONS

In this section, we provide some examples of our best performing models for each of the experiment in §V.

REFERENCES

- [1] B. G. Davis, Tools for teaching. John Wiley & Sons, 2009.
- [2] M.-K. Kim, R. A. Patel, J. A. Uchizono, and L. Beck, "Incorporation of bloom's taxonomy into multiple-choice examination questions for a pharmacotherapeutics course," *American Journal of Pharmaceutical Education*, 2012.
- [3] H. C. Lane and K. VanLehn, "Teaching the tacit knowledge of programming to noviceswith natural language tutoring," *Computer Science Education*, 2005.
- [4] T. Alsubait, B. Parsia, and U. Sattler, "Ontology-based multiple choice question generation," *KI-Künstliche Intelligenz*, 2016.
- [5] Y. Gao, L. Bing, P. Li, I. King, and M. R. Lyu, "Generating distractors for reading comprehension questions from real examinations," in *Proceedings of AAAI*, 2019.
- [6] G. Chen, J. Yang, C. Hauff, and G.-J. Houben, "Learningq: a large-scale dataset for educational question generation," in *Proceedings of AAAI*, 2018.
- [7] G. Marbach-Ad and P. G. Sokolove, "Can undergraduate biology students learn to ask higher level questions?" *Journal of Research in Science Teaching: The Official Journal of the National Association for Research in Science Teaching*, 2000.
- [8] J. H. Holley and E. K. Jenkins, "The relationship between student learning style and performance on various test question formats," *Journal* of *Education for Business*, vol. 68, pp. 301–308, 1993.
- [9] S. F. Reardon, D. Kalogrides, E. M. Fahle, A. Podolsky, and R. C. Zárate, "The relationship between test item format and gender achievement gaps on math and ela tests in fourth and eighth grades," *Educational Researcher*, vol. 47, pp. 284–294, 2018.
- [10] K. F. Stanger-Hall, "Multiple-choice exams: an obstacle for higher-level thinking in introductory science classes," *CBE—Life Sciences Education*, vol. 11, pp. 294–306, 2012.
- [11] M. E. Martinez, "Cognition and the question of test item format," *Educational Psychologist*, vol. 34, pp. 207–218, 1999.
- [12] R. B. Baldauf Jr and I. K. Propst Jr, "Matching and multiple-choice cloze tests," *The Journal of Educational Research*, 1979.
- [13] A. S. Gellert and C. Elbro, "Cloze tests may be quick, but are they dirty? development and preliminary validation of a cloze test of reading comprehension," *Journal of Psychoeducational Assessment*, 2013.
- [14] L. W. Anderson and D. R. Krathwohl, A taxonomy for learning, teaching, and assessing: A revision of Bloom's taxonomy of educational objectives. Longman, 2001.
- [15] J. H. Wolfe, "Automatic question generation from text an aid to independent study," in *Proceedings of SIGCSE*, 1976.
- [16] M. Heilman and N. A. Smith, "Question generation via overgenerating transformations and ranking," Carnegie-Mellon Univ Pittsburgh pa language technologies insT, Tech. Rep., 2009.
- [17] S. Kalady, A. Elikkottil, and R. Das, "Natural language question generation using syntax and keywords," in *Proceedings of EACL*, 2010.
- [18] J. Mostow and W. Chen, "Generating instruction automatically for the reading strategy of self-questioning." in *Proceedings of AIED*, 2009.
- [19] K. Mazidi and R. D. Nielsen, "Leveraging multiple views of text for automatic question generation," in *Proceedings of AIED*, 2015.
- [20] N. A. Smith, M. Heilman, and R. Hwa, "Question generation as a competitive undergraduate course project," in *Proceedings of the NSF Workshop on the Question Generation Shared Task and Evaluation Challenge*, 2008, pp. 4–6.
- [21] N. Duan, D. Tang, P. Chen, and M. Zhou, "Question generation for question answering," in *Proceedings of EMNLP*, 2017.
- [22] D. Su, Y. Xu, W. Dai, Z. Ji, T. Yu, and P. Fung, "Multi-hop question generation with graph convolutional network," in *Proceedings of EMNLP*, 2020.
- [23] Z. Wang, A. S. Lan, W. Nie, A. E. Waters, P. J. Grimaldi, and R. G. Baraniuk, "Qg-net: a data-driven question generation model for educational content," in *Proceedings of L@S*, 2018, pp. 1–10.
- [24] A. Rogers, M. Gardner, and I. Augenstein, "Qa dataset explosion: A taxonomy of nlp resources for question answering and reading comprehension," ACM Computing Surveys, 2022.

Experiment	Example				
QG	Input : competition [SEP] According to sociologist and philosopher Karl Marx, such conflicts are necessary, albeit ugly, steps toward a more egalitarian society. In this pattern of change through conflict, people tend to gain greater personal freedom and economic stability (1848). Philosopher and social scientist Karl Marx was a seminal force in developing the conflict theory perspective. He was a proponent of conflict , in general , because he felt that it was the only means of promoting positive change for the underprivileged. Marx did not agree with Durkheim's notions of cooperation and interdependence; he instead saw society as a stage for exploitation and strife. Ground : Karl Marx believed that society should be a stage for what?				
DG	Input : Adams , Murray , and Warren all came from privileged backgrounds . All three were fully literate , while many women in the American republic were not . Their literacy and station allowed them to push for new roles for women in the atmosphere of unique possibility created by the Revolution and its promise of change . Female authors who published their work provide evidence of how women in the era of the American Revolution challenged traditional gender roles . Inspired by the Revolution , Judith Sargent Murray of Massachusetts advocated women 2019 s economic independence and equal educational opportunities for men and women (Figure 7.5). Murray , who came from a well-to-do family in Gloucester , questioned why boys were given access to education as a birthright while girls had very limited educational opportunities . She began to publish her ideas about educational equality beginning in the 1780s , arguing that God had made the minds of women and men equal . Another privileged member of the revolutionary generation , Mercy Otis Warren , also challenged gender assumptions and traditions during the revolutionary era (Figure 7.5). Born in Massachusetts , Warren actively opposed British reform measures before the outbreak of fighting in 1775 by publishing anti-British works . In 1812 , she published a three-volume history of the Revolution , a project she had started in the late 1770s . By publishing her work , Warren stepped out of the female sphere and into the otherwise male-dominated sphere of public life . Some women hoped to overturn coverture . From her home in Braintree , Massachusetts , Abigail Adams (Figure 7.4) wrote to her husband , Whig leader John Adams , in 1776 [SEP] Which of the following figures did not actively challenge the status of women in the early American republic? [SEP] phillis wheatley Ground : ["abigail adams", "mercy otis warren", "judith sargent murray"] Prediction :["john adams", "judith sargent murray", "mercy otis warren"]				
FC	Input: What the electrons added to NAD+ do, is that Ground: What do the electrons added to NAD+ do? Prediction: What do the electrons added to NAD+ do? Input: How many NADH molecules are produced on each turn of the citric acid cycle? Ground: The number of NADH molecules that are produced on each turn of the citric acid cycle is Prediction: On each turn of the citric acid cycle, NADH molecules are produced.				

- [25] G. Kurdi, J. Leo, B. Parsia, U. Sattler, and S. Al-Emari, "A systematic review of automatic question generation for educational purposes," *International Journal of Artificial Intelligence in Education*, vol. 30, pp. 121–204, 2020.
- [26] T. Kwiatkowski, J. Palomaki, O. Redfield, M. Collins, A. Parikh, C. Alberti, D. Epstein, I. Polosukhin, J. Devlin, K. Lee *et al.*, "Natural questions: a benchmark for question answering research," *Transactions* of the Association for Computational Linguistics, 2019.
- [27] T. Nguyen, M. Rosenberg, X. Song, J. Gao, S. Tiwary, R. Majumder, and L. Deng, "Ms marco: A human generated machine reading comprehension dataset," in *Proceedings of NIPS*, 2016.
- [28] P. Rajpurkar, J. Zhang, K. Lopyrev, and P. Liang, "Squad: 100,000+ questions for machine comprehension of text," in *Proceedings of EMNLP*, 2016.
- [29] Z. Yang, P. Qi, S. Zhang, Y. Bengio, W. W. Cohen, R. Salakhutdinov, and C. D. Manning, "Hotpotqa: A dataset for diverse, explainable multi-hop question answering," in *Proceedings of EMNLP*, 2018.
- [30] A. Trischler, T. Wang, X. Yuan, J. Harris, A. Sordoni, P. Bachman, and K. Suleman, "Newsqa: A machine comprehension dataset," in *Proceedings of RepL4NLP*, 2016.
- [31] B. Dhingra, K. Mazaitis, and W. W. Cohen, "Quasar: Datasets for question answering by search and reading," arXiv preprint arXiv:1707.03904, 2017.
- [32] R. Zellers, Y. Bisk, R. Schwartz, and Y. Choi, "Swag: A large-scale adversarial dataset for grounded commonsense inference," in *Proceedings* of EMNLP, 2018.
- [33] C. A. Espin, T. W. Busch, E. S. Lembke, D. D. Hampton, K. Seo, and B. A. Zukowski, "Curriculum-based measurement in science learning: Vocabulary-matching as an indicator of performance and progress," *Assessment for Effective Intervention*, 2013.

- [34] Y. Liang, J. Li, and J. Yin, "A new multi-choice reading comprehension dataset for curriculum learning," in *Proceedings of ACML*, 2019.
- [35] Q. Xie, G. Lai, Z. Dai, and E. Hovy, "Large-scale cloze test dataset created by teachers," arXiv preprint arXiv:1711.03225, 2017.
- [36] W. Yu, Z. Jiang, Y. Dong, and J. Feng, "Reclor: A reading comprehension dataset requiring logical reasoning," in *Proceedings of ICLR*, 2020.
- [37] J. Welbl, N. F. Liu, and M. Gardner, "Crowdsourcing multiple choice science questions," in *Proceedings of WNUT*, 2017.
- [38] S. K. Jauhar, P. Turney, and E. Hovy, "Tabmcq: A dataset of general knowledge tables and multiple-choice questions," *arXiv preprint* arXiv:1602.03960, 2016.
- [39] T. Mihaylov, P. Clark, T. Khot, and A. Sabharwal, "Can a suit of armor conduct electricity? a new dataset for open book question answering," in *Proceedings of EMNLP*, 2018.
- [40] A. Horbach, I. Aldabe, M. Bexte, O. L. de Lacalle, and M. Maritxalar, "Linguistic appropriateness and pedagogic usefulness of reading comprehension questions," in *Proceedings of LREC*, 2020, pp. 1753–1762.
- [41] P. Clark, I. Cowhey, O. Etzioni, T. Khot, A. Sabharwal, C. Schoenick, and O. Tafjord, "Think you have solved question answering? try arc, the ai2 reasoning challenge," *arXiv preprint arXiv:1803.05457*, 2018.
- [42] A. Kembhavi, M. Seo, D. Schwenk, J. Choi, A. Farhadi, and H. Hajishirzi, "Are you smarter than a sixth grader? textbook question answering for multimodal machine comprehension," in *Proceedings of CVPR*, 2017, pp. 4999–5007.
- [43] J. Berant, V. Srikumar, P.-C. Chen, A. Vander Linden, B. Harding, B. Huang, P. Clark, and C. D. Manning, "Modeling biological processes for reading comprehension," in *Proceedings of EMNLP*, 2014.
- [44] J. Shin, Q. Guo, and M. J. Gierl, "Multiple-choice item distractor development using topic modeling approaches," *Frontiers in Psychology*,

2019.

- [45] A. Trotman, A. Puurula, and B. Burgess, "Improvements to bm25 and language models examined," in *Proceedings of ADCS*, 2014.
- [46] S. M. Downing, "Twelve steps for effective test development," Handbook of test development, vol. 3, p. 25, 2006.
- [47] S. Masapanta-Carrión and J. Á. Velázquez-Iturbide, "A systematic review of the use of bloom's taxonomy in computer science education," in *Proceedings of SIGCSE*, 2018, pp. 441–446.
- [48] S. M. Case and D. B. Swanson, *Constructing written test questions for the basic and clinical sciences*. National Board of Medical Examiners Philadelphia, 1998.
- [49] L. Vanderwende, "The importance of being important: Question generation," in *Proceedings of INLG*, 2008.
- [50] L. Pan, W. Lei, T.-S. Chua, and M.-Y. Kan, "Recent advances in neural question generation," arXiv preprint arXiv:1905.08949, 2019.
- [51] T. Tofade, J. Elsner, and S. T. Haines, "Best practice strategies for effective use of questions as a teaching tool," *American journal of pharmaceutical education*, vol. 77, 2013.
- [52] C. Raffel, N. Shazeer, A. Roberts, K. Lee, S. Narang, M. Matena, Y. Zhou, W. Li, P. J. Liu *et al.*, "Exploring the limits of transfer learning with a unified text-to-text transformer." *Journal of Machine Learning Research*, vol. 21, 2020.
- [53] K. Papineni, S. Roukos, T. Ward, and W.-J. Zhu, "Bleu: a method for automatic evaluation of machine translation," in *Proceedings of ACL*, 2002, pp. 311–318.
- [54] C.-Y. Lin, "ROUGE: A package for automatic evaluation of summaries," in *Text Summarization Branches Out*. Barcelona, Spain: Association for Computational Linguistics, Jul. 2004, pp. 74–81. [Online]. Available: https://aclanthology.org/W04-1013
- [55] S. Banerjee and A. Lavie, "METEOR: An automatic metric for MT evaluation with improved correlation with human judgments," in *Proceedings of the ACL Workshop on Intrinsic and Extrinsic Evaluation Measures for Machine Translation and/or Summarization*. Ann Arbor, Michigan: Association for Computational Linguistics, Jun. 2005, pp. 65–72.
- [56] X. Sun, J. Liu, Y. Lyu, W. He, Y. Ma, and S. Wang, "Answer-focused and position-aware neural question generation," in *Proceedings of EMNLP*, 2018.
- [57] S. Gururangan, A. Marasović, S. Swayamdipta, K. Lo, I. Beltagy, D. Downey, and N. A. Smith, "Don't stop pretraining: Adapt language models to domains and tasks," in *Proceedings of ACL*, 2020.
- [58] A. Hadifar, S. Labat, V. Hoste, C. Develder, and T. Demeester, "A million tweets are worth a few points: tuning transformers for customer service tasks," in *Proceedings of NAACL*, 2021.
- [59] Z. Swiecki, H. Khosravi, G. Chen, R. Martinez-Maldonado, J. M. Lodge, S. Milligan, N. Selwyn, and D. Gašević, "Assessment in the age of artificial intelligence," *Computers and Education: Artificial Intelligence*, vol. 3, p. 100075, 2022.
- [60] G. Lai, Q. Xie, H. Liu, Y. Yang, and E. Hovy, "Race: Large-scale reading comprehension dataset from examinations," in *Proceedings of EMNLP*, 2017.
- [61] J. Devlin, M.-W. Chang, K. Lee, and K. Toutanova, "Bert: Pre-training of deep bidirectional transformers for language understanding," in *Proceedings of NAACL*, 2019.
- [62] S. Castro, R. Wang, P. Huang, I. Stewart, O. Ignat, N. Liu, J. Stroud, and R. Mihalcea, "Fiber: Fill-in-the-blanks as a challenging video understanding evaluation framework," in *Proceedings of ACL*, 2022.



Amir Hadifar is a PhD student at the Internet Technology and Data Science Lab (IDLab) at the Ghent University. He is part of the Text-to-Knowledge (T2K) Group. His supervisors are Prof. Chris Develder and Prof. Thomas Demeester. He received his master's degree in Computer Engineering from University of Amirkabir Tehran, in 2018. His research interest includes AI in education and conversational systems.



Semere Kiros Bitew is a PhD student at the Internet Technology and Data Science Lab (IDLab) at the Ghent University. He is part of the Text-to-Knowledge (T2K) Group. His supervisors are Prof. Chris Develder and Prof. Thomas Demeester. He received his master's degree in Data Science & Smart services from University of Twente, The Netherlands in 2018. His research interest includes AI in education, controlled text generation and psycholinguistics.



Johannes Deleu received the Master of Science degree in computer science engineering from Ghent University, Belgium, in 2005. He is currently a Senior Research Engineer within the IDLab, Department of Information Technology, Ghent Universityimec. His research concentrates on information extraction, machine learning, and in particular deep learning applied to natural language processing (NLP). He has participated in multiple research projects, developing automatic content enrichment systems for the media sector and more recently the





Chris Develder is associate professor with the research group IDLab in the Dept. of Information Technology (INTEC) at Ghent Universityimec, Ghent, Belgium. He received the MSc degree in computer science engineering and a PhD in electrical engineering from Ghent University (Ghent, Belgium), in Jul. 1999 and Dec. 2003 respectively (as a fellow of the Research Foundation, FWO). He has stayed as a research visitor at UC Davis, CA, USA (Jul.-Oct. 2007) and at Columbia University, NY, USA (Jan. 2013 - Jun. 2015). He was and

is involved in various national and European research projects (e.g., FP7 Increase, FP7 C-DAX, H2020 CPN, H2020 Bright, H2020 BIGG, H2020 RENergetic, H2020 BD4NRG). Chris currently (co-)leads two research teams within IDLab, (i) UGent-T2K on converting text to knowledge (i.e., NLP, mostly information extraction using machine learning), and (ii) UGent-AI4E on artificial intelligence for energy applications (e.g., smart grid). He has co-authored over 200 refereed publications in international conferences and journals. He is Senior Member of IEEE, Senior Member of ACM, and Member of ACL.



Thomas Demeester is assistant professor at IDLab, at the Department of Information Technology, Ghent University-imec in Belgium. After his master's degree in electrical engineering (2005), he obtained his Ph.D. in computational electromagnetics, with a grant from the Research Foundation, Flanders (FWO-Vlaanderen) in 2009. His research interests then shifted to information retrieval (with a research stay at the University of Twente in The Netherlands, 2011), natural language processing (NLP) and machine learning (with a stay at University College

London in the UK, 2016), and more recently to Neuro-Symbolic AI. He has been involved in a series of national and international projects in the area of NLP, and co-authored around one hundred peer-reviewed contributions in international journals and conferences. He is a member of AAAI and ELLIS.