DPANET: DUAL POOLING ATTENTION NETWORK FOR SEMANTIC SEGMENTATION

Dongwei Sun, Zhuolin Gao Northwestern Polytechnical University Xi'an {sundongwei}@outlook.com

ABSTRACT

Image segmentation is a historic and significant computer vision task. With the help of deep learning techniques, image semantic segmentation has made great progresses. Over recent years, based on guidance of attention mechanism compared with CNN which overcomes the problems of lacking of interaction between different channels, and effective capturing and aggregating contextual information. However, the massive operations generated by the attention mechanism lead to its extremely high complexity and high demand for GPU memory. For this purpose, we propose a lightweight and flexible neural network named Dual Pool Attention Network(DPANet). The most important is that all modules in DPANet generate 0 parameters. The first component is spatial pool attention module, we formulate an easy and powerful method densely to extract contextual characteristics and reduce the amount of calculation and complexity dramatically. Meanwhile, it demonstrates the power of even and large kernel size. The second component is channel pool attention module. It is known that the computation process of CNN incorporates the information of spatial and channel dimensions. So, the aim of this module is stripping them out, in order to construct relationship of all channels and heighten different channels semantic information selectively. Moreover, we experiments on segmentation datasets, which shows our method simple and effective with low parameters and calculation complexity.¹

Keywords Segmentation · Attention mechanism · spatial pool attention · channel pool attention

1 Introduction

Humans have limited visual attention, so we pay close attention to most essential parts, others will have a low-level attention. The core of the attention mechanism we created for computer vision is for the neural system networks to mimic human visual attention and learn to autonomously focus on the focal information and ignore other non-essential information. In a word, the core of attention mechanism is to focus on highlight information parts but whole system.

Recent years, there is growing works [1] [2] on combining such attention mechanisms with deep learning, where main principle is to form new weighted maps in a way that identifies key features. There are two branches in attention field, channel attention and spatial attention. SENet[3] and Non-local [4] are representative of their respective fields. However, there are shortcomings in their works. For example, the work for non-local is missing the information measure in the channel dimension, and the computational complexity of the that is very high, main calculations on red blocks as shown in Figure 1 especially when the feature map is large. Secondly, for SENet, which has a poor versatility and coarsely reconstruct correlation of channels.

To alleviate these problems in an efficient way with sacrificing low precision is purpose of our DPANet. We propose spatial pool attention module and channel pool attention module. The former inspired by pyramid operations [5] [6] [7] and large, even kernels [8] [9]. In process of using pyramid pooling, not only is the amount of operations significantly reduced, but also the addition of even size pooling layers compared to traditional odd numbers pooling layers allow for

¹The paper was written in 2020

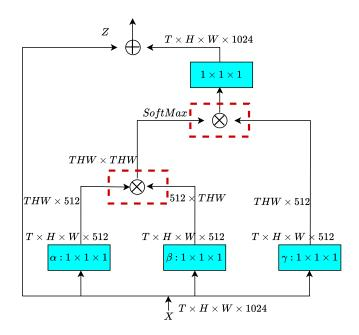


Figure 1: Non-local

intensive and seamless features extracted. Therefore, we designed pyramid pool module with odd and even different sizes to decrease non-local complexity dramatically. As for channel attention, although variants of SENet continue to improve the former's work in the channel dimension, they are still accompanied by the generation of parameters and the lack of mutual metrics between channels. So, we improve coarser method in SENet series by pooling operation on each channel and measure the differences on each other with no parameters.

In summary, our contributions are as follows:

- 1. We propose spatial pool attention module embedded pool unit, which is an easy and efficient way to generate attention map with no params.
- 2. We demonstrate that re-designing pyramid pool mode by inserting even size is efficaciously.
- 3. We show new channel pool attention module that fast and simply to build all channel information.
- 4. We showcase that our DPANet outperforms results on segmentation datasets.

2 Related Work

In this section we will review recently works include two parts: 1) semantic segmentation; 2) attention module.

Semantic segmentation. FCN [10] as a pioneer of semantic segmentation using deep learning has greatly influence the subsequent works. The most important is DeepLab series [6] [7] [11], which invent dilated kernel for getting larger respective field and atrous spatial Pyramid Pooling(ASPP) module. PSPNet [5] and EncNet [12] in order to obtain global contextual information by pyramid pool module or context encoding module.RefineNet [13], a generic multi-path network that explicitly utilizes all the information available throughout the downsampling process, using remote residual connections to achieve high-resolution predictions.G-FRNet [14] performs coarse predictions and then progressively refines the details by efficiently integrating local and global contextual information in the refinement phase, introducing gate units that control the forward transmission of information to filter ambiguities.

Attention module. Attention mechanism [1] has been proposed in recent year. Attention algorithms have been adopted with high speed in the field of artificial intelligence, not only in NLP, text translation, but also in computer vision and image process. At the same time, more and more self-attentive mechanisms have been introduced into the image processing field. SENet [3] enhances the expressiveness of the network by modeling the image channels with an attention mechanism. Chen [7] use the generation of several attention masks to fuse or predict the feature maps of different branches. wang's [4] non-local was the first to find that CNNs are a local operation and can only act on local regions. Therefore, a guiding matrix that reweights the information of the original image by computing the relationship

between each pixel point in the spatial of image, which brings great benefits for semantic segmentation using long-range dependencies. OCNet [15] and DANet [16] use self-attention to obtain contextual information. PSA [17] proposes to learn an attention map for adaptive and targeted aggregating contextual information.

3 Method

In this section, we explain our Dual Pooling Attention Network (DPANet) amply. Step one, we give an overview of the framework, then elaborate the details of each module and in the end how the framework to be combined.

3.1 Overview

DPANet contains two parts: spatial attention module and channel attention module as illustrated Figure 2.We adopt ResNet series as backbone. Then, the output of ResNet is feature map $X \in \mathbb{R}^{C \times H \times W}$, where *H* is the height of the feature map and *W* is the width of the feture map, and *C* is the channel dimension. The *X* is fed into two ways: spatial pooling attention module(SPA) and channel pooling attention module(CPA). For the first step is SPA module, we designed Pool Unit on *X* to generate weight-attention mask for propose of aggregating long-range and whole feature map contextual information with a low operations and parameters calculations. Next, the second way is CPA, which is designed for stripping spatial and channel's mixed features out, getting a rebalance by filtering the salient information on each channels' feature map.

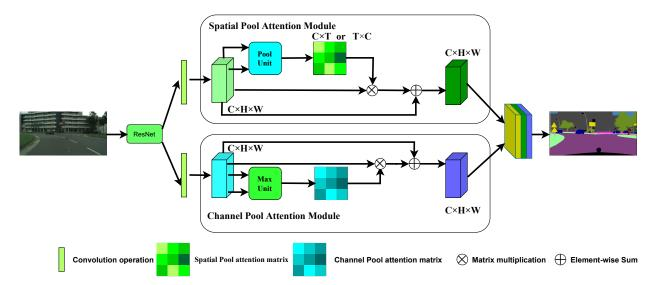


Figure 2: Overview of Dual Pooling Attention Network. There are two branches in the framework: the upper part is spatial attention module, the lower one is channel attention module. Their outputs to be concatenated is final output.

3.2 Spatial Pooling module

The classic attention model is Non-local Neural Networks[4], the pipeline of that is: taking a feature map $X \in \mathbb{R}^{C \times H \times W}$ as input, where C, H, W represent the channels, height, width respectively. After that, passed through 1×1 convolutional operations as

$$\alpha = W_{\alpha}(X), \beta = W_{\alpha}(X), \gamma = W_{\alpha}(X) \tag{1}$$

the result is $\alpha = \mathbb{R}^{\hat{C} \times H \times W}, \beta = \mathbb{R}^{\hat{C} \times H \times W}, \gamma = \mathbb{R}^{\hat{C} \times H \times W}$ for \hat{C} is new numbers of channel. For next will get weighted-attention tensor $M \in \mathbb{R}^{N \times N}$ by

$$M = \text{SoftMax}(M'), \quad M' = \alpha^T \times \beta \tag{2}$$

where superscript $T, N = H \times W$ indicate transpose and total pixels in spatial dimension. The output of attention layer is

$$O = M \times \gamma^T \tag{3}$$

(4)

Non-local block is not only a pioneer of attention mechanism but also solving problem for long-range information dependence. However, there is a fatal trouble compared CNN, Pool, etc. is attention mechanism operations require huge GPU memory and tremendous computation, which time complexity is $\mathcal{O}(\hat{C}N^2) = \mathcal{O}(\hat{C}H^2W^2)$.

With the above analysis, main calculations focus on equation 2 and 3. So, effective approach is finding a way to replace large number N by small T as $\mathbb{R}^{\hat{C} \times N} \to \mathbb{R}^{\hat{C} \times T}$

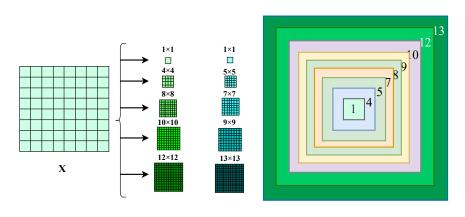


Figure 3: Different scales Pyramid Pool

Sampling points sparsely on α and β by operation S, as a formulation

$$\alpha_s = \mathcal{S}(\alpha), \beta_s = \mathcal{S}(\beta) \tag{5}$$

As the same as before, we get new weighted-attention $\mathcal{M} \in \mathbb{R}^{N \times T}$, and output is

$$O_s = \mathcal{M} \times \gamma^T \tag{6}$$

after such an asymmetric matrix transformation, the complexity $\mathcal{O}(\hat{C}NT)$ is much lower than original $\mathcal{O}(\hat{C}N^2)$.

For alleviate this problem, inspired by PSPNet[5] and Deeplab series[6][7][11], the proposed pyramid pooling module and ASPP module both capture or fuse multi-scale information with fewer parameters. We proposed a special Pool Unit as shown in Figure 3.

The advantage of pyramid pool is that could be paralleled generate multi scales pool layers with abundant features but no params produced. The reason for using different sizes of pooling sampling is that, as shown in Figure 3, the different sizes can cover the entire feature map almost seamlessly and can capture features at different scales, while if a single pooling method is used, the sampling points in the feature map will be omitted, thus affecting the segmentation expression. In our method, n is different sizes referred to $n \in \{1, 4, 8, 10, 12\}$ and $n \in \{1, 5, 7, 9, 13\}$, finally total anchor points are

$$T = 325 = \sum_{n \in \{1,4,8,10,12\}} n^2 = \sum_{n \in \{1,5,7,9,13\}} n^2$$
(7)

given input feature map with height and width are both 96, this approach saves nearly $\frac{96 \times 96}{325} \approx 29$ times.

At last, Pool Unit embedded into spatial attention module as indicated Figure 4, taking an example as feature map X generate $\{Q, K, V\} \in \mathbb{R}^{C \times H \times W}$ by CNN, where K processed by even Pool unit transposed an asymmetric tensor with shape $\mathbb{R}^{T \times C}$, point in time, applying a softmax to the output of K and Q multiplied as spatial attention map $\mathcal{M} \in \mathbb{R}^{T \times N}$:

$$\mathcal{M}_{ij} = \frac{exp(K_i \cdot Q_j)}{\sum_{i=1}^{N} exp(K_i \cdot Q_j)}$$
(8)

for \mathcal{M}_{ij} is used to measure the impact of *i*th position on *j*th position, the more similarity of location features are, the higher the correlation between them. Meanwhile, the V processed by odd pool unit transposed with shape $\mathbb{R}^{C \times T}$, at the last, we multiply the result with a weight-param λ and perform element-wise sum with X_i to obtain final output

$$\hat{X}_j = \lambda \sum_{i=1}^{N} (\mathcal{M}_{ij} \cdot V_i) + X_j \tag{9}$$

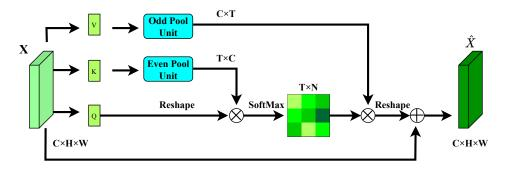


Figure 4: Spatial Pool Module

where λ initialized as 0, increasing during training.

Drawing the conclusion from equation 9, the final information at all positions on the output feature \hat{X} is the result of re-weighting and aggregating with the original features. It is designed to efficiently and powerfully capture the global information with very low computational complexity through spatial pooling attention operations.

3.3 Channel Pooling module

Channel as an attribution of image, which illustrates a response of typical object in this dimension, because of the inherent high intensity among channels. That is why we introduce channel attention mechanism to cipher the mapping relationship.

We designed channel attention module as Figure 5. Likely operations in spatial attention, we generate $\{Q, K, V\} \in \mathbb{R}^{C \times H \times W}$, reshaping and transposing K to $\mathbb{R}^{N \times C}$, than, the tensors Q and K are multiplied to obtain output $D^{C \times C}$ as a symmetric tensor formulated

$$D^{C \times C} = Q^{C \times N} \times K^{N \times C} \tag{10}$$

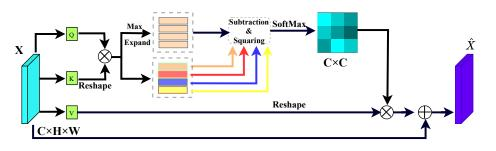


Figure 5: Channel Pool Attention Module

Next, we take max pooling on tensor $D^{C \times C}$ alone channel axis, to get $\hat{D}^{1 \times 1 \times C}$:

$$\hat{D} = \operatorname{MaxPool}(D^{C \times C}) \tag{11}$$

the global distribution of responses on each feature channel can be obtained by this operation. The advantage of using max pooling is that it has more non-linearity and can compensate to a certain extent for the inability of average pooling to distinguish information cues between same or similar objects, which greatly reduces the number of parameters and computations.

For last, we calculate channel attention map by

$$\mathcal{C}_j = \hat{D}^{C \times C} - D^{C \times C} \qquad \text{OR} \qquad \mathcal{C}_j = (\hat{D}^{C \times C} - D^{C \times C})^2 \tag{12}$$

$$C_{ji} = \frac{exp(C_i \cdot C_j)}{\sum_{i=1}^{N} (C_i \cdot C_j)}$$
(13)

behind this, conveying an idea that is C_{ji} is determined the impact of channel *i* to channel *j*, even show diversities of channels. Introducing a param μ like λ in SPA for final output is

$$\hat{X}_j = \mu \sum_{i=1}^C (\mathcal{C}_{ji} \cdot V_j) + X_j \tag{14}$$

where μ initialized as 0, increasing during training.

The equation 14 shows that the result is composed of two parts. The first part is a re-balancing of the original feature information by channel pooling module for each channel; The second part is the operation of summing the former with the initial input feature map X, that is, the reconstruction of the dependencies and distances between all channels, completely and thoroughly realizing the function and contribution of the channel dimension to image.

4 **Experiments**

We evaluate DPANet on segmentation datasets. Experiments on Cityscapes[18][19] and PASCAL-VOC2012. The results showcase our DPANet outperforms previous works with a simple and effective way on these datasets. In next subsections, we will introduce the details of datasets and experiments details, then we document our experiment results.

4.1 Experiments Details

4.1.1 Datasets

Cityscapes is one of the most authoritative datasets, which is mainly a segmentation dataset based on environment awareness or scene understanding. It includes most objects in daily life at different times and different places. The dataset is composed of 1024×2048 , 5000 images totally.

PASCAL VOC 2012 was first constructed, it contained only a few categories:bicycle, car, etc. Now, it is a wellestablished dataset, the categories are expanded to 20. We mainly uses PASCAL VOC 2012 segmentation dataset, where includes 10,582 images for training, 1,449 images for validation and 1,456 images for testing.

4.1.2 Implementation Details

Framework is chosen PyTorch based on PyTorch-Encoding toolkit[20].Learning rate followed [21] adopted poly learning rate policy where is $lr_{initial} \cdot (1 - \frac{iter}{total-iter})^{0.9}$ after each iteration.Momentum and weight decay are set 0.9 and 0.0001 respectively. Batchsize are 8 and 16 for Cityscapes and PASCAL VOC respectively. Epoches for Cityscapes are 300, the other is 180. Others are using multi-loss on the final outputs and data augmentation.

4.2 Experiment Results

4.2.1 Results on Cityscapes

As shown in Table1, we took a comparison between non-local block and SPA in following aspects: params memory, FLOPs. We test $96 \times 96(\frac{1}{8} \text{ of the } 768 \times 768)$ and $256 \times 128(\frac{1}{8} \text{ of the } 2048 \times 1024)$ as input size on V100 GPU under CUDA10.1. The results are obvious, we replace NB block by different scales pooling operations, which generate

Table 1: Params and FLOPs results on CityScapes

Method	Input Size	Params(M)	FLOPs(G) %
NB	96×96	610	58.0
SPA	96×96	0	0.0
NB	256×128	7797	601.4
SPA	256×128	0	0.0

0 params and 0 FLOPs. The reason why our method could reduce complexity is that only partly feature points is sampled not whole feature map. To compare the performance with other methods on Cityscapes. Our method attain the competitive performance of 70.1% as shown in table2.

We also give several typical comparison in Fig.6. It can be concluded from the observation that our proposed network gets a good segmentation effect on the person behind the truck and on the boundaries of the roads and plants.

Method	Backbone	MIoU(%)	
ENet	No	58.3	
ESPNet	No	60.3	
CRFasRNN[22]	FCN	62.5	
CGNet[23]	No	64.8	
LiteSeg-Shufflenet[24]	No	65.2	
DABNet[25]	No	69.5	
DeepLabv2-CRF	ResNet101	70.0	
DPANet	ResNet50	64.2	
DPANet	ResNet101	70.1	

Table 2: Comparison on test set of Cityscapes with other methods.

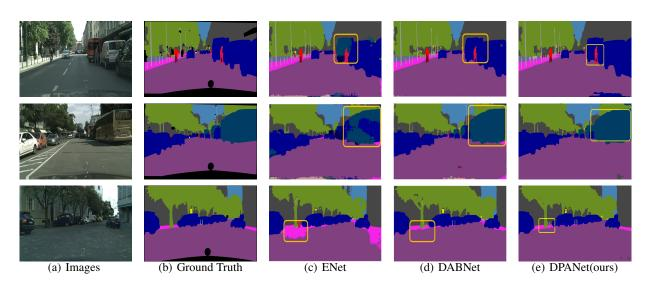


Figure 6: Qualitative comparisons with other methods.

4.2.2 Ablation Study

We adopt ablation study in following aspects: different backbones, combining different modules as illustrate in table 3. We embed ResNet50 or ResNet101 into network as backbone and whether use pre-train to verify our DPANet effect.

Method	BackBone	PreTrained	SPM	CPA	Mean IoU %
DPANet	ResNet50		\checkmark	\checkmark	57.14
DPANet	ResNet50	\checkmark	\checkmark	\checkmark	60.93
DPANet	ResNet101		\checkmark	\checkmark	63.912
DPANet	ResNet101	\checkmark	\checkmark	\checkmark	69.46

Table 3: Different Backbone on the validation set of Cityscapes

To further validate the effectiveness of our proposed modules in segmentation task, we adopt different combinations to compose new network to verify its effectiveness without pre-train as demonstrated in table4. From the table, in terms of SPA module using mixed mode is better than using a single odd or even mode. As far as CAP module, though experiment we recommend using subtraction to measure relationship of all channels.

4.2.3 Results on PASCAL VOC 2012

We effectuate experiments on PASCAL VOC 2012 dataset. In order to improve effectiveness of our DAPNet. The results are shown in Table.5. Our DPANet obtains a competitive results. Though the mean IoU of dilated FCN-2s network is higher than ours, we have a lower params and FLOPs.

		SPA Module		CPA Module		Mean IoU%	
Method	Backbone	Only Odd	Only Even	Mixed	Subtract	Square	
DPANet	ResNet101	√			\checkmark		61.98
DPANet	ResNet101		\checkmark		~		61.87
DPANet	ResNet101			\checkmark		\checkmark	60.14
DPANet	ResNet101			\checkmark	✓		62.0

Table 4: Ablation study on different modules

Table 5: The results on PASCAL VOC 2012.

Method	Backbone	MIoU(%)
FCN	vgg16	62.2
ESPNet[26]	No	63.0
SSDD[27]	FCN	65.5
RRM[28]	No	66.5
FCN	No	67.2
Dilated FCN-2s VGG19[29]	VGG19	69.0
DPANet	ResNest101	68.9

5 Conclusion

In this paper, we analyse and study current situation of semantic segmentation with deep learning as the main method. Then, we designed a novel attention network called DPANet for semantic segmentation based on prevalent attention mechanism. Our approach uses odd and even different scales pooling operations process feature maps to generate a attention mask which densely contains spatial characteristics but non-locally. For channel part, because holistic channels regarded as a distribution map of weight. Extending or compressing channels number is likely as a Fourier or Laplace transform, the core of that is different channels have different proportion contribution to an image. Thus, our channel attention module tries to figure out contribution level of channels. We also perform competitive results on segmentation datasets. We hope the designed network will offer help in transformer framework in future.

References

- Ashish Vaswani, Noam Shazeer, Niki Parmar, Jakob Uszkoreit, Llion Jones, Aidan N Gomez, Łukasz Kaiser, and Illia Polosukhin. Attention is all you need. In *Advances in Neural Information Processing Systems*, pages 5998–6008, 2017.
- [2] Volodymyr Mnih, Nicolas Heess, Alex Graves, et al. Recurrent models of visual attention. *Advances in neural information processing systems*, 27, 2014.
- [3] Jie Hu, Li Shen, and Gang Sun. Squeeze-and-excitation networks. CoRR, abs/1709.01507, 2017.
- [4] Xiaolong Wang, Ross Girshick, Abhinav Gupta, and Kaiming He. Non-local neural networks. In *Proceedings of the IEEE conference on computer vision and pattern recognition*, pages 7794–7803, 2018.
- [5] Hengshuang Zhao, Jianping Shi, Xiaojuan Qi, Xiaogang Wang, and Jiaya Jia. Pyramid scene parsing network. In *CVPR*, 2017.
- [6] Liang-Chieh Chen, George Papandreou, Iasonas Kokkinos, Kevin Murphy, and Alan L Yuille. Deeplab: Semantic image segmentation with deep convolutional nets, atrous convolution, and fully connected crfs. *IEEE transactions* on pattern analysis and machine intelligence, 40(4):834–848, 2017.
- [7] Liang-Chieh Chen, George Papandreou, Florian Schroff, and Hartwig Adam. Rethinking atrous convolution for semantic image segmentation. *arXiv preprint arXiv:1706.05587*, 2017.
- [8] Chao Peng, Xiangyu Zhang, Gang Yu, Guiming Luo, and Jian Sun. Large kernel matters improve semantic segmentation by global convolutional network. In *Proceedings of the IEEE Conference on Computer Vision and Pattern Recognition (CVPR)*, July 2017.
- [9] Shuang Wu, Guanrui Wang, Pei Tang, Feng Chen, and Luping Shi. Convolution with even-sized kernels and symmetric padding. *Advances in Neural Information Processing Systems*, 32, 2019.
- [10] Jonathan Long, Evan Shelhamer, and Trevor Darrell. Fully convolutional networks for semantic segmentation. In *Proceedings of the IEEE Conference on Computer Vision and Pattern Recognition*, pages 3431–3440, 2015.

- [11] Liang-Chieh Chen, Yukun Zhu, George Papandreou, Florian Schroff, and Hartwig Adam. Encoder-decoder with atrous separable convolution for semantic image segmentation. In *Proceedings of the European conference on computer vision (ECCV)*, pages 801–818, 2018.
- [12] Hang Zhang, Kristin Dana, Jianping Shi, Zhongyue Zhang, Xiaogang Wang, Ambrish Tyagi, and Amit Agrawal. Context encoding for semantic segmentation. In *Proceedings of the IEEE conference on Computer Vision and Pattern Recognition*, pages 7151–7160, 2018.
- [13] Guosheng Lin, Anton Milan, Chunhua Shen, and Ian Reid. Refinenet: Multi-path refinement networks for high-resolution semantic segmentation. In *Proceedings of the IEEE Conference on Computer Vision and Pattern Recognition*, pages 1925–1934, 2017.
- [14] Md Amirul Islam, Mrigank Rochan, Neil DB Bruce, and Yang Wang. Gated feedback refinement network for dense image labeling. In *Proceedings of the IEEE conference on computer vision and pattern recognition*, pages 3751–3759, 2017.
- [15] Yuhui Yuan and Jingdong Wang. Ocnet: Object context network for scene parsing. *arXiv preprint arXiv:1809.00916*, 2018.
- [16] Jun Fu, Jing Liu, Haijie Tian, Yong Li, Yongjun Bao, Zhiwei Fang, and Hanqing Lu. Dual attention network for scene segmentation. In *Proceedings of the IEEE Conference on Computer Vision and Pattern Recognition*, pages 3146–3154, 2019.
- [17] Hengshuang Zhao, Yi Zhang, Shu Liu, Jianping Shi, Chen Change Loy, Dahua Lin, and Jiaya Jia. Psanet: Point-wise spatial attention network for scene parsing. In *Proceedings of the European Conference on Computer Vision (ECCV)*, pages 267–283, 2018.
- [18] Marius Cordts, Mohamed Omran, Sebastian Ramos, Timo Rehfeld, Markus Enzweiler, Rodrigo Benenson, Uwe Franke, Stefan Roth, and Bernt Schiele. The cityscapes dataset for semantic urban scene understanding. In Proc. of the IEEE Conference on Computer Vision and Pattern Recognition (CVPR), 2016.
- [19] Marius Cordts, Mohamed Omran, Sebastian Ramos, Timo Scharwächter, Markus Enzweiler, Rodrigo Benenson, Uwe Franke, Stefan Roth, and Bernt Schiele. The cityscapes dataset. In CVPR Workshop on The Future of Datasets in Vision, 2015.
- [20] Hang Zhang, Chongruo Wu, Zhongyue Zhang, Yi Zhu, Zhi Zhang, Haibin Lin, Yue Sun, Tong He, Jonas Muller, R. Manmatha, Mu Li, and Alexander Smola. Resnest: Split-attention networks. arXiv preprint, 2020.
- [21] Hang Zhang, Kristin Dana, Jianping Shi, Zhongyue Zhang, Xiaogang Wang, Ambrish Tyagi, and Amit Agrawal. Context encoding for semantic segmentation. In *The IEEE Conference on Computer Vision and Pattern Recognition* (*CVPR*), June 2018.
- [22] Shuai Zheng, Sadeep Jayasumana, Bernardino Romera-Paredes, Vibhav Vineet, Zhizhong Su, Dalong Du, Chang Huang, and Philip HS Torr. Conditional random fields as recurrent neural networks. In *Proceedings of the IEEE international conference on computer vision*, pages 1529–1537, 2015.
- [23] Tianyi Wu, Sheng Tang, Rui Zhang, Juan Cao, and Yongdong Zhang. Cgnet: A light-weight context guided network for semantic segmentation. *IEEE Transactions on Image Processing*, 30:1169–1179, 2020.
- [24] Taha Emara, Hossam E. Abd El Munim, and Hazem M. Abbas. Liteseg: A novel lightweight convnet for semantic segmentation. *CoRR*, abs/1912.06683, 2019.
- [25] Gen Li and Joongkyu Kim. Dabnet: Depth-wise asymmetric bottleneck for real-time semantic segmentation. In *British Machine Vision Conference*, 2019.
- [26] Sachin Mehta, Mohammad Rastegari, Anat Caspi, Linda Shapiro, and Hannaneh Hajishirzi. Espnet: Efficient spatial pyramid of dilated convolutions for semantic segmentation. In *Proceedings of the european conference on computer vision (ECCV)*, pages 552–568, 2018.
- [27] Wataru Shimoda and Keiji Yanai. Self-supervised difference detection for weakly-supervised semantic segmentation. In *Proceedings of the IEEE International Conference on Computer Vision*, pages 5208–5217, 2019.
- [28] Bingfeng Zhang, Jimin Xiao, Yunchao Wei, Mingjie Sun, and Kaizhu Huang. Reliability does matter: An end-to-end weakly supervised semantic segmentation approach. In *Proceedings of the AAAI Conference on Artificial Intelligence*, volume 34, pages 12765–12772, 2020.
- [29] Sharif Amit Kamran and Ali Shihab Sabbir. Efficient yet deep convolutional neural networks for semantic segmentation. In 2018 International Symposium on Advanced Intelligent Informatics (SAIN), pages 123–130. IEEE, 2018.