Semantics-Consistent Cross-domain Summarization via Optimal Transport Alignment

Jielin Qiu[◊], Jiacheng Zhu[◊], Mengdi Xu[◊], Franck Dernoncourt[♠], Zhaowen Wang[♠], Trung Bui[♠], Bo Li[♡], Ding Zhao[◊], Hailin Jin[♠]

 $^{\diamond}$ Carnegie Mellon University, $^{\bullet}$ Adobe Research, $^{\heartsuit}$ University of Illinois Urbana-Champaign

{jielinq,jzhu4,mengdixu}@andrew.cmu.edu, {dernonco,zhawang,bui,hljin}@adobe.com, lbo@illinois.edu

Abstract

Multimedia summarization with multimodal output (MSMO) is a recently explored application in language grounding. It plays an essential role in real-world applications, i.e., automatically generating cover images and titles for news articles or providing introductions to online videos. However, existing methods extract features from the whole video and article and use fusion methods to select the representative one, thus usually ignoring the critical structure and varying semantics. In this work, we propose a Semantics-Consistent Cross-domain Summarization (SCCS) model based on optimal transport alignment with visual and textual segmentation. In specific, our method first decomposes both video and article into segments in order to capture the structural semantics, respectively. Then SCCS follows a cross-domain alignment objective with optimal transport distance, which leverages multimodal interaction to match and select the visual and textual summary. We evaluated our method on three recent multimodal datasets and demonstrated the effectiveness of our method in producing high-quality multimodal summaries.

1 Introduction

New multimedia content in the form of short videos and corresponding text articles has become a significant trend in influential digital media, including CNN, BBC, Daily Mail, social media, etc. This popular media type has shown to be successful in drawing users' attention and delivering essential information in an efficient manner.

Multimedia summarization with multimodal output (MSMO) has recently drawn increasing attention. Different from traditional video or textual summarization (Gygli et al., 2014; Jadon and Jasim, 2020), where the generated summary is either a keyframe or textual description, MSMO aims at producing both visual and textual summaries simultaneously, making this task more complicated.

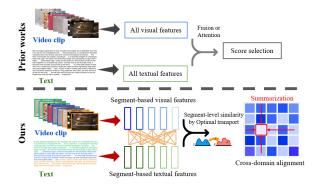


Figure 1: We proposed a segment-level cross-domain alignment model to preserve the structural semantics consistency within two domains for MSMO. We solve an optimal transport problem to optimize the crossdomain distance, which in turn finds the optimal match.

Previous works addressed the MSMO task by processing the whole video and article together and used fusion or attention methods to generate scores for summary selection, which overlooked the structure and semantics of different domains (Duan et al., 2022; Haopeng et al., 2022; Sah et al., 2017; Zhu et al., 2018; Mingzhe et al., 2020; Fu et al., 2021, 2020). However, we believe the structure of semantics is a crucial characteristic that can not be ignored for multimodal summarization tasks. Based on this hypothesis, we proposed Semantics-Consistent Cross-domain Summarization (SCCS) model, which explores segment-level cross-domain representations through Optimal Transport (OT) based multimodal alignment to generate both visual and textual summaries.

The comparison of our approach and previous works is illustrated in Figure 1. We regard the video and article as being composed of several topics related to the main idea, while each topic specifically corresponds to one sub-idea. Thus, treating the whole video or article uniformly and learning a general representation will ignore these structural semantics and leads to biased summarization. To address this problem, instead of learning averaged



Figure 2: An illustration of the summarization process given by our SCCS method. Here we conduct OT-based cross-domain alignment to each keyframe-sentence pair and a smaller OT distance means better alignment. (For example, the best-aligned text and image summary (0.08) delivers the flooding content clearly and comprehensively.)

representations for the whole video & article, we focus on exploiting the original underlying structure. Our model first decomposes the video & article into segments to discover the content structure, then explores the cross-domain semantics relationship at the segment level. We believe this is a promising approach to exploit the *consistency* lie in the structural semantics between different domains. Since MSMO generates both visual & textual summaries, We believe the optimal summary comes from the video and text pair that are both 1) semantically consistent and 2) best matched globally in a cross-domain fashion. In addition, our framework is more computationally efficient as it conducts cross-domain alignment on segment-level rather than taking the whole videos/articles as inputs.

Our contributions can be summarized as follow:

- We propose SCCS (Semantics-Consistent Cross-domain Summarization), a segmentlevel alignment model for MSMO tasks.
- Our method preserves the structural semantics and explores the cross-domain relationship through optimal transport to match and select the visual and textual summary.
- Our method serves as a hierarchical MSMO framework that provides better interpretability via Optimal Transport alignment.
- We provide both qualitative and quantitative results on three public datasets. Our method outperforms baselines and provides good interpretation of learned representations.

2 Related Work

Optimal Transport Optimal Transport (OT) studies the geometry of probability spaces (Villani, 2003), a formalism for finding and quantifying mass movement from one probability distribution to another. OT defines the Wasserstein

metric between probability distributions, revealing a canonical geometric structure with rich properties to be exploited. The earliest contribution to OT originated from Monge in the eighteenth century. Kantorovich rediscovered it under a different formalism, namely the Linear Programming formulation of OT. With the development of scalable solvers, OT is widely applied to many real-world problems (Flamary et al., 2021; Chen et al., 2020a; Yuan et al., 2020; Klicpera et al., 2021; Alqahtani et al., 2022; Duan et al., 2022; Han et al., 2022; Zhu et al., 2022).

Multimodal Alignment Aligning representations from different modalities is an important technique in multimodal learning. With the recent advancement, exploring the explicit relationship across vision and language has drawn significant attention (Wang et al., 2020). Torabi et al. (2016); Yu et al. (2017) adopted attention mechanisms, Dong et al. (2021) composed pairwise joint representation, Chen et al. (2020b); Wray et al. (2019); Zhang et al. (2018) learned fine-grained or hierarchical alignment, Lee et al. (2018); Wu et al. (2019) decomposed the inputs into sub-tokens, Velickovic et al. (2018); Yao et al. (2018) adopted graph attention for reasoning, and Yang et al. (2021) applied contrastive learning algorithms.

Multimodal Summarization Multimodal summarization explored multiple modalities, i.e., audio signals, video captions, Automatic Speech Recognition (ASR) transcripts, video titles, etc, for summary generation. Otani et al. (2016); Yuan et al. (2019); Wei et al. (2018); Fu et al. (2020) learned the relevance or mapping in the latent space between different modalities. In addition to only generating visual summaries, Li et al. (2017); Atri

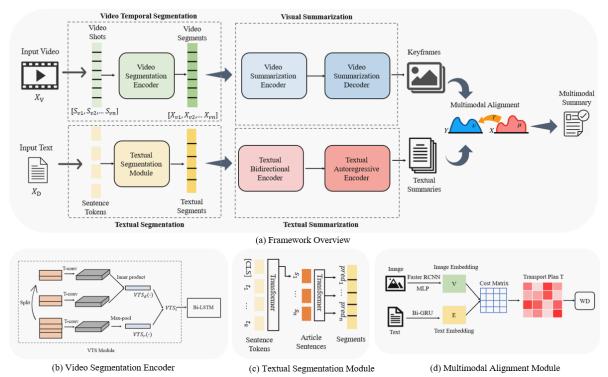


Figure 3: (a) The computational framework of our SCCS model, which takes a multimedia input (video+text) and generates multimodal summaries. The framework includes five modules for: video temporal segmentation, visual summarization, textual segmentation, textual summarization, and multimodal alignment. (b) The structure of the video segmentation encoder. (c) The architecture of the textual segmentation module. (d) The multimodal alignment module for multimodal summaries.

et al. (2021); Zhu et al. (2018) generated textual summaries by taking audio, transcripts, or documents as input along with videos or images, using seq2seq model (Sutskever et al., 2014) or attention mechanism (Bahdanau et al., 2015). Recent trending on the MSMO task have also drawn much attention (Zhu et al., 2018; Mingzhe et al., 2020; Fu et al., 2021, 2020; Zhang et al., 2022).

3 Methods

Our SCCS is a segment-level cross-domain semantics alignment model for the MSMO task, where MSMO aims at generating both visual and language summaries. We follow the problem setting in Mingzhe et al. (2020), for a multimedia source with documents/articles and videos, the document $X_D = \{x_1, x_2, ..., x_d\}$ has d words, and the ground truth textual summary $Y_D =$ $\{y_1, y_2, ..., y_g\}$ has g words. The corresponding video X_V is aligned with the document, and there exists a ground truth cover picture Y_V that can represent the most important information to describe the video. Our SCCS model generates both textual summary Y'_D and video keyframe Y'_V .

Our SCCS model consists of five modules, as

shown in Figure 3(a): video temporal segmentation (Section 3.1), visual summarization (Section 3.3), textual segmentation (Section 3.2), textual summarization (Section 3.4), and cross-domain alignment (Section 3.5). Each module will be introduced in the following subsections.

3.1 Video Temporal Segmentation

Video temporal segmentation aims at splitting the original video into small segments, which the summarization tasks build upon. VTS is formulated as a binary classification problem on the segment boundaries, similar to Rao et al. (2020). For a video X_V , the video segmentation encoder separates the video sequence into segments $[X_{v1}, X_{v2}, ..., X_{vm}]$, where *n* is the number of segments.

As shown in Figure 3(b), the video segmentation encoder contains a VTS module and a Bi-LSTM. Video X_V is first split into shots $[S_{v1}, S_{v2}, ..., S_{vn}]$ (Castellano, 2021), then the VTS module takes a clip of the video with $2\omega_b$ shots as input and outputs a boundary representation b_i . The boundary representation captures both differences and relations between the shots before and after. VTS consists of two branches, VTS_d and VTS_r, as shown in Equation 1.

$$b_{i} = \operatorname{VTS}\left(\left[S_{vi-(\omega_{b}-1)}, \cdots, S_{vi+\omega_{b}}\right]\right)$$
$$= \left[\begin{array}{c} \operatorname{VTS}_{d}\left(\left[S_{vi-(\omega_{b}-1)}, \cdots, P_{vi}\right], \left[S_{v(i+1)}, \cdots, S_{vi+\omega_{b}}\right]\right)\\ \operatorname{VTS}_{r}\left(\left[S_{vi-(\omega_{b}-1)}, \cdots, P_{vi}, S_{v(i+1)}, \cdots, S_{vi+\omega_{b}}\right]\right)\right)$$
(1)

VTS_d is modeled by two temporal convolution layers, each of which embeds the w_b shots before and after the boundary, respectively, following an inner product operation to calculate the differences. VTS_r contains a temporal convolution layer followed a max pooling, aiming at capturing the relations of the shots. It predicts a sequence binary labels $[p_{v1}, p_{v2}, ..., p_{vn}]$ based on the sequence of representatives $[b_1, b_2, ..., b_n]$. A Bi-LSTM (Graves and Schmidhuber, 2005) is used with stride $\omega_t/2$ shots to predict a sequence of coarse score $[s_1, s_2, ..., s_n]$, as shown in Equation 2,

$$[s_1, s_2, ..., s_n] = \text{Bi-LSTM}([b_1, b_2, \cdots, b_n])$$
 (2)

where $s_i \in [0, 1]$ is the probability of a shot boundary to be a scene boundary. The coarse prediction $\hat{p}_{vi} \in \{0, 1\}$ indicates whether the *i*-th shot boundary is a scene boundary by binarizing s_i with a threshold τ , $\hat{p}_{vi} = \begin{cases} 1 & \text{if } s_i > \tau \\ 0 & \text{otherwise} \end{cases}$. The results with $\hat{p}_{vi} = 1$ result in the learned video segments $[X_{v1}, X_{v2}, ..., X_{vm}]$

3.2 Textual Segmentation

The textual segmentation module takes the whole document or articles as input and splits the original input into segments based on context understanding. We used a hierarchical BERT as the textual segmentation module (Lukasik et al., 2020). As shown in Figure 3(c), the textual segmentation module contains two-level transformer encoders, where the first-level encoder is for sentence-level encoding, and the second-level encoder is for the articlelevel encoding. The hierarchical BERT starts by encoding each sentence with BERTLARGE independently, then the tensors produced for each sentence are fed into another transformer encoder to capture the representation of the sequence of sentences. All the sequences start with a [CLS] token to encode each sentence with BERT at the first level. If the segmentation decision is made at the sentence level, we use the [CLS] token as input of the second-level encoder. The [CLS] token representations from sentences are passed into the article encoder, which can relate the different sentences through crossattention.

3.3 Visual Summarization

The visual summarization module generates visual keyframes from each segment as its corresponding summary. We use a encoder-decoder architecture with attention as the visual summarization module (Ji et al., 2020), taking each video segment as input and outputting a sequence of keyframes. The encoder is a Bi-LSTM (Graves and Schmidhuber, 2005) to model the temporal relationship of video frames, where the input is $X = [x_1, x_2, ..., x_m]$ and the encoding representation is $E = [e_1, e_2, \dots e_m]$. The decoder is a LSTM (Hochreiter and Schmidhuber, 1997) to generate output sequences $D = [d_1, d_2, ..., d_m]$. To exploit the temporal ordering across the entire video, we introduce attention mechanism: $E_t =$ $\sum_{i=1}^{m} \alpha_t^i e_i$, s.t. $\sum_{i=1}^{n} \alpha_t^i = 1$, and

$$\begin{bmatrix} p(d_t | \{d_i | i < t\}, E_t) \\ s_t \end{bmatrix} = \psi(s_{t-1}, d_{t-1}, E_t) \quad (3)$$

where s_t is the hidden state, E_t is the attention vector at time t, α_t^i is the attention weight between the inputs and the encoder vector, ψ is the decoder function. To obtain α_t^i , the relevance score e_t^i is computed by $e_t^i = \text{score}(s_{t-1}, e_i)$, where the score function decides the relationship between the *i*-th visual features e_i and the output scores at time t: $\beta_t^i = e_i^T W_a s_{t-1}$, $\alpha_t^i = \exp(\beta_t^i) / \sum_{j=1}^m \exp(\beta_t^j)$.

3.4 Textual Summarization

Language summarization can produce a concise and fluent summary which should preserve the critical information and overall meaning. Our textual summarization module takes Bidirectional and Auto-Regressive Transformers (BART) (Lewis et al., 2020) as the summarization model to generate abstractive textual summary candidates. BART is a denoising autoencoder that maps a corrupted document to the original document it was derived from. As in Figure 3(a), BART uses the standard sequence-to-sequence Transformer architecture, where both the encoder and the decoder include 12 layers. In addition to the stacking of encoders and decoders, cross attention between encoder and decoder is also applied. BART is trained by corrupting documents and then optimizing a reconstruction loss, where the pretraining task involves randomly shuffling the order of the original sentences and a novel in-filling scheme, where spans of text are replaced with a single mask token. BART works well for comprehension tasks, including achieving new state-of-the-art results on summarization tasks (Lewis et al., 2020).

3.5 Cross-Domain Alignment via Optimal Transport

Cross-domain alignment module learns the alignment between keyframes and textual summaries to generate the final multimodal summaries. Our alignment module is based on OT, which has been explored in several cross-domain tasks (Chen et al., 2020a; Yuan et al., 2020; Lu et al., 2021). OT is the problem of transporting mass between two discrete distributions supported on latent feature space \mathcal{X} . Let $\boldsymbol{\mu} = \{\boldsymbol{x}_i, \boldsymbol{\mu}_i\}_{i=1}^n$ and $\boldsymbol{v} = \{\boldsymbol{y}_j, \boldsymbol{v}_j\}_{j=1}^m$ be the discrete distributions of interest, where $\check{\boldsymbol{x}_i}, \boldsymbol{y}_i \in \mathcal{X}$ denotes the spatial locations and μ_i, v_j , respectively, denoting the non-negative masses. Without loss of generality, we assume $\sum_i \mu_i = \sum_j v_j = 1$. $\pi \in \mathbb{R}^{n \times m}_+$ is a valid transport plan if its row and column marginals match μ and v, respectively, which is $\sum_{i} \pi_{ij} = v_j$ and $\sum_{j} \pi_{ij} = \mu_i$. Intuitively, π transports π_{ij} units of mass at location $oldsymbol{x}_i$ to new location y_i . Such transport plans are not unique, and one often seeks a solution $\pi^* \in \Pi(\mu, v)$ that is most preferable in other ways, where $\Pi(\mu, v)$ denotes the set of all viable transport plans. OT finds a solution that is most cost effective w.r.t. cost function $C(\boldsymbol{x}, \boldsymbol{y})$:

$$\mathcal{D}(\boldsymbol{\mu}, \boldsymbol{v}) = \sum_{ij} \pi_{ij}^* C\left(\boldsymbol{x}_i, \boldsymbol{y}_j\right) = \inf_{\pi \in \Pi(\boldsymbol{\mu}, v)} \sum_{ij} \pi_{ij} C\left(\boldsymbol{x}_i, \boldsymbol{y}_j\right)$$

where $\mathcal{D}(\boldsymbol{\mu}, \boldsymbol{v})$ is known as OT distance. $\mathcal{D}(\boldsymbol{\mu}, \boldsymbol{v})$ minimizes the transport cost from $\boldsymbol{\mu}$ to \boldsymbol{v} w.r.t. $C(\boldsymbol{x}, \boldsymbol{y})$. When $C(\boldsymbol{x}, \boldsymbol{y})$ defines a distance metric on \mathcal{X} , and $\mathcal{D}(\boldsymbol{\mu}, \boldsymbol{v})$ induces a distance metric on the space of probability distributions supported on \mathcal{X} , it becomes the Wasserstein Distance (WD).

The Cross-Domain alignment module is shown in Figure 3(d), which is inspired by OT (Yuan et al., 2020). The image features $V = \{v_k\}_{k=1}^{K}$ are extracted from pre-trained ResNet-101 (He et al., 2016) concatenated to faster R-CNN (Ren et al., 2015) as Yuan et al. (2020). For text features, every word is embedded as a feature vector and processed by a Bi-GRU to account for context (Yuan et al., 2020). The extracted image and text embeddings are $\mathbf{V} = \{v_i\}_{1}^{K}, \mathbf{E} = \{e_i\}_{1}^{M}$, respectively.

We take image and text sequence embeddings as two discrete distributions supported on the same feature representation space. Solving an OT transport plan between the two naturally constitutes a matching scheme to relate cross-domain entities (Yuan et al., 2020). To evaluate the OT distance, we compute a pairwise similarity between V and E using cosine distance:

$$C_{km} = C(e_k, v_m) = 1 - \frac{\boldsymbol{e}_k^T \boldsymbol{v}_k}{\|\boldsymbol{e}_k\| \|\boldsymbol{v}_m\|}$$
(4)

Then the OT can be formulated as:

$$\mathcal{L}_{\rm OT}(\mathbf{V}, \mathbf{E}) = \min_{\mathbf{T}} \sum_{k=1}^{K} \sum_{m=1}^{M} \mathbf{T}_{km} \mathbf{C}_{km}$$
(5)

where $\sum_{m} \mathbf{T}_{km} = \mu_k, \sum_{k} \mathbf{T}_{km} = v_m, \forall k \in [1, K], m \in [1, M], \mathbf{T} \in \mathbb{R}_+^{K \times M}$ is the transport matrix, d_k and d_m are the weight of v_k and e_m in a given image and text sequence, respectively. We assume the weight for different features to be uniform, i.e., $\mu_k = \frac{1}{K}, v_m = \frac{1}{M}$. The objective of optimal transport involves solving linear programming and may cause potential computational burdens since it has $O(n^3)$ efficiency. To solve this issue, we add an entropic regularization term equation (5) and the objective of our optimal transport distance becomes:

$$\mathcal{L}_{\rm OT}(\mathbf{V}, \mathbf{E}) = \min_{\mathbf{T}} \sum_{k=1}^{K} \sum_{m=1}^{M} \mathbf{T}_{km} \mathbf{C}_{km} + \lambda H(\mathbf{T}) \quad (6)$$

where $H(\mathbf{T}) = \sum_{i,j} \mathbf{T}_{i,j} \log \mathbf{T}_{i,j}$ is the entropy, and λ is the hyperparameter that balance the effect of the entropy term. Thus, we are able to apply the celebrated Sinkhorn algorithm (Cuturi, 2013) to efficiently solve the above equation in O(nlogn), where the algorithm is shown in Algorithm 1. The optimal transport distance computed via the Sinkhorn algorithm is differentiable and it can be implemented by Flamary et al. (2021). After training the alignment module, the WD between each keyframe-sentence pair of all the visual & textual summary candidates could be computed, where the best match is selected as the final multimodal summaries.

Algorithm 1 Compute Alignment Distance					
1: Input: $\mathbf{V} = \{ \boldsymbol{v}_i \}_1^K, \mathbf{E} = \{ \boldsymbol{e}_i \}_1^M, \beta$					
2: $\mathbf{C} = C(\mathbf{V}, \mathbf{E}), \sigma \leftarrow \frac{1}{m} 1_m, \mathbf{T}^{(1)} \leftarrow 11^T$					
3: $\mathbf{G}_{ij} \leftarrow \exp\left(-\frac{C_{ij}}{\beta}\right)$					
4: for $t = 1, 2, 3,, N$ do					
5: $\boldsymbol{Q} \leftarrow \boldsymbol{G} \odot \mathbf{T}^{(t)}$					
6: for $l = 1, 2, 3,, L$ do					
7: $\boldsymbol{\delta} \leftarrow \frac{1}{K \boldsymbol{Q} \sigma}, \boldsymbol{\sigma} \leftarrow \frac{1}{M \boldsymbol{Q}^T \boldsymbol{\delta}}$					
8: end for					
9: $\mathbf{T}^{(t+1)} \leftarrow \operatorname{diag}(\boldsymbol{\delta}) \boldsymbol{Q} \operatorname{diag}(\boldsymbol{\sigma})$					
10: end for					
11: $\mathbf{Dis} = \langle C^T, T \rangle$					

4 Datasets and Baselines

4.1 Datasets

We evaluated our models on three datasets: VMSMO dataset, Daily Mail dataset, and CNN dataset from Mingzhe et al. (2020); Fu et al. (2021, 2020). The VMSMO dataset contains 184,920 samples, including articles and corresponding videos. Each sample is assigned with a textual summary and a video with a cover picture. We adopted the available data samples from Mingzhe et al. (2020). The Daily Mail dataset contains 1,970 samples, and the CNN dataset contains 203 samples, which include video titles, images, and captions, similar to Hermann et al. (2015). For data splitting, we take the same experimental setup as Mingzhe et al. (2020) for the VMSMO dataset. For the Daily Mail dataset and CNN dataset, we split the data by 70%, 10%, 20% for train, validation, and test sets, respectively, same as Fu et al. (2021, 2020).

4.2 Baselines

We select state-of-the-art MSMO baselines and representative pure video summarization & pure textual summarization baselines for comparison. For VMSMO dataset, we compare our method with (i) multimodal summarization baselines (MSMO, MOF, and DIMS (Zhu et al., 2018, 2020; Mingzhe et al., 2020)), (ii) video summarization baselines (Synergistic and PSAC (Guo et al., 2019; Li et al., 2019)), and (iii) textual summarization baselines (Lead, TextRank, PG, Unified, and GPG (Nallapati et al., 2017; Mihalcea and Tarau, 2004; See et al., 2017; Hsu et al., 2018; Shen et al., 2019)). For Daily Mail and CNN datasets, we comapre our method with (i) multimodal baselines (VistaNet, MM-ATG, Img+Trans, TFN, HNNattTI, and M^2SM (Truong and Lauw, 2019; Zhu et al., 2018; Hori et al., 2019; Zadeh et al., 2017; Chen and Zhuge, 2018; Fu et al., 2021, 2020)), (ii) video summarization baselines (VSUMM, and DR-DSN (De Avila et al., 2011; Zhou et al., 2018a)), and (iii) textual summarization baselines (Lead3, NN-SE, and M²SM (Cheng and Lapata, 2016; Fu et al., 2021, 2020)).

5 Experiments

5.1 Experimental Setting and Implementation

For the VTS module, we used the same model setting as Rao et al. (2020); Castellano (2021) and

same data splitting setting as Mingzhe et al. (2020); Fu et al. (2021, 2020) in the training process.

The visual summarization model is pre-trained on the TVSum (Song et al., 2015) and SumMe (Gygli et al., 2014) datasets. TVSum dataset contains 50 edited videos downloaded from YouTube in 10 categories, and SumMe dataset consists of 25 raw videos recording various events. Frame-level importance scores for each video are provided for both datasets and used as ground-truth labels. The input visual features are extracted from pre-trained GoogLeNet on ImageNet, where the output of the pool5 layer is used as visual features.

For the textual segmentation module, due to the quadratic computational cost of transformers, we reduce the BERT's inputs to 64 word-pieces per sentence and 128 sentences per document as Lukasik et al. (2020). We use 12 layers for both the sentence and the article encoders, for a total of 24 layers. In order to use the $BERT_{BASE}$ checkpoint, we use 12 attention heads and 768dimensional word-piece embeddings. The hierarchical BERT model is pre-trained on the Wiki-727K dataset (Koshorek et al., 2018), which contains 727 thousand articles from a snapshot of the English Wikipedia. We used the same data splitting method as Koshorek et al. (2018).

For textual summarization, we adopted the pretrained BART model (bart-large-cnn¹) from Lewis et al. (2020), which contains 1024 hidden layers and 406M parameters and has been fine-tuned using CNN and Daily Mail datasets.

In cross-domain alignment module, the feature extraction and alignment module is pretrained by MS COCO dataset (Lin et al., 2014) on the image-text matching task. We added the OT loss as a regularization term to the original matching loss to align the image and text more explicitly.

5.2 Evaluation Metrics

The quality of generated textual summary is evaluated by standard full-length Rouge F1 (Lin, 2004) following previous works (See et al., 2017; Chen et al., 2018; Mingzhe et al., 2020). ROUGE-1 (R-1), ROUGE-2 (R-2), and ROUGE-L (R-L) refer to overlap of unigram, bigrams, and the longest common subsequence between the decoded summary and the reference, respectively (Lin, 2004).

For VMSMO dataset, the quality of chosen cover frame is evaluated by mean average precision

¹https://huggingface.co/facebook/bart-large-cnn

Category	Methods		Textual	l	Video				
		R-1	R-2	R-L	MAP	$R_{10}@1$	$R_{10}@2$	$R_{10}@5$	
Video summarization baselines	Synergistic PSAC	-	-	_	0.558 0.524	0.444 0.363	0.557 0.481	0.759 0.730	
	Lead TextRank	16.2	5.3 4.0	13.9 12.5	-	-	-	-	
Textual summarization baselines	PG Unified	19.4 23.0	6.8 6.0	17.4 20.9	-	-	-	-	
	GPG	23.0	6.0 4.5	20.9 17.3	_	_	_	_	
Multimodal baselines	MSMO MOF DIMS	20.1 21.3 25.1	4.6 5.7 9.6	17.3 17.9 23.2	0.554 0.615 0.654	0.361 0.455 0.524	0.551 0.615 0.634	0.820 0.817 0.824	
Ours	Ours-textual Ours-video Ours	26.2 - 27.1	9.6 - 9.8	24.1 - 25.4	0.678 0.693				

Table 1: Comparison with multimodal baselines on the VMSMO dataset.

(MAP) and recall at position $(R_n@k)$ (Zhou et al., 2018b; Tao et al., 2019), where $(R_n@k)$ measures if the positive sample is ranked in the top k positions of n candidates. For Daily Mail dataset and CNN dataset, we calculate the cosine image similarity (Cos) between image references and the extracted frames from videos (Fu et al., 2021, 2020).

5.3 Results and Discussion

The comparison results on the VMSMO dataset of multimodal, video, and textual summarization are shown in Table 1. Synergistic (Guo et al., 2019) and PSAC (Li et al., 2019) are pure video summarization approaches, which did not perform as good as multimodal methods, like MOF (Zhu et al., 2020) or DIMS (Mingzhe et al., 2020), which means taking additional modality into consideration actually helps to improve the quality of the generated video summaries. Our method shows the ability to preserve the structural semantics and is able to learn the alignment between keyframes and textual deceptions, which shows better performance than the previous ones. If comparing the quality of generated textual summaries, our method still outperforms the other multimodal baselines, like MSMO (Zhu et al., 2018), MOF (Zhu et al., 2020), DIMS (Mingzhe et al., 2020), and also traditional textual summarization methods, like Lead (Nallapati et al., 2017), TextRank (Mihalcea and Tarau, 2004), PG (See et al., 2017), Unified (Hsu et al., 2018), and GPG (Shen et al., 2019), showing the alignment obtained by optimal transport can help to identify the cross-domain inter-relationships.

In Table 2, we show the comparison results with multimodal baselines on the Daily Mail and CNN datasets. We can see that for the CNN datasets, our method shows competitive results with Img+Trans (Hori et al., 2019), TFN (Zadeh et al., 2017), HN-NattTI (Chen and Zhuge, 2018) and M²SM (Fu et al., 2021) on the quality of generated textual summaries. While on the Daily Mail dataset, our approach showed better performance on both textual summaries and visual summaries. We also compare with the traditional pure video summarization baselines (De Avila et al., 2011; Zhou et al., 2018a; Fu et al., 2021) and pure textual summarization baselines (Nallapati et al., 2017; Cheng and Lapata, 2016) on the Daily Mail dataset, and the results are shown in Table 2. We can find that our approach performed competitive results compared with NN-SE (Cheng and Lapata, 2016) and M^2SM (Fu et al., 2021) for the quality of generated textual summary. For visual summarization comparison, we can find that the quality of generated visual summary by our approach still outperforms the other visual summarization baselines.

5.4 Ablation Study

To evaluate each component's performance, we performed ablation experiments on different modalities and different datasets. For the VMSMO dataset, we compare the performance of using only visual information, only textual information, and multimodal information. The comparison result is shown in Table 1. We also carried out experiments on different modalities using Daily Mail dataset to show the performance of unimodal and multimodal components, and the results are shown in Table 2.

For the ablation results, when only textual data is available, we adopt BERT (Devlin et al., 2019) to generate text embeddings and K-Means clustering to identify sentences closest to the centroid for textual summary selection. While if only video data is available, we solve the visual summarization task

Category	Methods	C1	NN data	set	Daily Mail dataset			
		R-1	R-2	R-L	R-1	R-2	R-L	Cos(%)
Video summarization baselines	VSUMM	-	-	_	_	_	_	68.74
	DR-DSN	-	-	-	-	-	-	68.69
Textual summarization baselines	Lead3	-	_	_	41.07	17.87	30.90	-
	NN-SE	-	-	-	41.22	18.15	31.22	-
Multimodal baselines	VistaNet	9.31	3.24	6.33	18.62	6.77	13.65	-
	MM-ATG	26.83	8.11	18.34	35.38	14.79	25.41	69.17
	Img+Trans	27.04	8.29	18.54	39.28	16.64	28.53	-
	TFN	27.68	8.69	18.71	39.37	16.38	28.09	-
	HNNattTI	27.61	8.74	18.64	39.58	16.71	29.04	68.76
	M^2SM	27.81	8.87	18.73	41.73	18.59	31.68	69.22
Ours	Ours-textual	-	_	_	40.28	17.93	31.89	-
	Ours-video	-	_	_	_	_	_	70.56
	Ours-Multimodal	28.02	8.94	18.89	44.52	19.87	35.79	73.19

Table 2: Comparisons of multimodal baselines on the Daily Mail and CNN datasets.

in an unsupervised manner, where we use K-Means clustering to cluster frames using image histogram and then select the best frame from clusters based on the variance of laplacian as the visual summary.

From Table 1 and Table 2, we can find that multimodal methods outperform unimodal approaches, showing the effectiveness of exploring the relationship and taking advantage of the cross-domain alignments of generating high-quality summaries.

5.5 Interpretation

To show a deeper understanding of the multimodal alignment between the visual domain and language domain, we compute and visualize the transport plan to provide an interpretation of the latent representations, which is shown in Figure 4. When we are regarding the extracted embedding from both text and image spaces as the distribution over their corresponding spaces, we expect the optimal transport coupling to reveal the underlying similarity and structure. Also, the coupling seeks sparsity, which further helps to explain the correspondence between the text and image data.

Figure 4 shows comparison results of matched image-text pairs and non-matched ones. The top two pairs are shown as matched pairs, where there is overlapping between the image and the corresponding sentence. The bottom two pairs are shown as non-matched ones, where the overlapping of meaning between the image and text is relatively small. The correlation between the image domain and the language domain can be easily interpreted by the learned transport plan matrix. In specific, the optimal transport coupling shows the pattern of sequentially structured knowledge. However, for non-matched image-sentences pairs, the estimated couplings are relatively dense and barely contain any informative structure. As shown in Figure 4, we can find that the transport plan learned in the cross-domain alignment module demonstrates a way to align the features from different modalities to represent the key components. The visualization of the transport plan contributes to the interpretability of the proposed model, which brings a clear understanding of the alignment module.




Figure 4: The OT coupling shows sparse patterns and specific temporal structure for the embedding vectors of groundtruth matched video and text segments.

6 Conclusion

In this work, we proposed SCCS, a segment-level Semantics-Consistent Cross-domain Summarization model for the MSMO task. Our model decomposed the video & article into segments based on the content to preserve the structural semantics, and explored the cross-domain semantics relationship via optimal transport alignment at the segment level. The experimental results on three MSMO datasets show that SCCS outperforms previous summarization methods. We further provide interpretation by the OT coupling. Our approach provides a new direction for the MSMO task, which can be extended to many real-world applications.

References

- Sawsan Alqahtani, Garima Lalwani, Yi Zhang, Salvatore Romeo, and Saab Mansour. 2021. Using optimal transport as alignment objective for fine-tuning multilingual contextualized embeddings. In *EMNLP*.
- Yash Kumar Atri, Shraman Pramanick, Vikram Goyal, and Tanmoy Chakraborty. 2021. See, hear, read: Leveraging multimodality with guided attention for abstractive text summarization. *ArXiv*, abs/2105.09601.
- Dzmitry Bahdanau, Kyunghyun Cho, and Yoshua Bengio. 2015. Neural machine translation by jointly learning to align and translate. *CoRR*, abs/1409.0473.
- Brandon Castellano. 2021. Intelligent scene cut detection and video splitting tool. https://bcastell. com/projects/PySceneDetect/.
- Jingqiang Chen and Hai Zhuge. 2018. Abstractive textimage summarization using multi-modal attentional hierarchical rnn. In *EMNLP*, pages 4046–4056.
- Liqun Chen, Zhe Gan, Y. Cheng, Linjie Li, L. Carin, and Jing jing Liu. 2020a. Graph optimal transport for cross-domain alignment. *ICML*.
- Liqun Chen, Yizhe Zhang, Ruiyi Zhang, Chenyang Tao, Zhe Gan, Haichao Zhang, Bai Li, Dinghan Shen, Changyou Chen, and Lawrence Carin. 2019. Improving sequence-to-sequence learning via optimal transport. *ArXiv*, abs/1901.06283.
- Shizhe Chen, Yida Zhao, Qin Jin, and Qi Wu. 2020b. Fine-grained video-text retrieval with hierarchical graph reasoning. 2020 IEEE/CVF Conference on Computer Vision and Pattern Recognition (CVPR), pages 10635–10644.
- Xiuying Chen, Shen Gao, Chongyang Tao, Yan Song, Dongyan Zhao, and Rui Yan. 2018. Iterative document representation learning towards summarization with polishing. In *EMNLP*.
- Jianpeng Cheng and Mirella Lapata. 2016. Neural summarization by extracting sentences and words. In *ACL*, pages 484–494.
- Marco Cuturi. 2013. Sinkhorn distances: Lightspeed computation of optimal transport. *Advances in neural information processing systems*, 26:2292–2300.
- Sandra Eliza Fontes De Avila, Ana Paula Brandão Lopes, Antonio da Luz Jr, and Arnaldo de Albuquerque Araújo. 2011. Vsumm: A mechanism designed to produce static video summaries and a novel evaluation method. *Pattern Recognition Letters*, 32(1):56–68.
- J. Devlin, Ming-Wei Chang, Kenton Lee, and Kristina Toutanova. 2019. Bert: Pre-training of deep bidirectional transformers for language understanding. In *NAACL-HLT*.

- Jianfeng Dong, Xirong Li, Chaoxi Xu, Xun Yang, Gang Yang, Xun Wang, and Meng Wang. 2021. Dual encoding for video retrieval by text. *IEEE transactions on pattern analysis and machine intelligence*, PP.
- Jiali Duan, Liqun Chen, Son Thai Tran, Jinyu Yang, Yi Xu, Belinda Zeng, and Trishul M. Chilimbi. 2022. Multi-modal alignment using representation codebook. ArXiv, abs/2203.00048.
- Rémi Flamary, Nicolas Courty, Alexandre Gramfort, Mokhtar Z. Alaya, Aurélie Boisbunon, Stanislas Chambon, Adrien Corenflos, Nathalie T. H. Gayraud, Hicham Janati, Ievgen Redko, Antoine Rolet, Antony Schutz, Danica J. Sutherland, Romain Tavenard, Alexander Tong, Titouan Vayer, and Andreas Mueller. 2021. Pot: Python optimal transport.
- Xiyan Fu, Jun Wang, and Zhenglu Yang. 2020. Multimodal summarization for video-containing documents. *ArXiv*, abs/2009.08018.
- Xiyan Fu, Jun Wang, and Zhenglu Yang. 2021. Mmavs: A full-scale dataset for multi-modal summarization. In *NAACL*.
- Alex Graves and Jürgen Schmidhuber. 2005. Framewise phoneme classification with bidirectional lstm and other neural network architectures. *Neural networks*, 18 5-6:602–10.
- Dalu Guo, Chang Xu, and Dacheng Tao. 2019. Imagequestion-answer synergistic network for visual dialog. 2019 IEEE/CVF Conference on Computer Vision and Pattern Recognition (CVPR), pages 10426– 10435.
- Michael Gygli, Helmut Grabner, Hayko Riemenschneider, and Luc Van Gool. 2014. Creating summaries from user videos. In *ECCV*.
- William Han, Jielin Qiu, Jiacheng Zhu, Mengdi Xu, Douglas Weber, Bo Li, and Ding Zhao. 2022. An empirical exploration of cross-domain alignment between language and electroencephalogram. *ArXiv*, abs/2208.06348.
- Li Haopeng, Ke Qiuhong, Gong Mingming, and Zhang Rui. 2022. Video summarization based on videotext modelling.
- Kaiming He, X. Zhang, Shaoqing Ren, and Jian Sun. 2016. Deep residual learning for image recognition. 2016 IEEE Conference on Computer Vision and Pattern Recognition (CVPR), pages 770–778.
- Karl Moritz Hermann, Tomás Kociský, Edward Grefenstette, Lasse Espeholt, Will Kay, Mustafa Suleyman, and Phil Blunsom. 2015. Teaching machines to read and comprehend. In *NIPS*.
- Sepp Hochreiter and Jürgen Schmidhuber. 1997. Long short-term memory. *Neural Computation*, 9:1735– 1780.

- Chiori Hori, Huda Alamri, Jue Wang, Gordon Wichern, Takaaki Hori, Anoop Cherian, Tim K Marks, Vincent Cartillier, Raphael Gontijo Lopes, Abhishek Das, et al. 2019. End-to-end audio visual scene-aware dialog using multimodal attentionbased video features. In *ICASSP*, pages 2352–2356.
- Wan Ting Hsu, Chieh-Kai Lin, Ming-Ying Lee, Kerui Min, Jing Tang, and Min Sun. 2018. A unified model for extractive and abstractive summarization using inconsistency loss. ArXiv, abs/1805.06266.
- Shruti Jadon and Mahmood Jasim. 2020. Unsupervised video summarization framework using keyframe extraction and video skimming. In *IC*-*CCA*, pages 140–145.
- Zhong Ji, Kailin Xiong, Yanwei Pang, and Xuelong Li. 2020. Video summarization with attention-based encoder-decoder networks. *IEEE Transactions on Circuits and Systems for Video Technology*, 30:1709– 1717.
- Johannes Klicpera, Marten Lienen, and Stephan Günnemann. 2021. Scalable optimal transport in high dimensions for graph distances, embedding alignment, and more. *ArXiv*, abs/2107.06876.
- Omri Koshorek, Adir Cohen, Noam Mor, Michael Rotman, and Jonathan Berant. 2018. Text segmentation as a supervised learning task. In *NAACL*.
- John Lee, Max Dabagia, Eva L. Dyer, and Christopher J. Rozell. 2019. Hierarchical optimal transport for multimodal distribution alignment. *ArXiv*, abs/1906.11768.
- Kuang-Huei Lee, Xi Chen, Gang Hua, Houdong Hu, and Xiaodong He. 2018. Stacked cross attention for image-text matching. *ArXiv*, abs/1803.08024.
- Mike Lewis, Yinhan Liu, Naman Goyal, Marjan Ghazvininejad, Abdelrahman Mohamed, Omer Levy, Veselin Stoyanov, and Luke Zettlemoyer. 2020. Bart: Denoising sequence-to-sequence pretraining for natural language generation, translation, and comprehension. In *ACL*.
- Haoran Li, Junnan Zhu, Cong Ma, Jiajun Zhang, and Chengqing Zong. 2017. Multi-modal summarization for asynchronous collection of text, image, audio and video. In *EMNLP*.
- Xiangpeng Li, Jingkuan Song, Lianli Gao, Xianglong Liu, Wenbing Huang, Xiangnan He, and Chuang Gan. 2019. Beyond rnns: Positional self-attention with co-attention for video question answering. In *AAAI*.
- Chin-Yew Lin. 2004. Rouge: A package for automatic evaluation of summaries. In ACL 2004.
- Tsung-Yi Lin, Michael Maire, Serge J. Belongie, James Hays, Pietro Perona, Deva Ramanan, Piotr Dollár, and C. Lawrence Zitnick. 2014. Microsoft coco: Common objects in context. In *ECCV*.

- W. Lu, Yiqiang Chen, Jindong Wang, and Xin Qin. 2021. Cross-domain activity recognition via substructural optimal transport. *Neurocomputing*.
- Michal Lukasik, Boris Dadachev, Kishore Papineni, and Gonçalo Simões. 2020. Text segmentation by cross segment attention. In *Proceedings of the 2020 Conference on Empirical Methods in Natural Language Processing (EMNLP).*
- Rada Mihalcea and Paul Tarau. 2004. Textrank: Bringing order into text. In *EMNLP*.
- Li Mingzhe, Xiuying Chen, Shen Gao, Zhangming Chan, Dongyan Zhao, and Rui Yan. 2020. Vmsmo: Learning to generate multimodal summary for videobased news articles. In *EMNLP*.
- Ramesh Nallapati, Feifei Zhai, and Bowen Zhou. 2017. Summarunner: A recurrent neural network based sequence model for extractive summarization of documents. In *AAAI*.
- Mayu Otani, Yuta Nakashima, Esa Rahtu, Janne Heikkilä, and Naokazu Yokoya. 2016. Video summarization using deep semantic features. *ArXiv*, abs/1609.08758.
- Jielin Qiu, Jiacheng Zhu, Michael Rosenberg, Emerson Liu, and D. Zhao. 2022. Optimal transport based data augmentation for heart disease diagnosis and prediction. ArXiv, abs/2202.00567.
- Anyi Rao, Linning Xu, Yu Xiong, Guodong Xu, Qingqiu Huang, Bolei Zhou, and Dahua Lin. 2020. A local-to-global approach to multi-modal movie scene segmentation. 2020 IEEE/CVF Conference on Computer Vision and Pattern Recognition (CVPR), pages 10143–10152.
- Shaoqing Ren, Kaiming He, Ross B. Girshick, and Jian Sun. 2015. Faster r-cnn: Towards real-time object detection with region proposal networks. *IEEE Transactions on Pattern Analysis and Machine Intelligence*, 39:1137–1149.
- Shagan Sah, Sourabh Kulhare, Allison Gray, Subhashini Venugopalan, Emily Tucker Prud'hommeaux, and Raymond W. Ptucha. 2017. Semantic text summarization of long videos. 2017 IEEE Winter Conference on Applications of Computer Vision (WACV), pages 989–997.
- Abigail See, Peter J. Liu, and Christopher D. Manning. 2017. Get to the point: Summarization with pointergenerator networks. In ACL.
- Xiaoyu Shen, Yang Zhao, Hui Su, and Dietrich Klakow. 2019. Improving latent alignment in text summarization by generalizing the pointer generator. In *EMNLP*.
- Yale Song, Jordi Vallmitjana, Amanda Stent, and Alejandro Jaimes. 2015. Tvsum: Summarizing web videos using titles. 2015 IEEE Conference on Computer Vision and Pattern Recognition (CVPR), pages 5179–5187.

- Ilya Sutskever, Oriol Vinyals, and Quoc V. Le. 2014. Sequence to sequence learning with neural networks. In *NIPS*.
- Chongyang Tao, Wei Wu, Can Xu, Wenpeng Hu, Dongyan Zhao, and Rui Yan. 2019. Multirepresentation fusion network for multi-turn response selection in retrieval-based chatbots. *Proceedings of the Twelfth ACM International Conference on Web Search and Data Mining.*
- Atousa Torabi, Niket Tandon, and Leonid Sigal. 2016. Learning language-visual embedding for movie understanding with natural-language. ArXiv, abs/1609.08124.
- Quoc-Tuan Truong and Hady W Lauw. 2019. Vistanet: Visual aspect attention network for multimodal sentiment analysis. In *AAAI*, pages 305–312.
- Petar Velickovic, Guillem Cucurull, Arantxa Casanova, Adriana Romero, Pietro Lio', and Yoshua Bengio. 2018. Graph attention networks. *ArXiv*, abs/1710.10903.

Cédric Villani. 2003. Topics in optimal transportation.

- Qinxin Wang, Haochen Tan, Sheng Shen, Michael W. Mahoney, and Zhewei Yao. 2020. An effective framework for weakly-supervised phrase grounding. *ArXiv*, abs/2010.05379.
- Huawei Wei, Bingbing Ni, Yichao Yan, Huanyu Yu, Xiaokang Yang, and Chen Yao. 2018. Video summarization via semantic attended networks. In *AAAI*.
- Michael Wray, Diane Larlus, Gabriela Csurka, and Dima Damen. 2019. Fine-grained action retrieval through multiple parts-of-speech embeddings. 2019 *IEEE/CVF International Conference on Computer Vision (ICCV)*, pages 450–459.
- Hao Wu, Jiayuan Mao, Yufeng Zhang, Yuning Jiang, Lei Li, Weiwei Sun, and Wei-Ying Ma. 2019. Unified visual-semantic embeddings: Bridging vision and language with structured meaning representations. 2019 IEEE/CVF Conference on Computer Vision and Pattern Recognition (CVPR), pages 6602– 6611.
- Jianwei Yang, Yonatan Bisk, and Jianfeng Gao. 2021. Taco: Token-aware cascade contrastive learning for video-text alignment. 2021 IEEE/CVF International Conference on Computer Vision (ICCV), pages 11542–11552.
- Ting Yao, Yingwei Pan, Yehao Li, and Tao Mei. 2018. Exploring visual relationship for image captioning. In *ECCV*.
- Youngjae Yu, Hyungjin Ko, Jongwook Choi, and Gunhee Kim. 2017. End-to-end concept word detection for video captioning, retrieval, and question answering. 2017 IEEE Conference on Computer Vision and Pattern Recognition (CVPR), pages 3261–3269.

- S. Yuan, K. Bai, Liqun Chen, Yizhe Zhang, Chenyang Tao, C. Li, Guoyin Wang, R. Henao, and L. Carin. 2020. Weakly supervised cross-domain alignment with optimal transport. *BMVC*.
- Yitian Yuan, Tao Mei, Peng Cui, and Wenwu Zhu. 2019. Video summarization by learning deep side semantic embedding. *IEEE Transactions on Circuits and Systems for Video Technology*, 29:226– 237.
- Amir Zadeh, Minghai Chen, Soujanya Poria, Erik Cambria, and Louis-Philippe Morency. 2017. Tensor fusion network for multimodal sentiment analysis. In *EMNLP*, pages 1103–1114.
- Bowen Zhang, Hexiang Hu, and Fei Sha. 2018. Crossmodal and hierarchical modeling of video and text. In *ECCV*.
- Litian Zhang, Xiaoming Zhang, Junshu Pan, and Feiran Huang. 2022. Hierarchical cross-modality semantic correlation learning model for multimodal summarization. In *AAAI*.
- Kaiyang Zhou, Yu Qiao, and Tao Xiang. 2018a. Deep reinforcement learning for unsupervised video summarization with diversity-representativeness reward. In AAAI, pages 7582–7589.
- Xiangyang Zhou, Lu Li, Daxiang Dong, Yi Liu, Ying Chen, Wayne Xin Zhao, Dianhai Yu, and Hua Wu. 2018b. Multi-turn response selection for chatbots with deep attention matching network. In *ACL*.
- Jiacheng Zhu, Jielin Qiu, Zhuolin Yang, Douglas Weber, Michael A. Rosenberg, Emerson Liu, Bo Li, and Ding Zhao. 2022. Geoecg: Data augmentation via wasserstein geodesic perturbation for robust electrocardiogram prediction. ArXiv, abs/2208.01220.
- Junnan Zhu, Haoran Li, Tianshan Liu, Yu Zhou, Jiajun Zhang, and Chengqing Zong. 2018. Msmo: Multimodal summarization with multimodal output. In *EMNLP*.
- Junnan Zhu, Yu Zhou, Jiajun Zhang, Haoran Li, Chengqing Zong, and Changliang Li. 2020. Multimodal summarization with guidance of multimodal reference. In *AAAI*.